

62 MAX/62 MAX +

Infrared Thermometer

Users Manual



PN 4060712 April 2012 © 2012 Fluke Corporation. All rights reserved. Printed in China. Specifications are subject to change without notice. All product names are trademarks of their respective companies.

LIMITED WARRANTY AND LIMITATION OF LIABILITY

This Fluke product will be free from defects in material and workmanship for three years from the date of purchase. This warranty does not cover fuses, disposable batteries, or damage from accident, neglect, misuse, alteration, contamination, or abnormal conditions of operation or handling. Resellers are not authorized to extend any other warranty on Fluke's behalf. To obtain service during the warranty period, contact your nearest Fluke authorized service center to obtain return authorization information, then send the product to that Service Center with a description of the problem.

THIS WARRANTY IS YOUR ONLY REMEDY. NO OTHER WARRANTIES, SUCH AS FITNESS FOR A PARTICULAR PURPOSE, ARE EXPRESSED OR IMPLIED. FLUKE IS NOT LIABLE FOR ANY SPECIAL, INDIRECT, INCIDENTAL OR CONSEQUENTIAL DAMAGES OR LOSSES, ARISING FROM ANY CAUSE OR THEORY. Since some states or countries do not allow the exclusion or limitation of an implied warranty or of incidental or consequential damages, this limitation of liability may not apply to you.

> Fluke Corporation P.O. Box 9090 Everett, WA 98206-9090 U.S.A.

Fluke Europe B.V. P.O. Box 1186 5602 BD Eindhoven The Netherlands

11/99

Table of Contents

Title

Introduction 1 How to Contact Fluke 1 Safety Information 2 Maintenance 5 How to Change the Battery 5 How to Clean the Product 5 Specifications 6 Standards and Agency Approval 8 The Product 9

ĺ

Page

Introduction

The Fluke 62 MAX and 62 MAX + Infrared Thermometers (the Product) can determine the surface temperature by measuring the amount of infrared energy radiated by the target's surface. Note that the Japanese models indicate Celsius only.

▲Warning

Read all safety information before you use the Product.

How to Contact Fluke

To contact Fluke, call one of the following telephone numbers:

- Technical Support USA: 1-800-44-FLUKE (1-800-443-5853)
- Calibration/Repair USA: 1-888-99-FLUKE (1-888-993-5853)
- Canada: 1-800-36-FLUKE (1-800-363-5853)
- Europe: +31 402-675-200
- Japan: +81-03-6714-3114
- Singapore: +65-6799-5655
- Anywhere in the world: +1-425-446-5500

Or, visit Fluke's website at www.fluke.com.

To register your product, visit http://register.fluke.com.

To see, print, or download the latest manual supplement, visit <u>http://us.fluke.com/usen/support/manuals</u>.

Safety Information

A **Warning** identifies conditions and procedures that are dangerous to the user. A **Caution** identifies conditions and procedures that can cause damage to the Product or the equipment under test.

Table 1 tells you about symbols used on the Product and in this manual.

<u>∧</u>Marning

To prevent eye damage and personal injury:

- Read all safety Information before you use the Product.
- Do not use the Product if it operates incorrectly.
- Use the Product only as specified, or the protection supplied by the Product can be compromised.
- Before you use the Product, inspect the case. Do not use the Product if it appears damaged. Look for cracks or missing plastic.

- See emissivity information for actual temperatures. Reflective objects result in lower than actual temperature measurements. These objects pose a burn hazard.
- Do not look directly into the laser with optical tools (for example, binoculars, telescopes, microscopes). Optical tools can focus the laser and be dangerous to the eye.
- Do not look into the laser. Do not point laser directly at persons or animals or indirectly off reflective surfaces.
- Replace the batteries when the low battery indicator shows to prevent incorrect measurements.
- Do not use the Product around explosive gas, vapor, or in damp or wet environments.
- Use the Product only as specified or hazardous laser radiation exposure can occur.

Symbol	Meaning	Symbol	Meaning
♪	Risk of danger. Important information. See Manual.	X	Do not dispose of this product as unsorted municipal waste. Go to Fluke's website for recycling information.
	Warning. Laser.	CE	Conforms to European Union directives.
Ê	Battery	N10140	Conforms to relevant Australian standards.

Table 1. Symbols

Maintenance

▲Caution

To avoid damage to the Product, do not leave the thermometer on or near objects of high temperature.

How to Change the Battery

To install or change the AA IEC LR06 battery, open the battery compartment and replace the battery as shown in Figure 16.

How to Clean the Product

Use soap and water on a damp sponge or soft cloth to clean the Product case. Carefully wipe the surface with a moist cotton swab. The swab may be moistened with water. See Figure 17.

Specifications

	62 MAX	62 MAX +	
Temperature Range	-30 °C to 500 °C (-22 °F to 932 °F)	-30 °C to 650 °C (-22 °F to 1202 °F)	
Accuracy	$ \begin{array}{l} \geq 0 \ ^{\circ}\text{C: } \pm 1.5 \ ^{\circ}\text{C or } \pm 1.5 \ ^{\circ}\text{o of} \\ \text{reading, whichever is} \\ \text{greater} \\ (\geq 32 \ ^{\circ}\text{F: } \pm 3 \ ^{\circ}\text{F or } \pm 1.5 \ ^{\circ}\text{o of} \\ \text{reading, whichever is} \\ \text{greater} \\ \geq -10 \ ^{\circ}\text{C to } < 0 \ ^{\circ}\text{C: } \pm 2 \ ^{\circ}\text{C} \\ (\geq 14 \ ^{\circ}\text{F to } < 32 \ ^{\circ}\text{F: } \pm 4 \ ^{\circ}\text{F}) \\ < -10 \ ^{\circ}\text{C: } \pm 3 \ ^{\circ}\text{C} \\ (< 14 \ ^{\circ}\text{F: } \pm 6 \ ^{\circ}\text{F}) \end{array} $	$ \begin{tabular}{lllllllllllllllllllllllllllllllllll$	
Response Time (95 %)	<500 ms (95 % of reading)	<300 ms (95 % of reading)	
Spectral Response	8 to 14 microns		
Emissivity	0.10 to 1.00		

	10:1	12:1	
Optical Resolution	(calculated at 90 % energy)	(calculated at 90 % energy)	
	((calculated at 90 % ellergy)	
Display Resolution	0.1 °C (0.2 °F)		
Dependentskility (0) of reading)	±0.8 % of reading or ±1.0 °C	±0.5 % of reading or ±0.5 °C	
Repeatability (% of reading)	(2 °F), whichever is greater	(1 °F), whichever is greater	
Power	1 AA IEC LR06 Battery		
Potton / Life	10 hours with laser and	8 hours with laser and	
Battery Life	backlight on	backlight on	
Weight	255 g (8.99 oz)		
Size	(175 x 85 x 75) mm (6.88 x 3.34 x 2.95) inches		
Operating Temperature	0 °C to 50 °C (32 °F to 122 °F)		
Storage Temperature	-20 °C to 60 °C (-4 °F to 140 °F), (without battery)		
Operating Humidity	10 % to 90 % RH non-condensing @ 30 °C (86 °F)		
Operating Altitude	2000 meters above mean sea level		
Storage Altitude	12,000 meters above mean sea level		

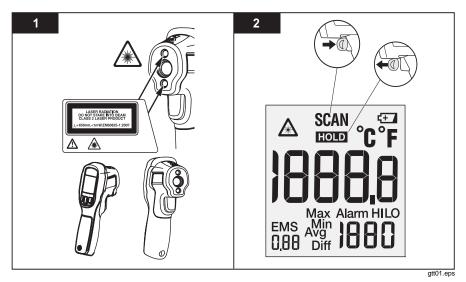
IP Rating	IP 54 per IEC 60529
Drop Test	3 meters
Vibration and Shock	IEC 68-2-6 2.5 g, 10 to 200 Hz, IEC 68-2-27, 50 g, 11 ms
EMC	EN 61326-1:2006 EN 61326-2:2006

Standards and Agency Approval

Compliance	EN/IEC 61010-1: 2001
Laser Safety	FDA and EN 60825-1 Class II

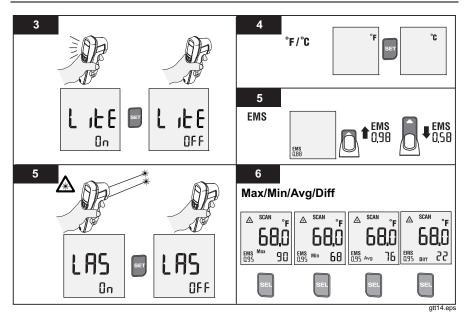


The Product

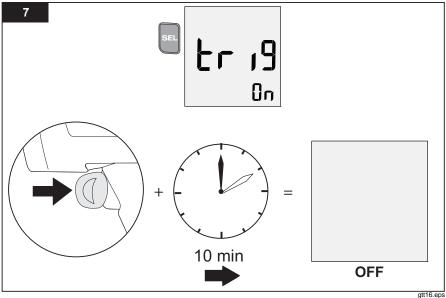


9

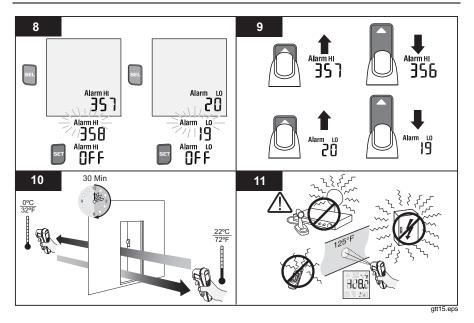
62 MAX/62 MAX + Users Manual



Infrared Thermometer The Product

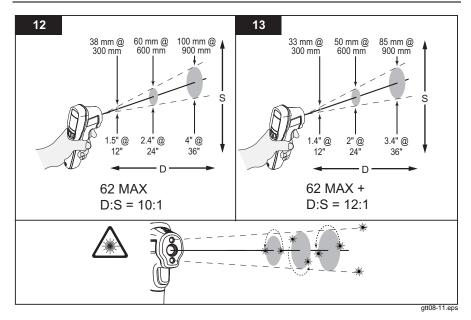


62 MAX/62 MAX + Users Manual

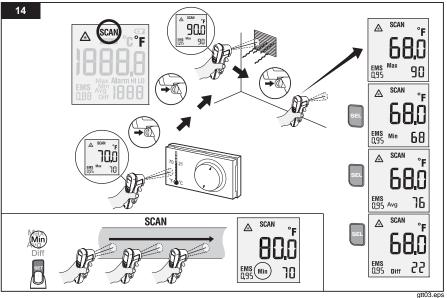


Infrared Thermometer

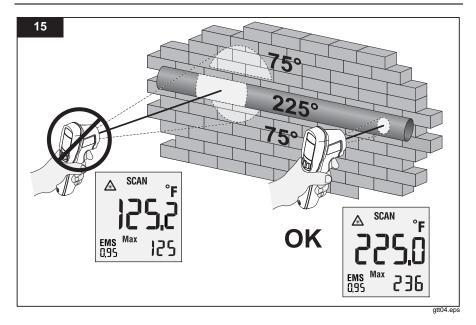


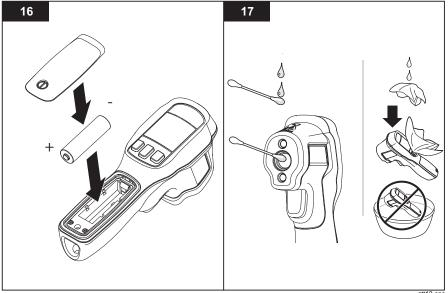


62 MAX/62 MAX + Users Manual



Infrared Thermometer The Product





gtt13.eps