

205 Westwood Ave Long Branch, NJ 07740 1-877-742-TEST (8378) Fax: (732) 222-7088 salesteam@Tequipment.NET

# MAGNETIC FIELD HITESTER FT3470-51/-52


Environmental Measuring Instruments

ΗΙΟΚΙ



# Complies with ICNIRP 2010

# **Providing robust support for 3-axis** magnetic flux density measurement



Measurement of environmental magnetic fields



Measurement of magnetic fields in the vicinity of electrical power equipment



Compliance testing of household appliances





(F

# Your one-stop solution for magnetic field measurement

The FT3470-50 Series complies with the ICNIRP 2010 guidelines as well as other relevant standards for evaluation testing.

# 1. International guidelines ICNIRP 2010 compliant.

The guideline value has been changed to  $200 \ \mu T$  (for public exposure) at 50/60 Hz. The FT3470-50 Series completely supports related measurements.

# 2. Magnetic field measurement methods The FT3470-50 Series complies with IEC 62110/IEEE 644 as well as IEC 62233.

3. Magnetic field measuring instrument requirements The FT3470-50 Series complies with IEC 61786.

### Measurement underneath transmission lines

The memory function is helpful when using the standard-defined measurement method for averaging readings taken at three different heights. The FT3470-50 series can also be used to take measurements at substations, underground lines, and pole-mounted transformers.



### Long-term measurement and waveform observation

Using the output function, the FT3470-50 series can be combined with the MEMORY HiCORDER MR8880-20 to observe waveforms, allowing the capture of level and waveform output.



### <Convenient functionality>

### Memory function

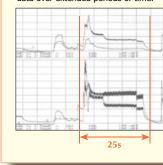
The instrument can store up to 99 measurement data points in its memory.



Saved data can be checked and deleted on-site.

#### Level output

The level output function allows RMS values to be recorded with a recorder or logger, making it useful for applications involving observation of data over extended periods of time.



#### Checking data on a computer

The bundled application software can be used to check measurement data. Compatible OS : Windows XP, Vista, 7 Functions : RMS logger, batch export and tester setup

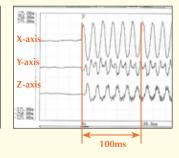
Storage format : CSV format



Batch capture: Measurement data recorded using the instrument's memory function can be imported to a computer with a single operation.

#### Waveform output

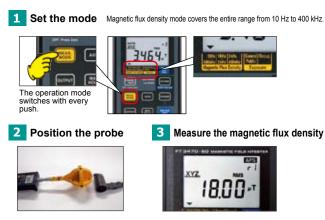
You can also observe magnetic field waveforms by connecting the instrument to an oscilloscope or recorder.



# **Features**

# **1** Simple operation for easy measurement

Procedure for measuring magnetic flux density (in microteslas)



The FT3470-50 series can also be used to measure exposure levels as defined by IEC/EN 62233 (compliant with the ICNIRP 2010 guidelines).

# **3.** Two 3-axis sensors

Select from two differently sized sensors according to the needs of your application.



ADVANTAGE

### 100cm<sup>2</sup> Sensor

Ships with the FT3470-51 and FT3470-52 Standard sensor for use with the IEC/EN 62233 standard. φ122×295Lmm, 220g



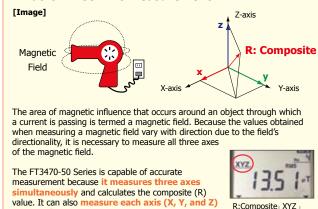
## 3cm<sup>2</sup> Sensor

Ships with the FT3470-52 Enables detailed analysis of magnetic field distribution for measurement targets. □27×165Lmm, 95g




The X-, Y-, and Z-axes of Hioki's 3-axis sensors are labeled, making it easy to identify the direction of magnetic fields.





separately





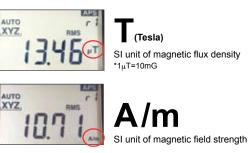
# Also consider: **POWER QUALITY ANALYZER PW3198**

Record and Analyze Power Supply Problems Simultaneously with a Single Unit The New World Standard for Power Quality Analysis



 Assess power quality problems in accordance with international standards (IEC61000-4-30 Class A) High-precision, gapless recording (V: ± 0.1 % rdg., A and W: ± 0.2 % rdg. ± 0.1 % f.s.) •CATIV 600V - Safe enough for incoming power lines High-order harmonics and up to 80kHz bandwidth Wide dynamic input range and rated up to 6000V peak All standard interfaces included (LAN, USB, SD card) Synchronize multiple devices with optional GPS BOX

# 2. User-selectable display units





What is Three-Axis Measurement?

(Gauss) Unit of magnetic flux density



AUTO XYZ

> The FT3470-50 series can use different units of magnetic flux density as required by the applicable standard or regulation.

### З

## **Specifications**

Measurement accuracy will be maintained when the tester and sensor are used in an environment where the temperature is 23°C ±5°C and humidity is 80% RH or less with no condensation

Basic s	pecificatio	ons		
Magnetic flux density		10Hz to 400kHz/ 10Hz to 2kHz/ 2kHz to 400kHz		
Exposure level		General Public/ Occupational		
Indicated axes		X, Y, Z/ R (measured axes: X, Y, Z)		
Measurement method		True RMS		
Range switching		Auto/ manual		
Display update rate		Slow function off: 250msec. Slow function on: 2sec. (Slow function: Functionality for applying the 1-sec RMS value integration time required by IEC/EN 62233)		
Crest factor		3 or less But exposure level (occupational) for r1 is 1.45 or less.		
Function		Switching magnetic flux density (T, A/m, G), Slow function, Maximum value hold, Memory function (99 measurements), Auto power off, Buzzer sound		
Interface		USB1.1		
Storage environment		-10 to 50°C, 80% RH or less (no condensation)		
Operating environment		0 to 40°C, 80% RH or less (no condensation)		
Period of guara	nteed accuracy	1 year		
Power supply		Four LR6 alkaline batteries 1.5V, Rated power supply voltage DC1.5V×4, AC adapter 9445-02		
Continuo	ous	Approx. 10 h (with sensor connected, continuous, low load		
usage		operation)		
Dimensio	ons	100W×150H×42D mm (3.94"W×5.91"H×1.65"D)		
Mass		870g (30.7 oz)		
Applicable standards		Safety EN61010 EMC EN61326, EN61000-3-2, EN61000-3-3		
Standard of	ompliance	IEC61786		
Output		·		
Output mode		Magnetic flux density (T), Exposure level (%)		
Output type	MON	Waveform output for each axis (X, Y, Z)		
	REC	Composite RMS value level output (output via the X-axis) Exposure level output (output via the X-axis)		
Output	MON	±3.5% rdg.± 3mV (±5.0% rdg.±3mV when the exposure level is or exceeds 1kHz)		
accuracy	REC	±3.5% rdg.± 10mV		
		0.1 mV/display value count		

#### Magnetic flux density accuracy specifications

#### FT3470-51/52 (with 100cm<sup>2</sup> Sensor)

(with four Sensor)						
Measurement items	Range	Measurement mode	Prescribed accuracy range	Measurement accuracy		
	r0	10Hz-400kHz 10Hz-2kHz 2kHz-400kHz	0.050 to 2.000 µT	±3.5% rdg.± 0.5% f.s.		
X Y	r1		0.50 to 20.00 µT	(50Hz to 100kHz		
Z	r2		5.0 to 200.0 µT	when in		
2	r3		0.050 to 2.000 mT	10Hz-400kHz mode)		
R	r0	10Hz-400kHz 10Hz-2kHz 2kHz-400kHz	0.100 to 3.464 µT	±3.5% rdg.± 0.5% f.s.		
	r1		1.00 to 34.64 µT	(50Hz to 100kHz		
	r2		10.0 to 346.4 µT	when in		
	r3	ZRITZ FOORITZ	0.100 to 3.464 mT	10Hz-400kHz mode)		

#### FT3470-52 (with 3cm<sup>2</sup> Sensor)

Measurement items	Range	Measurement mode	Prescribed accuracy range	Measurement accuracy
X Y Z 1	r0	10Hz-400kHz 10Hz-2kHz	0.200 to 2.000 $\mu$ T	±3.5% rdg.± 0.5% f.s. (50Hz to 100kHz when in
		2kHz-400kHz	0.050 to 2.000 µT	
	r1	10Hz-400kHz	0.50 to 20.00 µT	
	r2	10Hz-2kHz	5.0 to 200.0 µT	10Hz-400kHz mode)
	r3	2kHz-400kHz	0.050 to 2.000 mT	
R	r0	10Hz-400kHz 10Hz-2kHz	0.400 to 3.464 $\mu$ T	±3.5% rdg.± 0.5% f.s. (50Hz to 100kHz
		2kHz-400kHz	0.100 to 3.464 µT	
	r1	10Hz-400kHz	1.00 to 34.64 µT	when in
	r2	10Hz-2kHz	10.0 to 346.4 µT	10Hz-400kHz mode)
	r3	2kHz-400kHz	0.100 to 3.464 mT	

#### Exposure level (General Public/ Occupational)

Measurement items	Range	Measurement mode	Measurement accuracy	
X, Y, Z	r0	0.50 to 20.00 %	$\pm 3.5\%$ rdg. $\pm 0.5\%$ f.s. for smoothed edge	
	r1	5.0 to 200.0 %	50 Hz to 1 kHz operation	
R	r0	1.00 to 34.64 %	$\pm 5.0\%$ rdg. $\pm 0.5\%$ f.s. for smoothed edge	
	r1	10.0 to 346.4 %	1 kHz to 100 kHz operation	

\*Smoothed edge: Exposure level is here defined as the time doman evalution introduced in IEC/ EN 62233 applied to the magnetic flux density indicated in the ICNIRP 2010 Guidelines.)

# **Ordering Information**

### **MAGNETIC FIELD HITESTER FT3470-51**

T is used.

#### Packing contents:

Output rate

Magnetic Field HiTester FT3470-50, 100cm<sup>2</sup> Sensor, AC Adapter (9445-02 or 9445-03 (EU)), Instruction manual, CD (PC application software), USB cable, LR6 alkaline battery×4, Carrying Case



An output rate based on the magnetic flux density unit

### **MAGNETIC FIELD HITESTER FT3470-52**

### Packing contents:

Magnetic Field HiTester FT3470-50, 100cm<sup>2</sup> Sensor, 3cm<sup>2</sup> Sensor, AC Adapter (9445-02 or 9445-03 (EU)), Extention Cable 9758, Output Cable 9759, Instruction manual, CD (PC application software), USB cable, LR6 alkaline battery×4, Carrying Case



100cm<sup>4</sup>

Sensor

FT3470-50

### Options

Extension Cable 9758 (1.5m, for connecting a sensor and the instrument) Output Cable 9759 (1.5m, with three BNC jacks on the output end) AC Adapter 9445-02 AC Adapter 9445-03 (EU)





Note: Company names and Product names appearing in this catalog are trademarks or registered trademarks of various companies.



### Headquarters :

81 Koizumi, Ueda, Nagano, 386-1192, Japan TEL +81-268-28-0562 / FAX +81-268-28-0568 http://www.hioki.co.jp / E-mail: os-com@hioki.co.jp

### HIOKI USA CORPORATION :

6 Corporate Drive, Cranbury, NJ 08512 USA TEL +1-609-409-9109 / FAX +1-609-409-9108 http://www.hiokiusa.com / E-mail: hioki@hiokiusa.com

HIOKI (Shanghai) Sales & Trading Co., Ltd. : 1608-1610,Shanghai Times Square Office, 93 Huai Hai Zhong Road Shanghai, P.R.China POSTCODE: 200021 TEL +86-21-63910090/63910092 FAX +86-21-63910360 http://www.hioki.cn / E-mail: info@hioki.com.cn

3cm<sup>2</sup>

Sensor

Beijing Office : TEL +86-10-84418761 / 84418762 Guangzhou Office : TEL +86-20-38392673 / 38392676

HIOKI INDIA PRIVATE LIMITED : Khandela House, 24 Gulmohar Colony Indore 452 018 (M.P.), India TEL +91-731-4223901, 4223902 FAX +91-731-4223903 http://www.hioki.in / E-mail; info@hioki.in

HIOKI SINGAPORE PTE. LTD. : 33 Ubi Avenue 3, #03-02 Vertex, Singapore 408868 TEL +65-6634-7677 FAX +65-6634-7477 E-mail: info@hioki.com.sg

DISTRIBUTED BY

