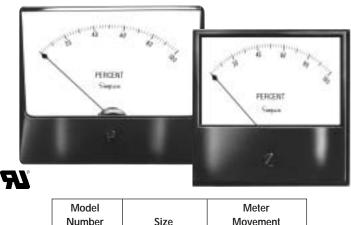
4-20 mA Process



- Rugged and Durable
- UL Recognized
- \pm 2% Accuracy F.S.
- Self-Shielded Meter Movements
- Custom Dials Available
- Built to ANSI C39.1 Specifications

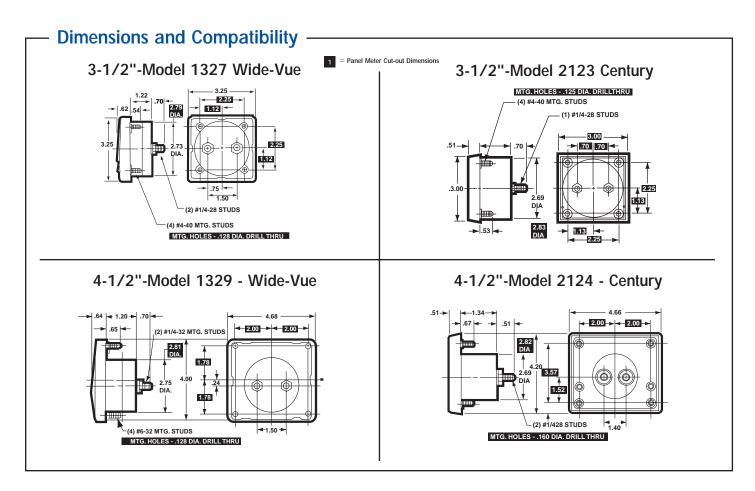
Wide-Vue & Century Styles



| woder | | IVIELEI |
|--------|--------|----------|
| Number | Size | Movement |
| 2123 | 3-1/2" | Annular |
| 1327 | 3-1/2" | Annular |
| 1329 | 4-1/2" | Annular |
| 2124 | 4-1/2" | Annular |

Responding to your process control metering needs, Simpson has expanded its panel meter product line to include 4-20 DC mA current loop, analog meters in our most popular styles: Wide-Vue and Century styles. Perfect for many process applications such as temperature, pressure and flow, these meters all have Simpson's magnetically selfshielded meter movement - where calibration is unaffected by stray magnetic fields or mounting - and are rated at $\pm 2\%$ full scale (F.S.) accuracy. The Wide-Vue and Century styles feature dials with a 0 to 100% scale.

All Simpson panel meters can be tailored to fit your special application requirements with custom dials, etc. Bezel kits are also available for the 3-1/2" and 4-1/2" Wide-Vue panel meter to provide an alternative look and semi-flush mounting.



Specifications -

| Accuracy: | ±2% F.S. | Case: | High density black phenolic |
|----------------|--|---------------|---|
| Movement: | Model 3623: Shallow core magnet All other models: Annular, self-shielding | Resistance: | Model 3623: Die cast with phenolic inserts $5\Omega \pm 15\%$ |
| Suspension: | Pivot and jewel | Operating | |
| Tracking: | ±3% | Temperature: | -4°F to +149°F (-20°C to +65°C) |
| Shielding: | Calibration is unaffected by magnetic panel mounting. | Pointer: | Models 1327, 1329: Spade pointer, with black matte finish |
| Response Time | 1.5 seconds maximum | | Models 2123, 2124: Knife-edge, with black matte finish. |
| Overload | | Scale Length: | Model 1327: 3.04" (77.0mm) |
| (1 sec.): | 10 times F.S. | | Model 1329: 3.82" (97mm) |
| Overload | | | Model 2123: 2.75" (70mm); |
| (Continuous): | 1.5 times F.S. | | Model 2124: 4.09" (104mm) |
| Repeatability: | 2% | Net Weight: | Models 1327, 2123: 8oz (.23kg) |
| Dial: | Sharp clear scale. Each dial arc is calibrated to track the | | Models 1329, 3623: 9oz (.26kg) |
| | specific type of movement used. | | Models 2124: 11oz (.31kg) |
| | | | |

Catalog No.

35025

35026

35028

Model

2123

1327

1329

2124

– Ordering Information -

Style

Century

Wide-Vue

Wide-Vue

Century

| – Function Reference Table |
|----------------------------|
|----------------------------|

For your convenience, the table below lists Wide-Vue models for other electrical monitoring functions and page reference.

| | Style | |
|--------------------|----------|---------|
| Function | Wide-Vue | Century |
| AC Current | E11 | E15 |
| AC Voltage | E31 | E35 |
| DC Current | E51 | E55 |
| DC Voltage | E71 | E75 |
| Percent Motor Load | E97 | E99 |
| Watts | E105 | E107 |

- Accessories -

Size

3-1/2

3-1/2"

4-1/2

4-1/2"


Wide View Bezel Kits

Behind panel bezels are available for the 3-1/2" and 4-1/2" Wide-Vue style meters to give your equipment a modern appearance. Bezels are die cast with an attractive black satin finish and are designed for behind panel mounting on material thickness of 1/8" to 3/16". Bezel kits may be ordered separately for use with existing meters. All mounting hardware hardware and installation instruction are included.

| Meter Size | For Models | Catalog No. |
|------------|------------|-------------|
| 3-1/2" | 1327 | 01253 |
| 4-1/2" | 1329 | 01123 |

- Engineer's Notes -





Revised 3/10/03