

Repair Parts Sheet

WAP Series Air Pump

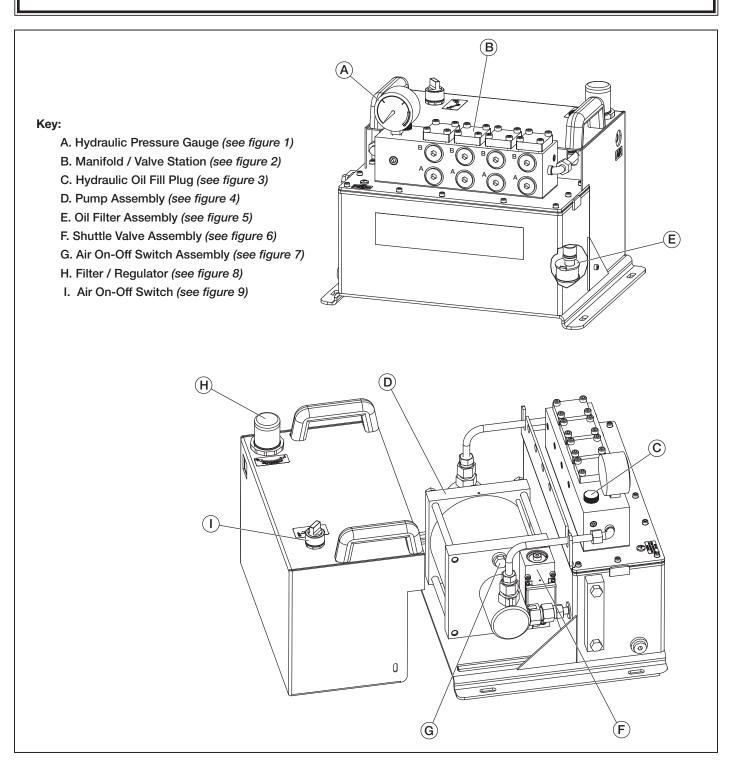
Models WAP07008D, WAP15008D and WAP30008D

L4185 Rev. A 01/2018

For date codes beginning with the letter "A".

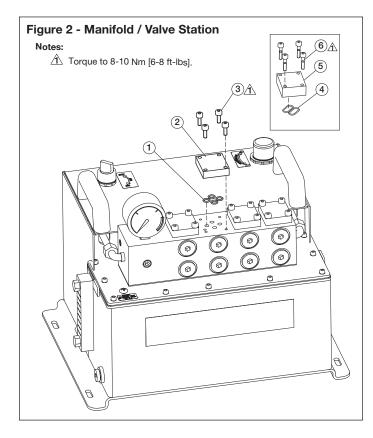
To Protect Your Warranty, Use Only ENERPAC Hydraulic Oil.

Enerpac recommends that all kit components be installed to insure optimum performance of the repaired product.

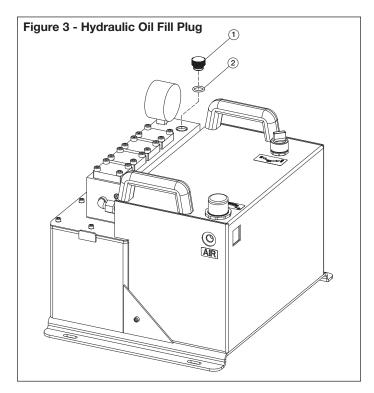


Parts List for Figure 1					
Item Part Number Qty. Description					
1	1 G2517SL 1 Hydraulic Pressure Gauge				
Notes:					
Apply	Apply Teflon tape to threads of gauge.				

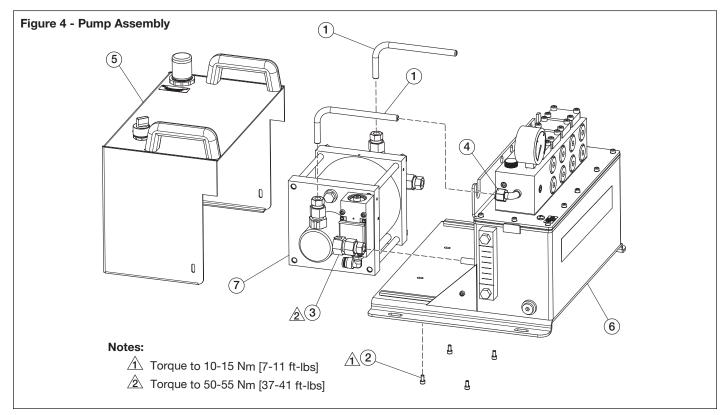
Torque 1.5 to 3 turns after hand tight, 34 Nm max. [25 ft-lbs].



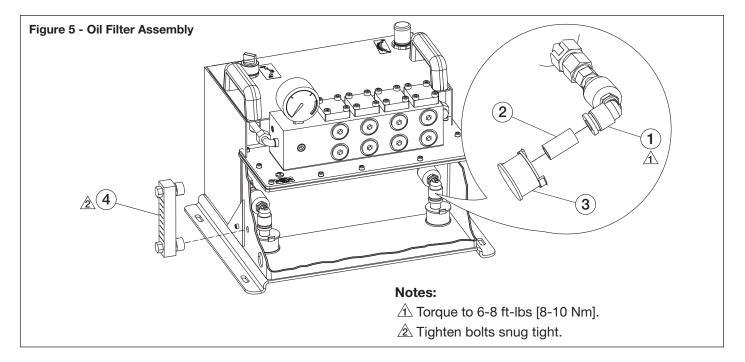
Parts List for Figure 2					
Item	Part Number	Qty.	Description		
1	+	4	O-Ring (-012)		
2	+	1	Cover Plate, D03		
3	*	4	Socket Hd Cap Screw, #10-24 x 7/8" long		
4	•*•	2	O-Ring (-016)		
5	*	1	Cross Over plate		
6	*	4	Socket Hd Cap Screw, #10-24 x 1" long		
	luded in MC1 Cover µ luded in MC2 Cross (



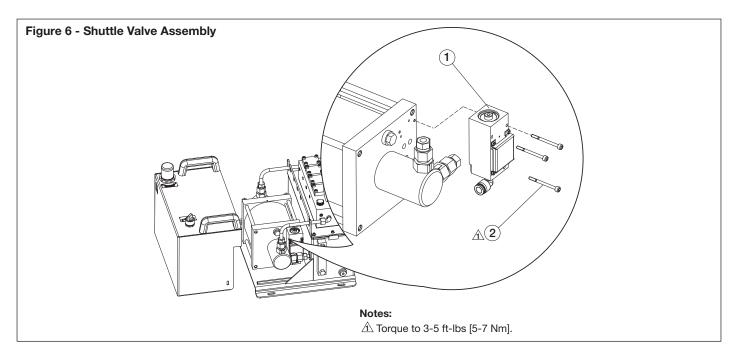
	Parts List for Figure 3					
Item	Part Number	Qty.	Description			
1	- DW1700900SR	1	Plug			
2	DW17009005R	1	O-Ring			



	Parts List for Figure 4								
It	em	Part Number	Qty.	Description		Item	Part Number	Qty.	Description
	1		2	Pipe-Elbow		6		1	Tank Assembly
	2		4	Bolt M5-0.8 x 10 mm LG			DX7025900SR	1	Pump Assembly, 70 bar
	3		2	Connector		7	DX7026900SR	1	Pump Assembly, 150 bar
	4		2	Connector			DX7027900SR	1	Pump Assembly, 300 bar
	5		1	Cover Assembly					

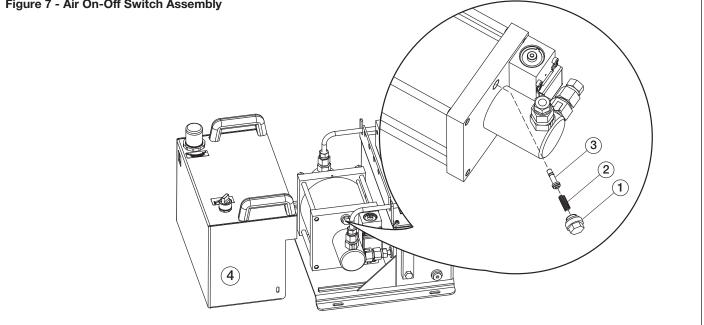


Parts List for Figure 5				
Item	Part Number	Qty.	Description	
1		2	Connector	
2		2	Adapter	
3	DC9178118SR	2	Oil Filter (Suction Strainer)	
4	DX9153022SR	1	Oil Level Gauge	

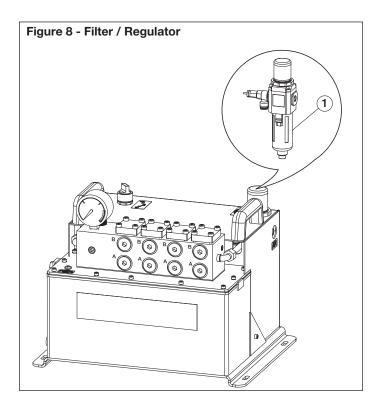


Parts List for Figure 6				
Item	Part Number	Qty.	Description	
1	DX7040900SR	1	Air Shuttle Valve Assembly	
2		3	Bolt, M4 x 0.7 x 50 mm Lg. (included with item 1)	

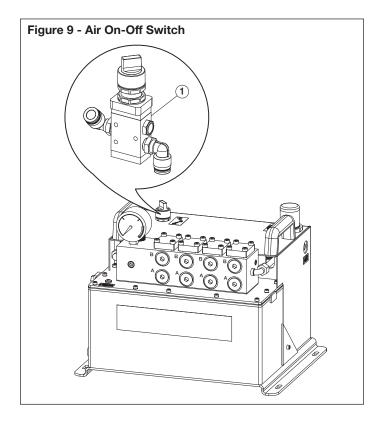
Figure 7 - Air On-Off Switch Assembly



Parts List for Figure 7				
Item	Part Number	Qty.	Description	
1	*	1	Cap Assembly	
2	*	1	Coil Spring	
3	*	1	Piston Assembly	
★ Inc	★ Included in DX7058900SR Air Switch Assembly			



Parts List for Figure 8						
Item	Part Number	er Qty. Description				
1	DX9070118SR	1	Filter/Regulator Assembly			
Notes	Notes:					
Pneu	matic fittings NO	Pneumatic fittings NOT included with new filter/regulator.				



Parts List for Figure 9				
Item Part Qty. Description				
1	1 DX9044660SR 1 Air On-Off Switch Assembly			
Notes: Pneumatic fittings NOT included with new air on-off switch.				

NOTES

