IPM-Series, Internal Mechanical Pullers ENERPAC 2

▼ Shown: IPM3



IPM Series

Maximum Reach:

1.77 - 3.11 inches

Spread Range:

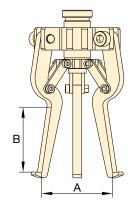
0.98 - 3.94 inches

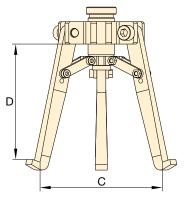


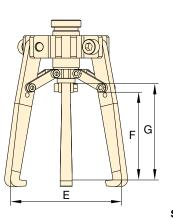
IMPORTANT!

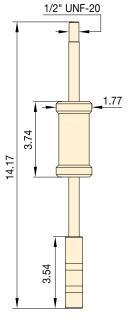
Always wear Safety Goggles and Gloves while using pullers.

- Remove bearings or other shaft-mounted parts where no spindle support is available
- Slide hammer allows for application of safe, high-impact force
- Includes two sets of jaws for internal and external pulling applications









Slide Hammer Dimensions (in)

▼ DIMENSIONAL CHART

Model	Internal Jaw Dimensions (in)			Standard Jaw Dimensions (in)							Weight
Number				Internal Configuration			External Configuration				
	Spread Diameter		Maximum Spread Reach Diameter		Maximum Reach		ead neter	Maximum Reach			
	Α		В	С		D	E		F	G	
	(min)	(max)		(min)	(max)		(min)	(max)			(lbs)
IPM3	0.98	2.36	1.77	2.36	3.94	3.11	0.59	2.95	2.16	2.75	4.60

200 www.enerpac.com