

29.12.2015

USB Spectrum Analyzers

USB controlled Spectrum Analyzer Series SPECTRAN X - Extremly high sensitivity (max. -170dBm/Hz)

Wide frequency range coverage from 1Hz to 9,4GHz

References / examples of proof:

- Fraunhofer IOSB, Germany
- Würth Elektronik, Germany
- Rohde & Schwarz, Indonesia
- University of Victoria, Canada
- Bank of Canada, Ottawa, Canada
- Chongqing University, China



Specifications

SPECTRAN[®] **HF-6060 V4** <u>X</u> (10MHz - 6GHz)

- 14Bit Dual-ADC
- DDC Hardware-Filter
- 150 MIPS DSP (CPU)
- Frequency range: 10MHz to 6GHz
- AVG Noise Level (DANL): -135dBm(1Hz)
- AVG Noise Level (DANL) PreAmp: -150dBm(1Hz)
- AbsMax Level: +10dBm
- Lowest possible SampleTime: 1mS
- Typ. accuracy: +/- 2dB
- Standards-conformant exposure limits (ICNIRP, BGV B11, BlmSchV etc.)
- Dimensions (L/W/D): (210x140x25) mm
- Weight: 700gr
- Warranty: 10 years

SPECTRAN® HF-6080 V4 X (10MHz - 8GHz)

- 14Bit Dual-ADC
- DDC Hardware-Filter
- 150 MIPS DSP (CPU)
- Frequency range: 10MHz to 8GHz
- AVG Noise Level (DANL): -145dBm(1Hz)
- AVG Noise Level (DANL) PreAmps: -160dBm(1Hz)
- AbsMax Level: +10dBm
- Lowest possible SampleTime: 1mS
- Typ. accuracy: +/- 2dB
- Standards-conformant exposure limits (ICNIRP, BGV B11, BlmSchV etc.)
- Dimensions (L/W/D): (210x140x25) mm
- Weight: 700gr
- Warranty: 10 years

SPECTRAN® HF-60100 V4 X (9kHz/1MHz - 9,4GHz)

- 14Bit Dual-ADC
- DDC Hardware-Filter
- 150 MIPS DSP (CPU)
- Frequency range: 1MHz (9kHz with Option 900) to 9,4GHz
- AVG Noise Level (DANL): -155dBm(1Hz)
- AVG Noise Level (DANL) PreAmps: -170dBm(1Hz)
- AbsMax Level: +20dBm
- AbsMax Level: +40dBm (Option)
- Lowest possible SampleTime: 1mS
- Typ. accuracy: +/- 1dB
- Standards-conformant exposure limits (ICNIRP, BGV B11, BImSchV etc.)
- Dimensions (L/W/D): (210x140x25) mm
- Weight: 700gr
- Warranty: 10 years

SPECTRAN[®] **NF-5030** <u>X</u> (1Hz - 1MHz/30MHz)

- Incl. Option 005 (12 Bit DDC Frequency Filter)
- 65 MSPS
- Frequency range: 1Hz to 1MHz (optional 30MHz)
- Typ. level range Analog in: 200nV to 200mV / -150dBm (Hz)
- Typ. accuracy: 3%
- Superfast FFT spectrum analysis
- High-performance DSP (Digital Signal Processor)
- DIN/VDE 0848 Exposure limit calculation!
- True RMS signal strength measurement
- Average (AVG) measurement
- Dimensions (L/W/D): (210x140x25) mm
- Weight: 700gr
- Warranty: 10 years











Description



Spectrum Analysis from 1Hz - 9,4GHz

Find radiation sources in your surroundings. Find their respective frequencies and signal strengths, including PC-Software exposure limits display.

Due to the design and the associated shielding (3mm Aluminum housing) the Spectran X Desktop Analyzer is perfectly suitable for EMC measurements.

The highly complex calculations in spectrum analysis incl. exposure limit calculation is being performed by a highend Analysis Software which runs on almost all platforms (Windows, MAC OS, Linux).

Accurate, sensitive, affordable and beautiful exterior - what more could you ask?

Highlights

Each Spectran X Desktop Spectrum Analyzer combines the following Highlights:

- 100% controlled by USB
- 100% powered by the external power supply
- Incl. OmniLOG 90200 Antenna (perfect to measure GSM or UMTS)
- 50 Ohm SMA input
- Internal speaker (which can be switched off)
- Audio out for the use of PC based FFT analyzer software
- Very good shielding (3mm aluminum housing)
- Highend, milled aluminum housing made of one piece (no cast part)



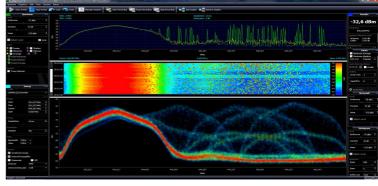




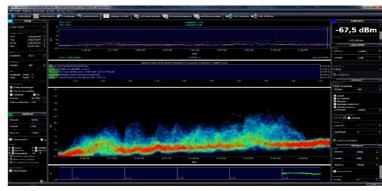
Professional PC analysis software (included)

The included PC PRO Analyzer Software for the Spectran X Desktop Spectrum Analyzer offers a huge functionality:

- MULTI-device capability! Remote control of several SPECTRAN units. These can be controlled and their data displayed at once on a single PC.
- HIGH-RESOLUTION!, freely scalable, coloured spectrum display with falloff function..
- Display of channel identifiers! for EXACT identification of providers.
 Channel numbers etc. freely programmable and extensible!
- Up to 10! markers with frequency and level display.
- Intuitive zoom control with very comfortable frequency adjustment.
- High quality "waterfall"-display with TIMECODE. Colour scale freely configurable. Size freely scalable. Optional display of data DIRECTLY ON TOP OF THE GRAPH by pointing with your mouse and CTRL-clikking!
- High-resoution SLOT ANALYSER with 3D display!
- SUPER-LOGGER: ALL data can be written to disk continuously. File format is readable by spreadsheet applications, for creating custom reports, etc.
- Freely positionable windows for comfortable entry of frequency, RBW, sweeptime etc. etc.
- Various pre-defined profiles for DECT, UMTS, GSM, WLan etc. etc. for instant recall. Incl. optimal parameters and extensive channel information! Freely programmable and extensible!
- Independant main display with SIMULTANEOUS display of dBm, dBµV, V/m, W/m2 and A/m, each with AUTORANGE. Freely transposable and scalable.
- SUPERB exposure limit display with various profiles (ICNIRP, Salzburg precautionary values, ECOLOG, etc. etc.). Freely programmable with a virtually infinite amount of display options.
- Functionality to update SPECTRAN measurement device firmwares.
- Filemanager and COMPILER for creation and management of YOUR OWN PROGRAMS for SPECTRAN measurement devices.
- "Rename" option for renaming any of your SPECTRAN units (for example, including location) for better identification
- etc. etc. etc.



GSM Signal



WiFi Signal

Scope of delivery

- Desktop-Spectrum-Analyzer in a milled aluminum housing
- PC/MAC/LINUX Analyzer Software on CD
- OmniLOG 90200 Antenna (only HF V4 X)
- International Power Supply
- Aaronia USB-Cable
- Aluminum Transportcase
- Cleaning Brush

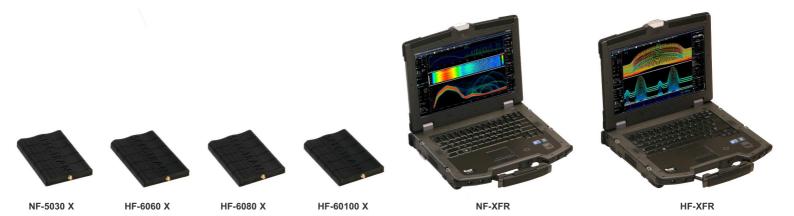


SPECTRAN® USB Spectrum Analyser APPLICATION EXAMPLES: Pre-Compliance test, conductive EMC/EMI test, exposure limit measurement etc.



	Professional				Outdoor	
Specifications basic unit ⁽¹⁾	NF-5030 X	HF-6060V4 X	HF-6080V4 X	HF-60100V4 X	NF-XFR	HF-XFR
Frequency Range (min)	1Hz	10MHz	10MHz	1MHz	1Hz	1MHz
Frequency Range (max)	30MHz	6GHz	8GHz	9,4GHz	30MHz ⁽²⁾	9,4GHz
Optional PEAK Power-Detector (Maximum usable frequency)(3)	-	6GHz	8GHz	10GHz	-	10GHz
DANL (Displayed Average Noise Level)(2)	200nV	-135dBm(1Hz)	-145dBm(1Hz)	-155dBm(1Hz)	200nV	-155dBm(1Hz)
DANL (Displayed Average Noise Level) with Preamps (Option 020, 321)(2)	-	-150dBm(1Hz)	-160dBm(1Hz)	-170dBm(1Hz)	-	-170dBm(1Hz)
Max. Power at RF input	2V ⁽²⁾	+10dBm	+10dBm	+40dBm ⁽²⁾	2V ⁽²⁾	+40dBm ⁽²⁾
RBW (Resolution bandwidth) (min)	0,3Hz	10kHz	3kHz	200Hz ⁽²⁾	0,3Hz	200Hz
RBW (Resolution bandwidth) (max)	1MHz	50MHz	50MHz	50MHz	1MHz	50MHz
EMC Filter 200Hz, 9kHz, 120kHz, 200kHz, 1,5MHz, 5MHz	-	-	-	√	-	√
Demodulator	AM/FM	AM/FM	AM/FM/PM	AM/FM/PM/GSM	AM/FM	AM/FM/PM/GSM
Detector	RMS/MinMax	RMS/MinMax	RMS/MinMax	RMS/MinMax	RMS/MinMax	RMS/MinMax
Units dBm, dBµV, V/m, A/m, W/m² (dBµV/m, W/cm² etc. via PC software)	V, dBV	√	✓	✓	V, dBV	✓
Lowest Sample Time	10mS	10mS	10mS	5mS	10mS	5mS
Accuracy (typical)	+/-3%	+/-2dB	+/-2dB	+/-1dB	+/-3%	+/-1dB
Highlights						
Real-time remote control via USB	✓	√	√	✓	internal	internal
Calibration setup (antenna, cable, attenuator etc.)	√	√	√	✓	√	√
Exposure limit calculation according to ICNIRP, EN55011, EN55022 etc.	√	ICNIRP only	ICNIRP only	√	√	√
Extended full ICNIRP range	-	-	-	√	-	√
Suitable for Pre-Compliance test	√	-	-	✓	√	√
Suitable for conductive EMC/EMI test	√	-	-	✓	√	√
Real-time limit calculation, limit line display and limit percentage bar display	√	√	√	√	√	✓
Time Domain and fast Zero Span sweep incl. DECT and Time Slot Analyzer	-	√	√	√	-	√
Unlimited longtime recording and playback feature	√	√	√	✓	√	✓
Simultaneously displays frequency and signal strength	√	√	√	√	√	✓
Multiple unit handling and unlimited multiple window handling	✓	√	√	✓	✓	√
Number of marker (showing frequency and field strength simultaneously)	unlimited	unlimited	unlimited	unlimited	unlimited	unlimited
Spectrum, waterfall, persistance and level vs time display	✓	√	√	✓	✓	√
Sweep, AVG, Max, Min and Hold function	✓	√	√	✓	✓	√
Unlimited number of sweep points, resolution and display size	✓	✓	✓	✓	14" TFT	14" TFT
Supports programming of custom P-Code, C++ based custom software support	✓	✓	✓	✓	✓	✓
Free of charge firmware update (via Intenet)	✓	√	√	√	✓	√
14Bit Dual-ADC & DDC hardware filter	-	√	√	√	-	√
150MIPS high performance DSP (Digital Signal Processor)	-	√	√	√	-	√
Vector power measurement (I/Q) and True RMS	✓	√	✓	√	√	√
Solid 3mm aluminum housing with excellent shielding performance	√	√	√	✓	-	-
Integrated rechargable battery	-	-	-	-	√	✓
Internal speaker	√	√	√	✓	√	✓

Please continue on next page



SPECTRAN® USB Spectrum Analyser

APPLICATION EXAMPLES: Pre-Compliance test, conductive EMC/EMI test, exposure limit measurement etc.



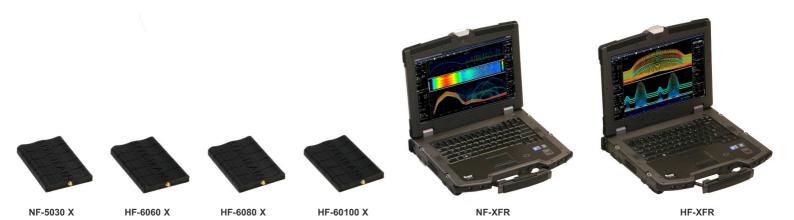
Connectors / Interface		Profes	Outdoor			
	NF-5030 X	HF-6060V4 X	HF-6080V4 X	HF-60100V4 X	NF-XFR	HF-XFR
50Ohm SMA input (f)	high impedance	. 🗸	✓	√	high impedance	√
USB 1.1/2.0	✓	✓	√	√	2x	2x
Audio output (2,5mm jack)	✓	✓	√	√	3,5mm jack	3,5mm jack
Charger plug (max. 12V)	✓	✓	√	√	✓	√
Included In Delivery						
HyperLOG EMC directional LogPer antenna (model)	-	-	-	-	-	60100 (black)
OmniLOG 90200 radial isotropic antenna	-	✓	✓	✓	-	✓
Rechargable Battery	-	-	-	-	✓	√
Battery charger and/or power supply incl. international adapter set	✓	✓	✓	✓	no adapter set	no adapter set
Aluminum carrying case with foam protection	✓	✓	✓	✓	-	-
Detailed English manual (on CD)	✓	✓	✓	✓	installed	installed
Analyzer Software for MAC-OS, Linux and Windows (on CD)	✓	✓	✓	✓	installed	installed
1m SMA Cable	-	-	-	-	-	√
SMA Tool	✓	✓	✓	✓	✓	√
USB Cable (special EMC screened version)	✓	√	√	√	installed	installed
Available Options (extra charge)						
Option 002 (high accurate 0,5ppm TCXO timebase)	-	-	-	√	-	installed
Option 005 (12Bit DDC for ultra high sensitivity)	✓	-	-	-	installed	-
Option 008 (20MHz frequency expansion. New range: 1Hz-20MHz)	✓	-	-	-	installed	-
Option 010 (30MHz frequency expansion. New range: 1kHz-30MHz)	√	-	-	-	✓	-
Option 020 (15dB internal low noise preamplifier, switchable)	-	✓	✓	√	-	installed
Option 20x (Real-time Broadband Peak Power Meter)	-	√	√	✓	-	√
Option UBBV1 (40dB external preamplifier 1MHz-1GHz)	-	✓	✓	√	-	✓
Option UBBV2 (40dB external preamplifier 1MHz-10GHz)	√	✓	✓	√	✓	✓
Optional Accessories						
DC-Blocker (protects the input against DC voltage)	√	√	✓	✓	✓	√
20dB Attenuator (expands the measurement range by 20dB)	√	✓	✓	√	✓	√
PBS1 Near Field Probe Set (passive)	-	-	-	√	-	✓
PBS2 Near Field Probe Set (active, incl. UBBV2 preamplifier)	✓	-	-	√	√	√
ADP1 Active Differential Probe (conductive measurement)	✓	-	-	√	✓	✓
GEO10 Vibrationsensor (4Hz-1kHz)	√	-	-	-	√	-
GEO14 Vibrationsensor (10Hz-1kHz)	√	-	-	-	√	-
5m or 10m low loss SMA cable	-	√	√	√	-	√
Calibration Resistor (for noise floor calibration, SMA)	-	√	√	√	-	√
Calibration Certificate	-	✓	√	✓	-	√

⁽¹⁾ The new V5 real-time spectrum analyser generation up to 80GHz is already in development. Please contact us for further details!
Preliminary specifications dated 01.07.2011. The NF, V4 and XFR series are available with latest Beta firmware. The Beta firmware is constantly in development. Some functionality may still be limited and not fully to specifications (Beta status). By regularly checking our homepage for updates, you can always keep your measurement device up-to-date. As soon as V1.0 of the firmware is released, all functionality and features will be fully available. Range, sensitivity and accuracy can change depending on frequency, setup, antenna and used parameters. Precision datas are based on Aaronias calibration-reference under specific test conditions. Unless otherwise stated, these specifications are according to the following reference conditions: Ambient temperature 22±3°C, relative air humidity 40% to 60%, continuous wave signal (CW), RMS detection.

(2) V4 DANL @3,6009GHz. V4 internal: +20dBm. V4 external (with optional 20dB attenuator): +40dBm. V4 standard: 1kHz. Only with option 002 down to 200Hz.

NF standard: 1MHz. Only with option 010 up to 30MHz. NF standard: 200mV. Only with optional 20dB Attenuator up to 2V.

(3) Depending on frequency the option 20x offers a sensetivity down to -50dBm and max. +10dBm, with optional 20dB attenuator +30dBm.



Options & Accessories

Option 020: Internal 15dB low-noise preamplifier

This option provides an internal, super low-noise 15dB preamplifier, enabling maximum performance particularly when measuring extremely weak signals. It is switched via a TRUE RF switch. There really is no excuse for not ordering this one, considering its very attractive price!

The maximum sensitivity of the V4 X series without option 020 is lower by 15dB.

Order/Art.-No.: 177

Option 002: 0,5PPM TCXO timebase

(Only available for Spectran® HF-60100 V4 X).

This highly precise TCXO timebase, which has been especially developed for the SPECTRAN®, offers significantly reduced phase noise (jitter). This will allow the use of far narrower filters (in development), which will in turn vastly enhance sensitivity. To fully exploit the maximum sensitivity of the HF-60100 V4 X, this option is indispensable! Furthermore, the TCXO timebase allows far more accurate frequency measurement and display and is therefore a MUST-HAVE for future applications like time-domain measurements or code-selective measurement of UMTS, all already in development.

The standard accuracy without option 002 is 50ppm.

Order/Art.-No.: 181

Option 022: 40dB low-noise preamplifier 1MHz to 10GHz

This option provides an external, super low-noise 40dB preamplifier, enabling maximum performance particularly when measuring extremely weak signals at a EN55011, EN55022 or EN50371 EMC-test. If you use our BicoLOG antenna or our PBS1 Probeset and EMC-Sniffer this amplifier is a MUST HAVE to get the best performance! The 40dB preamplifier is already included in the EMC-Bundle1.

Order/Art.-No.: 321

Option 010: 30MHz frequency extension

Available for: NF-5030 X.

The 30MHz frequency extension extends the frequency range of the NF-5030 to the absolute maximum. The new frequency range is 1kHz - 30MHz. Amongst others, it even allows measurement of VDSL2. The higher clock frequency of the DDC provided by this option is a MUST HAVE for technicians and authorities needing ACCURATE assessment of signal sources of up to 30MHz. The maximum frequency of the NF-5030 without option 010 is 1MHz.

Order/Art.-No.: 179-1

DC-Blocker (SMA)

It prevents the RF-input of the SPECTRAN to be destroyed by the DC-voltages of f.e. DSL/ISDN lines.

Order/Art.-No.: 778



Calibration Resistor (DC-18GHz)

This calibration resistor is necessary for the best possible calibration of the noise-floor of each Spectran V4 X-Analyzer.

Order/Art.-No.: 779



20dB high-end Attenuator

Expands the measurement range to +40dBm. (ONLY SPECTRAN HF-60100 V4 X).

Order/Art.-No.: 775



References

Cross-Section of Aaronia Clients

Government, Military, Aeronautic, Astronautic

- NATO, Belgium
- Department of Defense, USA
- Department of Defense, Australia
- Airbus, Germany
- · Boeing, USA
- Bundeswehr, Germany
- NASA, USA
- Lockheed Martin, USA
- Lufthansa, Germany
- DLR, Germany
- · Eurocontrol, Belgium
- EADS, Germany
- DEA, USA
- FBI, USA
- BKA, Germany
- Federal Police, Germany
- Ministry of Defense, Netherlands

Research/Development, Science and Universities

- MIT Physics Department, USA
- California State University, USA
- · Indonesien Institute of Sience, Indonesia
- Los Alamos National Labratory, USA
- · University of Bahrain, Bahrain
- · University of Florida, USA
- · University of Victoria, Canada
- · University of Newcastle, United Kingdom
- University of Durham, United Kingdom
- University Strasbourg, France
- · University of Sydney, Australia
- · University of Athen, Greece
- University of Munich, Germany
- Technical University of Hamburg, Germany
- Max-Planck Institute for Radio Astronomy, Germany
- Max-Planck Institute for Quantum Optics, Germany
- Max-Planck-Institute for Nuclear Physics, Germany
- Max-Planck-Institute for Iron Research, Germany
- · Research Centre Karlsruhe, Germany

Industry

- · APPLE, USA
- IBM, Switzerland
- Intel, Germany
- Shell Oil Company, USA
- ATI. USA
- Microsoft, USA
- · Motorola, Brazil
- Audi, Germany
- BMW, Germany
- Daimler, Germany
- Volkswagen, Germany
- BASF, Germany
- Siemens AG, Germany
- Rohde & Schwarz, Germany
- Infineon, Austria
- Philips, Germany
- ThyssenKrupp, Germany
- EnBW, Germany
- RTL Television, Germany
- Pro Sieben SAT 1, Germany
- · Channel 6, United Kingdom
- · CNN, USA
- Duracell, USA
- · German Telekom, Germany
- Bank of Canada, Canada
- NBC News, USA
- Sony, Germany
- Anritsu, Germany
- Hewlett Packard, Germany
- · Robert Bosch, Germany
- · Mercedes Benz, Austria
- Osram, Germany
- DEKRA, Germany
- AMD, Germany
- Keysight, China
- Infineon Technologies, Germany
- Philips Semiconductors, Germany
- Hyundai Europe, Germany
- JDSU, Korea
- Wilkinson Sword, Germany
- IBM Deutschland, Germany
- Nokia-Siemens Networks, Germany

Aaronia Distributors



USA

Aaronia USA, 651 Amberton Crossing Suwanee, Georgia 30024 USA Phone: +1 678 714 2058 Fax: +1 678 714 2092

Email: sales@aaroniausa.com URL: www.aaroniaUSA.com



China

Aaronia China, 3BRM, RD FL Luhua Technology Bldg, Guangxia Road 7, Futian, 518049 Shenzhen, China Phone: +86 755 888 580 86

Fax: +86 755 830 73 418
Email: mail@aaronia-china.com
URL: www.aaronia-china.com



Russia

Testpribor

Fabriciusa St. 30 Moscow 125363 Russia Phone: +7 495 225 67 37 Fax: +7 495 657 87 37 Email: testpribor@test-expert.ru URL: www.test-expert.ru



India

Aimil Ltd, B-906, BSEL Tech Park, Opp. Vashi Rly Stn, 400705 Vashi, Navi Mumbai, India Phone: +91 22 3918 3554

Fax: +91 22 3918 3562
Email: narayanedke@aimil.com
URL: www.aimil.com



Greece

VECTOR Technologies Ltd

40 Diogenous str., 15234 Halandri, Greece Phone: +30 210 685 8008

Fax: +30 210 6858 8118
Email: info@vectortechnologies.gr
URL: www.vectortechnologies.gr



Turkey

EgeRate Elektronic Muh. ve Tic. Ltd. Sti Perpa Ticaret Merkezi, A Blok Kat: 5 No: 141, Sisli / Istanbul, Turkey

Phone: +90 212 220 3483 Fax: +90 212 220 7635 Email: info@egerate.com URL: www.egerate-store.com



Taiwan

E-Instrument Tech Ltd., No. 16, Lane 37 Guanye E. Riad, Pingchen City, 324587 Taoyuan County, Taiwan Phone: +886 3 4576 809 Fax: +886 3 468 8611

Email: sales@e-channel.com.tw URL: www.e-channel.com.tw



Argentina

EKKON SA, Paraná 350, Capital Federal, 1017 Buenos Aires, Argentina Phone: + 54 114 123 009 1 Fax: +54 114 372 324 4

Email: info@aaronia-argentina.com.ar URL: www.aaronia-argentina.com.ar



Israel

Mono Tech Ltd,

2 Johanan Hasandlar St. 44641 Kfar-Sava, Israel

Phone: +972 72 2500 290 Fax: +972 9 7654 264 Email: kobi@aaronia.co.il URL: www.aaronia.co.il



Serbia

Tagor Electronic doo Tihomira Brankovica 21,

18000 Nis, Serbia Phone: +381 18 575 545 Fax: +381 18 217 125

Email: miodrag.stojilkovic@tagor.rs URL: www.tagor-instrumenti.rs



Iran

International Rayan Nik

Unit 1, No. 25, Nahal Alley, Kanoon St., Kashani Ave, P.O.Box 14875-148, Tehran, Iran

Phone: +98 21 4433 8882 Fax: +98 21 4433 8883 Email: info@rayannik.com URL: www.rayannik.com



Made in Germany

Aaronia AG, Gewerbegebiet Aaronia AG, DE-54597 Strickscheid, Germany Phone ++49(0)6556-93033, Fax ++49(0)6556-93034 Email:mail@aaronia.de URL:www.aaronia.com



HyperLOG®

BicoLOG®

OmniLOG[®]

Aaronia-Shield®

Aaronia X-Dream®

MagnoShield®

IsoLOG®