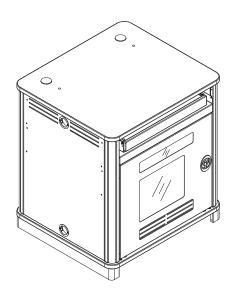
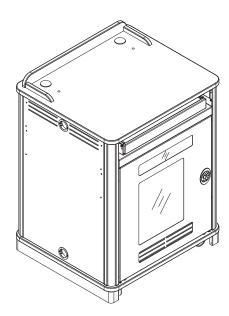


# **Technical Specifications**

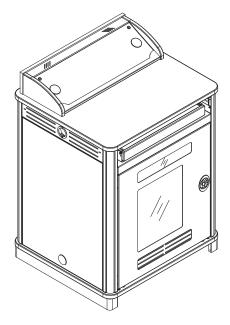
55115



36"H shown with plain worksurface, metal side panels, instructor-side door and keyboard tray



41"H shown with surround, metal side panels, instructorside door, and keyboard tray



41"H shown with Overbridge Control Console, laminate side panels, instructor-side door, and keyboard tray

Available in 36" or 41" heights, the Link is mid-sized lectern used when equipment storage is required. An optional rack cube provides front and rear rack mounting space. A removable audience-side panel provides full internal-access. The worksurface is available in plain, surround, or overbridge versions. An optional keyboard tray is available. The lectern is mobile with standard casters, or stationary with an optional Toe kick kit. Other options available include additional 2RU rails, rack-mount accessories (logo panel, flip-up shelves, and worksurface power module).

### Features and Benefits

- Optional removable rack cube (12RU front and rear on 36"H, 15RU on 41"H) simplifies installation for any equipment configuration, provides mounting capabilities for multiple cooling fans, and provides the ability to integrate equipment remotely before being installed into the lectern at a later date
- · Durable powder coated steel chassis provides a long-lasting finish
- Scratch and impact-resistant high-pressure laminate top provides a durable, useful worksurface for instructors
- 3" swivel Twin-Wheel (TW) casters provide mobility (2 locking)
- · Worksurface surround provides privacy and styling
- Overbridge version allows custom cutouts and installation of presentation controllers
- Two 2" cable grommets on worksurface (two on overbridge) provide cable access to user
- · Side panels are available in matching metal or laminate
- · Panel under keyboard storage area provides security
- Ventilation throughout lectern helps keep equipment cool, preventing overheating, and extending device life

- · Cable grommets keep wires and cords organized
- Worksurface and base panel vinyl edging protects walls and furniture
- · Removable audience-side panel provides access to internal equipment
- Optional flip-up shelf provides a convenient additional worksurface (two height positions on 41"H Link)
- · Optional keyboard tray or 2RU rack rail kit can be installed under worksurface
- · Optional customizable logo panel simplifies adding or changing logos
- Optional locking instructor-side door provides security, the ability to monitor internal components, and can be removed via quick-release to provide full-access to rack equipment. (Can be installed to be hinged from the left or right)
- Optional Toe kick kit with access panel is available to anchor the lectern to the floor when mobility is not necessary or required (customer-installed)
- · Warranted to be free of all defects in materials and workmanship for 10 years
- · Designed and assembled in Chippewa Falls, WI, USA

# **Color Options**

Worksurface and metal available in Spectrum Expressions colors. See **spectrumfurniture.com** for complete color information.

# **Ordering Instructions**

Spectrum has designed this lectern to receive the useful options shown here. To ensure your lectern and options are ordered correctly please call 1-800-235-1262.



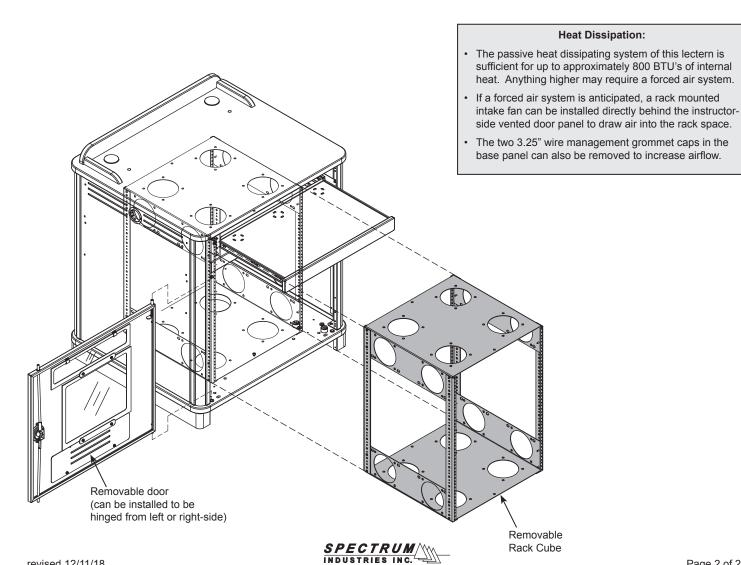
## Construction

- The worksurface and base panel are constructed from 1" thick NAF (no added formaldehyde) composite board with .030" high-pressure laminate on one face, and a balancing phenolic backer on the opposing face
- Metal components consist of 16-gauge steel
- Worksurface edges are covered with 3mm vinyl edgeband
- All metal components are finished with a scratch-resistant powder coat epoxy
- Solid wood corner trim
- Each Link Lectern is factory-assembled with casters, packaged, and shipped on its own skid. Customer-installed base skirt.

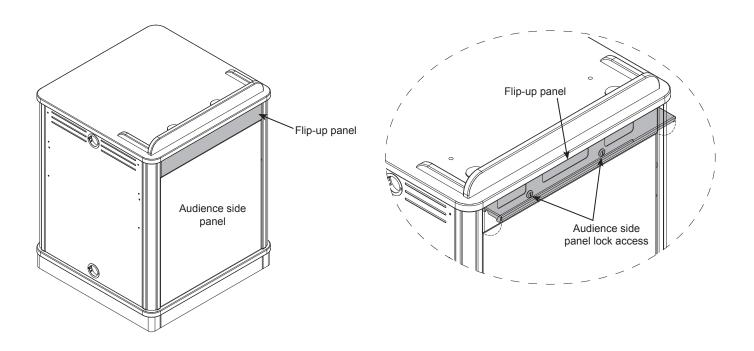
# **Specifications**

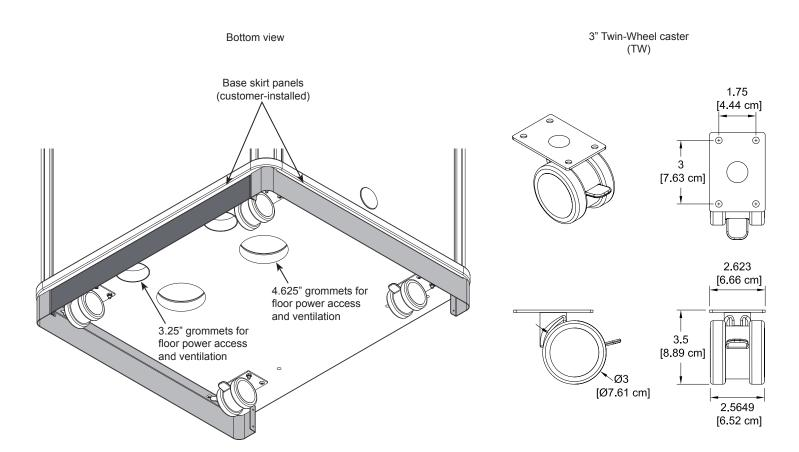
26.57"W [67.48 cm] x 15.69"D [39.86 cm] x 4.72"H [11.98 cm]	
26.75"W [67.9 cm] x 24.6"D [62.4 cm] x	28.7"H [72.9 cm] - 41"H Link 23.7"H [60.2 cm] - 36"H Link
15RU - 41"H Link 12RU - 36"H Link	
Weight capacity 165 lb [74.9 kg] each	
SCS Indoor Advantage Certified	<ul> <li>Meets or exceeds applicable ANSI-BIFMA test standards</li> </ul>
144 lb [65.4 kg] - 41"H Link 127 lb [57.7 kg] - 36"H Link	
N/A	
	26.75"W [67.9 cm] x 24.6"D [62.4 cm] x  15RU - 41"H Link 12RU - 36"H Link Weight capacity 165 lb [74.9 kg] each  • SCS Indoor Advantage Certified  144 lb [65.4 kg] - 41"H Link 127 lb [57.7 kg] - 36"H Link

Specifications subject to change without notice



revised 12/11/18 Page 2 of 23

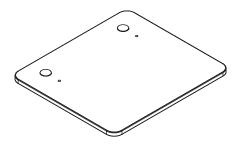




### Lectern Height and Style

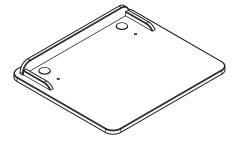
ORDER CODE P1 =	36"H - Worksurface only (plain)
ORDER CODE P2 =	41"H - Worksurface only (plain)

- Two 2" grommets (with covers)
- Two .375" holes (with plugs) for worksurface monitor arm mounting



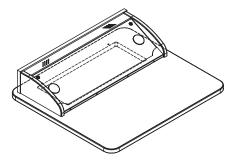
ORDER CODE S1 =	36"H - Surround
ORDER CODE S2 =	41"H - Surround

- Surround
- Two 2" grommets (with covers)Two .375" holes (with plugs) for worksurface monitor arm mounting



ORDER CODE B1 =	36"H - Overbridge Control Console <sup>™</sup>
ORDER CODE B2 =	41"H - Overbridge Control Console <sup>™</sup>

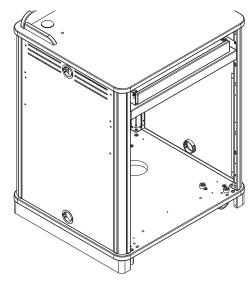
- Overbridge with blank insert panel for custom cutouts (see p.13 for dimensions)(Overbridge not available separately)
- Two 2" grommets (with covers)

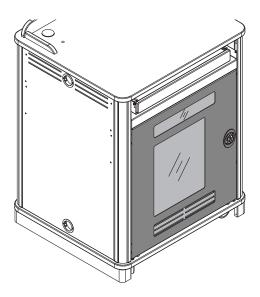


### Instructor-Side Door

ORDER CODE 0 =

ORDER CODE 1 = Yes (matches metal color)

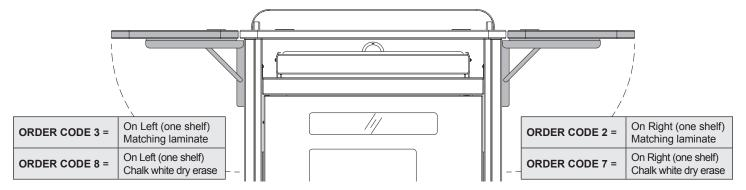


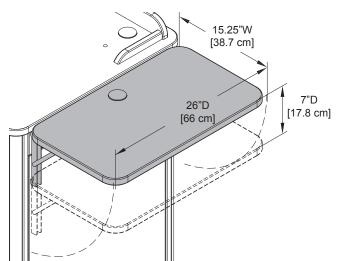




revised 12/11/18 Page 4 of 23

ORDER CODE 0 =	None
ORDER CODE 4 =	On both sides (two shelves) Matching laminate
ORDER CODE 9 =	On both sides (two shelves) Chalk white dry erase





### Flip-Up Shelf

- · Available in matching or white laminate
- Shelf hinges lock into place in the upright position
- Includes 2" grommet
- Two height-positions available
- Available in White Chalk Dry Erase laminate. Flip-up shelves configured with white laminate will have the same edgeband color as the worksurface and base panel.
- Factory-installed level with worksurface (Customer can install to lower position if necessary)

35 lb [15.9 kg] Weight capacity: Dimensions: 15.25"W [38.7 cm] x 26"D [66 cm] x 1"H [2.54 cm]

Note: Power and communication wiring for document cameras, laptop computers, and/or projectors placed on the flip-up shelf should be routed on top of the audience-side of the shelf. Use of the shelf grommet hole for wiring will result in pinching of the cords when the shelf is folded.

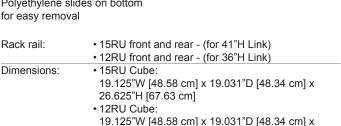
#### Rack Cube

ORDER CODE 0 =	None
ORDER CODE 7 =	12RU (36"H Link Lectern)
ORDER CODE 8 =	15RU (41"H Link Lectern)

### **Rack Cube**

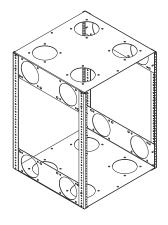
fans:

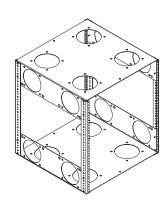
- · Provides the ability to integrate equipment remotely before installation into the lectern
- One rack cube can be installed into the Link Lectern
- Polyethylene slides on bottom for easy removal
- · Can be secured to base panel
- · Cooling fan compatible
- · Color: black
- · Factory-installed



21.375"H [54.29 cm] Compatible with most 4.7" fans with 4.13" mounting Mounts for cooling hole spacing (12 mounting locations available)

21 lb [9.5 kg] - 15RU Cube 19 lb [8.6 kg] - 12RU Cube Unit weights:

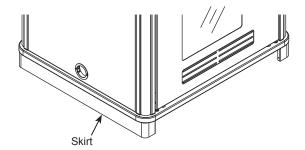




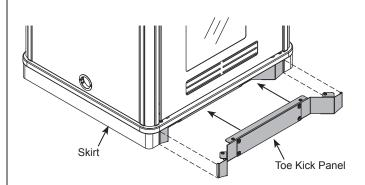
Note: If rack rail mounting is needed in the lectern, the rack cube must be specified. The lectern does not provide any rack-mount capabilities without the cube.



ORDER CODE 00 = | Skirt only





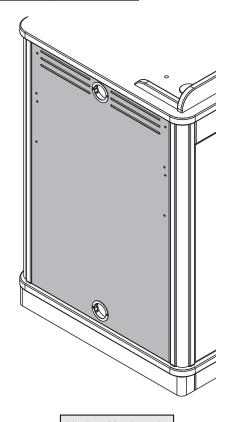


### Toe Kick Kit


- Attaches to floor and lectern when mobility is not necessary or desired (floor fasteners not included)
- Conceals casters
- · Includes access panel
- Customer-installed

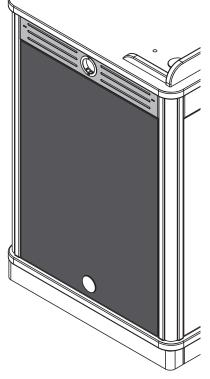
### Side Panel Style

ORDER CODE 1 = Matching Metal



Venting: Metal panel has integrated vents.

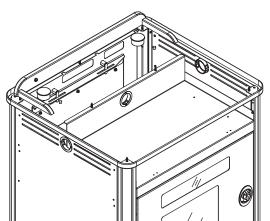




Venting: The narrow vented upper metal panel and grommet holes on base panel provide airflow. The laminate panel itself does not have integrated vents.

### Upper Storage Area Option

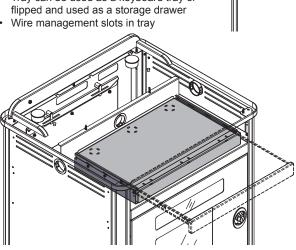
### ORDER CODE 0 = None



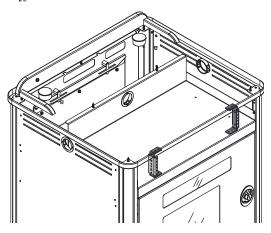
ORDER CODE 8 = 2RU Rack Rail

### 2RU Rack Rail Kit

- Adds an additional 2RU to lectern
- Customer-installed on mid-panel



Keyboard Tray



### Customized Logo Panel

ORDER CODE 0 =	None
ORDER CODE 1 =	Yes (with matching laminate backer)
ORDER CODE 3 =	Yes (with black laminate backer)
ORDER CODE 4 =	Yes (with white laminate backer)

### **Customized Logo Panel**

ORDER CODE 7 =

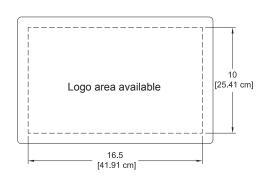
· Installed on mid-panel


Tray can be used as a keyboard tray or

**Keyboard Tray** 

- Attaches to audience-side of lectern
- To get panel customized-contact Spectrum for details
- New logos require a first time logo charge

Dimensions: 18.5"W [47 cm] x 12"H [30.48 cm]
Available logo area: 16.5"W [41.91 cm] x 10"H [25.41 cm]







revised 12/11/18 INDUSTRIES INC. 一型 Page 7 of 23

#### ORDER CODE 0 = None

ORDER CODE 1 = Power Module - Black

ORDER CODE 2 = Power Module - Silver

ORDER CODE 3 = Power Module - White

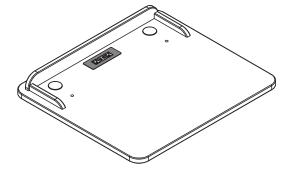
- Factory-installed
- (2) AC receptacles (tamper-resistant)
- (2) USB ports rated at 2.1A each (10.5 watts)
- · Aluminum housing and flange
- · 10' 14AWG \*3C power cord
- · When specified, the Power Module is centered on the audience-side edge of the worksurface
- Worksurface cutout size: 5.65"W x 1.65"D
- ETL-certified



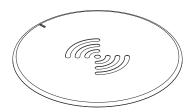









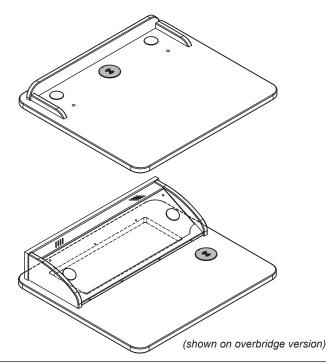
### **ORDER CODE 7** = EM Wireless Charging Pad

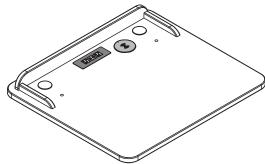


- Uses electromagnetic technology to charge Qi V1.2 compliant IC devices ("Qi" enabled)
- LED to confirm pairing / charging
- · Security tab prevents theft
- · Includes 3" round cutout
- · UL-certified



(available on plain and surround worksurface only)





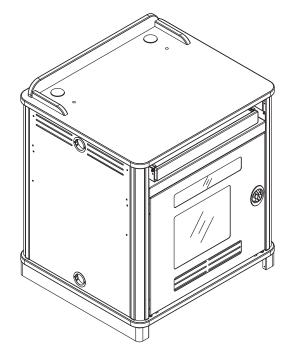
### Custom / Additional Cutout Request

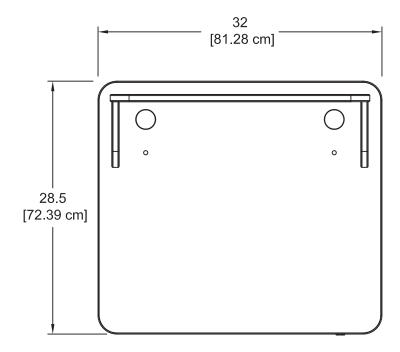
ORDER CODE 0 =	None
ORDER CODE 2 =	Yes - in Worksurface
ORDER CODE 3 =	Yes - in OB Panel

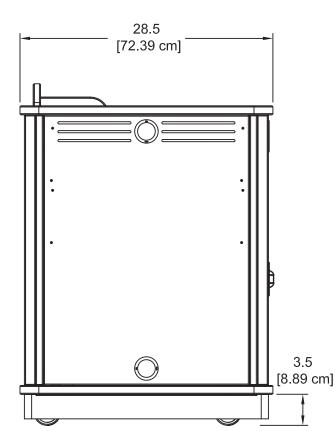


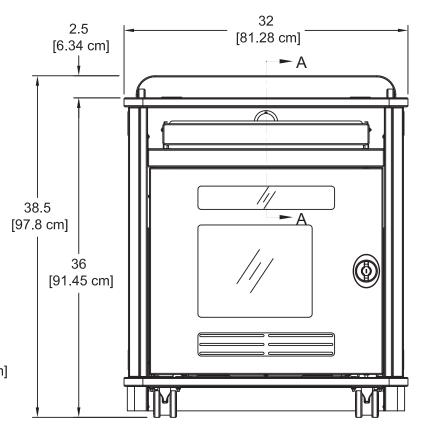
revised 12/11/18 Page 8 of 23





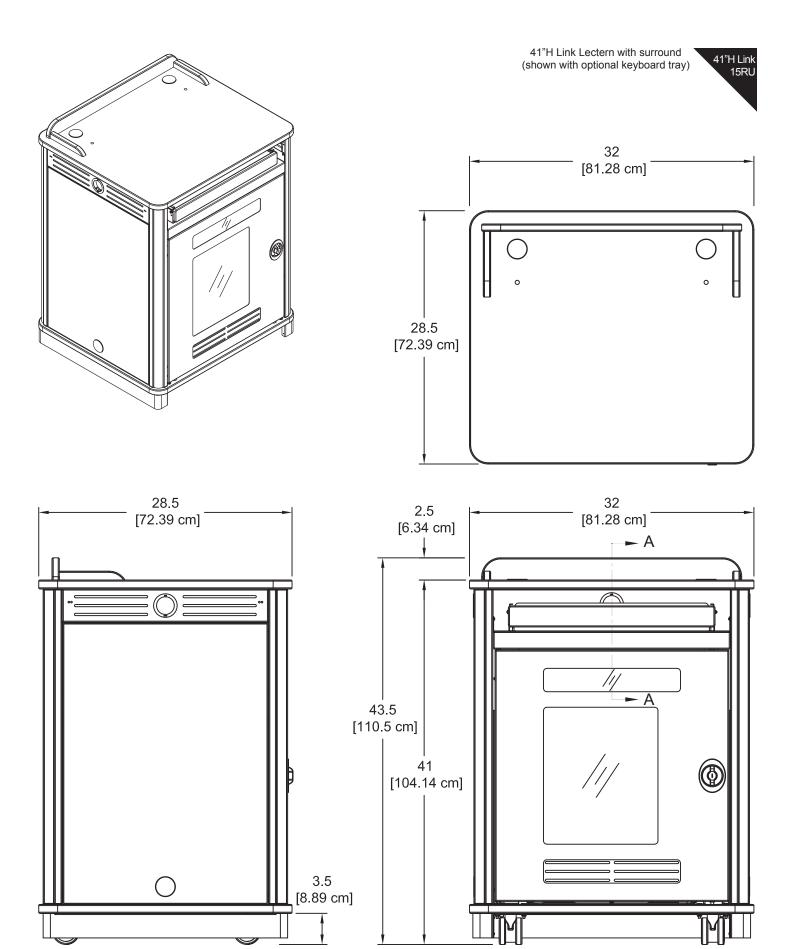






Metal side panel shown

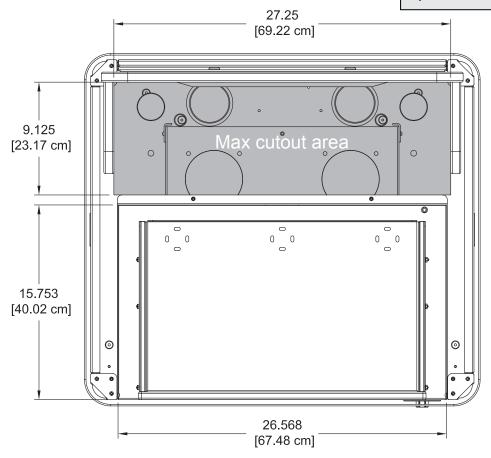
SPECTRUM INDUSTRIES INC.



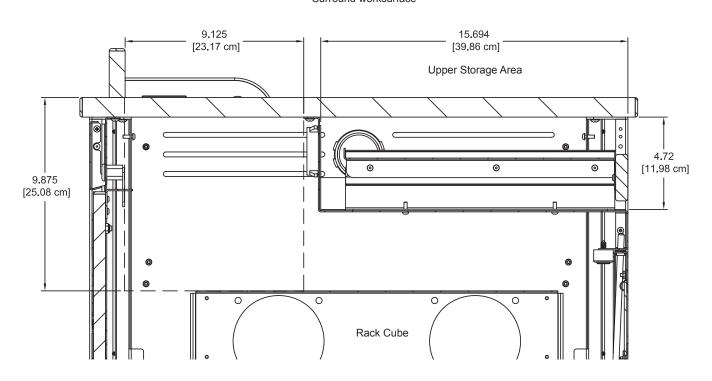
Laminate side panel shown

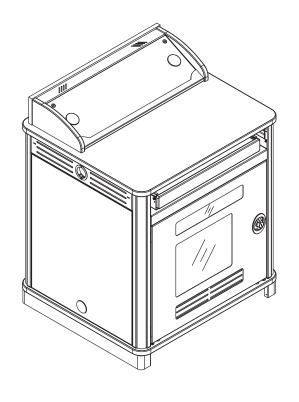
### Top View Surround worksurface Max cutout area

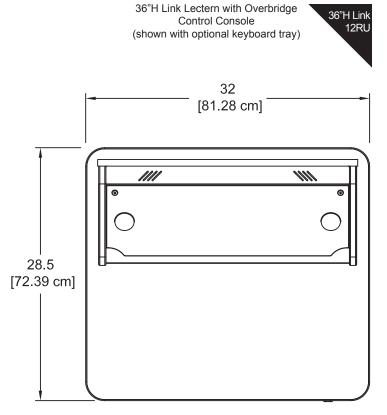
Modified worksurface cutouts should be reviewed by Spectrum to ensure clearance of brackets, keyboard tray slides, or other objects under the worksurface.

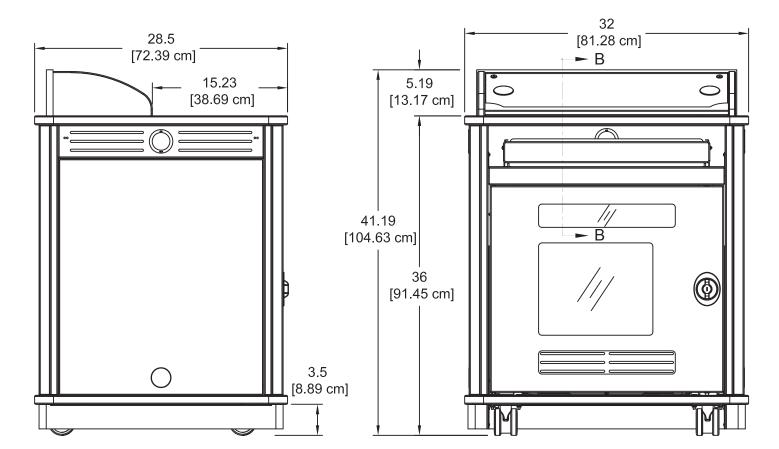


Section View A-A Surround worksurface

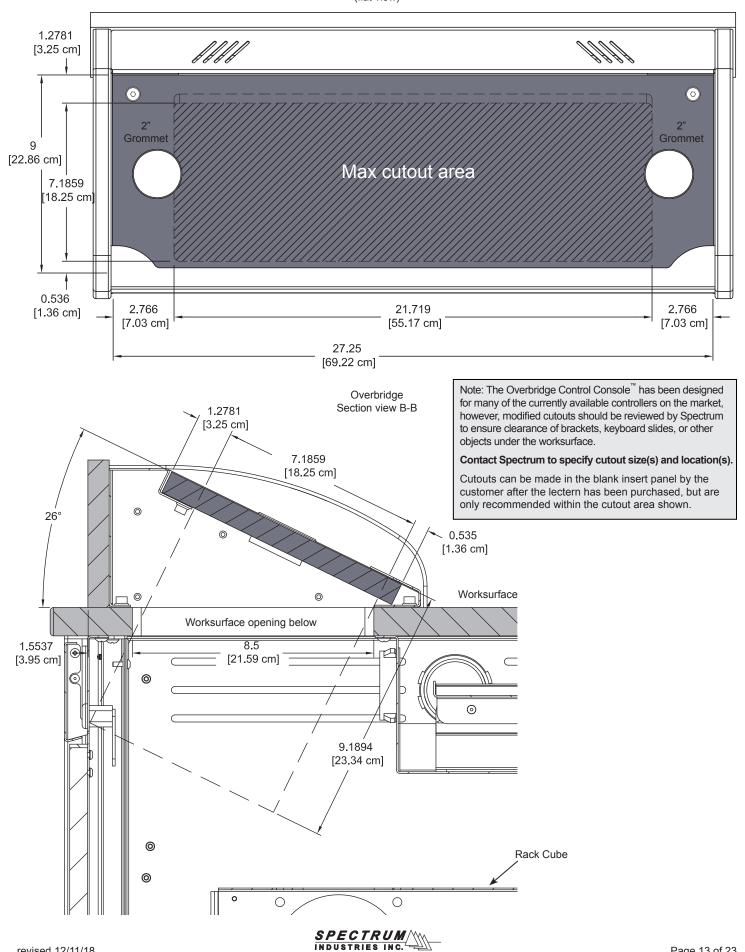


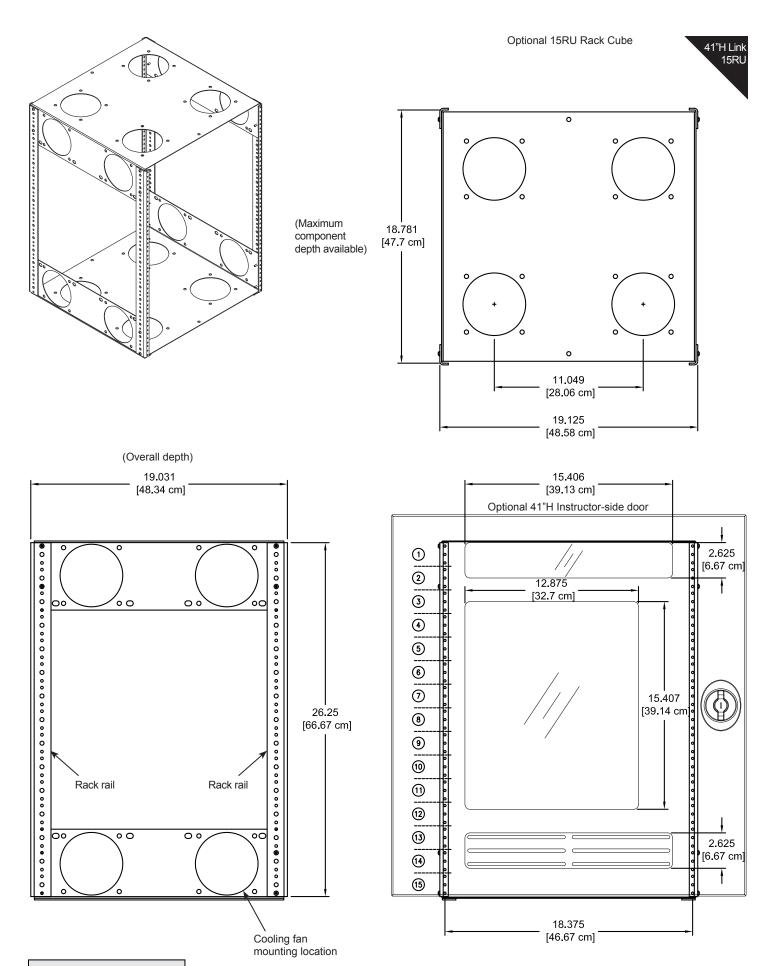






Laminate side panel shown

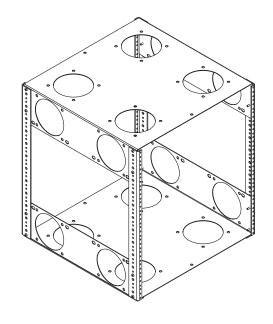




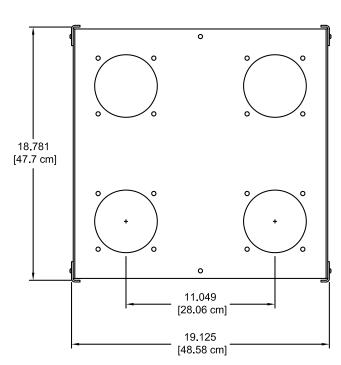
Note: Check the dimensions of all equipment before installation.

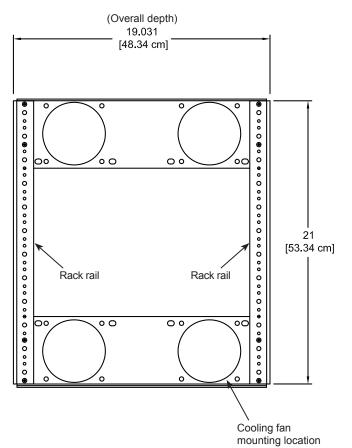






(Maximum component depth available)

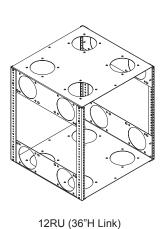


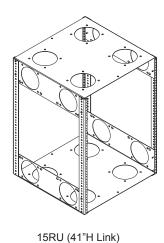


15.406 [39.13 cm] Optional 36"H Instructor-side door 2.625 [6.67 cm] 12.875 [32.7 cm] 3 4 10.407 [26.44 cm] 7 8 9 10 2.625 [6.67 cm] 11) 12 18.375 [46.67 cm]

Note: Check the dimensions of all equipment before installation.



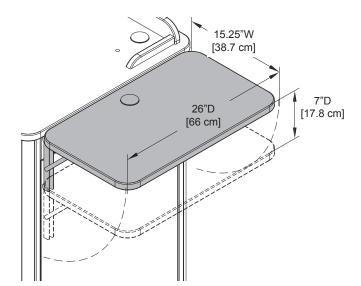




#### 15RU Rack Cube - 55384 12RU Rack Cube - 55197

- Provides the ability to integrate equipment remotely before installation into the lectern
- One rack cube can be installed into the Link Lectern
- Polyethylene slides on bottom for easy removal
- · Can be secured to base panel
- · Cooling fan compatible
- · Color: black

Rack rail:	15RU front and rear (41"H Link)
	12RU front and rear (36"H Link)
Dimensions 15RU	19.125"W [48.58 cm] x 19.031"D [48.34 cm] x
Cube:	26.625"H [67.63 cm]
Dimensions 12RU	19.125"W [48.58 cm] x 19.031"D [48.34 cm] x
Cube:	21.375"H [54.29 cm]
Mounts for cooling	Compatible with most 4.7" fans with 4.13" mounting
fans:	hole spacing (12 mounting locations available)
Unit weight:	21 lb [9.5 kg] 15RU Cube
	19 lb [8.6 kg] 12RU Cube
01: : : 1:1	
Shipping weight:	23 lb [10.4 kg 15RU Cube

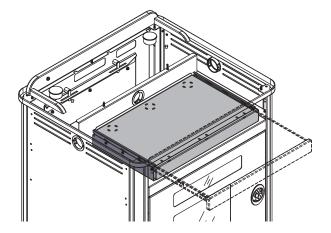


### Flip-Up Shelf - 55385

- · Matching laminate
- · Shelf hinges lock into place in the upright position
- Includes 2" grommet
- Two height-positions available
- Available in White Chalk Dry Erase laminate. Flip-up shelves configured with white laminate will have the same edgeband color as the worksurface and base panel.
- Factory-installed level with worksurface (Customer can install to lower position if necessary)

Weight capacity:	35 lb [15.9 kg]
Dimensions:	15.25"W [38.7 cm] x 26"D [66 cm] x 1"H [2.54 cm]
Unit weight:	13.25 lb [6 kg]
Shipping weight:	17 lb [7.7 kg]

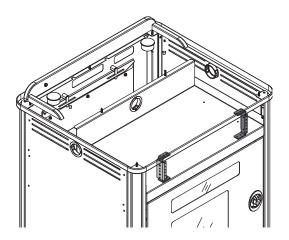
Note: Power and communication wiring for document cameras, laptop computers, and/or projectors placed on the flip-up shelf should be routed on top of the audience-side of the shelf. Use of the shelf grommet hole for wiring will result in pinching of the cords when the shelf is folded.



### Keyboard Tray - 55386

- · Installed centered using pre-drilled mounting holes under the worksurface
- Can be used as a keyboard tray or flipped and used as a storage drawer
  Wire management slots in tray

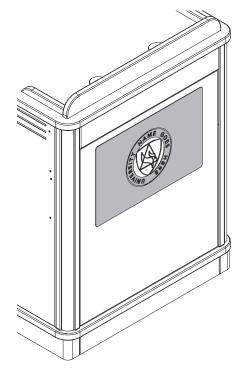
Dimensions:	22"W [55.9 cm] x 13.8"D [35 cm] x 2.1"H [5.3 cm]
Slides:	14" [35.6 cm] full-extension
Weight capacity:	25 lb [11.4 kg]
Unit weight:	12 lb [5.4 kg]
Shipping weight:	14 lb [6.4 kg]



#### 2RU Rack Rail Kit - 55113

- · Adds an additional 2RU to lectern
- · (Keyboard Tray needs to be removed to install)

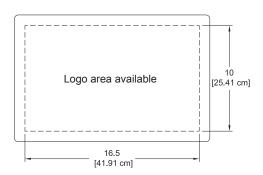
Rack Units: 2RU Shipping weight: 1 lb (.5 kg)



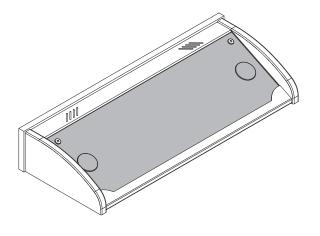
### **Customized Logo Panel - 55111**

- · Attaches to audience-side of lectern
- Available with black, white, or matching laminate backerTo get panel customized-contact Spectrum for details
- New logos require a first time logo charge

18.5"W [47 cm] x 12"H [30.5 cm] Dimensions: Available logo area: 16.5"W [41.9 cm] x 10"H [25.4 cm] Shipping weight: 3.25 lb [1.5 kg]



revised 12/11/18 Page 17 of 23



Insert panels are available to customers needing a replacement panel or different cutouts for technology upgrades.

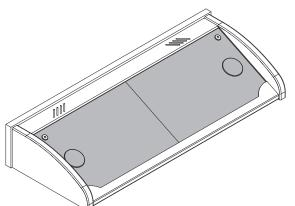
### Overbridge Insert Panel-Medium - 96504

- Panel for overbridge version only (overbridge not available separately)
- Contact Spectrum to specify cutout size(s) and position(s)
- · Includes two 2" [5.08 cm] grommets with covers
- Customer-installed

 Dimensions:
 27.25"W [69.2 cm] x 9"D [22.9 cm] x .79"H [2 cm]

 Unit weight:
 N/A

 Shipping weight:
 8.5 lb [3.9 kg]



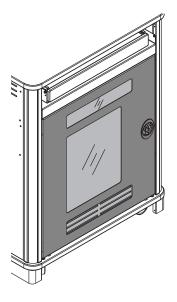
### Two-piece Overbridge Insert Panel-Medium - 96512

- · Split panel for overbridge version only
- Contact Spectrum to specify cutout size(s) and position(s)
- Includes 2" [5.08 cm] grommets with covers
- Customer-installed

 Dimensions:
 13.625"W [34.6 cm] x 9"D [22.86 cm] x .79"H [2 cm]

 Unit weight:
 N/A

 Shipping weight:
 4.25 lb [1.9 kg]



#### Instructor-Side Door

**55114** - 41"H **55387** - 36"H

- · Dual-bolt lock provides security
- · Quick-release hinge allows easy removal for full-access
- Door can be installed to be hinged from the left or right
- Two acrylic panels provide ability to monitor internal components
- · Ventilated bottom panel

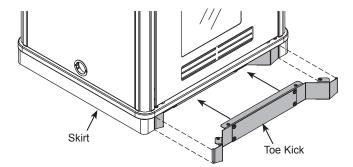
Dimensions: 41"H Lectern: 26.3"W [66.8 cm] x .75"D [1.9 cm] x

28.3"H [71.8 cm]

36"H Lectern: 26.3"W [66.8 cm] x .75"D [1.9 cm] x

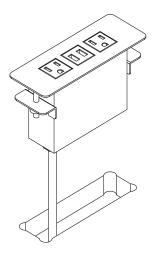
23.28"H [59.1 cm]

Shipping weight: 10 lb [4.5 kg]



#### Toe Kick Kit - 55110

- · Attaches to floor and lectern when mobility is not necessary or desired (floor fasteners not included)
- Conceals casters
- Includes access panel
- Shipping weight: 12 lb [5.4 kg]

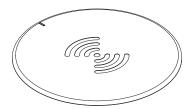




#### Power Module - 99058

- (2) AC power receptacles
- (2) USB charge ports
- Aluminum housing and flange
- Thumbscrew clamps
- · Requires worksurface cutout
- ETL-certified
- · Available in black, silver, or white
- Customer-installed

Cutout required:	5.65"W [14.35 cm] x 1.65"D [4.19 cm]
Power cord:	10' [305 cm] 14AWG *3C power cord
Power receptacles:	125V, 60hz, 15A tamper-resistant
USB charging ports:	2.1A (10.5W) (not data-compatible)
Dimensions:	6.38"W [16.2 cm] x 2.36"D [6 cm] x 3.54"H [9 cm]
Unit weight:	2 lb [.9 kg]
Shipping weight:	2.35 lb [1 kg]

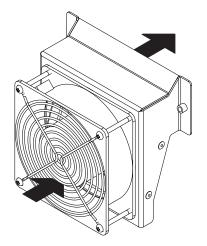


Note: The unit requires a 7" diameter of clearance to work with Qi-enabled phones placed in any orientation. The 3" dia cutout should be located on the worksurface at least 3.5" from any edge.

### EM Wireless Charging Pad - 99057

- Uses electromagnetic technology to charge Qi V1.2 compliant IC devices ("Qi" enabled)
- · LED to confirm pairing / charging
- · Security tab prevents theft
- · Requires 3" round cutout to be made by customer
- · UL-certified

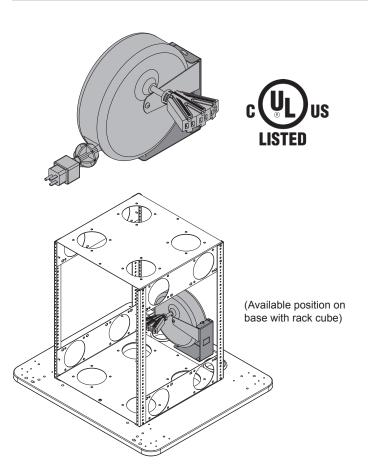
Cutout required:	3" dia (by customer)
Input:	DC 5V (with included DC5V.2A power adapter)
Output:	5W max (with included DC5V.2A power adapter)
Power cord:	8' [244 cm] with DC jack
Dimensions:	3.5" dia [8.9 cm] x 1.125"H [2.9 cm]
Shipping weight:	1 lb [.45 kg]



### Cooling Fan for Media Manager Series Lecterns - 99051

- · Exhausts hot air from inside lectern
- Installs inside lectern at top of rack cabinet
- · Mounts to side panel vent slots with two screws
- Customer-installed

Electric Fan:	<ul> <li>Voltage: 115VAC (single phase)</li> <li>Power: 5.5W</li> <li>Current: .08A</li> <li>1450 RPM</li> <li>Dimensions: 119 mm x 119 mm</li> <li>Ball Bearing</li> </ul>	<ul> <li>Noise: 28 dB</li> <li>Air flow: 49.4 CFM (1.40m³/min)</li> <li>Frame material: Aluminum</li> <li>Blade material: Polycarbonate, Fiberglass reinforced</li> </ul>		
Power cord:	18ga, 48" nominal len	18ga, 48" nominal length, 6A 125V~ (2 prong plug)		
Mounting bracket	<ul> <li>16-gauge steel</li> </ul>	16-gauge steel		
	<ul> <li>Black powder coat</li> </ul>			
	<ul> <li>Mounting screws included</li> </ul>	ıded		
Unit weight:	2.3 lb [1.05 kg]			
Shipping weight:	3 lb [1.36 kg]			



### Universal Cord Reel Kit - 99037

- · Includes universal mounting bracket
- Mounts inside lectern to base panel
- Adjustable ball stop and releasable cord-locking ratchet holds the cord at any length up to 15'
- cUL listed

Power cord:		15' nominal, 12 AWG retractable power cord
Power	•	Molded 3-prong male plug with 15A breaker
receptacles:		and reset button
	•	Tri-tap (3-outlet) receptacle
Universal	•	16-gauge steel
mounting bracket	•	Black powder coat
	•	Includes mounting screws
Unit weight:		10 lb [4.5 kg]
Shipping weight:		10.8 lb [4.9 kg]

The cord reel is intended to provide temporary access to electrical outlets for Spectrum mobile lectems. Check local electrical codes prior to installation.


Note: The cooling fan opening at the base of the rack cube should be left open to provide clearance for the retractable cord. Do not install fans in this location.



### **Flat Panel Monitor Arm**

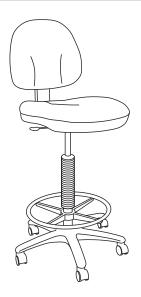
**95512 -** "Light-Duty" for monitors weighing 2-13 lb [.9-5.9 kg] **95522 -** "Medium-Duty" for monitors weighing 7.5-25 lb [2.5-11.4 kg] **95509 -** "Heavy-Duty" for monitors weighing 12-31 lb [5.4-14 kg]

- · Six mounting options (clamp, thru-desk, wall, grommet hole, side bolt, reverse wall)
- Compatible with all VESA® monitors includes 75mm and 100mm VESA® adapters
- · Cable management concealed in arm



#### **Dual Flat Panel Monitor Arm - 95533**

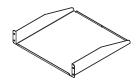
- Weight range: 3.5-13 lb [1.6-5.9 kg] per monitor
  Six mounting options (clamp, thru-desk, wall,
- grommet hole, side bolt, reverse wall)
  Compatible with all VESA® monitors includes
  75mm and 100mm VESA® adapters
- · Cable management concealed in arm



### Adjustable Drafting Stool - 38202

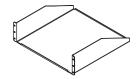
- 40-52" height-adjustment via pneumatic cylinder
- 360° swivel
- Tilting backrest
- 18" diameter fixed foot ring
- 5-star base

## Rack-mount Accessories



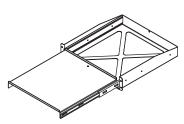
#### Cantilever Shelf - 2RU - 97504

- 16ga steel
- Shelf: 17.5"W [44.45 cm] x 18"D [45.7 cm] x 3.5"H [8.89 cm]
- · Weight capacity: 50 lb [22.7 kg]
- · Shipping weight: 8.1 lb [3.7 kg]



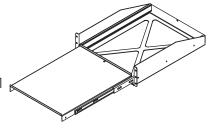
#### Cantilever Shelf - 3RU - 97502

- 16ga steel
- Shelf: 17.5"W [44.45 cm] x 18"D [45.7 cm] x 5.25"H [13.33 cm]
- Weight capacity: 80 lb [36.3 kg]
- Shipping weight: 9.2 lb [4.2 kg]



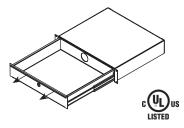
#### Pull-Out Shelf - 2RU - 97505

- 16ga steel
- 17.09"W [43.42 cm] x 18.12"D [46.03 cm] x 3.5"H [8.89 cm]
- Weight capacity: 50 lb [22.7 kg]
- Shipping weight: 15.6 lb [7.1 kg]



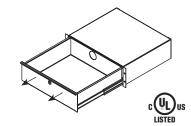
#### Pull-Out Shelf - 3RU - 97503

- 16ga steel
- 17.09"W [43.42 cm] x 22.11"D [56.14 cm] x 5.25"H [13.33 cm]
- Weight capacity: 80 lb [36.3 kg]
- Shipping weight: 18.5 lb [8.4 kg]



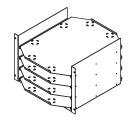
#### Locking Drawer - 2RU - 97523

- 16ga steel
- Drawer: 15.97"W [40.56 cm] x 14.56"D [36.98 cm] x 3"H [7.63 cm]
- · Weight capacity: 50 lb [22.7 kg]
- · Shipping weight: 15.85 lb [7.2 kg]



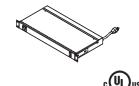
### Locking Drawer - 3RU - 97522

- 16ga steel
- Drawer: 15.97"W [40.56 cm] x 14.56"D [36.98 cm] x 5.25"H [13.33 cm]
- Weight capacity: 50 lb [22.7 kg]
- Shipping weight: 18.5 lb [8.4 kg]



#### LT-4 Laptop Storage Unit - 7RU - 97517

- · Holds four full-size laptops
- 16ga & 20ga steel
- 18.75"W [47.94 cm] x 20.5"D [52.11] x 12.25"H [31.11 cm]
- · Shipping weight: 30 lb [13.6 kg]



### 9-Outlet Power Strip - 1RU - 99021

- 8 outlets rear
- (breaker-protected)
- 1 convenience outlet front
- 115VAC, 60 Hz, 15 amps max
- 9' power cord
- Front LED power switch
- Enhanced surge protection
- ETL-listed, UL-listed
- 19"W [48.27 cm] x 9.25"D [23.5 cm] x 1.74"H [4.41 cm]
- Shipping weight: 8.7 lb [3.9 kg]



### Single Fan - 3RU - 97507

- 50 cfm
- 120V~50/60 Hz, 15/13W
- RoHS
- 19"W [48.27 cm] x 1.56"D [3.97 cm] x 5.25"H [13.33 cm]
- · Shipping weight: 3.78 lb [1.7 kg]



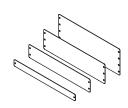
#### Double Fan - 3RU - 97506

- 100 cfm
- 120V~50/60 Hz, 15/13W
- RoHS
- 19"W [48.27 cm] x 1.56"D [3.97 cm] x 5.25"H [13.33 cm]
- Shipping weight: 5.47 lb [2.5 kg]



#### Wire Lace Kit - 95517

- Provides wire management
- · Mounts to standard rack rails
- Includes (3) lace straps and mounting screws
- Includes (12) 5.5" zip ties
- Shipping weight: 1.25 lb [.57 kg]



#### Rack-Mount Blanks

1RU - 97510 3RU - 97512 2RU - 97511 4RU - 97513

- Fills rack spaces where components are not needed
- 16 ga steel
- Shipping weight: <1 lb [.45 kg]</li>

See **spectrumfurniture.com** for the latest accessories and detailed warranty information.



revised 12/11/18

# Warranty

#### We will make it right for you!

Spectrum is committed to provide complete customer satisfaction. Each of our products is manufactured from the best materials available and each product is stringently monitored throughout the production process through our Quality Management System.

We expressly warrant that Spectrum products will be of good quality and workmanship and free from defect for the period set out in the warranty table below from the date of delivery. This warranty shall not apply to defects or damage resulting from normal wear and tear, misuse, or unintended use, failure to follow instructions related to the product's installation or intended use, abuse, neglect, improper care, modification or repair not authorized by Spectrum, or any other cause outside the control of Spectrum. Spectrum will, at its sole option, either repair or replace the defective product.

This warranty is exclusive; no other warranty, written or oral, is expressed or implied. This warranty is given by Spectrum to Buyer or Buyer third party end user and to no other person or legal entity. No Spectrum dealer, distributor, partner, reseller, agent or employee is authorized to make any modification or addition to this warranty.

NOTWITHSTANDING ANYTHING TO THE CONTRARY, SPECTRUM WILL NOT UNDER ANY CIRCUMSTANCES BE LIABLE FOR INDIRECT OR LIQUI-DATED DAMAGES, INCLUDING CONSEQUENTIAL, INCIDENTAL AND SPECIAL DAMAGES. IN NO EVENT SHALL SPECTRUM'S LIABILITY, WHETHER UNDER CONTRACT OR WARRANTY, IN TORT OR OTHERWISE, EXCEED THE PURCHASE PRICE RECEIVED BY SPECTRUM FOR THE PRODUCT AT ISSUE AND "RECALL ACTION" EXPENSES. SPECTRUM SHALL NOT BE SUBJECT TO ANY OTHER OBLIGATIONS OR LIABILITIES, WHETHER ARIS-ING OUT OF BREACH OF CONTRACT, WARRANTY, TORT (INCLUDING NEGLIGENCE AND STRICT LIABILITY) OR OTHER THEORIES OF LAW, WITH RESPECT TO PRODUCTS SOLD OR SERVICES RENDERED BY SPECTRUM, OR ANY UNDERTAKINGS, ACTS OR OMISSIONS RELATING THERETO.

Our Customer Service Department is ready to provide immediate attention to any questions, comments or concerns. They are available to answer your calls Monday through Friday from 7 am to 5 pm CST. In addition your product comments or concerns are welcome via e-mail at: spectrum@spectrumfurniture.com.

#### **Warranty Table**

ltem	Warranty Period
Desk, table, cart and lectern chassis	10 Years
Electrical	2 Years
Flat panel monitor arms / gas spring / general parts	2 Years
Adjustable crank / electric legs and accessories	2 Years
Flat panel desk gas spring cylinders	2 Years
Height adjustable columns, lifts & accessories	2 Years
Casters & wheels	2 Years
Keyboard, mouse, trays	2 Years
Locks & keys	2 Years
Tubs, totes and other accessories	1 Year
Chairs Structural components, including gas cylinders, wood, metal and plastic parts (i.e., chair frames, bases and control handles)	7 Years
Consumable items (i.e., casters, glides, etc.)	5 Years
In-stock upholstery	5 Years
Customer supplied material	No Warranty





