

Instructor's Media Console system offers the greatest flexibility in addressing classroom needs. The IMC by Spectrum offers combinations for every classroom solution.

Just as every classroom has different requirements, the IMC can be reconfigured accordingly to help manage many needs. Spectrum's wide array of rack rail options can be used to complement any audio visual arrangement with the IMC. Even special ergonomic needs are addressed with standard 29" and 36" worksurface heights.

Don't let your educational capabilities be handcuffed to classroom furniture! With Spectrum's IMC system, you can define your classroom needs and then configure your furniture to support those needs. Create a one of a kind console that will inspire your students to achieve greatness.



# Instructor's Media Console





### Console #1 36" - 68021, 29" - 68020

Component Key: (console shown in CD)

- III
   68202
   Triple Worksurface 1
- 1 68157 36" Equipment Rack 1
- 1 68151 36" Wall Filler Panel 2
- 🚺 68155 36" End Support Leg 1

Optional items on the worksurface: Articulating FPM Arm - **95529** Tablet/iPad Holder - **95530** 

Optional items in the Equipment Rack: 9-outlet Rack Mount Power Strip - LT4 Laptop Storage Unit - Rack Mount Locking File Drawer -

### Console #2 36" - 68023, 29" - 68022

Component Key: (console shown in CD)

B - 68201 Double Worksurface - 1
I - 68156 36"H Radius Corner - 1
1 • 68200 Single Worksurface - 1
🐠 - <b>68157</b> 36" Equipment Rack - 2
🕕 - 68151 36" Wall Filler Panel - 1
Optional items on the worksurface: Articulating FPM Arm - <b>95529</b> Tablet/iPad Holder - <b>95530</b>
Optional items in Equipment Rack on left: 9-outlet Rack Mount Power Strip - <b>99021</b> LT4 Laptop Storage Unit - <b>97517</b> Rack Mount Locking File Drawer - <b>97515</b>
Optional items in Equipment Rack on right:Rack Mount Blank -97512 BRack Mount Halogen Light -990339-outlet Rack Mount Power Strip99021Rack Mount Pull-out Shelf -97503



## Console #3 36" - 68025, 29" - 68024

Component Key: (console shown in CD)

- 13 68201 Double Worksurface 2
- **(b 68156** 36"H Radius Corner 1
- 68157 36" Equipment Rack 2
- 68151 36" Wall Filler Panel 2

Gotional items on the worksurface	e:
Articulating FPM Arm -	95529
Tablet/iPad Holder -	95530

Optional items in Equipment Rack on left: 9-outlet Rack Mount Power Strip - LT4 Laptop Storage Unit - Rack Mount Locking File Drawer -

Optional items in Equipment Rack	on right:
Rack Mount Blank -	97512 B
Rack Mount Halogen Light -	99033
9-outlet Rack Mount Power Strip -	99021
Rack Mount Pull-out Shelf -	97503

### Console #4

### 36" - 68027, 29" - 68026

Component Key: (console shown in CD)

• 68202 Triple Worksurface -	1
🕒 - 68156 36"H Radius Corner -	1
1 - 68200 Single Worksurface -	1
퉵 - <b>68157</b> 36" Equipment Rack -	2
B - 68154 36"H Mid Support Leg	- 1
0 - 68151 36" Wall Filler Panel -	2
	95512 95530
Optional items in Equipment Rack	on left:

Clear Acrylic Locking Door 36'H -681539-outlet Rack Mount Power Strip99021Rack Mount Pull-out Shelf -97503Rack Mount Cantilever Shelf -97504

Optional items on Equipment Rack on right: Solid Locking Door 36'H - 68152

### Console #5 36" - 68029, 29" - 68028

The Equipment Rack powers the IMC configuration, but can stand alone when a single worksurface is added. With 18 rack units available in the 36" version and 14 rack units in the 29" version, you can load a variety of audio visual and computer equipment in the Equipment Rack. Combine the robust steel frame with an attractive laminated surface and you have a stylish and effective rack cabinet solution.

Note: All Equipment Racks shown on the right feature an optional clear acrylic door **68103** (29"), **68153** (36")

# 

17

G - 36" Equipment Rack
 68157 B
 Single Worksurface
 68200 CH
 To order this console use:
 68029 (36"H)



3 - 29" Equipment Rack
 68107 B
 7 - Single Worksurface
 68200 I
 To order this console use:
 68028 (29"H)

Instructor's Media Console





 3 - 29" Equipment Rack 68107 B
 5 Single Worksurface 68200 CH
 To order this console use: 68028 (29"H)


### Console #6 Dual Height - 68030

Component Key: (console shown in CD)

- 68200 Single Worksurface 1
- 68202 Triple Worksurface -
- 8 68107 29" Equipment Rack -
- 2 68101 29" Wall Filler Panel -
- 68157 36" Equipment RackB 1
- 68205 Stepped Height Bracket -1

Optional items on the worksurface: Power Communication Module - **99003** Optional item for Equipment Rack on left: Clear Acrylic Locking Door 29'H - **68103** 

Optional items on Equipment Rack on right: Solid Locking Door 36'H - **68152** 





1

1

2

Due to customer request, we have developed two new additions to our our popular Instructor's Media Console, a 29"H version and the Side Shelf (68204). This shelf works on either height console, however it is not intended for use on a single standing Equipment Rack.

Double

307/8

68203 Bottom Shelf

Helps to prevent static

electricity and dust

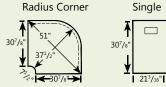
from gathering on

equipment

Note: We have created this console system with numerous possibilities. If you would like assistance choosing the components that best fit your needs, or a free layout of the console you designed, call us - we would be glad to help.

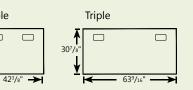
- Open areas under worksurfaces are typically used for location of Keyboard Trays and Pencil Drawers
- Wire Management Grommets are 71/4"W x 37/8"D and can be replaced with Power Communications Modules 99003 or 99028
- H = Height to worksurface

Basic worksurface components:



**Exclusive Options:** 

Touchboards 205 Westwood Ave, Long Branch, NJ 07740 Phone: 866-94 BOARDS (26273) / (732)-222-1511 Fax: (732)-222-7088 | E-mail: sales@touchboards



### Standard color combination:





### **Advantages:**

Component Key:

1 - 68100 29"H Rear Rack Rail 2 - 68101 29"H Wall Filler Panel 69102 20"H Solid Door

- ▲ Equipment rack rail: 29" provides 14 standard front, and 14 optional rear 36" provides 18 standard front, and 18 optional rear
- ▲ 4 worksurfaces and an equipment rack make up the base IMC components
- ▲ Equipment Racks come fully assembled
- ▲ The components are designed to let the customer choose a common layout from these pages, or create their own console
- ▲ Consoles ship with all necessary hardware and field-tested, easy to follow assembly instructions
- ▲ Meets or exceeds ANSI/BIFMA testing standards
- ▲ For configuration help call 800-235-1262 or log on to www.spectrumfurniture.com



55141 Custom Cut

Customer specified

Logo Panel

logo

68103 (29"), 68153 (36") **Clear Acrylic Locking Door** Sturdy acrylic door secures equipment, prevents tampering, and provides visual monitoring.



68204 Flip-Up Shelf Flip-up shelf adds extra worksurface. (Note: Not recomended on single equipment rack console)



68100 (29" adds 14 rack units), 68150 (36" adds 18 rack units) Rear Rack Rail allows end user to add extra rack equipment

68104 (29"), 68154 (36") Mid-support Leg Adds extra support to long spans of worksurface



68206 Wire Management Brackets Wire Management Brackets mount under the work surface. All hardware is included and ship in set of three.



925 First Avenue, Chippewa Falls, WI 54729 Toll free: 800 235 1262 www.spectrumfurniture.com S1043-1011



68102 (29"), 68152 (36")

Steel, locking door secures

equipment and prevents

**Solid Locking Door** 

tampering

<b>3</b> - <b>68102</b> 29"H Solid Door
4 - 68103 29"H Acrylic Door
<b>5</b> - <b>68104</b> 29"H Mid-Support Leg
6 - 68105 29"H End Support Leg
• 68106 29"H Radius Corner
8 - 68107 29"H Equipment Rack
9 - 68150 36"H Rear Rack Rail
1 - 68151 36"H Wall Filler Panel
1 - 68152 36"H Solid Door
19 - 68153 36"H Acrylic Door
B - 68154 36"H Mid-Support Leg
1 - 68155 36"H End Support Leg
• 68156 36"H Radius Corner
16 - 68157 36"H Equipment Rack
• 68200 Single Worksurface
18 - 68201 Double Worksurface
19 - 68202 Triple Worksurface
• 68203 Bottom Shelf     •      •
2 - 68204 Flip-Up Shelf
2 - 68205 Stepped Height Bracket
- 68206 Wire Management Brackets

# Instructor's Media Console