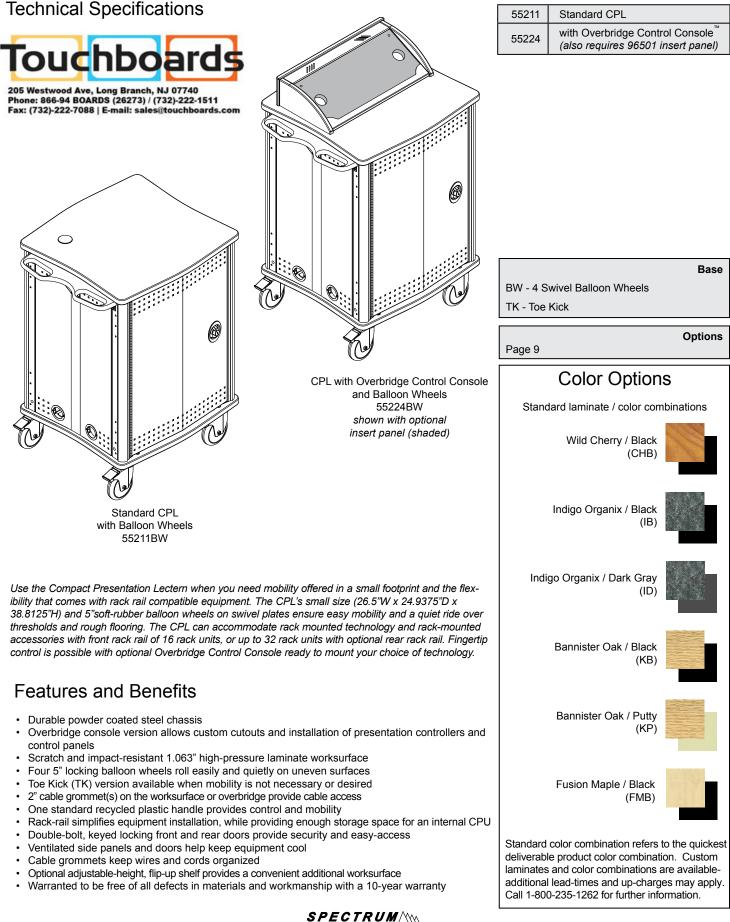
Compact Presentation Lectern





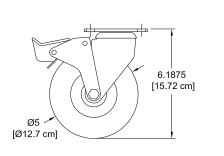
Construction

- The worksurface and base panel is constructed from 1.063" thick NAUF (no added urea formaldehyde) composite board with .030" high-pressure laminate on one face, and a balancing phenolic backer on the opposing face
- 16-gauge steel doors and corner columns
- Worksurface edges are covered with 3mm vinyl
- · All metal components are finished with a scratch-resistant powder coat epoxy
- Each CPL factory-assembled with casters or toe kick, packaged, and shipped on its own skid (handle to be installed by customer)

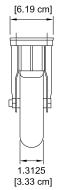
Specifications

| Total internal area | 21.5"W x 20.5"D x 30.5"H |
|---|------------------------------|
| Standard rack rail | 16RU |
| 5" balloon wheels | weight capacity 325 lbs each |
| Available cutout area in blank overbridge panel | 14.25"W x 8"D |
| Unit weight (nominal) | 117 lbs |
| | 122 lbs - with overbridge |
| Shipping weight (nominal) | 154 lbs |
| | 159 lbs - with overbridge |

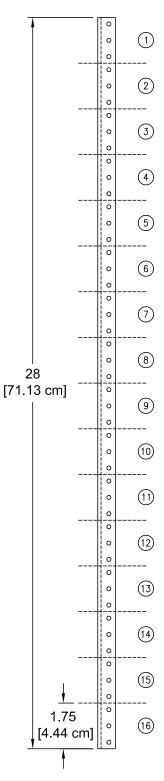
Specifications subject to change without notice



5" balloon wheel



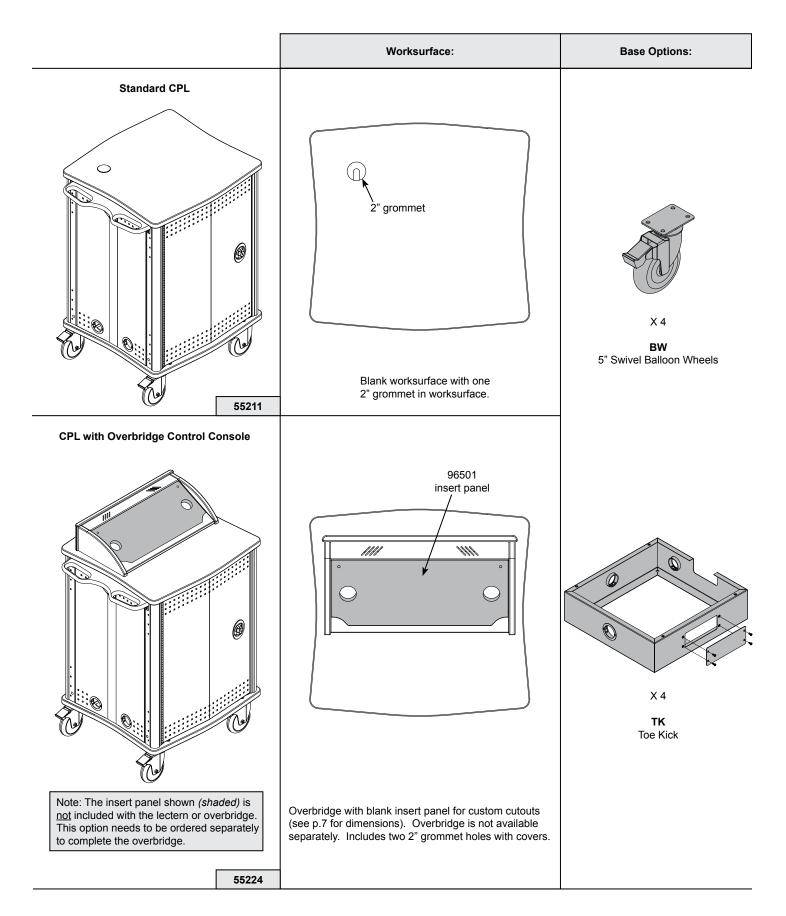
Note: The CPL comes with rack rails mounted in the front (instructor side) position. They can be moved to the rear position (student side) if required. Optional rear rack rails are also available.

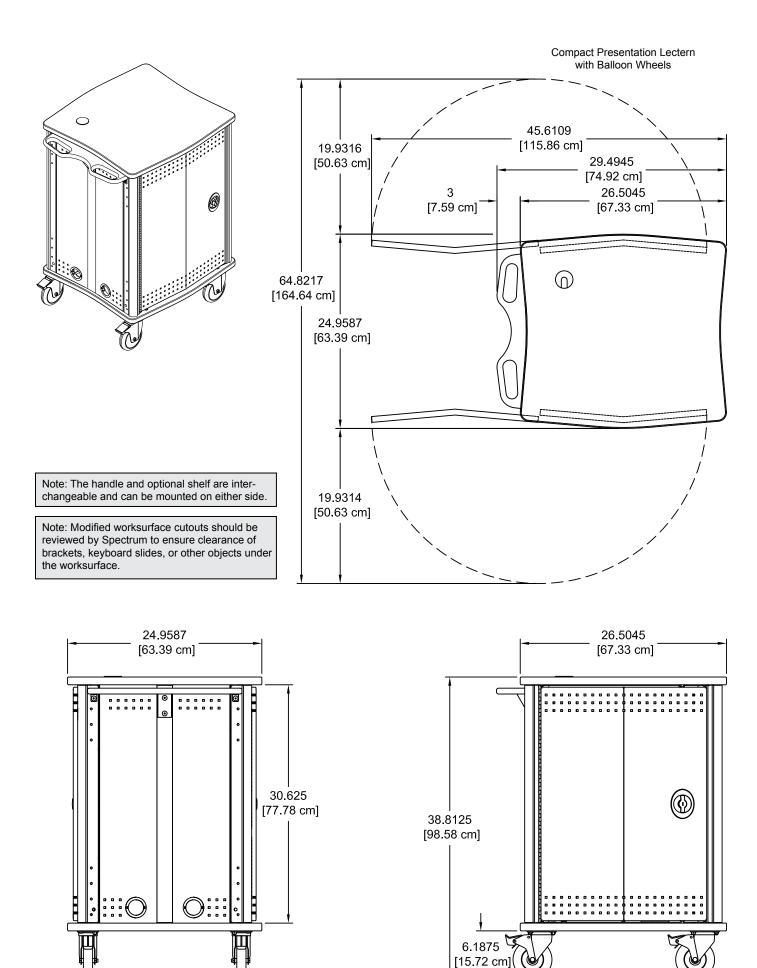


16RU available

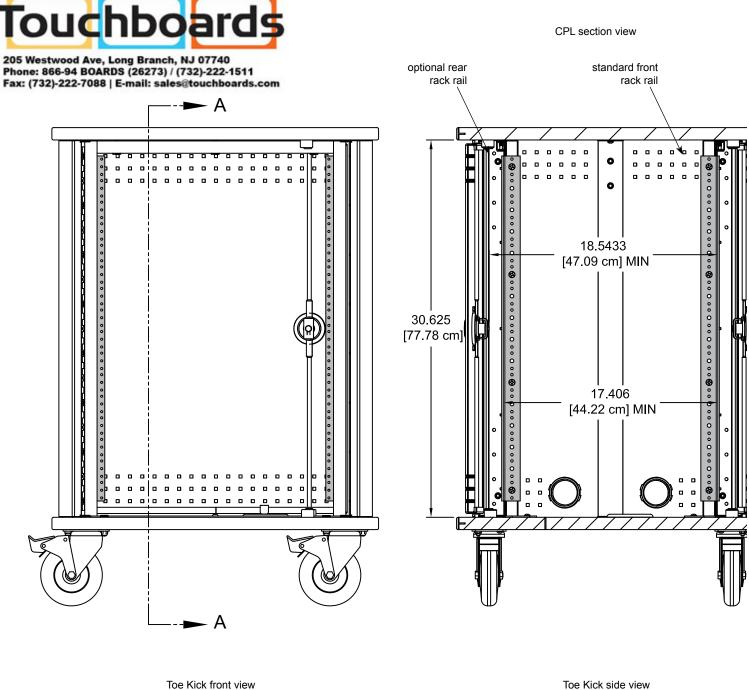


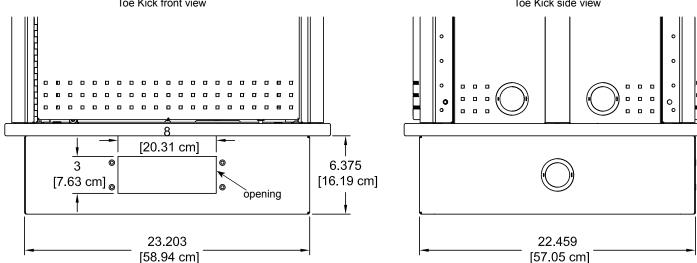
Models



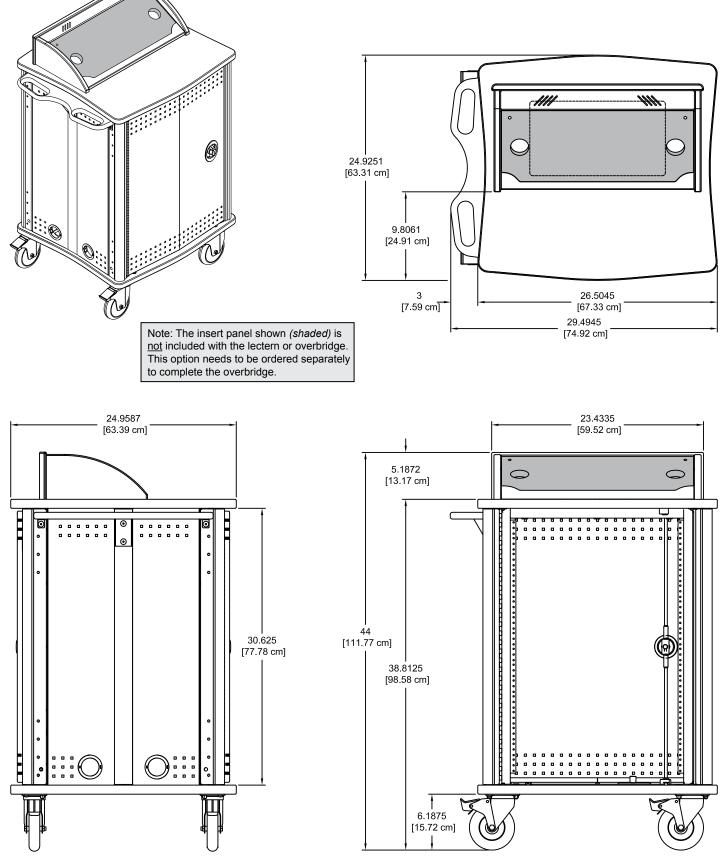


SPECTRUM





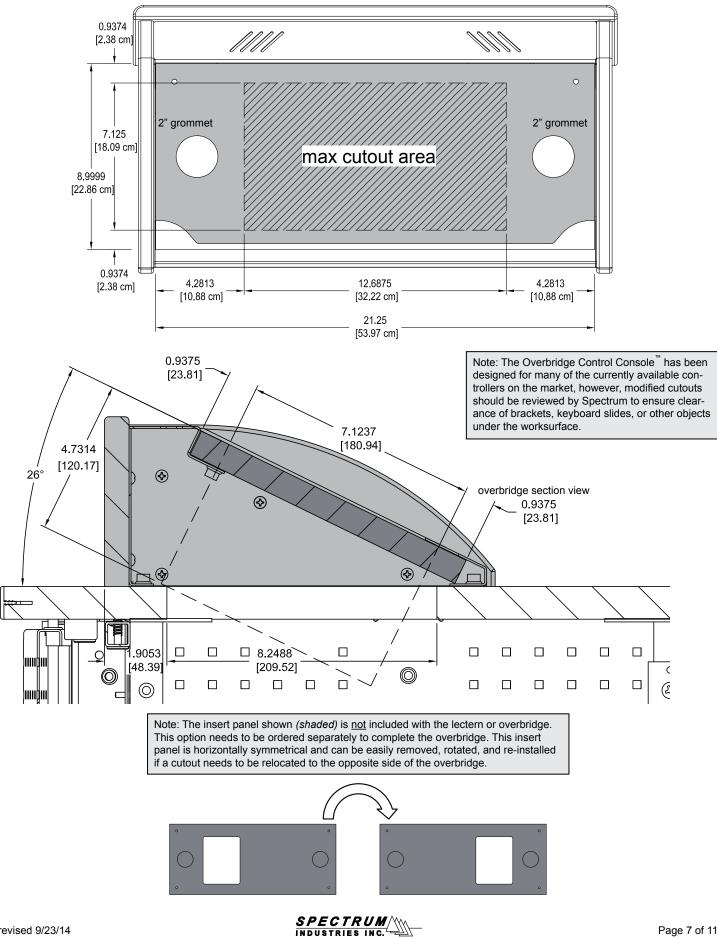




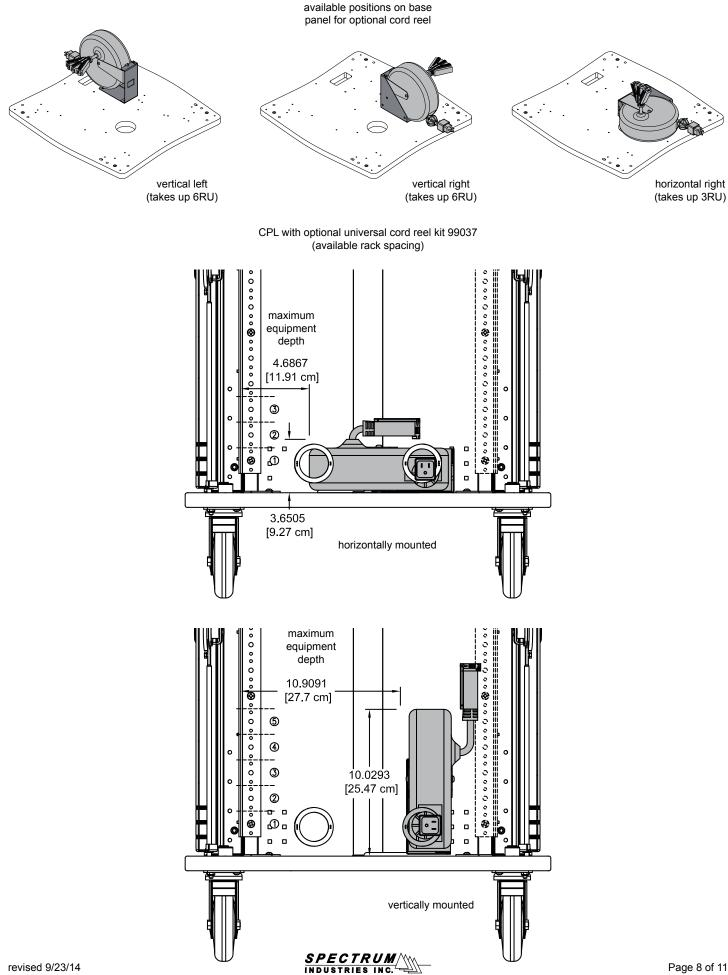
(shown with door removed)



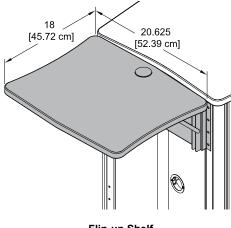
CPL overbridge panel blank (flat view)



Page 7 of 11

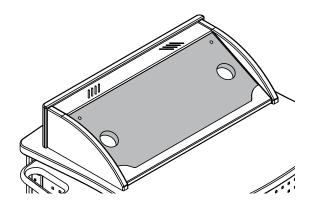


Options




Flip-up Shelf adjustable-height, mounts on left or right 18"W x 20.625"D (50 lbs max load) 55219

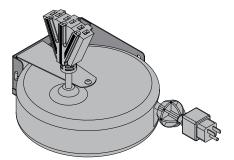
Note: Power and communication wiring for document cameras, laptop computers, and/or projectors placed on the flip-up shelf should be routed on top of the audience-side of the shelf. Use of the shelf grommet hole for wiring will result in pinching of the cords when the shelf is folded.



Overbridge Insert Panel for overbridge version only-contact Spectrum to specify cutout size(s) and position(s)-overbridge not available separately (includes two 2" grommets with covers) 96501 - blank panel 96501mod - panel with cutout(s)



Rear rack rail kit for CPL adds 16RU (17.375" between front and rear rails when installed) 55221



Universal Cord Reel Kit 15' [457.2 cm] retractable, 12 AWG, with breaker, includes universal mounting bracket (mounts horizontally or vertically inside lectern to base panel) 10 lbs [.45 kg] 99037



Note: When installed, the cord reel takes up rack units from the bottom of the rack rail.

Horizontal installation: 3RU Vertical installation: 6RU



The cord reel is intended to provide temporary access to electrical outlets for Spectrum mobile lecterns. Check local electrical codes prior to installation.

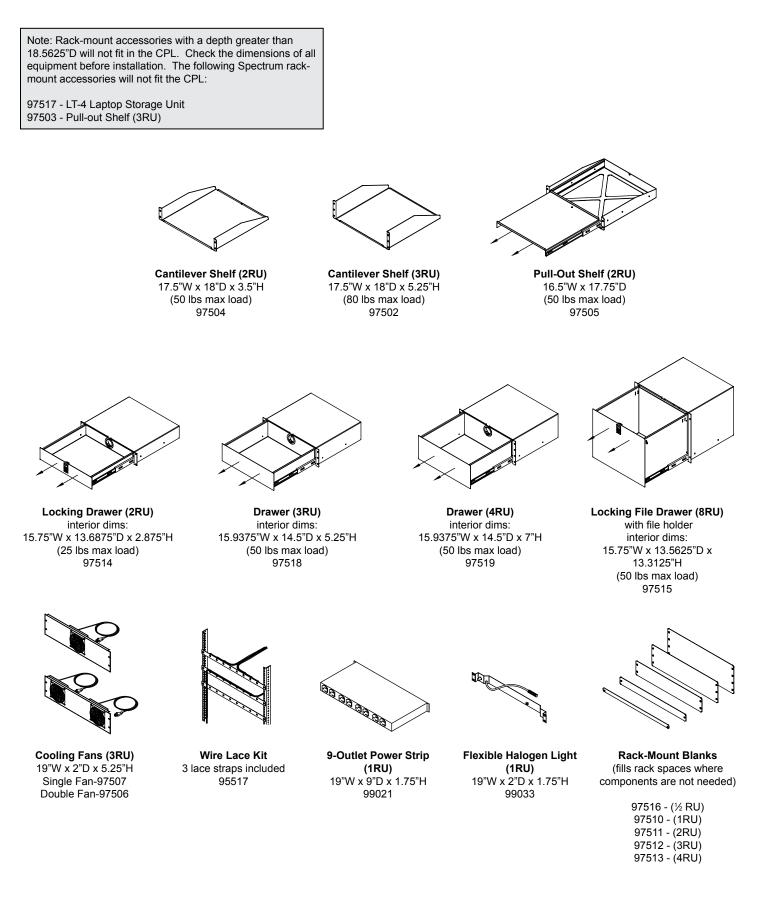


Flat Panel Monitor Arms and Tablet Mounts (See the Spectrum website or catalog for the latest available monitor arm and tablet mounting options)

Note: Drilling is required to mount to the worksurface



Rack-mount accessories





WE WILL MAKE IT RIGHT FOR YOU!

Spectrum is committed to provide complete customer satisfaction. Each of our products is manufactured from the best materials available and each product is stringently monitored throughout the production process through our P.A.C.E. program (Product Assurance to meet Customer Expectations).

We expressly warrant that Spectrum products will be of good quality and workmanship and free from defect for the period set out in the warranty table below from the date of delivery. This warranty shall not apply to defects or damage resulting from misuse, abuse, neglect, improper care, modification or repair not authorized by Spectrum, or any other cause outside the control of Spectrum. Spectrum will, at its sole option, either repair or replace the defective product.

This warranty is exclusive; no other warranty, written or oral, is expressed or implied. This warranty is given by Spectrum to Buyer and to no other person or legal entity. No Spectrum dealer, distributor, agent or employee is authorized to make any modification or addition to this warranty.

NOTWITHSTANDING ANYTHING TO THE CONTRARY, SPECTRUM WILL NOT UNDER ANY CIRCUMSTANCES BE LIABLE FOR INDIRECT OR LIQUIDATED DAMAGES, INCLUDING CONSEQUENTIAL, INCIDENTAL AND SPECIAL DAMAGES. IN NO EVENT SHALL SPECTRUM'S LIABIL-ITY, WHETHER UNDER CONTRACT OR WARRANTY, IN TORT OR OTHERWISE, EXCEED THE PURCHASE PRICE RECEIVED BY SPECTRUM FOR THE PRODUCT AT ISSUE AND "RECALL ACTION" EXPENSES. SPECTRUM SHALL NOT BE SUBJECT TO ANY OTHER OBLIGATIONS OR LIABILITIES, WHETHER ARISING OUT OF BREACH OF CONTRACT, WARRANTY, TORT (INCLUDING NEGLIGENCE AND STRICT LIABIL-ITY) OR OTHER THEORIES OF LAW, WITH RESPECT TO PRODUCTS SOLD OR SERVICES RENDERED BY SPECTRUM, OR ANY UNDERTAK-INGS, ACTS OR OMISSIONS RELATING THERETO.

Our Customer Service Department is ready to provide immediate attention to any questions, comments or concerns. They are available to answer your calls Monday through Friday from 7 am to 5 pm CST. In addition your product comments or concerns are welcome via e-mail at: spectrum@spectrumfurniture.com.

| Item | Warranty Period |
|--|--|
| Adjustable Crank/Electric Desk Legs | • 1 Year |
| Flat Panel Desk Gas Cylinders | • i fear |
| Adjustable Height Chair Parts – including frames, gas cylinders, wood and plastic parts, and control handles Adjustable Height Chair Parts Casters Adjustable Height Chair Upholstery In-Stock Upholstery Graded-In Fabrics and Customer Owned Material | 7 Years 2 Years 2 Years No Warranty |
| Height Adjustable Columns and Lifts | |
| General Use Casters | • 1 Year |
| Electrical | • i feai |
| Keyboard/Mouse Trays | |
| Flat Panel Monitor Arm – General Parts Flat Panel Monitor Arm – Gas Cylinders | 5 Years2 Years |
| Computer Desk ChassisCart ChassisLectern Chassis | • 10 Years |

Warranty Table



205 Westwood Ave, Long Branch, NJ 07740 Phone: 866-94 BOARDS (26273) / (732)-222-1511 Fax: (732)-222-7088 | E-mail: sales@touchboards.com





FURNITURE



925 First Avenue, PO Box 400, Chippewa Falls, WI 54729 Ph: 800-235-1262, 715-723-6750 Fax: 800-335-0473, 715-738-2309