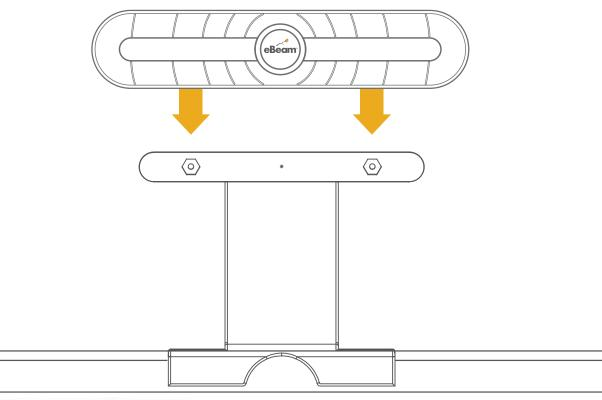


Quick Setup





205 Westwood Ave, Long Branch, NJ 07740 Phone: 866-94 BOARDS (26273) / (732)-222-1511 Fax: (732)-222-7088 | E-mail: sales@touchboards.com



Choosing a Display

eBeam Edge has been tested on many different TVs in different situations, and the Edge delivers the same great performance on a display as it does with a projector. Due to differences in TV construction, performance can vary slightly from display to display, but most modern displays are fully compatible with eBeam.

Recommended Display Specifications

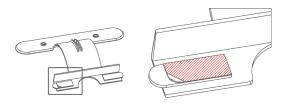
Resolution: 1080p (1920 x 1080 px) Illumination: LED backlit LCD^{••} Size: 40" to 80" Bezel Depth: <1/4" (6.35mm)

"It is important that the display is LED backlit to keep the temperature of the display surface close to room temperature. Plasma TVs and older LCD TVs are not ideal for use with eBeam Edge.

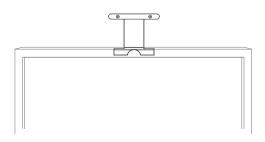
Getting Started

1

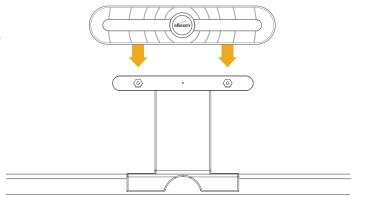
Remove the LCD bracket from the packaging and remove the paper from the double sided adhesive as shown:



2 Install the LCD bracket on the top of the display near the center as shown in the figure to the right. Press and hold the bracket firmly to the TV frame to ensure the adhesive sticks. (It can be removed from the TV by pulling the adhesive tabs parallel to the TV frame.):



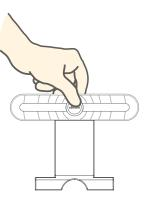
Attach the eBeam receiver to the bracket using the magnetic mounts on the bracket.



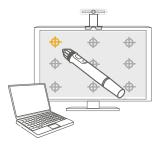


4

Pinch the eBeam to press the center button on the eBeam Edge to invoke calibration.



Calibrate the display and you're ready to start using your eBeam Edge!



Touchboards

205 Westwood Ave, Long Branch, NJ 07740 Phone: 866-94 BOARDS (26273) / (732)-222-1511 Fax: (732)-222-7088 | E-mail: sales@touchboards.com

Luidia Inc, is the creator of eBeam® interactive technology that helps the world capture and share content. The company's products are utilized by organizations of all sizes, with hundreds of thousands of users across multiple industries and geographies. For more information on Luidia, please visit www.e-beam.com or follow on Twitter and Facebook @eBeam.

©2013 Luidia, Inc. All rights reserved. eBeam and the Luidia logo are registered trademarks of Luidia, Inc. Other product names and logos are the property of their respective owners.



