Tech Tub[®] for 6 Tablets



TEC600C-8 TEC601C-8

Assembly Guide TEC600C-8, TEC601C-8_2021_A

Check out our other products online at www.copernicused.com

For assistance, please contact us:

1-800-267-8494


Email info@copernicused.com Have your packing slip ready for reference

This product is meant to be assembled by an adult. •

WARNING

•

In its unassembled state, small parts present a hazard. To be used under direct supervision of an adult. •





Tech Tub[®] for 6 Tablets



TEC600C-8 TEC601C-8

Assembly Guide TEC600C-8, TEC601C-8_2021_A

Check out our other products online at www.copernicused.com

For assistance, please contact us:

1-800-267-8494 Email info@copernicused.com Have your packing slip ready for reference

Dear Educator,

Thank you for purchasing the Tech Tub[®]. We hope it meets all your expectations and you and your students enjoy using it in your school.

If you have any questions, concerns or ideas on how we can improve please let us know by contacting our Customer Solutions Ninjas at 1-800-267-8494 or info@copernicused.com.

Happy teaching,

Kaylyn Belcourt President

Beliout

We do not inherit the	Change is the end result	What you leave behind is	Education is the most
earth from our ancestors,	of all true learning.	not what is engraved in	powerful weapon which
we borrow it from our	LEO BUSCAGLIA	stone monuments, but	you can use to change the
children.		what is woven into the	world.
NORTH AMERICAN		lives of others.	NELSON MANDELA
	PERICLES		
PROVERB		TERRELES	



Register your Product

Registering your warranty ensures we have all the information we need to make any future warranty claims quick and easy. Please visit *www.copernicused.com/warranty* and complete the form within 10 business days from product assembly. By registering your product, you will be entered into a draw to win Copernicus product.

Make a Warranty Claim

We offer a Lifetime Warranty on almost everything we make. Please call *1-800-267-8494* or email *info@copernicused.com* to start your warranty claim. Proof of purchase will be required upon warranty claim (i.e. copy of invoice).

Warning! Hazard Risks!

Please read the warnings below for important safety information regarding your product. Failure to read these warnings or to follow the instructions below could result in personal injury or damage to your product that could void your warranty.



Parts

In its unassembled state, this product contains parts that can be hazardous to small children. This product should be assembled by an adult.



This product is to be used under the supervision of an adult.



Indoor Use Only



Power Strip **Specifications**



Read your power strip electrical specifications. Only plug in devices that are approved for use with this power strip. Connect the supplied power strip directly to a wall outlet. **Do not connect to another** power strip or use an extension cord. Unplug when not in use. Do not leave this product plugged in for more than 72 consecutive hours. Turn off power strip before unplugging.

This product is intended for indoor use only. To reduce the risk of fire or electric shock, do not expose this product to rain or moisture. The internal components are not sealed from the environment.

Read the electrical specifications of any electronic equipment you are using with your Copernicus products. Failure to read these specifications and follow their instructions could result in damage to your equipment or personal injury.

Electronic Equipment



Ensure that any cables extending across the floor to your product are properly bundled and marked to avoid tripping or falling which may lead to personal injury.

Cable Trip Hazard



Do not install or use the electrical components of this unit during a lightning storm.

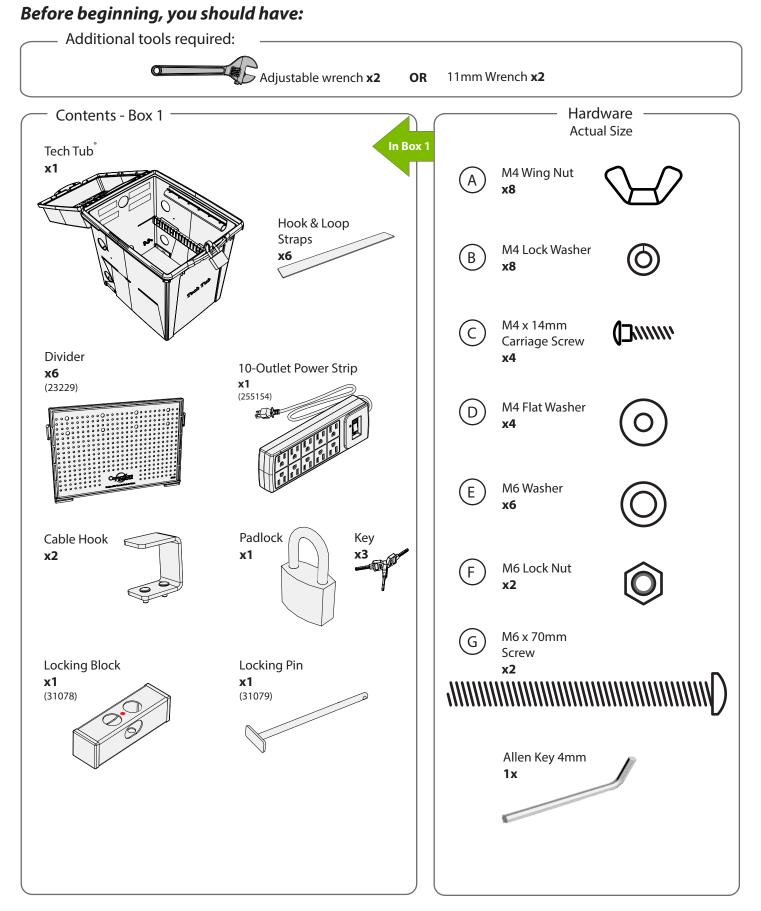
Electrical Shock



Do not climb on, hang from or suspend objects from any components of your product unless otherwise specified.

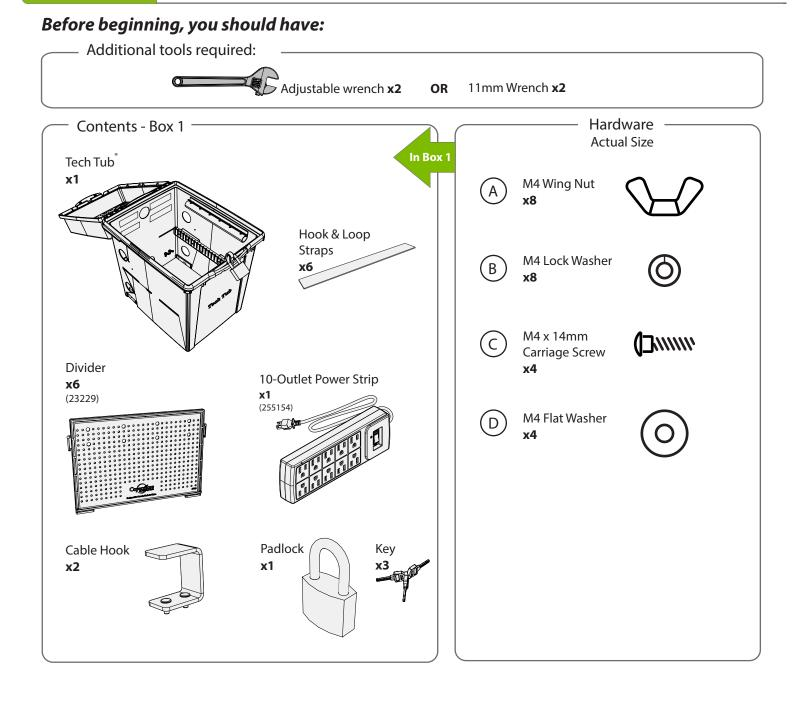
TEC600C-8

Tech Tub[®] for 6 Tablets - Parts



TEC601C-8

Tech Tub[®] for 6 Tablets - Parts



TEC600C-8, TEC601C-8 - Version A - Released February 9, 2021 - Copernicus Educational Products Inc.

Tips for Assembly

Watch for These Helpful Symbols

This symbol denotes a 2-Person Task. For safety, please ensure that there are the suggested number of people working on steps displaying this symbol.

Watch for this symbol throughout the Assembly Guide. Wherever you see it, pay close attention. The symbol denotes a step needing extra attention to ensure it is done correctly.

The star symbol highlights an advisory note.

Before You Begin

- Lay out and identify all of the included parts.
- The hardware has been packed according to step.
- Read the assembly guide over once to familiarize yourself with them.

Please note that in its unassembled state, this product contains parts that can be hazardous to small children. This product should be assembled by an adult.

Please note, star washers are critical components for electrical safety. Star washers must be included and fasteners fully tightened to prevent the risk of electric shock..

As You Assemble the Unit

- Follow the steps in sequence.
- Before beginning each step, find the part(s) that you need for that step.
- Pay attention to the labels on the parts; they are there to help direct you at certain stages.

Customer Service - FAQ's

The title of each step states what you will be doing. Review the text and the pictures as you build the unit.

For missing parts and other issues:

Please call Copernicus Customer Service, where we will be happy to help.

1-800-267-8494. Monday - Friday 8:00am - 4:30 pm EST. OR Email our Tech Support Service at vanessa@copernicused.com Need Tech Support? Have a Question?



Email our Tech Support Service

Check out some of our other great products!





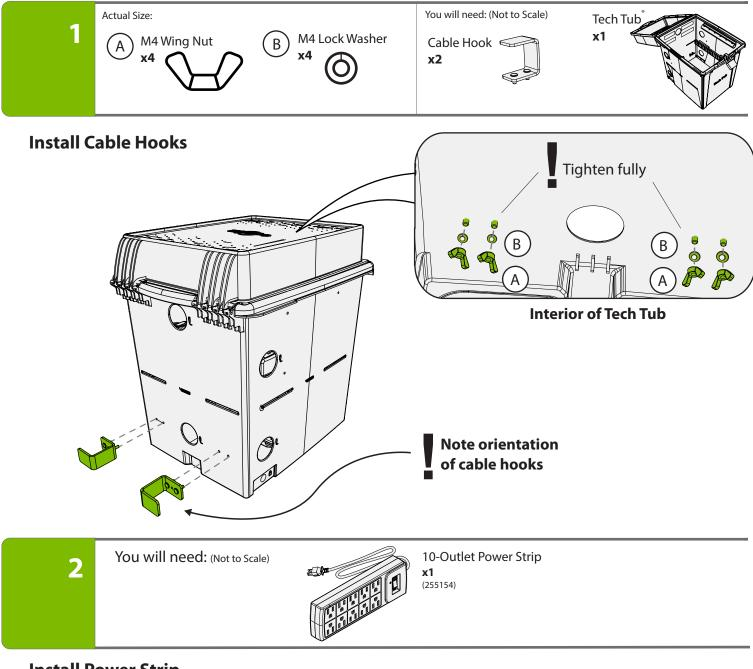




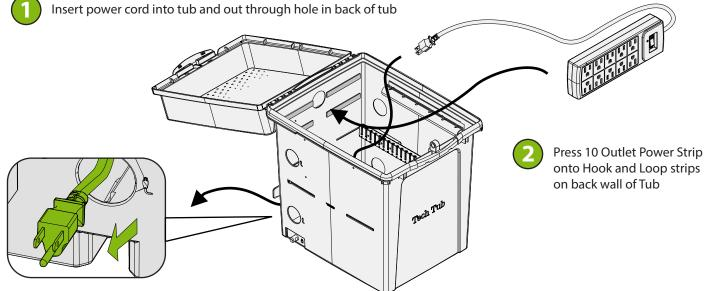
2-Person Task

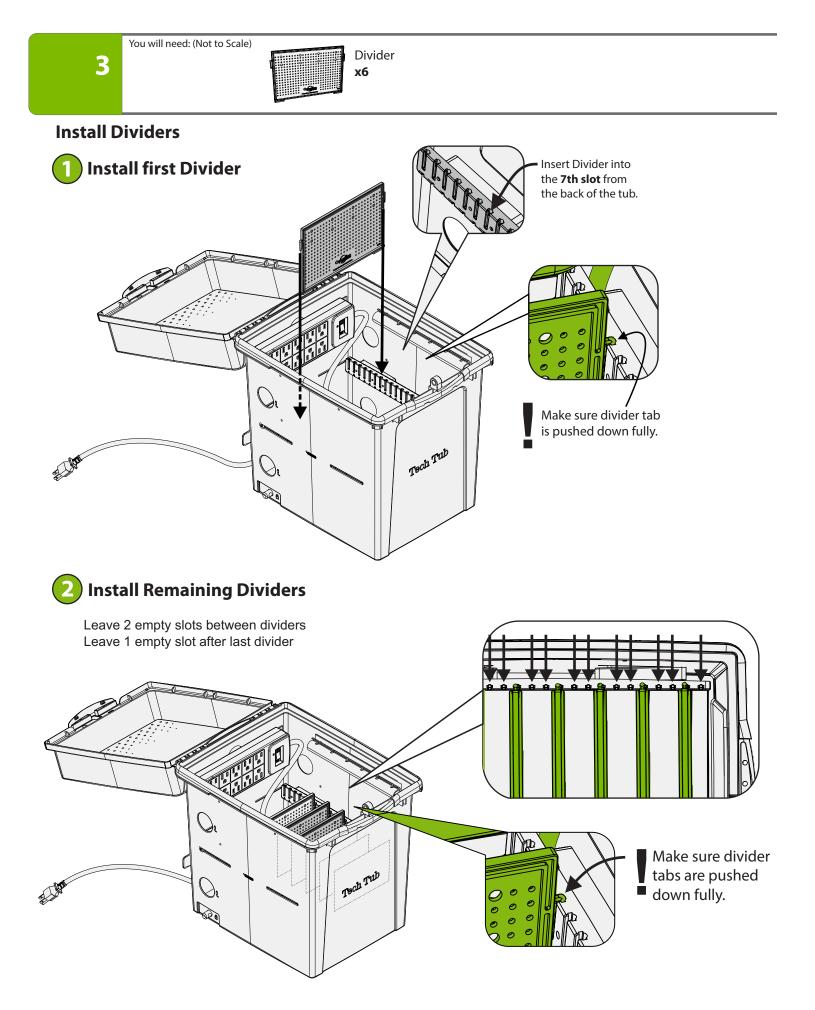




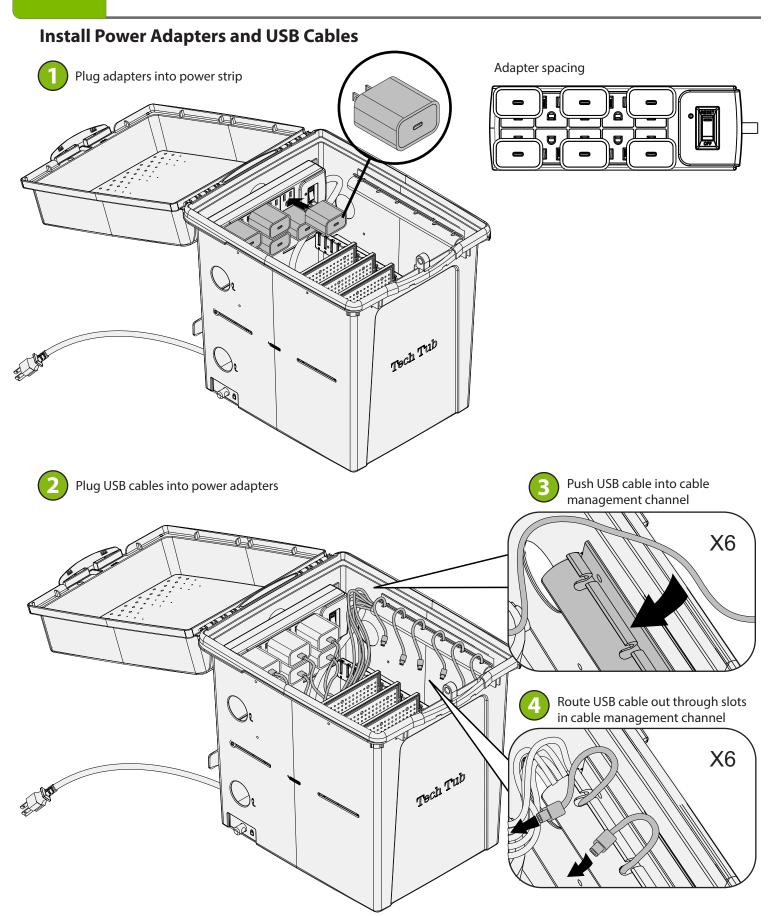


Install Power Strip





4

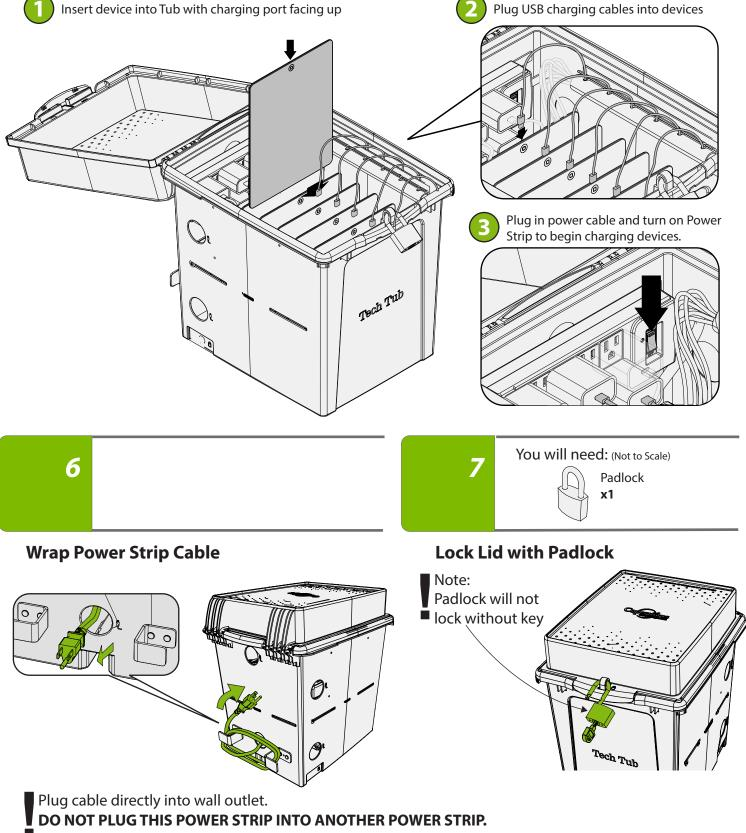


Insert devices into Tub and begin charging

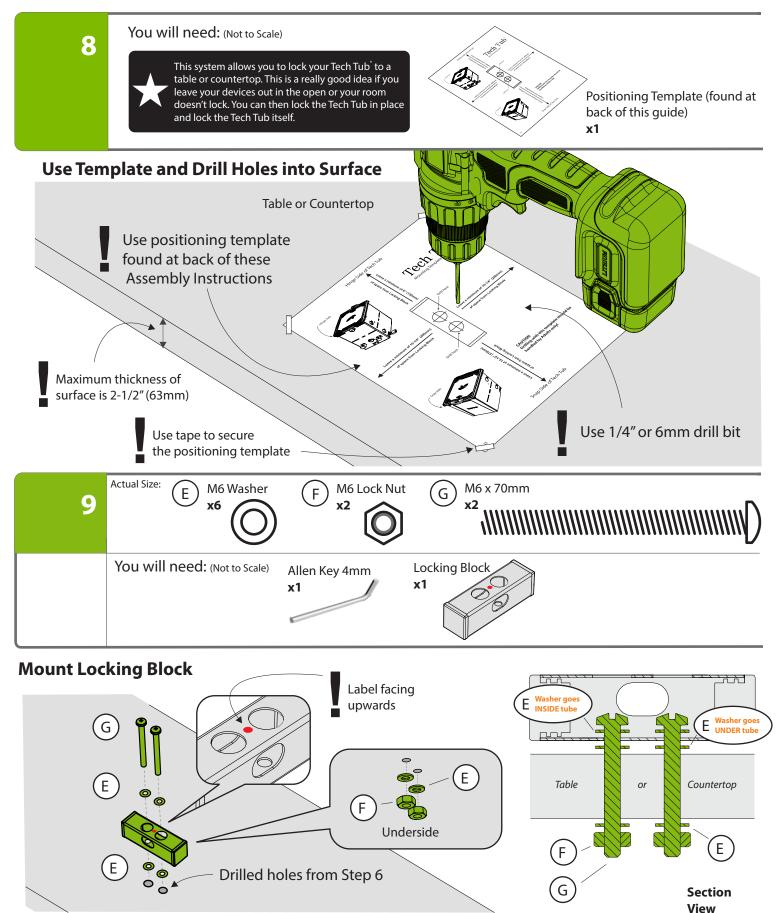


5

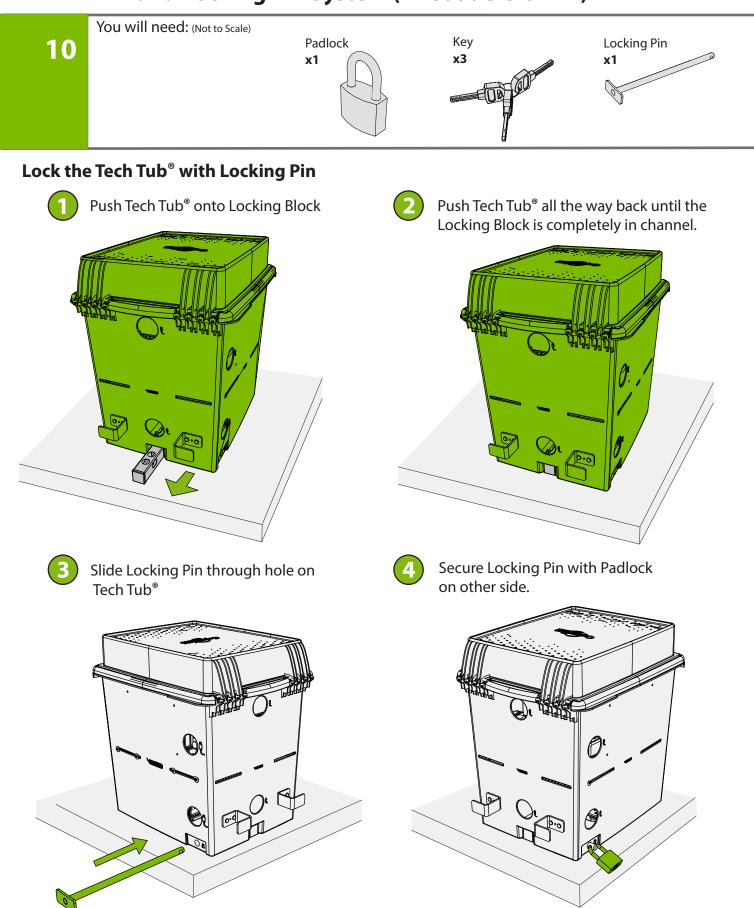
Insert device into Tub with charging port facing up



OPTIONAL: Follow Steps 8 to 10 to install the Tech Tub[®] Locking Block and Locking Pin System (TEC600C-8 ONLY)



OPTIONAL: Follow Steps 8 to 10 to install the Tech Tub[®] Locking Block and Locking Pin System (TEC600C-8 ONLY)





Device Management

Keeping track of your devices can be made even easier by creating a sign-out program.

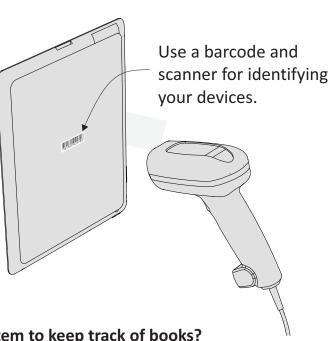
There are many automated software solutions available that make setting up and running a device check-out program very easy.

Here is a list of some companies and their products:

ResourceMate^{*} - www.resourcemate.com

Neuton Data Systems - www.neuton.net

IntelliScanner - www.intelliscanner.com



Does your school already use an automated system to keep track of books? You could use this system to also keep track of your devices!

Carrying your Tech Tub®

Use the Handles along the sides of the Tech Tub[®] for easy lifting and carrying.

