

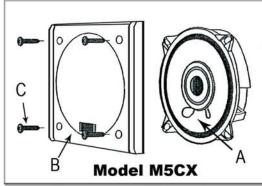
# **B**•**S**•**K** Speakers





## Loudspeaker Mounting Instructions

Models: M5CX / M4F Weatherized Loudspeakers



### Parts List

- A Speaker Housing
- B Speaker Grill
- C #8 X 1 1/8" Stainless Steel Screw

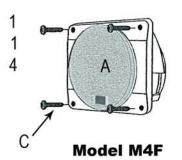
Optional items (not included with speaker)



#8-10 plastic anchor (4)



waterproof clear silicone

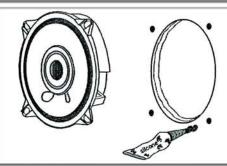




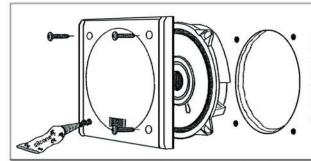
Tools required: Drill motor, skill saw or equivalent, 1/2" drill bit, 3/32" drill bit, Phillips screw driver, pencil or pen.

Remove all parts from package and compare to parts list.

Using the template printed on back of box that speaker came in, determine best mounting location. Mark speaker hole diameter and screw mounting hole locations using a pencil or pen. Using the 1/2" drill bit, drill a hole inside the area marked for the speaker. This will allow you to insert the blade of the skill saw to cut hole. Once completed, drill the (4) mounting screw holes using the 3/32" drill bit. (You may want to use a plastic anchor which will require a larger hole to accept the plastic anchor.)



Check fit of speaker into hole that you have cut in the wall. It is important that the speaker rest flush against surface. Run your speaker wiring and connect to back of speaker accordingly. (If the speaker is being used in a vibration type atmosphere (boat) put a little silicone on the wiring connector to insure they do not loosen.) For a watertight seal, we recommend using waterproof silicone around the speaker hole and screw holes. This will prevent any moisture from entering beyond the speaker.



Both the M5CX and M4F weatherized speakers are held in place by (4) #8 stainless steel screws. Locate the speaker grill covers and put a small amount of silicone in screw holes. This will seal the screws. Using the Philips screw driver, install the (4) #8 screws carefully aligning speaker in wall. (It is not necessary to seal the speaker grill cover - only the screw holes.)

## INCORPORATED

17141 KINGSVIEW AVE. CARSON CA 90746 Tel. 310-515-1900

www.owi-inc.com

info@owi-inc.com



New Construction Kit Available

M4F-RIK for the M4F M5CX-RIK for the M5CX

#### OWI SPEAKER SYSTEM LIMITED WARRANTY REGISTRATION

(Save this portion for your records)

- 1. Your OWI Speaker System has been thoroughly tested and inspected at the factory. It is warranted for 5 years from date of purchase. IT IS THE OWNERS' RESPONSIBILITY TO ESTABLISH THE DATE OF PURCHASE BY ACCEPTABLE EVIDENCE AT TIME SERVICE IS SOUGHT.
- 2. WHAT WE WILL PAY FOR AND WHAT YOU MUST PAY FOR: OWI INC. will repair or replace unit(s) covered by this warranty, without charge to the consumer for labor or materials. YOU ARE RESPONSIBLE FOR ANY INSTALLATION OR REMOVAL CHARGES AND FOR ANY INITIAL SHIPPING CHARGES, if the unit(s) must be shipped for warranty service. However, we will pay the return shipping charges to any destination within the U.S.A. if the repairs are covered by the warranty.
- 3. Any unit which in the judgement of OWI Inc. is defective or develops defects under normal use will be replaced or repaired without cost within the warranty period.
- 4. This warranty will be considered void if unit has been dropped, misused, abused or altered in any manner, overdriven with excessive amplification exceeding manufacturer's specifications, improperly serviced or accidental damage. Warranty will also be voided if speakers are used in "SAUNAS".
- 5. OWI Inc. shall have no liability whatsoever for consequential damage. The sole responsibility of OWI Inc. under this warranty shall be limited to the repair of the product or replacement thereof is the sole discretion of OWI Inc.
- 6. IMPORTANT: This warranty is void unless the attached card is completed and mailed to OWI Inc. within 10 days following the date of purchase.

Units for warranty repair must be sent to OWI Inc., or to the dealer where purchased, postage prepaid.

OWI INCORPORATED 17141 Kingsview Ave Carson, CA 90746 Tel: 310-515-190 Fax: 310-515-1606		Date Purchased:  Model Number:  Serial Number:
		(Cut here)
PLACE STAMP HERE	OWI INCORPORATED. 17141 KINGSVIEW AVE. CARSON, CA 90746	LIMITED WARRANTY REGISTRATION CARD  Model No.  Model Name  Lot number  Date of Purchase: Month Day Year  Owner's Info Name  Address  City State Zip  City State Zip  City State City State  Dealer's Name City State  Purchased from (please check):  City State  Dealer's Name City State  Others (specify)  I would like a new Products catalog: Yes No  Remarks: