
The **CHARLTON**



KING'S ROAD PARK

LONDON SW6





Situated just 60 metres from the King's Road and close to the River Thames, The Charlton in King's Road Park is in one of London's most desirable locations. Perfectly located in Zone 2 and only a 0.8km walk from both an Underground and Overground station, this sought-after address is well connected and close to some of the very best amenities that London has to offer.

The development offers a stylish collection of suites, 1, 2, 3 and 4 bedroom apartments and penthouses, many offering views over the central park and London skyline. King's Road Park is set within six acres of landscaped public and private gardens.

Spread across 25,000 sq ft, the residents' facilities provides health, wellbeing, recreational and work spaces. Included are a 25m swimming pool, vitality pool, sauna and steam room, golf simulator and arcade game room, gym, fitness studios, treatment rooms, 24-hour concierge, workspace, private dining room, residents' lounge with atrium, two cinema rooms and private meeting rooms.

"King's Road Park will transform a hidden part of London's heritage, to create a new sustainable neighbourhood set within a beautiful park, truly designed for life".



WELCOME TO **KING'S ROAD PARK** LONDON SW6

The Charlton celebrates everything London has to offer, while keeping the outdoors at its heart - all backed by the Berkeley Group and its commitment to quality, customer service and sustainability.

St William has worked with a team of renowned architects, landscape architects and interior designers to create our vision for King's Road Park.

THE FUTURE IS BUILT FROM WHAT HAS BEEN PAST ENERGY, THEN RESTORED AND RECREATED TO WELCOME YOU TO A LANDSCAPE DREAM.


AT ITS HEART, A CENTRAL PARK THAT BREATHES. **BIRDSONG**, SHADED MEETING PLACES. AND PATHS THAT LEAD TO FURTHER POSSIBILITIES.

MEANDER, RUN OR CYCLE. YOU CAN CHOOSE. A BISTRO MEAL. A TRANQUIL SPOT TO READ. OR DOWN KING'S ROAD TO SEE WHAT'S NEW.

EACH DAY, YOU BUILD FRESH MEMORIES. THEN LATER, RAISE A GLASS TO FAMILY, FRIENDS. IN A HOME THAT FITS.

FIT FOR ROYALTY.









The King's Road is a relaxed and creative part of London, where fine dining, excellent shopping, art and culture are all part of the sophisticated and enviable lifestyle.

Nº



KING'S ROAD PARK

The iconic **KING'S ROAD**

A FANTASTIC LOCATION

Shopping & DINING

There can be little doubt that this area of London is perfect for shopping. You will find everything you could wish for - designer couture and unique boutique fashion; antiques and collectibles; vintage or cuttingedge contemporary interiors; the finest cosmetics and indulgent scents.



🛛 Harrods, 87-135 Brompton Road, Knightsbridge 🛛 🕤 3.7km



DUKE OF YORK SQUARE

A historic part of the King's Road, now transformed into a delightful square with boutique shops, restaurants and cafés, and a wonderful weekly artisan market.





♀ Cartier, 143-144 Sloane Street, Chelsea ♀ 3km

10



BLUEBIRD **RESTAURANT & CAFÉ**

In a gleaming Art Deco building, the Bluebird Chelsea is a London landmark serving the best of modern European cuisine. Enjoy alfresco dining in the courtyard, or cocktails in the circular bar.

Q 350 King's Road **(**) 1.4km



Journey distances from Google maps during daytime traffic and indicative only.



THE IVY, CHELSEA GARDEN

Sister establishment to the original Ivy in Covent Garden, this sophisticated yet relaxed restaurant is often decorated with glorious floral arrangements inside and out.

Q 195 - 197 King's Road **()** 1.9km



Culture & **ENTERTAINMENT**



SAATCHI ART GALLERY

Contemporary art at its finest, and often most controversial, can be found at the Saatchi Gallery. Housed in the Grade II Listed former Duke of York's Headquarters building, the gallery is known for launching the careers of many new artists.

Q Duke of York's HQ **Q** 2.7km

ROYAL COURT THEATRE

For over 60 years, the Royal Court Theatre in Sloane Square has championed ground-breaking young writers who challenged conventional thinking, among them Athol Fugard, Caryl Churchill, David Hare and Sarah Kane. The theatre is perhaps most closely associated with John Osborne, whose play Look Back in Anger debuted here.







RHS CHELSEA FLOWER SHOW

Breathtaking floral displays make a dramatic statement at the annual RHS Chelsea Flower Show. This is London's most famous garden and flower festival, celebrating the best in horticulture and garden design.

Q Ranelagh Gardens, Royal Hospital Road



CHELSEA FOOTBALL CLUB

One of the English Premier League's leading teams, known around the world for their international line-up and stylish play. Chelsea's ground, Stamford Bridge, is less than a mile from King's Road Park.

Stamford Bridge, Fulham Road 📀 1.3km

12



Parsons GREEN

A short distance from King's Road Park is Parsons Green, a Conservation Area with a typical English village green at its centre. Once the country retreat of wealthy Londoners seeking respite from the busy city, Parsons Green is now a lively community with a distinctly laid-back lifestyle.



THE WHITE HORSE

A lovingly restored traditional Victorian pub that serves great beer and wine, together with a gourmet menu. The beer garden at the front overlooks leafy Parsons Green.

Q 1-3 Parsons Green **()** 1.1km



BAYLEY & SAGE

A deli specialising in produce that is fresh and delicious at any time of year, whether that's fruit, vegetables, meat, cheese or justbaked bread. You can also buy tempting seasonal dishes prepared in Bayley & Sage's own kitchens.

♀ 30-34 New King's Road & 835, Fulham Road ♀ 0.8km





Getting AROUND



to the District line






mbna thames clippers

CHELSEA HARBOUR PIER



Times taken from Google Maps and TFL.gov.uk and indicative only. Based on travelling at 8am Mid-Week.



Zone 2 TRANSPORT LINKS

0.65 km UNDERGROUND FROM FULHAM BROADWAY

2 STOPS
6 STOPS
6 STOPS
9 STOPS
12 STOPS

CLAI SHEF WILL WAT

🚞 1.1 km

RIVER BUS FROM CHELSEA HARBOUR

BATTERSEA	2 STOPS
EMBANKMENT	4 STOPS
BLACKFRIARS	5 STOPS
LONDON BRIDGE	6 STOPS
CANARY WHARF	7 STOPS

KING'S ROAD PARK

KING'S ROAD	0.1	KM
FULHAM BROADWAY	0.65	KM
IMPERIAL WHARF STATION	0.8	KM
PARSONS GREEN	1.0	KM
CHELSEA HARBOUR PIER	1.1	KM

VICT PAD WAT CAN HEA

Distances and stops taken from Google Maps and TFL.gov.uk and indicative only. Based on travelling at 8am Mid-Week.

₹ 0.8 km

RAIL LINKS FROM

APHAM JUNCTION	1 STOP
PHERD'S BUSH	3 STOPS
LESDEN JUNCTION	4 STOPS
TFORD JUNCTION	6 STOPS
TON	9 STOPS

King's Road Park is close to three major transport hubs which afford residents easy access to London and the rest of the UK. With easy access to the river, residents can also enjoy the River Bus service along the beautiful Thames.



DRIVING FROM

KING'S ROAD PARK

TORIA	4.0KM
DDINGTON	5.3KM
TERLOO	6.8KM
NARY WHARF	14.0KM
ATHROW AIRPORT	20.2KM

17

Acclaimed **UNIVERSITIES**





IMPERIAL COLLEGE LONDON

Imperial College London consistently ranks as one of the top ten universities in the world and has an international reputation for excellence in teaching and research. Imperial is committed to developing the next generation of researchers, scientists and academics through collaboration across disciplines.

V Imperial College London, 369 Fulham Rd 🛛 💮 3.0km (Chelsea & Westminster campus)



London universities are considered to be some of the finest in the world and consistently top global rankings for higher education. Enjoy limitless opportunities across multiple disciplines to achieve your goals in education.

KING'S COLLEGE LONDON

Based in the heart of London, King's College is ranked as one of the top ten universities in the UK (QS World Rankings 2022). With nine faculties, institutes and schools, it is dedicated to the advancement of knowledge, learning and understanding.

(Strand campus)



UNIVERSITY COLLEGE LONDON (UCL)

UCL is one of the world's best universities, consistently placed in the global top 20 in a wide range of world rankings. As a multi-disciplinary university, UCL is renowned for its teaching excellence in subjects from medicine to languages, law to engineering and history to astrophysics.





Distances taken from Google maps - travelling from King's Road Park at 8:00am midweek and indicative only.

LONDON SCHOOL **OF ECONOMICS (LSE)**

London School of Economics is unique in its concentration on teaching and research across the full range of social, political and economic sciences. Like their home city of London, LSE is diverse, open to the world, vibrant and fully engaged in the conversations that truly matter.

Q London School of Economics, **(9** 8.5km Houghton Street





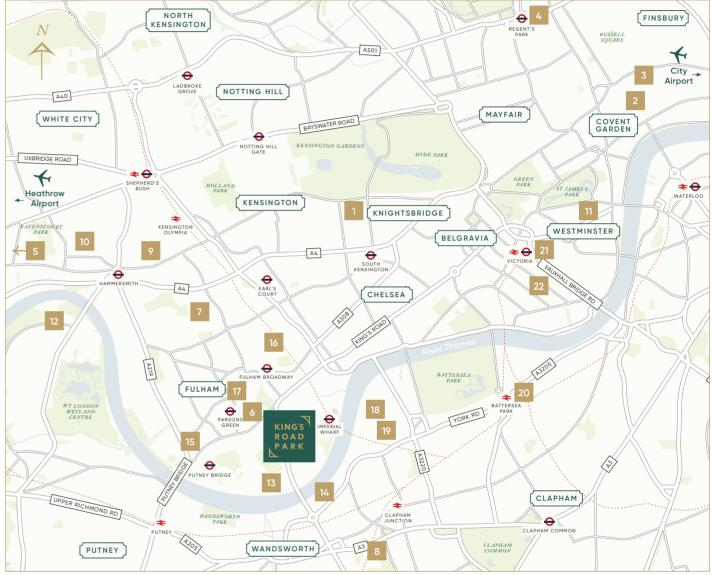
Universities*	\bigcirc
1. IMPERIAL COLLEGE LONDON	3.0KM
2. KING'S COLLEGE LONDON	7.9KM
3. LONDON SCHOOL OF ECONOMICS	8.5KM
4. UNIVERSITY COLLEGE LONDON	9.7KM
5. UNIVERSITY OF WEST LONDON	11.2KM

Secondary Schools [*]	\bigcirc
6. LADY MARGARET SCHOOL	1.0KM
7. FULHAM PREP SCHOOL	1.9KM
8. EMANUEL SCHOOL	3.5KM
9. ST PAUL'S GIRLS' SCHOOL	3.5KM
10. THE GODOLPHIN & LATYMER SCHOOL	4.5KM
11. HARRIS WESTMINSTER	5.8KM
12. ST PAUL'S SCHOOL	6.8KM

\mathbf{B}

Primary Schools*	\bigcirc
13. THOMAS'S FULHAM	1.4KM
14. KENSINGTON PREP SCHOOL	1.2KM
15. FULHAM PRE-PREP SCHOOL	1.9KM
16. THE LONDON ORATORY SCHOOL	2.1KM
17. RIVERSIDE NURSERY	2.2KM
18. THOMAS'S BATTERSEA	2.9KM
19. L'ECOLE DE BATTERSEA	3.1KM
20. NEWTON PREP SCHOOL	4.3KM
21. WESTMINSTER CATHEDRAL CHOIR SCHOOL	5.0KM
22. EATON SQUARE SCHOOL	5.6KM

207



Map is not to scale and shows approximate locations only.



London has a global reputation for educational excellence. Many of its top performing schools and distinguished universities are within 11.2km of King's Road Park.



Introducing **KING'S ROAD PARK**

KING'S ROAD PARK

TRANSFORMING LONDON'S HERITAGE

Perfectly situated between the River Thames and one of London's most fashionable streets, King's Road Park blends contemporary new architecture with refurbished buildings and nature inspired interiors. This creates a truly distinctive and inspirational place to live, complemented by beautifully designed residents' facilities.







The King's Road Park DESIGN TEAM

Masterplanners

The architect behind the King's Road Park masterplan is APT, an architectural practice that inspires through great design, innovation and craftsmanship.

Formed ten years ago, APT has created a portfolio of work that is richly detailed and diverse in character, all underpinned by the studio's creative and collaborative approach. Recent projects include Chapter House in Covent Garden, The Sloane Building in Chelsea and the Merchant Square masterplan in Paddington.

"Our masterplan creates contemporary architecture and public space that draws upon the site's heritage. King's Road Park will be an exciting and engaging place to live and work, with a unique and enduring sense of place".

James Ewen Project Leader & Board Member at APT

Landscape Architects GILLESPIES

Gillespies is one of the leading landscape architects and urban design practices in the UK and internationally. Established 55 years ago, the company has built an outstanding reputation for creating environments that define a sense of place, improve well-being and encourage engagement.

Every project involves careful analysis, collaboration, creative thinking and a unique understanding of place. The result is beautiful, healthy and inclusive places where people aspire to live, work and play.

Gillespies has ensured that this approach has been adopted for King's Road Park and a truly special place has been envisioned.

"King's Road Park is foremost a story about people and nature, and how to live well. I am genuinely excited by this prospect and the opportunity it brings to create a series of beautiful outdoor places and spaces".

26

Stephen Richards Partner at Gillespies

Architects REDDY A+U

Reddy A+U is an award-winning firm of architects, planners, and designers with over 30 years' experience in the industry, and a reputation for the highest quality professional service.

With extensive experience in a wide range of building sectors – from residential, workplace and healthcare, to retail, leisure and industrial – Reddy A+U pride themselves on designing, curating and delivering, from concept to completion, spaces that residents are proud to call their homes and workspace.

"We have applied our years of experience in residential projects into developing this bespoke and curated design which responds not only to the needs of modern city living but also its site specific location. The end result is an extremely high calibre project which will no doubt set a new benchmark in residential design."

Lisa Smyth Associate Director at Reddy A+U



Computer generated image of King's Road Park, indicat





The natural environment takes centrestage at King's Road Park. At its heart is a beautiful park with inspiring green and open spaces to enjoy. Alongside these stunning natural areas will be a buzzing retail hub featuring a variety of restaurants, cafés and shops providing the perfect place to meet friends.

> The site plan is indicative only and subject to change. In line with our policy of continuous improvement we reserve the right to alter the layout, building style, landscaping and specification at any time without notice.






ATRIUM

N32

KING'S ROAD PARK





DESIGNED BY EPR ARCHITECTS

The range of residents' facilities at King's Road Park are designed to promote your well-being and relaxation. They have been designed by EPR Architects who have created some of the best known private members' clubs and hotels across the globe.





RESIDENTS' LOUNGE

Exclusively for residents' use, this spacious lounge is the perfect environment for entertaining friends, meeting with business colleagues, or just enjoying a few moments of relaxing time.

THE SWIMMING POOL

The 25m swimming pool features a unique skylight that enables natural daylight to flood into the pool area.







Scan to read more about the facilities at The Atrium

GYM

Your daily workout has never been easier or more convenient with a gym and fitness studios. Our well-appointed gym is spacious, air-conditioned and equipped with state-of-the-art exercise machines.

Computer generated image of King's Road Park, indicative only.





The interiors are designed to create a sense of wellbeing and a connection with nature from the moment you open the door.

KING'S ROAD PARK

Classic **INTERIORS**

DESIGNED BY REDDY A+U



LIVING AREAS

Inspired by the natural elements, the spacious living areas are atmospheric, refined and rich in detail. Full-height windows ensure rooms are light-filled and airy.

KITCHENS

Sleek bespoke designed kitchens with full height marble effect porcelain walls that are both tactile and practical. Concealed appliances and spacious storage offer convenience and practicality.

01-0



600000





BEDROOMS

Calming neutral shades and subtle lighting ensure bedrooms provide a haven of peace and tranquillity.





43



BATHROOMS

Luxurious bathrooms are finished with natural effect porcelain tiles. Integrated vertically ribbed cabinetry and delicately fluted glass shower screens create an elegant space to unwind.







KITCHENS

- Contemporary fitted kitchen with bespoke feature cupboards
- Integrated kitchen sink with contemporary mixer tap
- Full height splashback • Under and above cabinet lighting
- Integrated Miele appliances including oven, microwave, induction hob, dishwasher, fridge freezer
- Compartmentalised waste storage under sink

BATHROOMS & ENSUITES

- Fully tiled walls including a feature tiled wall
- Porcelain tile floor finish
- Bespoke Corian wall mounted cabinet with integrated lighting, feature shelving and internal shaver socket
- Contemporary towel rail with heated wall area
- Bespoke white Corian vanity
- Contemporary white wall mounted WC with soft-close seat and push button flush
- Ceiling mounted showerhead and handheld shower with thermostatic controls
- Fluted glazed shower/bath screen

WALL & FLOOR FINISHES

- Herringbone timber floor finish to living space and hallway
- Luxury carpet to bedrooms
- Painted internal walls, ceilings, skirting and door frames

DOORS

- Panel/veneered entrance door
- White internal doors with high-quality door furniture throughout

- † Subject to planning permission
- services in the future in accordance with the terms of the lease. subject to timeframes, availability and change,

- Balustraded balconies and terraces to apartments where applicable

 Data points in living room and bedrooms

LIFTS

- High speed internet with BT Openreach and alternative fibre provider
- Television point to living room and

 Passenger lifts to all floors and basement car park

Classic **SPECIFICATION**

WARDROBES

 Bespoke fluted glass wardrobes with internal fittings to include high level shelf, hanging rail and lighting to master bedroom. Optional wardrobe to second bedroom at additional charge

HEATING, COOLING & HOT WATER

- The building is served by the
- development's central energy centre
- providing metered hot water, heating
- and cooling to all apartments
- Mechanical ventilation and heat recovery
- system to the full apartment
- Comfort cooling provided to living
- rooms and all bedrooms
- Washer dryer in separate utility cupboard

OUTDOOR PROVISIONS

LIGHTING

- LED downlights throughout
- Dimmable lights to living and
- master bedrooms
- 5-amp lighting in living room

AV, DATA & **TELEPHONE SYSTEMS**

- connection available
- all bedrooms (Sky Q enabled)

SECURITY

- Secure access control to all building entrances
- Video entry to all apartments with direct link to concierge
- Mains supply smoke and heat detectors with sprinkler fire protection system
- Multi-point high security door locking system to entrance door with spy hole and chain

RESIDENTS' FACILITIES**

Residents will have access to the Residents' club. The amenities will include but are not limited to:

- 25m swimming pool
- Vitality pool
- Steam room & sauna
- Changing rooms
- Treatment room
- Spa reception
- Games room
- Informal meeting room
- Virtual games room
- Gym and fitness studios
- Two cinemas
- Residents' lounge with atrium courtyard garden
- Private dining room
- Private meeting rooms
- 24-hour concierge in Valentine House
- Working from home lounge[†]

CAR PARKING

- Car parking spaces are available to purchase by separate negotiation
- Secure cycle storage
- A number of charging points for electric cars will be installed within the basement car park

GENERAL

• All apartments will be sold with an NHBC warranty

** The services listed are indicative of those services which will initially be provided at the development, but St William Homes LLP reserves the right to remove or amend these

Your attention is drawn to the fact that in rare circumstances it may not be possible to obtain the exact products or materials referred to in the specification. St William reserves the right to alter, amend or update the specification, which may include changes in the colour, material and/or brand specified. In such cases, a similar alternative will be provided. St William reserves the right to make these changes as required. A number of choices and options are available to personalise your home. Choices and options are





KING'S ROAD PARK

The Premium INTERIORS

DESIGNED BY REDDY A+U

The contemporary premium apartments offer luxury high-specification interiors.







LIVING AREAS

With full-height windows that offer panoramic views, the premium living areas are truly the heart and soul of the home. Natural herringbone flooring adds sophistication to this most elegant of rooms.

51

KITCHENS

Sleek and stylish kitchens are finished in natural materials such as wood and stone that are visually exciting, yet wholly practical.

0 = 0

 $\mathbf{E} = \mathbf{a} \mathbf{C}$

R

Computer generated image of King's Road Park, indicative only.





BEDROOMS

Premium bedrooms are an oasis of tranquillity and serenity. They will be a haven of peace away from the hustle and bustle of city life.



BATHROOMS

Opulent, porcelain, fluted glass and vertically ribbed cabinetry combine to create lavish and tranquil bathrooms and ensuites. Subtle lighting enhances the sense of calm.





WARDROBES

HEATING, COOLING & HOT WATER

- Integrated Miele branded appliances including: steam combi oven*,
- Compartmentalised waste storage under sink

BATHROOMS & ENSUITES

- Fully tiled walls including a feature stone wall
- with integrated lighting, feature shelving and internal shaver socket
- wall area
- Marble stone top to bath
- Contemporary white wall mounted WC with soft-close seat and push button flush
- Rainfall showerhead and handheld shower with thermostatic controls
- Fluted glazed shower/bath screen

WALL & FLOOR FINISHES

- Herringbone timber floor finish to living space and hallway
- Painted internal walls, ceilings, skirting and door frames

DOORS

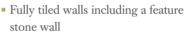
- Panel/veneered entrance door
- White internal doors with high-quality door furniture throughout

Your attention is drawn to the fact that in rare circumstances it may not be possible to obtain the exact products or materials referred to in the specification. St William reserves the right to alter, amend or update the specification, which may include changes in the colour, material and/or brand specified. In such cases, a similar alternative will be provided. St William reserves the right to make these changes as required. A number of choices and options are available to personalise your home. Choices and options are subject to timeframes, availability and change

Contemporary fitted kitchen with bespoke feature cupboards

KITCHENS

- Composite stone worktops
- Integrated sink with contemporary mixer tap
- Full height stone splashback
- Under and above cabinet lighting
- microwave, warming drawer, induction hob, dishwasher, fridge/freezer.



- Porcelain tile floor finish
- Bespoke Corian wall mounted cabinet
- Contemporary towel rails with heated
- Bespoke white Corian vanity

- Luxury carpet to bedrooms

- LIFTS
- Passenger lifts to all floors and basement car park

Premium **SPECIFICATION**

 Bespoke fluted glass wardrobes with internal fittings to include high level shelf, hanging rail and lighting to all bedrooms

- The building is served by the development's central energy centre providing metered hot water, heating and cooling to all apartments Mechanical ventilation and heat recovery system to the full apartment Comfort cooling provided to living rooms and all bedrooms • Washer dryer in separate
- utility cupboard

OUTDOOR PROVISIONS

 Balustraded balconies and terraces to apartments where applicable

LIGHTING

- LED downlights throughout
- Dimmable lights to living and
- master bedrooms
- 5-amp lighting in living room

AV, DATA & **TELEPHONE SYSTEMS**

- High speed internet with BT Openreach and alternative fibre provider
- connection available
- Television point to living room and
- all bedrooms (Sky Q enabled)
- Data points in living room
- and bedrooms

SECURITY

- Secure access control to all building entrances
- Video entry to all apartments with direct link to concierge
- Mains supply smoke and heat detectors with sprinkler fire protection system
- Multi-point high security door locking system to entrance door with spy hole

RESIDENTS' FACILITIES**

Residents will have access to the Residents' club. The amenities will include but are not limited to:

- 25m swimming pool
- Vitality pool
- Steam room & sauna
- Changing rooms
- Treatment room
- Spa reception
- Games room
- Informal meeting room
- Virtual games room
- Gym and fitness studios
- Two cinemas
- Residents' lounge with atrium courtyard garden
- Dining room
- Private meeting rooms
- 24-hour concierge in Valentine House
- Working from home lounge[†]

CAR PARKING

- Car parking spaces are available to purchase by separate negotiation
- Secure cycle storage
- Charging points for electric cars

GENERAL

- All apartments will be sold with an NHBC warranty
- † Subject to planning permission
- * Select suites and one bedroom apartments have combination
- ** The services listed are indicative of those services which will initially be provided at the development, but St William Homes LLP reserves the right to remove or gmend these services in the future in accordance with the terms of the lease







DESIGNED FOR LIFE King's Road Park is a place to enjoy life, put down roots and start to build memories.

Created by ST WILLIAM





Created by **ST WILLIAM**

St William is a joint venture between Berkeley Group and National Grid. Our vision is to develop sites that have been closed to the public for decades and reconnect them to the community.

We want the places built by St William to be renowned for the quality of their landscape and the open space.

The term 'landscape' comes from two words meaning 'to shape a place where people belong'. That idea inspires our approach. The space between buildings is where you create a community and somewhere that is sociable, sustainable and safe.

We believe beautiful landscaped open spaces give room to breathe and sit in harmony with our vision for the carefully considered architecture and thoughtfully designed interiors throughout our developments.

To pioneer a landscape-led approach to urban developments is hugely important to us. We truly believe these spaces between the buildings are as important as the buildings themselves, where one's wellbeing within that space can be emphasised through positive design.

Backed by the strength and expertise of National Grid and the Berkeley Group, St William will regenerate sites at the heart of communities across London and the South of England, creating homes for everyone.





CURRENT PROJECTS

62







King's Road Park **DESIGNED FOR LIFE**

Buying a home is one of the most important decisions you will ever make. The qualities that make St William different mean that you can choose a new home from us with complete confidence. When you buy a home from St William you can be safe in the knowledge that it is built to very high standards of design and quality, has low environmental impact and that you will enjoy an exceptional customer experience.

CUSTOMER SERVICE IS OUR PRIORITY

We place the highest priority on customer service and will manage the whole moving process for you. Our Customer Care Teams will contact you shortly after you complete to ensure that everything in your new home is absolutely to your liking. Our homes also benefit from a 10-year warranty, the first two years of which are covered by St William.

GREEN LIVING AND SUSTAINABLE DEVELOPMENT IS TOP OF OUR AGENDA

As a company, we are committed to reducing energy, water and waste on our construction sites, in our offices and in the homes that we build. Almost all of our developments are built on brownfield land and we always take care to protect and enhance biodiversity and natural habitats. Our homes include features to encourage sustainable living such as dual-flush WCs, recycling bins and energy efficient white goods.

QUALITY IS AT THE HEART OF EVERYTHING WE DO

At St William, quality takes precedence, from choosing the right location and style of home, to the construction processes we practice, the materials we use and the specifications we put into our homes. For extra peace of mind, in addition to the 10-year warranty all new homes receive, St William operates a 2-year policy with dedicated Customer Service Teams on hand 24 hours a day to deal with enquiries quickly and effectively.

St Edward Berkeley

UNPARALLELED CHOICE OF HOMES IN THE MOST SOUGHT AFTER LOCATIONS

As one of the UK's leading house builders, we are able to offer our customers an unrivalled choice of property location, size and type. From city penthouses to country retreats, modern studio apartments to traditional family homes, you will find the perfect home to match your requirements. Our homes are also built in some of Britain's most desirable locations from market towns and rural villages to major towns and cities, and countryside to the coast - we build in the locations you want to live.

A COMMITMENT TO CREATING SUSTAINABLE COMMUNITIES

St William's homes and developments are not just built for today. They are designed to enhance the neighbourhoods in which they are located permanently. We achieve this through our commitment to excellence in design, sensitive landscaping, sympathetic restoration, and impeccable standards of sustainability. We aim to address the needs not only of our customers but their neighbours and the broader community of which they are a part. It is a long-term view: we want to create exceptional places for people to live, work and relax in, and build communities that will thrive today and for years to come.

SUSTAINABILITY AT KING'S ROAD PARK

- Energy efficient technologies will reduce the carbon emissions of the development by using PIR lighting in spaces such as cupboards and communal areas to limit waste energy
- Energy Efficient Appliances with A+ rating
- High-efficiency, low-power LED lighting throughout
- Smart energy metres in every apartment and an energy efficient communal heating and hot water system
- Water consumption will be reduced through the specification of dual flush WCs, low water-use taps and showers and the harvesting of rainwater for the irrigation of the communal landscaping
- To increase biodiversity, green and brown roofs will be implemented. The roofs will create a habitat for bees, butterflies and other invertebrates some of which will in turn provide a food source for birds
- Electrical car charging points, cycle storage and hire will be provided to encourage more sustainable modes of transport
- All apartments are fitted with space saving recycling bins in the kitchens to make it easy for residents to recycle their waste



Proud to be a member of the Berkeley Group of Companies www.berkelevaroup.co.ul











Customer **RELATIONS**

We want to ensure you are happy with every aspect of your new home, so we look after our customers at every stage with expert advice, attention to detail and continuous communication. From exchange of contracts, your dedicated St William Customer Service Representative will help with any questions you may have.

BRITAIN'S MOST ADMIRED COMPANIE 2020

64

HERE IS WHAT YOU CAN EXPECT

- From the day you reserve until the day you complete we'll update you regularly on progress
- You will be given your own log-in credentials at reservation to access your personal MyHome Plus online account where you will be able to view the development, property, construction progress and buying process information
- Sustainability is high on any responsible builder's agenda. We promise to fully communicate the environmental features of our developments to all of our customers
- Our Customer Relations Manager will present a selection of designer-conceived colour palettes to help you find the interior finish that most suits your style

- We personally hand over your key on completion day and make sure everything is to your satisfaction
- Upon handover, we'll meet you on site to demonstrate all the functions and facilities of your new apartment
- The 2-year warranty with 24-hour emergency service has a dedicated customer service telephone number and from the 3rd to the 10th year you'll have the added security protection of a 10-year building warranty
- Finally we'll contact you after 7 days, at 4 weeks and 7 months after you move in, to make sure everything continues... perfectly









King's Road Park SUSTAINABILITY

This is how we are ensuring sustainability at King's Road Park.

PEOPLE, PLANET, PROSPERITY

WATER EFFICIENCY

Sustainability is fundamental to Berkeley's ethos. In simple terms, we want to ensure the long-term health, wellbeing and prosperity of people and the planet. There are a range of ways we are managing and minimising the environmental impact of our operations and delivery of homes and communities. These are the initiatives we have implemented at King's Road Park.

NATURE AND BIODIVERSITY

Parkland, trees, flowers, green roofs, ponds, hedges, gardens – these are the fundamentals of a thriving natural environment that can be enjoyed by everyone, even in the heart of the city. They are all part of our commitment to net biodiversity gain on our developments.

Within and around King's Road Park, we have created natural habitats that encourage wildlife to flourish. We are working with Gillespies to engage residents in the natural landscapes that we have created.

WASTE AND RECYCLING

We actively encourage all residents to reduce their waste wherever possible. In addition to external recycling bins, we provide integrated recycling bins in kitchens to make it easier to separate and recycle waste.

CLEAN AIR

It is hard to avoid polluted air, particularly in our cities. Throughout King's Road Park we have planted trees, shrubs and flower beds to help create a cleaner air environment. Within our homes we provide mechanical ventilation to filter the internal air. Our homes are designed to high water efficiency standards and are fitted with dual flush WCs, and low-flow taps and showerheads which use less water without compromising convenience and comfort. We also suggest simple steps to reduce water consumption, such as not leaving taps running unnecessarily.

ENERGY EFFICIENCY

Efficient use of electricity and gas helps lower fuel bills and reduces carbon emissions. Our homes have been designed to use less energy than a standard home. They have enhanced levels of thermal insulation and air-tightness, and have been fitted with mechanical ventilation units with heat recovery (MVHR). All lighting is low energy and kitchen appliances are [A++/A+/A] rated.

NOISE REDUCTION

We can't eliminate noise, but we consider the impact of noise in the design of our homes. We consider external noise, such as from nearby roads, and internal noise including the transfer between rooms and floors. We incorporate measures to reduce the different types of noise wherever possible to create a quieter environment.

STEWARDSHIP

Maintaining our communal open spaces and facilities in perpetuity is an important benefit to the whole community. We work with POD Management and residents to ensure the development remains in pristine condition.

SUSTAINABLE TRANSPORT

Less than 10 mins walk to both an Underground and Overground station. Multiple bus routes up and down the King's Road.

We also provide secure cycle parks and car charging points to encourage the use of sustainable methods of transport, to help reduce air pollution around the development and the wider area. These active methods of transport also help encourage healthier lifestyles.

FUTURE-PROOF DESIGN

From the early stages of design, we assess how our homes will stand up to the future effects of climate change, such as how they will be affected by higher summer temperatures, periods of drought, or more extreme rainfall. We are constantly researching how we can ensure our homes and developments are more resilient to these extremes to understand what new innovative technologies we should use in our future designs.



Our Vision 2030

At Berkeley Group our passion and purpose is to build quality homes, strengthen communities and improve people's lives. We are innovating, pushing boundaries and taking action to ensure we have a long-term, positive impact that is good for our customers, the communities we touch, our business and the world around us.

We transform underused sites into exceptional places and we're also transforming the way we work; embracing technology and raising standards, as we continue to deliver an outstanding customer experience and create high-quality homes that delight our customers.

Our Vision 2030 is our ten year plan which sets out how we will achieve this.



Working with local people and partners we creat welcoming and connected neighbourhoods who you can be proud to live.





eautiful places with habitats that help nature , meaning that every site is left with more nature than when we began.



supported by the Berkeley Foundation



The Berkeley FOUNDATION

WE ARE COMMITTED TO MAKING A REAL AND LASTING DIFFERENCE TO THE COMMUNITIES WE SERVE.

The Berkeley Foundation supports voluntary organisations in tackling long-term social issues in their local community. Working together, we help people choose a different life path, develop confidence and skills, and find hope for the future. Since we established the Berkeley Foundation in 2011, we have committed many millions of pounds to hundreds of charities and organisations. A significant proportion of our donations are raised through the tireless efforts of our own staff.

BERKELEYFOUNDATION.ORG.UK BERKELEYGROUP.CO.UK





Please scan this QR code for more information on how we are TRANSFORMING TOMORROW

68





KING'S ROAD PARK

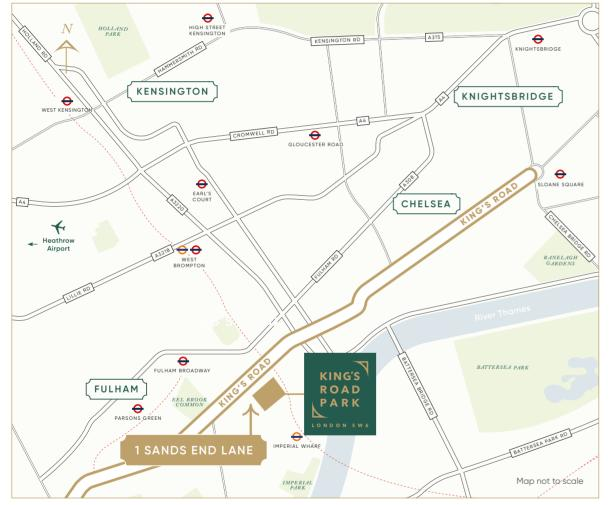


Marketing CONTACT

KING'S ROAD PARK MARKETING SUITE

1 Sands End Lane London SW6 2FP












The information in this document is indicative and is intended to act as a guide only as to the finished product. Accordingly, due to St William's policy of continuous improvement, the finished product may vary from the information provided. It may not be possible to provide the exact materials as referred to in the brochure. In such cases a suitable alternative will be provided. St William reserves the right to make these changes as required. These particulars should not be relied upon as statements of fact or representations and applicants must satisfy themselves by inspection or otherwise as to their correctness. This information does not constitute a contract or warranty. The dimensions given on plans are subject to minor variations and are not intended to be used for carpet sizes, appliance sizes or items of furniture. King's Road Park is a marketing name and will not necessarily form part of the approved postal address. Applicants are advised to contact St William to ascertain the availability of any particular property. All computer generated images and lifestyle photography are indicative only. W504/05CA/1022





KINGSROADPARKSW6.CO.UK



Proud to be a member of the



CREATED BY

StWilliam

Designed for life