







### ONE THAMES QUAY

Experience life at One Thames Quay. A collection of stylish apartments with sweeping panoramic views of London, set within an exciting new opportunity area opposite Canary Wharf, E14.

The clean, classic lines of this 48-storey tower create a striking new addition to London's skyline, with spectacular views of the River Thames and South Dock offering a calming connection to water.

Residents will enjoy life at a new level with exclusive access to an unrivalled suite of private lifestyle amenities.

1

## ONE THAMES QUAY

# LIFE AT A NEW LEVEL





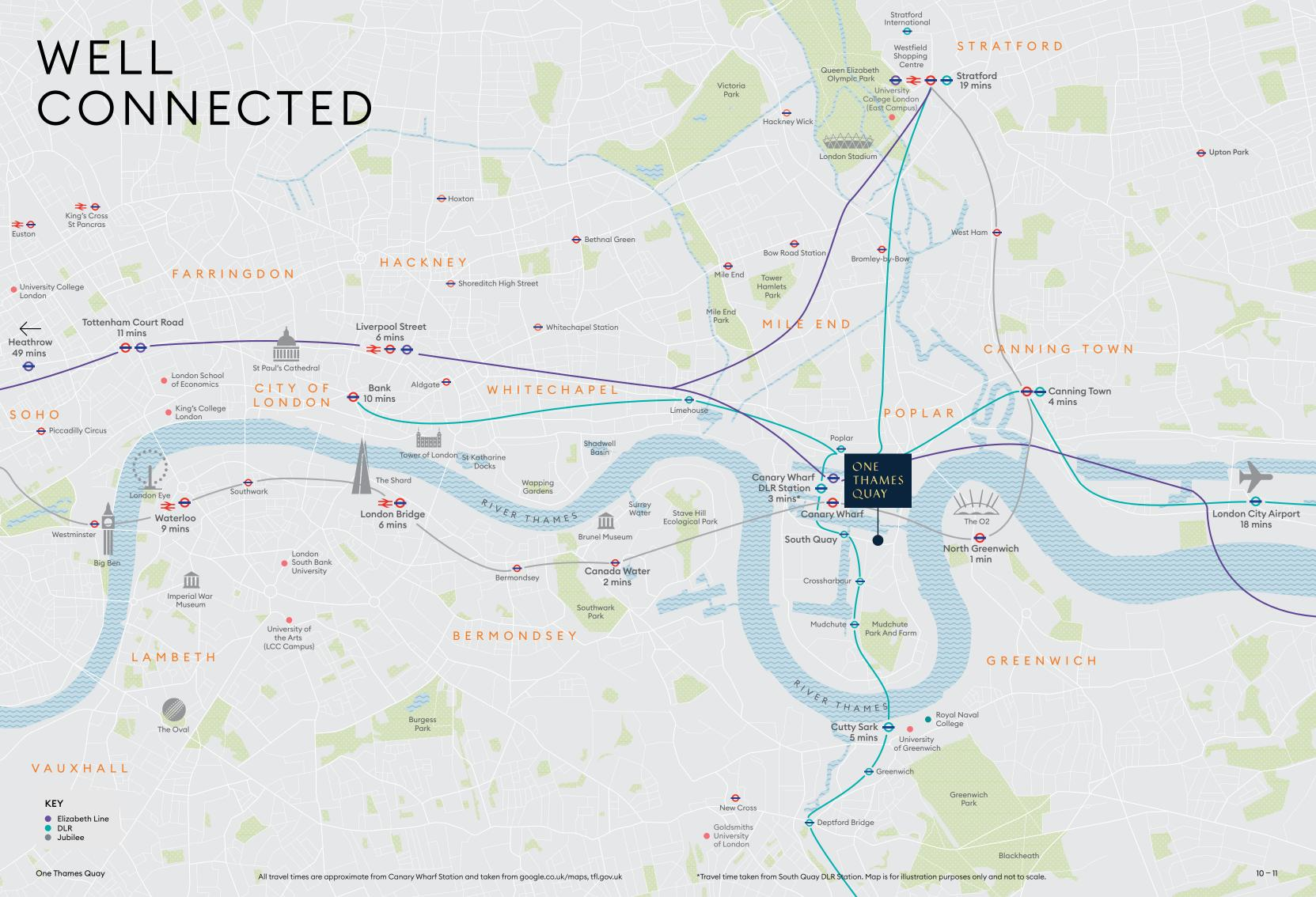


## MEET AND RELAX

Alongside Marsh Wall, at the base of One Thames Quay, new cafés and shops will provide a vibrant streetscape for all to enjoy. Complemented by thoughtful landscaping and framed by the dramatic facade, it will be an ideal place to meet friends, relax and watch the world go by.





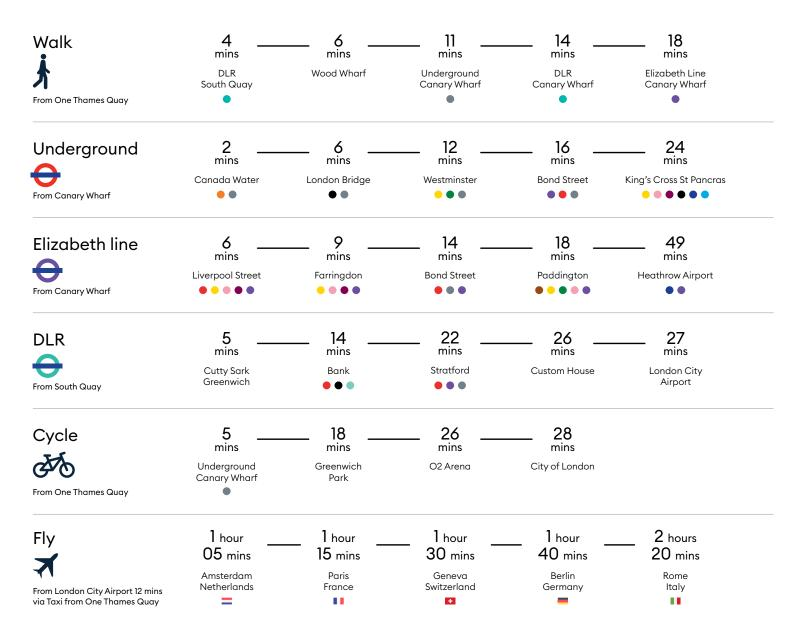










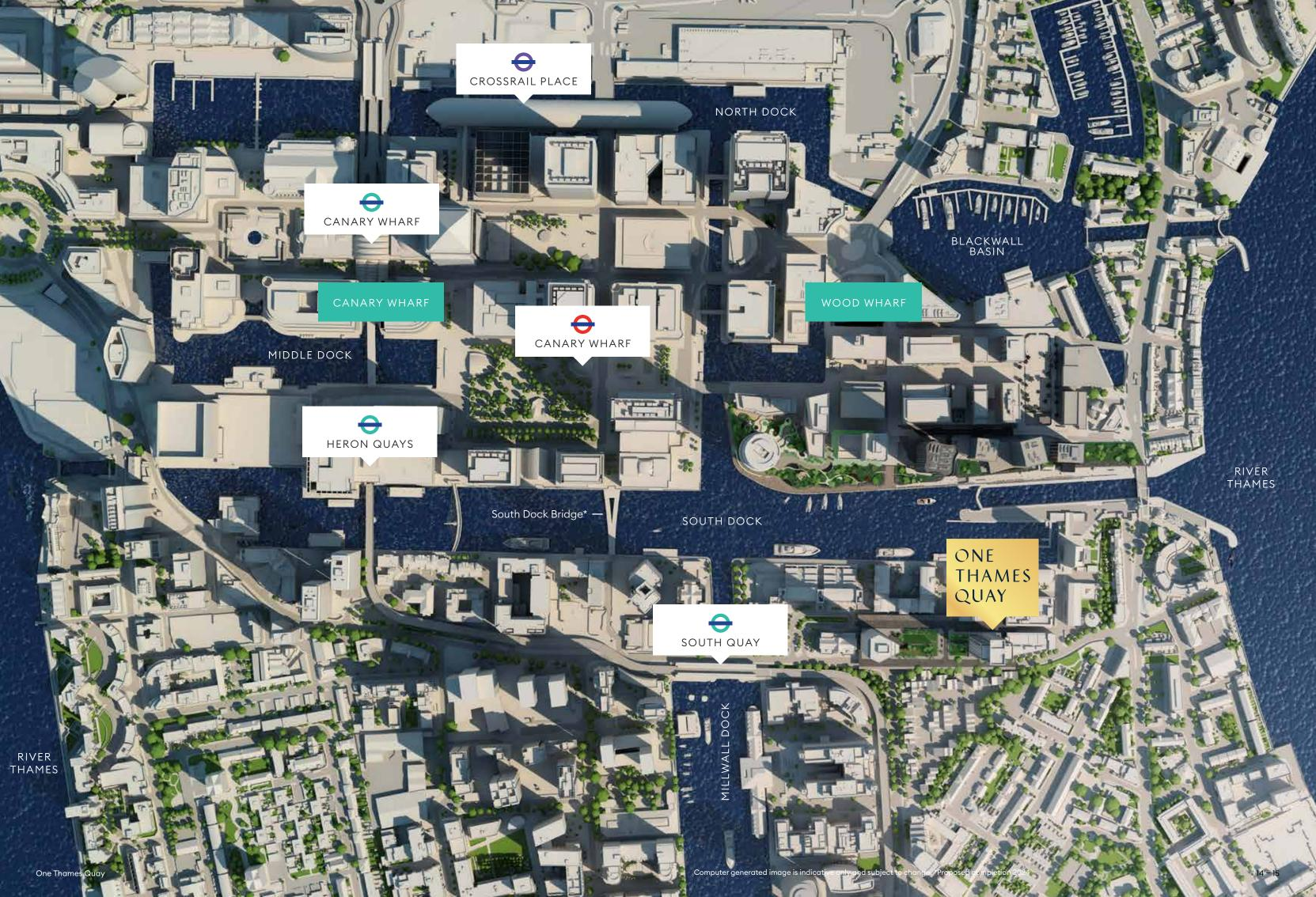


A new pedestrian bridge will provide another route over the South Dock, making it even easier to get to Canary Wharf Station and all this neighbourhood has to offer.

#### KEY TO LINES

- Bakerloo
- Central
- CircleDistrict
- Hammersmith & City
- DLR
- Jubilee
- Metropolitar
- Northern
- Piccadilly
  Victoria
- Waterloo & City
  London Overground
- Elizabeth line





# 15 UNIVERSITIES 30 MINUTES AWAY

London is home to world-renowned education with over 15 of its finest universities and colleges located within 30 minutes of One Thames Quay and Canary Wharf. These include Greenwich University, The London School of Economics and the new UCL Campus at Stratford, which all lead their fields in a wide range of subjects from science and technology to drama and dance.

#### TRAVEL TIMES

Cutty Sark	9 mins	<b>⊕</b> ķ
ICL School of Management	14 mins	关
ondon South Bank University	18 mins	<del>○</del> ¾
Cass Business School	18 mins	<del>○</del> ¾
oldsmiths University	19 mins	<b>⊖</b> ∃
Iniversity College London	20 mins	<del></del> <del>♦</del>
City, London University	21 mins	<del></del> <del>⇔</del> į́
ICL East Campus (Stratford)	22 mins	⇒浃
OAS University	22 mins	<del></del> <del>♦</del>
Iniversity of Westminster	25 mins	<del>\$</del>
IAL: Central Saint Martins	25 mins	<del>○</del> <b>◇ ☆</b>
Queen Mary University of London	29 mins	
ing's College London	30 mins	<b>++</b>
ondon School of Economics	30 mins	<b>♦</b>
nperial College London	30 mins	一点















#### No fossil fuels

State-of-the-art integrated energy systems that use no fossil fuels

#### **Rainwater collection**

Collected from the roof and reused within the building

#### **Triple-glazed windows**

In all apartments to increase energy efficiency

With scenic landscaping providing a sense of arrival, One Thames Quay combines the excitement and activity of a city lifestyle with the calmness and relaxation of nature.

One Thames Quay has been expertly designed with green living in mind. State-of-the-art integrated energy systems, that use no fossil fuels for either heating or cooling, and triple-glazed windows in every apartment ensure energy efficient homes for residents to enjoy.



### GROUND FLOOR AMENITIES

One Thames Quay offers a range of spaces for entertainment and relaxation. Private amenities include a sky gym on the 46th floor, residents' lounge, canopy gardens, terraces, cinema and bowling alley.

Have a drink in the private lounge or terrace, watch the sun go down over the city or take the children to the park. Whatever your preference, One Thames Quay has it all.

## CONCIERGE D 00 **Amenities include:** • Landscaped gardens • Private entrance lobby & Concierge service MARSH WALL • Secure Amazon package collection point • High speed lifts from lobby • Electric vehicle charging points • Access to secure underground bicycle storage

MERIDIAN PLACE

Floor designs and layouts are indicative only and may change. The specification of the areas is the anticipated specification as at the date this brochure was prepared, but may be subject to change in accordance with permitted variances under the apartment sales contracts. All sales remain subject to contract. All information regarding prospective amenity provisions represents current intention only and the final provision of amenity may change in accordance with permitted variances under the apartment sales contracts. Please consult your sales contract for information.


GROUND

FLOOR

• Lively streetscape with restaurants, cafés and shops







# SECOND FLOOR AMENITIES



SECOND FLOOR


Non-accessible space

Floor designs and layouts are indicative only and may change. The specification of the areas is the anticipated specification as at the date this brochure was prepared, but may be subject to change in accordance with permitted variances under the apartment sales contracts. All sales remain subject to contract. All information regarding prospective amenity provisions represents current intention only and the final provision of amenity may change in accordance with permitted variances under the apartment sales contracts. Please consult your sales contract for information.

#### Amenities include:

- 360° Canopy Gardens with covered areas
- Duck Pin Bowling Alley
- Cinema






There are garden areas for all to enjoy from beautiful wraparound landscaped gardens with sheltered areas of seating and places to enjoy the sun, to a play garden and work from home spaces. The cinema provides an opportunity to watch films and sporting events on the big screen.











Lifestyle images are indicative only. Courtesy of Nick Guttridge.

## NATURAL LIVING









FLOOR 46

Floor designs and layouts are indicative only and may change. The specification of the areas is the anticipated specification as at the date this brochure was prepared, but may be subject to change in accordance with permitted variances under the apartment sales contracts. All sales remain subject to contract. All information regarding prospective amenity provisions represents current intention only and the final provision of amenity may change in accordance with permitted variances under the apartment sales contracts. Please consult your sales contract for information.

#### Amenities include:

- Sky Lounge
- Sky Gym
- East Terrace with views of Greenwich
- West Terrace with views of Canary Wharf



## SKY LOUNGE

The Residents' Sky Lounge offers views of Canary Wharf, Wood Wharf and South Dock. Residents can enjoy socialising with friends and family both indoors and alfresco on the two balconies and roof terraces.










## SKY GYM

With views over the River Thames and Greenwich, the Sky Gym is a spectacular place to exercise.
Two balconies and the large roof terraces provide ample space for an outdoor workout.



















## BATHROOM

Generously sized, sleek bathrooms provide a contemporary, refined aesthetic and offer an oasis of calm for residents to unwind.











## FLOORS 14-15

**DELUXE APARTMENTS** 

APARTMENT 3 TYPE 1A

APARTMENT 4 TYPE 1B



APARTMENT 2 TYPE 2A

APARTMENT 1 TYPE 2A



APARTMENT 5 TYPE 2A

APARTMENT 6 TYPE 2A

APARTMENT 8 TYPE 1A

APARTMENT 7 TYPE 1C

Floor designs and layouts are indicative only and may change. The specification of the areas is the anticipated specification as at the date this brochure was prepared, but may be subject to change in accordance with permitted variances under the apartment sales contracts. All sales remain subject to contract. All information regarding prospective amenity provisions represents current intention only and the final provision of amenity may change in accordance with permitted variances under the apartment sales contracts. Please consult your sales contract for information.

FLOORS 14-15

S Storage U Utility



APARTMENT 3
TYPE 1A

APARTMENT 4
TYPE 1B



APARTMENT 2
TYPE 2A

APARTMENT 1
TYPE 2A



APARTMENT 5
TYPE 2A

APARTMENT 6
TYPE 2B

APARTMENT 8

TYPE 1A

APARTMENT 7
TYPE 1C

Floor designs and layouts are indicative only and may change. The specification of the areas is the anticipated specification as at the date this brochure was prepared, but may be subject to change in accordance with permitted variances under the apartment sales contracts. All sales remain subject to contract. All information regarding prospective amenity provisions represents current intention only and the final provision of amenity may change in accordance with permitted variances under the apartment sales contracts. Please consult your sales contract for information.

FLOOR 16

S Storage U Utility

W Fitted Wardrobe



APARTMENT 3
TYPE 1A

APARTMENT 4
TYPE 1B



APARTMENT 2
TYPE 2A



APARTMENT 5
TYPE 2A

APARTMENT 6
TYPE 2A

APARTMENT 8

TYPE 1A

APARTMENT 7
TYPE 1A

Floor designs and layouts are indicative only and may change. The specification of the areas is the anticipated specification as at the date this brochure was prepared, but may be subject to change in accordance with permitted variances under the apartment sales contracts. All sales remain subject to contract. All information regarding prospective amenity provisions represents current intention only and the final provision of amenity may change in accordance with permitted variances under the apartment sales contracts. Please consult your sales contract for information.

vv Fitted wardrope

S Storage U Utility

W Fitted Wardrobe

## FLOORS 18-35

**DELUXE APARTMENTS** 

APARTMENT 3
TYPE 1A

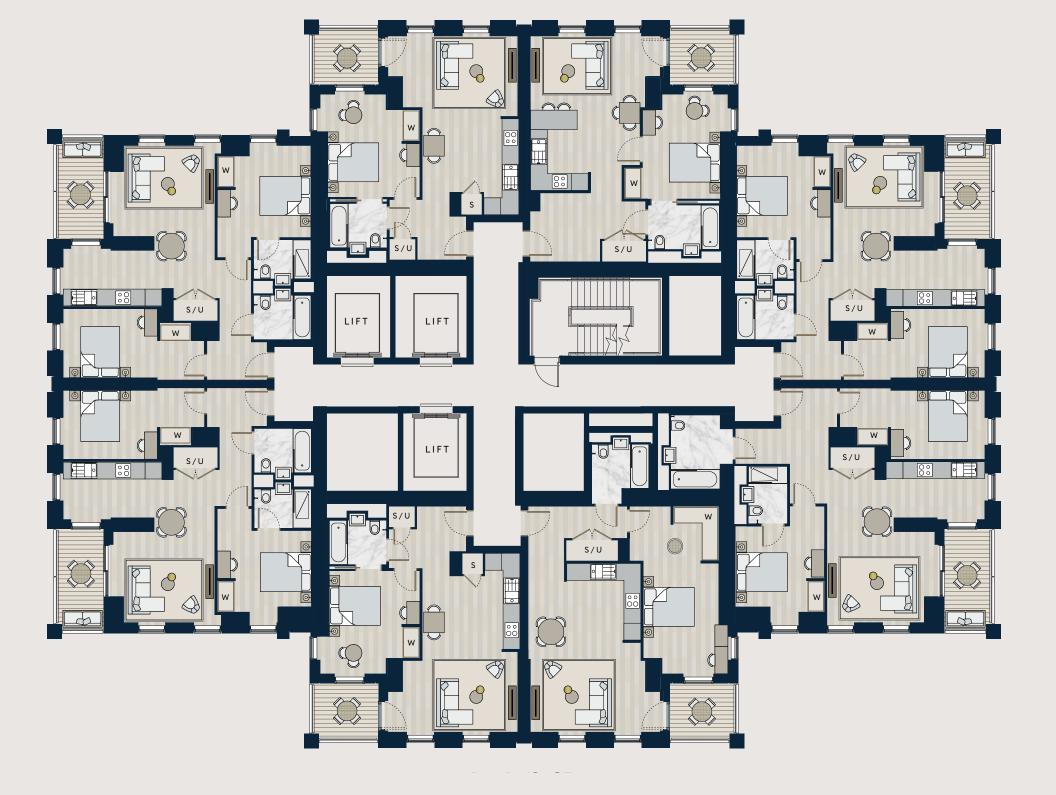
APARTMENT 4
TYPE 1B



APARTMENT 2
TYPE 2A

APARTMENT 1
TYPE 2A

FLOORS 18-35



APARTMENT 5
TYPE 2A

APARTMENT 6
TYPE 2B

APARTMENT 8

TYPE 1A

APARTMENT 7
TYPE 1C

S Storage U Utility

W Fitted Wardrobe

## FLOORS 36-45

#### PREMIER APARTMENTS

Floor 39 Apartment 6 (Type 3A) and Apartment 7 (Type 1C) differ from this floorplate. For more information, please contact a sales consultant.

TYPE 1A

TYPE 1B

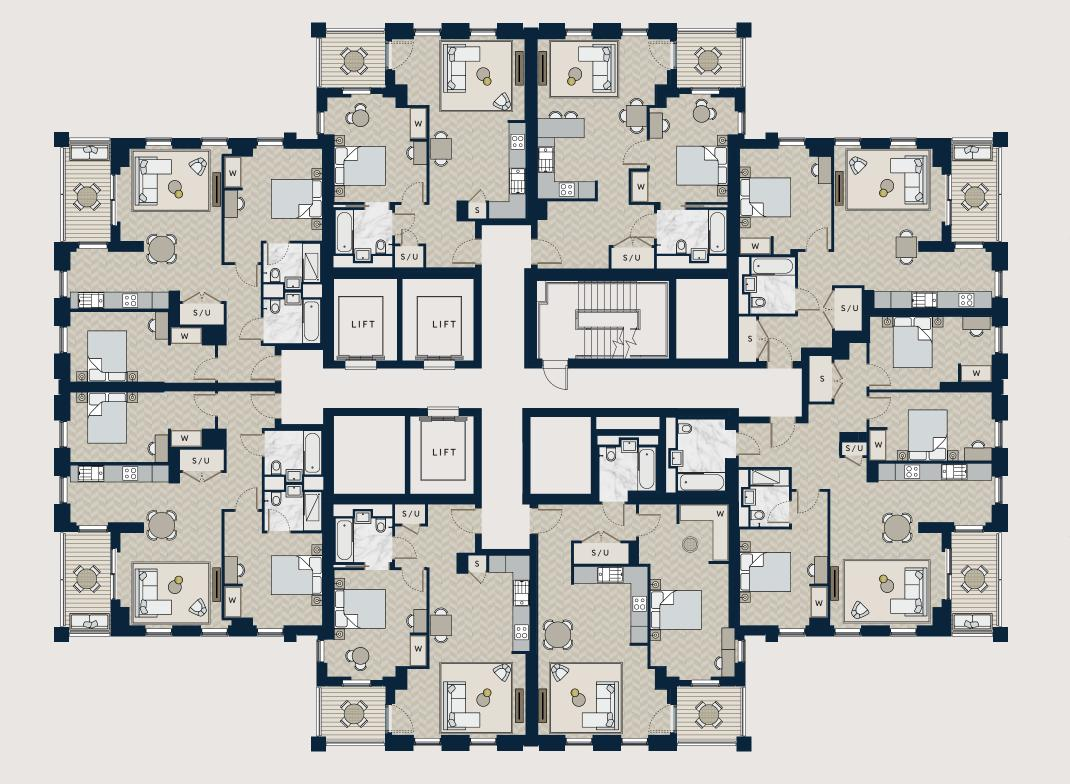


APARTMENT 2
TYPE 2A

APARTMENT 1

TYPE 2A

FLOORS 36-45



APARTMENT 5
TYPE 1D


APARTMENT 6
TYPE 3A

APARTMENT 8
TYPE 1A

APARTMENT 7
TYPE 1C

S Storage

U Utility
W Fitted Wardrobe



TYPE 1A: APARTMENTS 3, 7 & 8

DELUXE APARTMENTS: FLOORS 14-35 PREMIER APARTMENTS: FLOORS 36-45

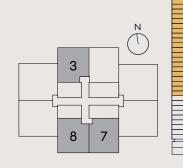
Apartment 7 is Type 1A on Floors 17 and 39 only.



Total Internal Area	53 - 56 sq m	575 - 605 sq ft
Kitchen	3.80m x 1.85m	12'6" x 6'1"
Living	6.26m x 5.00m	20'7" x 16'5"
Bedroom	3.92m x 3.84m	12'10" x 12'7"
Balcony*	2.14m x 2.51m	7'1" x 8'3"



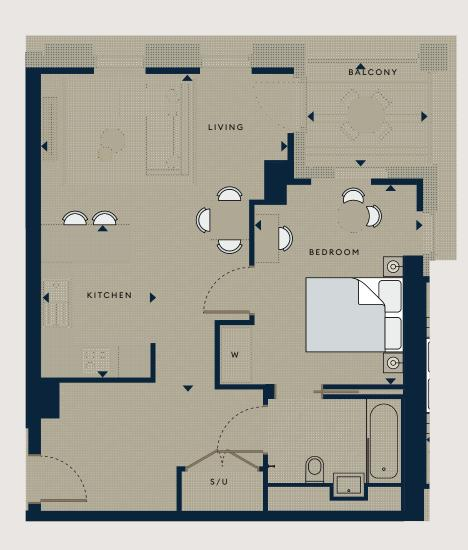
\*Balcony not included in Total Internal Area



TYPE 1B | APARTMENT 4

DELUXE APARTMENTS: FLOORS 14-35
PREMIER APARTMENTS: FLOORS 36-45

Wheelchair Accessible Apartment Available

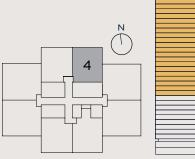


Total Internal Area	57 - 59 sq m	610 - 630 sq ft
Kitchen	3.10m x 2.32m	10'2" x 7'7"
Living	6.33m x 5.00m	20'9" x 16'5"
Bedroom	3.98m x 3.29m	13'1" x 10'10"
Balcony*	2.14m x 2.51m	7'1" x 8'3"

S Storage U Utility

U Utility W Fitted Wardrobe









#### TYPE 1C | APARTMENT 7

DELUXE APARTMENTS: FLOORS 14-35
PREMIER APARTMENTS: FLOORS 36-45

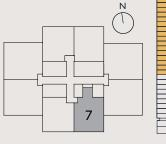
This Apartment Type is not available on Floors 17 and 39.



Total Internal Area	63 - 66 sq m	680 - 710 sq ft
Kitchen	2.96m x 2.85m	9'9" x 9'5"
Living	5.80m x 4.19m	19'1" x 13'9"
Bedroom	6.45m x 3.10m	21'2" x 11'2"
Balcony*	2.14m x 2.51m	7'1" x 8'3"

S Storage U Utility W Fitted Wardrobe

\*Balcony not included in Total Internal Area



TYPE 1D | APARTMENT 5

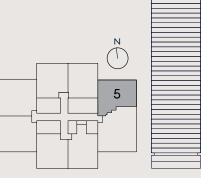
PREMIER APARTMENTS: FLOORS 36-45



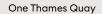
Total Internal Area	58 sq m	625 sq ft
Kitchen	2.18m x 4.88m	7'2" x 16'0"
Living	3.99m x 4.19m	13'1" x 13'9"
Bedroom	4.08m x 3.57m	13'5" x 11'9"
Balcony*	3.87m x 1.82m	12'9" x 6'0"

S Storage U Utility W Fitted Wardrobe


\*Balcony not included in Total Internal Area











## TWO BEDROOM

TYPE 2A | APARTMENT 1, 2, 5 & 6

DELUXE APARTMENTS: FLOORS 14-35
PREMIER APARTMENTS: FLOORS 36-45

Apartment 5 is Type 2A on Floors 14-35 only. Apartment 6 is Type 2A on Floors 15 & 17 only.

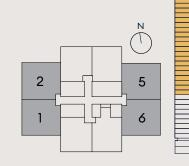


Total Internal Area	72 - 76 sq m	775 - 815 sq ft
Kitchen	2.22m x 4.00m	7'4" x 13'2"
Living	4.04m x 3.92m	13'3" x 12'10"
Bedroom 1	3.56m x 3.63m	11'8" x 11'11"
Bedroom 2	2.65m x 5.59m	8'8" x 18'4"
Balcony*	3.87m x 1.83m	12'8" x 6'0"



W Fitted Wardrobe

\*Balcony not included in Total Internal Area



## TWO BEDROOM

#### TYPE 2B | APARTMENT 6

DELUXE APARTMENTS: FLOORS 16-35

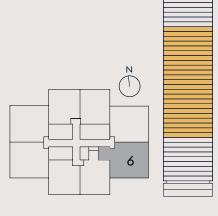
This Apartment Type is not available on Floor 17.

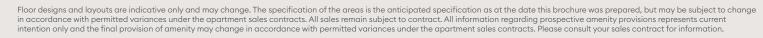



Total Internal Area	79 sq m	850 sq ft
Kitchen	2.22m x 3.78m	7'4" x 12'5"
Living	5.89m x 4.15m	19'4" x 13'8"
Bedroom 1	4.49m x 3.40m	14'9" x 11'2"
Bedroom 2	2.65m x 5.59m	8'8" x 18'4"
Balcony*	3.91m x 1.83m	12'10" x 6'0"

S Storage U Utility W Fitted Wardrobe

\*Balcony not included in Total Internal Area









## THREE BEDROOM

#### TYPE 3A | APARTMENT 6

PREMIER APARTMENTS: FLOORS 36-45

This apartment type differs on Floor 39.

For more information, please contact a sales consultant.

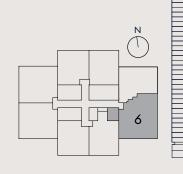


Total Internal Area	98 sq m	1,050 sq ft
Kitchen	2.27m x 4.38m	7'5" x 14'4"
Living	5.53m x 4.43m	18'2" x 14'7"
Bedroom 1	5.16m x 3.43m	16'11" x 11'3"
Bedroom 2	2.65m x 4.73m	8'8" x 15'6"
Bedroom 3	2.81m x 4.73m	9'3" x 15'6"
Balcony*	3.87m x 1.83m	12'9" x 6'0"



S Storage U Utility W Fitted Wardrobe

\*Balcony not included in Total Internal Area



## SPECIFICATION

#### INTERIOR FINISHES

- Engineered-timber effect flooring to living rooms, kitchens, bedrooms and hallways
- Deluxe Apartments Levels 13-35 (Straight plank flooring)
- Premier Apartments Levels 36-45 (Herringbone flooring)
- Multi-point locking front entrance doors with veneered-finish and matching hardwood frames
- White satin finish internal doors
- · Skirting and architraves in white satin finish
- Brushed chrome ironmongery
- Fitted wardrobes to Bedrooms 1 and 2

#### **KITCHEN**

- Bespoke designed fully-integrated kitchens
- Marble effect splashback and composite stone worktops
- Under-mounted stainless-steel sink and single lever mixer tap
- Siemens multi-function combination oven
- Siemens induction hob with extractor fan above hob
- Siemens integrated fridge-freezer
- Siemens integrated dishwasher

#### UTILITY CUPBOARD

- High efficiency MVHR units (Mechanical Ventilation Heat Recovery), which will maintain fresh air and ventilation throughout
- Washing machine/dryer
- Integrated storage space

#### BATHROOMS/SHOWER ROOMS

- Rain shower with additional wall-mounted hand-held shower in all showers and baths
- Fortified glass shower enclosure/screen
- Mirrored toiletries cabinet with integrated lighting, where applicable
- Wall-mounted WC with concealed cistern, soft-close seat and dual flush
- Fitted white bath with multifunction taps
- Heated chrome towel rails
- Marble effect tiled floors and walls
- Stone countertop

#### PRIVATE BALCONIES

- Generously spaced private balconies to all apartments
- Full-height sliding glazed door available to certain types only
- Aluminium decking and balustrades with feature handrails

#### **HEATING AND COOLING**

- Heating and comfort cooling provided by Fan Coil Unit (FCU) with user-friendly control system
- Individual water metered system provides heating and hot water from the building's centralised energy centre
- Under-floor heating in all bathrooms and shower rooms

### LIGHTING AND ELECTRICAL FITTINGS

- Energy efficient LED down lights throughout
- Specialist designed feature lighting, in select locations
- Integrated under-unit lighting to high level kitchen cabinets, where applicable
- White socket outlets throughout
- Shaver socket to bathrooms/shower rooms

#### **TELECOMMUNICATIONS**

- High speed fibre optic connections to all apartments
- Ultra-fast broadband enabled with same day connection (subject to internet provider)
- Wiring for satellite and terrestrial television
- TV outlets to all living areas and bedrooms
- Telephone and internet outlets to all living areas and bedrooms
- Media plates in living areas and Bedroom 1

#### SECURITY AND PEACE OF MIND

- 24-hour on-site security team
- CCTV surveillance in selected areas throughout
- Multi-point locking apartment entrance doors
- Entry phone system to all apartments
- Mains powered smoke and heat detectors (with battery back-up) and sprinkler fire protection system to all apartments
- Robust fire safety systems
- 10-year build warranty from date of legal completion

#### SUSTAINABILITY

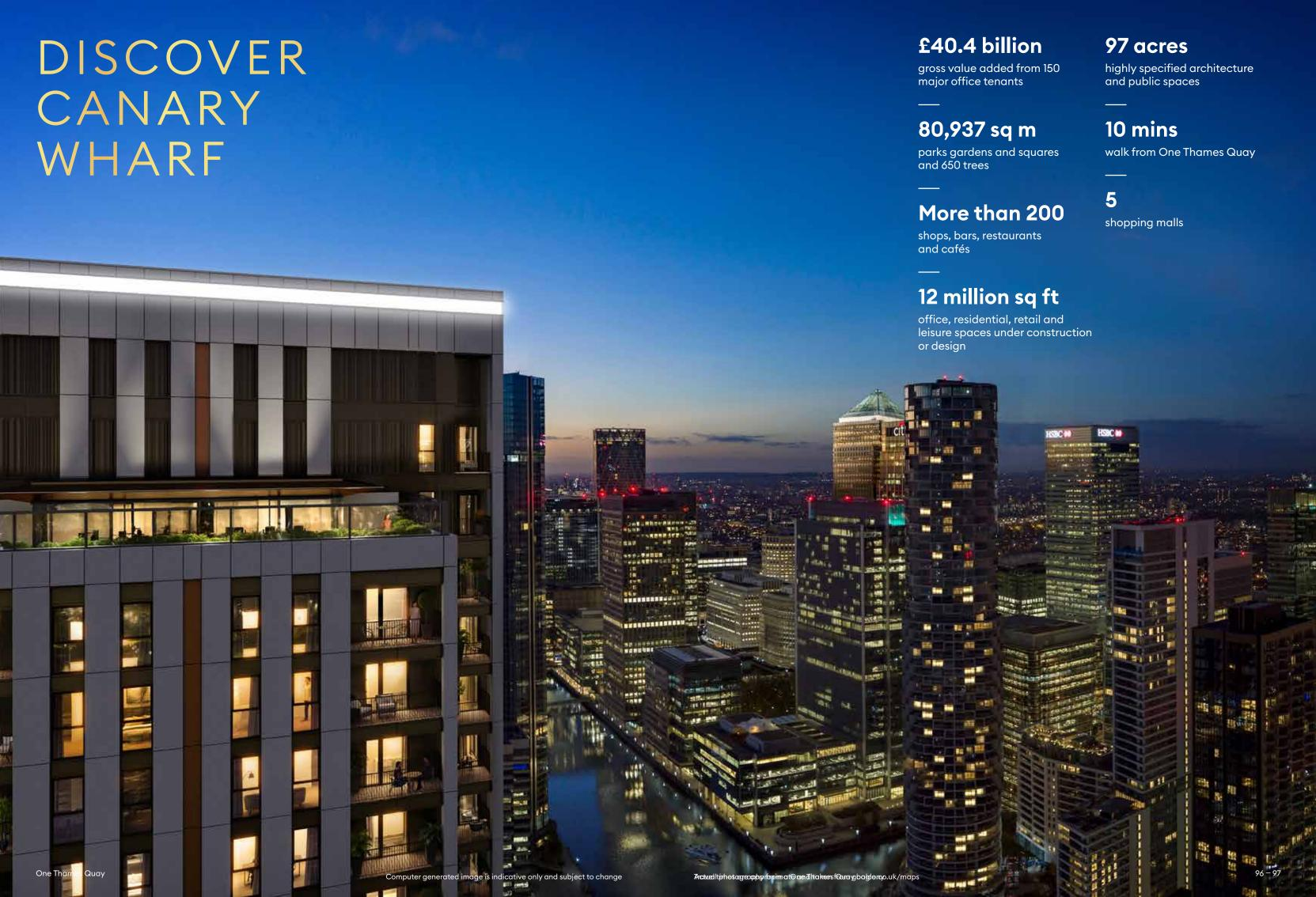
- State-of-the-art integrated energy systems, that use no fossil fuels for either heating or cooling
- Rainwater harvesting system collects rainwater from the roof and reuses it for irrigation within the external landscaping
- Entire building features LED light fittings throughout, which provide superior lighting levels to conventional fittings and utilise less electricity
- Tri-Separator refuge chute for easier recycling
- Electric vehicle charging points
- All apartments benefit from high efficiency MVHR units (Mechanical Ventilation Heat Recovery), which will maintain fresh air and ventilation throughout
- Triple glazing to all apartments, which will reduce heat losses, heat gains and acoustic performance
- All apartment sanitaryware and appliances have been carefully selected to ensure water consumption is kept to a minimum


## COMMUNAL SPACES AND AMENITIES

- Ground Level Shops and Cafes
- Landscaped Gardens
- Concierge service
- Interior-designed entrance lobby and corridors
- High speed lifts
- Secure Amazon package collection point
- Electric vehicle charging points
- Bicycle storage
- Bowling AlleyCinema
- Elevated wraparound gardens
- Children's play spaces
- Residents' Sky Gym
- Residents' Sky Lounge
- Two landscaped Roof Terraces

Please note, in instances where it is not possible to provide a branded product, a comparable alternative will be supplied. Specification information correct at time of print and subject to design development.







# WOOD WHARF

Wood Wharf is a diverse neighbourhood spanning five million square feet and sitting adjacent to Canary Wharf and opposite One Thames Quay.

This brand new district with its retail, commercial, bars, restaurants and green spaces is just over a 4 minute walk from One Thames Quay. Wood Wharf aims to create a more sustainable environment to enhance wellbeing.

### 4 minutes walk

from One Thames Quay

350,000 sq ft

retail and leisure space

392,000 sq ft

interconnected squares, parks and gardens

350 metres

waterfront corniche

150,000 sq ft

restaurants and bars

2 million sq ft








## VIBRANT DOWN TIME

One Thames Quay is perfectly positioned to enjoy the varied and vibrant lifestyle at Canary Wharf. From cafés, bars and restaurants to premium shops this is an area full of opportunities.










HAWKSMOOR - WOOD WHARF













# INSPIRING LIFESTYLE


Canary Wharf is alive with events, exhibitions and entertainment venues. Go Karting or play your favourite fairground games with friends. Visit the annual light exhibition, take in a music performance or try a new delicacy at one of Wood Wharf's restaurants.







CROSSRAIL PLACE

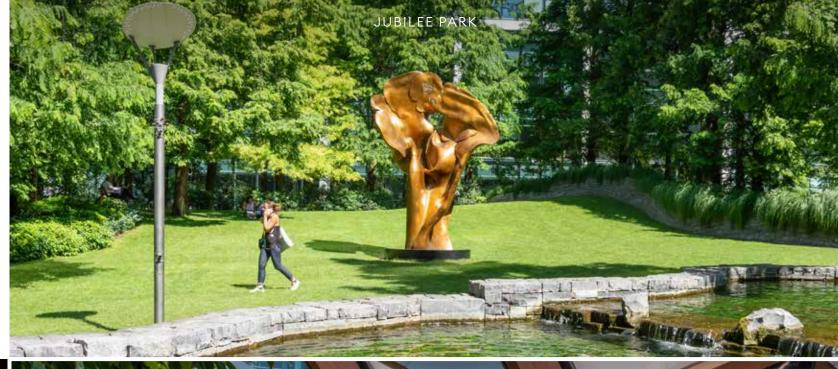






# VERDANT SPACES

All around One Thames Quay is a choice of open spaces and waterways. Riverside walks, large parks with equestrian facilities and the docks for water activities such as paddleboarding and boating.













For over 30 years, Chalegrove Properties Limited (CPL) has delivered some of the UK's most admired and commercially successful high-end residential projects.

Chalegrove's position as one of London's leading developers is a result of the strategic, longterm approach that we have adopted since our incorporation in 1989.

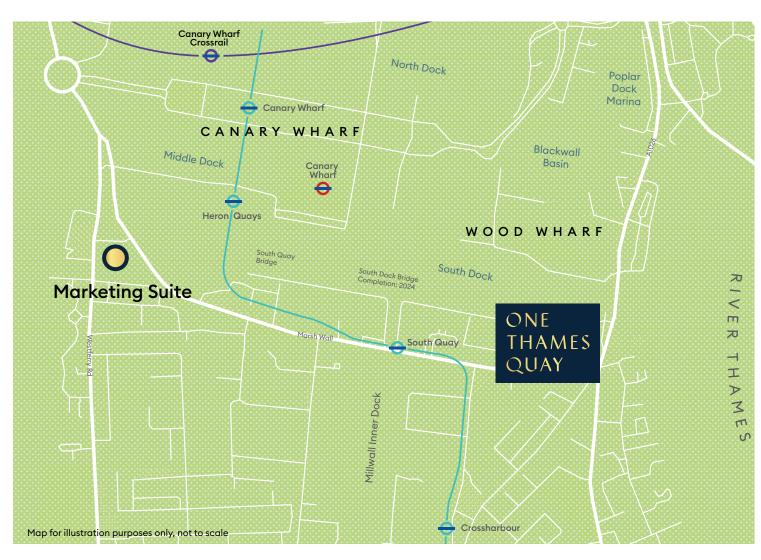
To date, we have successfully delivered 2,500 homes around the Canary Wharf area alone. Flagship schemes have included Canary Central, Island Point, Landmark East & West. Additionally, we are proud to have completed Landmark Pinnacle, the tallest residential building in the UK.

We have also delivered many luxury residential developments throughout London – including neighbourhoods such as St. John's Wood, Victoria, West Hampstead and Vauxhall – as well as other notable schemes in the UK, such as Oxford University's award-winning Said Business School.

This proven track-record has given us a deep and wide ranging knowledge of the market, encompassing land acquisition, planning, design and construction, sales and marketing, to final completion.



## CONTACT US



### **Marketing Suite**

40 Landmark Square London E14 9AB

+44 (0)20 3912 8370 sales@onethamesquay.com onethamesquay.com

### **Building Address**

One Thames Quay 222 Marsh Wall London E14

**SHOW APARTMENT OPEN** 





This brochure and the information contained in it does not form part of any contract, and while reasonable effort has been made to ensure accuracy, this cannot be guaranteed and no representation or warranty is made in that regard. Please note that these details are intended to give general indication and should be used as a guide only. Computer Generated Images and photographs, including photographs of views, are for indicative purposes only. Fixtures and furnishings, including furniture, wall panelling and wall dressings, shown in Computer Generated Images and photographs are not standard nor included in sales. Apartment designs and layouts are indicative only and may change. The specification of the apartments is the anticipated specification as at the date this brochure was prepared, but may be subject to change in accordance with permitted variances under the apartment sale contracts. Computer Generated Images and photos are indicative only. All sales remain subject to contract. Please consult your sales contract for information. The property areas are calculated and presented in accordance with the RICS Code of Measuring Practice, 6th edition purposes only, not to scale. Disclaimer: Please be aware that these details are intended to give a general indication of properties available and should be used as a guide only. The company reserves the right to alter these details at any time. The contents herein shall not form any part of any contract or be a representation including such contract. These properties are offered subject to availability. Applicants are advised to contact the sales office or the appointed agents to ascertain the availability of any particular type of property as a to avoid a furtiless journey. The property and not to scale. Travel times taken from Google.co.uk/maps, tfl.gov.uk and nationalrail.co.uk. Prices and details correct at time of going to press. Planning application number is PA/16/02808) consented on the 10.10.2018 by Tower Hamlets Council. Through the purchase of a property a



