#### **ALDARRA CORPORATE PARK**

21318 64th Ave S. Kent, WA 98032





170,302 SF Industrial Space for lease

# CRAFTED FOR SUCCESS

#### **Project Specifications**







Highway access



100 Parking stalls



Stand-alone building



Flow through loading



±50,000 SF fenced/secured truck court (north)



Close proximity to amenities







26' - 29' Clear Height



50' x 24' Column spacing



**POWER** 1,000-amps, 277/480v 3-phase



5624 dock-high packages (12 pit levelers,

12 edge of dock levelers)



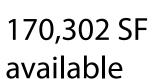
INDUSTRIAL Zoning

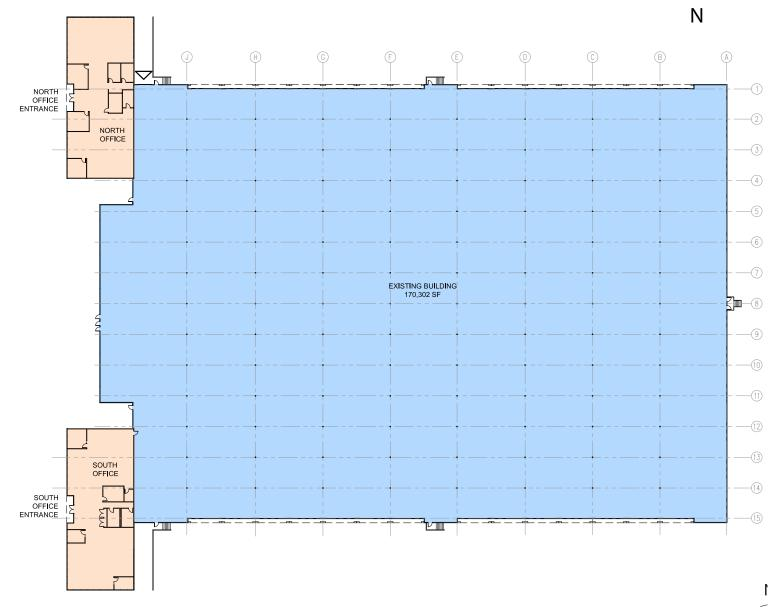


14Charging stations

# UNLOCK YOUR POTENTIAL





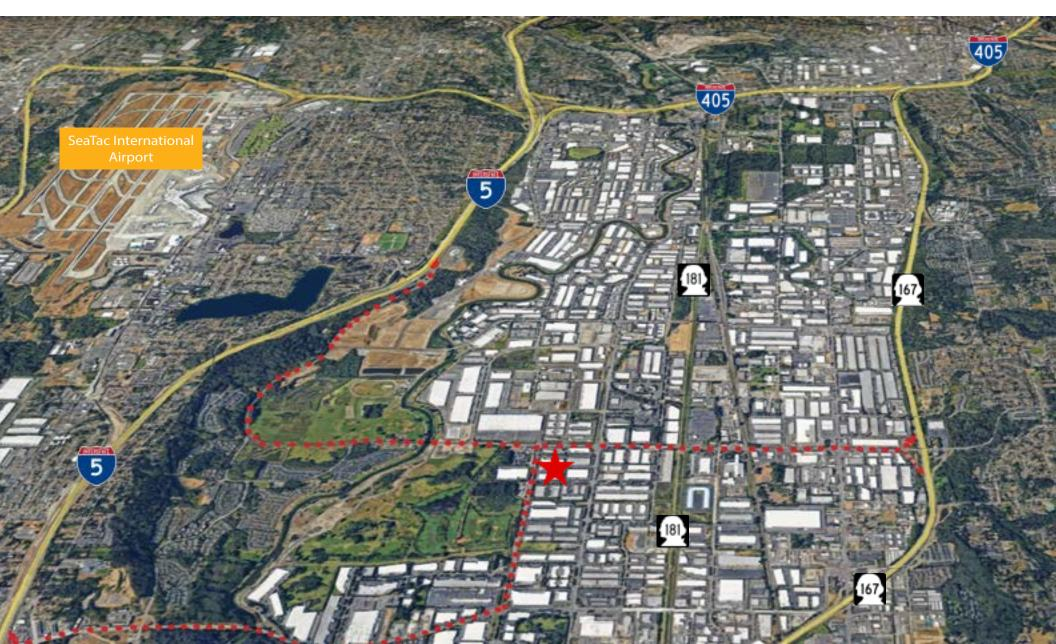


### PRIME LOCATION

13 minutes SeaTac Airport 20 minutes
Port of Seattle

25 minutes
Downtown Seattle

30 minutes
Port of Tacoma



### IN GOOD **COMPANY**

























## FOR INFORMATION CONTACT:

David Cahill +1 206 930 5599 david.cahill@jll.com Chris Spofford +1 425 890 6961 chris.spofford@jll.com

