# **ACTA.PLUS**EXCLUSIVITY AS A MODULAR SYSTEM



















# MULTIFUNCTIONAL ROOM DIVIDER



<sup>1</sup>FL = Filing level

# **CONFIGURATION** EXAMPLES







ACTA.PLUS with intermediate frame

ACTA.PLUS with metal bookends

ACTA.PLUS with planter top box

# CONNECTIONS TO BUILDING STRUCTURE

# CEILING TRACK

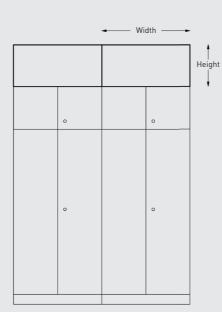
To be adjusted to suit building tolerances. Can be ordered in fixed widths and heights. Above 100 mm height, can be delivered to order. Other dimensions on request.

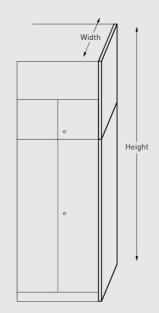
# GABLE END/END PANEL

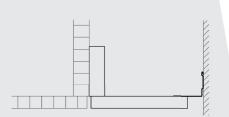
Conceals the visible carcass side. It allows a consistent shadow gap on the front while letting the installer cater for any tolerances on the building wall. Can be ordered in fixed widths and heights. Other dimensions on request.

## WALL CONNECTION

To be adjusted to suit building tolerances. Can be ordered in fixed widths and heights.
Other dimensions on request.







# ACTA.PLUS INFOCARD

<u> </u>
<b>-</b>
405 mm (1 FL¹), 780 mm (2 FL¹), 1155 mm (3 FL¹), 1530 mm (4 FL¹), 1905 mm (5 FL¹), 2280 mm (6 FL¹)
450 mm, 600 mm, 800 mm, 1000 mm, 1200 mm, 1600 mm
450 mm + 600 mm with front, 430 mm + 580 mm without front
_
•
•
•
•
•
-
•





# **1 | ACOUSTICALLY-EFFECTIVE FRONTS** Effectively reduce the noise level

### 2 | FABRIC SCREEN

The fabric finish optimises office acoustics.

### **3 | OPEN SHELVING UNITS**

Vertical rows of pre-drilled holes allow shelves to be fitted at any level.













## **4 | STURDY METAL SHELVES**

Bookends provide the necessary support.

# 5 | FILE-FRAMES WITH PARALLEL GUIDANCE

Ensure a consistent pull-out action, even in intensive use.

### **6 | PULL-OUT WARDROBE RAILS**

The 450 mm deep cupboard becomes a wardrobe for crease-free hanging.

### **7 | DIFFERENT DOOR OPTIONS**

Elegant front-mounted doors for side tambour / sliding door cupboards.
Inset fronts are also available on request.