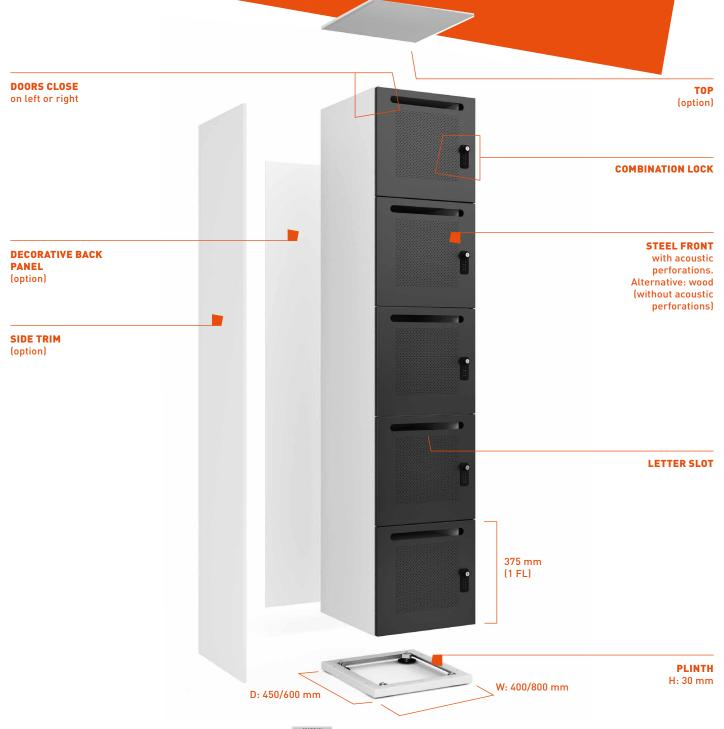
# ACTA.PLUS lockers SAFELY STOWED WELCOME TO THE OFFICE!















# **PUT YOUR TEAM TOGETHER!**



#### The perfect complement: wardrobes

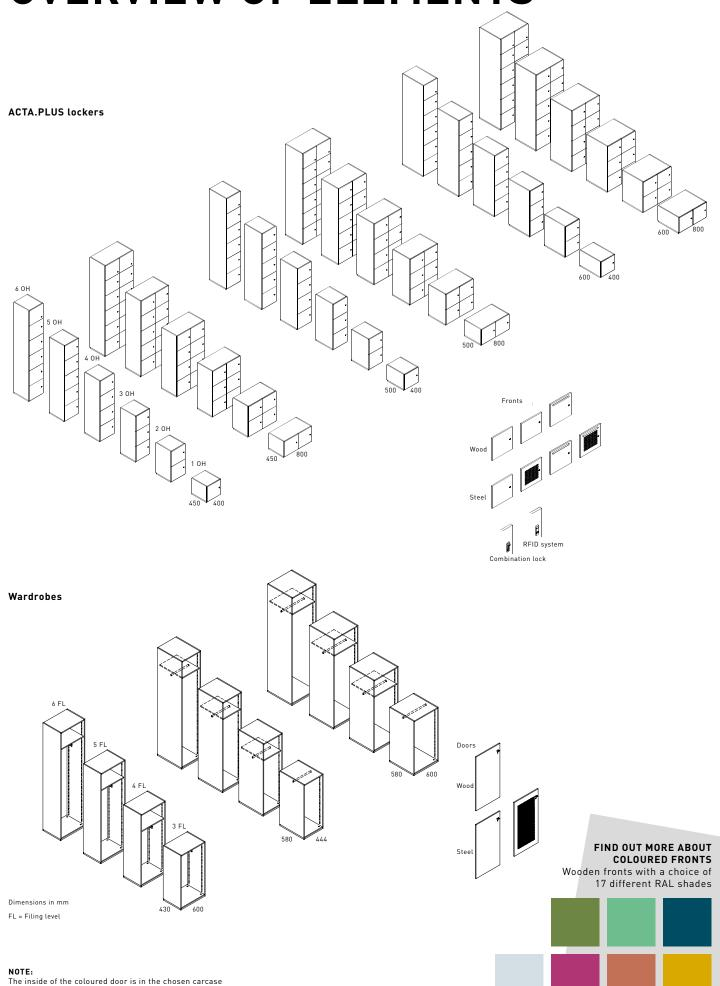


D: 450/600 mm



D: 430/580 mm

## **OVERVIEW OF ELEMENTS**



The inside of the coloured door is in the chosen carcase colour. Exception for Elm (UL), Halifax Oak (9L) and Beige (9T), here the inside of the front is always Black (SC).

## ACTA.PLUS lockers INFOCARD









	ACTA.PLUS lockers	Wardrobes
Wooden carcass, MFC/veneer tops	•	•
Fronts	Plastic, coloured finish, steel, whiteboard	Plastic, steel
Height of plinth: 30 mm, 90 mm		•
Height of frame: 90 mm, 150 mm	_	_
Heights (incl. plinth 30 mm)	405 mm (1 FL'), 780 mm (2 FL'), 1.155 mm (3 FL'), 1.530 mm (4 FL'), 1.905 mm (5 FL'), 2.280 mm (6 FL')	1.155 mm (3 FL'), 1.530 mm (4 FL'), 1.905 mm (5 FL'), 2.280 mm (6 FL')
Widths	400 mm, 800 mm	444 mm, 600 mm
Depths (incl. front)	450 mm, 600 mm	450 mm, 600 mm
Door closure left or right		
Locking		
Cylinder lock	_	
Combination lock		
RFID (electronic)		

#### 1 | VERSATILE CARCASS

The wooden carcass of the ACTA.PLUS lockers is available in different heights.

#### 2 | TRIED AND TESTED CYLINDER LOCK

Closure with a key and a cylinder lock.





#### 3 | VARIABLE COMBINATION LOCKS

There are two types of combination lock: with a fixed code or with a programmable code.

#### 4 | BATTERY-POWERED RFID SYSTEM

An electronic locking system which requires no additional software and is opened and closed by a card. It is suitable for up to 50 different user cards and can be linked to the building entry control system.

#### **5 | OPTIONAL LETTER SLOT**

For personal messages and documents.

#### **6 | ADDITIONAL POST BASKET**

Where required, this gives you more storage space.

### 7 | CHOICE OF HINGE POSITIONS

Carcasses 800 mm wide can have an optional central divider. Hinges can be on the left or right.



#### 8 | CLASSICAL WARDROBE RAIL

The rail for jackets and coats with an additional hat shelf is designed for a cupboard depth of 600 mm.

#### 9 | PULL-OUT WARDROBE RAILS

This rail is the space-saving option for cupboards 450 mm deep.

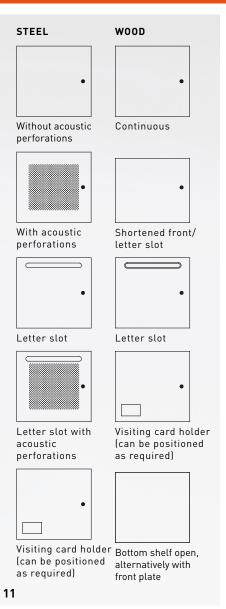






#### 10 | NUMBERING

Set of numbers to help colleagues find their own locker.



#### 11 | DIFFERENT DOOR OPTIONS

Depending on the requirements of the office environment, you can choose from a number of different looks.