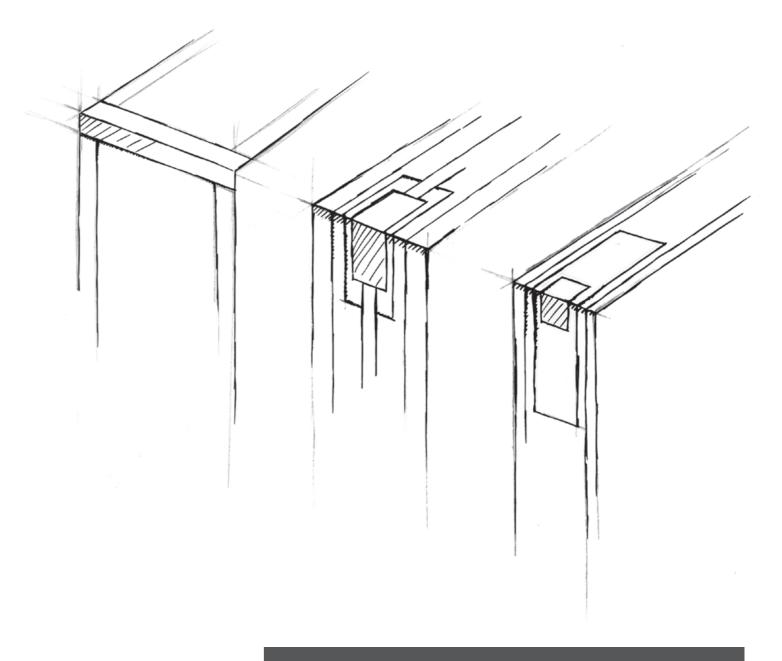
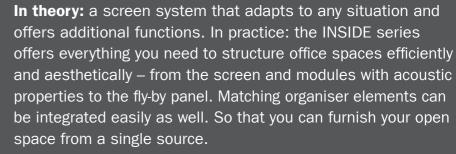
Flexible and functional screen system with a contemporary design.

INSIDE. 25160180



Elegant, functional, versatile. The INSIDE range features three systems that complement each other in thicknesses of 80, 60 and 25 mm with a uniform appearance. With this system, offices of any size can be arranged individually to facilitate an efficient and enjoyable working environment throughout.






















Organisation is everything. Everyone has their own way of arranging their desk – and can put this into practice perfectly with INSIDE.25.












- 2 I Universal: desk-mounted screens help you organise your personal desk space.
- 3 I Flexible: the mobile TFT monitor holder on the organiser rail.
- 4 I Straightforward: the desk-mounted screens can also be fitted with clamp adapters.
- 5 I Informative: panels are available with pinnable panels (not in conjunction with organiser rail).



Beautifully practical. A wide range of organiser elements and extras make the workstation functional and add a personal touch.

Creating the best connections simply.

The modules are quick and easy to assemble.







⁶ I Elegant: a combination of glass, melamine and fabric finishes can be selected for screens.

⁷ I Harmonious: different heights can be connected with change-of-height elements.


⁸ I Undercover: the link nodes can be covered with plastic caps.

It all adds up: The INSIDE.25 screens look good, are functional and always have a good basis – regardless of their location.









¹⁰ I Stylish: frame and organiser rails are available in aluminium or white powder-coated.

¹¹ I Irresistible: screens with pinnable panels (compatible with organiser rails as well).

¹² I Muted: all screens with acoustic infill are marked with the "acoustics inside" label.

¹³ I Straight lines: screens have cantilever feet on one side.

¹⁴ I Stable: stand-alone screens are securely supported by cantilever feet on both sides.

¹⁵ I Flat: the disc foot can conveniently slide under a cupboard.


¹⁶ I Adaptable: the adjustable glides can compensate for uneven floors.














Whatever you're planning: INSIDE.60 is always the right answer. The fact is, it's an intelligent solution from concept to details.



- 2 I On top: individual clip-on power supplies are available for the electrics.
- 3 I Powerful: the electrics can also be integrated into the screen.
- 4 I Clever: the optional privacy screen.
- **5 I Effective:** the "acoustics inside" label represents highly efficient acoustic materials.
- 6 I Spontaneous: the adjustable glide means that you can compensate for height differences quickly and easily.
- 7 I Robust: the cantilever feet on both sides ensure stability.

Design and function in perfect combination. The clear lines are used throughout the system, even for the organiser elements and other extras.





⁸ I Personal: individual accessories, for instance a magnetic board or flower vase.

⁹ I Welcoming: slot-in shelves provide display space.


¹⁰ I Confident styling: the glass fins as a design feature and the frameless styling create an impression of lightness.


¹¹ I Tidy: there are concealed slots so that the shelf can be positioned to suit individual requirements.

¹² I Illuminated: the accessories include matching lamps.



Flexibility of the system – carefully thought out to the finest detail and ideal for all requirements.





- **1 I Stable:** cantilever feet on both sides to ensure high stability for stand-alone screens.
- 2 I Covered: the plastic edge trim ensures a neat and attractive finish.
- **3 I Pure:** cantilever feet on one side give the front view an uncluttered look.
- 4 I Transparent: acrylic glass sections help to create an open atmosphere.

- ${\bf 5}$ I ${\bf Perfectly}$ formed: there are plastic trims available for every type of connection.
- 6 I Space-saving: putting things on shelves keeps the workspace free.
- 7 I Collected: the tray for pins, paper-clips and other small items.

Inner values count, too. There are horizontal and vertical ducts in which the technology and electrics can be effectively concealed.







¹⁰ I Bundled: vertical cable management provides plenty of room and is cleverly concealed.

¹¹ I Attractive: tidiness behind the desk instead of a tangle of cables.

¹² I Useful: equipment can be plugged in exactly where it is required.

⁸ I Practical: the electrics can be integrated at desk height or in the skirting board.


⁹ I Invisible: you can hardly tell from the trim how much technology there is hidden behind it.



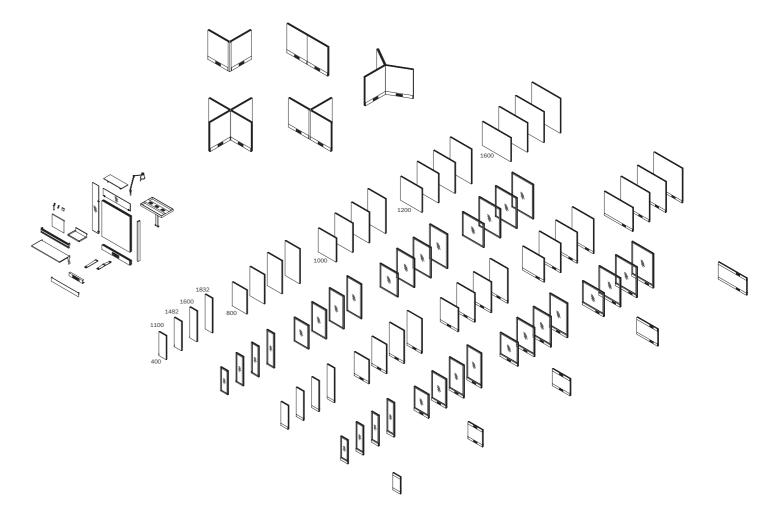
System overview

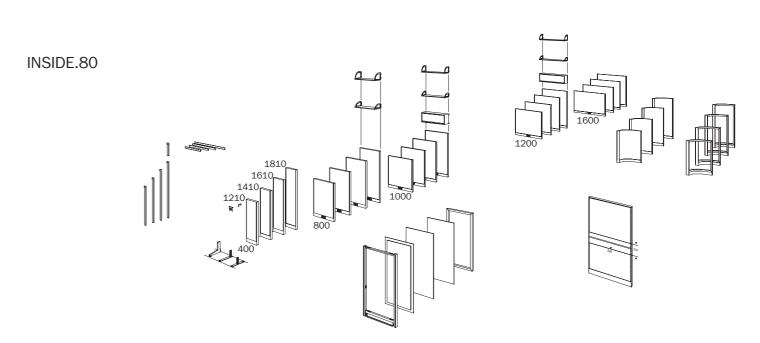
INSIDE.25, INSIDE.60 and INSIDE.80

INSIDE.25

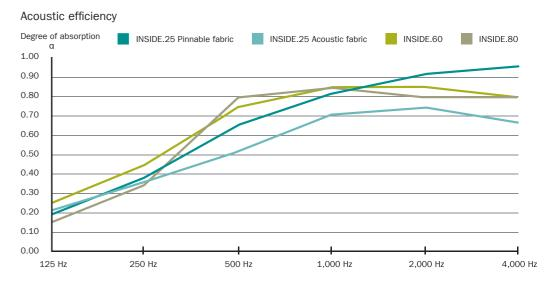


INSIDE.60





Product overview



INSIDE.25 INSIDE.60 INSIDE.80

Design principle			Design principle			Design principle		
	frameless			aluminium frame profile with slots for organiser accessories			steel frame with slots for organiser accessories	
							hook-in panels	
	piped fabric fits into frame slot			piped fabric fits into frame slot			fabric stapled in	
Assembly			Assembly			Assembly		
	Allen key/slot nut			tool-free; adjustment with Allen key if required			screw connector	
Dimensions			Dimensions			Dimensions		
Thickness of system elements	25 mm		Thickness of system elements	60 mm		Thickness of system elements	80 mm	
Heights	1,170 mm, 1,545 mm, 1,920 mm		Heights	822 mm, 1,100 mm, 1,482 mm, 1,600 mm, 1,832 mm		Heights	1,210 mm, 1,410 mm, 1,610 mm, 1,810 mm	
Widths	402 mm, 802 mm, 1,002 mm, 1,202 mm		Widths	402 mm, 802 mm, 1,002 mm, 1,202 mm, 1,602 mm		Widths	400 mm, 800 mm, 1,000 mm, 1,200 mm, 1,600 mm	
Finishes/panel materials			Finishes/panel materials			Finishes/panel materials		
Melamine		•	Melamine		•	Melamine		
Fabric		•	Fabric		0	Fabric		
Pinnable fabric		•	Pinnable fabric		•	Pinnable fabric		
Acoustic fabric		•	Acoustic fabric		•	Acoustic fabric		
Pinnable acoustic fabric		•	Pinnable acoustic fabric		0	Pinnable acoustic fabric		
Acrylic		•	Acrylic		0	Acrylic		
Element variants			Element variants			Element variants		
Single-piece elements	in all heights and widths		Single-piece elements	in all heights and widths		Single-piece elements	in all heights and widths	
Split elements (bottom/top)	acrylic/fabric, acrylic/melamine					Split elements (bottom/top)	melamine/melamine, melamine/fabric, fabric/fabric, fabric/melamine, fabric-melamine/perspex	
Change-of-height elements		•	Change-of-height elements		0	Change-of-height elements		
Curved elements		0	Curved elements		0	Curved elements		
Linking			Linking			Linking		
Linear	via slot nuts		Linear	via plastic connectors		Linear	via connection brackets	
L, T, X configuration 90°; Y configuration 120°	via corner posts and slot nuts		L, T, X configuration 90°; Y configuration 120°	via plastic connectors, corner rod, trim		L, T, X configuration 90°; Y configuration 120°	via connection brackets; Y configuration including 45° and 60°	
Linking with desk screen		•	Linking with desk screen		0	Linking with desk screen		
Linking with screens of varying heights	via aluminium corner posts		Linking with screens of varying heights	via plastic connectors, corner rod, trim		Linking with screens of varying heights	via connection brackets	
Wire management			Wire management			Wire management		
Horizontal		0	Horizontal	skirting and plinth electrics; cable clamps for trim		Horizontal	skirting and plinth electrics through frame	П
Vertical		0	Vertical	clip-on aluminium cable duct; cable management clips for corner rod		Vertical	along steel frame	
Organisation			Organisation			Organisation		
Fixed height	organiser rail slots into groove, one or both sides		Fixed height		0	Fixed height		
Variable height	metal elements hook over top edge of element		Variable height	panel hooks into organiser slots		Variable height	panel hooks into organiser slots	
Organiser elements			Organiser elements			Organiser elements		
	translucent plastic			translucent plastic			translucent plastic	
	metal			metal			metal	
Position of adjustable foot/cantilever foot	t		Position of adjustable foot/cantilever foot	<u></u>		Position of adjustable foot/cantilever foot	<u></u>	
, , , , , , , , , , , , , , , , , , , ,	fixed, outside			variable width			fixed, outside	
Accessories			Accessories			Accessories		
Privacy screen		0	Privacy screen	horizontal and vertical glass privacy screen		Privacy screen		
.,			,	Series Programme Series		.,		

Tel.: +49 (0)6039 483-0 Fax: +49 (0)6039 483-214 e-mail: info@koenig-neurath.de www.koenig-neurath.de

Great Britain

K + N International (Office Systems) Ltd 52 Britton Street London EC1M 5UQ

Tel.: +44 (0)20 74909340 Fax: +44 (0)20 74909349

e-mail: sales@kn-international.co.uk

www.kn-city.co.uk

Nederland

König + Neurath Nederland Office Furniture Airport Business Park Lijnden Frankfurtstraat 18–22 1175 RH Lijnden

Tel.: +31 (0)20 4109410 Fax: +31 (0)20 4109419 e-mail: info@konig-neurath.nl www.konig-neurath.nl

France

König + Neurath AG Showroom Paris 66, rue de la Victoire 75009 Paris

Tel.: +33 (0)1 44 63 23 93 Fax: +33 (0)1 44 63 23 97 www.koenig-neurath.de/fr