

36,000 BTU/H AIR HANDLER HEAT PUMP SYSTEM

SUBMITTAL COVER SHEET

PROJECT NAME		
LOCATION		
ENGINEED		
CONTRACTOR		
DEFEDENCE		
SUBMITTED BY	DATE	

Indoor Unit (IDU):	Outdoor Unit (ODU):	WIRED REMOTE
DRAM36S1A	DRA1U36S1A	DRSTAT100
CULTASMA	2003AAA	© €\$ ∧ ③ ⊕ ⑤ 88 ♥ ∨ ⊕ ○ ⊙

PRODUCT FEATURES

- High-efficiency constant volume variable speed motor
- Multi-position installation: horizontal (right or left), vertical (up or down)
- Built-in dehumidifier, humidifier, and IAQ ports
- All aluminum coil
- · Anti-corrosive coil fin coating
- Low ambient heating down to -13°F
- Low ambient cooling down to 5°F
- Included base pan heater
- DRSTAT100 programmable thermostat included
- Automatic airflow configuration technology
- Multiple operation modes (Cool, Heat, Aux, Dry, Fan, Auto)
- 24V thermostat compatible
- Optional electric heat (not included)

EFFICIENCY DATA	
SEER2	16.9
EER2	10.1
HSPF2	8.2
COP at 47°F ²	3.40
COP at 17°F ⁴	2.42
COP at 5°F ⁵	1.90

SYSTEM DATA	
Refrigerant Type	R-410A
Refrigerant Charge (oz.)	130.51
Design Pressure (PSIG)	550/340
Indoor/ Oudoor Coil Coating	Golden Fin Coating

CAPACITIES		
	Rated at 95°F1	36000
	Maximum at 109°F	27000
Cooling Capacity (BTU/hr)	Maximum at 5°F³	40000
	Minimum	8900
	Maximum	38900
Heating Capacity (BTU/hr)	Rated at 47°F²	36000
	Rated at 17°F ⁴	20500
	Rated at 5°F ⁵	21000
	Minimum	9700
	Maximum	36400







36,000 BTU/H AIR HANDLER HEAT PUMP SYSTEM

SPECIFICATIONS

LINE SET REQUIREMENTS		
Connection Type	Flare or Braze	
Liquid (Insulated)	Ø3/8" (Ø9.52mm)	
Gas	Ø3/4" (Ø19.10mm)	
Pre-Charge Length	25'	
Minimum Length	10'	
Maximum Length	213'	
Maximum Height Differential	98'	
Additional Refrigerant (oz./ft)	0.69	

OUTDOOR UNIT		
	Width	37-1/4"
Unit Dimensions	Depth	16-1/8"
	Height	31–7/8"
	Width	42-15/16"
Carton Dimensions	Depth	19-11/16"
	Height	34-7/8"
Net Weight	152	lbs.
Gross Weight	161	lbs.
Cooling Operating Temperature	5°F - 122°F	
Heating Operating Temperature	-13°F - 75°F	
Voltage/Phase/Frequency	208–230V, 1 Phase, 60 H	
Voltage Range	187-253V	
Recommended Breaker (Amps)	40	
Minimum Circuit Ampacity (Amps)	24	
Communication Wire Size	16/2 AWG Stranded Shielded or 18/8 Thermostat Wire	
Rated Current – Cooling (Amps) ¹	15.8	
Rated Current – Heating (Amps) ²	ted Current – Heating (Amps) ² 15.8	
Fan Motor RLA (Amps)		.5
Fan Motor Output (Watt) 120		20
Sound Pressure (dB(A))	60	

INDOOR UNIT		
	Width	21"
Unit Dimensions	Depth	21"
	Height	49"
	Width	26-9/16"
Carton Dimensions	Depth	24-7/16"
	Height	52-9/16"
Net Weight	129	lbs.
Gross Weight	156	lbs.
Blower Motor Type		t Volume e Speed
	Low	865
Indoor I Init Air Flow (CFM)	Medium	971
Indoor Unit Air Flow (CFM)	High	1082
	Turbo	1188
Drain Port Size	3/	4"
Moisture Removal (Pints/day)	18	33
Recommended Breaker (Amps)	1	5
Indoor Fan Motor RLA (Amps)	4.0	
Sound Pressure (dB(A))	Low	40.0
	Medium	42.5
	High	45.5
Static Pressure Range ⁶ (in. wg.)	0 - 0.8	
Filter Dimensions (WDH) (in.)	20 x 2	20 x 1

COMPRESSOR	
Туре	Inverter Rotary
Rated Current (RLA) (Amps)	17.6
Oil Type	Ester Oil VG74
Oil Charge (oz.)	22.7 (670ml)

AHRI Rated data is taken at a fixed compressor speed.

¹ AHRI Rated at 95°F (AFull).

² AHRI Rated at 47°F (H1Full).

³ Maximum Capacity: Indoor 80°F DB, 67°F WB // Outdoor 5°F DB, 4°F WB

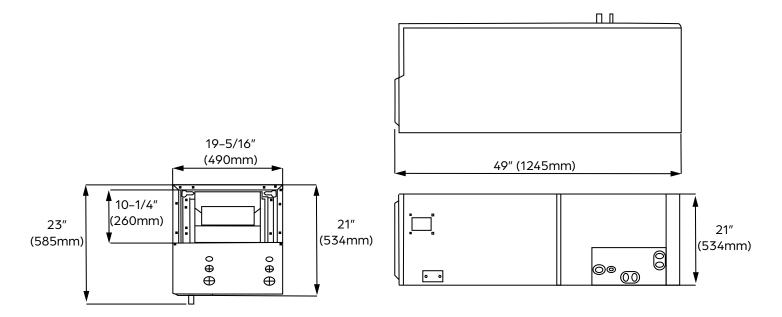
⁴AHRI Rated Capacity at 17°F (H32)

⁵AHRI Rated Capacity at 5°F (H42)

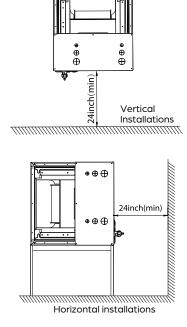
 $^{^{\}rm 6}$ Static pressure at full required airflow for AHRI testing is 0.5 in.WG.



Dimensions



Clearances

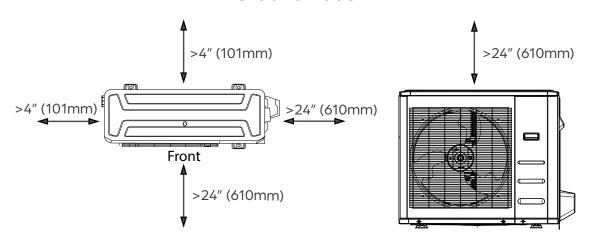


Auxiliary Electric Heaters (Optional)

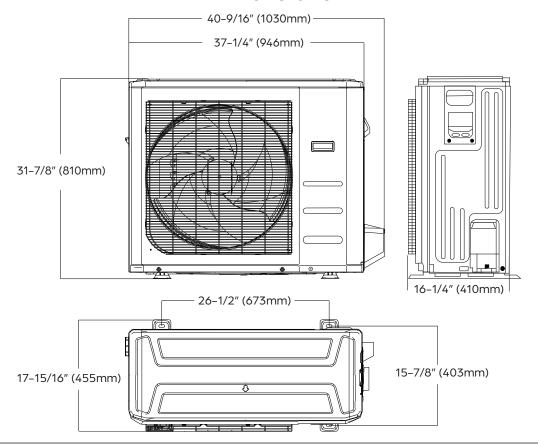
Model	(Btu/h)
DRHTR05BRKA	5kW
DRHTR08BRKA	8kW
DRHTR10BRKA	10kW
DRHTR15BRKA	15kW



Clearances



Dimensions





NOTE

Illustrations in this document are for explanatory purposes. The actual shape of your equipment may vary slightly.