# Dublin Market Report

June 2022 Dublin Single Family

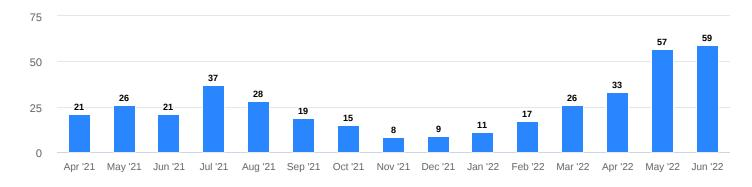


Doug Buenz Broker Associate 9257857777 doug.buenz@compass.com

	JUN 2022	CHANGE FROM MAY 2022	CHANGE FROM JUN 2021
Homes sold	39	<b>↓</b> 28%	<b>↓</b> 40%
Homes for sale	59	<b>1</b> 3.5%	<b>↑</b> 181%
Median days on market	14	<b>↑</b> 7.7%	<b>↑</b> 100%
Median price per square foot	\$810	<b>↓</b> 3.4%	<b>↑</b> 17%
Months of inventory	1.5	<b>1</b> 43%	<b>↑</b> 368%
Median sold price	\$1,575,000	<b>↓</b> 10%	<b>↑</b> 6.1%
Homes under contract	32	<b>↓</b> 14%	↓57%

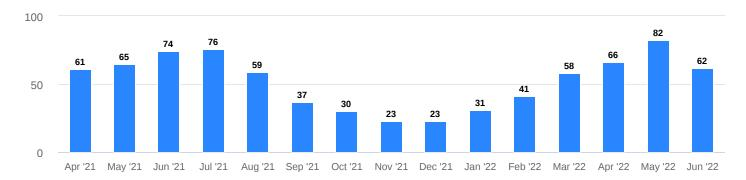
## Homes for sale

Number of homes listed for sale, end of month



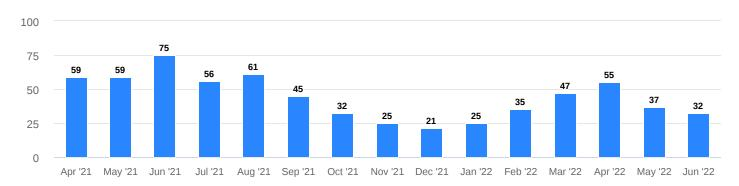
#### **New listings**

Number of homes newly listed for sale, during the month



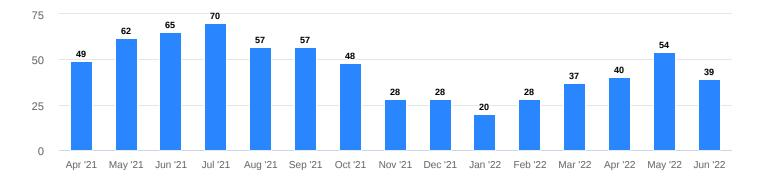
## Homes under contract

Number of homes that went into contract



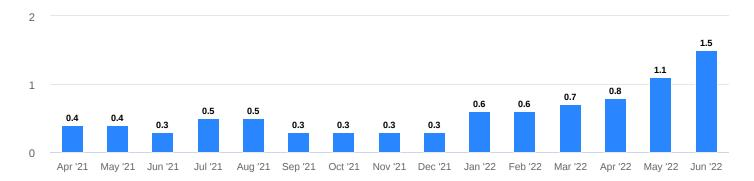
# Homes sold

Number of homes sold



## Months of inventory

Months of inventory based on sold listings



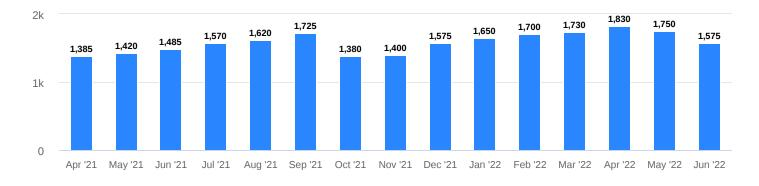
## Sold/List Price %



Sold price/original list price %

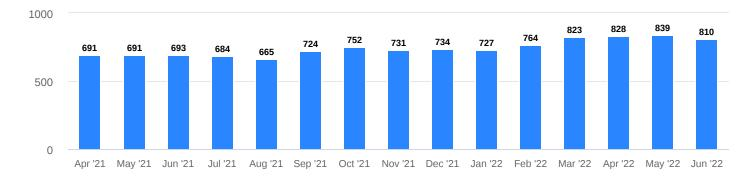
## Median sold price

Median price of sold homes (in 1000s)



#### Median price per square foot

Median price per square foot of sold homes



#### Median days on market Median days on market of sold listings

Apr '21 May '21 Jun '21 Jul '21 Aug '21 Sep '21 Oct '21 Nov '21 Dec '21 Jan '22 Feb '22 Mar '22 Apr '22 May '22 Jun '22

Compass is a real estate broker licensed by the State of California, and makes no representations or warranties, express or implied, with respect to current or future market conditions, or prices of residential properties at the time of this report or in the future. All information herein is intended for informational purposes only and no warranty, express or implied, is made or should be assumed regarding the accuracy, adequacy, completeness, legality, reliability, merchantability or fitness for a particular purpose of any information, in whole or in part, contained herein. Compass shall not be deemed to be providing legal, accounting or other professional services. This is not intended to solicit the purchase or sale of any property. Equal Housing Opportunity. Report published based on the following data sources: lake\_tahoe\_remetrolist, sf\_mlslistings, sf\_ebrd, sf\_resfar. The report includes data from the Northern California region, and the following counties: Alameda County, with the following property types: Single Family; over the last 15 months preceding July 7th, 2022.

