# 14490 Catalina Street

### San Leandro, CA







Patrick Metzger | patrickj.metzger@am.jll.com | +1 510 285 5362 | RE Lic #01888895 Eddie Shuai | eddie.shuai@am.jll.com | +1 510 285 5368 | RE Lic #01454419 Jason Ovadia | jason.ovadia@am.jll.com | +1 510 285 5360 | RE Lic #01742912 Thomas Mensendiek | t.mensendiek@am.jll.com | +1 925 944 2163 | RE Lic #02001433

### **BUILDING SPECIFICATIONS** FREEZER/COOLER SPACE WITH SIGNIFICANT RENOVATIONS UNDERWAY

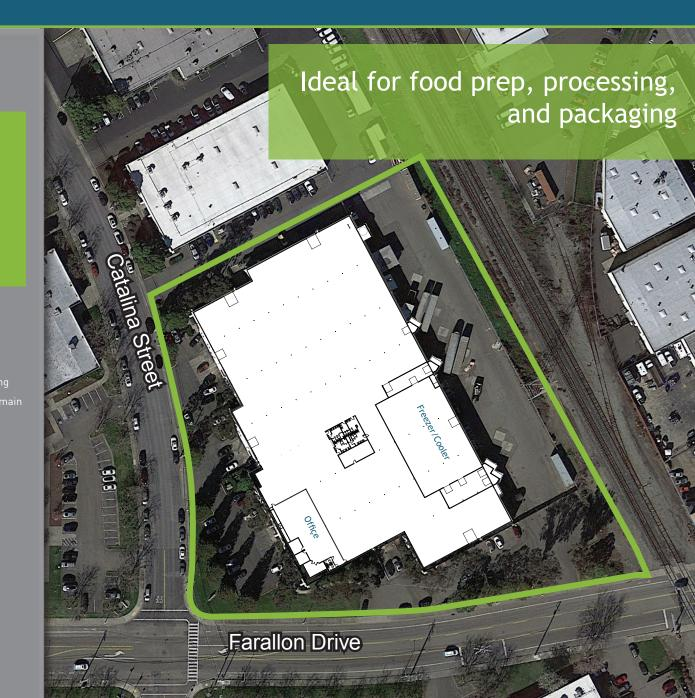
#### SITE SPECIFICATIONS

#### CAPITAL IMPROVEMENTS

\$3M Capital Infused for Market Ready Improvements Currently Underway - Complete January 2022

New 4,797 SF Office New Interior/Exterior Paint New Lights Significant Warehouse/Parking Lot/Landscaping Improvements Freezer/Cooler Like New Repair

Site size	±4.49 Acres
Footprint	±91,359 SF
Cooler/Freezer	±11,500 SF ±10,250 SF cooler space with 40 tons of co ±1,250 SF staging cooler space connected cooler with 20 tons of cooling 14' clear inside
Office	±4,797 SF
Clear height	18'
Column spacing	52' x 45' - 60'
Dock-high doors	
Grade-level doors	2
Parking Ratio	65 auto stall   8 trailer stalls (expandabl
Floor	Food grade floors with drains throughou warehouse
Power	2,000 amps (Tenant to confirm)
Security	Fenced yard



### **LOCATION** ACCESS TO THE BAY AREA



### **DEMOGRAPHICS** ACCESS TO CONSUMERS AND A RELIABLE WORKFORCE

16.99

S

Earnings

Earnings

Earnings

\$22.51

\$20.44

t Reves

Olema

ation

#### **DEMOGRAPHICS** WITHIN A 45-MINUTE DRIVE (2020)

	30-min drive	45-min drive
Total Population	1,441,482	3,524,490
Total Households	520,815	1,323,877
Millennial Population (% of total)	26.14%	20.70%
2020 Generation X Population (% of total)	21.14%	21.50%
Median Household Income	\$102,509	\$111,592
Median Disposable Income	\$80,203	\$87,900
Household Income of \$100,000 & greater	252,556	616,178

#### LABOR WITHIN A 30-MINUTE DRIVE (2020)



**38,159** Food Production Workers



**38,159** Manufacturing Workers (including Food Production)



**43,473** Warehouse/Distribution Workers

#### UIPAGN Vallejo **15 MINUTES** Benicia **30 MINUTES** Martine Lagunitas Santa Venetia **45 MINUTES** San Rafael Dogtown Paradise Cav Mount Diable Berkeley Oakland San Francisco Daly City South Pacifica de Tierra Palo A NUQ Lobitos Bast Foothills

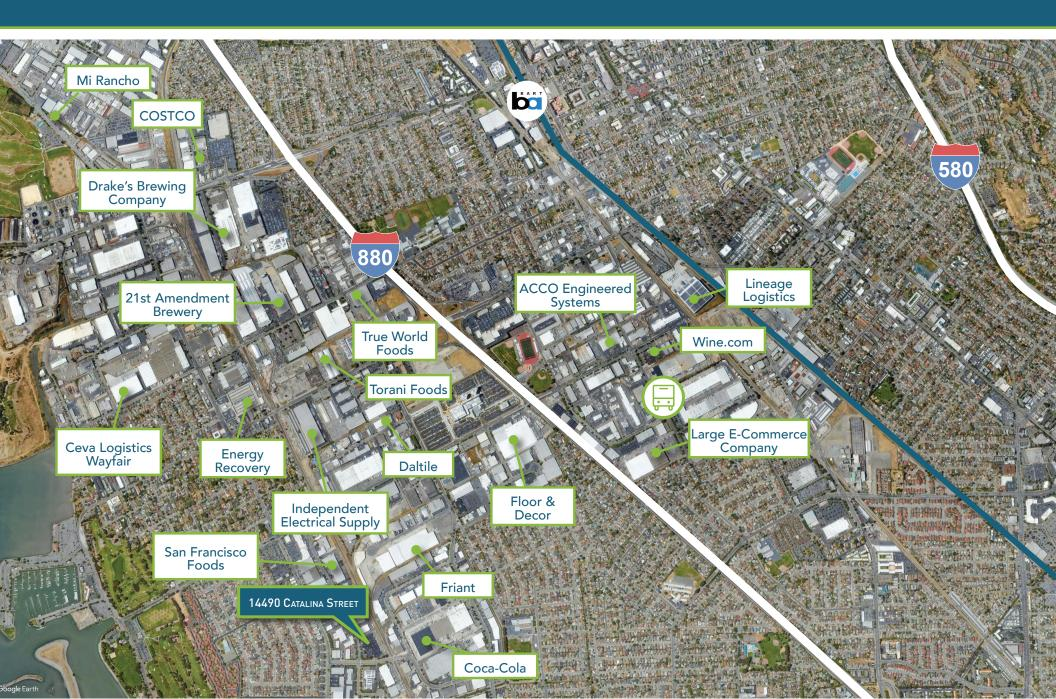
**DRIVE TIMES** (AWAY FROM THE FACILITY)


14490 CATALINA ST

Data contained herein was compiled from sources deemed to be reliable. Jones Lang LaSalle provides this data without warranty and claims no responsibility for errors and/or omissions. Performance and/or pricing data is provided as example only.

Sunnyvale

### **CORPORATE NEIGHBORS** ACCESS TO THE BAY AREA





## 14490 Catalina Street | San Leandro, CA



Patrick Metzger | patrickj.metzger@am.jll.com | +1 510 285 5362 | RE Lic #01888895 Eddie Shuai | eddie.shuai@am.jll.com | +1 510 285 5368 | RE Lic #01454419 Jason Ovadia | jason.ovadia@am.jll.com | +1 510 285 5360 | RE Lic #01742912

Thomas Mensendiek | t.mensendiek@am.jll.com | +1 925 944 2163 | RE Lic #02001433

©2021 Jones Lang LaSalle IP, Inc. All rights reserved. All information contained herein is from sources deemed reliable; however, no representation or warranty is made to the accuracy thereof. Jones Lang LaSalle Brokerage, Inc. Real Estate License #: 01856260