1 5 0 0

1500 NE Irving Street • Portland, OR 97232







NOW AVAILABLE

- Spaces ranging from 2,219 RSF to 14,653 RSF full floor
- \$27.50 \$29.50 NNN

SUITE 100 • 4,527 RSF

SUITE 200 • 4,687 RSF*

SUITE 210 • 2,630 RSF*

SUITE 220 • 4,346 RSF*

SUITE 230 • 2,991 RSF*

*can be combined for 14,655 RSF

SUITE 380 • 3,078 RSF

SUITE 430 • 2,964 RSF

SUITE 525 • 2,219 RSF


spec suite




1500 IN 15 FACTS

Building modernization completed in 2019












5-minute walk to the MAX Station

The Best of *Close-In Eastside* and the *The Lloyd District*



Enhanced security with phone-based key card system

1.5/1,000 parking ratio
available at below market rate



EXPLORE

THE AREA

- Lloyd Center
- 2. Franks Noodle House
- 3. Blossoming Lotus
- 4. McMenamins Broadway Pub
- 5. Cadillac Café
- 6. Swift Lounge
- 7. Taco Pedaler
- 8. Sandy Hut
- 9. Voodoo Doughnut
- 10. Henry Higgins Bagels
- 11. Pho Gia
- Culimination Brewing
- 13. Tails & Trotters
- 14. Church
- 15. The Zipper









ANNALORE RODMAN Licensed in OR +1 503 546 3671 annalore rodman⊘am ill co