

CONSTRUCTION COMPLETE Available for Immediate Occcupancy



50,000 - 229,680 SF | For Lease Building A - 7255 Otay Mesa Road | Building C - 1695 Continental Street



Andy Irwin RE Lic. #01302674 858 410 6376 andy.irwin@am.jll.com Ryan Spradling RE Lic. #01389321 858 410 1249 ryan.spradling@am.jll.com Joe Anderson RE Lic. #01509782 858 410 6360 joe.anderson@am.jll.com Greg Lewis RE Lic. #01365602 858 410 1251 greg.lewis@am.jll.com





BROWN FIELD TECHNOLOGY PARK ADVANTAGES

- 50-acre corporate industrial and technology park
- Mass transit stop at the site
- Located on 905 freeway at Britannia Boulevard interchange
- All sitework completed
- Ability to fence and secure yard area for CT-PAT certification

- Corporate design guidelines, landscaping and CC&R's
- LEED/State-of-the-art building designs
- U.S. Department of Commerce Foreign Trade Zone
- Flexible design allows for industrial, R&D, manufacturing and corporate engineering buildings

THE NEW OTAY MESA

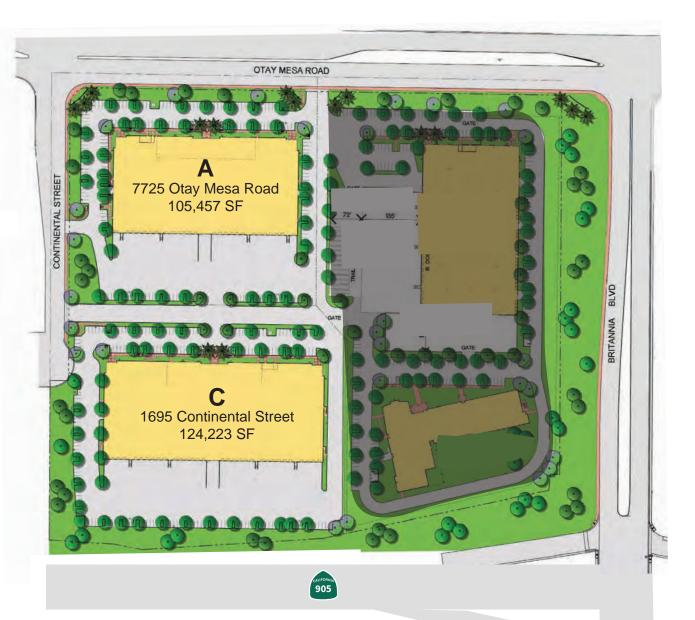


NORTHERN UNIT

Building A	105,457 SF
Building C	124,223 SF
Total	229,680 SF

BUILDING FEATURES

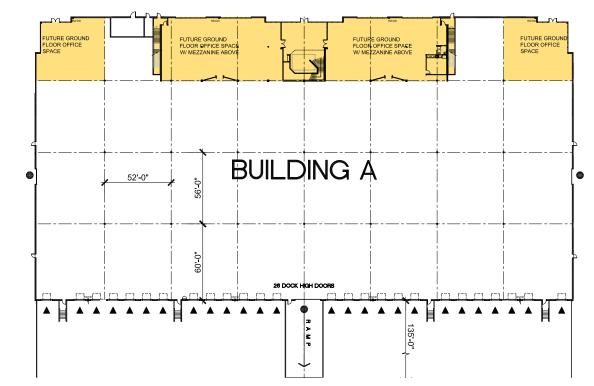
Clear Height: 32'-34' Typical Column Spacing: 52' x 56' Sprinklers: ESFR Min Truck Yard Depth: 135' Concrete Truck Yards Ample Power, Water, and Sewer 2-Story Corporate Atrium Entries Storm Water Compliant





BROWN FIELD TECHNOLOGY PARK

BUILDING A FLOOR PLAN



Dock high doorGrade level door

BUILDING A

Divisible to	50,000 SF
Mezzanine	11,146 SF
Ground Floor	94,311 SF
Total Building Size	105,457 SF
6.29 Acres	

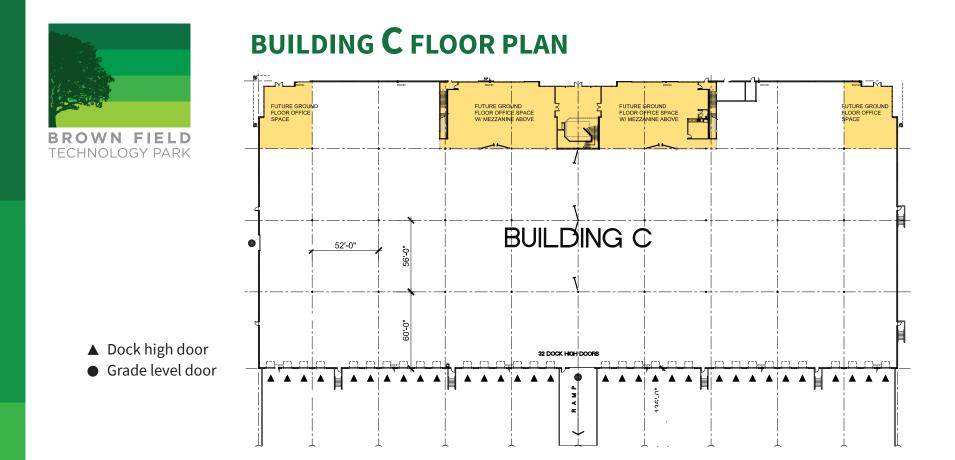
BUILDING FEATURES

Clear Height: 32' - 34'	Buildi
Dock Doors: 26	Туріса
Grade Doors: 3	Speed
Sprinklers: ESFR	Min Tr
Power: 7,000 amps 277 / 480v	Parkin
Building Depth: 222'	

Building Width: 421' Typical Column Spacing: 52' x 56' Speed Bay: 60' Min Truck Yard Depth: 135' Parking: 182 spaces (1.73/1,000)

NORTH





BUILDING C

7.72 Acres	
Total Building Size	124,223 SF
Ground Floor	113,352 SF
Mezzanine	10,871 SF
Divisible to	60,000 SF

BUILDING FEATURES

Clear Height: 32' - 34'	Building Depth: 225'
Dock Doors: 32	Building Width: 500'
Grade Doors: 2	Typical Column Spacing: 52' x
Sprinklers: ESFR	56'
Power: 8,000 amps 277 / 480v	Speed Bay: 60'
Parking: 178 spaces (1.43/1,000)	Min Truck Yard Depth: 135'





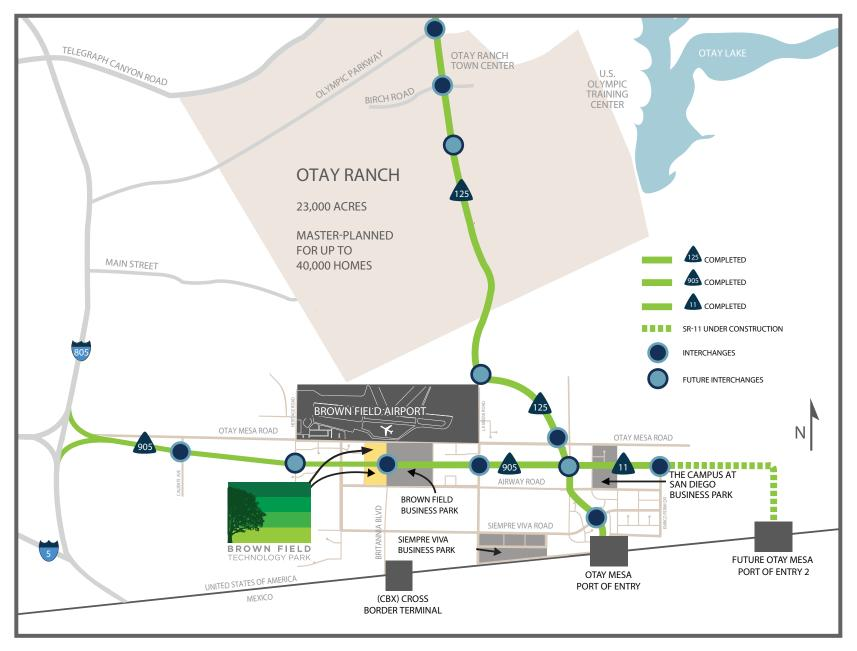
OTAY MESA ADVANTAGES

- Superior Otay location at SR 905 | Britannia Diamond Interchange
- South County offers San Diego County's largest labor supply
- Brown Field Airport is slated for a 330-acre redevelopment
- Recent Community Plan Update promotes new retail and business friendly land uses

- Blocks from the Cross Border Terminal (CBX) accessing Tijuana's International Airport
- Time-saving reverse commutes
- Estate and family-oriented homes in Otay Ranch and Eastlake provide new housing for executives and staff
- Otay I Port of Entry handles more than \$50 billion annually
- \$700 million Otay II Port of Entry scheduled to open in 2023



OTAY MESA ACCESS MAP







DISTANCES FROM OTAY MESA



Murphy Development Company

MURPHY OTAY MESA EXPERIENCE

Otay Mesa Master Plan, Build-to-Suit or Lease Transactions

PARK	NET ACRES	MASTER	R PLANNED SF	STATUS
San Diego Business Park	80 acres	:	1,324,745 SF	Completed
Brown Field Business Park	155 acres	2	2,000,000 SF	Completed
Siempre Viva Business Park	116 acres	2	2,094,323 SF	Completed
The Campus at San Diego Park	37 acres		690,806 SF	Current
Brown Field Technology Park	50 acres	2	,094,323 SF	Current
TOTAL	OTAL 438 ACRES		,109,874 SF	
BROWN FIELD TECHNOLOGY PARK		SQUARE FEET		
Master planned		1,000,000		
TOTAL BROWN FIELD TECHNOLOGY PARK		1,000,000		
SAN DIEGO BUSINESS PARK		SQUA	RE FEET	
Sanyo: Phase 1				323,745
Sanyo: Phase 2		443,000		
Maxell America		108,000		
American Home Products		229,000		
Casio				76,800
Hitachi Transport System America				57,600
Nippon Seiko / Electrolux				86,600
TOTAL SAN DIEGO BUSINESS PARK			1,3	324,745

BROWN FIELD BUSINESS PARK	SQUARE FEET
Master planned	2,000,000
Honeywell	205,800
Graphite Design International	84,000
TOTAL BROWN FIELD BUSINESS PARK	289,800

SIEMPRE VIVA BUSINESS PARK	SQUARE FEET
San Diego Coil Center	82,000
Samwha USA, Inc.	44,185
Triboro	66,243
Pioneer / NYK Distributions	56,120
Air Tiger Express / Art Leather	56,120
UPS-SCS / BOSE	118,550
Iron Mountain	187,625
UPS-SCS / Eaton	59,760
Hitachi Transport (Buildings 8 & 9)	369,972
US Joiner / Mattel	115,290
Kojima America	103,908
VF Corporation / Other	248,136
General Dynamics	225,763
Ajinomoto	159,631
BD	121,970
Manfreight	79,050
TOTAL SVBP BUILDINGS CONSTRUCTED	2,094,323

THE CAMPUS AT SD BUSINESS PARK	SQUARE FEET
2001 Sanyo Avenue	323,821
2055 Sanyo Avenue	208,985
2065 Sanyo Avenue	137,000
TOTAL CAMPUS AT SDBP	669,806













BROWN FIELD TECHNOLOGY PARK

> Andy Irwin RE Lic. #01302674 858 410 6376 andy.irwin@am.jll.com

Ryan Spradling RE Lic. #01389321 858 410 1249 ryan.spradling@am.jll.com

Joe Anderson RE Lic. #01509782 858 410 6360 joe.anderson@am.jll.com Greg Lewis RE Lic. #01365602 858 410 1251 greg.lewis@am.jll.com



Although information has been obtained from sources deemed reliable, neither Owner nor JLL makes any guarantees, warranties or representations, express or implied, as to the completeness or accuracy as to the information contained herein. Any projections, opinions, assumptions or estimates used are for example only. There may be differences between projected and actual results, and those differences may be material. The Property may be withdrawn without notice. Neither Owner nor JLL accepts any liability for any loss or damage suffered by any party resulting from reliance on this information. If the recipient of this information has signed a confidentiality agreement regarding this matter, this information is subject to the terms of that agreement, ©2021. Jones Lang LaSalle IP, Inc. All rights reserved.

Murphy Development has master-planned and developed more than 10 million SF of corporate industrial and technology parks for Fortune 500 and other companies. The firm was established in San Diego in 1984.

Murphy Development Company

www.murphydev.com