





12822 SW TUALATIN-SHERWOOD RD

SHERWOOD, OR

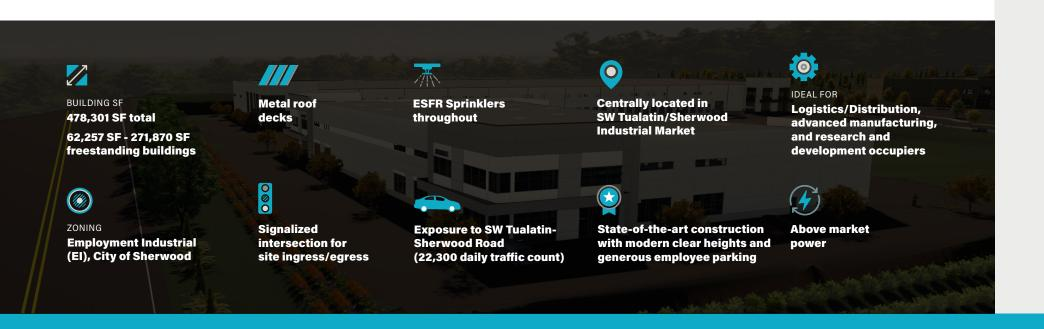


PARK OVERVIEW

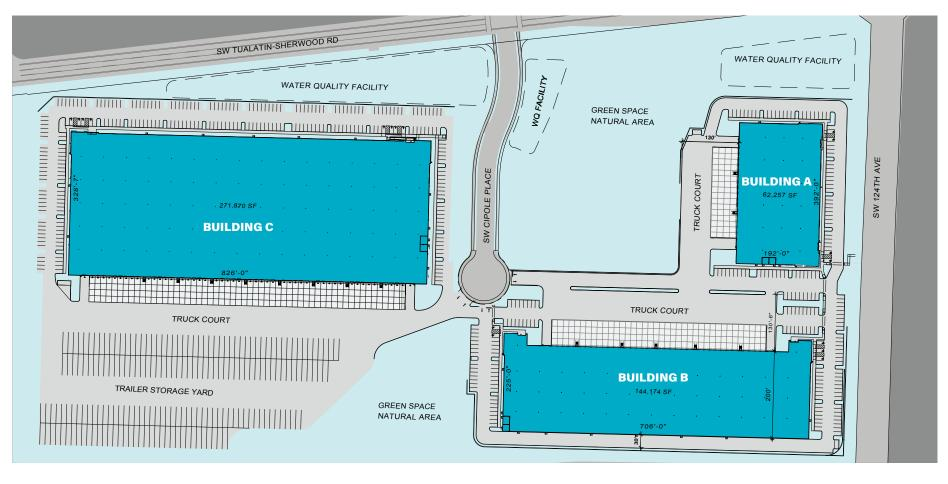
Modlo and Trammell Crow
Company are proud to announce
T-S Corporate Park has broken
ground on the largest remaining
industrial site in the TualatinSherwood Submarket.

One of the last remaining large blocks of shovel ready land, this site provides the ultimate opportunity to meet the needs of multiple user types and sizes. The design at T-S Corporate Park has been strategically developed to accommodate a variety of occupier types.

With approximately 478,300 SF of state-of-the-art tilt construction, each building is equipped with generous employee parking and above market power. The site is directly located off SW Tualatin-Sherwood Rd and SW 124th Ave, providing T-S Corporate Park convenient access to I-5 and other major arterials.



SITE PLAN



	BUILDING AREA (SF)	CLEAR HEIGHT	DOCK DOORS	DRIVE-IN DOORS	TRAILER PARKING	PARKING SPACES	DELIVERY DATE
BUILDING A	62,257	30′	14	2	-	87	July 2021
BUILDING B	144,174	34′	33	2	-	127	Nov 2021
BUILDING C	271,870	36′	50	2	191	303	April 2022

LOCATION

T-S Corporate Park provides high visibility, multiple access points to major freeways, and proximity to service amenities.

NEIGHBORING TENANTS





E-COMMERCE OCCUPIER



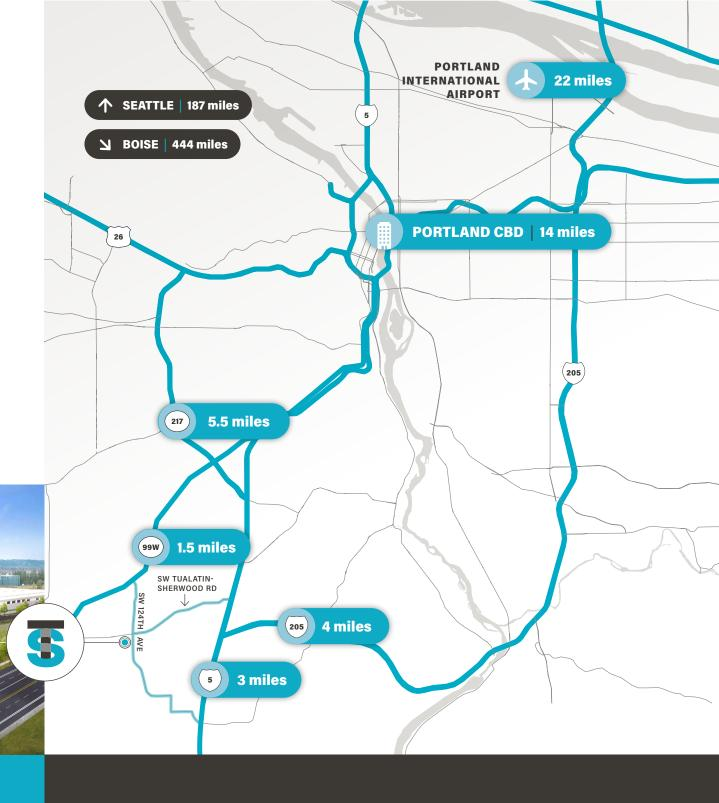














FOR MORE INFORMATION, CONTACT:



Tyler Sheils, SIOR

+1 503 972 8603 tyler.sheils@am.jll.com Licensed in OR

Kevin Kriesien

+1 503 972 8613 kevin.kriesien@am.jll.com Licensed in OR & WA

Philip Pompetti

+1 503 505 7077 philip.pompetti@am.jll.com Licensed in OR



Stu Peterson, SIOR

+1 503 972 7288 stu@macadamforbes.com Licensed in OR & WA

Rhys Konrad

+1 503 972 7293 rhys@macadamforbes.com Licensed in OR



Trammell CrowCompany

Jones Lang LaSalle Brokerage, Inc.

©2021 Jones Lang LaSalle IP, Inc. All rights reserved. All information contained herein is from sources deemed reliable; however, no representation or warranty is made to the accuracy thereof.

