
# ALL-NEW MAZDA MX-30 FIRST EDITION





## INTRODUCING MAZDA'S FIRST EVER ALL-ELECTRIC VEHICLE

The all-new Mazda MX-30 has been designed with Mazda's human-centric philosophy whilst making full use of the benefits of electric drive technology. The Mazda MX-30 is a one of a kind SUV. The evolved Kodo design can be seen in all details and features such as the freestyle doors or the floating centre console, while the pure and intuitive driving experience stimulates your senses and uplifts your mood.









## EVOLUTION OF KODO DESIGN

Mazda's first all-electric vehicle is designed to be both contemporary and stylish, an evolution of Kodo: Soul of Motion which expresses Mazda's human-centric approach by combining elegance with functionality. The open-feeling cabin is complimented with the freestyle doors, which open from the centre outwards letting the outside in.





Mazda want our customers to simply enjoy each and every drive when they step inside a Mazda vehicle. The all-new Mazda MX-30 embodies that with e-Skyactiv Technology and a lightweight battery. Mazda's brand new electrification technology which has been designed to keep the feeling of car and driver as one alive, or as we call it Jinba Ittai.

## CHARGING THE ALL-NEW MAZDA MX-30

The all-new Mazda MX-30 is equipped with a 35.5kWh battery, which is ideal for your daily driving needs and delivers a feeling of confidence that you can get to wherever you need to go. Its driving range is approximately 124 miles, while charging time is around 30 to 40 minutes up to 80% with a 50kW rapid charger, so you never have to worry about your urban commuting and other daily driving needs.





## A PLACE OF CALM

Inside the all-new Mazda MX-30 you will experience the highest levels of comfort. By using a range of exquisitely crafted eco-friendly materials, the interior is an inviting space that invigorates you each time you get behind the wheel. Mazda have used sustainable materials in certain areas of the cabin, for example the centre console features environmentally-sourced cork. The result is an interior which makes you feel warm and welcome.



## ALL-NEW MAZDA MX-30 FIRST EDITION HIGHLIGHTS

#### 7-INCH COLOUR TOUCH-SCREEN DISPLAY:

In addition to the 8.8-inch centre colour entertainment display which sits within the dashboard, Mazda have introduced a 7-inch colour touch-screen display positioned in front of the floating console.

This device serves two functions;

 An intuitive touch operated climate control screen
An interactive device where the welcome graphic changes depending on the date, time of day and outside temperature. Giving you a more personal welcome as you enter the vehicle.





#### FLOATING CENTRE CONSOLE:

A unique design, with well thought-out functionality. By designing the console based on human characteristics, Mazda have ensured that the centre console functionality helps the driver focus on the road ahead, is user friendly and delivers comfort. The gear shift lever and Multimedia Commander control have been placed towards the front of the console for optimum driver comfort and usability.



#### FREESTYLE DOORS:

These doors are designed so that they open from the centre outwards. Meaning passengers can open and close both the front and rear doors with ease and without changing position.

## ALL-NEW MAZDA MX-30 FIRST EDITION PRICING

#### e-Skyactiv Technology

						CO <sub>2</sub> EMISSIONS (G/KM)*
All-new Mazda MX-30 First Edition	£25,366.67	£5,073.33	£30,440	£30,495	£26,995	0

Factory-fitted options

			RRP
Ceramic Metallic / Polymetal Grey Metallic paint (Free of Charge)	£0.00	£0.00	£0
Ceramic Metallic paint with Brilliant Black roof and Grey Metallic side panels	£791.67	£158.33	£950
Soul Red Crystal Metallic paint with Brilliant Black roof and Grey Metallic side panels	£1,041.67	£208.33	£1,250

\*All-new Mazda MX-30 currently qualifies for the Office of Low Emission Vehicles ("OLEV") Plug-In Car Grant, which offers £3,500 off the purchase price. The application of this Grant is subject to formal approval by the Office for Low Emission Vehicles (OLEV), which we anticipate receiving by November 2020. OLEV reserve the right to alter or withdraw the Plug-In Car Grant at any time. Any changes in the Plug-In Car Grant will be reflected in the overall all-new Mazda MX-30 price. All figures are correct at time of publication but may be subject to change. OTR retail price quoted includes the OLEV grant.

All-new Mazda MX-30 fuel economy and CO<sub>2</sub>. Mpg (I/100km): N/A. CO<sub>2</sub> emissions: 0g/km. Electric range up to 124 miles (WLTP). Range data given is preliminary and has been determined according to WLTP test procedure methodology. The preliminary values may differ from final type approval data. Everyday use may differ and is dependent on various factors. In particular: driving style, route characteristics, exterior temperature, heating/air-conditioning and battery condition.



CERAMIC METALLIC PAINT



POLYMETAL GREY METALLIC PAINT



CERAMIC METALLIC PAINT WITH BRILLIANT BLACK ROOF AND GREY METALLIC UPPER SIDE PANELS



SOUL RED CRYSTAL METALLIC PAINT WITH BRILLIANT BLACK ROOF AND GREY METALLIC UPPER SIDE PANELS

## PAINT OPTIONS

## INTERIOR TRIM



CERAMIC METALLIC PAINT




POLYMETAL GREY METALLIC PAINT



CERAMIC METALLIC PAINT WITH BRILLIANT BLACK ROOF AND GREY METALLIC UPPER SIDE PANELS



SOUL RED CRYSTAL METALLIC PAINT WITH BRILLIANT BLACK ROOF AND GREY METALLIC UPPER SIDE PANELS



LIGHT GREY CLOTH WITH STONE LEATHERETTE

### ALL-NEW MAZDA MX-30 FIRST EDITION STANDARD SPECIFICATION

#### **EXTERIOR**

18" Bright alloy wheels Adaptive Signature LED headlights with LED daytime running lights LED rear combination lights Dusk-sensing headlights Black, electrically adjustable, heated, auto power-folding door mirrors Piano Black window trim Rear privacy glass Front, rain-sensing wipers Front and rear parking sensors Black Front grille

#### **INTERIOR**

Windscreen projected, colour Active Driving Display (Head-Up Display) with Traffic Sign Recognition Frameless auto-dimming rear-view mirror Light Grey cloth seats with Stone leatherette, heated front seats 8-way power adjustable driver seat with memory linked to driving position, door mirror and Active Driving Display Power driver lumbar adjustment Passenger seat manual height adjustment Colour 7-inch TFT meter display Electronic parking brake with auto-disengage function, auto-hold function Leather-wrapped steering wheel Leather-wrapped shift lever 60:40 split folding rear seats Front and rear centre armrests Tonneau Cover Chrome interior trim accents

#### INFOTAINMENT

8.8-inch centre colour display with Mazda Connect infotainment Multimedia Commander Mazda Navigation system AM / FM / DAB radio with 8 speakers Apple CarPlay<sup>®</sup> and Android Auto<sup>™</sup> Integrated Bluetooth® Steering wheel-mounted audio and Bluetooth® controls USB and 12v outlet

#### COMFORT AND CONVENIENCE

Climate control air-conditioning Push start / stop button Front electric windows Remote central locking with deadlocking and automatic door lock when driving Mazda Radar Cruise Control (MRCC) with Intelligent Speed Assist (ISA) 7-inch colour touch-screen display for climate control settings

Smart Brake Support (SBS) with Turn-Across Traffic Emergency Lane-keeping with Blind Spot Assist Front Smart Brake Support with Pedestrian Detection Electric G-Vectoring Control Plus (e-GVC Plus)

#### CHARGING

Type 2 mode 2 cable for AC charging via 3-pin plug Type 2 mode 3 cable for AC charging via home or public charge points DC Socket for rapid charging up to 50kW

#### SAFETY AND SECURITY

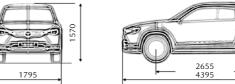
Driver Attention Alert (DAA)

Blind Spot Monitoring (BSM)

Lane Departure Warning System (LDWS) Lane-keep Assist System (LAS) Hill Hold Assist (HHA) e-Call with GPS Side and curtain airbags Driver knee airbag Tyre Pressure Monitoring System (TPMS) Thatcham Accredited alarm and immobiliser

## MAZDA MX-30 SPECIFICATIONS<sup>1</sup>

Body type		SUV	
Seating capacity		5 persons	
Powertrain		e-SKYACTIV	
Front suspension		MacPherson strut	
Rear suspension		Torsion-beam	
Steering		Rack and pinion	
Brakes (front/rear/control)		Ventilated discs / solid discs / regenerative cooperating brakes	
Tyre size		215/55 R18	
Drive battery	Туре	Lithium-ion battery	
	Cell	Prismatic	
	Total voltage	355V	
	Total electric power (battery capacity)	35.5kWh	
Motor	Туре	AC synchronous motor	
	Cooling system	Water-cooled	
Charge	DC charging	COMBO spec, maximum input 50kW	
	AC charging	Maximum input 6.6kW	



-	2655 4395	

EXTERIOR	DIMENSIONS

Length	4,395 mm
Width (excludes door mirrors)	1,795 mm
Height	1,570 mm
Wheelbase	2,655 mm

<sup>1</sup>European specifications. All figures are provisional and subject to final homologation.

## DRIVE TOGETHER

Mazda Motors UK Limited reserves the right to introduce changes in specification and equipment due to its ongoing product development. Models shown may not be to UK specification. Prices are subject to change without prior notice.

Apple CarPlay<sup>®</sup> and Android Auto<sup>™</sup> are registered trademarks in the U.S. and other countries. Used with permission. The Bluetooth<sup>®</sup> word mark and logos are owned by the Bluetooth SIG, Inc. and any use of such marks by Mazda Motor Corporation is under license. Other trademarks and trade names are those of their respective owners. www.mazda.co.uk Mazda Helpline: 03457 48 48 48

Effective from 3 March 2020 Part number: 810079638