



# We're leaving wood trim in the sawdust.

Homeowners want the look of real wood with none of the upkeep. Contractors want a product that's easy to work with and that they can trust. Kleer® is here to make them both happy, giving builders and homeowners the best of both worlds-a rich, unique appearance with low-maintenance durability.

# Workability

Kleer doesn't just look like wood, it works like it. It goes up quickly and can be used in a number of applications including fascia, soffits, porch ceilings, wainscoting and more. You can even heat bend the boards to create truly unique designs.

#### 100% Usable

Kleer is engineered to perfection. That means there's no knots or other unusable pieces like you can have with wood. So when you buy a board, you can use the entire board.

#### **Clean Application**

When Kleer goes up clean it stays brilliant for years to come. Our KleerPak® small quantity bundling and innovative TruEDGE® design helps to keep your boards clean on the job site so they can be installed for a perfect look.

# KLEER PVC TRIMBOARDS

# If you run out of ways to use Kleer, you're not thinking hard enough.

If you can do it with wood, you can do it with Kleer Trimboard®. Get architecturally correct corners, fascia, soffits, rakes, casings, cornices and all kinds of other applications, each with the distinctive look and beauty of wood without the upkeep or rot. And just like wood, you can nail it, staple it, glue it and bend it and, if you want to, even paint it to create any piece of architectural millwork. Infused with UV inhibitors that provide long lasting protection, they are perfect for creating authentic accents with a look that will last for years to come.

#### TruEDGE®

Building homes can be a dirty job. So we created our innovative TruEDGE technology to give distributors, dealers and contractors a trimboard that can stand up to dust and dirt. TruEDGE is engineered to provide cleaner, smoother edges, and can be wiped clean easily, unlike wood and other PVC trimboards.



Results from a dirt intrusion test show how much easier Kleer is cleaned compared to competitors.


COMPETITOR B





# Kleer Trimboard® with Nailing Flange Cutouts

Designed with a 1/4" cutout so they install flat over window nailing flanges for a more attractive finished product.




#### 3-1/2" Flat with J

Integrated nailing flange forms a 3/4" J-channel for faster, easier installation.



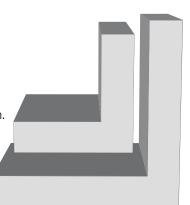
## **Outside Corner with Integrated Nailing Flange**

Integrated nailing flange forms a 3/4" pocket to conceal end cuts.



#### Kleer Corners®

Traditional trim corners are easy to install and offer the aesthetics of true mitered corners, in both smooth and woodgrain finish. Seamless, one-piece construction.







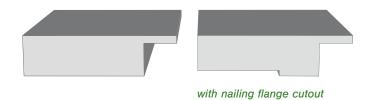
#### **KLEERStart®**

A 3/4" thick frieze board, the KLEERStart system allows siding to easily fit behind the trimboard, creating a seamless look.



#### Kleer Konceal®

The Konceal System is an innovative system of products from Kleer designed to save builders time and frustration without sacrificing a clean, finished look. These boards and corners have a built-in 3/4" reveal that covers rough cuts at corners as well as around windows and doors where precision cuts can be challenging. Kleer Konceal is available in smooth or natural woodgrain textures so you can pair it with vinyl, fiber cement or wood siding.



#### Kleer Konceal® Corners

A 3/4" reveal makes for easier siding installation and a clean, seamless look. Like all our products, Kleer Sheets and Custom Sheets won't warp, crack, split, rot, peel or flake, allowing them to have direct contact with the ground or other potentially wet surfaces.



Kleer saves builders time and money by eliminating the lamination steps, previously necessary for thicker PVC designs.

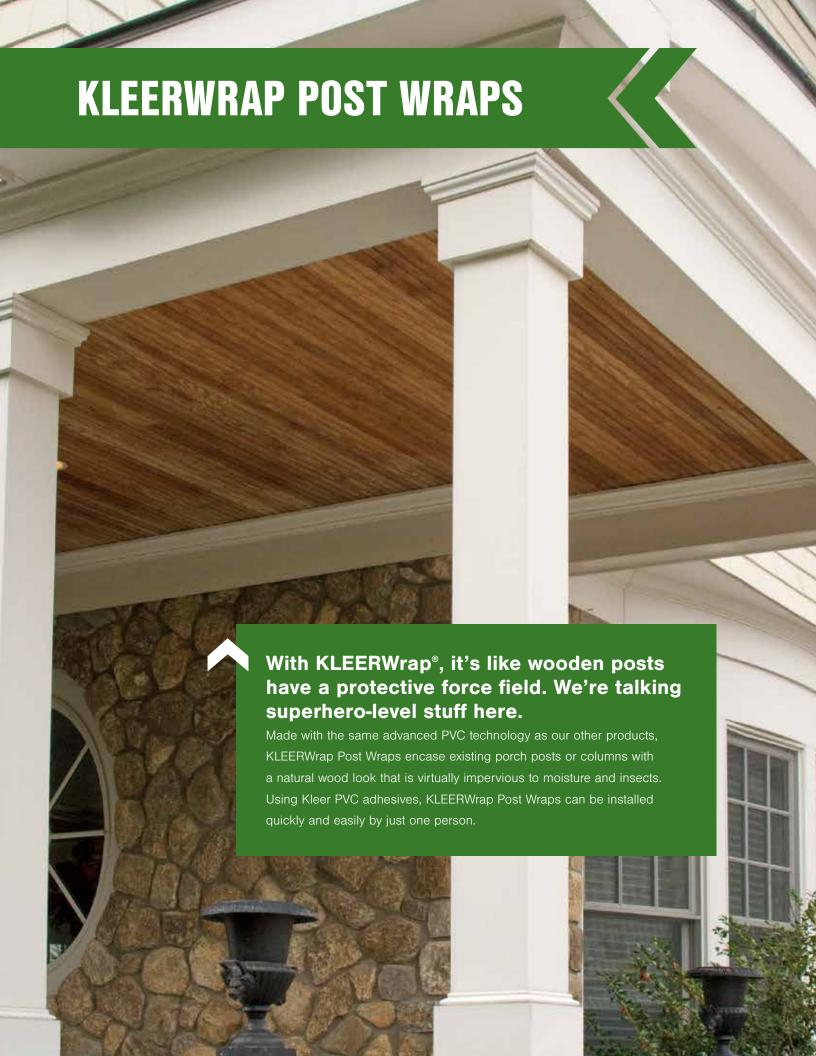
### Kleer Sheets®

With a wide range of sizes and available thicknesses from 1/4" to 15/16", Kleer Sheets offer the versatility for a variety of millwork applications, as well as for framing out multiple windows and other custom uses.

#### **Kleer Custom Sheets**


Kleer 1-1/4" Sheets are perfect for pergola beams, corbels, mouldings, and any custom PVC millwork.











#### KLEERLok® Beaded Boards

This edge-and-center bead profile features a ship-lap nailing flange that increases installation speed and improves the finished look.



#### 4" KLEERLOK

On-Center Bead reverses to V-Groove Tongue and Groove



#### 6" KLEERLOK

On-Center Bead reverses to V-Groove Tongue and Groove



#### KLEERLOK MOULDING

Used for connecting end joints of all Kleer Beaded products.

#### **Edge and Center Bead Board**

This traditional profile replicates the look of tongue and groove wood planks that's ideal for soffits and other applications.



Reverses to V-Groove Tongue and Groove

#### KLEERBeed® Beaded Sheets

KLEERBeed Beaded Sheets offer a finished look similar to individual boards, while their larger size makes for fast installation and a consistent surface.



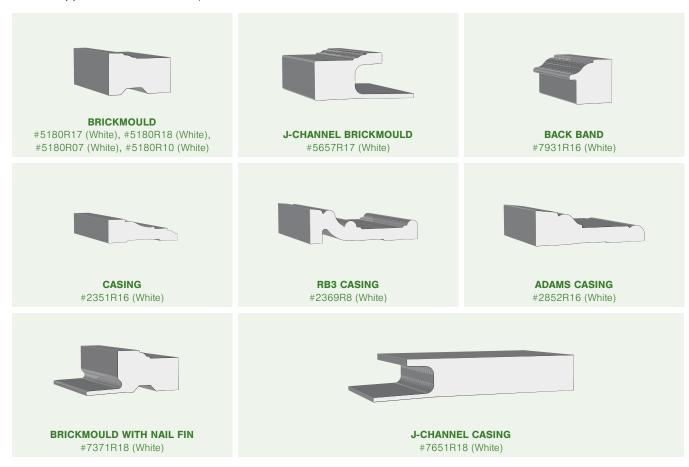
<sup>\*</sup>Please check local building codes prior to using Kleer for indoor applications. Always follow local building codes and construction best practices.

# KLEER MOULDINGS®



#### Casing

Surface application around doors, walls and windows.



#### **Window Detail**

Sill and drip trim for window applications.



<sup>\*</sup>Please check local building codes prior to using Kleer for indoor applications. Always follow local building codes and construction best practices.

#### **Detail**

Additional trim used to accent primary trim.



#### **Roofing Detail**

Trim for rake and fascia.







# **Crown Mouldings**

Used at the intersection of walls and ceilings.



# **ADHESIVES & FASTENERS**

# We just love it when building plans come together.

Our adhesives and fasteners have been specially developed to give every Kleer project a seamless, finished look. Fill gaps and nail holes and create tight, weatherproof bonds with Kleer® Adhesives. The Cortex® for Kleer fastening system conceals fastener heads like they don't even exist. If you're using Kleer, use Kleer Adhesives and Fasteners for a perfect finish every time.

#### Kleer® Adhesives

One adhesive isn't right for every job. That's why we offer both solvent based and two-part adhesives, as well as a structural sealant that performs well beyond standard caulks and nail sticks. Our comprehensive line of Kleer Cellular PVC adhesives and sealants make it easy for builders to install Kleer boards for a look that will last for years to come. These special adhesives have been formulated precisely for use with Kleer Cellular PVC Trim products and are recommended on all Kleer projects.

#### Kleer Fasteners®

The fastest, easiest way to hide fastener heads when installing Kleer PVC Trim. The finished look of Cortex for Kleer PVC trim is virtually invisible and can be painted if desired. ACQ approved.





## ■ Kleer Cellular PVC Adhesive

Two-part structural adhesive. 100% waterproof, UV stable, can be sanded and painted, and is color matched to Kleer PVC trim products. It can be used to fill nail holes and gaps up to 1/8" without the need for fasteners or biscuits.

#### 20-25 MINUTE WORK TIME.

Ideal for applications where a slower work time is preferred. 25ml, 50ml, and 220ml cartridges

#### 4-7 MINUTE WORK TIME.

50ml and 220ml cartridges

### Kleer PVC Cement

A superior quality, fast-drying adhesive that creates a strong yet flexible bond and provides outstanding resistance to weather and temperature extremes. Color matched to Kleer PVC trim products.

4 oz. tube

4 oz., 8 oz., and 16 oz. cans with built-in applicator brushes

## Kleer Structural Sealant

A multi-purpose product. Its tenacious adhesion and elastomeric properties make it the ideal product for filling expansion gaps and filling nail holes. It skins over quickly and can be painted in 2 hours, with a full cure time of roughly one week.

## Kleer Cellular PVC Nail Stick

A two-part epoxy putty used for filling nail holes in PVC. Cures off-white to light grey. Sand it, drill it and paint it to make a great finish for any installation.

## Kleer Cellular PVC **Laminating Adhesive**

A two-part structural adhesive. Lower viscosity for enhanced "flow-out." Requires less clamping pressure for a thin, void-free bond when laminating cellular PVC faces together to create thicker pieces.

220ML cartridges



#### **Kleer Quick Mixer Tips**

For use with Kleer Cellular PVC Adhesive. Get the perfect, on-ratio mix each and every time. Designed with a low internal volume for less waste and greater value. 1:1 ratio cartridges for simple and effective application. 24 count.

For 50ml and 220ml cartridges

#### **Kleer Applicator Guns**

Used to easily extrude the correct mix of Kleer Cellular PVC Adhesives.

For 50ml and 220ml cartridges

#### Kleer Caulk Gun Adapter

Used with a standard caulking gun in place of a Kleer 50ml Applicator Gun to extrude the correct mix from a 50ml cartridge of Kleer Cellular PVC Adhesive.

For 50ml cartridges



Kleer Applicator Gun and Kleer Quick Mixer Tip



Kleer Caulk Gun Adapter and Kleer Quick Mixer Tip

#### **Kleer Cellular PVC Cement Thinner**

Used to change viscosity or to reactivate dried Kleer Cellular PVC Cement.

16 oz. can



#### Cortex® Hidden Fastening System

#### 750 LIN. FT.

1,125 screws, 1,200 plugs, and setting tool. 2" length available in smooth finish. 2-3/4" length available in smooth or woodgrain finish.



#### 250 LIN. FT.

375 screws, 400 collated plugs, and setting tool. 2" and 2-3/4" lengths available in smooth or woodgrain finish.



#### 50 LIN. FT.

75 screws, 100 plugs, and setting tool. Smooth or woodgrain finish.





# If time is money, you're about to cash in.

Our high-quality products minimize callbacks and returns due to manufacturing defects that can slow your projects down. We also have a number of programs to help reduce your costs and grow your business.

#### **Sales Support**

At Kleer, we pride ourselves in developing relationships with our builders, contractors and architectural customers that help them build their businesses for years to come. Our in-market sales team will work side-byside with you to make sure our products get you the best possible results.

#### Westlake Royal PROS Perks™ Program

Whether you're a first-time buyer or a long-time customer, you can join our loyalty program to earn points that can be redeemed for Visa® Reward Cards or merchant gift cards.

#### **Architect Meetings**

Westlake holds regular virtual and in-person architect meetings to provide vital information and demos for different building materials. As a registered provider with The American Institute of Architects Continuing Education Systems, attendees can earn AIA credits upon completion of this program.

# **MULTIFAMILY**



# Who would have thought trimboard could be a property manager's best friend?

The single biggest issue with managing multi-family properties is maintenance costs. Reduce them and you can increase your profitability. Kleer products are easy to install, similar to wood, and can be put up quickly with low maintenance and few callbacks. They also won't rot or fade, and because they don't need to be painted, they won't need to be repainted again and again. Kleer can be combined with a wide range of building products, especially other specialty siding, shutters and accessories from Westlake. Build your multi-family properties for the long run with Kleer.



# **STAY CONNECTED**





#### Get the latest from Westlake.

Follow us on Facebook, Instagram, and LinkedIn for ideas and inspiration on how you can use Kleer and other products from Westlake.

#### We want to see what you've been up to.

We're always impressed by what contractors can do with our trimboards, wraps, bead boards and mouldings. We want to see your handiwork. When you use Kleer on a project, snap a picture and share with us on our social channels. We'll share it with all our followers and give you credit for a job well done.

#### Kleer Trimboard®

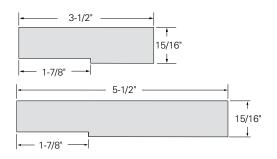
Available in smooth and woodgrain finish.

THICKNESS AVAILABLE LENGTHS			AVAILABLE WIDTHS (ACTUAL)						TRUEDGE®			
		18'	20'	3(2-1/2")	4 (3-1/2")	5 (4-1/2")	6 (5-1/2")	8 (7-1/4")	10 (9-1/4")	12(11-1/4")16	(15-1/4")	
	5/8"				•	•	•	•	-	•	-	-
	3/4"	-				•			-		-	•
	15/16"	•	-				-	•	•		•	
	1-1/4"			•					•		-	

# Kleer Trimboard® with Nailing Flange Cutouts

Available in smooth and woodgrain finish.

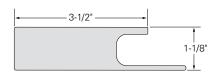
THICKNESS	LENGTH	AVAILABLE WII	WIDTHS (ACTUAL) 6 (5-1/2")	
15/16"	18'			



#### 3-1/2" Flat with J

Smooth finish.

NOMINAL SIZE	ACTUAL SIZE	<b>LENGTH</b> 16'
5/4 x 4	1-1/8" x 3-1/2"	-

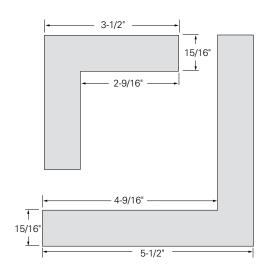


# **Outside Corner with Integrated Nailing Flange** Smooth finish. **DESCRIPTION ACTUAL SIZE** LENGTH 20' 4 x 4 3-1/2" x 3-1/2" 6 x 6 5-1/2" x 5-1/2" 5-1/2"

#### Kleer Corners®

Available in smooth and woodgrain finish.

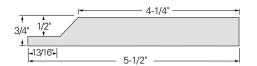
DESCRIPTION	NOMINAL SIZE	ACTUAL SIZE	AVAILABLE LENGTHS		
			10'	20'	
Kleer Corners	5/4 x 4	15/16" x 3-1/2"	•	-	
Kleer Corners	5/4 x 6	15/16" x 5-1/2"			



#### **KLEERStart®**

Available in smooth and woodgrain finish.

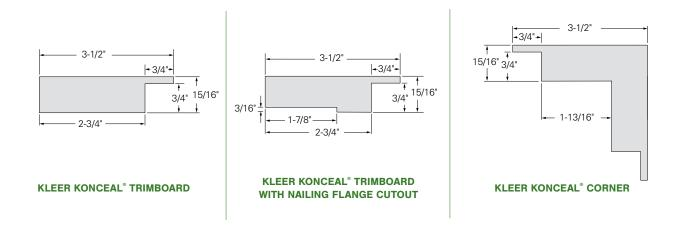
THICKNESS	LENGTH	AVAILABLE WID	THS (ACTUAL)
		6 (5-1/2")	8 (7-1/2")
3/4"	18'		



#### Kleer Konceal®

Available in smooth and woodgrain finish.

DESCRIPTION	NOMINAL SIZE	ACTUAL SIZE	AVAILABLE LENGTHS			
			10'	16'	18'	20'
Kleer Konceal Trimboard	5/4 x 4	15/16" x 3-1/2"			-	
Kleer Konceal Trimboard	5/4 x 6	15/16" x 5-1/2"				
Kleer Konceal Trimboard with Nailing Flange Cutout	5/4 x 4	15/16" x 3-1/2"			-	
Kleer Konceal Trimboard with Nailing Flange Cutout	5/4 x 6	15/16" x 5-1/2"				
Kleer Konceal Corners	5/4 x 4	15/16" x 3-1/2"	-			•
Kleer Konceal Corners	5/4 x 6	15/16" x 5-1/2"				



#### Kleer Sheets®

Reversible smooth/woodgrain finish.

THICKNESS	WIDTH	AVAILABLE LENGTHS						
	4'	8'	10'	12'	18'	20'		
1/4"			•	•				
3/8"			•	•				
1/2"		•	•	•	•			
5/8"			•	•				
3/4"		•	•	•	•	•		
15/16"			•	•				

Custom widths and lengths available. Please check with your local dealer for product availability in your market.

#### **Kleer Custom Sheets**

Reversible smooth/woodgrain finish.

THICKNESS	WIDTH	AVAILABLE LENGTHS						
	4'*	8'	10'	12'	16'	18'	20'	
1-1/4"	•	-	-	-		-	•	

<sup>\*</sup>Nominal 48", Actual 47"  $\pm$  3/4"

Custom widths and lengths available. Please check with your local dealer for product availability in your market.

#### **KLEERWrap® Post Wraps**

Smooth finish.

DESCRIPTION	<b>AVAILABLI</b> 8'	E LENGTHS 10'	INSIDE DIMENSION (ACTUAL)	OUTSIDE DIMENSION (ACTUAL)	POST SIZE (NOMINAL)
4" Post Wrap	=	-	3-3/4" x 3-3/4"	4-1/2" x 4-1/2"	4" x 4"
6" Post Wrap			5-3/4" x 5-3/4"	6-1/2" x 6-1/2"	6" x 6"
8" Post Wrap		-	6-1/4" x 6-1/4"	7" x 7"	6" x 6"
10" Post Wrap		•	8" x 8"	9" x 9"	8" x 8"

#### **KLEERWrap® Outer Wrap**

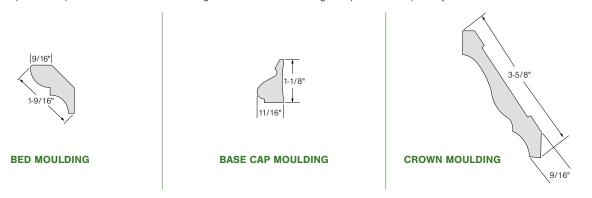
DESCRIPTION	<b>AVAI</b> 5"	LABLE LENG	12"	INSIDE DIMENSION (ACTUAL)	OUTSIDE DIMENSION (ACTUAL)	THICKNESS (ACTUAL)
4" Outer Wrap				4-1/2" x 4-1/2"	5-1/2" x 5-1/2"	1/2"
6" Outer Wrap	•	•		6-1/2" x 6-1/2"	7-1/2" x 7-1/2"	1/2"
8" Outer Wrap	-		•	7" × 7"	8" x 8"	1/2"
10" Outer Wrap	•		•	9" x 9"	10" x 10"	1/2"

# **KLEERWrap® Mouldings**

Smooth finish. All KLEERWrap mouldings are mitered and cut to length to fit all KLEERWrap Post Wrap sizes.

DESCRIPTION	AVAI	LABLE FOR P	OST WRAP S	IZES	AVAILABLE FOR OUTER WRAP SIZES			
	4"	6"	8"	10"	4"	6"	8"	12"
Bed Moulding Set*		•	•	•	•	•	•	•
Base Cap Moulding Set		•		•				
Crown Moulding Set		-						

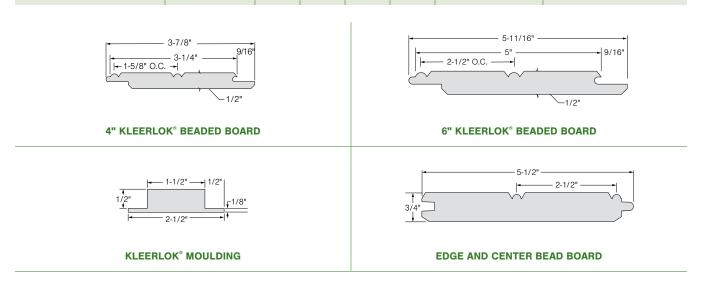
<sup>\*</sup>Each KLEERWrap Post Wrap comes with two Bed Moulding Sets. Additional moulding sets purchased separately.

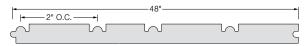


#### **Beaded Boards**

Smooth finish.

DESCRIPTION		SIZE (ACTUAL)	LENGTH				ON-CENTER BEAD	REVERSES TO V-GROOVE
			8'	10'	16'	18'		
	4" KLEERLok Beaded Board	1/2" x 3-1/4"			-		1-5/8"	
	6" KLEERLok Beaded Board	1/2" x 5"					2-1/2"	
	KLEERLok Moulding	5/8" z 2-1/2"			-		_	_
	Edge and Center Bead Board	3/4" x 6"				-	2-1/2"	
	KLEERBeed Beaded Sheet	1/2" x 48"					2"	

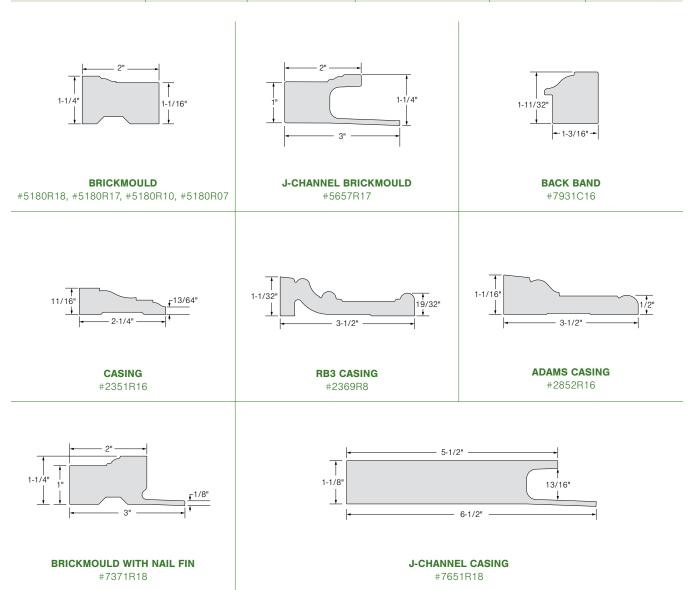




**KLEERBEED® BEADED SHEETS** 

# **Mouldings: Casing**

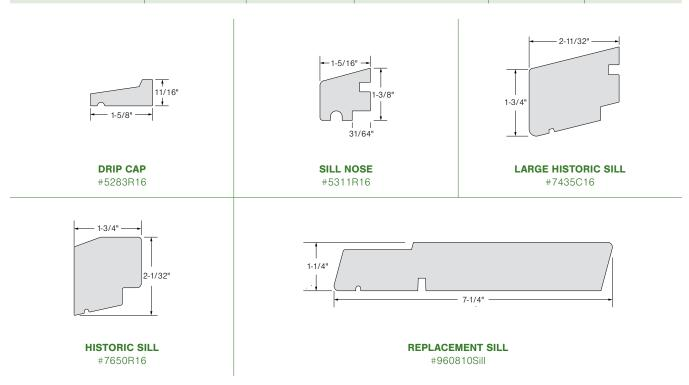
DESCRIPTION	COLOR	PART NUMBER	SIZE (ACTUAL)	LENGTH	PIECES/BUNDLE
Brickmould	White	#5180R18	1-1/4" x 2"	18'	6
Brickmould	White	#5180R17	1-1/4" x 2"	17'	6
Brickmould	White	#5180R10	1-1/4" x 2"	10'	6
Brickmould	White	#5180R07	1-1/4" x 2"	7'	6
J-Channel Brickmould	White	#5657R17	1-1/4" x 3"	17'	4
Back Band	White	#7931R16	1-11/32" x 1-3/16"	16'	10
Casing	White	#2351R16	11/16" x 2-1/4"	16'	12
RB3 Casing	White	#2369R8	1-1/32" x 3-1/2"	8'	4
Adams Casing	White	#2852R16	1-1/16" x 3-1/2"	16'	2
Brickmould with Nail Fin	White	#7371R18	1-1/4" x 3"	18'	4
J-Channel Casing	White	#7651R18	1-1/8" x 6-1/2"	18'	2



# **Mouldings: Window Detail**

Smooth finish.

DESCRIPTION	COLOR	PART NUMBER	SIZE (ACTUAL)	LENGTH	PIECES/BUNDLE
Drip Cap	White	#5283R16	11/16" x 1-5/8"	16'	12
Sill Nose	White	#5311R16	1-3/8" x 1-5/16"	16'	8
Large Historic Sill	White	#7435R16	1-3/4" x 2-11/32"	16'	2
Historic Sill	White	#7650R16	1-3/4" x 2-1/32"	16'	2
Replacement Sill	White	#960810Sill	1-1/4" x 7-1/4"	10'	2



# **Mouldings: Roofing Detail**

DESCRIPTION	COLOR	PART NUMBER	SIZE (ACTUAL)	LENGTH	PIECES/BUNDLE
Imperial Rake Moulding	White	#7962R16	1-3/8" x 2-3/4"	16'	4
Rake Moulding	White	#5287R16	1-1/16" x 2"	16'	10
Shingle Band	White	#5210R16	11/16" x 1-5/8"	16'	10



# **Mouldings: Detail**

DESCRIPTION	COLOR	PART NUMBER	SIZE (ACTUAL)	LENGTH	PIECES/BUNDLE	
Baluster	White	#5150R12	1-1/2" x 1-1/2"	12'	6	
Base Cap	White	#5164R16	11/16" x 1-1/8"	16'	20	
Band Moulding	White	#5168R16	5/8" x 1-3/4"	16'	10	
Outside Corner	White	#7719R16	1-1/8" x 1-1/8"	16'	12	
Quarter Round	White	#5234R16	3/4" x 3/4"	16'	20	
Quarter Round	White	#5234R8	3/4" x 3/4"	8'	20	
Cove/Scotia	White	#5245R16	3/4" x 3/4"	16'	40	
Wainscot Base	White	#2566R8	1" x 3"	8'	4	
Weather Stop	White	#7951R16	7/16" x 2"	16'	15	
Weather Stop	Almond P48	#2149RALMD16	7/16" x 2"	16'	15	
Weather Stop	Dark Oak P631 (Solar Reflective)	#2149RDOAK16	7/16" x 2"	16'	15	
Weather Stop	Onyx P645 (Solar Reflective)	#2149RBLK16	7/16" x 2"	16'	15	
Chair Rail	White	#5390R8	11/16" x 2-5/8"	8'	6	
Stone Water Table	Coastline	#9719RCOAST16	3-1/8" x 3-3/4"	16	2	
Stone Water Table	Frost	#9719RFRST16	3-1/8" x 3-3/4"	16	2	
Stone Water Table	Latte	#9719RLATTE16	3-1/8" x 3-3/4"	16	2	
Stone Water Table	Wrought Iron	#9719RWIRON16	3-1/8" x 3-3/4"	16	2	
Water Table	White	#5170R18	1-5/8" x 2-9/16"	18'	4	
V-Stone Water Table	Coastline	#9953RCOAST16	2-3/4" x 2-1/2"	16'	2	
V-Stone Water Table	Frost	#9953RFRST16	2-3/4" x 2-1/2"	16'	2	
V-Stone Water Table	Latte	#9953RLATTE16	2-3/4" x 2-1/2"	16'	2	
V-Stone Water Table	Wrought Iron	#9953RWIRON16	2-3/4" x 2-1/2"	16'	2	
1-1/2"		1-3/4" BAND MOULDING	1-1/8"   -1-1/8" -  OUTSIDE CORNE	3/4" 3/4" QUARTER ROUND		
#5150R12	#5164R16	#5168R16	#7719R16	#5234R16, #5324R8		
COVE/SCOTIA #5245R16  WAINSCOT BASE #2566R8		7/16"  WEATHER STOP #7951R16, #2149RALMD16, #2149RDOAK16		2-5/8" 2-5/8" CHAIR RAIL #5390R8		
3-3/4"  STONE WATER TABLE #9719RCOAST16, #9719RFRST16 #9719RLATTE16, #9719RWIRON16  WATER TABLE #9953RCOAST16, #9953RWIRON16						

# **Mouldings: Crown Mouldings**

DESCRIPTION	COLOR	PART NUMBER	SIZE (ACTUAL)	LENGTH	PIECES/BUNDLE
7-1/2" Crown Moulding	White	#5041R16	1" x 7-1/2"	16'	2
5-1/4" Crown Moulding	White	#5045R16	9/16" x 5-1/4"	16'	4
4-5/8" Crown Moulding	White	#5047R16	11/16" x 4-5/8"	16'	4
3-5/8" Crown Moulding	White	#5049R16	9/16" x 3-5/8"	16'	10
2-3/4" Crown Moulding	White	#5063R16	17/32" x 2-3/4"	16'	10
Bed Moulding	White	#5075R16	9/16" x 1-9/16"	16'	10
Rams Crown	White	#5158R16	1-13/32" x 2-1/16"	16'	6
Deco Crown	White	#7712R16	1-1/2" x 1-7/8"	16'	6
One Piece Crown	White	#7960R12	2-3/4" x 3-1/2"	12'	2

