## Wait List Members Free RedZone Mobile Access



All Wait List Members will have **FREE** access to RedZone Mobile on their smartphone devices starting **Sunday, September 9**, at no charge!

Access to RedZone Mobile will be available via the NFL Mobile smartphone application. You must <u>download</u> the latest version of the NFL Mobile app for access. Once inside the NFL Mobile app, Wait List Members will be able to sign up for RedZone Mobile via their Chargers Account primary email address and password.

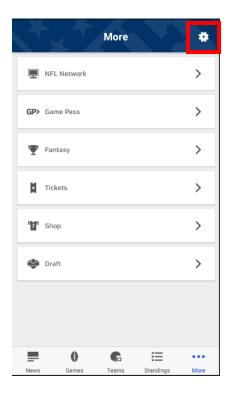
If you have forgotten your password, please click on My Account Manager for password reset options.

## **NFL Red Zone Login Instructions:**

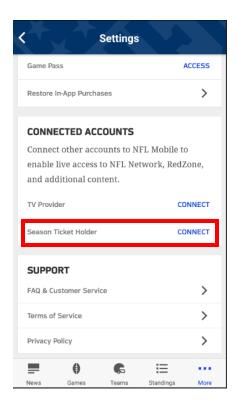
1. Please <u>download</u> the latest version of the NFL Mobile app for access. Once inside the NFL Mobile app, you will be able to sign up for RedZone Mobile via your Chargers Account primary email address and password. To begin, select more at the bottom right on the home page.



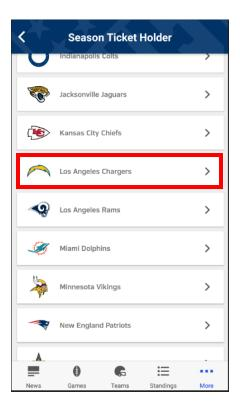
2. Click the settings wheel at the top right of the screen.



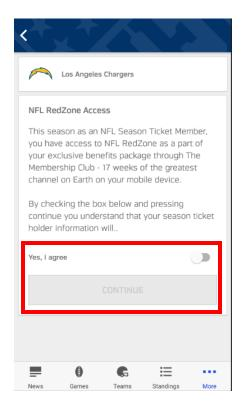
3. Once you are in settings, scroll down and click connect next to Season Ticket Holder.



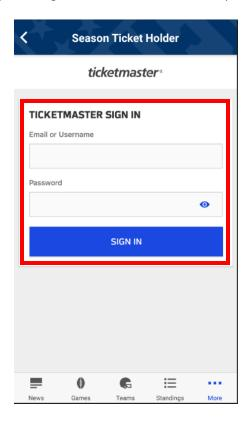
4. On the next page, scroll down and click on Los Angeles Chargers.



5. You will then click Yes, I agree and then click continue.



6. Here you will login with your Chargers Account email address and password and then click Sign In.



7. Congratulations! You have successfully authenticated your account as a Wait List Member. Make sure to check out NFL RedZone on your mobile device!

**NFL Mobile Customer Service:** NFL.com/help or via the NFL Mobile app by going to More>>Settings (top right corner)>>FAQ & Customer Service>>Contact Support