



# SYCUAN IS A PROUD SPONSOR OF THE SAN DIEGO CHARGERS





1:15 p.m.

1:15 p.m.+

5:15 p.m.+

1:15 p.m.+

**CBS** 

CBS

**NBC** 

CBS

### 2008 SCHEDULE

<b>PRESEASON</b>			<u>OPPONENT</u>	<b>KICKOFF</b>	<u>TV</u>
Sat.	Aug.	9	DALLAS	7:00 p.m.*	CBS
Sat.	Aug.	16	at St. Louis	5:00 p.m.*	CBS
Mon.	Aug.	25	SEATTLE	5:00 p.m.	<b>ESPN</b>
Fri.	Aug.	29	at San Francisco	7:00 p.m.*	CBS
<u>REGUL</u>	AR SEA	<u>SON</u>	<u>OPPONENT</u>	<b>KICKOFF</b>	<u>TV</u>
Sun.	Sept.	7	CAROLINA	1:15 p.m.	FOX
Sun.	Sept.	14	at Denver	1:15 p.m.	CBS
Mon.	Sept.	22	<b>NEW YORK JETS</b>	5:30 p.m.	<b>ESPN</b>
Sun.	Sept.	28	at Oakland	1:05 p.m.	CBS
Sun.	Oct.	5	at Miami	10:00 a.m.	CBS
Sun.	Oct.	12	<b>NEW ENGLAND</b>	5:15 p.m.	NBC
Sun.	Oct.	19	at Buffalo	10:00 a.m.	CBS
Sun.	Oct.	26	New Orleans (at London)	10:00 a.m.	CBS

Sun.	Nov.	30	ATLANTA	1:05 p.m.+	FOX
Thurs.	Dec.	4	OAKLAND	5:15 p.m.	NFLN
Sun.	Dec.	14	at Kansas City	10:00 a.m.+	CBS
Sun.	Dec.	21	at Tampa Bay	5:15 p.m.+	NBC

INDIANAPOLIS

KANSAS CITY

at Pittsburgh

All times Pacific. Home games in BOLD.

Dec.

Nov

Nov.

Nov

Nov.

7

9

16

23

Bye

Sun

Sun.

Sun

Sun.

Sun.

28

All Chargers games can be heard on radio on Rock 105.3 FM and in Spanish on XHFG 107.3 FM

DENVER

<sup>+</sup> Subject to change due to the NFL's Flexible Scheduling.

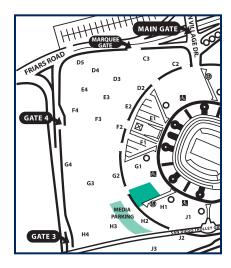
<sup>\*</sup> Games televised by KFMB-TV (Channel 8) in San Diego; KCBS-TV (Channel 2) in Los Angeles and Orange County; KMIR-TV (Channel 6) in Palm Springs; KSWT-TV (Channel 13) in the Imperial Valley and Yuma, Arizona; KLAS-TV (Channel 8) in Las Vegas, KCOY/KKFX-TV (Channels 10/11) in Santa Barbara. KGMB-TV (Channel 9) in Hawaii will carry the Chargers' Aug. 9 game against Dallas only. For home games, local blackout rules will apply to KFMB, KCBS and KMIR.



### GAME-DAY INFORMATION

**GAMEDAY MEDIA PARKING:** Media attending Chargers home games have been assigned reserved areas to park at Qualcomm Stadium. Please refer to the map below or on the back of your assigned parking permit. Please remember you must park in your assigned area and display your parking permit at all times. As a reminder, parking is limited and is being provided as a courtesy to working media.

**MEDIA ENTRANCE:** All credentialed media must enter at Gate H and are subject to a search procedure. Please be prepared to open all cases and bags for inspection by stadium security personnel. All items will be inspected and tagged for security purposes. Please make sure your bags are identifiable and limit carry-in items to only what is necessary. Remove any security tags from prior games.



The public relations department of the San Diego Chargers serves as liaison between the team and the public and media. Please contact us with all requests for information or game credentials.

### San Diego Chargers Public Relations Department

Bill Johnston, Director of Public Relations
Scott Yoffe, Assistant Director of Public Relations
Jamaal LaFrance, Media Relations Coordinator
Jennifer Rojas, Corporate Communications Coordinator
Joel Price, Manager, Internet Services
Casey Pearce. Managing Editor—Web Site & Publications

P.O. Box 609609 San Diego, CA 92160-9609 OFFICE: (858) 874-4500 FAX: (858) 292-2760

### Chargers.com and Chargersmedia.com

**Chargers.com** features the latest news on the San Diego Chargers, including player features. The site also includes player bios, rosters, the depth chart, transactions and more. It is the quickest and easiest way to find the latest information on the San Diego Chargers.

<u>Chargersmedia.com</u> is a password-protected site that allows the media exclusive access to credential requests, press releases, a downloadable version of the team's media guide, feature clips and more. Season and single-game credential requests for the 2008 season should be submitted online. Credential requests must be submitted by the sports director, sports editor or photo editor to be considered. Contact the Chargers public relations department for the Web site's log-in ID and password.

### Press Will Call

Press Will Call is located at Gate H and opens four hours prior to kickoff.

### Media Telephones

Media wishing to obtain a dedicated phone line in the press box should contact Gary Brashear of San Diego Sports Communications at (619) 281-1500.

### Press Box

The telephone number in the Qualcomm Stadium press box is (619) 641-5160. The press box is equipped with WiFi technology. Contact the Chargers' PR staff for additional support.

### Ticket Information

The Chargers ticket office at Qualcomm Stadium is located at Gate C. For information, call the Chargers ticket office at 1-877-CHARGERS or TicketMaster at (619) 220-TIXS (8497).

The Media Guide is a publication of the San Diego Chargers. Copyright © 2008 San Diego Chargers. Chargers Editorial Offices: 4020 Murphy Canyon Road, San Diego, CA 92124, (858) 874-4500. Printing: Herald Printing. Production: Milton Yi.

### **THE SAN DIEGO CHARGERS**



### TABLE OF CONTENTS

2008 Schedule       1         Game-Day Information       2         2008-09 NFL Important Dates       190
OWNERSHIP, COACHING           & ADMINISTRATION           Directory.         4           Alex G. Spanos         6           Dean A. Spanos         9           Michael A. Spanos         11           A.G. Spanos         12           Mark Fabiani         12           A.J. Smith         13           Ed McGuire         15           Norv Turner         16           Assistant Coaches         19           Player Personnel         32           Football Staff         36           Administration         38
PLAYERS Veterans & Returning Players
2007 IN REVIEWNFL Final Standings206Regular-Season Stats207Regular-Season Defensive Stats208Special Teams Stats208Takeaway-Giveaway Ratio210Miscellaneous Stats210Game-by-Game Team Stats211Game-by-Game Opponents Stats212Starting Lineups213Participation Chart214Game Summaries215
RECORDS       Career Top Ten     231       Individual Records     236       Team Records     242       The Last Time     249       Single-Season Top Ten     254

Big Days. 257 Chargers Ten Longest Plays. 269 Opponent Top Performances 271 Opponents Ten Longest Plays 275 Individual Postseason Records 277 Team Postseason Records 279 Chargers Regular-Season Streaks 420
<b>YEAR-BY-YEAR STATISTICS</b> 1960 – 2007
HISTORY         Series Results       332         Preseason Scores       337         Quarterbacks Records as Starters       340         Starting Quarterbacks by Year       345         NFL Honors       369         Pro Bowl Appearances       374         San Diego Chargers Honors       375         Chronology       378         Draft History       388         Trade History       397         History of the Chargers Uniform       402         Head Coaches       404         Assistant Coaches       404         All-Time Roster       406         All-Time Colleges       414
GENERAL INFORMATION Top Ten Offensive/Defensive Team Performances in Charger History 37 Largest Margins of Victory 45 Top Ten Coldest/Warmest Games 40 Chargers National TV Night Games 46 Top Ten Home/Road Attendance Figures 117 Overtime Games 132 Training Camp Information 234 2008 NFL Regular-Season Schedule 416 2008 NFL Presseason Schedule 418 2008 NFL Preseason Schedule 419 NFL Public Relations Contacts 421 Chargers on Radio 422 Oualcomm Stadium 424





# DIRECTORY

OWNERSHIP
OwnerAlex G. SpanosPresident—CEODean A. SpanosExecutive Vice PresidentMichael A. SpanosExecutive Vice President—Executive OfficerA.G. Spanos
Special Counsel to the PresidentMark FabianiExecutive Assistant to the PresidentCheri PedersenExecutive AssistantYolanda Tyus
PLAYER PERSONNEL
Executive Vice President—General Manager
FOOTBALL STAFF
Head Athletic TrainerJames CollinsAssistant Athletic TrainersDamon Mitchell, Will RogersDirector of Video OperationsBrian DuddyAssistant Director of Video OperationsJason NegusVideo AssistantMatt LeValleyDirector of Player DevelopmentArthur HightowerEquipment ManagerBob WickAssistant Equipment Manager—Field ManagerChris SmithEquipment AssistantKevin Duddy
COACHING
Head Coach. Norv Turner Offensive Coordinator Clarence Shelmon Defensive Coordinator Ted Cottrell Tight Ends Clancy Barone Secondary Bill Bradley Special Teams Steve Crosby Offensive Line John "Jack" Henry Offensive Line Hal Hunter Wide Receivers Charlie Joiner Defensive Line Wayne Nunnely Outside Linebackers John Pagano Quarterbacks John Ramsdell Inside Linebackers Ron Rivera Assistant Secondary/Quality Control Kevin Ross Running Backs Ollie Wilson Strength and Conditioning Jeff Hurd
Assistant Strength and Conditioning.  Assistant to the Head Coach  Football Administrative Assistant  Regis Eller Coaches Assistant/Football Analyst.  Steve Gera



### **ADMINISTRATION**

Executive Vice President—Chief Operating Officer	lim Ctoog
Executive Vice President	
Executive Vice President.  Executive Vice President.—Chief Financial Officer.	Jerennian I. Murphy
Controller	
Assistant Controller	
Accounting Manager	
Accounts Payable	
Accounts Receivable	
Payroll/Human Resources	
Vice President—Chief Marketing Officer	
Executive Assistant	
Senior Director of Marketing Partnerships	Dennis O'Leary
Senior Manager, Marketing Partnerships & Broadcasting	
Corporate Sales Managers	
Manager, Client Services	
Client Services Coordinator	
Senior Director of Ticket Sales & Services	Todd Poulsen
Managers, Premium Seating Sales	
Manager, Suite Services	
Account Executives	Steve Pankowski, Brad Stewart
Director of Business Operations	John Hinek
Business Operations Assistant	John Leatherwood
Receptionist	
Facilities Coordinator	
Head Staff Assistant	
Staff Assistant	
Director of Public Relations	
Assistant Director of Public Relations.	
Media Relations Coordinator	
Corporate Communications Coordinator	lennifer Roias
Manager, Internet Services	Inel Price
Managing Editor—Web Site & Publications	
Director of Public Affairs & Corporate/Community Relations	Kimherley Layton
Community Relations Coordinator	
Director of Security	
Director of Stadium/Game Operations & Special Events	
Creative Services Manager	
Stadium Operations Manager	
Director of Ticket Operations.	
Ticket Operations Manager	
Ticket Operations Assistant.	
Director of Guest Services	
Guest Services Manager	
Club Seat Services Manager	
Club Seat Services Representative	
Guest Services Representatives.	
Customer Service Representatives	
Team Doctors	
	Dr. Jerry Hizon, Dr. Calvin Wong



# ALEX G. SPANOS Owner

In his early years, Alex Spanos worked day and night, seven days a week in his father's bakery. His growing family was struggling to make ends meet on \$40 a week. In 1951, at the age of 27, the time came for Spanos to make the toughest business decision of his life – to stay in the family business or strike out on his own.

More than 57 years later, Spanos is the founder of one of the leading real estate and development companies in the building industry. He is the founder of A.G. Spanos Companies, one of the nation's largest family-owned construction companies, and his commitment to quality and integrity are imprinted in the daily operation and management of the San Diego Chargers as well as the 10 companies that are wholly owned and managed by the Spanos family.

### REALIZING A DREAM

The success of the A.G. Spanos Companies has allowed him to pursue many dreams, including owning a National Football League team.

"I always believed in the pursuit of one's dreams," Spanos said in announcing his intention to buy the team. "For me, it has been a lifelong goal to own an NFL team. In buying the San Diego Chargers, I've been able to realize a dream." On Aug. 1, 1984, the dream became reality.

Alex turned over the day-to-day operations of the Chargers to his oldest son, Dean, in 1994 and it was with great pride in 2006 that Alex decided to step back from the team altogether and become a full-time fan. He enjoys watching sons Dean and Michael along with grandsons A.G. and John guide the Chargers organization to success.

### A MODEL BUSINESS

Spanos has made family part of his formula for business success. The A.G. Spanos organization, including the Chargers, is a family-run operation. Son, Dean, serves as president-chief executive officer of the Chargers and president-vice chairman of the Spanos corporate organization. Son, Michael, manages the construction and development activities of the company and is the executive vice president of the Chargers. Dean's two sons – A.G. and John – both hold positions in the Chargers' front office. His daughter Dea's two sons, Dimitri and Lex Economou, are both working for A.G. Spanos Companies. Dimitri works in land acquisitions for the Southern California division and Lex heads the construction division in Denver, Colorado. In addition to the Chargers, the Spanos

companies comprise of the following: A.G. Spanos Construction, Inc.; A.G. Spanos Management, Inc.; A.G. Spanos Development, Inc.; A.G. Spanos Enterprises, Inc.; A.G. Spanos Realty, Inc.; AGS Financial Corporation; A.G. Spanos Securities Corporation, A.G. Spanos Ventures and The Spanos Corporation.

### **GIVING BACK**

Spanos' community spirit and generosity have paid countless dividends worldwide.

The Chargers Community Foundation was created and funded by Spanos in 1995 and has delivered more than \$8 million to "help San Diego build on its strengths by supporting individuals, activities and organizations that work to make the city a better place to live." It focuses on youth and education and is a major source of community support in San Diego.

Spanos has always been a strong supporter of high school sports in San Diego. He annually sponsors the CIF San Diego Section football championships, allowing the games to be played in Qualcomm Stadium. His backing of the San Diego High School Sports Association and the San Diego County high school all-star football game led to the game being named the Alex Spanos All-Star Football Classic in 1993.

Spanos led the effort to bring Super Bowl XXXVII to San Diego in January 2003. It marked the second time in five years that Spanos had delivered the Super Bowl and focused the world's attention on San Diego. Spanos is credited for using his influence with the NFL and its owners to land Super Bowl XXXII for the City of San Diego, played Jan. 25, 1998. Each game brought close to \$300 million to the regional economy.

His leadership also was instrumental in bringing the 1996 Republican National Convention to San Diego, another financial coup for the city.

Here are just a few of the notable gifts from Spanos and the Foundation to San Diego:

- The Foundation's first contribution was a \$1.5 million donation to kick off the \$6.5 million fundraising effort for the San Diego Hall of Champions Sports Museum.
- In 1998, Spanos announced the creation of the Brooke Humphries Heart Fund in honor of retiring quarterback Stan Humphries. Spanos made a six-figure contribution to San Diego Children's Hospital in Brooke's name. Stan's daughter Brooke underwent major surgery at the hospital to correct a heart birth defect.

- Spanos and his family kicked off the week of Super Bowl XXXII in 1998 with major six-figure contributions to both Children's Hospital and the national Christmas in April program.
- In 1995, Spanos' financial support led to the development of a multi-use sports facility for the Pacific Beach community and the students of Kate Sessions Elementary and The Bishop's School. The Alex G. Spanos Sports Fields were dedicated in 1997
- In 1994, he kicked off a fundraising telethon for the San Diego Olympic Training Center with another six figure pledge and a challenge to the local community.
- Spanos built the state-of-the-art Alex G. Spanos Athletic and Recreation Building at the University of California-San Diego.
- Children's Hospital benefited as did San Diego County Easter Seals when he served as chairman of their telethons. He also chaired the Loaned Executive campaign drive for United Way/CHAD.
- Following the completion of the national World War II Memorial in Washington D.C., Spanos made it possible for more than 145 WWII vets and their families from Northern California to take a trip to visit the Memorial. Operation Freedom Flight, as it was called, raised \$225,000, including nearly \$100,000 from Spanos.

In 1998, Spanos generously gave separate \$1 million donations to four different institutions in California. His support to his alma mater, the University of the Pacific, improved the stadium, athletic facilities and residence halls for the entire student population.

A similar contribution to Sacramento State's athletic facilities enabled the university to host the 2000 Olympic track and field trials. The same support also went to rebuild the Samuel N. Hancock Christian School, a private school in an urban area of Stockton. In 1997, he gave \$1 million to the American Red Cross to help flood victims in Northern California and helped raise an additional \$1 million.

Other notable efforts by Spanos include spearheading a 1991 campaign during the Gulf War crisis that raised more than \$4.5 million for the USO, the most successful fund-raising event in its history. He also contributed \$1.5 million to Cal Poly-San Luis Obispo in 1993 to build a theater for the college that was later named the Alex and Faye Spanos Theatre. He also was the founder and driving force behind seven biennial fund-raising dinners benefiting assorted children's charities, including San Diego Children's Hospital and Health Center. and each dinner neared or topped \$1 million.

### HONORED FOR GENEROSITY

Organizations across the country and around the world have honored Spanos often for his generosity.

This offseason, Spanos was awarded the Medal of the Commander of the Order of Honor by the President of the Hellenic Republic, Mr. Karolos Papoulias. The honor came in recognition of his assistance and humanitarian contributions to his country

of heritage, Greece. Spanos' contributions in support of Greece are endless. Most recently, the list includes a \$1 million pledge to the Greek Fire Relief Fund established by the Archdiocese. His financial support also has gone to the country's earthquake relief effort, educational community in the form of scholarships and grants to improve schools, build a new library, and numerous projects focused on the promoting and honoring the rich history and traditions of Greece.

Also this offseason, Spanos was honored by the NFL Alumni with the Order of the Leather Helmet Award for his "substantial contributions to professional football."

Spanos and his wife Faye were appointed by President George W. Bush to the Presidential Delegation to the 2004 Olympic Games in Athens, Greece. They were joined on the Delegation by Former President George H.W. Bush, Mrs. Barbara Bush, The Honorable Thomas Miller, U.S. Ambassador to Greece; Ms. Barbara Bush, Ms. Jenna Bush and Ms. Chris Evert, former tennis champion. In 2007, he was awarded the medal of Commander of the Order of the Phoenix by the Government of Greece for his many contributions to that country.

In 2004, Alex and Faye also were awarded honorary degrees of Doctor of Humane Letters at the commencement exercises for Hellenic College/Holy Cross. That same year Alex also received a Doctor of Humanities from Cal Poly-San Luis Obispo.

Father Nicholas Triantafilou, President of Hellenic College, notes that "Faye and Alex Spanos represent all that is good about our Greek American heritage and Orthodox faith. At the center of their more than five decades together is the love, respect and honor which they have for each other, their family, their church and the great community in which they live."

Spanos has received many of the nation's and San Diego's most prestigious honors for his commitment to community and humanity, including the Horatio Alger Award, the Ellis Island Medal of Honor, the Gloria Swanson Humanitarian Award, the Grand Cross of Honour by the Supreme Council of Scottish Rite, and the Anti-Defamation League of B'nai Brith's National Distinguished Community Service Award for devotion to community and concern for others. Son, Dean, earned the unique distinction of becoming a second generation recipient of the Ellis Island Award in 2002.

Alex has received many of San Diego's top honors for his generosity, including awards given by the Greater San Diego Chamber of Commerce, the San Diego Convention and Visitors Bureau and the San Diego Boys and Girls Clubs.

### HIS STORY

These acts of caring demonstrate the commitment of a man who has carved a remarkable career in business and whose dedication to family and community has been an inspiring example for others.

Spanos outlined his lifelong credo of giving back in



his autobiography, Sharing the Wealth: My Story, a compelling, first-hand account of the events and decisions in his life that became his basic fundamentals for success. As he reveals in his book, he feels it's a duty and privilege to share his secrets of success.

In the book's foreword, Rush Limbaugh says: "You are about to race through a marvelous and riveting account of a distinctly American life in which the concepts of 'failure' and 'can't' do not apply...Be prepared to be dazzled, informed, entertained, and challenged....This is a book that will change your life forever and for the good."

Spanos was born in 1923 in Stockton, California. He developed his tireless work ethic early, starting at age eight in his father's restaurant, rising before dawn to help prepare pastries before attending school. In 1951, Spanos borrowed \$800, purchased a truck and set out on his own.

He began his own catering business and later began investing in real estate. In 1960, he formed the A.G. Spanos Construction Company.

Another side to this complex man was revealed with the help of his close friend Bob Hope. Spanos displayed an entertainer's talent and flair when he lived a childhood dream and danced on stage. Together, Spanos and Hope sang and danced on numerous occasions both in the United States and abroad.

Spanos' acquisition of the Chargers culminated a lifelong interest and involvement in sports. He earned varsity letters in swimming and diving at the University of the Pacific in Stockton and later distinguished himself as an amateur golfer. Spanos was the first person ever to be on the winning team in both the Bob Hope Desert Classic in Palm Desert (1977) and the Bob Hope British Pro-Am (1980).

Alex and his wife, Faye, are celebrating 59 years of marriage this year (Aug. 22). The couple has four children – Dean, Dea (Mrs. Ron Berberian), Alexis (Mrs. Barry Ruhl), and Michael – 15 grandchildren and their first great-grandson born this year. They maintain residences in Stockton and Palm Springs, California, and Tarpon Springs, Florida.



A.G., Dean, Michael and John Spanos (left to right) share a family moment on the field before the Chargers took on the Tennessee Titans in last season's AFC Wild Card Playoff game at Qualcomm Stadium. Photo: Mike Nowak





In 1994, Alex Spanos appointed his son, Dean, as President and Chief Executive Officer of the San Diego Chargers. That season turned out to be one of the most memorable in Chargers' history as the team advanced to Super Bowl XXIX.

Under Dean's leadership, the Chargers have reclaimed the mantle as one of the elite teams in the NFL. The past four seasons have seen the Chargers win 48 games, including two playoff games and three AFC West titles while enjoying 30 consecutive regular season and postseason sellouts at Qualcomm Stadium. It's the third-most wins in the NFL over that span.

Spanos has overseen the effort and provided the resources to keep the young and talented roster intact. As of June 2008, 40 of the team's key veterans had been signed or re-signed to new contracts through at least the 2009 season. This continuity, combined with one of the League's youngest and most talented rosters – including 14 players who have earned Pro Bowl berths – points to a bright and winning future for the team.

Dean has spearheaded the effort to make Chargers games the most enjoyable in the NFL, acknowledged in 2006 when the Chargers were named the League's most fan-friendly team by FansVoice.com.

Spanos' personal relationship with San Diego has played a key role in the team's success. Dean and the Spanos family are recognized as one of pro football's most philanthropic families and one of Southern California's most active and caring contributors. His unending financial and emotional support of youth sports and education is unmatched in San Diego.

Spanos' commitment to San Diego and the team is clear. He has dedicated years of effort and millions of dollars to develop a plan to give San Diegans a modern football-only stadium and secure a home for their football team. His leadership of the team and passion for San Diego is undeniable. The reason for this heartfelt bond is clear: Dean has proudly called San Diego home since the day he moved his family to the area in 1984.

### **DUAL PRESIDENCIES**

When his father purchased majority interest in the team on August 1, 1984, Dean became the man behind the scenes for the Chargers while serving as president of all Spanos corporate entities and vice.

Alex turned over the day-to-day operations of the Chargers to Dean in 1994 and in 2006 decided to step

back from the team altogether and become a full-time fan, leaving Dean to serve as president of both the Chargers and all Spanos corporate entities. He oversees all business and football operations of the Chargers and also plays a prominent role in League affairs, serving on the NFL's Business Ventures, International and Legislative Committees.

Dean has been working in the family-owned apartment construction and land development business for 35 years. He shares the responsibility with his brother, Michael, for all construction operations nationwide and all financial matters relating to the acquisition and development of projects for the Spanos organization.

### CONTINUES TRADITION OF GIVING

In addition to running the football organization, Dean has continued the long-standing tradition of community service and support made famous by the Spanos family and the Chargers.

"My family and I are proud to be a part of the San Diego community," said Spanos. "I'm very fortunate to be in a position to help the people who have been so supportive of the Chargers over the years."

In March 2000, he announced the creation of Chargers Champions, an education and fitness initiative of the Chargers Community Foundation benefiting San Diego County students and schools. Since its inception, 175 outstanding high school juniors have been selected for their outstanding leadership and awarded \$7,000 tuition scholarships and laptop computers. Chargers Champions also makes a strong commitment to improving the health of the County's children by providing grants up to \$75,000 for physical fitness improvements on school campuses.

This commitment of scholarships and grants exceeds \$400,000 annually and \$3.5 million over the past nine years.

To date, Spanos' brainchild has provided funding for more than 50 health and fitness projects in local schools, including 15 weight rooms/ fitness centers, eight outdoor playing fields/tracks, 14 fitness trails and a myriad of other projects and programs dedicated to improving the health of San Diego's kids.

Local student athletes received a giant boost in 2000 when the Spanos family and Chargers Community Foundation supplied the initial funding to organize the first-ever freshman football and girls volleyball programs in the 16 San Diego City high schools. This

### Dean Spanos, continued

major public-private partnership provides more than 1,000 extracurricular opportunities annually for students.

Youth football in San Diego has known no greater champion than Spanos and the Chargers. Most recently, Spanos' financial support made possible the creation of a new Challenger Division for San Diego's Palomar Pop Warner League. This devotion to youth football led the national organization of Pop Warner to name the Chargers the 2007 Pop Warner NFL Team of the Year.

And the Chargers Community Foundation has helped local deserving organizations over the past 13 years to the tune of \$8 million, not counting the many personal contributions by the Spanos family.

Last year when wildfires ravaged San Diego County for the second time in five years, Spanos jumped to the forefront with the single largest donation — \$1 million to aid affected families and the recovery effort. He made an identical \$1 million contribution immediately following the wildfires that hit the community in 2003. Spanos and the team also collected additional funds for the San Diego Fire Relief Fund, adding another \$500,000 to the total in 2003.

Dean also is a strong supporter of San Diego's Police, Fire and Sheriff's departments, providing more than \$600,000 in grants and direct assistance in just the last few years. Thanks to Dean's generosity, Critical Communications Centers have been upgraded and new horse patrol trailers and mobile command units for the Police department have been purchased. Wildfire fighting gear has been purchased as has other fire fighting equipment for local agencies. In response to an increase in child abduction cases, Dean hosted and paid for critical law enforcement training classes for the Sheriff's department.

Dean continues to be a major force in the San Diego business and civic communities. He is a major contributor to Children's Hospital, Boys & Girls Clubs of Greater San Diego, Star/Pal, Huntington's Disease Society of America, San Diego State University Campanile Foundation, University of San Diego and the San Diego Police Foundation.

A huge economic benefit to the community came in 1998 when Dean and Alex Spanos secured Super Bowl XXXVII for the City of San Diego. It marked the second time in five years that the City of San Diego enjoyed the huge financial windfall from hosting a Super Bowl. Super Bowl XXXVII in January 2003 brought more than \$300 million to the San Diego economy.

### **COMMUNITY HONORS**

Community honors come frequently to Dean and his wife, Susie.

Last year the local Salvation Army named them as their Most Valuable Philanthropists.

Spanos was honored in 2006 with an appointment by President George W. Bush to be a Member of the Board of Trustees of the John F. Kennedy Center for the Performing Arts.

"I am honored that President Bush has entrusted this position to me," Spanos said. "I look forward to playing a role in supporting the nation's most prestigious arts center."

Dean had the unique distinction of being a secondgeneration recipient of the renowned Ellis Island Medal of Honor in 2002, 16 years after his father was similarly honored. He was also inducted into the DeMolay International Alumni Hall of Fame in 2002. DeMolay International is an organization dedicated to preparing young men to lead successful and productive lives.

Also in 2006, Dean was the honored recipient of the Golden Achievement Award from the Boys & Girls Clubs of San Diego. This recognition was given for Dean's contributions to the Boys & Girls Clubs as well as the San Diego community. Junior Achievement of San Diego also honored Dean that year for his community leadership and specifically for his support of youth education initiatives by inducting him into its Hall of Fame.

The Warner Award, the top honor of the national Pop Warner football organization, was bestowed upon Dean for his commitment to youth football and its Little Scholars education initiative in 2005. The San Diego Chapter of the National Football Foundation also has presented Dean with its highest honor, the Distinguished American Award, and in '04, presented him with the Cota Award for community philanthropy and the support of law enforcement. In 2001, the San Diego Hall of Champions Sports Museum presented Dean and Susie with their Community Champions Award, the Hall's most distinguished award. The couple received the Harold Leventhal Community Service Award in 2003, the top award of the Huntington's Disease Society of America, presented by the national board for their generosity.

### BUSINESSMAN AND FAMILY MAN

Dean Alexander Spanos was born in Stockton, California. He earned varsity letters in football and golf at Lincoln High School in Stockton. Dean received the Lincoln High Hall of Fame Award, which honors alumni whose contributions and accomplishments are representative of the school. He was recognized for his achievements in the areas of business and athletics. Dean continued his golfing career at the University of the Pacific in Stockton, California. He graduated in 1972 with a degree in business administration. He maintains close ties with his alma mater, having served as a regent at the University.

An avid golfer since his college years, Dean has been on the winning team in five Pro-Am tournaments, including back-to-back wins in 1990 at the Bob Hope Chrysler Classic and the AT&T National Pro-Am at Pebble Beach with partner Hubert Green. He successfully defended his title at the Hope Classic in 1991. Spanos' first win came with Green at the 1985 Bing Crosby Pro-Am at Pebble Beach, where Dean was awarded the "Most Valuable Amateur" trophy for supplying the most help to his professional partner. Later that year, his second win came in the 1985 Senior Players Reunion Pro-Am in Dallas, where he teamed with Billy Casper.

Susie received one of San Diego's most prestigious



awards in 2001 when she was honored as a "Woman of Dedication" by the Salvation Army. She also has been named the Woman of the Year by the San Diego Leukemia Society for her philanthropic work in the community. Susie is active in and on the board of many charitable organizations in San Diego, including the Campanile Foundation at San Diego State University and the San Diego Women's Foundation. She also is an advisory member of Las Patronas. Susie has been a driving force in supporting the San Diego Blood Bank and its umbilical cord blood program, helping the Chargers' annual blood drive become one of the most successful in the nation.

Son Alexander Gus (A.G.) is the Chargers' executive vice president-executive officer. He spent the previous five years as the team's director of marketing programs and business development. He is a graduate of the business school at the University of Southern California. Prior to joining the Chargers full-time in 2001, he worked in the NFL Europe office in London and at the NFL office in New York. As a freshman, A.G. attended Tufts University in Medford, Mass., where he was a member of the football team. In high school, he earned six varsity letters as a two-sport athlete (basketball and

football) at La Jolla Country Day School.

Son John Dean is the team's director of college scouting. Previously he was the assistant director after serving as a pro and college scout. John has worked in the organization — mostly in the football personnel department — for 11 years. He graduated from Wake Forest University with a degree in business in 2002. He also interned one summer and later worked one year at the NFL Management Council's office in New York. While at The Bishop's School in La Jolla, John earned nine varsity letters in a variety of sports — football, basketball and golf — and played on three championship teams.

### **EXECUTIVE STAFF**



CHERI PEDERSEN Executive Assistant to the President





Michael A. Spanos, 48, became executive vice president of the Chargers in 1995. In that capacity, he assists in the financial and management matters pertaining to the team. Michael joins his father, Owner Alex Spanos, and brother, President-CEO Dean Spanos, in steering the direction of the organization.

As executive vice president of the A.G. Spanos Companies, Michael is responsible for the construction and development activities of the organization around the country. He monitors and oversees the office divisions in the states where the company builds and develops. His responsibilities also extend to the areas of property management, land acquisition, as well as to the preparation of all plans for any future direction and growth of the company's construction and land

development activities. From the company headquarters in Stockton, Michael travels regularly across the country to monitor and manage building projects in several states.

Born in Stockton, California in 1959, he attended Lincoln High School and graduated from the University of the Pacific, where he earned a bachelor's degree in business administration. In 1989, Michael was appointed to the Board of Regents at the University of the Pacific, where he served for five years. Michael continues to contribute both his time and resources to the development of several projects involving youth sports and education. He and his wife, Helen, reside with their five children in Stockton. California.



### **A.G. SPANOS**

Executive Vice President—Executive Officer

A.G. Spanos was elevated to executive vice president – executive officer in July, 2008 after serving the past five seasons as the team's director of marketing programs and business development.

Spanos oversees all business operations of the Chargers, including all future business planning and development, and all business departments report directly to him. He also represents the organization at all NFL league and ownership meetings.

Spanos has been a leader behind the scenes in the Chargers' front office, spearheading several key initiatives. Currently he is overseeing the team's plans to celebrate its 50th season and the 50th anniversary of the American Football League in 2009, including all marketing, merchandising and promotional opportunities. He is responsible for coordinating all marketing and promotional content and opportunities on the team's official website, www.Chargers.com, while coordinating all integration between the team and the National Football League and developing and directing the organization's vision for new media and growth on the internet. He also works closely with the team's broadcast partners, both television and radio, in coordinating the overall presentation of the team's official shows. Spanos oversees the Chargers' Hispanic outreach program and youth initiatives program while developing an archiving system to preserve the team's video and photo historical collections. He oversees the Chargers Team Store at Qualcomm Stadium and the On-Line Pro Shop on Chargers.com.

Spanos also coordinated and implemented the development of the team's new logo and marks, including the new uniforms unveiled in 2007.

Before joining the Chargers full-time in 2001, Spanos assisted the director of strategic planning for NFL Europe's London office, analyzing market research for the entire league. While working for the team, he also spent one summer at the NFL League Office in New York learning a wide range of league procedures.

Spanos earned a Bachelor's degree in marketing from the Marshall School of Business at the University of Southern California. He spent one summer completing an internship at KFMB-TV as a production manager while he was attending USC. As a freshman, he played football while attending Tufts University in Medford, Mass.

Spanos was born in Stockton, California and is the oldest son of team President Dean Spanos and his wife Susie. He attended La Jolla Country Day School in La Jolla where he lettered in football and basketball. Spanos resides in La Jolla.



### **MARK FABIANI**

**Special Counsel to the President** 

Mark Fabiani joined the Chargers as Special Counsel to the President in April 2002. In his role with the club, Fabiani's primary function is to work with the greater San Diego community to explore opportunities for a new state-of-the-art football stadium in the San Diego region.

Since joining the Chargers, Fabiani and his La Jollabased firm, Fabiani & Lehane LLC, has taken the lead in working with taxpayers and fans to create a publicly-acceptable solution to the stadium issue. He also has managed the grassroots effort to solicit ideas from the community.

In 2000, Fabiani served as the deputy campaign manager for communications and strategy for former Vice President Al Gore's presidential campaign—the closest presidential election in modern history. Fabiani

was responsible for coordinating the campaign's communications and media strategies and tactics, including for the Vice President's post-election Florida vote count effort. Fabiani also served as the campaign's chief spokesperson, appearing daily on national television broadcasts.

Prior to serving under Gore, Fabiani held the position of special counsel to President Bill Clinton from 1994 through the '96 presidential campaign. Fabiani provided legal, communications and political counsel to the President and First Lady of the United States on allegations and investigations of White-water and other related matters. As part of his duties Fabiani produced and communicated the legal, legislative, and political responses to inquiries from the media, Capitol Hill and investigative agencies. In this



role, Fabiani also served as the White House's principle spokesperson before the national media, appearing regularly on major news shows.

Fabiani's experience with complex problem resolution also includes four years of service as deputy mayor of Los Angeles and chief of staff to Los Angeles Mayor Tom Bradley. In that post, Fabiani managed political strategy, media relations, policy analysis and an executive staff of 129 for the mayor. Fabiani directed day-today interaction between the mayor's office and the media, general managers of city departments, the City Council, and the city's principle private sector companies and public sector institutions.

Fabiani, who graduated cum laude from Harvard Law School in 1982, also has served in senior positions at the United States Department of Justice and the Department of Housing and Urban Development. As a deputy assistant attorney general at the Justice Department, Fabiani was responsible for policy development for the Attorney General. As deputy assistant secretary at HUD. Fabiani implemented the federal government's Empowerment Zone Initiative for urban revitalization.

Fabiani's firm, Fabiani & Lehane LLC, provides strategic advice and tactical execution to companies and individuals facing complex financial, marketing. communications and legal challenges.

Fabiani was born in Ellwood City, Pennsylvania. He earned a bachelor's degree in philosophy from the University of Redlands. Mark and his family have resided in the San Diego area since 1996.





Chargers General Manager A.J. Smith has assembled one of the NFL's most talented rosters. Named by Forbes Magazine in 2006 as the NFL's top general manager, Smith has overseen a renaissance in San Diego as the Chargers have won two consecutive and three of the last four AFC West titles. Since President and CEO Dean Spanos named Smith as his general manager in 2003, the Chargers have won 50 games, including a franchise-record 14 in '06.

Smith made one of the shrewdest moves of his career when he recommended that Spanos hire Norv Turner as the Chargers' new head coach following the 2006 season. Turner proved to be an astute hire, leading the Bolts to an AFC West title with a record of 11-5 in the regular season before leading the Chargers to within a game of Super Bowl XLII. The Chargers beat the Tennessee Titans in the AFC Wild Card Playoffs, winning their first playoff game since 1995. A week later, they went on the road for the Divisional round and knocked the defending Super Bowl Champion Colts out of the playoffs.

Before the 2007 playoffs began, Spanos rewarded Smith with a five-year contract extension on Jan. 1, 2008 that will keep him with the Chargers through the 2014 season.

Smith has stockpiled a roster full of Pro Bowl players, including a team-record 11 in 2006. Eight Chargers were selected to play in the Pro Bowl following the 2007 season and a ninth, tackle Marcus McNeill whom Smith drafted in the second round in 2006, was added as an alternate. Recent Pro Bowlers acquired by Smith include draftees Shawne Merriman, Nick Hardwick, Nate Kaeding and McNeill; undrafted

free agents Kris Dielman, Antonio Gates and Kassim Osgood; and Philip Rivers, who was acquired in a blockbuster 2004 draft-day trade with the New York Giants. In the trade, Smith selected quarterback Eli Manning with the first overall pick and traded him to the Giants for Rivers and draft picks used to select Merriman and Kaeding. Gates (2005-08), Merriman (2006-08), McNeill (2007-08) and Osgood (2007-08) are all players that have been to multiple Pro Bowls as Chargers.

Besides the Rivers deal, Smith has made several noteworthy trades during his Chargers tenure. Last October with the NFL trade deadline approaching, Smith showed his genius by landing wide receiver Chris Chambers from the Miami Dolphins in exchange for a second-round draft choice. Chambers led the team in average yards per catch in both the regular season and the playoffs and the Bolts went 10-3 with him on the roster. Two other veterans whom Smith and the Chargers acquired via trade played huge roles during the Bolts' playoff run. Tight end Brandon Manumaleuna, acquired in a 2006 draft-day trade from the Rams, started nearly every game and guarterback Billy Volek, traded from Tennessee in '06 as well, took over for an injured Philip Rivers in the Divisional Playoffs at Indianapolis and scored the Chargers' game-winning touchdown.

One of the keys to Smith's success in San Diego has been continuity. Under his watch and heading into the 2008 season, the Chargers have a total of veteran 40 players under contract through at least the 2009 season. Of the Chargers' projected starters coming into '08, including special teams, Smith has all

Continued next page



but three – guard Mike Goff, defensive end Igor Olshansky and kick returner Darren Sproles – under contract through 2009 or beyond.

Smith took the reins of the Chargers on April 11, 2003 after his close friend and longtime associate John Butler lost a lengthy battle with cancer.

He quickly earned a reputation as one of the NFL's top evaluators of young talent. Just one full year into the job, Smith was named the NFL's 2004 Executive of the Year by Pro Football Weekly, the Professional Football Writers of America (PFWA), FoxSports.com and CBS Sportsline.com. And in 2006 in addition to his selection as Forbes top NFL general manager, the magazine ranked Smith fourth overall among his counterparts in the four major professional sports leagues in the United States and Canada (NFL, NBA, NHL and MLB).

Smith has made his mark through the NFL Draft, selecting at least one player each year that has gone on to earn a selection to the Pro Bowl during his career. The most recent addition to this list is Antonio Cromartie, Smith's top pick in the 2006 NFL Draft who led the NFL and set a team record with 10 interceptions in 2007. Others earning the same distinction include safety Hanik Milligan, who was selected in the sixth round in 2003 and went to the Pro Bowl as a special teams performer in 2006; center Nick Hardwick and kicker Nate Kaeding, who were both selected in the third round in 2004 and played in the 2007 allstar game; linebacker Shawne Merriman, a first-round pick in 2005 who played in the 2006-08 Pro Bowls. and tackle Marcus McNeill, a second-round pick in 2006 who was originally selected as an alternate, but ended up being added to the roster for the 2007 and '08 all-star games. Additionally, punter Mike Scifres, drafted in the fifth round in 2003, has been a Pro-Bowl alternate the last four seasons.

Prior to assuming the general manager's role in San Diego, Smith spent the previous 27 years moving methodically through the ranks of professional football. He worked as a part-time scout, full-time scout, assistant director of scouting, director of scouting and assistant general manager before being promoted to executive vice president-general manager of the Chargers.

Indianapolis Colts President Bill Polian: "In football, A.J. has been there and done that with everything there is to do in the game, going back to the USFL days. He is a quintessential football man."

Baltimore Ravens G.M. Ozzie Newsome: "A.J. learned from Bill Polian (Buffalo). He learned from George Allen (USFL). He's been around successful people, so he's learned the right way to do things."

Smith began his second tenure with the Chargers Jan. 18, 2001 as assistant general manager and director of pro personnel. His duties included monitoring NFL transactions, evaluating pro talent, and handling tryouts and free agent contracts.

Smith has worked in pro football since 1977, including three years in the United States Football League in the early 1980s. He spent 14 seasons

(1987-2000) with the Buffalo Bills, joining the team as an area scout in 1987 before being named assistant director of college scouting in 1989. In 1993, Smith became director of pro personnel.

During his tenure in Buffalo, which are referred to as the "Glory Years" in Bills history, Smith worked closely with Hall of Fame coach Marv Levy as the team's assistant director of college scouting. And during that time, Buffalo made appearances in Super Bowls XXV, XXVI and XXVII. Smith was promoted to director of pro personnel prior to the Bills' appearance in Super Bowl XXXVIII.

Smith served as the Chargers pro personnel director from 1985-86. He also held scouting positions with the USFL's Chicago Blitz (1982-83) and Pittsburgh Maulers (1984). He began his NFL career in 1977 as a volunteer part-time scout for the New York Giants under the direction of Jim Trimble and moved on to become a part-time scout for the New England Patriots (1978-1980) and Houston Oilers (1981).

Smith made his start in football as an assistant coach at Cranston West High School in Cranston, Rhode Island from 1971-76. He was the head coach of the Rhode Island Kings of the Eastern Football League in 1976 and an assistant coach at the University of Rhode Island in 1978.

Smith is a graduate of Bishop Hendricken High School in Warwick, Rhode Island. He was a standout on the football and track teams and was inducted into the school's hall of fame in 2003. Smith earned a degree in health and physical education from Kentucky Wesleyan College in 1971. In June 2005, Smith returned to his alma mater for the dedication and presentation of a plaque in his honor, which hangs in the A.J. Smith Weight Room inside the Woodward Health and Recreation Center.

Smith played semi-pro football as a wide receiver with the Attleboro (Mass.) Kings of the Eastern Football League from 1972-74 and had a tryout with the Washington Redskins in 1974. He was inducted into the American Football Association's Minor/Semi-pro Football Hall of Fame in 1990. Smith also taught health and physical education in the Providence (R.I.) junior high school system from 1971-1985.

Smith and his wife, Susan, reside in Sorrento Valley. Smith, who is of Irish descent, was honored by the Irish Congress of Southern California with an invitation to serve as the Grand Marshal for San Diego's 28th Annual St. Patrick's Day Parade in March.

The Smiths have two children, a daughter, Andrea, and a son, Kyle.

Andrea graduated cum laude from Cortland State in New York with a degree in sports management. She was an honorable mention All-America volleyball player for the Red Dragons, who was also named Most Valuable Player of the State University New York Athletic Conference (SUNYAC), team MVP and team captain. Andrea now lives in Los Angeles and is an account manager of premium seating services for AEG, Staples Center and NOKIA Theatre L.A. Live.



Kyle had an outstanding football career at Youngstown State. He was a wide receiver and punt returner who set a school record with a reception in 30 consecutive games. Kyle left the Youngstown, Ohio campus ranked ninth in school history with 101 career catches; 11th with 1,536 receiving yards, and third with 56 punt returns and 377 punt return yards.

As a senior, Kyle was the Penguins' Most Valuable Player and a team captain. Following his senior season, he was invited to play in the 2006 Hula Bowl

All-Star Game

Since leaving YSU, Kyle has been pursuing a professional career. He spent time with the Minnesota Vikings (2006) and Tampa Bay Buccaneers (2007). In 2007, the Buccaneers allocated him to NFL Europa where he played for the Berlin Thunder. He was released by the Buccaneers before the regular season and is currently on the practice squad for the Arena Football Leaque's Arizona Rattlers.

### A.J. Smith's Experience

1971-76	_	Assistant Coach, Cranston West High School
1976	_	Head Coach, Rhode Island Kings (EFL)
1977	_	Part-Time Scout, New York Giants
1978	_	Assistant Coach, University of Rhode Island
1978-80	_	Part-Time Scout, New England Patriots
1981	_	Part-Time Scout, Houston Oilers
1982-83	_	Scout, Chicago Blitz (USFL)
1984	_	Scout, Pittsburgh Maulers (USFL)
1985-86	_	Pro Personnel Director, San Diego Chargers
1987-88	_	Area Scout, Buffalo Bills
1989-92	_	Assistant Director of College Scouting, Buffalo Bills
1993-00	_	Director of Pro Personnel, Buffalo Bills
2001-02	_	Assistant General Manager—Director of Pro Personnel,
	1976 1977 1978 1978-80 1981 1982-83 1984 1985-86 1987-88 1989-92 1993-00	1976 — 1977 — 1978 — 1978-80 — 1981 — 1982-83 — 1984 — 1985-86 — 1987-88 — 1989-92 — 1993-00 —



2003-08

### **ED McGUIRE**

Executive Vice President—General Manager, San Diego Chargers

Executive Vice President of Football Operations— Assistant General Manager 21st NFL Season, 11th with Chargers

Ed McGuire was promoted to executive vice president of football operations in 2007. In 2008, he added the role of assistant general manager.

It has been a steady ascent for McGuire, who joined the Chargers in 1998 as coordinator of football operations. McGuire is in charge of all football operations for the Chargers. He oversees player contract negotiations as well as the day-to-day business and administrative operations of the scouting department, coaching department, equipment and video departments, training staff, and strength and conditioning staff.

One of McGuire's key roles involves serving as the chief negotiator for all player contracts. The Chargers have made a concerted effort to re-sign their own players and McGuire has played an integral role in the process. Since A.J. Smith was promoted to General Manager in 2003, the Chargers have worked 31 new deals with their own players. Not counting the Bolts' 2008 rookie class, the Chargers have 13 players under contract through the 2009 season, 16 signed through 2010, six more through 2011 and five through 2012.

One of McGuire's personal career milestones was

in 2004, when he negotiated an eight-year contract extension for 2006 NFL MVP and two-time reigning NFL rushing champion, LaDainian Tomlinson. At the time, LT's deal was the largest contract ever signed by a running back in NFL history.

San Diego Chargers

McGuire served as the Senior Manager of Labor Operations for the NFL's Management Council from 1996-98. Prior to that, he was the league's Manager of Player Personnel from 1991-96. He originally joined the NFL in 1987 as a Player Personnel Analyst. Before coming to the NFL, McGuire worked in the personnel department for the United States Football League from 1984-86.

During his tenure in the league office, McGuire became a leading expert on the NFL's salary cap and Collective Bargaining Agreement, created in 1993 between the NFL and the NFL Players' Association.

Born in Riverhead, New York, McGuire graduated with a degree in athletic administration in 1984 from St. John's University in Jamaica, New York. He played football and baseball at Riverhead High School.

McGuire and his wife, Jane, have two children, son Kevin and daughter Shannon, and reside in Rancho Bernardo.



### Ed McGuire's Experience

1304-00		riayer reisoriner Assistant, Ornited States i Ootball League
1987-91	_	Player Personnel Analyst, National Football League
1991-96	_	Manager of Player Personnel, National Football League
1996-98	_	Senior Manager of Labor Operations, National Football League
1998-00	_	Coordinator of Football Operations, San Diego Chargers
2000-06	_	Vice President of Football Operations, San Diego Chargers

Playor Porconnol Assistant | Inited States Football League

2007 — Executive Vice President of Football Operations, San Diego Chargers

2008 — Executive Vice President of Football Operations—Assistant General Manager, San Diego Chargers





February 19, 2007 marked a new chapter in Chargers football when President Dean Spanos introduced Norv Turner as the new head coach of the San Diego Chargers.

In 2007, Turner became only the sixth head coach in NFL history to lead his team to a Championship Game in his first season at the helm. During the regular season, Turner won 11 games for the first time in his coaching career, leading the Chargers to an 11-5 mark. He joined Bobby Ross (1992) as the only coaches in team history to win the AFC West in their first seasons. Turner also became the first Chargers coach since Ross (1994) to win a postseason game. He was 2-1 in the '07 postseason to improve his career playoff record to 3-2. Following the Chargers' Divisional Playoff win over the Colts, Turner was named Coach of the Week by Sports Illustrated.com's Peter King.

Turner delivered one of the best coaching performances of his career in October when he led the Bolts to a 35-10 win over the Houston Texans at the conclusion of the week that wildfires devastated San Diego and forced the team to flee to Arizona for a three-day midweek sabbatical to practice. Following that game, Turner was named Motorola NFL Coach of the Week by voters on NFL.com. Earlier in the season, he was tabbed as the Genius of the Week by USA Today.com following the Chargers' 41-3 dismantling of Denver Oct. 7 at Invesco Field that halted a three-game losing streak.

LaDainian Tomlinson put it best when asked to describe Turner's demeanor during the Chargers' up-and-down season. "He never changed. He never blinked at times when he was getting criticized for different things that were going on. He never made us feel like he wasn't confident in what he could do and what this team could do."

En route to winning the AFC West in 2007, the Chargers defeated all three of their division opponents away from home. It was the first time that

happened since 1994 when the Chargers beat the Raiders, Broncos, Chiefs and Seattle Seahawks away from home.

Among the Chargers' achievements in 2007 under Turner:

- Tomlinson won the NFL's rushing title and scored a league-leading 15 rushing touchdowns.
- The Chargers rushed for 2,039 yards and ranked seventh in the NFL in rushing offense.
- The Chargers went 5-0 in December.
- The Chargers scored 412 points in the regular season, their fourth-straight year (2004-07) of scoring at least 400 points. It's the longest stretch of 400-point seasons in team history.
- The Chargers were the NFL's second-highest scoring team in the first quarter (119) and its third-highest scoring in the first half (235).
- In the first quarter of home games during the regular season, the Chargers outscored their opponents 81-0, becoming only the second team in the NFL since 1982 (Tampa Bay, 2001) to hold its opponents scoreless at home in the first quarter. The 81-point scoring disparity in the first quarter at home was the largest in NFL history.
- During the regular season, the Chargers led the entire NFL in touchdowns (nine) and total scoring drives (11) on their first offensive possession of the third quarter. That trend continued in the playoffs as the Chargers scored on their first possession of the third quarter in all three of the team's playoff contests.

When Tomlinson won the NFL's rushing title in 2007, he became the third different running back to win an NFL crown in Turner's 17 seasons as a head coach and/or offensive coordinator. Tomlinson joined Dallas' Emmitt Smith (1991-93) and Miami's Ricky Williams (2002) among Turner's rushing champions.

Known as an offensive mastermind, Turner was the Chargers' offensive coordinator in 2001 and installed the same offense that the team currently runs.

A two-time Super Bowl Champion as the offensive



coordinator for the Dallas Cowboys, Turner spent the 2006 season as the offensive coordinator in San Francisco, where he was credited with the development of 49ers' quarterback Alex Smith. Under Turner's guidance, Smith posted a passer rating of 74.8 and he passed for 2,890 yards and 16 touchdowns while completing 58 percent of his attempts. As a rookie in 2005 prior to Turner's arrival, Smith passed for just 875 yards, throwing only one touchdown pass and 11 interceptions for a rating of only 40.8. Smith's 34-point increase in his passer rating from his rookie season to the next is the greatest in NFL history, bettering the previous mark of 33.6 points by Bert Jones of the Baltimore Colts from his rookie season of 1973 to 74.

Turner also breathed life into the 49ers' running game as second-year back Frank Gore had a breakout season. Gore was selected to play in the Pro Bowl after leading the NFC and ranking third in the NFL with 1,695 yards. He scored eight touchdowns and averaged 5.4 yards per carry, highest among the league's top 20 rushers.

During Turner's first season with the Chargers as offensive coordinator in 2001, he was credited with improving San Diego's offensive ranking 17 spots as the Bolts climbed from 28th to 11th in total offense. The 2001 season was Tomlinson's first in the NFL and he finished the year as the runner-up for the Associated Press Offensive Rookie of the Year Award. LT led all NFL rookies with 1,236 yards rushing, 10 touchdowns and 59 catches. With Turner calling the offensive plays, the Chargers finished the 2001 season with a 3,000-yard passer (Doug Flutie), 1,000-yard rusher (Tomlinson), and 1,000-yard receiver (Curtis Conway) for only the second time in team history.

Turner's 23 years of coaching experience include 10 as a head coach — seven for the Washington Redskins (1994-2000) and two with the Oakland Raiders (2004-05). He spent 13 seasons as an NFL assistant coach, including seven as an offensive coordinator with the Dallas Cowboys (1991-93), Chargers (2001), Miami Dolphins (2002-03) and 49ers (2006).

Turner began his NFL coaching career as an assistant with the Los Angeles Rams in 1985. He coached wide receivers from 1985-86 before adding the responsibility of the team's tight ends from 1987-1990. In Los Angeles, Turner tutored under Offensive Coordinator Ernie Zampese, a disciple of the "Air Coryell" offense. Zampese taught Turner the ins and outs of the offensive system made famous by former San Diego Chargers Head Coach Don Coryell.

Turner blossomed into one of the NFL's top offensive coaches during his three seasons in Dallas. Serving under head coach Jimmy Johnson, the Cowboys won back-to-back Super Bowls (XXVII and XXVIII) following the 1992 and '93 seasons. Turner worked with three Hall of Famers in Dallas: Smith, quarter-back Troy Aikman and wide receiver Michael Irvin.

Turner almost single-handedly resurrected Aikman's career in Dallas. In the two seasons before his arrival.

Aikman threw 20 touchdown passes while being intercepted a whopping 36 times. In his first season in Turner's offense. Aikman posted the first positive touchdown-to-interception ratio of his career and led the Cowboys to the NFC Divisional Playoff round. Then in 1992, his second year under Turner, Aikman passed for a career-high 3,445 yards with 23 touchdowns and 14 interceptions in leading Dallas to a 13-3 record and its first NFC East title since 1985. Aikman directed the Cowboys to three-straight postseason wins and was named the Most Valuable Player in Dallas' 52-17 Super Bowl XXVII win over the Buffalo Bills. The following year, Aikman completed a franchise-record 69.1 percent of his passes, while passing for 3,100 yards with 15 TDs and only six INTs en route to leading the Cowboys to a second-consecutive Super Bowl win over the Bills. When Aikman was enshrined in the Hall of Fame in 2006, he asked Turner to be his presenter.

In addition to Aikman's success, Smith led the NFL in rushing all three years under Turner, and twice, tight end Jay Novacek led all NFL tight ends in receiving.

Catapulting off his success in Dallas, Turner was named the head coach of the Washington Redskins in 1994. It was his first-ever head coaching assignment. He ended up spending seven years in Washington, leading the Redskins to four winning seasons, including a 10-6 NFC East championship season in 1999, their first division title since 1991. Turner's '99 squad beat Detroit in an NFC Wild Card Playoff game before falling to Tampa Bay in the divisional playoff round. Turner finished his career with a record 49-59-1 in Washington. He was released by the Redskins in 2000 with three games remaining and the team owning a 7-6 mark.

During his tenure in Washington, Turner was a mentor to two Pro Bowl quarterbacks. In 1996, Gus Frerotte became an all-star after passing for 3,453 yards and 12 touchdowns while leading the Skins to a 9-7 record. In 1999, Brad Johnson earned a Pro Bowl nod after passing for 4,005 yards, just the second 4,000-yard season in club history. Johnson led the NFC in passing yards and threw 24 touchdown passes while leading the 'Skins to an NFC East title. Trent Green, who also played for Turner in Washington in 1998, passed for 3,441 yards that season, giving Norv three different 3,000-yard passers in a four-vear stretch.

After spending the 2001 season with the Chargers, Turner spent two seasons (2002-03) as the assistant head coach and offensive coordinator in Miami. The Dolphins went 9-7 in 2002 and 10-6 in 2003 with Turner calling the plays. Ricky Williams rushed for a combined 3,225 yards and 25 touchdowns in those two seasons for the Dolphins. He posted the two highest single-season rushing totals in team history, winning the NFL's rushing title with 1,853 yards in 2002 and then going for 1,372 yards in 2003.

Turner brought plenty of offensive firepower to the Bay Area during his two years (2004-05) as the



head coach of the Chargers' biggest rival, the Raiders. In 2004, Kerry Collins passed for 3,495 yards and 21 touchdowns, while leading receiver Jerry Porter just missed out on a 1,000-yard season as he caught 64 balls for 998 yards and nine scores. In 2005 though, Collins was part of a unique trio as he, Randy Moss and LaMont Jordan accounted for 3,000 yards passing, 1,000 yards receiving and 1,000 yards rushing. Collins passed for 3,759 yards and 20 TDs, while Moss led the team with 1,005 yards and eight touchdowns, and Jordan rushed for a team-high 1,025 yards and nine scores. Porter just missed out again on a 1,000-yard season, as he accumulated 942 yards and five scores while leading the team with 76 catches.

Turner was born in the Bay Area suburb of Martinez, California, the same city that produced baseball legend Joe DiMaggio. He grew up the middle of five children, all of whom were raised by his mother, Vicky, a single parent. Vicky battled multiple sclerosis, spending the latter years of her life in a wheelchair before her passing in 1989. Vicky steered her sons into sports. Norv's vounger brother. Ron. followed in his footsteps, excelling on the collegiate gridiron before entering the coaching profession. Ron is now the offensive coordinator for the Chicago Bears. Like his father and uncle, Norv's eldest son, Scott, has also joined the coaching ranks. A former high school coach in Virginia, Scott accepted a position in 2008 as a graduate assistant for the offense on Dave Wannstedt's staff at the University of Pittsburgh.

In his own playing days, Norv was a quarterback and safety as at Alhambra High School in Martinez. He landed a scholarship to the University of Oregon and earned three varsity letters (1972-74) as quarterback for the Ducks. He spent two of his three seasons in Eugene playing behind former Charger and NFL Hall of Fame QB Dan Fouts. Two of the assistant

coaches on Oregon's staff included future NFL coaches John Robinson and George Siefert. In a precursor to the rest of his career, Turner graduated from Oregon in 1975 and spent the following season as a graduate assistant with the Ducks.

In 1976. Turner moved on to the University of Southern California where he spent the next nine seasons as the Trojans' wide receivers coach (1976-79), defensive backs coach (1980), quarterbacks coach (1981-83) and offensive coordinator (1984). In 1980. he tutored what is regarded by many as one of the finest defensive backfields in college football history. It included safeties Ronnie Lott and Dennis Smith both of whom went on to become NFL first-round draft choices (1981). Also playing in that backfield was Tennessee Titans Head Coach Jeff Fisher, who was selected in the seventh round of the '81 draft. During Turner's nine-year tenure at USC, the Trojans played in four Rose Bowls, winning all four. One of those was a win over Michigan after the 1978 season that capped a 12-1 season and gave Southern Cal the national championship.

Turner and his wife, Nancy, have three children — Scott, Stephanie and Drew. Stephanie is an actress living in Los Angeles and Drew is a freshman at the University of San Diego.

### **EXECUTIVE STAFF**



MARGIE SMITH Assistant to the Head Coach



REGIS ELLER Football Administrative Assistant



STEVE GERA Coaches Assistant/ Football Analyst

### Norv Turner's Coaching Experience

1075

19/0	_	Graduate Assistant, University of Oregon
1976-79	_	Wide Receivers, University of Southern California
1980	_	Defensive Backs, University of Southern California
1981-83	_	Quarterbacks, University of Southern California
1984	_	Offensive Coordinator, University of Southern California
1985-86	_	Wide Receivers, Los Angeles Rams
1987-90	_	Wide Receivers and Tight Ends, Los Angeles Rams
1991-93	_	Offensive Coordinator, Dallas Cowboys
1994-00	_	Head Coach, Washington Redskins
2001	_	Offensive Coordinator, San Diego Chargers
2002-03	_	Offensive Coordinator, Miami Dolphins
2004-05	_	Head Coach, Oakland Raiders
2006	_	Offensive Coordinator, San Francisco 49ers
2007-08	_	Head Coach, San Diego Chargers

Graduato Assistant University of Oregon

### Norv Turner's Regular-Season Record as an NFL Head Coach

Team	Div. Finish	W	L	T	Pct.
Washington	Fifth	3	13	0	.188
Washington	Third	6	10	0	.375
Washington	Third	9	7	0	.563
Washington	Second	8	7	1	.531
Washington	Fourth	6	10	0	.375
Washington	First	10	6	0	.625
	Washington Washington Washington Washington Washington	TeamDiv. FinishWashingtonFifthWashingtonThirdWashingtonThirdWashingtonSecondWashingtonFourth	TeamDiv. FinishWWashingtonFifth3WashingtonThird6WashingtonThird9WashingtonSecond8WashingtonFourth6	TeamDiv. FinishWLWashingtonFifth313WashingtonThird610WashingtonThird97WashingtonSecond87WashingtonFourth610	TeamDiv. FinishWLTWashingtonFifth3130WashingtonThird6100WashingtonThird970WashingtonSecond871WashingtonFourth6100

	M
,	,

2000	Washington*	Third	7	6	Ω	.538		
2004	Oakland	Fourth	Ś	11	0	.313		
2005	Oakland	Fourth	4	12	0	.250		
2007	San Diego	First	11	5	Ō	.688		
Career R	ecord		69	87	1	.443		
Record v	v/ Washington		49	59	1	.454		
	v/ Oakland		9	23	0	.281		
Record v	v/ San Diego		11	5	0	.688		
*Turner v	*Turner was replaced in Washington after 13 games in 2000							
Norv Turn	er's Postseason R	ecord as an NF	L Head Coa	ch				
Year	Team		W	L	T	Pct.		
1999	Washington		1	1	0	.500		
2007	San Diego		2	1	0	.667		
Career R	ecord	3	2	0	.600			

### **ASSISTANT COACHES**



CLARENCE SHELMON Offensive Coordinator 18th NFL Season 7th with Chargers

After spending 16 seasons solidifying his reputation as one of the NFL's top running backs coaches, Clarence Shelmon was promoted to offensive coordinator in 2007. In his first season manning this new post, the Chargers won the AFC West and advanced to their first AFC Championship Game since 1994. Even with his new position, Shelmon still has a tremendous hand in the Chargers' run game. Once again in 2007, the Chargers rubbed elbows with the NFL's rushing elite, racking up 2,039 yards to rank seventh in the league. It was the Chargers' sixth-consecutive 2,000-yard season. That's the longest active streak of 2,000-yard seasons in the NFL and Shelmon has had a hand in each of them.

LaDainian Tomlinson, who last year won his second consecutive NFL rushing title, and former fullback Lorenzo Neal both were selected to the Pro Bowl following the 2007 season. It was Tomlinson's fourthstraight Pro Bowl and Neal's third. In 17 seasons as both a running backs coach and now offensive coordinator, Shelmon has sent a total of 12 backs to the Pro Bowl. Tomlinson has played in five career Pro Bowls and all five have come under Shelmon's watch.

In 2006, his last season as running backs coach, Shelmon had a front row seat to witness history as Tomlinson was named the NFL's Most Valuable Player and Offensive Player of the Year. The Chargers set a team record by rushing for 2,578 yards and Tomlinson won his first league rushing title with 1,815 yards. He also set NFL records for rushing touchdowns (28), total touchdowns (31) and points in a season (186), while racking up 2,323 total yards from scrimmage, the

sixth-most in a season in NFL history.

Shelmon has several unique coaching techniques specifically geared toward running backs, including a ball-control drill that involves running to three different cones with a football attached to a giant bungee cord.

Prior to his arrival in San Diego, Shelmon spent four seasons (1998-2001) as the running backs coach for the Dallas Cowboys where he worked with Emmitt Smith, the NFL's all-time leading rusher and a future Hall of Famer. Smith played in Pro Bowls following the 1998 and '99 seasons. Under Shelmon's tutelage, Smith accumulated 4,953 yards and in 2002 became the NFL's all-time leading rusher, moving past the legendary Walter Payton. Smith rushed for 1,000 yards or more in each of his four seasons under Shelmon.

Shelmon was the running backs coach for the Seattle Seahawks from 1992-97. During that time, the Seahawks finished among the NFL's top five in rushing four out of six seasons. Shelmon helped running back Chris Warren, the Seahawks' all-time leading rusher, become a four-time 1,000-yard rusher (1992-95) and earn three trips to the Pro Bowl.

Shelmon began his NFL coaching career in 1991 as the running backs coach for the Los Angeles Rams.

He made the jump to the NFL coaching ranks after spending four seasons as an assistant coach at the University of Southern California. During Shelmon's tenure the Trojans made three consecutive Rose Bowl appearances, including a victory over Michigan in 1990.

Shelmon was born in Bossier City, Louisiana. He graduated from Airline High School and played collegiately at the University of Houston. He lettered twice as a running back. Shelmon graduated from Houston with a bachelor's degree in education. He also attended Long Island University where he worked toward a master's degree in guidance and counseling.

In 1999 Shelmon and his wife, Nancy, created a scholarship fund in memory of his mother, Ruby Shelmon. The fund helps pay for the college education of two high school seniors from his hometown.



### Clarence Shelmon's Coaching Experience

 1975-76
 —
 Graduate Assistant, University of Houston

 1978-1980
 —
 Running Backs and Tight Ends, Army

 1981-83
 —
 Running Backs, Indiana University

1984-86 — Running Backs, University of Arizona 1987-88 — Running Backs, University of Southern California

1989-90 — Running Game Coordinator, University of Southern California

 1991
 —
 Running Backs, Los Angeles Rams

 1992-97
 —
 Running Backs, Seattle Seahawks

 1998-01
 —
 Running Backs, Dallas Cowboys

 2002-06
 —
 Running Backs, San Diego Chargers

 2007-08
 —
 Offensive Coordinator, San Diego Chargers



**TED COTTRELL Defensive Coordinator**24th NFL Season
2nd with Chargers

On the same day that the Chargers hired Norv Turner as the team's new head coach, Turner hired his first assistant when he tabbed veteran NFL defensive coach Ted Cottrell to take over as the Chargers' defensive coordinator.

Cottrell has logged 23 seasons in the NFL as a defensive coordinator, assistant head coach, linebackers coach and defensive line coach. He's a proven teacher and leader of winning defenses whose background includes a strong foundation in the 3-4 attacking-style defense that allowed the Chargers to rank fifth the NFL in sacks in 2007. During his career as a defensive coordinator, eight players who have played under Cottrell have recorded seasons with 10-or-more sacks, including Shawne Merriman in 2007, and 13 different players have been selected to play in a total of 17 Pro Bowls, including Merriman, Jamal Williams and Antonio Cromartie in '07.

Cottrell's first season in San Diego was an overwhelming success. The Chargers led the NFL in turnover margin (+24) during the regular season, marking the first time since 1993 that they led the league in that category. The takeaway trend continued in the playoffs where the Chargers' +4 turnover margin ranked second to the Super Bowl Champion New York Giants.

During the regular season, the Bolts led the NFL in takeaways (48) and interceptions (30). It was the first time a Chargers team ever led the NFL in either category. The Bolts' 30 picks were the team's most since 1969. The Chargers scored 128 pts off turnovers in the regular season, second-most in the NFL. San Diego's 48 takeaways in 2007 were the most in the NFL since Baltimore had 49 in 2000. The Bolts' stellar defensive play carried on into the postseason where the Chargers again led the NFL in takeaways (eight) and interceptions (six).

Thanks in part to their prowess in forcing turnovers, San Diego's defense led the NFL in opponent passer rating (70.0) during the regular season. It was the first

time the Chargers ever led the NFL in that category. In the playoffs, the Chargers' 76.7 opponent passer rating was fourth-best among the 12 playoff teams.

With Cottrell at the helm of the defense, the Chargers became only the second team in the league since 1982 (Tampa Bay, 2001) to hold its opponents scoreless at home in the first quarter. The Chargers outscored their opponents 81-0 in the first quarter at Qualcomm Stadium, the largest scoring disparity in the first quarter at home in NFL history. It surpassed the previous mark of 79 points, which was set back in 1991 by the Buffalo All-Americans (83-6). Another mark the Chargers set at home was allowing only 10 total touchdowns (rushing and receiving) the entire season, tied with Pittsburgh for the fewest in the league.

Overall during the regular season, the Chargers allowed the NFL's fourth-fewest points (tie) in the first quarter (47) and the third-fewest in the first half (131).

Demonstrating his ability to make key halftime adjustments, Cottrell's defensive unit ended their opponents' first drive of the third quarter with a punt or a turnover 12 times in 16 games, which tied with Miami for the second-highest total in the NFL. That trend continued in the playoffs with the Chargers recording two interceptions and a punt on their opponents opening drives of the third quarter.

Some of Cottrell's most successful seasons came during his six-year run in Buffalo from 1995-00. The Bills posted a 55-41 record, won three AFC East titles and made four trips to the playoffs. In 1995, his first season back in Buffalo, linebacker Bryce Paup led the league with 17.5 sacks and was named the NFL's Defensive Player of the Year.

During Cottrell's three seasons as defensive coordinator (1998-00), Buffalo finished no worse than sixth in the league in total defense. They ranked sixth in 1998 and third in 2000. In 1999, the Bills led the league in total defense, allowing just 252.8 yards per game.

In 2001, Cottrell left Western New York and headed east to join the New York Jets as assistant head coach and defensive coordinator. Although the Jets operated out of the "Tampa 2" 4-3 scheme favored by Head Coach Herman Edwards, New York finished Cottrell's first season ranked second in the league with 39 takeaways and earned a Wild Card playoff berth. A year later in 2002, the Jets started the season 1-4, but their opportunistic defense sparked a turnaround that saw New York return to the playoffs.



In his last coaching stop before coming to San Diego, Cottrell spent two seasons (2004-05) as the defensive coordinator for the Minnesota Vikings. In '05, the Vikings finished fifth in the NFL in takeaways and earned a postseason berth, defeating the Green Bay Packers in a Wild Card contest.

During a year away from coaching in 2006, Cottrell worked at the National Football League offices in New York.

Cottrell enjoyed a four-year professional playing career. He was a seventh-round draft pick of the Atlanta Falcons in 1969 and spent two seasons

playing linebacker in Atlanta. He concluded his playing career with a two-year stint with the Canadian Football League's Winnipeg Blue Bombers.

After his playing career ended, Cottrell spent eight years coaching at Rutgers University. In 1981, he landed his first NFL job when Marv Levy hired him to coach linebackers for the Kansas City Chiefs. Cottrell was born in Chester, Pennsylvania. He starred at Delaware Valley College from 1965–68. Ted is married (Kathleen). His son T.J. is a former tight end who went to training camp with the Chargers as a free agent in 2007.

### Ted Cottrell's Coaching Experience

1973-79 – Defensive Line, Rutgers University
1980 – Defensive Coordinator, Rutgers University
1981-82 – Linebackers, Kansas City Chiefs

1983 – Defensive Coordinator, Rutgers University
1984-85 – Defensive Line, New Jersey Generals (USFL)
1986-89 – Defensive Line, Buffalo Bills

1990-93 — Defensive Line, Arizona Cardinals 1994 — Linebackers, Arizona Cardinals 1995-97 — Linebackers, Buffalo Bills 1998-00 — Defensive Coordinator, Buffalo Bills

2001-03 — Assistant Head Coach and Defensive Coordinator, New York Jets

2004-05 — Defensive Coordinator, Minnesota Vikings 2007-08 — Defensive Coordinator, San Diego Chargers



CLANCY BARONE
Tight Ends
5th NFL Season
2nd with Chargers

Clancy Barone had a very good first season as the Chargers' tight ends coach in 2007. His star pupil, Antonio Gates, was the team's leading receiver and earned another Pro Bowl nod. Gates' nine touchdown catches not only led the Chargers, but were the second-most among all NFL tight ends, while his 75 catches and 984 yards ranked fourth.

Barone arrived in San Diego from Atlanta where he was the tight ends coach from 2005-06 and the assistant offensive line coach in 2004. In Atlanta, Barone tutored another Pro Bowl tight end, Alge Crumpler, who was the Falcons' leading receiver both seasons working with Barone. In those two seasons, Crumpler combined to catch 121 passes for 1,657 yards and 13 touchdowns.

Barone has 22 years of coaching experience, including 17 at the collegiate level. During his college coaching career, 27 offensive lineman who played for him signed NFL contracts. Barone coached five Outland Award semifinalists and three Rimington Award semifinalists.

With Barone serving as the assistant head coach and offensive coordinator at Texas State University in 2003, the Bobcats ranked seventh in the nation in total offense and set 11 school offensive records.

Barone spent three years (2000-02) as the offensive coordinator and offensive line coach at the University of Houston and in 2002 he was named Offensive Line Coach of the Year by the National Offensive Line Coaches Association (NOLCA). The Cougars ranked fifth in the nation in rushing that year and set 17 offensive school records.

Barone was born in San Andreas, California and attended Red Bluff (Calif.) High School, where he was a four-sport star. He went on to play offensive line at the University of Nevada and Sacramento State. Clancy and his wife, Rosie, have three children: Gianna, Stefano and Isabella.

### Clancy Barone's Coaching Experience

1987-90 — Offensive Line, America Rivers College 1991-92 — Offensive Line, Sacramento State

1993 — Assistant Offensive Line, Texas A&M University 1994-96 — Offensive Line, Eastern Illinois University

1997-99 — Offensive Line and Offensive Coordinator, University of Wyoming
2000-02 — Offensive Line and Offensive Coordinator, University of Houston
2003 — Assistant Head Coach and Offensive Coordinator, Texas State University

2004 — Offensive Line, Atlanta Falcons 2005-06 — Tight Ends, Atlanta Falcons

2005-06 — Tight Ends, Atlanta Falcons 2007-08 — Tight Ends, San Diego Chargers





BILL BRADLEY Secondary 17th NFL Season 2nd with Chargers

Bill Bradley, a former NFL All-Pro and ball-hawking safety for the Philadelphia Eagles, is back for his second season as the Chargers' secondary coach. The results of his first campaign will be hard to top.

Under Bradley, the Chargers led the NFL in interceptions (30) during the regular season for the first time in team history. The Bolts also led the league in picks during the playoffs with six. The Bolts' 30 interceptions in the regular season were the most by a San Diego defense in 38 years (1969). The Chargers also led the NFL in total takeaways (48) and turnover margin (+24). Where the Chargers' defense was most impressive however was early in the third quarter. Demonstrating their ability to make key halftime adjustments, the Chargers' four interceptions on their opponents' first drive of the third quarter were also a league-high. That trend continued in the playoffs with the Chargers intercepting their opponents on the first drive of the third quarter in both the Divisional Playoffs and the AFC Championship Game.

Thanks in part to their prowess in forcing turnovers, the Bolts' defense also led the NFL in opponent passer rating (70.0) during the regular season. It was the first time the Chargers ever led the NFL in that category. In the playoffs, the Chargers' 76.7 opponent passer rating was fourth-best among the 12 playoff teams.

Bradley's last NFL posts before joining the Chargers were with the Buffalo Bills (1998-00) and New York Jets (2001-03). He was the defensive backs coach for both teams and in Buffalo and New York, he worked on the same staff as the Chargers' current defensive coordinator, Ted Cottrell.

In Buffalo, Bradley's secondary led the NFL in pass defense in 1999 and ranked fourth in 2000. Buffalo made the playoffs following the 1998 and '99 seasons. During two of Bradley's three seasons in New York, the Jets ranked in the NFL's top 10 in pass defense, finishing seventh in 2001 and 10th in 2003.

The Jets made the playoffs as a Wild Card team in 2001 and won AFC East in 2002. In 2003, the Jets' defense held the Indianapolis Colts scoreless in a 41-0 AFC Wild Card victory.

Bradley left the NFL after the 2003 season to return to his native Texas and serve as the defensive coordinator at Baylor University. In 2005, Baylor ranked 13th in the nation in pass efficiency and allowed the fewest total yards, rushing yards and points per game by a Bears' squad since 1995.

A native of Palestine, Texas, Bradley was a high school All-America guarterback and defensive back who led his team to the 1965 state title. He went on to a standout collegiate career as a quarterback. defensive back and punter/holder at the University of Texas, serving as a tri-captain as a senior on the Longhorns' 1968 team that finished the season 9-1-1. That '68 team captured a share of the Southwest Conference championship and beat Tennessee in the Cotton Bowl, 36-13. The Longhorns finished the year ranked third in the final AP poll and fifth in the season-ending UPI poll. In his final regular season game against arch-rival Texas A&M, Bradley set a school single-game record with four interceptions in the Longhorns' 35-14 win over the Aggies, a mark that stands as the best-ever by a SWC performer.

Selected in the third round of the 1969 NFL Draft by the Eagles as a punter/player, Bradley went on to earn three All-Pro awards (1971-73) at free safety. In addition to punting, he also saw time as the Eagles' kick returner. Bradley, who led the NFL in interceptions in both 1971 (11) and 1972 (nine), became the first player ever to lead the league in interceptions in consecutive seasons, a feat that has been matched just one time since. Bradley still holds the team record for career interception return yards (536). He also set Philadelphia's single-season marks for interceptions (11) and return yards (249) in 1971. Bradley shares the Eagles' all-time interception record (34) with Eric Allen.

Bradley played in a total of 114 NFL games, spending the 1969-76 seasons with the Eagles and the 1977 campaign with both the Minnesota Vikings and St. Louis Cardinals.

Bradley is a member of the Texas High School, the University of Texas and the Philadelphia Eagles Halls of Fame. He and his wife, Susan, have two children: Matthew and Carissa.

## **Bill Bradley's Coaching Experience**1983 — Defensive Backs.

1983 — Defensive Backs, San Antonio Gunslingers (USFL)
1984 — Secondary, San Antonio Gunslingers (USFL)
1985 — Secondary, Memphis Showboats (USFL)
1987 — Assistant Coach, University of Texas
1988-90 — Defensive Backs, Calgary Stampeders (CFL)
1991-92 — Defensive Backs, San Antonio Riders (WLAF)
1994 — Defensive Coordinator and Secondary Secondary

1994 – Defensive Coordinator and Secondary, Sacramento Gold Miners (CFL)
 1995 – Defensive Coordinator and Secondary, San Antonio Texans (CFL)

1996-97 — Defensive Coordinator, Toronto Argonauts (CFL)

1998-00 — Defensive Backs, Buffalo Bills 2001-03 — Defensive Backs, New York Jets 2004-06 — Defensive Coordinator, Baylor University 2007-08 — Secondary, San Diego Chargers



STEVE CROSBY Special Teams 31st NFL Season 7th with Chargers

Steve Crosby's troops had yet another memorable season in 2007.

Kassim Osgood, a fearless cover man, was selected to his second-straight Pro Bowl. It marked the third year in a row that one of Crosby's coverage specialists earned an all-star invitation.

Punter Mike Scifres was named as a first-alternate to the Pro Bowl for the third time in the last four years after averaging a career-high 46.1 yards per punt. It was the second-highest season average in team history. His 39.6-yard net punting average was the NFL's third best, while his 36 punts inside the 20 were the league's second-best. Due to the combination of Scifres' leg and the Bolts' outstanding coverage units, the Chargers only allowed 29 punts to be returned, the seventh-fewest in the NFL.

Also earning Pro Bowl alternate honors was Darren Sproles, a second-alternate who was the NFL's fifth-leading kickoff returner and its seventh leading punt returner. In the Chargers nationally televised Nov. 11 game against Indianapolis, Sproles became only the ninth player in NFL history to return a punt and a kickoff for a touchdown in the same game.

Long snapper David Binn, who earned his first Pro Bowl nod in 2006, followed it up with another flawless season and kicker Nate Kaeding, who also garnered his first all-star nod in '06, went 24 of 27 on field goal tries to rank fifth in the league in conversion percentage. Rookie linebacker Brandon Siler led the team in special teams tackles and his 23-yard return of a fumbled kickoff Week 5 at Denver gave the Chargers a 14-0 early lead and helped pave the way for an important 41-3 win at Invesco Field that put the brakes on a three-game losing streak.

Following the 2007 season, Crosby was named Special Teams Coach of the Year by Professional

Kicking Services, Inc., an independent organization that arranges NFL free agent tryouts for punters and kickers.

Crosby has spent 30 years in the NFL, including three seasons as a player, four as a scout and 23 as a coach. He is among a rare breed of NFL coaches, ranking among the few who can claim to have spent time as a coordinator at multiple positions. Crosby's resume includes stints as both an offensive and special teams coordinator. Another such coach is Bill Belichick, whom Crosby coached with in Cleveland. Belichick has been both a defensive and special teams coordinator himself during his NFL coaching career.

Crosby began his career in professional football as a running back with the New York Giants during the 1974-76 seasons. Following his retirement, he joined the Miami Dolphins, serving as a scout, as well as a special teams and linebackers coach. Crosby was part of the staff that guided Miami to the Super Bowl in 1983.

Crosby also coached for the Atlanta Falcons, New England Patriots, and Cleveland Browns. He is the last NFL position coach to have two running backs rush for more than 1,000 yards in the same season. Earnest Byner and Kevin Mack both surpassed the 1,000-yard mark for Cleveland in 1985.

Crosby was an All-America running back at Fort Hays State in Hays, Kansas. He was twice named to the NAIA All-America team and he was a three-time all-conference performer before being selected by the Giants in the 17th round of the 1974 NFL Draft. Crosby earned Bachelor's and Master's degrees in physical education from Fort Hays State.

Crosby was born in Great Bend, Kansas and attended Pawnee Rock High School. He and his wife, Lisa, have three children: sons Matthew and Jeffrey and daughter Lauren. Matthew is one of the top players on the Baylor University Men's Golf Team. He is also Chief Justice of the University's Student Supreme Court, the first student-athlete in school history to serve on the court. Matt is a political science major, who is also studying Russian. Jeff is currently studying at Palomar College and will attend North Texas University in the fall. Lauren is completing her freshman year at San Pasqual High School and is a member of the school's cheerleading team.

### Steve Crosby's Coaching Experience

1977-78 — Scout, Miami Dolphins

1979-82 — Special Teams and Linebackers, Miami Dolphins 1983-84 — Running Backs and Quarterbacks, Atlanta Falcons

1985 — Running Backs, Cleveland Browns 1986 — Quarterbacks, Atlanta Falcons 1987-89 — Running Backs, Atlanta Falcons

1990 – Special Teams and Tight Ends, New England Patriots

1991-93 — Running Backs, Cleveland Browns

1994 – Offensive Coordinator, Running Backs, Cleveland Browns
 1995 – Offensive Coordinator, Quarterbacks, Cleveland Browns

1996-97 — Scout, Philadelphia Eagles

1998-01 — Offensive Coordinator, Wide Receivers, Vanderbilt University

2002-08 — Special Teams, San Diego Chargers





JOHN "JACK" HENRY Offensive Line 15th NFL Season 4th with Chargers

The Chargers' offensive line is in good hands with Jack Henry leading the group. A veteran coach with 14 NFL seasons under his belt, he and fellow offensive line coach Hal Hunter have developed one of the finest groups in the league today. In 2007, that unit featured a pair of Pro Bowlers in guard Kris Dielman and tackle Marcus McNeill. Henry also helped groom second-year tackle Jeromey Clary into a starter as Clary entered the starting-five for the last five games of the regular season and the playoffs and the Chargers went 7-1 with him in the lineup.

The Bolts' starting line, featuring guard Mike Goff and center Nick Hardwick along with Dielman, McNeill and Clary finished the season with a flurry, giving up only five sacks in the last three games of the regular season and the three playoff games. In 13 of 19 games last season, including playoffs, the Chargers gave up zero or one sacks and their total of 24 sacks allowed. tied for eighth-fewest in the league.

The offensive line also had a big hand in the Chargers rushing for more than 2,000 yards for the sixth straight season and the last two with Henry overseeing the unit. Among the three 200-yard games the Chargers rushed for in 2007, the high-point was a 274-yard rushing day against Detroit on Dec. 16, which was the second-highest single game rushing performance in team history.

A native of Houston, Pennsylvania, just 20 miles outside of Pittsburgh, Henry's first NFL job came with the Steelers under Hall of Fame coach Chuck Noll. Henry coached an offensive line which featured center Dermontti Dawson, who played 13 seasons for the Steelers and was a seven-time Pro Bowl selection.

In 1993, Henry moved across town to coach the line for the University of Pittsburgh before Bobby Ross hired him to coach the Chargers' offensive line in 1996. When Ross and his entire staff were let go following the '96 season, Henry latched on with the Detroit Lions. In 1997, his first season in Detroit, Barry Sanders ran for 2,053 yards and the team ranked second in the NFL in rushing offense. A future star on that offensive line was guard Jeff Hartings, who would go on to become a two-time Pro Bowler as a center and a four-time first alternate.

In 2000. Henry moved south to coach the offensive line in New Orleans. Each of Henry's five years in "The Big Easy," the Saints boasted a 1,000-yard rusher with Ricky Williams reaching the mark in 2001-02 and Deuce McAllister from 2002-04. McAllister became the first back in Saints history to record threestraight 1,000-yard seasons. Among the offense's highlights during Henry's tenure in New Orleans was a 2.000-vard season in 2003 during which McAllister recorded nine straight 100-yard games. Also that season. LeCharles Bentley became the first Saints guard voted to the Pro Bowl since 1987, but he was forced to skip the game due to a knee injury. In 2004, Henry helped guide Bentley's transformation from guard to center and Bentley was voted as an alternate for the Pro Bowl. A year later, Bentley finally got his longdeserved chance to play in Hawaii, starting at center for the NFC in the 2006 Pro Bowl.

Henry played linebacker at Penn State from 1964-65. He transferred to Indiana University, Pa. and played guard for the Indians from 1967-68. Henry was the captain of the school's famed 1968 Boardwalk Bowl Championship team and graduated in 1969. He returned to his alma mater in 1986, serving as assistant director of athletics, associate head football coach and offensive coordinator. In 1997, he was inducted into the school's athletic hall of fame.

Henry and his wife, Carol, have two children: Chad and Jacqueline. Chad is an area scout for the Detroit Lions.

## John "Jack" Henry's Coaching Experience

1970 — Freshman Offensive Line, West Virginia University

1973 — Offensive Line and Wrestling Coach, Edinboro University

1974 — Offensive Line, University of Louisville

1975-76 — Offensive Coordinator and Offensive Line, Millersville University, Pa.

1977 — Offensive Line, Southern Illinois University

1978-79 – Offensive Line, West Virginia University

1980 – Offensive Coordinator and Offensive Line, Appalachian State University

1981-85 – Offensive Coordinator and Offensive Line, Wake Forest University
 1986-89 – Associate Head Coach and Offensive Coordinator, Indiana University, Pa.

1990-91 — Offensive Line, Pittsburgh Steelers

1993-95 — Offensive Line, University of Pittsburgh 1996 — Offensive Line, San Diego Chargers

1997-99 — Offensive Line, San Diego Chargers

Offensive Line, Detroit Lions

2000-04 — Offensive Line, New Orleans Saints
2005 — Associate Head Coach and Running Game Coordinator, New Orleans Saints

2006-08 — Offensive Line, San Diego Chargers



HAL HUNTER Offensive Line 3rd NFL Season 3rd with Chargers

Hal Hunter has played a key role in helping to develop one of the finest offensive lines in the NFL today. For the last two seasons he has worked side by side with veteran offensive line coach Jack Henry. In 2007, their unit featured a pair of Pro Bowlers in guard Kris Dielman and tackle Marcus McNeill. Hunter also helped groom second-year tackle Jeromey Clary into a starter as Clary entered the starting-five for the last five games of the regular season and the playoffs and the Chargers went 7-1 with him in the lineup.

The Bolts' starting line, featuring guard Mike Goff and center Nick Hardwick along with Dielman, McNeill and Clary finished the season with a flurry, giving up only five sacks in the last three games of the regular season and the three playoff games. In 13 of 19 games last season, including playoffs, the Chargers gave up zero or one sacks and their total of 24 sacks allowed, tied for eighth-fewest in the league.

The offensive line also had a big hand in the Chargers rushing for more than 2,000 yards for the sixth straight season and the last two with Hunter overseeing the unit. Among the three 200-yard games the Chargers rushed for in 2007, the high-point was a 274-yard rushing day against Detroit on Dec. 16, which was the second-highest single game rushing performance in team history.

Hunter arrived in San Diego with a wealth of

experience as a college assistant coach. His last coaching job was at the University of North Carolina where for two years (2003-04), the Tar Heels' averaged more than 150 rushing yards per game. In 2004, UNC averaged 176.3 yards per game and received an invitation to play in the Continental Tires Bowl.

When Hunter was the offensive coordinator at Indiana (2000-01), the Hoosiers ranked in the top 20 nationally in total offense. He helped tutor quarterback Antwaan Randle El, a former Big Ten Player of the Year and first-team All-America who went on to become a second-round pick of the Pittsburgh Steelers. In Hunter's first season in Bloomington, the Hoosiers ranked seventh in the nation in rushing offense and 12th in total offense. The following year they ranked fourth in rushing and 19th in total offense.

Hunter spent five seasons as an assistant coach at LSU (1995-99) and he was elevated to assistant head coach for his final season in Baton Rouge. At the end of that '99 season, Hunter was named interim head coach for one game after Gerry DiNardo was fired by the school and he led the Tigers to a 35-10 win over rival Arkansas. One of Hunter's star pupils at LSU was offensive lineman Alan Faneca, who went on to become a first-round pick of the Steelers in 1998.

Hunter was born in Canonsburg, Pennsylvania and he was a standout football player and wrestler at Belle Vernon (Pa.) High School. He went on to become a Dean's List student at Northwestern, graduating with a 3.6 GPA while earning a degree in communications. He also played linebacker for the Wildcats in 1978, but a neck injury ended his playing career prematurely. Following the injury, he stayed on with the team, working with the defensive line and serving as a strength coach.

Hunter and his wife, Tracy, have two sons: Hal IV and Andrew.

### Hal Hunter's Coaching Experience

1982 – Outside Linebackers and Strength Coach, William & Mary
 1983-84 – Offensive Line, University of Pittsburgh

1985 Offensive Line, Columbia University 1986 Offensive Line, Indiana University, Pa. 1987-90 Offensive Line, University of Akron 1991-93 Tackles and Tight Ends, Vanderbilt University 1994 Offensive Line, Vanderbilt University 1995-98 Offensive Line, Louisiana State University 1999 Assistant Head Coach, Louisiana State University 2000-01 Offensive Coordinator, Indiana University

2002-05 — Offensive Line, University of North Carolina 2006 — Assistant Offensive Line, San Diego Chargers 2007-08 — Offensive Line, San Diego Chargers



CHARLIE JOINER Wide Receivers 40th NFL Season 17th with Chargers

Charlie Joiner, the San Diego Chargers' all-time leading receiver and a member of the Pro Football

Hall of Fame, returns to the Bolts' sidelines to serve as the team's wide receivers coach. This is Joiner's 40th season in professional football, including 18 seasons as a player and 22 as a coach.

In San Diego, he'll work with a deep and talented receiving corps that includes veterans Chris Chambers, Vincent Jackson and Eric Parker, along with Buster Davis and Legedu Naanee, both chosen in the 2007 NFL Draft.

Joiner played a total of 18 seasons in the AFL and NFL with the Houston Oilers (1969-72), Cincinnati



Bengals (1972-75) and Chargers (1976-86). He was drafted by Houston in the fourth round of the 1969 NFL Draft as a defensive back and he retired on Jan. 12, 1987 as the NFL's all-time leading receiver with 750 career catches. He was inducted into the Pro Football Hall of Fame in 1996. Joiner's final career totals included 12,146 yards and 65 TDs. At the time of his retirement, Joiner's 239 career games played were the most-ever by an NFL wide receiver.

Joiner played 11 seasons in San Diego (1976-86) and finished his career as the team's all-time leader with 586 career catches. A three-time Pro Bowl choice following the 1976, '79 & '80 seasons, Joiner was inducted into the Chargers Hall of Fame in 1993. His 9,203 receiving yards rank second in team history behind only Lance Alworth and his 47 touchdown catches rank third behind Alworth and Gary Garrison. He was selected as the team's Most Inspirational Player seven times and he was honored by the City of San Diego on "Charlie Joiner Day" in 1984 and '86.

Immediately after his retirement, Joiner was named the Bolts' wide receivers coach. One of his star pupils during his five seasons as WRs coach (1987-91) was Anthony Miller, who had a breakout 1,252-yard, 10-touchdown season in 1989 and earned Pro Bowl selections following the '89 and '90 seasons.

In 1992 Joiner was hired as the wide receivers coach for the Buffalo Bills. He would spend nine seasons (1992-00) in Western New York, working with a pair of the NFL's best receivers in Eric Moulds and Andre Reed. During those eight seasons, the Bills

went to the playoffs six times, won two AFC Championships and played in Super Bowls XXVII and XXVIII. Moulds had two of the most prolific seasons in Bills history, earning Pro Bowl honors following a team-record 1,368-yard season in 1998 and a 1,326-yard season in 2000. During the '00 campaign, he also set a team record with 94 catches. Reed spent 15 seasons in Buffalo (1985-99), the last seven with Joiner. He is the Bills' all-time leader in receptions (941), yards (13,095) and touchdown catches (86). Reed was selected to three Pro Bowl teams under Joiner's tutelage (1992-94), but did not play in the game following the '93 season due to injury.

Joiner's most recent coaching stop was with the Kansas City Chiefs, spending seven seasons (2001-07) as their wide receivers coach. In 2007 Joiner oversaw the development of rookie Dwayne Bowe, who was the NFL's leading rookie receiver with 70 catches, 995 yards and five touchdown catches. Bowe averaged an impressive 14.2 yards per catch during his rookie season. Bowe and Buster Davis were college teammates at LSU and fellow first-round draft picks in 2007. Joiner's stable of wide receivers in Kansas City also included veteran Eddie Kennison, another LSU grad who racked up back-to-back 1,000-yard seasons in 2004 and '05.

A native of Many, Louisiana, Joiner was a four-year letterman at Grambling State University (1965-68). In 1990, he was inducted into the Louisiana Hall of Fame. Joiner is married, Dianne, and has two children, Jynaya and Kori.

### Charlie Joiner's Coaching Experience

1987-91 — Wide Receivers, San Diego Chargers 1992-00 — Wide Receivers, Buffalo Bills 2001-07 — Wide Receivers, Kansas City Chiefs 2008 — Wide Receivers, San Diego Chargers



WAYNE NUNNELY Defensive Line 14th NFL Season 12th with Chargers

Simply put, Wayne Nunnely is one of the best defensive line coaches in the NFL. He's also one of the longest tenured in Chargers history as this season, his 12th in San Diego, will tie him with Joe Madro and Jackie Simpson for the second-most seasons as Bolts assistant. Only Earnel Durden (13 seasons) coached here longer and only Durden, Madro and Nunnely coached in San Diego without interruption. Nunnely has been on the sideline for 176 consecutive regular-season games since joining the Bolts in 1997.

Nunnely's prized lineman is defensive tackle Jamal Williams, a three-time Pro Bowler (2005-07) who is regarded by many as the finest defensive tackle in the game today. Williams excels at stuffing the run and pressuring the pocket. Another of Nunnely's star

pupils, Igor Olshansky, had a career year in 2007, setting career highs and leading the defensive line with 69 tackles, 3.5 sacks and three forced fumbles.

Year-in and year-out, the Chargers are among the NFL's best teams at stopping the run. With Nunnely on board, the Chargers have ranked in the NFL's top 10 in both rushing yards allowed per game and rushing yards allowed per carry in seven out of the past 11 seasons. Twice under Nunnely's watch (1998 and 2005), the Chargers led the NFL in run defense. In 1998, the Chargers allowed a team-record 71.3 yards per game and 2.7 yards per carry. The yards per game average was the fifth-lowest in the NFL since the league went to a 16-game schedule in 1978 and the yards per attempts was the lowest average allowed by any team in the league since 1970. The Chargers also ranked first in the NFL in yards per carry in 1999 (3.1) and 2001 (3.3) and in yards per game in 2005 (84.3).

Nunnely's defensive fronts have also left their mark on the team's record book. In his 11 seasons, the Chargers have recorded six of the franchise's 10 best yards per game averages in team history and seven of the top 10 yards per carry averages for a season.

Nunnely's first NFL job was with the New Orleans

Saints. He worked at the Saints training camp in 1994 as part of the NFL's Minority Coaching Fellowship Program and was hired full-time in 1995. In each of his two years in New Orleans, the Saints ranked in the NFL's top five in sacks and sacks per play.

Prior to his ascension to the NFL, Nunnely spent nearly 20 years as a head coach, assistant coach and administrator on the college level. In 1986, he was named head coach at UNLV, a post he manned for four seasons. At the time of his appointment, he was the first African-American head coach on the West Coast and only the fifth in NCAA Division 1-A history. In 1988, he and Cleve Bryant of Ohio University became the first African-American head coaches in

NCAA Division 1-A history to coach against one another, with Nunnely's UNLV squad coming out on top 26-18. In 1990, Nunnely served in the administration at UNLV as the Director of Minority Student Affairs. He had played fullback and lettered in track at UNLV for two seasons (1972-73) and earned a bachelor's degree in physical education in 1975. The school's faculty voted him Most Outstanding Male Physical Educator.

Nunnely was born in Los Angeles, California. He played football and competed in track and field at Monrovia (Calif.) High School. He and his wife Velda have three sons: Steven, Channing and Aaron, and a daughter, Amber.

### Wayne Nunnely's Coaching Experience

_	Assistant Coach, Valley High School, Las Vegas, Nevada
_	Graduate Assistant, University of Nevada-Las Vegas
_	Running Backs, Cal-Poly Pomona
_	Defensive Line, Cal-Poly Pomona
_	Defensive Line, Cal-State Fullerton
_	Running Backs, University of the Pacific
_	Running Backs, University of Nevada-Las Vegas
_	Head Coach, University of Nevada-Las Vegas
_	Running Backs, University of Southern California
_	Defensive Line, University of California-Los Angeles
_	Defensive Line, New Orleans Saints
_	Defensive Line, San Diego Chargers



JOHN PAGANO Outside Linebackers 13th NFL Season 7th with Chargers

With the dynamic duo of Shawne Merriman and Shaun Phillips continuing to dominate on the defensive side of the ball, the outside linebacking corps should have another impressive year under John Pagano.

Last season, Merriman was voted to his third Pro Bowl in as many seasons and the Chargers' outside linebackers combined for 27 of the team's 42 sacks, including a team-leading 12.5 by Merriman and 8.5 by Phillips. Merriman also logged a career-high 96 tackles and led the team with nine tackles for loss.

In 2006, Merriman and Phillips combined sack total (28.5) that outnumbered several teams and as a group, the outside linebackers were responsible for 33.5 of the team's 61 sacks. The Chargers led the NFL in sacks in '06, and their total was the team's highest since 1980. Despite missing four games to suspension, Merriman was selected as a starter for the Pro Bowl and received a host of other postseason honors after setting a career high and leading the league with 17 sacks. His sack total was the second-highest in team history and the most in a season by a Charger since 1992. Phillips, who was in just his first

year as a starter, burst out under Pagano's tutelage, recording career highs with 11.5 sacks and 63 tackles.

In 2005, Pagano oversaw the development of Merriman during his stellar rookie campaign. Merriman was named NFL Defensive Rookie of the Year by the Associated Press after leading the team and all NFL rookies with 10 sacks. He also pitched in with seven tackles for loss, second-most on the team, and 54 tackles. The rookie played a huge hand in the Chargers' 26-17 win over the 13-0 Indianapolis Colts, racking up two sacks and three tackles for loss.

The Chargers' 149 sacks over the last three seasons lead the NFL.  $\,$ 

Before joining the Chargers, Pagano spent six seasons as a defensive assistant with the Indianapolis Colts (1998-01) and New Orleans Saints (1996-97). He coached the secondary and assisted in all areas of defensive preparation.

Pagano was born and raised in Boulder, Colorado where he was an All-State performer in football at Fairview High School. He played linebacker at Mesa State (Colo.) from 1985-88 and graduated with a degree in business marketing. Pagano's older brother, Chuck, was hired in 2008 to coach the secondary for the Baltimore Ravens. Last season, Chuck was the defensive coordinator at the University of North Carolina. John is a part owner of the Mile High Football Camp in Denver, Colorado, which has served the community for the past 32 years. He and wife Kimberly have a son, Jagger.



### John Pagano's Coaching Experience

1989 – Assistant Coach, Mesa Sate College
 1990-91 – Graduate Assistant, University of Nevada-Las Vegas
 1992-93 – Assistant Coach, Overland High School, Aurora, Colorado

1994—Graduate Assistant, Louisiana Tech1995—Graduate Assistant, University of Mississippi1996-97—Defensive Assistant, New Orleans Saints1998-01—Defensive Assistant, Indianapolis Colts

2002-04 — Defensive Assistant-Quality Control, San Diego Chargers 2005-06 — Assistant Linebackers-Quality Control, San Diego Chargers

2007-08 — Outside Linebackers, San Diego Chargers



JOHN RAMSDELL Quarterbacks 14th NFL Season 3rd with Chargers

John Ramsdell's resume reflects excellence in developing young quarterbacks. In 2006, his first year working with Philip Rivers as a starter, he passed for over 3,500 yards and 23 touchdowns as the Chargers went 14-2 and won the AFC West. Rivers was rewarded with a selection to the Pro Bowl. In his second full year as a starter under Ramsdell, Rivers only passed for 3,100 yards and 21 touchdowns, but he led the Chargers to their second-straight AFC West championship and through the playoffs into the AFC Championship Game. In one of the gutsiest performances in NFL history, Rivers played in the AFC Championship Game with a torn ACL in his right knee.

Ramsdell came to the Chargers from St. Louis where he had similar success with Kurt Warner. A two-time NFL Most Valuable Player and three-time Pro Bowler under Ramsdell, Warner took the Rams to two Super Bowls, including a win over Tennessee in Super Bowl XXXIV. Warner's successor, Marc Bulger, also benefited from working with Ramsdell as he passed for a then career-high 3,964 yards and 21 touchdowns in 2004.

Ramsdell spent a total of 11 seasons with the

Rams, serving as quarterbacks coach from 1999-2002 and from 2004-05. He originally joined the team in 1995and spent three seasons as the team's tight ends coach. He also took a one-year hiatus from coaching QBs and coached the team's wide receivers in 2003 with Torry Holt earning a Pro Bowl selection.

As quarterbacks coach, Ramsdell saw the Rams lead the league in passing three straight years (1999-2001). Under his watchful eye, they never ranked any lower than fifth in passing offense, ranking second in 2002, fifth in 2004 and fourth in 2005. In 2005, Bulger finished the year as the league's fifth-leading passer despite missing eight games due to a shoulder injury and in his career under Ramsdell's direction, Bulger recorded three of the top six passing games in team history.

Ramsdell was the only position coach to work with the Rams during each of their first 11 seasons in St. Louis.

Early in his career, Ramsdell logged 19 seasons as a coach on the collegiate level. He spent 12 seasons as an assistant coach at the University of Oregon, during which time the Ducks played in four bowl games, including the 1995 Rose Bowl.

Ramsdell was born in Lafayette, Indiana. He graduated from Manheim Township High School in Lancaster, Pennsylvania and went on to earn a bachelor's degree from Springfield (Mass.) College and a master's degree from San Francisco State. Ramsdell played running back in both high school and college. He and his wife, Brenda, have a son, Christopher, and a daughter, Amy.

### John Ramsdell's Coaching Experience

1976-77—Wide Receivers, San Francisco State University1978—Assistant Secondary, Long Beach State University1979-82—Assistant Coach, University of the Pacific1983-94—Wide Receivers, University of Oregon1995—Offensive Assistant, St. Louis Rams1996—Tight Ends, St. Louis Rams1997-98—H-Backs, St. Louis Rams

1999-02—Quarterbacks, St. Louis Rams2003—Wide Receivers, St. Louis Rams2004-05—Quarterbacks, St. Louis Rams2006-08—Quarterbacks, San Diego Chargers



RON RIVERA Inside Linebackers 21st NFL Season 2nd with Chargers

Ron Rivera's first year coaching the Chargers' inside linebackers produced solid results. In his first year as a starter, Stephen Cooper led the team with a careerhigh 179 tackles during the regular season and he added 38 more in the playoffs. Despite missing two games to injury early in the season, fellow ILB Matt Wilhelm finished second to Cooper with 144 stops for the season. The two players also combined to intercept five passes with Cooper snatching a pair and Wilhelm pulling down three.

Rivera's coaching train pulled into San Diego from Chicago where he coordinated one of the NFL's top defenses from 2004-06. En route to an appearance in Super Bowl XLI, Chicago led the NFL with 44 takeaways in 2006, while finishing fifth in the league in total defense and third in scoring defense. In 2005 the Bears won their first of two consecutive NFC North titles and ranked second in the NFL in total defense. In Chicago, Rivera and the Bears ran the "Tampa 2 Defense," a scheme that relies heavily on zone coverage

The list of Bears defensive players that went to the Pro Bowl under Rivera includes linebackers Brian Urlacher and Lance Briggs, safety Mike Brown, cornerback Nathan Vasher and defensive tackle Tommie Harris

Before becoming a defensive coordinator, Rivera spent five seasons as the linebackers coach under one of the most aggressive defensive coordinators in the NFL, Philadelphia's Jim Johnson. The Eagles advanced to the NFC Championship Game in each of Rivera's

final three seasons in Philly.

Twice during his tenure with the Eagles, the team finished second in the NFL in scoring defense. In 2001, Philadelphia held all 16 of its opponents under 21 points, becoming one of only four teams in NFL history that can make such a claim. Rivera played a key role in the development of linebacker Jeremiah Trotter, a two-time Pro Bowl selection.

Rivera is a former Bears linebacker who spent all nine of his professional seasons in Chicago. During his playing career, which included a Super Bowl Championship in 1985, Rivera was coached by the innovative Buddy Ryan, the architect of the "46 Defense" which involved blitzing on nearly every down.

Following his retirement, Rivera spent four years (1993-96) as a television analyst covering the Bears and college football for WGN-TV and SportsChannel Chicago. In 1997 he went back to the Bears to work as the team's first defensive quality control coach.

A consensus All-America selection at Cal-Berkeley, Rivera finished his collegiate career as the school's all-time leader in sacks (22) and tackles (336). He also set the school record for single-season tackles for loss (26.5 in 1983). Rivera was drafted by Chicago in the second round of the 1984 draft and played 149 games with the Bears

Rivera was born in Fort Ord, California. His father was an officer in the United States Army and the family lived in Germany, Panama, Washington and Maryland before settling in Marina, California. He attended Seaside High School where he was a three-sport athlete, excelling in football, basketball and baseball. As a senior, he was honored with the Golden Helmet Award as the top football player in the Monterey Bay League.

Rivera and his wife, Stephanie, have two children, Christopher and Courtney.

### Ron Rivera's Coaching Experience

1997-98 — Defensive Quality Control, Chicago Bears 1999-03 — Linebackers, Philadelphia Eagles 2004-06 — Defensive Coordinator, Chicago Bears 2007-08 — Inside Linebackers, San Diego Chargers



KEVIN ROSS Assistant Secondary/ Quality Control 19th NFL Season 2nd with Chargers

Kevin Ross' first season as the assistant secondary coach in San Diego was a memorable one. Working alongside Bill Bradley, he and Ross oversaw a Chargers unit that led the NFL in interceptions (30). The Bolts also led the league in picks during the playoffs with six. Their 30 interceptions in the regular season were the

most by a San Diego defense in 38 years (1969) and it marked the first time a Chargers defense ever led the NFL in picks. The Chargers also led the NFL in total takeaways (48), turnover margin (+24) and opponent passer rating (70.0).

Ross played defensive back for 14 seasons (1984-97) and was a two-time Pro Bowl pick. He was drafted by the Kansas City Chiefs in the seventh round of the 1984 NFL Draft and made an immediate impact, racking up a career-high six interceptions en route to earning consensus All-Rookie honors. He played 11 seasons in Kansas City (1984-93 and '97), earning Pro Bowl honors following the 1989 and '90 seasons. Chiefs Head Coach Herman Edwards, who was an assistant when Ross played for the Chiefs, called him



the "toughest" player that he'd ever coached. Ross' career also included two seasons in Atlanta (1994-95) and one with the Chargers. As a Lightning Bolt in 1996, Ross was named the team's Most Inspirational Player and a defensive team captain. He retired from the NFL in 1997, ending his career with 1,142 tackles, 38 interceptions and two touchdowns.

Upon retirement, Ross returned to his native Camden, New Jersey and spent four years coaching high school football, two at Camden High School (1999-00) and two at Woodrow Wilson HS (2001-02).

In 2002, he went to training camp with the Vikings as part of the NFL's Minority Coaching and Administrative Fellowship Program and in 2003 he was hired as Minnesota's assistant secondary coach. In his first season in Minnesota, the Vikings ranked second in the NFL with 28 interceptions. San Diego State alum Brian Russell tied for the NFL lead with nine interceptions and fellow safety Corey Chavous finished third with eight on his way to a Pro Bowl selection. It

was the first time that two Minnesota players recorded at least seven interceptions in the same season and it was the first time since 1998 (Miami) that two players from the same team had as many as eight picks in the same year. In Ross' second season in Minnesota, the Vikings advanced to the NFC Divisional Playoffs and during their Wild Card win over Green Bay, the Vikings intercepted Packers quarterback Brett Favre four times to tie a team playoff record.

Ross was an all-state and all-conference honors linebacker and running back at Paulsboro (N.J.) High School and a four-year letterman at Temple University. He recorded 13 interceptions and 249 tackles during his career with the Owls and he chose Temple despite being recruited to play at Rutgers for Ted Cottrell, who was then the defensive coordinator for the Scarlet Knights.

Ross has three daughters, Celia, Cherrelle and Kassidy, and two sons, Jovair and Kevin, Jr.

### Kevin Ross' Coaching Experience

1999-00 — Assistant Coach, Camden High School

2001-02 — Assistant Coach, Woodrow Wilson High School

2003-05 – Secondary, Minnesota Vikings

2007-08 — Assistant Secondary/Quality Control, San Diego Chargers



**OLLIE WILSON Running Backs** 18th NFL Season 6th with Chargers

A veteran coach with 17 years of NFL coaching experience on his resume, Ollie Wilson returns to San Diego after spending the last six seasons with the Atlanta Falcons (2002-07). Wilson originally coached the Chargers' running backs from 1997-01 and in his final season in San Diego, Wilson tutored rookie running back LaDainian Tomlinson, the runner up for the Associated Press Offensive Rookie of the Year Award. Tomlinson had a monster season, setting team rookie records with 1,236 yards, 10 touchdowns and 1,603 total yards from scrimmage. His scrimmage mark was not only a team rookie record, but it also broke Lance Alworth's 36-year old team record for scrimmage yards.

Wilson began his coaching career at the collegiate level, spending the 1974 season as the wide receivers coach at his alma mater, Springfield (Mass.) College, the 1975-82 seasons as offensive coordinator at Northeastern University and the 1983-90 seasons as the running backs coach at Cal-Berkeley. While coaching in college, he participated in the NFL's Minority Coaching Fellowship Program, spending time working with the coaching staffs of both the Houston Oilers and the Falcons. It helped him land his first full-time NFL coaching gig in 1991 when he was named the running backs coach in Atlanta.

Wilson would spend six seasons (1991-96) with the Falcons during his first stint in Atlanta. He coached three 1,000-yard rushers during that time, including the late Craig "Ironhead" Heyward, who was selected to the Pro Bowl after rushing for 1,083 yards in 1995.

Wilson was hired by the Chargers for the first time in 1997. As a team, the Chargers rushed for more than 1,200 yards in four of his five seasons, including 1,728 yards in 1998 and 1.695 yards in 2001.

Wilson returned to Atlanta after the 2001 season and would spend the next seven seasons coaching the Falcons' running backs. During those seven seasons combined, no team in the NFL rushed for more yards than the Falcons' 13,994. By comparison, the Chargers' 13.157 vards ranked third. The Falcons set several team rushing records under his direction, including single-season rushing yards (2,939 in 2006) and single-season rushing touchdowns (23 in 2002). The Falcons' 2,939 rushing yards in '06 were the ninth-most for a season in NFL history and the most in the league since the Chicago Bears rushed for 2,974 yards in 1984. In 2004, Atlanta rushed for a then team-record 2,672 vards, the third-most single-season vards posted by a team between 1990-04. In a Divisional Playoff game against St. Louis following the '04 season, the Falcons rushed for a team-record (regular season or postseason) 327 yards.

Wilson was born in Worcester, Massachusetts. He played football, basketball, baseball and ran track at Worcester's Doherty High School. He went on to Springfield College where he was an honorable mention All-America wide receiver and earned both bachelor's (physical education) and master's degrees.

Wilson is married to Nadine.

### Ollie Wilson's Coaching Experience

1974 Wide Receivers, Springfield College

1975-82 Offensive Coordinator, Northeastern University 1983-90 Running Backs, University of California-Berkeley

1991-96 Running Backs, Atlanta Falcons 1997-01 Running Backs, San Diego Chargers 2002-07 Running Backs, Atlanta Falcons 2008 Running Backs, San Diego Chargers



JEFF HURD Strength and Conditioning 14th NFL Season 2nd with Chargers

Jeff Hurd, who has 13 years of experience as an NFL strength and conditioning coach, joined the Chargers in the same capacity in 2007. He spent nine seasons with the Kansas City Chiefs (1998-06) and three with the Jacksonville Jaguars (1995-97).

Hurd is member of the National Strength and Conditioning Association and owns 24 years of experience in the health and fitness field.

In his position with the Chargers, Hurd is responsible for overseeing the team's off-season conditioning programs which puts an emphasis on improving strength and cardiovascular endurance, while enhancing speed and flexibility. He also supervises the club's personalized in-season training regiment designed to maintain those off-season gains.


Hurd's previous experience included working as a graduate assistant at his alma mater, Fort Hays State in Hays, Kansas (1984); the head strength coach at Delta State in Cleveland, Mississippi (1985-86); an assistant strength and conditioning coach at Clemson (1986-87); and the head strength coach at Western Michigan (1987-1992).

Hurd was raised in Parker, Arizona and was a two-year baseball letterman at Imperial Valley Junior College in El Centro, California before transferring to Fort Hays State, where he earned two more letters and graduated in 1981 with a degree in physical education. He also received a master's degree in physical education from Fort Hays with an emphasis in exercise physiology in 1984.

Hurd was born in Pomona, California. He and his wife Kathy have three children: Eric, Austin and Audra.

### Jeff Hurd's Coaching Experience

1984 Graduate Assistant, Fort Hays State University 1985-86 Strength and Conditioning, Delta State University 1986-87 Assistant Strength and Conditioning, Clemson University 1987-92 Strength and Conditioning, Western Michigan University 1995-97 Strength and Conditioning, Jacksonville Jaguars 1998-06 Strength and Conditioning, Kansas City Chiefs 2007-08 Strength and Conditioning, San Diego Chargers



VERNON STEPHENS Assistant Strength and Conditioning 4th NFL Season 2nd with Chargers

Assistant strength and conditioning coach Vernon Stephens joined the Chargers after spending four seasons as an assistant speed, strength & conditioning coach at the University of Colorado, where he worked with the football team as well as the men's and women's cross country and track teams and the

men's basketball program. Prior to his tenure with the Buffaloes, Stephens worked for his alma mater, the University of North Florida, where he started the Division II school's strength and conditioning program in 1999. He oversaw all 14 of the University's athletic programs which encompassed 230 student-athletes.

Stephens spent two offseasons with the Jacksonville Jaguars as a strength and conditioning intern in 2002 and 2003.

Stephens is a native of Jacksonville, Florida. He played basketball and ran cross country at Stanton College Prep before graduating from the University of North Florida in 1997 with a bachelor's degree in Health and Exercise Science.

He and his wife, Tali, have a son, Aidan Joseph.

### Vernon Stephens' Coaching Experience

1999-02 Head Strength and Conditioning, University of North Florida

2002-03 Strength and Conditioning Intern, Jacksonville Jaguars 2003-06 Assistant Speed, Strength and Conditioning, University of Colorado

2007-08 Assistant Strength and Conditioning, San Diego Chargers



### PLAYER PERSONNEL



JIMMY RAYE Director of Player Personnel 14th NFL Season 13th with Chargers

In April 2008, Jimmy Raye was elevated to director of player personnel. He will oversee both the professional and college scouting departments. In addition, Raye will assist A.J. Smith and Ed McGuire on all player personnel matters. Raye has worked in the Chargers' personnel department for the past 12 years, spending the last eight as the team's director of college scouting. Raye also spent four years (1996-99) as a scout.

He originally joined the Chargers in 1996 after spending the 1995 season as an offensive assistant-

quality control coach for the Kansas City Chiefs.

Raye's NFL career began in 1991 when he signed a free-agent contract with the Los Angeles Rams. He spent the entire '91 season on the Rams' roster and later attended training camps with the Chargers (1992) and Houston Oilers (1993).

Raye spent the 1994 season as the wide receivers coach for Irvine High School in Irvine, California. He worked briefly for the Amsterdam Admirals of the World League in April 1995.

Raye played wide receiver at San Diego State (1986-90) and earned a degree in public administration. He finished his career tied for eighth on the school's all-time receiving list with 111 catches.

Raye was born in Fayetteville, North Carolina. He earned All-South Coast League honors as a quarterback and defensive back for the Irvine High Vaqueros. He also played basketball and ran track at Irvine. His father, Jimmy Raye II, is the running backs coach for the New York Jets.



JOHN SPANOS Director of College Scouting 13th NFL Season 11th with Chargers

John Spanos was promoted to director of college scouting in April 2008 after spending the previous two years as assistant director. In his new role, Spanos will coordinate the team's scouting efforts in preparation for the annual NFL Draft.

Spanos spent the 2003-05 seasons as a pro and college scout, while also working with Ed McGuire in contracts and managing the salary cap.

Spanos first started working for the Chargers in

1995. While in high school, he worked summers as an assistant in the team's football operations office. From 1998-00 he worked under the direction of Executive Vice President of Football Operations and Assistant General Manager, Ed McGuire, who negotiates contracts and is responsible for managing the team's salary cap.

From 2001-03, Spanos served two stints in the NFL's Management Council office in New York, learning a wide range of league procedures. While in New York, he helped review new player contracts and assisted in the League's salary cap reconciliation process.

He earned a bachelor's of science degree in business from Wake Forest University in 2002.

Spanos was born in Stockton, California. He attended The Bishop's School in La Jolla where he lettered in football, basketball and golf and played on three CIF championship teams. Spanos is single and resides in San Diego.



RANDY MUELLER Senior Executive 23rd NFL Season 1st with Chargers

In April 2008, A.J. Smith added veteran NFL personnel executive Randy Mueller to the Chargers' player personnel staff. Mueller will take on the role of senior executive and he will scout the top player prospects throughout the country and lend his many years of experience to the front office in helping to continue the steady flow of quality players to the Chargers.

Mueller brings 22 years of NFL experience to the Chargers. He most recently served as the general manager of Miami Dolphins, where he spent the 2005-07 seasons.

Previously, Mueller had a two-year stint as the general manager of football operations for the New Orleans Saints. In his first year on the job, New Orleans went 10-6 and notched the first playoff win in franchise history. Following the 2000 season, he was named NFL Executive of the Year by *The Sporting News.* Between stints with the Dolphins and Saints, he spent three years as an analyst at ESPN.

Mueller began his scouting career in Seattle where he held various positions in the Seahawks' personnel department over a 17-year period. In 1983, he joined the club as a pro personnel assistant; was named pro personnel director in 1990, and was promoted to vice president of football operations in 1995.

A native of St. Maries, Idaho, Mueller played quarterback at Linfield College in McMinnville, Oregon. As a senior, he led his club to a NAIA Division II National Championship and was named MVP of the title game.

Randy and his wife, Lori, have a daughter, Riley.



DENNIS ABRAHAM Director of Pro Scouting 13th NFL Season 8th with Chargers

Dennis Abraham was promoted to director of pro scouting in 2006 after spending three seasons as the assistant director. He joined the Chargers in 2001, spending two seasons as a pro scout. Abraham currently coordinates the procurement of players during the NFL free agency period. He is also responsible for the scouting and evaluation of NFL, CFL and Arena Football League players. In 2002, his role was

expanded to include advance scouting of opponents. Prior to joining the Chargers, Abraham spent five years in the personnel department of the Buffalo Bills, where he was responsible for helping to prepare the defensive game analysis for the team's coaches. Abraham also served as the Bills' training camp coordinator from 1998-2000.

Abraham was born in Buffalo, New York. He attended Akron Central High School in Akron, New York, where he competed in football, basketball and baseball. He continued his football career as a center and tackle at Baldwin-Wallace College in Berea, Ohio where he graduated in 1993 with a degree in sports management.

Abraham and wife Amy were married in 2003. They have one son, D.J.



MIKE BIEHL Assistant Director of College Scouting 11th NFL Season 8th with Chargers

Mike Biehl was promoted to assistant director of college scouting in April 2008. Biehl had served as a college scout in San Diego since 2001. Biehl will assist John Spanos in the college scouting department, while

also scouting the Midwest region of the country and other key player assignments.

Biehl joined the Chargers in 2001 after spending three seasons (1998-2000) in the personnel department for the Buffalo Bills.

Biehl was born in Champaign, Illinois. He attended Paxton High School in Paxton, Illinois, where he played baseball and basketball. He graduated from Illinois State University with a bachelor's degree in finance in 1995 and went on to earn his master's degree in sports management in 1997. Mike and his wife, Kim, have a son, Nathan, and a daughter, Kendall, and reside in Tolono. Illinois.



TOM McCONNAUGHEY National Scout 12th NFL Season 11th with Chargers

Tom McConnaughey was named national scout in April 2008. A college scout since 1998 responsible for the West and Southwest, including Texas and California, McConnaughey will now scout top player prospects nationwide.

He joined the Chargers in '98 after spending 1997 as an area scout for National Football Scouting, Inc.

McConnaughey also has 14 years of coaching experience on the high school and collegiate levels. He was the head football coach at Federal Way High School in Federal Way, Washington from 1988-96 and an assistant coach at South Kitsap High School in Port Orchard, Wash. from 1986-87.

McConnaughey's professional playing experience includes two seasons as a starting wide receiver for the New Jersey Generals of the United States Football League. He played the 1983-84 seasons, catching 59

passes for 916 yards and four touchdowns. In '83, he led the Generals with 42 catches for 691 yards. McConnaughey also was invited to NFL training camps with the New Orleans Saints (1981), New York Jets (1982) and Philadelphia Eagles (1984). He caught on with Minnesota in 1985, but ended up spending the season on their "Reserve-Injured" list.

McConnaughey's collegiate career began at Spokane Falls Community College. He had a standout career there as a wide receiver during the 1975 and '76 seasons and would later be inducted into the school's hall of fame, as well as that of the Northwest Athletic Association of Community Colleges.

McConnaughey left Spokane Falls to play at the University of Oregon in 1977 and he completed his eligibility at the University of Central Arkansas from 1978-79. McConnaughey graduated from Central Arkansas with a bachelor's degree in physical education in 1980 and later earned his master's degree in physical education from the school in 1982. He remained at Central Arkansas as a graduate assistant from 1980-82 and then spent one season as an assistant coach at Spokane Falls CC in 1983.

McConnaughey was born in Amarillo, Texas. He and his wife, Sheri, have one son, Donny, and a daughter, Monica, and reside in Federal Way, Wash.





BRYAN COX Pro Scout 5th NFL Season 5th with Chargers

Bryan Cox was promoted within the Chargers' player personnel department when he was named pro scout

on May 1, 2006. Cox joined the Chargers as a scouting intern in 2004 and was elevated to scouting assistant in 2005, working with both pro and college scouting.

Cox was born in San Diego. He attended La Costa Canyon High School where he was named first team All-Avocado League as a defensive back and also played wide receiver. He was elected captain and named the team MVP as a senior. Cox graduated from San Diego State in 2003 with a bachelor's degree in business administration.

Cox is single.



TOM GIBBONS College Scout 17th NFL Season 5th with Chargers

Tom Gibbons joined the Chargers' personnel department June 1, 2004. He is responsible for evaluating college players in the Northeast region of the United States.

Gibbons spent 12 seasons with the Buffalo Bills,

including seven seasons as a college scout (1995-2001) and two seasons as a pro scout (2002-03).

Gibbons joined the Bills as an administrative assistant in the scouting department in 1992 after two years (1990-91) as a graduate assistant at the University of Pittsburgh.

Gibbons is a graduate of Indiana University of Pennsylvania. He was a four-year letterwinner at I.U.P at both linebacker and tight end. After graduation, he joined the Indians' staff as tight ends coach in 1989.

Gibbons was born in Dunkirk, New York. He and his wife, Kristin, have a son, E.J., and reside in Hamburg, New York.



ED LANGSDORF College Scout 9th NFL Season 9th with Chargers

Ed Langsdorf joined the Chargers as a full-time scout prior to the 2000 season. He is responsible for scouting the Northwest region and has been the team's representative to the National Scouting Combine.

Langsdorf spent 20 years as a coach and teacher at Linfield College in McMinnville, Oregon. In 1999, he was the offensive coordinator and quarterbacks coach. In 1998 he coached the quarterbacks after spending the previous two seasons (1996-97) coaching wide

receivers. Langsdorf spent the 1992-95 seasons as Linfield's head coach. During his first 12 seasons (1980-1991) at Linfield, he was the school's wide receivers coach.

Langsdorf was born in Vallejo, California. He attended Glasgow High School in Glasgow, Montana, where he played football, basketball and ran track. He continued his football playing career as a defensive end and tight end at Concordia College in Moorhead, Minnesota and graduated with a degree in history in 1967. He earned a master's degree in physical education from Washington State in 1969 and a doctorate of education in physical education from Arizona State in 1979.

Ed and his wife, Jan, have a son, Danny, a daughter, Lisa, and two grandchildren, Lindy and Jacob. Danny is the offensive coordinator at Oregon State under former Chargers head coach Mike Riley. The Langsdorfs reside in McMinnville, Oregon.



DARRELL MOODY College Scout 7th NFL Season 7th with Chargers

Darrell Moody joined the Chargers as a full-time scout on June 15, 2002. He has 28 years of experience as a college coach. Moody is responsible for evaluating

college players in the Southeast region of the United States.

Moody joined the Chargers from Eastern Randolph High School in Ramseur, North Carolina where he was the offensive coordinator for the 2001 season. During the 1998-00 seasons, Moody was an assistant coach at the University of North Carolina. He coached the wide receivers from 1998-99 and in 2000 became the running backs coach and recruiting coordinator. Moody was also the offensive coordinator at North Carolina from 1988-95. In addition to his duties as offensive coordinator, he was the quarter-



backs coach (1988-89) and running backs coach (1990-95). From 1992-95, the Tar Heels played in four consecutive bowl games.

In between stints at North Carolina, Moody was the offensive coordinator at Clemson in 1996 and the wide receivers coach at his alma mater. North Carolina State, in 1997.

A native of Asheboro, North Carolina, Moody was a guarterback at N.C. State from 1968-70. He earned a degree in economics and a master's degree in vocational education. Moody began his coaching career following graduation, spending the 1971-72 seasons at Asheboro High School. He began his collegiate coaching career as a graduate assistant at N.C. State from 1973-74. In 1975, he was named guarterbacks and running backs coach at Southern Mississippi before returning to N.C. State as defensive backs coach in 1976. From 1977-79. Moody oversaw the Wolfpack's quarterbacks and running backs.

In 1980. Moody was named the running backs coach at Louisiana State, where he remained until 1983. In 1984, he was named the assistant head coach at Appalachian State and from 1985-87, he served as the offensive coordinator and quarterbacks coach at Tulane University.

Moody was born in Asheboro. His wife of 38 years, Martha, passed away last October, two months shy of their 39th wedding anniversary. She is survived by Darrell and the couple's two sons, Chris and Michael, Darrell makes his home in Chapel Hill, N.C.



**PAUL SKANSI** College Scout 18th NFL Season 9th with Chargers

Paul Skansi joined the Chargers as a full-time scout on June 19, 2000.

A former NFL wide receiver, Skansi coached in college prior to joining the Chargers. In 1994 he was an assistant wide receivers coach at his alma mater, the University of Washington. In 1995, he became wide receivers coach at the University of Idaho. In December, 1999 he followed head coach Chris Tormey to the University of Nevada before joining San Diego's staff.

Skansi's NFL career spanned nine seasons. He was drafted by the Pittsburgh Steelers in the fifth round of the 1983 draft. He spent the 1983 season with the Steelers and was released during training camp in 1984. Skansi joined the Seattle Seahawks and played eight years in Seattle, during which he recorded 166 receptions for 1,950 yards and 10 touchdowns. He left Seattle following the 1991 season and ended his playing career in 1992 with the Canadian Football League's Ottawa Rough Riders.

Ās a collegian, Škansi was an all-conference performer and an honorable mention All-America at Washington. He finished his career as the Huskies' all-time leading receiver with 138 receptions for 1,723 yards. He earned a degree in sociology.

Skansi was born in Tacoma, Washington. He and wife Stephanie have two daughters, Taylor and Madison, and reside in Poulsbo, Washington.



**CHRIS HOBBS** Executive Assistant-Player Personnel

In April, immediately following the 2008 NFL Draft, General Manager A.J. Smith promoted Chris Hobbs to Executive Assistant-Player Personnel.

Hobbs' responsibilities include tracking and writing reports on tapes and DVDs of college players that are independently submitted to the scouting department. Additionally, he helps track prospects from the local universities, including San Diego State and the University of San Diego, while also scouting the Heritage Bowl and the Texas vs. the Nation All-Star games. On the professional level, Hobbs studies tapes

of NFL practice squad players and those who compete in the Arena League.

Hobbs was an intern with the Chargers in 2000 and joined the team's scouting department full-time in 2005. He was born in Hollywood, California and attended North Hollywood High School. He graduated from the University of the Pacific in Stockton, Calif. with a degree in sports management.

#### **EXECUTIVE STAFF**





Executive Assistant

FLIZABETH SPATOLA Executive Assistant

# TM

# FOOTBALL STAFF



JAMES COLLINS Head Athletic Trainer 21st NFL Season 13th with Chargers

James Collins was named the Chargers' head athletic trainer Jan. 28. 1999.

He spent three years as the head athletic trainer for the Philadelphia Eagles from 1996-99 after spending the summer of 1995 with the World League's London Monarchs in the same capacity. Collins spent five years (1991-96) as an assistant athletic trainer with the Denver Broncos.

His first athletic training experience in the NFL came with the Chargers when he joined the team as an intern during the 1986 season, shortly after receiving his degree in physical education from San Diego State University. In 1987, Collins was promoted to assistant athletic trainer, a position he held with the team until 1989. During his tenure in San Diego, Collins also served as an orthopedic

technician and surgical assistant for two years with the OASIS Medical Group.

Collins is a member of the National Athletic Trainer's Association and serves on the NFL's injury and safety panel. In 2005, he was named to the NATA's Hall of Fame selection committee. In 2006, Collins was named the AFC's representative for the Professional Football Athletic Trainers Society.

From 1980-84, Collins was an aviation physiology technician in the United States Navy. He attended Morris Brown College in Atlanta, where he played baskethall.

Collins was born in Lothian, Maryland. James and his wife, Patricia, have one son, James T. III.

#### ATHLETIC TRAINING STAFF







WILL ROGERS Assistant Athletic Trainer



BRIAN DUDDY Director of Video Operations 19th NFL Season 19th with Chargers

Brian Duddy is in his 11th season as the Chargers' director of video operations.

His department is responsible for filming and editing practice and game footage for review by the players and coaches using the XOS Digital Editing System.

Duddy has been with the Chargers for 18 seasons. He spent three years (1995-97) as an assistant in the team's video department after spending three

years (1992-94) as a staff assistant. He was a staff assistant for the coaches during the 1994 Super Bowl season. Duddy originally joined the team as a training camp ball boy in 1990.

Duddy was born in San Diego and attended Mira Mesa High School.

#### VIDEO OPERATIONS STAFF



JASON NEGUS Assistant Director of Video Operations



MATT LeVALLEY Video Assistant



ARTHUR HIGHTOWER
Director of Player
Development
4th NFL Season
4th with Chargers

Arthur Hightower joined the Chargers as director of player development in April 2005. He assists players with off-the-field issues and helps prepare them for

life after football. His duties include administering programs in the areas of continuing education, life skills, financial and career education/planning and career internships. He currently serves on the NFL's player development continuing education and financial education committees. In 2007, Hightower received the NFL's Winston-Shell Award for demonstrating commitment and dedication to developing unique and innovative ideas and solutions.

Prior to joining the Chargers, Hightower spent three years as assistant director of professional development at the NCAA headquarters in Indianapolis. He oversaw

# **OWNERSHIP. COACHING & ADMINISTRATION**

the NCAA postgraduate scholarship selection process, the ethnic minority and women's enhancement scholarship programs, the NCAA Leadership Institute for Ethnic Minority Males and the NCAA national office internship program.

He also was an academic counselor for studentathletes at the University of Houston from 2000-01 and at the University of Maine from 1998-99.

Hightower played free safety at Florida A&M University, where he was named Male Scholar Athlete of the Year during his junior season. He graduated from FAMU, magna cum laude with a degree in graphic arts and printing management. Prior to graduation he completed a Wall Street Journal internship in printing production-management.

Hightower earned a master's degree in physical education with a concentration in sports administration from Florida State University in 1998. He worked as an NCAA national office intern from 1997-98. serving in the education services group.

Hightower was born in Fort Lauderdale, Florida and graduated from Brighton High School in Rochester. New York, He and his wife, Tresa, have two daughters. Alexandria and Arielle, and a son, Joshua.



**BOB WICK Equipment Manager** 30th NFL Season 30th with Chargers

Bob Wick became the Chargers' equipment manager prior to the 2000 season.

Wick originally joined the team as a ball boy and equipment department assistant during training camp in 1979. He spent three seasons (1980-82) as an equipment assistant before being named assistant equipment manager in 1983. Wick was an equipment assistant with the San Diego Clippers from 1978-1980.

Wick is also an equipment liaison for the Holiday and Poinsettia Bowls, which are both played in San Diego's Qualcomm Stadium.

\* AFL Championship Game

Wick was born in San Diego. He graduated from Mt. Miguel High School in 1978 and earned an associate degree in business administration from Grossmont College in 1981. He studied finance at San Diego State from 1982-85.

Bob is an avid collector of sports memorabilia. He and his wife, Debbie, have two daughters, Chloe and Courtney, and a son, Robert. Bob is an assistant coach for Chloe's AA minors softball team.

### **EQUIPMENT STAFF**







Equipment Assistant

	Top Ten Offensive Team Performances In Chargers History									
	Yards	Pass	Rush	Opponent	Date	•				
1.	661	501	175	Cincinnati	Dec.	20,	1982			
2.	610	292	318	Boston*	Jan.	5,	1964			
3.	593	426	167	L.A. Raiders	Nov.	10,	1985			
4.	581	370	211	Denver	Oct.	20,	1968			
5.	567	456	111	N.Y. Giants	Oct.	19,	1980			
6.	564	415	149	at Miami+	Jan.	2,	1982			
7.	557	494	63	Seattle	Sept.	15,	1985			
8.	554	325	229	Cincinnati	Sept.	6,	1968			
9.	547	305	242	Buffalo	Dec.	14,	1969			
10.	544	450	94	at San Francisco	Dec.	11,	1982			
	Тор	Ten Defens	sive Team	Performances In Cha	rgers Hist	ory				

	Yards	Pass	Rush	Opponent	Date		
1.	58	56	2	at Öakland (S.F.)	Oct.	22,	1961
2.	99	69	30	Indianapolis	Nov.	1,	1992
3.	106	85	21	Oakland	Sept.	17,	1961
4.	112	80	32	Chicago	Dec.	4,	1978
5.	113	33	80	N.Y. Jets	Dec.	6,	1964
6.	118	29	89	Houston	Sept.	15,	2002
7.	125	129	-4	at Tampa Bay	Sept.	19,	1976
8.	127	118	9	Green Bay	Sept.	24,	1978
9.	128	78	50	at Seattle	Nov.	5,	2000
10.	129	42	87	at Oakland	Sept.	11,	2006

+ AFC Divisional Playoff Game

# TM

#### ADMINISTRATION



JIM STEEG Executive Vice President— Chief Operating Officer

Jim Steeg, the man responsible for turning the Super Bowl into the world's premiere sporting event, was named executive vice president and chief operating officer for the San Diego Chargers on Nov. 15, 2004.

This year he will take the reigns of another worldly sporting event as he oversees the logistics for the Chargers' Oct. 26 game against the New Orleans Saints in London's Wembley Stadium.

Steeg has been instrumental in the team's success away from the field. He has worked diligently to enhance the fan's game-day experience at Qualcomm Stadium. In 2007, the Chargers were given the NFL's most fan-friendly award by FansVoice.com for excellence in stadium ambiance and parking. Steeg also helped the team make a smooth transition to host training camp at Chargers Park. Steeg has helped develop new and stronger relationships with the team's TV and radio partners; initiated a drive to revamp the team's website; helped create and implement the team's 2007 uniform and logo change, and he's watched the team's revenue streams grow through sponsorships and record sales of tickets, club seats and suites.

In addition to overseeing the day-to-day business operations of the front office, he continues to lend his experience to help the team develop a new, Super Bowl-caliber stadium for San Diego. Over the years he has worked with communities across the country developing new stadiums and stadiums to host the Super Bowl.

In his 34 years with the NFL, including 26 in charge of the league's special events department, the Super Bowl grew from a championship football game to a week-long extravaganza that emphasizes the participation and inclusion of the local game-site community at the business, educational and charitable levels.

Steeg was responsible for all aspects of the Super Bowl including stadium build-out and operations; practice-site preparation; pregame and halftime shows; National Anthem performers; team, media, corporate and fan accommodations; corporate hospitality; television broadcasting; telecommunications; transportation; security; logo design; decorations and signage; ticketing; the NFL Commissioner's Party and the Super Bowl Concert Series. He also oversaw the local community Super Bowl Host Committee.

During his Super Bowl tenure, Steeg implemented many of the Super Bowl's signature events. He created the concept of the NFL Experience. This and many of

the other event-related elements that he helped conceptualize have became staples throughout professional and Olympic sports. One such element was the use of Jumbotron video screens within the stadium venue. He also enhanced audio-TV broadcasts throughout the stadium and introduced individual radios featuring the national TV and radio broadcasts at every seat, entertainment plazas throughout the stadium and parking lots, an expansive corporate hospitality village, environmental programs including initiating recycling at stadiums and NFL events, ADA enhancements, children's clothing shops in the stadium, and all-encompassing stadium, hotel and host city decorations. His innovations also include in-stadium promotions, including individual stadium seat cushion giveaways, special pro football trading cards, panoramic cameras, collectibles and unique stadium collection and locker room-only merchandise.

Steeg was the driving force behind the league-sponsored Super Bowl charitable events off the field. These events raised more than \$50 million dollars for the host communities over 20 years and impacted thousands of children, thanks to programs such as the NFL's Youth Education Town (YET) Center, the NFL Youth Football Clinic, the NFL Cheerleading Spirit Clinic, the Super Bowl College Lecture Series, "The Taste of the NFL," Habitat for Humanity's "Super Bowl Blitz," "Gridiron Glamour" and the NFL Charities Golf Classic.

Steeg also launched and championed the Super Bowl Minority and Women-Owned Emerging Business Program in the early 1990s, mandating that, whenever possible, the league and its various vendors and corporate clients work with local minority- and women-owned businesses. It was the first-of-its-kind emerging business program in professional, collegiate and Olympic sports.

Beyond his Super Bowl duties, Steeg, whose title was Senior Vice President, Special Events for the NFL, was in charge of a 26-member department. From 1990-95, he organized the American Bowl Games in Berlin, Germany and Barcelona, Spain, His duties also included the Pro Bowl in Honolulu, the NFL Draft, the NFL's entire postseason schedule, the NFL-Sr. PGA Tour Golf Tournament, NFL owners' and all other League meetings and all of the made-for-TV NFL events. These included "The Quarterback Challenge," "The Ultimate Defender," "The Pro Bowl Skills Challenge" and "The Alumni Beach Challenge." Steeg also planned and executed the closing of Times Square in New York and the Mall in Washington D.C., for the inaugural Kickoff Celebrations in 2002 and 2003, respectively.

Steeg has been closely associated with the Pro Football Hall of Fame in Canton, Ohio throughout his career in professional football. Most recently, he initiated the renovation and modernization process that culminated in the opening of two new galleries in

# **OWNERSHIP, COACHING & ADMINISTRATION**



the spring of 2008. While working at the NFL headquarters in New York, Steeg was the League's chief liaison to the Hall, helping to choreograph all of the enshrinement weekend events. He chaired the NFL's league-wide 75th Anniversary celebration in 1994, which featured the initial wearing of throwback uniforms, and helped organize "Pro Football's Greatest Reunion" in 2000 in which 117 living Hall of Famers returned to Canton. Steeg was among the inaugural class inducted into the Special Events Hall of Fame in 2002

In 2008, Steeg received the Pete Rozelle Award from the New Orleans Touchdown Club and in 2005, he was recognized as the Celebrity of the Year by the Mad Anthonys, a charitable organization of 275 business and professional people in his hometown of Fort Wayne, Indiana.

Steeg is a member of the San Diego Chamber of Commerce Executive Committee and currently serves on the boards of the United Way of San Diego, the Downtown YMCA of San Diego and the San Diego Hall of Champions. He was the co-chairman of the events committee for the 2008 U.S. Open, played in

San Diego at Torrey Pines Golf Course. He has also been a longtime board member of Wake Forest University's Babcock Graduate School of Management, the George B. Young Memorial Scholarship Committee, Hunger Related Events and the NFL Youth Education Towns in Houston, New Orleans and Miami.

Prior to joining the league office in New York in 1979, Steeg was the business manager/controller for the Miami Dolphins from 1975-78.

Born in Boston, Steeg, grew up in Ft. Wayne, Indiana. He received an MBA from Wake Forest University and a bachelor's in political science from Miami University. His wife, Jill, is a senior writer for USA Today. His son, Bryce, 29, is a former college quarterback who graduated from Duke University in 2002. Bryce would continue on to graduate from the London School of Economics in 2003 and Harvard Law School in 2006. He currently works in the law firm of Wilson, Sonsini, Goodrich and Rosati in Palo Alto, California. His daughter, Darcy, 27, is a 2003 graduate of Princeton, who earned a master's of statistics at George Washington University in 2007. Darcy is currently pursuing a P.H.D. in statistics at Cornell University.



JEREMIAH T. MURPHY
Executive Vice President

Jerry Murphy is the top fiscal officer for the San Diego Chargers and the A.G. Spanos organization, including A.G. Spanos Construction, Inc.; A.G. Spanos Management, Inc.; A.G. Spanos Development, Inc.; A.G. Spanos Enterprises, Inc.; A.G. Spanos Realty, Inc.; AGS Financial Corporation; A.G. Spanos Securities Corporation and The Spanos Corporation.

Murphy joined the Spanos organization in 1982 after serving as a senior partner at Bowman and Company, a Stockton certified public accountant firm, where he worked from 1971. He attained the rank of Captain during four years in the U.S. Air Force, 1966-1970. Murphy graduated with a degree in business from Bernard Baruch College in New York City in 1966.

Murphy is a member of the American Institute of CPAs and the California Society of CPAs.

Murphy was born in New York, N.Y. He and his wife, Sandra, have two daughters, Lisa and Tara, and son, Gregory. The Murphys reside in Stockton, California, except for Lisa Murphy Stevenson, who lives in San Diego, and Tara Murphy, who lives in Los Angeles.



JEANNE M. BONK Executive Vice President— Chief Financial Officer

Jeanne Bonk originally joined the Chargers June 10, 1991, as chief financial officer and now oversees the team's day-to-day financial operations as executive vice president and chief financial officer. She is a member of the Chargers' negotiating team for a new stadium in San Diego.

Bonk gained eight years of business and accounting

experience with the international accounting firm of Price Waterhouse from 1983-1991 and was a senior audit manager when she joined the Chargers in 1991.

Bonk graduated with honors from the University of San Diego in 1983 with a degree in business administration/accounting and is a Certified Public Accountant.

Bonk was born in Covina, California, and attended Mater Dei High in Santa Ana. She is a member of the American Institute of CPAs and the California Society of CPAs. She is also a member of the San Diego Humane Society Audit Committee. Bonk serves on the board of directors for the San Diego NFL Youth Education Town, Cathedral Catholic High School and the San Diego International Sports Council.

Jeanne and her husband, Jim, reside in Bonita, California.





MARSHA WELLS Controller

Marsha Wells joined the Chargers on April 22, 1996 after working 16 years for the A.G. Spanos organization. She joined the Spanos organization in 1980 in Las Vegas, Nevada, and relocated to the San Diego office in 1987 where she assumed the duties

of chief financial officer/property management. She obtained three years (1976-79) of public accounting experience with the firm of Peat, Marwick, Mitchell and Co., in Decatur, Illinois.

Wells graduated with a degree in accountancy from Northern Illinois University in 1976 and is a Certified Public Accountant. She obtained a master's degree in business administration from the University of Nevada-Las Vegas, in 1982.

Wells was born in Beardstown, Illinois, and attended Rushville High School in Illinois. Wells is a member of the American Institute of Certified Public Accountants. She is single and resides in Coronado.

#### **ACCOUNTING STAFF**







CHRYSTAL LEE Accounting Manager



SHEILA ASKIN Accounts Payable



LESLEY FISHER Accounts Receivable



STARLENE GANGITANO Payroll/Human Resources

Date			Team	W-L	Score	Temp.	Conditions
Sun.	Jan.	10, 1982	at Cincinnati	L	7-27	-9°	-59 wind-chill*
Sun.	Dec.	10, 1972	at Denver	L	13-38	9°	Mostly sunny
Sun.	Nov.	19, 1978	at Minnesota	W	13-7	15°	Partly cloudy
Sun.	Dec.	19, 2004	at Cleveland	W	21-0	18°	-10 wind-chill
Sun.	Dec.	17, 1989	at Kansas City	W	20-13	18°	Mostly sunny
Sun.	Dec.	27, 1987	at Denver	L	0-24	20°	Blizzard
Sun.	Dec.	16, 1973	at Kansas City	L	6-33	22°	Overcast
Sun.	Jan.	20, 2008	at New England	L	12-21	23°	9° wind-chill
Sun.	Dec.	21, 1975	at Cincinnati	L	17-47	24°	Cloudy
Sun.	Nov.	24, 1996	at Kansas City	W	28-14	25°	-5 wind-chill
Mon.	Dec.	4, 1978	Chicago**	W	40-7	48°	Clear
*NFL	record	**Coldes	t game in San Diego				

# Top Ten Warmest Games

Date			Team	W-L	Score	Temp.	Conditions
Sun.	Sept.	4, 1988	at L.A. Raiders	L	13-24	108°	Hazy
Sun.	Sept.	28, 1997	Baltimore	W	21-17	105°	Sunny
Sun.	Sept.	24, 1978	Green Bay	L	3-24	102°	Sunny
Sun.	Sept.	22, 2002	at Arizona	W	23-15	100°	Sunny
Sat.	Aug.	21, 2004	at Arizona*	W	38-13	99°	Clear
Sun.	Oct.	9, 1994	Kansas City	W	20-6	99°	Sunny
Fri.	Aug.	6, 1976	New England, at Norman, Okla.*	W	26-17	98°	Sunny
Sun.	Sept.	16, 1979	Buffalo	W	27-19	97°	Sunny
Fri.	Aug.	31, 2001	at Arizona*	L	3-16	97°	Partly Cloudy
Sun.	Oct.	4, 1970	at L.A. Rams	L	10-37	97°	Hazy
*Prese	eason						

# **OWNERSHIP, COACHING & ADMINISTRATION**





KEN DERRETT Vice President-Chief Marketing Officer

Ken Derrett joined the Chargers as vice president and chief marketing officer in September 2001.

Derrett is responsible for all marketing and sales functions for the team. Over the last few years, he has helped grow the team's revenue base significantly in the areas of premium seat sales, sponsorships and broadcasting.

Derrett was the senior vice president for global marketing partnerships for the National Basketball Association, a position he assumed in March of 1999. He joined the NBA in 1995 when NBA Canada was established, and he was named managing director of NBA Canada in 1996.

Previously, Derrett was manager, sports and entertainment Properties at Labatt Breweries of Canada from 1988-1995. He managed a variety of sports properties including the NFL, Toronto Blue Jays, Canadian Olympic Association, Hockey Canada, the Canadian Curling Association and the Commonwealth Games. In addition, Derrett managed several strategic relationships for the company including SkyDome, TSN and the Canadian Country Music Association.

Derrett worked for the Canadian Football League from 1978-1988, developing the annual business and operations plan for the Grey Cup Championship.

In San Diego, he serves on the board of directors and the marketing committee for the San Diego Convention & Visitor's Bureau. He also sits on the marketing committee for the 2008 U.S. Open Golf Championship, as well as the partnership council of the American Cancer Society.

Derrett is a native of Winnipeg, Manitoba and received his Bachelor of Commerce in sports administration from Laurentian University in Sudbury, Ontario. This year, he received an honorary doctorate in sports administration from Laurentian University. He and his wife, Denise, have two children, Amy and Trevor. Amy is currently attending UCLA.

#### **EXECUTIVE STAFF**



IFNNIFFR STAKIW Executive Assistant



**DENNIS O'LEARY** Senior Director of Marketing Partnerships

Dennis O'Leary joined the Chargers May 3, 2002. Since his arrival, he has been responsible for the development, sales and management of new and existing strategic partnerships. Through his strengthening of the department, O'Leary has helped set the foundation for the long-term financial stability of the organization.

O'Leary spent two years (2000-02) as director

of partnership marketing for the Denver Broncos. He was the director of team and venue services for Integrated Sports International in Denver from June. 1998 to March 2000

O'Leary also was director of sales for the International Hockey League's Utah Grizzlies from June. 1996-98. He helped the Grizzlies market their home arena. The "E" Center, which would later serve as one of the venues for the 2002 Winter Olympic Games in Salt Lake City. O'Leary began his career in sports as a marketing representative with the Los Angeles Clippers of the NBA from 1993-96.

O'Leary was born in St. Louis, Missouri, He graduated from Indiana in 1990 with a degree in economics. He and wife Kari have daughters, Kaitlyn and Kylie, and son, Ryan,

#### MARKETING STAFF



S. BRANDON WARD Senior Manager Marketing Partnerships & Broadcasting



DOLIG CARNAHAN Corporate Sales Manager



CHRIS LEE Corporate Sales Manager



AMY SCHREIBER Manager. Client Services



FRIN VANDENBERGH Client Services Coordinator



LISA SIMMONS Charger Girls Director





**TODD POULSEN** Senior Director of Ticket Sales & Services

Todd Poulsen was hired by the Chargers Oct. 30, 2003. He is responsible for all aspects of the ticket department, including sales, service and operations.

Poulsen spent 1998-2003 with the NBA's Los Angeles Clippers, including three years as director of

sales. During his time with the Clippers, their staff ranked fifth in the NBA in new season ticket sales and set franchise records in overall group sales revenue. attendance and sellouts.

From 1994-98, Poulsen was an account executive for the Minnesota Timberwolves. He led the department in season ticket sales and overall revenue.

Poulsen was born in Salt Lake City, Utah. He graduated from Utah State University wtih a bachelor's degree in marketing and from the University of Redlands with a master's degree in management. Poulsen and his wife, Marilyn, have two daughters, Morgan and Madeline, and reside in San Diego.

#### **TICKET SALES STAFF**



TOM MILKS Manager, Premium Seating Sales



TRISHA WALTERS Manager, Premium Seating Sales



ALLISON ESCOTT Manager, Suite Services



STEVE PANKOWSKI Account Executive



BRAD STEWART Account Executive



**JOHN HINEK** Director of Business Operations

John Hinek is the director of business operations for the Chargers.

From 2000-04, Hinek also oversaw the stadium operations at Oualcomm Stadium. Hinek spent the previous five years (1995-99) as the team's business manager and he was the team's director of college scouting from 1990-94.

Hinek coordinates the team's travel and is the facilities coordinator for the team's practice complex. He also serves as the Chargers' training camp coordinator, a role he has held since 1978.

He joined the Chargers in 1973 as a ball boy. His father, Frank, was equipment manager of the Oakland Raiders, 1960-62, and brother, Bronco, was the San Francisco 49ers' equipment manager from 1984-1997

Hinek was born in Milwaukee. Wisconsin and grew up in Alameda, California. He attended San Diego State University and graduated with honors in physical education.

John is married to the former Barbara DeBarrows. of Point Loma. They have two daughters, Camille and Jacquelvn.

#### BUSINESS OPERATIONS STAFF



IOHN I FATHERWOOD. GEORGETTE ROGERS **Business Operations** Assistant



Receptionist



CHLICK SANDLISKY Facilities Coordinator



PALII CHAPMAN Head Staff Assistant



TAY TAY MANIOLIIS Staff Assistant

# **OWNERSHIP, COACHING & ADMINISTRATION**



BILL JOHNSTON Director of Public Relations

Bill Johnston is in his 19th season as the director of public relations and his 30th season with the team. He oversees all communications for the team, including media relations, publications and editorial content on the team's website. He also oversaw the organization's community outreach and public affairs from 1990-00.

Johnston joined the Chargers in March 1979, while attending San Diego State University. He earned a degree in journalism in 1981, and was named public relations assistant that year. He served as assistant director of public relations from 1984-87.

Johnston was born in La Mesa, California and attended Helix High School. He is on the board of directors of the Huntington's Disease Society of America, San Diego. While he served as president of the board, the San Diego Chapter was named the national HDSA Chapter of the Year in 2005 and 2007. An avid runner, Johnston has run San Diego Rock 'n' Roll Marathon eight times while raising more than \$500.000 to cure HD.

Bill and his wife, Ramona, have a son, Jared, and daughter, Hayley.

#### **PUBLIC RELATIONS STAFF**



SCOTT YOFFE Assistant Director of Public Relations



JAMAAL LaFRANCE Media Relations Coordinator



JENNIFER ROJAS Corporate Communications Coordinator



JOEL PRICE Manager, Internet Services



CASEY PEARCE Managing Editor— Web Site & Publications



MIKE NOWAK Team Photographer



KIMBERLEY LAYTON
Director of Public Affairs
& Corporate/Community
Relations

Kimberley Layton joined the Chargers June 16, 2000 after serving as the chief of staff for San Diego Mayor Susan Golding since 1998.

Layton works to expand the Chargers' outreach and impact in the San Diego community while enhancing the Chargers' corporate, business, educational and charitable relationships. She oversees the Chargers Community Foundation, which benefits San Diego's youth and education community, while continuing the team's ongoing community outreach efforts.

Layton worked in state and local government for 12 years, first entering the political arena in 1988

working for State Assemblywoman Lucy Killea. She became chief of staff for Killea from 1989-1995. In 1993, Layton took a brief leave of absence and entered the race for the open 3rd District City Council seat. In 1995, Layton was appointed Assistant Director for the Department of Intergovernmental Relations for the City of San Diego and in 1996 she was appointed as Director of the department.

Kimberley is a graduate of San Diego High School. She earned a degree from the University of California at Irvine. Kimberley is married to Farrell Layton.

#### **COMMUNITY RELATIONS STAFF**



JAMES BOURGUIGNON Community Relations Coordinator





DICK LEWIS
Director of Security

Dick Lewis has spent the last 19 years as the San Diego Chargers director of security. In 2007, he also served as the team's director of player outreach, working with the team's players to develop a positive and active role in the community. He helped create and manage special projects in the community relations and player development areas.

Lewis' weekly tradition of taking players and coaches to serve meals to the homeless is one of the programs he helped create. In addition to his work with the homeless, Lewis has taken players to visit

hospitals and helped players become mentors to troubled teens. He also is the lead vocalist in the band "Time Out," a rhythm and blues band featuring members of the team's security staff who are also accompanied by several players. The band entertains at convalescent homes throughout Southern California.

Lewis joined the team in 1989 upon his retirement from the San Diego Police Department. During his years in the SDPD, Lewis was a patrol officer, a member of the department's school task force and an assistant to the Chief of Police for community relations.

From 1955-68, Lewis was a hospital corpman in the United States Navy serving with the Marines. He served two 13-month tours in southeast Asia during the Vietnam War.

Lewis was born in Bay City, Texas. He attended Hilliard High School in Bay City. Lewis earned a bachelor's degree in law and a doctorate degree in law from Cabrillo Pacific University. Lewis resides in Ramona with daughter, Roshaun and grandson, Jeremy.

#### SECURITY STAFF



RITO ARCIAGA Security



NICK JOHNS Security



DICKSON ULA Security



FRANK URIBE Security



SEAN O'CONNOR Director of Stadium/ Game Operations & Special Events

Sean O'Connor will celebrate his 20th anniversary with the Chargers in 2008. He has been the team's director of stadium/game operations and special events since 2005. O'Connor is responsible for all aspects of stadium operations, including parking, security, game presentation, entertainment, BoltVision, audio, scoreboard operations and fan interactive areas. He also produces special events for the team and acts a liaison between the Chargers and the team's concessionaire at Oualcomm Stadium.

His previous positions with the Chargers include director of marketing and events (2001-04), director of event productions and stadium operations (1998-2000), game day and special events manager (1996-98), sky box suites manager (1995-96), ticket marketing manager (1990-95) and ticket sales executive (1989-1990).

With a background in special events, O'Connor has worked in that capacity for the NFL at the last 10 Super Bowls, including Super Bowl XLII in Arizona.

O'Connor was the director of sales (1986-89) and an account executive (1985-86) with the San Diego Sockers of the Major Indoor Soccer League.

O'Connor was born in Buffalo, New York, and attended St. Joseph's Collegiate Institute in Buffalo. He graduated with a degree in business administration from the University of San Diego in 1982. Sean and his wife, Meghann, reside in San Diego with their sons, Liam and Quinn.

#### STADIUM OPERATIONS & EVENTS STAFF



KEVIN DALY Creative Services Manager



TOM CARSON Stadium Operations Manager



ELLEN MEADOR Executive Producer Chargers Television

# **OWNERSHIP, COACHING & ADMINISTRATION**



MICHAEL L. DOUGHERTY Director of Ticket Operations

Michael Dougherty has been the Chargers' director of ticket operations since 1999. He oversees all aspects of the team's ticket office, including season ticket accounts, Club level accounts and single-game ticket sales.

Dougherty is in his 15th season with the Chargers. He began in 1994 as the assistant director of ticket operations. In 1997, he took on the additional responsibilities as the Gold Club ticket manager. From 1991-94, Dougherty worked for the San Diego Padres.

Michael was born in Pasadena, California. He attended Arcadia High School in Arcadia, Calif. He earned a degree in communication from the University of the Pacific in 1988.

Mike and his wife, Shannon, live in La Costa. They have daughters Brittany and Mikaela, and sons Connor and Daniel.

#### **TICKET OPERATIONS STAFF**







BETSY PYLE Ticket Operations Assistant



SHIRLEY ABOYME
Director of Guest Services

In July 2006, Shirley Aboyme returned to the Chargers as director of guest services.

She previously worked for the Chargers January 1997 through September 2002, serving as a suite services manager, executive suites coordinator and an administrative assistant. Since September 2002, Shirley has been the premium seating services manager at the STAPLES Center in Los Angeles.

Shirley attended Mt. Carmel High School in San Diego. She graduated from the University of California-Santa Barbara with a degree in business economics and a minor in sports management. She also earned an MBA from National University. Shirley is single and lives in San Diego.

#### **GUEST SERVICES STAFF**



ERICA HOOPER Guest Services Manager

# **GUEST SERVICES STAFF**



LINDA GANDY Club Seat Services Manager

Sun.

Sun.

Oct. 19. 1980

Oct.

\* AFL Championship

29. 1961



MEKAELA BERRY Club Seat Services Representative



JAMES NAVARRA Guest Services Representative



JOSE VIRGEN Guest Services Representative



JULIE DALFORNO Customer Service Representative

44-7

37-0



JOANNE HERNANDEZ Customer Service Representative

+37

Date				Opponent	Score	Margin
Sat.	Nov.	2,	1963	at New York Jets	53-7	+46
Sun.	Sept.	17,	1961	Oakland	44-0	+44
Sun.	Jan.	5,	1964	Boston*	51-10	+41
Sun.	Dec.	14,	1969	Buffalo	45-6	+39
Sun.	Oct.	7,	2007	at Denver	41-3	+38
Sun.	Nov.	20,	2005	Buffalo	48-10	+38
Sun.	Dec.	22,	1963	Denver	58-20	+38
Sun.	Dec.	16,	2007	Detroit	51-14	+37

New York Giants

Denver

Chargers' 10 Largest Margins of Victory



# SUPPORT STAFF



GEORGE PERNICANO



MSGR. DAN DILLABOUGH Team Chaplain



SHAWN MITCHELL Team Pastor



DR. DAVID CHAO Team Doctor



DR. TAL DAVID Team Doctor



DR. RICHARD GILBERT Team Doctor



DR. JERRY HIZON Team Doctor



DR. CALVIN WONG Team Doctor

### Chargers National TV Night Games (Total Night Games: 29-32, .475; Home Night Games: 22-21, .512)

	(Total Night Games: 29-32, .475; Home Night Games: 22-21, .512)									
Day	Date	Opponent	W-L	Score	Day	Date	Opponent	W-L	Score	
Mon.	10/12/70	Green Bay	L	20-22	Mon.	11/29/93	at Indianapolis	W	31-0	
Mon.	11/15/71	St. Louis	W	20-17	Sun.	12/12/93	Green Bay	L	13-20	
Mon.	11/13/72	Cleveland	L	17-21	Mon.	12/27/93	Miami	W	45-20	
Mon.	12/15/75	N.Y. Jets	W	24-16	Sun.	09/04/94	at Denver	W	37-34	
Mon.	12/04/78	Chicago	W	40-17	Mon.	12/05/94	L.A. Raiders	L	17-24	
Thu.	10/25/79	at Oakland	L	22-45	Sun.	11/05/95	Miami	L	14-24	
Mon.	12/17/79	Denver	W	17-7	Mon.	11/27/95	Oakland	W	12-6	
Sun.	10/26/80	at Dallas	L	31-42	Mon.	10/21/96	Oakland	L	14-23	
Thu.	11/20/80	at Miami	W	OT 27-24	Mon.	11/11/96	Detroit	W	27-21	
Mon.	12/22/80	Pittsburgh	W	26-17	Sun.	12/01/96	New England	L	7-45	
Mon.	09/07/81	at Cleveland	W	44-14	Sun.	12/22/96	Denver	W	16-10	
Mon.	11/16/81	at Seattle	L	23-44	Thu.	10/16/97	at Kansas City	L	3-31	
Mon.	12/21/81	Oakland	W	23-10	Sun.	11/16/97	Oakland	L	13-38	
Mon.	11/22/82	at L.A. Raiders	L	24-28	Sun.	11/30/97	Denver	L	28-38	
Mon.	12/20/82	Cincinnati	W	50-34	Sun.	11/29/98	Denver	L	16-31	
Mon.	09/12/83	at Kansas City	W	17-14	Sun.	10/29/00	Oakland	L	13-15	
Mon.	10/31/83	Washington	L	24-27	Mon.	10/27/03	Miami*	L	10-26	
Thu.	12/01/83	L.A. Raiders	L	10-42	Sat.	01/08/05	N.Y. Jets^	L	OT 17-20	
Mon.	09/24/84	at L.A. Raiders	L	30-33	Sun.	09/25/05	N.Y. Giants	W	45-23	
Mon.	10/29/84	Seattle	L	0-24	Mon.	10/10/05	Pittsburgh	L	22-24	
Mon.	12/03/84	Chicago	W	20-7	Sun.	12/04/05	Oakland	W	34-10	
Mon.	10/28/85	at L.A. Raiders	L	21-34	Mon.	09/11/06	at Oakland	W	27-0	
Sun.	12/08/85	Pittsburgh	W	54-44	Sun.	10/08/06	Pittsburgh	W	23-13	
Mon.	10/06/86	at Seattle	L	7-33	Sun.	11/19/06	at Denver	W	35-27	
Thu.	11/20/86	L.A. Raiders	L	10-42	Sun.	12/17/06	Kansas City	W	20-9	
Sun.	11/15/87	L.A. Raiders	W	16-14	Sun.	9/16/07	at New England	L	14-38	
Sun.	11/06/88	L.A. Raiders	L	3-13	Sun.	11/11/07	Indianapolis	W	23-21	
Sun.	11/12/89	L.A. Raiders	W	14-12	Mon.	12/24/07	Denver	W	23-3	
Sun.	11/25/90	Seattle	L	OT 10-13		Wild Card Pla				
Sun.	12/01/91	L.A. Raiders	L	7-9			Arizona's Sun Dev	il Stadi	um due to	
Sun.	11/29/92	L.A. Raiders	W	27-3	San	Diego wildfire	S			
Sun.	11/14/93	Chicago	L	13-16						



On this one-yard touchdown leap, LaDainian Tomlinson capped off a 17-6 win over the Tennessee Titans in the Wild Card round of the AFC Playoffs.

Photo: Dennis Poroy



# **RYON BINGHAM**

Defensive Tackle 6-3, 303 4th NFL Season 4th with Chargers Nebraska Draft 7A - '04 Alta HS Sandy, Utah 97

Ryon Bingham had a breakout year in 2007, proving how well he could play when his number is called. Bingham racked up a career-high 58 tackles, played in every game and made the first two starts of his career.

The team rewarded him for his play last December with a three-year contract extension that will keep him in Lightning Bolts through the 2010 season.

The Sandy, Utah native has been a regular in the defensive line rotation for the last two seasons and should continue to see his game ascend in 2008.

Bingham is a true outdoorsman. His hobbies

include hunting, fishing and backpacking. It's not uncommon for him and a few friends to take a 2-3 day backpacking trip into Utah's Uinta Mountains to camp and fish in the range's many lakes and streams.

Bingham lives in San Diego with his wife, Danielle, and the couple's young daughter, Kayla. One of the family's favorite places to visit is the beaches of Del Mar and Solana Beach.

Ryon's dad and older brother are both former football players. His dad, Jeff, was a defensive end at Weber State and his older brother, Josh, played defensive end at Southern Utah State.

**TRANSACTION HISTORY:** Seventh-round draft choice (204) by San Diego, April 25, 2004...signed three-year contract July 13, 2004...re-signed to one-year contract with Chargers, March 15, 2007...signed three-year contract extension with Chargers thru 2010, Dec. 24, 2007.

2007: Collected seven stops and saw extended playing time Week 2 at New England after Jamal Williams was sidelined with elbow injury...started in place of Jamal Williams at DT Oct. 28 vs. Houston...matched career high with seven stops vs. Texans, including two-yard tackle for loss...started for Luis Castillo and Jacques Cesaire at DE Nov. 18 at Jacksonville and responded with career-high 10 tackles...shared fourth-quarter sack with Shaun Phillips Nov. 25 vs. Baltimore...helped force early second guarter threeand-out with three-yards sack on third-and-four play Dec. 2 at Kansas City...shared tackle for loss with Drayton Florence among nine stops at Oakland Dec. 30...led defensive line and second on team with eight tackles in Jan. 20 AFC Championship Game at New England. 2006: Saw action Weeks 1-16 and for AFC Playoff game vs. New England...collected first sack of season for one-yard loss on first play of second quarter Nov. 19 at Denver...shared five-vard sack with Shaun Phillips on first play of fourth quarter in 21-14 win over Oakland Nov. 26...Bolts trailed 14-7 at time and two plays after sack, Quentin Jammer intercepted pass on third-and-15 play that set up game-tying touchdown...tallied season-high four stops at Seattle Dec. 24. **2005**: Spent Weeks 1-13 on Chargers' practice squad...inactive Weeks 14-15...recorded one tackle in first-career game in season finale versus Denver. **2004**: Placed on "Reserve-Injured" list Aug. 31 with torn biceps tendon in his left arm...suffered injury during training camp practice on Aug 17.

**COLLEGE:** Second-team All-Big 12 as senior and honorable mention as junior...Academic All-Big 12 choice as junior...named to Big 12 Commissioner's Academic Honor Roll as sophomore...redshirted as true freshman in 1999 and missed 2000 season due to broken right foot...played at Nebraska from 1999-2003...graduated with degree in criminal justice.

**PERSONAL:** Born in Salt Lake City, Utah...Salt Lake Tribune Defensive Player of Year and all-state choice at Alta High School in Sandy, Utah...Gatorade Circle of Champions Player of Year in Utah...two-time Class SA heavyweight wrestling champion with 64-1 record including 58 pins.

Pacc

Fumbles

Year	Team	G-S	TackAsst.	Total	Sacks-Yds.	IntYds.	Long	TD	Def.	ForRec.
2004	San Diego	0-0	Reserve-Injure	ed (biceps)						
2005	San Diego	1-0	1-0	1	0-0	0-0	0	0	0	0-0
2006	San Diego	16-0	7-13	20	1.5-3.5	0-0	0	0	0	0-0
2007	San Diego	16-2	32-26	58	1.5-8	0-0	0	0	0	0-0
	Totals	33-2	40-39	79	3.0-11.5	0-0	0	0	0	0-0
	Postseason	4-0	7-7	14	0-0	0-0	0	0	0	0-0

#### Single-game Highs

Tackles — 10, at Jacksonville, Nov. 18, 2007 Sacks — 1, twice, Last: at Kansas City, Dec. 2, 2007

#### Postseason Single-game Highs

Tackles — 8, at New England, Jan. 20, 2008

Tackles for Loss — 2007. 2.



# **DAVID BINN**

Long Snapper 6-3, 223 15th NFL Season 15th with Chargers California Free Agent - '94 San Mateo HS San Mateo, Calif.



The longest tenured player on the Chargers' roster and the only remaining player from the Chargers' 1994 Super Bowl team, long snapper David Binn is the franchise's all-time leader in games played (223) heading into 2008. Known for pinpoint accuracy, Binn is among the best at his trade. He's a 15-year veteran who joined the Chargers as an undrafted free agent from Cal-Berkeley in 1994 and has spent his entire NFL career in Lightning Bolts. He is also one of the league's most durable players, having missed only one game in his career due to injury during his first 14 seasons. This season, Binn will tie Hall of Fame quarterback Dan Fouts and former tackle Russ Washington for the most seasons (15) with the Chargers.

Long overlooked, Binn was finally rewarded with his first trip to the Pro Bowl after the '06 season when AFC coach Bill Belichick selected him as the conference's "need" player. Binn's accurate snaps have helped the careers of several of the leading kickers and punters in team history, including the team's current duo of Nate Kaeding and Mike Scifres, and past greats like John Carney and Darren Bennett.

In May 2008, Chargers General Manager A.J. Smith rewarded Binn with a new four-year contract that will keep him with the Chargers through the 2011 season.

Binn is also an avid golfer whose pinpoint accuracy with his clubs has allowed him to record a handicap that hovers in the low single digits. He has been invited to compete in golf tournaments around the country. In 1999, he won a trip to Hawaii in a hole-inone contest sponsored by a local golf venue.

Since his arrival in San Diego, Binn has been a supporter of the local military. In May 2003, he visited the aircraft carrier USS Abraham Lincoln at sea as the ship and its crew returned to San Diego from the war in Iraq. Aboard the ship, he was joined by President

George W. Busin, who had also flown to the carrier to definer a speech to the nation declaring an end to the hostilities in Iraq. Binn was photographed with the nation's Commander in Chief. In 2000, he received a special invitation to fly in an F-18 with the Navy's Blue Angels.

Throughout his NFL career, Binn has been one of the Chargers' most active players in the community. In 1998, he started the David Binn Foundation to support environmental education and scholarship programs. The foundation supports several worthy causes including the annual "Teddy Bear Drive to Children's Hospital," in which Binn joins forces with the Coronado Police Department to deliver stuffed animals to young patients.

Binn has visited many interesting places, including Russia, Hawaii, Alaska, Australia, Europe and Costa Rica. His great grandparents on his father's side are Russian emigrants who moved to the United States during the Russian Revolution. During the trip to Russia, Binn visited Red Square, a Russian orphanage outside of Moscow, saw a ballet at the Minsky Theater, and also traveled to St. Petersburg where he visited The Hermitage Museum, one of the largest and oldest art galleries and museums of human history and culture in the world.

A native of San Mateo in Northern California, Binn now makes his home year-round in Pacific Beach. In 2007, he was honored in his hometown when he was elected into the San Mateo County Hall of Fame, joining such stars as NFL Hall of Fame wide receiver Lynn Swann and former San Francisco Giants' slugger Barry Bonds.

At his home in Pacific Beach, Binn owns a Rhodesian Ridgeback named Kingston.

**TRANSACTION HISTORY:** Signed with Chargers as undrafted rookie, April 28, 1994...re-signed July 18, 1995...re-signed May 8, 1996...re-signed Feb. 25, 1998...re-signed Feb. 14, 2000...re-signed March 5, 2002...re-signed March 2, 2003...signed five-year contract March 3, 2004...signed new four-year contract thru 2011. May 12, 2008.

**2007:** Handled all of the team's long snapping duties for placekicks and punts...recorded two

PRO BOWL

special teams tackles in postseason play. 2006: Selected to play in 2007 Pro Bowl as special teams "needs" player...handled all deep snaps Weeks 1-16 and in AFC Divisional Playoff game...played in 200th-career game Week 9 at Cincinnati, tying team record shared by Junior Seau and Russ Washington...broke team-record for career games played Week 10 at Denver, playing in 201st career game...made heads up play in Dec. 17 win over Kansas City...with Bolts up 7-3 in second quarter, punter Mike Scifres had ball blocked, but it rolled forward and was picked up by Kansas City player who then fumbled...heads up Binn recovered fumble and since it had gone past line of scrimmage it gave possession back to San Diego...on very first play after fumble recovery, LaDainian Tomlinson



ripped off career-long 85-yard touchdown run to give Bolts 14-3 lead...in playoff game against New England, downed third quarter Mike Scifres punt at two-yard line after Kassim Osqood made outstanding diving play to keep ball from rolling into end zone. 2005: Selected to USA Today's All-Joe Team...handled all deep snaps Weeks 1-16...played in 100th consecutive game at Denver Sept. 18. 2004: Handled all snapping duties Weeks 1-16 and for Wild Card Playoff game. **2003:** Racked up three special teams tackles at Detroit Dec. 7 and at Chicago Nov. 2...handled all deep snaps Weeks 1-16. 2002: Handled all long snapping duties Weeks 1-16. 2001: Handled all special teams snaps. **2000:** Handled snapping duties in all 16 games. 1999: Saw action in all 16 games as deep snapper. 1998: Handled snapping duties in 15 regular-season games...missed only game of NFL career at Seattle Dec. 13 with shoulder injury suffered at Washington previous week. 1997: Handled

snapping duties in all 16 regular-season games. **1996**: Handled snaps in 16 regular-season games...suffered groin injury at Denver Oct. 6 and missed second half of game. **1995**: Long snapper on punts and field goals in 16 regular-season and one postseason contest. **1994**: Handled all snapping chores as rookie in regular season and three playoff games...posted career-high 10 special teams tackles.

**COLLEGE:** Played in 42 career games at California from 1990-93...team had only one blocked kick during his career...earned degree in ecology and social systems.

**PERSONAL:** Born in San Mateo, California...grew up in Foster City, Calif....earned All-Peninsula Athletic League honors as junior and senior at San Mateo High School...lettered in football, basketball and golf.

Games Played-Started: 1994 (16-0, San Diego); 1995 (16-0, San Diego); 1996 (16-0, San Diego); 1997 (16-0, San Diego); 1998 (15-0, San Diego); 1999 (16-0, San Diego); 2000 (16-0, San Diego); 2001 (16-0, San Diego); 2002 (16-0, San Diego); 2003 (16-0, San Diego); 2004 (16-0, San Diego); 2005 (16-0, San Diego); 2006 (16-0, San Diego); 2007 (16-0, San Diego); Total (223-0).

Postseason Games Played-Started: 1994 (3-0, San Diego); 1995 (1-0, San Diego); 2004 (1-0, San Diego); 2006 (1-0, San Diego); 2007 (3-0, San Diego); 70tal (9-0).

#### **Additional Statistics**

Special Teams Tackles — **1994**, 10; **1995**, 3; **1997**, 2; **1998**, 3; **1999**, 2; **2000**, 3; **2001**, 3; **2002**, 2; **2003**, 8; **2004**, 1; **2005**, 1; **2006**, 5; **Total**, 43.

Special Teams Fumble Recoveries — 2006, 1.

# Additional Postseason Statistics

Special Teams Tackles — 2007, 2.



# Quarterback Wyoming 6-4, 220 Waivers (Miami) - '08 2nd NFL Season Wheatland HS 1st with Chargers Wheatland, Wyo.

In April, the Chargers claimed quarterback Casey Bramlet off waivers from the Miami Dolphins. He will compete for one of the team's three quarterback spots.

Bramlet has logged many frequent-flyer miles during his football career. It began as a collegian at the



University of Wyoming and continued in the NFL where he spent time with the Cincinnati Bengals, Washington Redskins, Atlanta Falcons and the Dolphins. He also spent time overseas, playing for the

Hamburg Sea Devils of NFL Europa in 2007. Coincidentally, while he was in Europe, Bramlet got to play against his younger brother, Corey, another former Wyoming quarterback who was playing for the Amsterdam Admirals of NFLE in '07. Corey

followed Casey as the starting quarterback at Wyoming and spent time in 2006 as a free agent with the New England Patriots. The boys' father, Tom, also played football at Wyoming and is now an insurance salesman. Their mother, Jill, is an elementary school principal.

Casey and Corey's youngest brother, Connor, was also a collegiate athlete, starring on the pitcher's mound at Wayne State University in Wayne, Nebraska.

The Bramlet boys grew up in a tight family in Wheatland, Wyoming, about an hour north of the state capital of Cheyenne. Casey grew up playing football, basketball and track, and enjoyed water skiing, wakeboarding, fishing, golfing and snow skiing during summer and winter breaks. Casey graduated from Wyoming with a degree in business



administration and is currently working on a master's degree in sports administration.

Casey's wife, Marci, played soccer at Wyoming and

she and Casey were married in July 2007 in Jackson Hole, Wyoming. They have a one-year old white Labrador retriever named Bentley.

TRANSACTION HISTORY: Seventh-round draft choice by Cincinnati (218th overall), April 25, 2004... signed with Bengals, July 29, 2004...waived by Cincinnati, Sept. 3, 2005...signed with Washington, Jan. 19, 2006...waived by Redskins, Aug. 28, 2006...re-signed with Redskins, Jan. 3, 2007... waived, Aug. 6, 2007...signed with Atlanta, Aug. 13, 2007...waived by Falcons, Sept. 1, 2007...re-signed to Falcons' practice squad, Sept. 3, 2007...signed to Falcons' active roster, Sept. 7, 2007...waived by Atlanta, Sept. 18, 2007...signed to Miami's practice squad, Oct. 24, 2007...signed to Dolphins' active roster, Dec. 22, 2007...waived by Miami, April 24, 2008...claimed by Chargers, April 25, 2008.

2007: Atlanta's third quarterback Weeks 1-2...spent eight weeks on Miami's practice squad before being signed to active roster and de-activated as third quarterback for final two games. 2004: Inactive as Cincinnati's third quarterback Weeks 1-13...Bengals' backup Weeks 14-16 but did not play.

NFL EUROPA: MVP of 2007 World Bowl after leading Hamburg Sea Devis to NFL Europa Championship... finished season with 100.0 passer rating after completing 133 of 220 for 1,810 yards and 15 TDs...also played for Sea Devils in 2005, starting 10 games and leading team to 5-5 mark...went 131 of 212 for 1,463 yards with seven TDs and 10 INTs...named league's offensive player of week after 2005 game vs. Frankfurt.

COLLEGE: Shattered school records by finishing career at Wyoming with 9,864 passing yards and 767 completions...started each of final 35 games and became first player in school history with three 3,000-yard seasons...redshirted in 1999...played at Wyoming from 1999-03...earned all-conference and all-district academic honors with 3.1 GPA...graduated with degree in business administration and working toward master's degree in sports administration.

PERSONAL: Born in Casper, Wyoming...all-state football and basketball player at Wheatland High School...member National Honor Society.



# **LUIS CASTILLO**

Defensive End 6-3, 290 4th NFL Season 4th with Chargers Northwestern Draft 1B - '05 Garfield HS Garfield, N.J.



Chargers defensive end Luis Castillo, only the second Dominican player to be drafted and start in the National Football League, keeps building an image that goes well beyond the United State and the Dominican Republic.

In March, Luis was one of three NFL players invited to spend a week visiting with U.S. troops stationed at

military bases throughout the Bears defensive tackle Tommie



Harris, Carolina Panthers defensive end Mike Rucker and Sports Illustrated's Peter King visited military bases in Kyrgyzstan and Afghanistan. Castillo kept an internet blog of his travels on Chargers.com and NFL.com. Following the tour, Castillo spent additional time abroad, visiting Egypt and Greece.

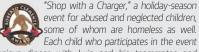
The trip overseas was a much-needed distraction for Castillo, who for the second year in a row battled through an injury-marred season. In a Nov. 4 game at Minnesota, Castillo rolled an ankle and ended up missing six games. Almost exactly a year earlier on Nov. 5, 2006, he rolled an ankle against Cleveland that cost him four games of that season. Castillo fought back this season as he did in '06 and collected a sack in a Monday Night Football game against Denver upon his return. He finished the year strong and had a solid postseason, leading the team with two sacks.

Castillo is fluent in Spanish. He was born in Brooklyn, New York and moved to the Dominican Republic with his mother, Maria, when he was a child. They returned to the States when he was 5, and the family settled in New Jersey. Luis returns to the Dominican Republic every offseason where he is revered as a national icon. During his trips to the Dominican, Castillo hosts a youth football clinic and does many community appearances. In 2005, he was honored with the Youth of the Year Award for excellence outside of the Dominican Republic.

Castillo has also emerged as a community leader in San Diego and south of the border in Mexico. This year, he hosted youth football camps in Tijuana and La Paz, Mexico. In July, he was honored with the 2008



Roberto Clemente Award for Sports Excellence for his work in the Hispanic community. Castillo is the host of



enjoys dinner with Luis and his teammates and receives a Holiday Gift Card from WalMart. And last November, Castillo surprised San Diego resident Dave Buckles with tickets to a game after Buckles, the golf superintendent at an area resort, and some of his co-workers helped save more than a half-dozen homes from the wildfires that ravaged San Diego County in October. Castillo, who resides in Poway, was among more than 50 Chargers' players and staff that were forced to evacuate their homes because of the fires.

Luis' mother is his inspiration. She was raised in a small village in the Dominican that had no running water or electricity and few educational opportunities. Today, she runs a multimillion-dollar company in New York that imports hair-care products from her homeland. Luis hopes that he too can emulate his mom's success in the business world. In 2007, he returned to his alma mater and enrolled in the NFL's Business Management and Entrepreneurial Program at the Kellogg School of Management at Northwestern University in Evanston, Illinois. The four-day program focused on developing and selling a brand and evaluating franchise opportunities. He attended the program with teammate Shaun Phillips.

**TRANSACTION HISTORY:** First-round pick (28) by Chargers, April 23, 2005...signed five-year contract July 27, 2005.

2007: Ended first-quarter drive Oct. 14 vs. Oakland with 10-yard tackle for loss on third-and-32 play... Oct. 28 vs. Houston, shared two-yard tackle for loss in second quarter with Stephen Cooper...then in third quarter, shared one-yard sack with Marques Harris on third-and-six play to force punt...eight-yard sack on final drive of first half Week 8 at Minnesota helped set up missed field goal that Antonio Cromartie would return NFL-record 109 yards for touch-down...would later leave game on opening drive of third quarter with severe ankle injury...inactive for Games 9-14 due to that ankle injury...returned to action Week 15 against Denver on ESPN Monday

Night Football Dec. 24 and collected second-guarter sack of Jay Cutler for six-yard loss on third-and-nine play...also helped end fourth-guarter drive with pass defensed on fourth-down play...returned to starting lineup Dec. 30 at Oakland...big performance in AFC Wild Card Playoff win over Tennessee included sack and tackle for loss...stopped LenDale White for three-yard loss in second quarter to help force threeand-out...later helped put game away with fourthquarter two-yard sack on third-and-14 play...helped force New England turnover with three-yard sack of Tom Brady on opening series of third quarter in AFC Championship Game...sack came on second-and-nine play and on next snap facing third-and-12, Brady was intercepted by Drayton Florence at Chargers' 44-yard line...Bolts drove for field goal on ensuing possession and cut Patriots' lead to 14-12. 2006: Second-



In March, Castillo (top right), Chicago Bears defensive tackle Tommie Harris (bottom right) and Carolina Panthers defensive end Mike Rucker (top center) spent a week visiting with U.S. troops stationed at military bases throughout the Persian Gulf. Organized by the NFL and the USO, the players visited military bases in Kyrgyzstan and Afghanistan. Photo: Michael A. Clifton/USO



alternate to AFC Pro Bowl squad...started Weeks 1-8 at defensive end...in Sept. 11 season opener at Oakland, racked up 1.5 sacks and led team with seven total tackles...teamed with Shaun Phillips to sack Aaron Brooks for three-vard loss on third-and-nine play in second guarter...on ensuing drive. Bolts kicked field goal for 13-0 lead...on last play of third guarter, sacked Brooks again for seven-vard loss to help force punt two plays later...Chargers drove 58 yards for touchdown and 20-0 lead on following drive...registered tackle for loss among pair of stops Week 2 vs. Tennessee...collected 1.5 sacks to go along with seven tackles against Pittsburgh in Sunday Night game Oct. 8...shared three-yard sack with Igor Olshansky in third guarter on drive after Bolts had scored touchdown to take 17-13 lead...helped force punt three plays later...sacked Ben Roethlisberger for eight-yard loss on first play of Pittsburgh's last offensive series of game...had first interception of his career in San Francisco Oct. 15...was only fourth interception by Chargers lineman this decade and first since Adrian Dingle in 2004...later closed out game with six-vard sack on San Francisco's final play of game...Oct. 22 in Kansas City, Castillo had fumble recovery after Marques Harris sack and forced fumble that allowed Chargers to drive and tie game 27-27 late in fourth guarter...led defensive line with six tackles, Oct. 29 against St. Louis, including one-yard tackle for loss against Tony Fisher on last play of first half...collected five-yard sack on third down play to force field goal attempt in second guarter against Cleveland Nov. 5...injured ankle in Browns game and was inactive Weeks 9-12...came back Week 13 against Denver after missing last four games with ankle injury...was only going to see limited action but was pressed into duty when Jacques Cesaire left game with neck injury...ended up making huge play in fourth guarter by sacking Jay Cutler for eight-yard loss on fourth-and-two play...five plays later. LaDainian Tomlinson scored his NFL record-tving 28th touchdown of season on six-yard run...started Week 14 vs. K.C. and collected four-yard sack against Trent Green on first-down play in fourth quarter...reinjured ankle in Kansas City game and inactive Weeks 15-16...returned to starting lineup for AFC Divisional Playoffs vs. N.E....pressured Tom Brady into throwing interception to Drayton Florence on third-and-10 play early in third quarter...shared one-vard tackle for loss with linebacker Stephen Cooper late in fourth quarter. 2005: All-Rookie Team selection by NFL.com, Pro Football Weekly and the Professional Football Writers of America...saw action at defensive tackle in season opener against Dallas and had two tackles in first-career game...started Weeks 2-8 at left defensive end...helped hold Philadelphia to 24 yards rushing one week after holding Oakland to 39 yards on ground...broke up pass on third-down play in third quarter to force Eagles punt in game Philly led 10-7...after 22-yard shanked punt, Bolts scored touchdown on ensuing drive for 14-10 lead...had big game in 28-20 win over Kansas City Oct. 30 with 1.5 sacks...combined with Stephen Cooper on five-yard sack on Chiefs second offensive play of game...late in fourth guarter with Bolts up 28-13, sacked Trent Green for six-vard loss on third-and-two play at Chargers' three-vard line...Chiefs went for it on fourth down and turned ball over to Chargers on downs, keeping score 28-13...two-vard sack and forced fumble on third-and-14 on first play of second quarter against Buffalo Nov. 20...ball was fumbled out of bounds as Bills retained possession... counted tackle for loss among three stops against Redskins Nov. 27...helped hold Oakland to 81 rushing yards in ESPN Sunday Night Football game Dec. 4 with 24 yards coming on final play of game...shared three-yard tackle for loss with Shawne Merriman in first quarter against Miami Dec. 11...helped force Dolphins punt two plays later and on ensuing drive, Chargers scored touchdown for 7-0 lead...turned in one of biggest plays of season with three-vard sack with 3:10 remaining in fourth guarter at Indianapolis Dec. 18...play was big as it took place at San Diego 35-vard line on third-and-21 play, moving Colts out of field goal range and forcing punt to preserve 19-17 lead...two plays after punt went for touchback, Michael Turner took handoff and went 83 yards for touchdown to seal 26-17 victory... Chargers Alumni Player of Week after collecting three tackles for loss among season-high eight total stops at Kansas City Dec. 24...credited with tackle for loss among four stops against Denver Dec. 31.

**COLLEGE:** Only fourth player in school history to earn All-America and Academic All-America by *Pro Football Weekly*, second-team All-Big Ten, Academic All-America by ESPN and second-team Academic All-Big Ten...2003 first-team Academic All-Big Ten...2003 first-team Academic All-Big Ten...2003 first-team Academic All-Big Ten...winner of school's Carnig Minasian Citizenship Award...named United Auto Workers Lineman of Game after 2003 Motor City Bowl against Bowling Green... second-team Academic All-District by CoSIDA and Academic All-Big Ten in 2002...finished career with 251 tackles, 4.5 sacks, and 19.5 tackles for loss... played at Northwestern from 2001-04...earned degree in economics.

**PERSONAL:** Born in Brooklyn, New York... SuperPrep All-America at Garfield High School in Garfield, New Jersey...first-team all-state and all-county as junior and senior by Associated Press and Newark Star-Ledger...three-time first-team all-league choice... team captain and team MVP as senior...also lettered in track and wrestling as state's top heavyweight... member of Math Honor Society, National Honor Society and Honor Roll.



Team	G-S	TackAsst.	Total	Sacks-Yds.	IntYds.	Long	TD	Def.	ForRec.
San Diego	16-15	37-12	49	3.5-13.5	0-0	Ō	0	3	1-0
San Diego	10-9	25-27	52	7-41	1-1	1	0	1	0-1
San Diego	10-9	21-18	39	2.5-14.5	0-0	0	0	1	0-0
Totals	36-33	83-57	140	13.0-69	1-1	1	0	5	1-1
Postseason	4-4	9-4	13	2-5	0-0	0	0	0	0-0
	San Diego San Diego San Diego <b>Totals</b>	San Diego         16-15           San Diego         10-9           San Diego         10-9           Totals         36-33	San Diego     16-15     37-12       San Diego     10-9     25-27       San Diego     10-9     21-18       Totals     36-33     83-57	San Diego         16-15         37-12         49           San Diego         10-9         25-27         52           San Diego         10-9         21-18         39           Totals         36-33         83-57         140	San Diego         16-15         37-12         49         3.5-13.5           San Diego         10-9         25-27         52         7-41           San Diego         10-9         21-18         39         2.5-14.5           Totals         36-33         83-57         140         13.0-69	San Diego         16-15         37-12         49         3.5-13.5         0-0           San Diego         10-9         25-27         52         7-41         1-1           San Diego         10-9         21-18         39         2.5-14.5         0-0           Totals         36-33         83-57         140         13.0-69         1-1	San Diego     16-15     37-12     49     3.5-13.5     0-0     0       San Diego     10-9     25-27     52     7-41     1-1     1       San Diego     10-9     21-18     39     2.5-14.5     0-0     0       Totals     36-33     83-57     140     13.0-69     1-1     1	San Diego     16-15     37-12     49     3.5-13.5     0-0     0     0       San Diego     10-9     25-27     52     7-41     1-1     1     0       San Diego     10-9     21-18     39     2.5-14.5     0-0     0     0       Totals     36-33     83-57     140     13.0-69     1-1     1     0	Team         G-S         TackAsst.         Total         Sacks-Yds.         IntYds.         Long         TD         Def.           San Diego         16-15         37-12         49         3.5-13.5         0-0         0         0         3           San Diego         10-9         25-27         52         7-41         1-1         1         0         1           San Diego         10-9         21-18         39         2.5-14.5         0-0         0         0         1           Totals         36-33         83-57         140         13.0-69         1-1         1         0         5

#### Single-game Highs

Tackles — 8, four times, Last: vs. Oakland, Oct. 14, 2007 Sacks - 1.5, three times, Last: vs. Pittsburgh, Oct. 8, 2006

#### Postseason Single-game Highs

Tackles — 6, vs. Tennessee, Jan. 6, 2008 Sacks — 1, twice, Last: at New England, Jan. 20, 2008

#### Additional Statistics

Tackles for Loss — 2005, 6; 2006, 2; 2007, 2; Total, 10.

#### Additional Postseason Statistics

Tackles for Loss — 2006, 1; 2007, 1; Total, 2.



# **JACQUES CESAIRE**

Defensive End 6-2, 295 6th NFL Season 6th with Chargers So. Connecticut State Free Agent - '03 Gardner HS Gardner, Mass.



Fumbles

Jacques Cesaire (SEE-zair) is one of the most versatile players on the Chargers' defensive line. He's a player who can capably defend the run or rush the passer from either side of the line. Cesaire saw action in every game in 2007 and was called upon to start six games. He responded with a career-high 50-tackle season as the Chargers boasted the NFL's seventhbest run defense. Cesaire wreaked havoc against Tennessee twice during the season, racking up a season-high 11 tackles in Week 14 and then recording a sack when the teams met in January in an AFC Wild Card Playoff game.

Jacques has four siblings and his Haitian-born parents are both nurses in his hometown of Gardner, Mass. Jacques' father, Carmy, has had an unbelievable amount of good fortune during his lifetime, twice scratching lottery tickets to reveal that he'd won \$1 million. It happened once before Jacques came into the NFL and happened a second time just a couple of years ago. Despite their amazingly good fortune, both of Jacques' parents continue to work.

Jacques' interests include bowling, basketball, shooting pool, playing video games and spending time with his niece, Nadia. He is an investor in the Passion 4 Life vitamin company and Dlush Deluxe Beverage stores.

Jacques is married to the former Jill Murray, his college girlfriend from Southern Connecticut State. Jacques and Jill are both devout Christians and often host bible study sessions and barbecues for teammates and close friends at their home in Scripps Ranch.

Each offseason for the past five vears, the Cesaires have returned to Jill's hometown of Groton, Connecticut and participated in the NFL's United Way



Weekend. It includes a football camp, as well as school and hospital visits. This year when they returned, Jacques was presented with a community service award from the United Way. He joined some of his counterparts, Will Shields and Matt Birk, among NFL players who have been recipients of the award.

The Cesaires recently started a nonprofit foundation to benefit the Monarch School in San Diego, a school for homeless teens. Cesaire also contributes to a Chargers' program in which staff members feed the city's homeless every Thursday night. Out of his own pocket, he purchases sandwiches that are distributed to the homeless.

**TRANSACTION HISTORY:** Signed with Chargers as undrafted rookie, May 2, 2003...re-signed March 24, 2005...signed five-year contract Feb. 13, 2006.

2007: Collected 12-yard sack and forced fumble late in first half of season opener vs. Chicago...helped end late second quarter drive vs. Baltimore Nov. 25 with eight-yard sack on third-and-11 play...Bolts scored TD on ensuing drive to take 19-7 lead...shared



four-yard sack with Igor Olshansky in Dec. 2 game at Kansas City...racked up season-high 11 tackles Dec. 9 at Tennessee ...recorded three-vard first-quarter sack in Jan. 6 AFC Wild Card Playoff Game vs. Tennessee. 2006: Took over Week 1 for injured Igor Olshansky (knee) after he was hurt on first series of game and finished night with three tackles...also started Week 2 for Olshansky...played Weeks 3-5, 8 & 14 in reserve role...lone tackle against Pittsburgh Oct. 8 was for four-vard loss on third-and-17 play to force Pittsburgh punt late in third quarter of 17-13 game...Bolts drove for field goal on ensuing possession to stretch lead to 20-13...started Weeks 6-7 in place of Olshansky...made one of team's biggest defensive plays of season in third quarter of Oct. 29 game against St. Louis, stripping ball from Stephen Davis at San Diego 25-vard line as Rams were driving in 14-7 game...Marlon McCree scooped up fumble and returned it 79 yards for touchdown that instead gave Chargers 21-7 lead...it was Cesaire's first-career forced fumble ...led team with career-high two sacks Nov. 5 against Cleveland...helped stall first-guarter drive with six-yard sack on third-down play in first guarter...later added three-yard sack on third-down play during second-guarter drive...started Weeks 9-13 for injured Luis Castillo (ankle)...led defensive line with nine tackles and two quarterback pressures in 35-27 win at Denver Nov. 19...shared eight-yard sack with Derreck Robinson on second-down play during Oakland's final drive late in fourth quarter Nov. 26...Bolts intercepted pass two plays later to secure 21-14 victory...despite battling flu-like symptoms throughout Dec. 24 game in Seattle, racked up 1.5 sacks and tackle for loss en route to being selected as Chargers Alumni Player of Week...had sacks on back-to-back drives in second guarter, including eightvard sack against Matt Hasselbeck on second-and-14 play and shared six-yard sack with Shawne Merriman on third-and-10 play...both drives in which he incurred sacks ended in three and outs...later tackled Shaun Alexander for one-yard loss in fourth guarter...came out of Arizona game Dec. 31 with left knee injury and did not return...inactive for AFC Playoff game vs. New

England. 2005: Started Week 1 at left defensive end and Weeks 2-4 at right defensive end...had key tackle for loss in Oct. 2 win at New England...tackled Corev Dillon for seven-yard loss on first possession of third quarter to help force punt three plays later in 17-17 game...Chargers scored touchdown on ensuing possession to take 24-17 lead...played, but did not start Week 5 against Pittsburgh...helped close out 27-14 win at Oakland Oct. 16 with fourth guarter five-yard sack against Kerry Collins...helped hold Philadelphia to season-low 24 yards rushing Oct. 23, just one week after holding Oakland to 39 yards on ground...helped contain Oakland to 81 rushing yards in ESPN Sunday Night Football game Dec. 4 with 24 yards coming on final play of game...tallied seasonhigh seven tackles in Dec. 31 game against Denver. 2004: Recorded one-half sack in Tennessee game Oct. 3...started Weeks 5-16 and AFC Wild Card Playoff game...tallied career-high four tackles at Carolina Oct. 24...registered tackle for loss among three stops at Indianapolis Dec. 26...collected two stops in Wild Card Playoff game vs. New York. 2003: Inactive Weeks 1-12...played in first-career game at Detroit Dec. 7... had 12-yard sack of Joey Harrington negated by defensive holding penalty... had tackle for loss among first three career tackles at Pittsburgh Dec. 21.

**COLLEGE:** All-America selection by American Football Coaches Association following senior season... named Northeast-10 Conference Defensive Lineman of Year...selected to play in Cactus Bowl all-star game...all-conference first-team pick as junior... finished career with 206 tackles including 54 tackles for loss and 21 sacks... forced four fumbles...played at Southern Connecticut State from 1998-2002... majored in history and political science.

**PERSONAL:** Born in Worcester, Massachusetts... lettered in football, basketball and track at Gardner High School in Gardner, Mass....brother, Carmy, was leading receiver as senior at Fitchburgh State in 2004, Division III school in Fitchburgh, Mass...married, Jill, and couple resides in San Diego.

									Pass	Fumbles
Year	Team	G-S	TackAsst.	Total	Sacks-Yds.	IntYds.	Long	TD	Def.	ForRec.
2003	San Diego	4-0	1-2	3	0-0	0-0	Ō	0	0	0-0
2004	San Diego	16-12	18-6	24	0.5-0	0-0	0	0	3	0-0
2005	San Diego	16-5	17-8	25	1-5	0-0	0	0	0	0-0
2006	San Diego	16-10	27-20	47	4-24	0-0	0	0	1	1-0
2007	San Diego	16-6	25-25	50	2.5-22	0-0	0	0	3	1-0
	Totals	68-33	88-61	149	8.0-51	0-0	0	0	7	2-0
	Postseason	4-1	4-3	7	1-3	0-0	0	0	0	0-0

#### Single-game Highs

Tackles — 11, at Tennessee, Dec. 9, 2007 Sacks — 2, vs. Cleveland, Nov. 5, 2006

#### Postseason Single-game Highs

Tackles — 3, vs. Tennessee, Jan. 6, 2008 Sacks — 1, vs. Tennessee, Jan. 6, 2008

#### **Additional Statistics**

Tackles for Loss — 2004, 1; 2005, 1; 2006, 2.



# **CHRIS CHAMBERS**

Wide Receiver 5-11, 210 8th NFL Season 2nd with Chargers Wisconsin Trade (Miami) - '07 Bedford HS Bedford, Ohio



Veteran wide receiver Chris Chambers made an immediate impact when he joined the Chargers in an October trade from the Miami Dolphins. With Chambers on the roster, the Chargers went 10-3, including playoffs. He had at least two catches in every game after making the move to Southern California and his 15.9 vards-per-catch average in the regular season and 17.4-yard average in the postseason led the team.

With the Bolts, Chambers played in his first-ever playoff games, debuting with a 121-yard effort in a Wild Card win over Tennessee. Chambers finished the postseason with the third-most receiving yards in the NFL (278) and the sixth-most catches (16).

Chambers spent the first six and a half seasons of his NFL career in Miami, leaving as one of the most prolific pass-catchers in Dolphins history. At the time of his departure, he ranked fifth in career receptions (405), fourth in yards (5,688) and touchdown catches (43), and third in 100-yard games (17). A dual threat because of his speed, Chambers also rushed for more yards (355) than any other receiver in team history.

A very private and reserved individual away from the playing field, Chambers quietly became a community leader in his hometown of Cleveland. Ohio and in South Florida during his six-plus years with the Dolphins. In 2005, Chambers started the CATCH-84 (Children Achieving Through Community Help) Foundation to benefit youth education and

athletic programs. The foundation's website is www.Catch84.com. One of the foundation's signature events is a two-day football camp that he hosts each summer at his alma



mater. Bedford High School, outside of Cleveland. At the conclusion of the camp, Chris' foundation awards two \$2,500 scholarships to campers who excel not only in athletics, but also in academics and community service. In Miami, Chambers helped build houses for Habitat for Humanity, while also participating in the Dolphins' annual Thanksgiving Turkey program. He was also a member of the Dolphins' "All-Community Team" in which he personally donated 20 tickets for every home game to local vouth football organizations.

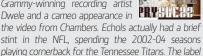
An astute businessman with an eye for talent, Chris and good friend and former Wisconsin teammate



Mike Echols, are co-owners of King Ape Entertainment, a music label that represents up-and-coming hip-hop, rock, alternative and club acts. Their current featured artist is

"Pryslezz," who just released his first album, "Death of a Man, Rebirth of a King," and his first single and music video, "More

Than a Love Song," which features Grammy-winning recording artist Dwele and a cameo appearance in



has its own website at www.KingApeEnt.com. Chambers' hobbies include traveling and spending time with his wife and young son. Chaz. Past travels have taken Chris to Costa Rica. Brazil and Hawaii. This summer, the Chambers' traveled to Puerto Rico for a wedding.

One trip that Chambers is looking forward to is the Chargers' Oct. trip to London for a game against New Orleans. He has never been to Europe. As a Dolphin last year, Chambers had planned on accompanying his Miami teammates to London for their game against the New York Giants, but he was traded to San Diego two weeks before that game. He'll finally get his chance to go this year as a member of the Chargers.

TRANSACTION HISTORY: Second-round draft choice (52nd overall) by Miami, April 21, 2001... signed four-year contract with Dolphins, July 23, 2001...signed five-year extension thru 2009 with Miami, Aug. 5, 2004...traded to Chargers from Miami. Oct. 16, 2007.

**2007:** Started season with Miami and caught nine passes for 109 yards against Dallas Sept. 16...caught six balls for 101 yards at New York Jets Sept. 23...played in 100th career game and caught 400th pass of career at Cleveland Oct. 14...two days later,

traded to Chargers (Oct. 16) for second-round choice in 2008 NFL Draft...scored touchdown in first career game for Bolts Oct. 28 vs. Houston...caught 14-yard touchdown pass from Philip Rivers in second quarter to give Chargers 35-3 lead over Texans...also ignited San Diego's first touchdown drive of game with 21yard catch on first play...helped set up early fourth guarter field goal Week 8 at Minnesota with 16-yard catch on second-and-20 play and then 19-yard catch on third-and-nine play after penalty...finished game with team-high 59 yards receiving and had 40-yard reception in fourth quarter negated by penalty...had



best receiving day since joining Chargers with four catches for 93 yards at Jacksonville Nov. 18...seasonlong 44-vard catch on third-and-13 play helped set up second guarter field goal...later had 20-yard catch on fourth-and-10 play to keep alive fourth guarter touchdown drive...caught five-yard TD pass from Rivers late in second quarter of Nov. 25 contest vs. Baltimore...helped set up first-guarter Nate Kaeding field goal at Kansas City Dec. 2 with 37-yard catch to 10 on third-and-12 play...led team with 90 yards on four catches in 23-17 OT win at Tennessee Dec. 9...26-yard catch in fourth guarter helped set up Bolts' first touchdown of game...later in guarter on game-tying TD drive, had 19-yard catch on fourthand-five play that survived replay challenge and two plays later caught 28 yarder...led team with 69 yards receiving Dec. 16 vs. Detroit...two big catches included 28 yarder on third-and-six play and 21 yarder on third-and-13 play...both catches helped sustain field goal drives...caught 14-yard touchdown pass on opening series of second half against Denver on ESPN's Monday Night Football Dec. 24...also had big 30-yard catch on third-and-eight play during team's lone first-half touchdown drive...led team with 71 yards on four catches...other three catches besides touchdown grab were all third-down catches resulting in first downs, including 11-yarder on third-andtwo play and 16-yarder on third-and-11 play...caught 19-yard touchdown pass late in first half of Dec. 30 game at Oakland...playing in first-ever playoff game, was off charts with team-leading 121 yards in Jan. 6 AFC Wild Card Playoff Game vs. Tennessee...had 84 yards in second half, including 19-yard catch on third-and-six play during field goal drive to open third quarter and give Chargers first points of game...later caught 39-yard pass to go over 100 yards for day on third-and-10 play during game-clinching fourthguarter TD drive...combined with Vincent Jackson (114 yards) to give Bolts first pair of receivers to both go over 100 yards in playoff game since 1983...30yard touchdown catch on opening drive of third quarter in Jan. 13 AFC Divisional Playoffs at Indianapolis gave Bolts first lead of game at 14-10...beat two Colts defenders down sideline to score TD for third score in last four games...after Indianapolis scored to retake lead (17-14) late in third guarter, caught 22-yard pass on third-and-14 play and two plays later, Darren Sproles scored on 56-yard screen play to give lead back to Chargers at 21-17...then after Indy reclaimed lead again, Chambers ignited game-winning fourth-quarter touchdown drive with 15-yard catch on first play of series...led team with seven catches, good for 90 yards, in AFC Championship Game at New England...helped set up first field goal of game with 11 yard catch to Patriots' nine...15-yard catch got Bolts to New England's 13 to set up another field goal on opening drive of third guarter, cutting San Diego's deficit to 14-12. **2006:** Third on team with 59 catches, 677 yards and four TDs...caught 23-yard TD pass against Buffalo Sept. 17...season-long 39-yard run helped set up touchdown in 13-10 win over Tennessee Sept. 24...24-yard TD catch at Chicago Nov. 5...season-long 46-yard catch on flea-flicker helped set up lone score of game in 13-10 win over Kansas City Nov. 12...went over 5,000 yards for career on catch...racked up season-high 121 yards on eight catches Dec. 3 against Jacksonville...had streak of 60 games with catch end Dec. 17 at Buffalo...streak began Dec. 29, 2002 vs. New

England. 2005: Selected to AFC Pro

Bowl team after leading team with

career-high 82 receptions, 1,118

yards and 11 touchdowns...tied for
third in NFL in TDs, while ranking

13th in catches and 12th in yards...became first Dolphin since Tony Martin (1999) to go over 1,000 vards...became sixth 1.000-vard receiver in team history...had career-long 61-yard run on reverse against Denver Sept. 11...was second-longest run by receiver in team history...acrobatic 42-yard touchdown catch gave Dolphins 21-10 lead in game they won 27-24 over Carolina Sept. 25...led team with six catches for 93 yards against Panthers...had career-long 77-yard touchdown catch vs. Kansas City Oct. 21...tied for 11th-longest catch in team history...caught TD passes of three and 15 yards against New England Nov. 13...first multi-TD game of season and sixth of career...tallied 101 yards on six catches at Oakland Nov. 27...earned first-career AFC Offensive Player of Week Award after turning in team-record performance against Buffalo with 15 catches for 238 yards and touchdown in 24-23 comeback win over Bills on Dec. 4...became first Dolphins WR to earn award since 1994...touchdown catch was game-winner with six seconds left in fourth guarter...15 catches were team record, most in NFL in 2005 and most by NFL receiver since 2002...238 yards were also most in NFL for season and most since 2002...was fifth 200-yard game in team history and first since 1994...one week later turned in eight catch, 121 yard, two touchdown effort against Chargers to lead Dolphins...caught scoring passes of eight and 35 yards...tallied five of his catches for 97 yards and both scores in second half...was third-straight 100-yard game, tying second-longest streak in team history...also marked only fourth time Dolphins' player had three-straight 100-yard games...caught two scoring passes against Tennessee Dec. 24 on grabs of seven and 11 yards... surpassed 1,000-yard mark for first time in career vs. Titans...game also marked career-best fourth straight with touchdown catch...capped off season with 16yard touchdown pass from Peyton Manning in Pro Bowl. 2004: Led team with 898 yards and seven scores and ranked second with 69 catches...became third player in team history to lead team in yards for four straight years...inactive for Jets game Oct. 3 with knee injury...tallied 128 yards and touchdown on three catches against St. Louis Oct. 24...score came on 71-yard grab, which at time was second-longest catch of career...averaged career-high 42.7 yards per



catch in game with at least three receptions...104 yards on seven catches at Arizona Nov. 7...seasonhigh nine catches for 103 yards and TD at Seattle Nov. 21...became first Dolphin with consecutive 100yard games since 1999...caught two-yard touchdown pass against Buffalo Dec. 5 for third-straight game with TD...also caught first two-point conversion pass in Bills game...closed out season with four catches for 146 yards and score at Baltimore Jan. 2...was secondbest yardage game of career at time...caught 76-yard touchdown pass on first play of game, which at time was career long. 2003: Led team with 64 catches, 963 yards and 11 touchdowns...ranked third in NFL in TD catches...most catches and yards by Dolphins receiver since 1999 and most TD catches since 1991...his average of touchdown for every 5.8 receptions was second-highest in NFL...led squad with seven catches for 118 yards and two scores (57 and 21 yards) in season opener against Houston Sept. 7...caught 12 yards scoring pass vs. Buffalo Sept. 21...added six-yard TD catch against New England Oct. 19...caught touchdown pass as part of fourcatch, 79-yard night in Oct. 27 Monday Night Football game against Chargers that was played in Tempe, Arizona due to wildfires in San Diego...following week caught 28-yard touchdown catch against Indianapolis Nov. 2 for third-straight game with TD...**shared** CBS' Phil Simms Ironman of Game Award with OB Jay Fiedler after scoring career-high three touchdowns on catches of 39, six and 35 yards in Nov. 27 Thanksgiving Day game on national television at Dallas...led squad with five catches for 96 yards...was Miami's first three-touchdown performance since 1998...closed out season with team-leading and then career-high nine catches and 153 yards against New York Jets Dec. 28...also scored on 20-yard catch vs. Jets...153 was most yards by Dolphin since 1999. 2002: Led team with 52 receptions for 734 yards and scored three touchdowns...caught six passes for 102 yards at K.C. Sept. 29...caught seven-yard TD pass against defending Super Bowl Champion New England Patriots Oct. 6 to give Dolphins 14-0 lead in eventual 26-13 win...inactive for Buffalo game Oct. 20 while recovering from concussion sustained Oct. 13 at Denver...set season-highs with seven catches and 138 yards against Oakland Dec. 15...had 117 yards in first half alone against Raiders...rushed three times for 59 yards at New England Dec. 29, including season-long 45-yarder...at time, tied team record for most rushing yards in game by wide receiver. 2001:

Consensus All-Rookie selection and named NFL Offensive Rookie of Year by Football News and Football Digest...also named Dolphins' Newcomer of Year by media and fans...finished rookie season with 48 receptions and led team with 883 yards, seven touchdowns and 18.4 yards per catch average...set team rookie records for receiving yards and TD catches and led all rookie NFL receivers in those categories...ranked second in catches to Chargers' rookie LaDainian Tomlinson...Chambers was only

10th wide receiver selected in 2001 draft and not taken by Dolphins until second round with 52nd overall pick...his 18.4-yard average (min. 24 catches) was also team rookie record and highest by Dolphin since 1986...tied team rookie mark with three 100yard games...caught first NFL pass for 36 yards in Sept. 9 season opener at Tennessee...named NFL Offensive Rookie of Month for November...caught 14 passes for 293 yards and four TDs during month...became third Dolphins rookie to win ROM honors...received Offensive Game Ball from coaching staff after catching three passes for 113 yards and two scores at Indianapolis Nov. 11...set team rookie record with 37.7-yard per catch avg. (min. 3 catches)...first 100-yard game by Dolphins rookie since 1993 and first by rookie WR since 1989...caught TD passes of 74 and 29 yards against Colts...74-yarder was longest catch by Dolphins rookie since 1996 and second-longest in team history...29-yarder came with 7:44 to play in contest and provided winning points in Miami's 27-24 victory...became only Miami's second rookie with two TD catches in game and first since Mel Baker in 1974...led fourth quarter 11-point comeback at Buffalo Nov. 25 with pair of fourth-quarter TD catches...finished Bills game with five grabs for 101 yards...22-yard TD catch with 4:07 left in game cut deficit to 27-24 and 32-yarder with 0:48 remaining lifted Dolphins to 34-27 win...teamed with Oronde Gadsden (116 yards) to give team first pair of 100yard receivers in game since 1999...caught 11-yard TD pass against Denver Dec. 2...was fifth TD catch of season, tying Dolphins' rookie record...caught two TD passes (2 and 32 vards) in Dec. 10 MNF game against Indianapolis...paced squad with seven catches for 124 yards in Dec. 22 game at N.E....inactive for Jan. 13 playoff game vs. Baltimore after spraining right ankle in Jan. 6 season finale vs. Buffalo

**COLLEGE:** Second-team All-Big Ten as senior after 52-catch season for 813 yards and five touchdowns...honorable mention all-conference as junior... finished career as school's third all-time leading receiver with 127 catches for 2,004 yards and 16 TDs...started final 33 games and played on Rose Bowl winning teams following sophomore (1998) and junior (1999) seasons...spent frosh year as backup quard on Badgers' basketball team...played football at Wisconsin from 1997-00...majored in sociology and law.

PERSONAL: Born Cleveland. Ohio...All-America and two-time all-state performer at Bedford (Ohio) High School...third-team all-state in basketball as senior... state champion in 400 meters as senior...married. Christina, and couple has son, Chaz.

			Receiving				Rus	hing			
Year	Team	G-S	NoYds.	Avg.	Long	TD	NoYds.	Āvg.	Long	TD	
2001	Miami	16-7	48-883	18.4	74t	7	1-(-11)	-11.0	-11	0	
2002	Miami	15-15	52-734	14.1	59t	3	6-78	13.0	45	0	
2003	Miami	16-16	64-963	15.0	57t	11	4-30	7.5	12	0	
2004	Miami	15-15	69-898	13.0	76t	7	9-76	8.4	24	0	
2005	Miami	16-16	82-1,118	13.6	77t	11	12-92	7.7	61	0	
2006	Miami	16-16	59-677	11.5	46	4	8-95	11.9	39	0	
2007	Miami	6-5	31-415	13.4	28	0	1-(-5)	-5.0	-5	0	
2007	San Diego	10-7	35-555	15.9	44	4	2-17	8.5	9	0	
	Totals	110-97	440-6,243	14.2	77t	47	43-372	8.7	61	0	
	Postseason	3-7	16-278	174	39	1	0-0	0.0	Ω	Ω	

Kickott	t Returns

Year	NoYds.	Avg.	Long	TD
2001	36-811	22.5	47	0

#### Single-game Highs

Receptions — 15, vs. Buffalo, Dec. 4, 2005 Receiving Yards — 238, vs. Buffalo, Dec. 4, 2005 Receiving Long — 77t, vs. Kansas City, Oct. 21, 2005 Receiving TDs — 3, at Dallas, Nov. 27, 2003

### Postseason Single-game Highs

Receptions — 6, vs. Tennessee, Jan. 6, 2008 Receiving Yards — 121, vs. Tennessee, Jan. 6, 2008 Receiving Long — 39, vs. Tennessee, Jan. 6, 2008 Receiving TDs — 1, at Indianapolis, Jan. 13, 2008 Receiving Long TD — 30t, at Indianapolis, Jan. 13, 2008

#### **Additional Statistics**

Two-Point Conversions — 2001, 1.

#### 100-Yard Receiving Games (18)

TOO TATU NECEIVI	ilg dailles (10)					
Date	Opponent	W-L	NoYds.	Avg.	Long	TD
11/11/01	at Indianapolis	W	3-113	37.7	74t	2
11/25/01	at Buffalo	W	5-101	20.2	32t	2
12/22/01	at New England	L	7-124	17.7	44	0
09/29/02	at Kansas City	L	6-102	17.0	38	0
12/15/02	Oakland	W	7-138	19.7	40	0
09/07/03	Houston	L	7-118	16.9	57t	2
12/28/03	New York Jets	W	9-153	17.0	24	1
10/24/04	St. Louis	W	3-128	42.7	71t	1
11/07/04	Arizona	L	7-104	14.9	30	0
11/21/04	at Seattle	L	9-103	11.4	28	1
01/02/05	at Baltimore	L	4-146	36.5	76t	1
11/27/05	at Oakland	W	6-101	16.8	24	0
12/04/05	Buffalo	W	15-238	15.9	57	1
12/11/05	at San Diego	W	8-121	15.1	35t	2
12/03/06	Jacksonville	L	8-121	15.1	46	0
09/16/08	Dallas	L	9-109	12.1	24	0
09/23/08	at New York Jets	L	6-101	16.8	26	0
01/06/08	Tennessee+	W	6-121	20.2	39	0

## Multi-Touchdown Games (8)

Date	Opponent	W-L	NoYds.	Avg.	Long	TD
11/11/01	at Indianapolis	W	3-113	37.7	74t	2
11/25/01	at Buffalo	W	5-101	20.2	32t	2
12/10/01	Indianapolis	W	3-36	12.0	32t	2
09/07/03	Houston	L	7-118	16.9	57t	2
11/27/03	at Dallas	W	5-96	19.2	39t	3
11/13/05	New England	L	6-69	11.5	17	2
12/11/05	at San Diego	W	8-121	15.1	35t	2
12/24/05	Tennessee	W	5-51	10.2	20	2



	ons by Opponent						09/24	Tennessee*	4	39	9.8	16
Oppone			Avg.	_	TD		10/01	at Houston*	3	28	9.3	16t
Arizona	· /		14.9	30	0		10/08	at New England*	5	29	5.8	10
Atlanta (		84	16.8	35	0		10/15	at New York Jets*	5	60	12.0	24
Baltimor		252	14.8	76t			10/22	Green Bay*	2	29	14.5	23
Buffalo		665	14.1	57	7		11/05	at Chicago*	5	58	11.6	24t
Carolina	: :	147	14.7	42t			11/12	Kansas City*	3	66	22.0	46
Chicago			13.1	26	1		11/19	Minnesota*	6	44	7.3	10
Cincinna	1.1		13.8	20	1		11/23	at Detroit*	2	23	11.5	18
Clevelan		110	9.2	23	0		12/03	Jacksonville*	8	121	15.1	46
Dallas (2			14.6	39t			12/10	New England*	3	11	3.7	5
Denver (		193	11.3	30	2		12/17	at Buffalo*	0	0	0.0	0
Detroit (			14.2	28	1		12/25	New York Jets*	1	16	16.0	16
Green Ba	4 1 1	84	12.0	23	0		12/31	at Indianapolis*	3	39	13.0	18
Houstor	* *	200	14.3	57t				Totals	59	677	11.5	46
Indianap			18.3	74t								
Jackson			16.5	46	0			ame-By-Game Rece				
Kansas (			23.5	77t			Date				Avg.	
Minneso		171	13.2	59t			09/11	Denver*	5	40	8.0	12
	gland (13) 55	583	10.6	44	5		09/18	at New York Jets*	3	21	7.0	9
New Orl		25	6.3	12t			09/25	Carolina*	6	93	15.5	42t
	k Giants (1) 3	19	6.3	9	0		10/09	at Buffalo*	4	60	15.0	30
	k Jets (12) 47	664	14.1	39	3		10/16	at Tampa Bay*	3	50	16.7	31
Oakland		345	17.3	40	1		10/21	Kansas City*	2	88	44.0	77t
Philadelp			17.2	38	0		10/30	at New Orleans*	4	25	6.3	12t
Pittsburg		74	10.6	19	0		11/06	Atlanta*	3	40	13.3	23
St. Louis		187	26.7	71t			11/13	New England*	6	69	11.5	17
San Dieg		234	14.6	49	3		11/20	at Cleveland*	3	12	4.0	5
	ncisco (2) 7	91	13.0	25t			11/27	at Oakland*	6	101	16.8	24
Seattle (		179	14.9	43	1		12/04	Buffalo*	15	238	15.9	57
Tampa B			16.7	31	0		12/11	at San Diego*	8	121	15.1	35t
Tennesse			14.4	39	2		12/18	New York Jets*	4	34	8.5	13
Washing	, . ,		15.6	31	0		12/24	Tennessee*	5	51	10.2	20
Totals (	113) 456 6	521	143	77t	48		01/01	at New England*	5	75	15.0	20
						de esta	01/01				126	77.
Total nur	mber of games aga	inst ea	ach opp	onent i		thesis.		Totals	82	1118	13.6	77t
Total nur		inst ea	ach opp	onent i mi)	n paren	thesis.		Totals ame-By-Game Rece	82 iving	1118	13.6 Avg.	
Total nur	mber of games aga	inst ea	ach opp g (Miai	onent i mi)	n paren		2004 G	Totals ame-By-Game Rece	82 iving	1118		
Total nur 2007 Ga Date	mber of games aga ame-By-Game Rec Opponent	inst ea eivin No.	ach opp g (Miai Yards	onent i mi) Avg.	n paren Long	TD	2004 G	Totals ame-By-Game Rece Opponent	82 iving No.	1118 J Yards	Avg.	Long
Total nur 2007 Ga Date 09/09	mber of games aga ame-By-Game Rec Opponent at Washington*	eivin No. 6	ach opp g (Miai Yards 92	oonenti mi) Avg. 15.3	n paren <b>Long</b> 28	<b>TD</b> 0	<b>2004 G Date</b> 09/11	Totals  ame-By-Game Rece Opponent Tennessee*	82 iving No.	1118 J Yards 35	<b>Avg.</b> 5.8	Long 10
<b>2007 Ga Date</b> 09/09 09/16	mber of games aga ame-By-Game Rec Opponent at Washington* Dallas*	eivin No. 6	g (Miai Yards 92 109	mi) Avg. 15.3 12.1	n paren Long 28 24	<b>TD</b> 0 0	2004 G Date 09/11 09/19	Totals  ame-By-Game Rece Opponent Tennessee* at Cincinnati*	82 iving No. 6 5	1118 Yards 35 69 15	<b>Avg.</b> 5.8 13.8	Long 10 20 9
<b>2007 Ga Date</b> 09/09 09/16 09/23	ame-By-Game Rec Opponent at Washington* Dallas* at New York Jets	eiving No. 6 9	g (Miai Yards 92 109 101	mi) Avg. 15.3 12.1 16.8	Long 28 24 26	<b>TD</b> 0 0 0	<b>2004 G</b> a <b>Date</b> 09/11 09/19 09/26	Totals  ame-By-Game Rece Opponent Tennessee* at Cincinnati* Pittsburgh*	82 iving No. 6 5	1118 Yards 35 69 15	<b>Avg.</b> 5.8 13.8 7.5	Long 10 20 9
Total nur 2007 Ga Date 09/09 09/16 09/23 09/30	ame-By-Game Rec Opponent at Washington* Dallas* at New York Jets Oakland*	eivin No. 6 9 6 2	g (Miai Yards 92 109 101 21	mi) Avg. 15.3 12.1 16.8 10.5	Long 28 24 26 13	<b>TD</b> 0 0 0 0	2004 Ga Date 09/11 09/19 09/26 10/03	Totals  ame-By-Game Rece Opponent Tennessee* at Cincinnati* Pittsburgh* New York Jets	82 No. 6 5 2	1118 Yards 35 69 15	Avg. 5.8 13.8 7.5 nactive	Long 10 20 9
Total nur 2007 Ga Date 09/09 09/16 09/23 09/30 10/07	mber of games aga ame-By-Game Rec Opponent at Washington* Dallas* at New York Jets Oakland* at Houston*	<b>Eeivin No.</b> 6 9 6 2 2	g (Miai Yards 92 109 101 21	mi) Avg. 15.3 12.1 16.8 10.5 9.5	Long 28 24 26 13 10	<b>TD</b> 0 0 0 0 0 0	2004 G Date 09/11 09/19 09/26 10/03 10/10	Totals  ame-By-Game Rece Opponent Tennessee* at Cincinnati* Pittsburgh* New York Jets at New England*	82 No. 6 5 2	1118 Yards 35 69 15 li 37	Avg. 5.8 13.8 7.5 nactive 6.2	Long 10 20 9
Total nur 2007 Ga Date 09/09 09/16 09/23 09/30 10/07	mber of games aga ame-By-Game Rec Opponent at Washington* Dallas* at New York Jets Oakland* at Houston* at Cleveland*	<b>Seivin No.</b> 6  9  6  2  2	g (Miai Yards 92 109 101 21 19	mi) Avg. 15.3 12.1 16.8 10.5 9.5 12.2	Long 28 24 26 13 10 23	<b>TD</b> 0 0 0 0 0 0 0	2004 Ga Date 09/11 09/19 09/26 10/03 10/10 10/17	Totals ame-By-Game Rece Opponent Tennessee* at Cincinnati* Pittsburgh* New York Jets at New England* at Buffalo*	82 No. 6 5 2 6 3	1118 Yards 35 69 15 II 37 23	Avg. 5.8 13.8 7.5 nactive 6.2 7.7	Long 10 20 9 10t 11
2007 Ga Date 09/09 09/16 09/23 09/30 10/07 10/14	mber of games aga ame-By-Game Rec Opponent at Washington* Dallas* at New York Jets Oakland* at Houston* at Cleveland*	eiving No. 6 9 6 2 2 6 31	g (Miar Yards 92 109 101 21 19 73 415	mi) Avg. 15.3 12.1 16.8 10.5 9.5 12.2 13.4	Long 28 24 26 13 10 23 28	<b>TD</b> 0 0 0 0 0 0 0	2004 G Date 09/11 09/19 09/26 10/03 10/10 10/17 10/24	Totals  ame-By-Game Rece Opponent Tennessee* at Cincinnati* Pittsburgh* New York Jets at New England* at Buffalo* St. Louis*	82 No. 6 5 2 6 3	1118 Yards 35 69 15 II 37 23 128	Avg. 5.8 13.8 7.5 nactive 6.2 7.7 42.7	Long 10 20 9 10t 11 71t
2007 Ga Date 09/09 09/16 09/23 09/30 10/07 10/14	mber of games aga me-By-Game Rec Opponent at Washington* Dallas* at New York Jets Oakland* at Cleveland* Totals	ceiving No. 6 9 6 2 2 6 31	g (Miar Yards 92 109 101 21 19 73 415	mi) Avg. 15.3 12.1 16.8 10.5 9.5 12.2 13.4 Diego)	Long 28 24 26 13 10 23 28	<b>TD</b> 0 0 0 0 0 0 0	2004 Gi Date 09/11 09/19 09/26 10/03 10/10 10/17 10/24 11/01	Totals  ame-By-Game Rece Opponent Tennessee* at Cincinnati* Pittsburgh* New York Jets at New England* at Buffalo* St. Louis* at New York Jets*	82 No. 6 5 2 6 3 3	1118 Yards 35 69 15 II 37 23 128 29	Avg. 5.8 13.8 7.5 nactive 6.2 7.7 42.7 9.7	Long 10 20 9 10t 11 71t 13
Total nur 2007 Ga Date 09/09 09/16 09/23 09/30 10/07 10/14	mber of games aga  me-By-Game Rec Opponent at Washington* Dallas* at New York Jets Oakland* at Houston* at Cleveland* Totals  me-By-Game Rec	ceiving No. 6 9 6 2 2 6 31	g (Miar Yards 92 109 101 21 19 73 415	mi) Avg. 15.3 12.1 16.8 10.5 9.5 12.2 13.4 Diego)	Long 28 24 26 13 10 23 28	<b>TD</b> 0 0 0 0 0 0 0 0 0 0	2004 Gr Date 09/11 09/19 09/26 10/03 10/10 10/17 10/24 11/01 11/07	Totals  ame-By-Game Rece Opponent Tennessee* at Cincinnati* Pittsburgh* New York Jets at New England* at Buffalo* St. Louis* at New York Jets* Arizona*	82 No. 6 5 2 6 3 3 7	1118 Yards 35 69 15 137 23 128 29 104	Avg. 5.8 13.8 7.5 nactive 6.2 7.7 42.7 9.7 14.9	Long 10 20 9 10t 11 71t 13 30
Total nur 2007 Ga Date 09/09 09/16 09/23 09/30 10/07 10/14 2007 Ga Date	mber of games aga  me-By-Game Rec Opponent  at Washington* Dallas* at New York Jets Oakland* at Houston* at Cleveland* Totals  me-By-Game Rec Opponent	eiving No. 6 9 6 2 2 6 31 ceiving	g (Miai Yards 92 109 101 21 19 73 415 g (San Yards	mi) Avg. 15.3 12.1 16.8 10.5 9.5 12.2 13.4 Diego) Avg.	Long 28 24 26 13 10 23 28 Long	TD 0 0 0 0 0 0 0 0 0 0 TD	2004 G Date 09/11 09/19 09/26 10/03 10/10 10/17 10/24 11/01 11/07 11/21	Totals  ame-By-Game Rece Opponent Tennessee* at Cincinnati* Pittsburgh* New York Jets at New England* at Buffalo* St. Louis* at New York Jets* Arizona* at Seattle*	82 iving No. 6 5 2 6 3 3 7 9	1118 Yards 35 69 15 15 23 128 29 104 103	Avg. 5.8 13.8 7.5 nactive 6.2 7.7 42.7 9.7 14.9 11.4	Long 10 20 9 10t 11 71t 13 30 28
2007 Ga Date 09/09 09/16 09/23 09/30 10/07 10/14  2007 Ga Date 10/28	mber of games aga  me-By-Game Rec Opponent  at Washington* Dallas* at New York Jets Oakland* at Houston* at Cleveland* Totals  me-By-Game Rec Opponent Houston*	eiving No. 6 9 6 2 2 6 31 eeiving No. 2	g (Miai Yards 92 109 101 21 19 73 415 g (San Yards	mi) Avg. 15.3 12.1 16.8 10.5 9.5 12.2 13.4  Diego) Avg. 17.5	Long 28 24 26 13 10 23 28 Long 21	TD 0 0 0 0 0 0 0 0 0 0 0 TD 1	2004 Ga Date 09/11 09/19 09/26 10/03 10/10 10/17 10/24 11/01 11/07 11/21 11/28	Totals  ame-By-Game Rece Opponent Tennessee* at Cincinnati* Pittsburgh* New York Jets at New England* at Buffalo* St. Louis* at New York Jets* Arizona* at Seattle* at San Francisco*	82 iving No. 6 5 2 6 3 3 7 9 5	1118 Yards 35 69 15 15 23 128 29 104 103 64	Avg. 5.8 13.8 7.5 nactive 6.2 7.7 42.7 9.7 14.9 11.4 12.8	Long 10 20 9 10t 11 71t 13 30 28 25t
2007 Ga Date 09/09 09/16 09/23 09/30 10/07 10/14 2007 Ga Date 10/28 11/04	mber of games aga me-By-Game Rec Opponent at Washington* Dallas* at New York Jets Oakland* at Houston* at Cleveland* Totals me-By-Game Rec Opponent Houston* at Minnesota*	eivin No. 6 9 6 2 2 6 31 eivin No. 2	g (Miar Yards 92 109 101 21 19 73 415 g (San Yards 59	mi) Avg. 15.3 12.1 16.8 10.5 9.5 12.2 13.4 Diego) Avg. 17.5 11.8	Long 28 24 26 13 10 23 28 Long 21 19	TD 0 0 0 0 0 0 0 0 0 0 0 0 0 0 0 0 0 0 0	2004 G Date 09/11 09/19 09/26 10/03 10/10 10/17 10/24 11/01 11/07 11/21 11/28 12/05	Totals  ame-By-Game Rece Opponent Tennessee* at Cincinnati* Pittsburgh* New York Jets at New England* at Buffalo* St. Louis* at New York Jets* Arizona* at Seattle* at San Francisco* Buffalo*	82 No. 6 5 2 6 3 3 7 9 5 5	1118 Yards 35 69 15 II 37 23 128 29 104 103 64 49	Avg. 5.8 13.8 7.5 nactive 6.2 7.7 42.7 9.7 14.9 11.4 12.8 9.8	Long 10 20 9 10t 11 71t 13 30 28 25t 18 14 11
<b>2007 Ga Date</b> 09/09 09/16 09/23 09/30 10/07 10/14 <b>2007 Ga Date</b> 10/28 11/04 11/11	mber of games aga  me-By-Game Rec Opponent at Washington* Dallas* at New York Jets Oakland* at Houston* at Cleveland* Totals  ame-By-Game Rec Opponent Houston* at Minnesota* Indianapolis	ceivin No. 6 9 6 2 2 6 31 Seeivin No. 2 5	g (Miar Yards 92 109 101 21 19 73 415 g (San Yards 59 17	mi) Avg. 15.3 12.1 16.8 10.5 9.5 12.2 13.4 Diego) Avg. 17.5 11.8 8.5 23.3 4.4	Long 28 24 26 13 10 23 28 Long 21 19 12	TD 0 0 0 0 0 0 0 TD 1 0 0 0	2004 Gi Date 09/11 09/19 09/26 10/03 10/10 10/17 10/24 11/01 11/07 11/21 11/28 12/05 12/12	Totals  ame-By-Game Rece Opponent Tennessee* at Cincinnati* Pittsburgh* New York Jets at New England* at Buffalo* St. Louis* at New York Jets* Arizona* at Seattle* at San Francisco* Buffalo* at Denver*	82 No. 6 5 2 6 3 3 7 9 5 5 5	1118 Yards 35 69 15 17 23 128 29 104 103 64 49 47	Avg. 5.8 13.8 7.5 nactive 6.2 7.7 42.7 9.7 14.9 11.4 12.8 9.8 9.4	Long 10 20 9 10t 11 71t 13 30 28 25t 18 14
2007 Ga Date 09/09 09/16 09/23 09/30 10/07 10/14 2007 Ga Date 10/28 11/04 11/11 11/18	mber of games aga  ame-By-Game Rec Opponent  at Washington* Dallas* at New York Jets Oakland* at Houston* at Cleveland* Totals  ame-By-Game Rec Opponent Houston* at Minnesota* Indianapolis at Jacksonville	No. 6 9 6 2 2 6 31 No. 2 5 4	g (Miar Yards 92 109 101 21 19 73 415 g (San Yards 35 59 17 93	mi) Avg. 15.3 12.1 16.8 10.5 9.5 12.2 13.4 Diego) Avg. 17.5 11.8 8.5 23.3	Long 28 24 26 13 10 23 28 Long 21 19 12 44	TD 0 0 0 0 0 0 0 0 0 0 0 0 0 0 0 0 0 0 0	2004 G: Date 09/11 09/19 09/26 10/03 10/10 10/17 10/24 11/01 11/07 11/21 11/28 12/05 12/12 12/20	Totals  ame-By-Game Rece Opponent Tennessee* at Cincinnati* Pittsburgh* New York Jets at New England* at Buffalo* St. Louis* at New York Jets* Arizona* at Seattle* at San Francisco* Buffalo* at Denver* New England*	82 iving No. 6 5 2 6 3 3 7 9 5 5 5 3	Yards 35 69 15 37 23 128 29 104 103 64 49 47 24	Avg. 5.8 13.8 7.5 nactive 6.2 7.7 42.7 9.7 14.9 11.4 12.8 9.8 9.4 8.0	Long 10 20 9 10t 11 71t 13 30 28 25t 18 14 11 10 76t
2007 Ga Date 09/09 09/16 09/23 09/30 10/07 10/14 2007 Ga Date 10/28 11/04 11/11 11/18 11/25	mber of games aga  ame-By-Game Rec Opponent  at Washington* Dallas* at New York Jets Oakland* at Cleveland* Totals  ame-By-Game Rec Opponent Houston* at Minnesota* Indianapolis at Jacksonville Baltimore*	No. 6 9 6 2 2 6 31 No. 2 5 2 4 5 5	g (Miar Yards 92 109 101 21 19 73 415 g (San Yards 35 59 17 93 22	mi) Avg. 15.3 12.1 16.8 10.5 9.5 12.2 13.4 Diego) Avg. 17.5 11.8 8.5 23.3 4.4	Long 28 24 26 13 10 23 28 Long 21 19 12 44 7	TD 0 0 0 0 0 0 0 0 0 0 0 0 0 0 0 0 0 0 0	2004 Gr Date 09/11 09/19 09/26 10/03 10/17 10/24 11/01 11/07 11/21 11/28 12/05 12/12 12/20 12/26	Totals  ame-By-Game Rece Opponent Tennessee* at Cincinnati* Pittsburgh* New York Jets at New England* at Buffalo* St. Louis* at New York Jets* Arizona* at Seattle* at San Francisco* Buffalo* t Denver* New England* Cleveland*	82 iving No. 6 5 2 6 3 3 7 9 5 5 5 5 3 3 3 3 3 3 3 3 3 3 3 3 3 5	1118 Yards 35 69 15 10 37 23 128 29 104 103 64 49 47 24 25	Avg. 5.8 13.8 7.5 nactive 6.2 7.7 42.7 9.7 14.9 11.4 12.8 9.8 9.4 8.0 8.3	Long 10 20 9 10t 11 71t 13 30 28 25t 18 14 11 10
Total nur  2007 Ga Date 09/09 09/16 09/23 09/30 10/07 10/14  2007 Ga Date 10/28 11/04 11/11 11/18 11/25 12/02	mber of games aga  me-By-Game Rec Opponent  at Washington* Dallas* at New York Jets Oakland* at Houston* at Cleveland* Totals  me-By-Game Rec Opponent Houston* at Minnesota* Indianapolis at Jacksonville Baltimore* at Kansas City*	eeiving  No. 6 9 6 2 2 6 31  ceiving  No. 2 5 2 4 5 2	g (Miar Yards 92 109 101 21 19 73 415 g (San Yards 35 59 17 93 22	mi) Avg. 15.3 12.1 16.8 10.5 9.5 12.2 13.4 Diego) Avg. 17.5 11.8 8.5 23.3 4.4 25.0	Long 28 24 26 13 10 23 28 Long 21 19 12 44 7 37	TD 0 0 0 0 0 0 0 0 0 0 0 0 0 0 0 0 0 0 0	2004 Gr Date 09/11 09/19 09/26 10/03 10/17 10/24 11/01 11/07 11/21 11/28 12/05 12/12 12/20 12/26	Totals  ame-By-Game Rece Opponent Tennessee* at Cincinnati* Pittsburgh* New York Jets at New England* at Buffalo* St. Louis* at New York Jets* Arizona* at Seattle* at San Francisco* Buffalo* at Denver* New England* Cleveland* at Baltimore*	82 iving No. 6 5 2 6 3 3 7 9 5 5 5 5 3 4	1118 Yards 35 69 15 16 37 23 128 29 104 103 64 49 47 24 25 146	Avg. 5.8 13.8 7.5 nactive 6.2 7.7 42.7 9.7 14.9 11.4 12.8 9.4 8.0 8.3 36.5	Long 10 20 9 10t 11 71t 13 30 28 25t 18 14 11 10 76t
Total nur  2007 Ga Date 09/09 09/16 09/23 09/30 10/07 10/14  2007 Ga Date 11/04 11/11 11/18 11/25 12/02 12/09	mber of games aga  me-By-Game Rec Opponent  at Washington* Dallas* at New York Jets Oakland* at Cleveland* Totals  me-By-Game Rec Opponent Houston* at Minnesota* Indianapolis at Jacksonville Baltimore* at Kansas City* at Tennessee*	eeiving  No. 6 9 6 2 2 6 31  ceiving  No. 2 5 2 4 5 2 4	g (Mian Yards 92 109 101 21 19 73 415 g (San Yards 35 59 17 93 22 50 90	mi) Avg. 15.3 12.1 16.8 10.5 9.5 12.2 13.4 Diego) Avg. 17.5 11.8 8.5 23.3 4.4 25.0 22.5	Long 28 24 26 13 10 23 28 Long 21 19 12 44 7 7 37 28	TD 0 0 0 0 0 0 0 0 0 0 0 0 0 0 0 0 0 0 0	2004 Gr Date 09/11 09/19 09/26 10/03 10/10 10/17 10/24 11/01 11/21 11/28 12/05 12/12 12/20 12/26 01/02	Totals  ame-By-Game Rece Opponent Tennessee* at Cincinnati* Pittsburgh* New York Jets at New England* at Buffalo* St. Louis* at New York Jets* Arizona* at Seattle* at San Francisco* Buffalo* at Denver* New England* Cleveland* at Baltimore*	82 No. 652 6333795553344 69	1118  Yards 35 69 15 103 128 29 104 103 64 49 47 24 25 146 898	Avg. 5.8 13.8 7.5 nactive 6.2 7.7 42.7 9.7 14.9 11.4 12.8 9.4 8.0 8.3 36.5	Long 10 20 9 10t 11 71t 13 30 28 25t 18 14 11 10 76t
Z007 Ga Date 09/09 09/16 09/23 10/07 10/14  Z007 Ga Date 10/28 11/04 11/11 11/18 11/25 12/09 12/16	mber of games aga  ame-By-Game Rec Opponent  at Washington* Dallas* at New York Jets Oakland* at Houston* at Cleveland* Totals  ame-By-Game Rec Opponent Houston* at Minnesota* Indianapolis at Jacksonville Baltimore* at Kansas City* at Tennessee* Detroit	inst eaceiving No. 6 9 6 2 2 6 31  ceiving No. 2 5 2 4 5 2 4 4	g (Mianach opp: g (Mianach opp: g 22 109 1001 211 199 73 415 415 599 177 933 222 500 90 69	mi) Avg. 15.3 12.1 16.8 10.5 9.5 12.2 13.4 Diego) Avg. 17.5 11.8 8.5 23.3 4.4 25.0 22.5 17.3 17.8 16.3	Long 28 24 26 13 10 23 28 Long 21 19 12 44 7 7 28 28 28	TD 0 0 0 0 0 0 0 0 0 0 0 0 0 0 0 0 0 0 0	2004 Gr Date 09/11 09/19 09/26 10/03 10/10 10/17 10/24 11/01 11/21 11/28 12/05 12/12 12/20 12/26 01/02	Totals  ame-By-Game Rece Opponent Tennessee* at Cincinnati* Pittsburgh* New York Jets at New England* at Buffalo* St. Louis* at New York Jets* Arizona* at Seattle* at San Francisco* Buffalo* at Denver* New England* Cleveland* at Baltimore* Totals  ame-By-Game Rece	82 iving No. 652 633379555334 69	1118 yYards 35 69 15 10 37 23 128 29 104 103 64 49 47 24 25 146 898	Avg. 5.8 13.8 7.5 nactive 6.2 7.7 42.7 9.7 14.9 11.4 12.8 9.4 8.0 8.3 36.5	Long 10 20 9 10t 11 71t 13 30 28 25t 18 14 11 10 76t 76t
Total nur  2007 Ga Date 09/09 09/16 09/23 09/30 10/07 10/14  2007 Ga Date 10/28 11/04 11/11 11/18 11/25 12/02 12/09 12/16 12/24 12/30	mber of games aga  me-By-Game Rec Opponent  at Washington* Dallas* at New York Jets Oakland* at Cleveland* Totals  me-By-Game Rec Opponent Houston* at Minnesota* Indianapolis at Jacksonville Baltimore* at Kansas City* at Tennessee* Detroit Denver* at Oakland* Totals	ceiving No. 6 9 6 2 2 6 31 ceiving No. 2 5 2 4 4 4 4 4	g (Miala Yards 92 109 101 21 19 73 415 8 59 17 93 22 50 90 69 71 49	mi) Avg. 15.3 12.1 16.8 10.5 9.5 12.2 13.4 Diego) Avg. 17.5 11.8 23.3 4.4 25.0 22.5 17.3 17.8 16.3 15.9	Long 28 24 26 13 100 23 28 Long 21 19 12 44 7 7 37 28 28 30	TD 0 0 0 0 0 0 0 0 0 0 0 0 0 0 0 0 0 0 0	2004 Gr Date 09/11 09/19 09/26 10/03 10/10 10/17 10/24 11/01 11/07 11/21 11/28 12/05 12/12 12/26 01/02 2003 Gr Date 09/07	Totals  ame-By-Game Rece Opponent Tennessee* at Cincinnati* Pittsburgh* New York Jets at New England* at Buffalo* St. Louis* at New York Jets* Arizona* at Seattle* at San Francisco* Buffalo* at Denver* New England* cleveland* at Baltimore* Totals  ame-By-Game Rece Opponent Houston*	82 iving No. 652 633379555334 69	1118 y Yards 35 69 15 10 128 29 104 103 64 49 47 24 25 146 898 y Yards 18 18 18 18 19 10 10 10 10 10 10 10 10 10 10	Avg. 5.8 13.8 7.5 nactive 6.2 7.7 42.7 14.9 11.4 12.8 9.8 9.4 8.0 8.3 36.5 13.0 Avg. 16.9	Long 10 20 9 10t 11 71t 13 30 28 14 11 10 76t 76t
Total nur  2007 Ga Date 09/09 09/16 09/23 10/07 10/14  2007 Ga Date 10/28 11/04 11/11 11/18 11/25 12/09 12/16 12/24 12/30 01/06	mber of games aga  ame-By-Game Rec Opponent  at Washington* Dallas* at New York Jets Oakland* at Houston* at Cleveland* Totals  ame-By-Game Rec Opponent Houston* at Minnesota* Indianapolis at Jacksonville Baltimore* at Kansas City* at Tennessee* Deroit Denver* at Oakland* Totals  Tennessee*+	inst eace in	g (Miai Yards 92 109 101 21 19 73 415 g (San Yards 35 59 17 93 22 50 90 69 97 149	mi) Avg. 15.3 12.1 16.8 10.5 9.5 12.2 13.4 Diego) Avg. 17.5 11.8 8.5 23.3 4.4 25.0 22.5 17.3 17.8 16.3	Long 28 24 26 13 10 23 28 Long 21 19 12 44 7 7 37 28 28 30 19t	TD 0 0 0 0 0 0 0 0 0 0 0 0 0 0 0 0 0 0 0	2004 Gr Date 09/11 09/19 09/26 10/03 10/10 10/17 11/01 11/07 11/21 11/28 12/05 12/12 12/20 01/02 2003 Gr Date 09/07 09/14	Totals  ame-By-Game Rece Opponent Tennessee* at Cincinnati* Pittsburgh* New York Jets at New England* at Buffalo* St. Louis* at New York Jets* Arizona* at Seattle* at San Francisco* Buffalo* at Denver* New England* cleveland* at Baltimore* Totals  ame-By-Game Rece Opponent	82 iving No. 6 5 2 6 3 3 7 9 5 5 5 3 4 69 iving No. 7 4	1118  y Yards  35 69 15 103 72 23 128 109 104 103 64 49 47 24 25 146 898  y Yards 118 91	Avg. 5.8 13.8 7.5 nactive 6.2 7.7 42.7 9.7 14.9 9.1 4.9 9.8 3.36.5 13.0	Long 10 20 9 10t 11 71t 13 30 28 25t 18 14 11 10 76t 76t
Total nur  2007 Ga Date 09/09 09/16 09/23 10/07 10/14  2007 Ga Date 10/28 11/04 11/11 11/18 11/25 12/02 12/16 12/24 12/30 01/06 01/13	mber of games aga  ame-By-Game Rec Opponent  at Washington* Dallas* at New York Jets Oakland* at Houston* at Cleveland* Totals  ame-By-Game Rec Opponent Houston* at Minnesota* Indianapolis at Jacksonville Baltimore* at Kansas City* at Tennessee* Dervoit Denver* at Oakland* Totals  Tennessee+ at Indianapolis*+	inst eaceiving No. 6 9 6 2 2 6 31 No. 2 5 2 4 4 4 3 35 6 3	g g (Miai Yards 92 109 101 21 19 73 415 g (San Yards 35 59 177 93 22 50 90 69 71 49 555	mi) Avg. 15.3 12.1 16.8 10.5 9.5 12.2 13.4 Diego) Avg. 17.5 11.8 8.5 23.3 4.4 25.0 25.7 317.8 16.3 15.9 22.3	Long 28 24 26 13 10 23 28 Long 21 19 12 44 7 7 37 28 8 30 19t 44 3 30 30t 49 30t 40 30	TD 0 0 0 0 0 0 0 0 0 0 0 0 0 0 0 0 0 0 0	2004 Gr Date 09/11 09/19 09/26 10/03 10/10 10/17 11/24 11/07 11/21 11/28 12/05 12/12 12/20 01/02 2003 Gr Date 09/07 09/14	Totals  ame-By-Game Rece Opponent Tennessee* at Cincinnati* Pittsburgh* New York Jets at New England* at Buffalo* St. Louis* at New York Jets* Arizona* at Seattle* at San Francisco* Buffalo* at Denver* New England* Cleveland* at Baltimore* Totals  ame-By-Game Rece Opponent Houston* at New York Jets* Buffalo*	82 iving No. 6 5 2 6 3 3 7 9 5 5 5 3 3 4 69 iving No. 7 4 5	1118 35 69 15 103 128 29 104 103 64 49 47 24 25 146 898 118 91 51	Avg. 5.8 13.8 7.5 nactive 6.2 7.7 14.9 9.7 11.4 12.8 9.8 9.4 8.0 8.3 36.5 13.0 Avg. 16.9 22.8 10.2	Long 10 20 9 10t 11 13 30 28 25t 18 14 11 10 76t Cong 57t 39 12t
Total nur  2007 Ga Date 09/09 09/16 09/23 10/07 10/14  2007 Ga Date 10/28 11/04 11/11 11/18 11/25 12/09 12/16 12/24 12/30 01/06	mber of games aga  ame-By-Game Rec Opponent  at Washington* Dallas* at New York Jets Oakland* at Cleveland* Totals  ame-By-Game Rec Opponent Houston* at Minnesota* Indianapolis at Jacksonville Baltimore* at Kansas City* at Tennessee* Detroit Denver* at Oakland* Totals  Tennessee*+ at Indianapolis*+ at Indianapolis*+ at New England+	inst ea ceivin No. 6 9 6 2 2 6 31 No. 2 5 2 4 4 5 2 4 4 4 4 3 3 5 6 7	g g (Miai Yards 92 109 101 21 19 73 415 9g (San Yards 35 59 17 93 922 50 90 69 97 1 49 555 121 67 90	mi) Avg. 15.3 12.1 16.8 10.5 12.2 13.4 Diego) Avg. 17.5 11.8 8.5 22.5 17.3 17.8 16.3 15.9 20.2 22.3 12.9	Long 28 24 26 13 10 23 28 Long 21 19 12 44 7 7 37 28 8 30 19t 44 39 30t 20	TD 0 0 0 0 0 0 0 0 0 0 0 0 0 0 0 0 0 0 0	2004 Gr Date 09/11 09/19 09/26 10/03 10/17 10/24 11/01 11/07 11/21 11/28 12/05 12/12 12/26 01/02 2003 Gr Date 09/07 09/14 10/05	Totals  ame-By-Game Rece Opponent Tennessee* at Cincinnati* Pittsburgh* New York Jets at New England* at Buffalo* St. Louis* at New York Jets* Arizona* at Seattle* at San Francisco* Buffalo* at Denver* New England* Cleveland* at Baltimore* Totals  ame-By-Game Rece Opponent Houston* at New York Jets* at New York Jets*	82 iving No. 6 5 2 6 3 3 7 9 5 5 5 3 4 69 iving No. 7 4 5 5 3 4 6 6 7 9 8 8 8 8 8 8 8 8 8 8 8 8 8	1118  / Yards 35 69 15 103 128 29 104 103 64 49 47 24 25 146 898 / Yards 118 91 51 19	Avg. 5.8 13.8 7.5 mactive 6.2 7.7 42.7 9.7 14.9 91.4 8.0 8.3 36.5 13.0 Avg. 16.9 22.8 10.2 6.3	Long 10 20 9 10t 11 71t 13 30 28 25t 18 14 11 10 76t 76t Long 57t 39 12t 9
Total nur  2007 Ga Date 09/09 09/16 09/23 10/07 10/14  2007 Ga Date 10/28 11/04 11/11 11/18 11/25 12/02 12/16 12/24 12/30 01/06 01/13	mber of games aga  ame-By-Game Rec Opponent  at Washington* Dallas* at New York Jets Oakland* at Houston* at Cleveland* Totals  ame-By-Game Rec Opponent Houston* at Minnesota* Indianapolis at Jacksonville Baltimore* at Kansas City* at Tennessee* Dervoit Denver* at Oakland* Totals  Tennessee+ at Indianapolis*+	inst eaceiving No. 6 9 6 2 2 6 31 No. 2 5 2 4 4 4 3 35 6 3	g g (Miai Yards 92 109 101 21 19 73 415 g (San Yards 35 59 177 93 22 50 90 69 71 49 555	mi) Avg. 15.3 12.1 16.8 10.5 9.5 12.2 13.4 Diego) Avg. 17.5 11.8 8.5 23.3 4.4 25.0 25.7 317.8 16.3 15.9 22.3	Long 28 24 26 13 10 23 28 Long 21 19 12 44 7 7 37 28 8 30 19t 44 39 30t 49 30t 40 30t	TD 0 0 0 0 0 0 0 0 0 0 0 0 0 0 0 0 0 0 0	2004 Gr Date 09/11 09/19 09/26 10/03 10/17 10/24 11/01 11/07 11/21 11/28 12/05 12/12 12/20 01/02  2003 Gr Date 09/07 09/14 09/21 10/05 10/12	Totals  ame-By-Game Rece Opponent Tennessee* at Cincinnati* Pittsburgh* New York Jets at New England* at Buffalo* St. Louis* at New York Jets* at New York Jets* at Seattle* at San Francisco* Buffalo* at Denver* New England* cleveland* at Baltimore* Totals  ame-By-Game Rece Opponent Houston* at New York Jets* at New York Jets*	82 iving No. 6 5 2 6 3 3 7 9 5 5 5 3 3 4 69 iving No. 7 9 5 5 5 5 7 9 5 5 5 6 6 7 9 6 7 7 9 8 8 8 8 8 9 8 9 8 9 8 8 8 9 8 8 8 8 8 8 8 8 8 8 8 8 8	1118  Yards 35 69 15 103 128 29 104 49 47 24 49 47 25 146 898  Yards 118 91 51 19 17	Avg. 5.8 13.8 7.5 nactive 6.2 7.7 42.7 9.7 14.9 11.4 8.0 3.36.5 13.0 Avg. 16.9 22.8 10.2 6.3 8.5	Long 10 20 9 10t 11 71t 13 30 28 25t 18 14 11 10 76t 76t Long 57t 39 9 9
Total nur  2007 Ga Date 09/09 09/16 09/23 09/30 10/07 10/14  2007 Ga Date 10/28 11/04 11/11 11/18 11/25 12/02 12/09 12/16 12/24 12/30 01/06 01/13 01/20	mber of games aga me-By-Game Rec Opponent at Washington* Dallas* at New York Jets Oakland* at Cleveland* Totals  me-By-Game Rec Opponent Houston* at Minnesota* Indianapolis at Jacksonville Baltimore* at Kansas City* at Tennessee* Detroit Denver* at Oakland* Totals  Tennessee*+ at Indianapolis*+ at Indianapolis*+ at New England+ Totals	inst eaceiving No. 6 9 6 2 2 6 31 ceiving No. 2 5 2 4 4 4 3 335 6 3 7 16	g g (Miai Yards 92 109 101 21 19 73 415 g (San Yards 35 59 91 71 93 22 50 69 71 49 90 69 71 67 90 278	mi) Avg. 15.3 12.1 16.8 10.5 12.2 13.4 Diego) Avg. 17.5 11.8 8.5 22.5 17.3 17.8 16.3 15.9 20.2 22.3 12.9	Long 28 24 26 13 10 23 28 Long 21 19 12 44 7 7 37 28 8 30 19t 44 39 30t 20	TD 0 0 0 0 0 0 0 0 0 0 0 0 0 0 0 0 0 0 0	2004 Gr Date 09/11 09/19 09/26 10/03 10/10 10/17 11/21 11/28 11/21 11/28 12/05 12/12 12/20 01/02 2003 Gr 09/07 09/14 09/21 10/05 10/12	Totals  ame-By-Game Rece Opponent Tennessee* at Cincinnati* Pittsburgh* New York Jets at New England* at New York Jets* Arizona* at Seattle* at Seattle* at San Francisco* Buffalo* st Denver* New England* Cleveland* at Baltimore* Totals  ame-By-Game Rece Opponent Houston* at New York Jets* Buffalo* at New York Giants at Jacksonville* New England*	82 iving No. 652 633 795553 469 iving No. 7453 23	1118  Yards 35 69 15 11 23 128 29 104 103 64 49 47 25 146 898  Yards 11 19 17 30	Avg. 5.8 13.8 7.5 nactive 6.2 7.7 42.7 9.7 14.9 11.4 14.8 13.6 9.8 9.4 8.0 3.36.5 13.0 Avg. 16.9 22.8 10.2 6.3 5.0 10.0	Long 10 20 9 10t 111 71t 13 30 28 25t 18 14 11 10 76t 76t Long 57t 39 12t 9 9 13
2007 Ga Date 09/09 09/16 09/23 10/07 10/14  2007 Ga Date 10/28 11/04 11/11 11/18 11/25 12/02 12/09 12/16 12/24 12/30 01/06 01/13 01/20  2006 Ga	mber of games aga  ame-By-Game Rec Opponent  at Washington* Dallas* at New York Jets Oakland* at Houston* at Cleveland* Totals  ame-By-Game Rec Opponent Houston* at Minnesota* Indianapolis at Jacksonville Baltimore* at Kansas City* at Tennessee* at Cakland* Totals  Tennessee*+ at Indianapolis*+ at New England+ Totals  ame-By-Game Rec Opponent Houston* at Minnesota* Indianapolis at Tennessee* at Tennessee* at Indianapolis*+ at New England+ Totals  ame-By-Game Rec Opponent Houston* at Minnesota* Indianapolis* at Tennessee* At Indianapolis* at New England+ Totals	inst ea ceiving 6 9 6 2 2 6 31 1 ceiving 7 16 ceiving	g g (Miai Yards 92 109 101 21 19 73 415 g (San Yards 35 59 17 90 90 69 71 49 555 121 67 90 278	mi) Avg. 15.3 12.1 16.8 10.5 9.5 12.2 13.4 Diego) Avg. 17.5 11.8 8.5 23.3 4.4 25.0 20.5 17.3 17.8 16.3 15.9 22.3 12.9 17.4	Long 28 24 26 13 10 23 28 Long 21 19 12 44 7 7 377 28 8 30 19 t 44 39 30 t 20 39	TD 0 0 0 0 0 0 0 0 0 0 0 0 0 0 0 0 0 0 0	2004 Gr Date 09/11 09/19 09/26 10/03 10/10 10/17 11/21 11/28 12/05 12/12 12/20 12/26 01/02  2003 Gr Date 09/07 09/14 09/21 10/05 10/12 10/19	Totals  ame-By-Game Rece Opponent Tennessee* at Cincinnati* Pittsburgh* New York Jets at New England* at Buffalo* St. Louis* at New York Jets* Arizona* at Seattle* at San Francisco* Buffalo* at Denver* New England* Cleveland* at Baltimore* Totals  ame-By-Game Rece Opponent Houston* at New York Jets* Buffalo* at New York Jets* Buffalo* at New York Giants at Jacksonville* New England* at San Diego*	82 No. 652 633379555334 69 siving No. 7453234	1118  Yards 35 69 15 18 37 23 128 29 104 103 64 49 47 25 146 898  INTERPORT OF THE PROPERTY OF	Avg. 5.8 13.8 7.5 nactive 6.2 7.7 42.7 9.7 14.9 9.8 9.4 8.0 8.3 36.5 13.0 Avg. 16.9 22.8 10.2 6.3 8.5 10.0 19.8	Long 10 20 9 10t 11 13 30 28 25t 18 14 11 10 76t Cong 57t 39 12t 9 9 9 13 49
2007 Ga Date 09/09 09/16 09/23 09/30 10/07 10/14  2007 Ga Date 10/28 11/04 11/11 11/18 11/25 12/02 12/09 12/16 12/24 12/30 01/06 01/13 01/20  2006 Ga Date	mber of games aga  ame-By-Game Rec Opponent  at Washington* Dallas* at New York Jets Oakland* at Cleveland* Totals  ame-By-Game Rec Opponent Houston* at Minnesota* Indianapolis at Jacksonville Baltimore* at Kansas City* at Tennessee* Detroit Denver* at Oakland* Totals  Totals  Tennessee*+ at Indianapolis*+ at New England+ Totals	inst eace instance in the celevine in the cele	g (Miai Yards 92 109 101 21 19 73 415 9 (San Yards 559 17 149 555 121 67 90 278 9 Yards g Yards g Yards 78 93 78 12 17 18 18 18 18 18 18 18 18 18 18 18 18 18	mi) Avg. 15.3 12.1 16.8 10.5 9.5 12.2 13.4 Diego) Avg. 17.5 11.8 8.5 22.5 17.3 17.8 16.3 15.9 22.2 17.4 Avg.	Long 28 24 26 13 10 23 28 Long 21 19 12 44 7 7 37 28 8 30 19t 44 39 30t 20 39 Long Long Long Long Long Long Long Long	TD 0 0 0 0 0 0 0 0 0 0 0 0 0 0 0 0 0 0 0	2004 Gr Date 09/11 09/19 09/26 10/03 10/17 10/24 11/01 11/21 11/28 12/05 12/12 12/26 01/02  2003 Gr Date 09/07 09/14 10/05 10/12 10/05 10/12 10/12 11/02	Totals  ame-By-Game Rece Opponent Tennessee* at Cincinnati* Pittsburgh* New York Jets at New England* at Buffalo* St. Louis* at New York Jets* Arizona* at Seattle* at San Francisco* Buffalo* at Denver* New England* Cleveland* at Baltimore* Totals  ame-By-Game Rece Opponent Houston* at New York Jets* At New York Giants at Jacksonville* New England* at New York Giants at Jacksonville* New Englands At San Diego* Indianapolis*	82 No. 652 633379555334 69 iving No. 74532343	1118  Yards 35 69 15 17 23 128 29 104 103 64 49 47 24 25 146 898  Yards 118 91 17 30 79 56	Avg. 5.8 13.8 7.5 mactive 6.2 7.7 42.7 9.7 14.9 11.4 12.8 9.8 3.36.5 13.0 Avg. 16.9 22.8 10.2 6.3 8.5 10.0 19.8 18.7	Long 10 20 9 10t 11 71t 13 30 28 25t 18 14 11 10 76t 76t Long 57t 39 9 12t 9 9 13 49 28t
2007 Ga Date 09/09 09/16 09/23 10/07 10/14  2007 Ga Date 10/28 11/04 11/11 11/18 11/25 12/02 12/09 12/16 12/24 12/30 01/06 01/13 01/20  2006 Ga	mber of games aga  ame-By-Game Rec Opponent  at Washington* Dallas* at New York Jets Oakland* at Houston* at Cleveland* Totals  ame-By-Game Rec Opponent Houston* at Minnesota* Indianapolis at Jacksonville Baltimore* at Kansas City* at Tennessee* at Cakland* Totals  Tennessee*+ at Indianapolis*+ at New England+ Totals  ame-By-Game Rec Opponent Houston* at Minnesota* Indianapolis at Tennessee* at Tennessee* at Indianapolis*+ at New England+ Totals  ame-By-Game Rec Opponent Houston* at Minnesota* Indianapolis* at Tennessee* At Indianapolis* at New England+ Totals	inst ea ceiving 6 9 6 2 2 6 31 1 ceiving 7 16 ceiving	g g (Miai Yards 92 109 101 21 19 73 415 g (San Yards 35 59 17 90 90 69 71 49 555 121 67 90 278	mi) Avg. 15.3 12.1 16.8 10.5 9.5 12.2 13.4 Diego) Avg. 17.5 11.8 8.5 23.3 4.4 25.0 20.5 17.3 17.8 16.3 15.9 22.3 12.9 17.4	Long 28 24 26 13 10 23 28 Long 21 19 12 44 7 7 377 28 8 30 19 t 44 39 30 t 20 39	TD 0 0 0 0 0 0 0 0 0 0 0 0 0 0 0 0 0 0 0	2004 Gr Date 09/11 09/19 09/26 10/03 10/10 10/17 11/21 11/28 12/05 12/12 12/20 12/26 01/02  2003 Gr Date 09/07 09/14 09/21 10/05 10/12 10/19	Totals  ame-By-Game Rece Opponent Tennessee* at Cincinnati* Pittsburgh* New York Jets at New England* at Buffalo* St. Louis* at New York Jets* Arizona* at Seattle* at San Francisco* Buffalo* at Denver* New England* Cleveland* at Baltimore* Totals  ame-By-Game Rece Opponent Houston* at New York Jets* Buffalo* at New York Jets* Buffalo* at New York Giants at Jacksonville* New England* at San Diego*	82 No. 652 633379555334 69 siving No. 7453234	1118  Yards 35 69 15 18 37 23 128 29 104 103 64 49 47 25 146 898  INTERPORT OF THE PROPERTY OF	Avg. 5.8 13.8 7.5 nactive 6.2 7.7 42.7 9.7 14.9 9.8 9.4 8.0 8.3 36.5 13.0 Avg. 16.9 22.8 10.2 6.3 8.5 10.0 19.8	Long 10 20 9 10t 11 13 30 28 25t 18 14 11 10 76t Cong 57t 39 12t 9 9 9 13 49

11/23	Washington*	3	48	16.0	31	0
11/27	at Dallas*	5	96	19.2	39t	3
12/07	at New England*	4	32	8.0	17	0
12/15	Philadelphia*	5	86	17.2	38	0
12/21	at Buffalo*	1	23	23.0	23t	1
12/28	New York Jets*	9	153	17.0	24	1
	Totals	64	963	15.0	57t	11

#### 2002 Game-By-Game Receiving

Date	Opponent	No.	Yards	Avg.	Long	TD
09/08	Detroit*	3	36	12.0	20	1
09/15	at Indianapolis*	4	57	14.3	26	0
09/22	New York Jets*	4	33	8.3	17	0
09/29	at Kansas City*	6	102	17.0	38	0
10/06	New England*	6	62	10.3	17	1
10/13	at Denver*	0	0	0.0	0	0
10/20	Buffalo		li	nactive		
11/04	at Green Bay*	5	55	11.0	13	0
11/10	at New York Jets*	3	48	16.0	21	0
11/17	Baltimore*	4	50	12.5	18	0
11/24	San Diego*	4	34	8.5	11	0
12/01	at Buffalo*	2	17	8.5	14	0
12/09	Chicago*	2	34	17.0	26	0
12/15	Oakland*	7	138	19.7	40	0
12/21	at Minnesota*	2	68	34.0	59t	1
12/29	at New England*	0	0	0.0	0	0
	Totals	52	734	14.1	59t	3

#### 2001 Game-By-Game Receiving

2001 dalile-by-dalile Receiving										
Date	Opponent	No.	Yards	Avg.	Long	TD				
09/09	at Tennessee*	2	52	26.0	36	0				
09/23	Oakland	2	36	18.0	27	0				
09/30	at St. Louis	4	59	14.8	33	0				
10/07	New England	0	0	0.0	0	0				
10/14	at New York Jets	3	53	17.7	28	0				
10/28	at Seattle	3	76	25.3	43	0				
11/04	Carolina	4	54	13.5	28	0				
11/11	at Indianapolis*	3	113	37.7	74t	2				
11/18	New York Jets	2	25	12.5	13	0				
11/25	at Buffalo	5	101	20.2	32t	2				
12/02	Denver*	3	35	11.7	14	1				
12/10	Indianapolis	3	36	12.0	32t	2				
12/16	at San Francisco*	2	27	13.5	18	0				
12/22	at New England*	7	124	17.7	44	0				
12/30	Atlanta*	2	44	22.0	35	0				
01/06	Buffalo*	3	48	16.0	36	0				
	Totals	48	883	18.4	74t	7				
01/13	Baltimore+		Ir	nactive						

- \* Denotes starter
- + Denotes postseason game



# **SCOTT CHANDLER**

Tight End 6-7, 265 2nd NFL Season 2nd with Chargers lowa Draft 4 - '07 Southlake Carroll HS Southlake, Tex.



Scott Chandler, a fourth-round draft choice in 2007, spent the majority of his rookie season watching from the sidelines and learning the tricks of the trade from veterans Antonio Gates and Brandon Manumaleuna. Heading into his second year, Chandler is eager to put some of his newfound knowledge to the test and contribute in 2008.

The Chargers were fortunate to land Chandler, a tall and long-armed tight end from the University of lowa. A converted wide receiver with very good hands, Chandler demonstrated big-play ability during offseason practices and training camp as a rookie,

repeatedly hauling in deep passes down the field. As a senior at lowa, 27 of his 44 catches netted first downs, including 12 such catches on third and fourth down plays.

Chandler, whose brother is former Hawkeyes quarterback Nathan Chandler, was the fifth former lowa tight end to be drafted by an NFL team since 2000. The list includes Dallas Clark, a 2003 first-round choice of the 2006 Super Bowl Champion Indianapolis Colts. Scott and Nathan played together during Scott's freshman season at lowa in 2003.

**TRANSACTION HISTORY:** Selected by Chargers in fourth-round (129) of NFL Draft, April 29, 2007... signed four-year contract, June 5, 2007.

**2007:** Saw action during Chargers' 51-14 win over Detroit Dec. 16...inactive for other 15 games plus all three playoff contests.

**COLLEGE:** Finished career ranked second in school history among tight ends with 117 receptions and 1,467 yards...spent freshman and sophomore seasons

as wide receiver and converted to tight end as junior... recipient of 2005 Coaches Appreciation Award in first season as tight end after leading team with 47 catches for 552 yards and two touchdowns...team's second-leading receiver as senior...played at lowa from 2003-06...graduated in May 2007 with degree in marketing.

**PERSONAL:** Born in Bedford, Texas...Academic All-District selection and member of National Honor Society at Southlake Carroll High School in Southlake, Texas...all-district and honorable mention all-state as



senior while helping lead team to 16-0 record and Class 5A Division II state title...caught 68 passes for 1,203 yards and 18 touchdowns for title team... Southlake Carroll moved from Class 4A to Class 5A

before his senior season and became first team in Texas prep history to win state title after making such move...also lettered in basketball.

			Receiving			
Year	Team	G-S	NoYds.	Avg.	Long	TD
2007	San Diego	1-0	0-0	0.0	Ō	0

Danalulaa



# Tackle Kansas State 6-6, 306 Draft 6A - '06 2nd NFL Season Mansfield HS 3rd with Chargers Mansfield, Tex.

Jeromey Clary's career took off in 2007. It was quite an ascent for the former 2006 sixth-round draft choice, who spent his entire rookie season on the club's practice squad.

When the '07 season started, Clary made the squad as a reserve tackle and special teams performer. He was called upon several times early in the season to spell players at both tackle and guard. Then in early December with the Bolts' running game struggling to get on track, Head Coach Norv Turner inserted Clary into the starting lineup to replace a struggling Shane Olivea at right tackle. Over the final five games of the regular season, the Chargers rushed for 880 yards and eight touchdowns, an average of 176 yards and 1.6

**TRANSACTION HISTORY:** Sixth-round draft choice (187) by San Diego, April 30, 2006...signed four-year contract with Chargers, July 25, 2006...waived Sept. 2, 2006...re-signed to practice squad, Sept. 4, 2006... signed one-year contract with Chargers, Jan. 16, 2007...signed one-year contract with Chargers, March 25, 2008.

**2007:** Saw extensive action at right tackle in Week 2 at New England after Shane Olivea left game late in first guarter with lower back injury...made first-career start in Lambeau Field as right tackle Week 3 for injured Shane Olivea...briefly spelled Olivea at right tackle and Mike Goff at right guard in Chargers' Nov. 18 game at Jacksonville...again spelled Olivea at left tackle Nov. 25 vs. Baltimore...moved into starting lineup at right tackle Dec. 2 at Kansas City and had key role in 191-yard rushing day...Bolts broke 10-10 tie at half with Chiefs by scoring rushing touchdowns of 31 and 28 yards in third and fourth guarters...line helped Chargers rush for 274 yards vs. Detroit on Dec. 16, second-highest total ever in team history...team record (287) was set against the New York Jets on Oct. 13, 1963...line also did not allow any sacks against Lions...line only allowed one sack in 26 pass plays and helped team rush for 147 yards in 23-3 win rushing touchdowns per game. Not surprisingly, the Bolts went 5-0 during that stretch. With Olivea being released in February, the path has been cleared for Clary, who heads into 2008 as the team's starting right tackle.

As a collegian at Kansas State, Clary was one of the top tackles in the Big 12 Conference. He and Chargers running back Darren Sproles were teammates at K-State. In Jeromey's first season as a starter (2003) as a sophomore, he helped pave the way for Sproles to lead the nation in rushing with 1,986 yards.

Off the field, Clary enjoys spending time with his wife Breanna, playing golf and hanging out at the beach.

over Denver on ESPN Monday Night Football Dec. 24...allowed only one sack and blocked for 120 yard rush day at Oakland Dec. 30...only allowed one sack in 31 pass plays in AFC Wild Card Playoff win over Tennessee Jan. 6...did not allow any sacks in Jan. 13 AFC Divisional Playoff win at Indianapolis...line had perfect blocks as Billy Volek scored game-winning touchdown on one-yard quarterback sneak..line allowed only one sack in 38 pass plays in AFC Championship Game at New England. **2006**: Spent entire 2006 season on Chargers' practice squad.

**COLLEGE:** Second-team All-Big 12 selection as senior by Associated Press, Kansas City Star, Austin American-Statesman, Dallas Morning News, Fort Worth Star Telegram, Houston Chronicle, San Antonio Express-News and league's coaches....chosen to play in 2006 East-West Shrine Game....three-time (2003-05) first-team Academic All-Big 12 selection... Kansas State's Outstanding Lineman of Year as junior and senior..as senior, earned team awards for Lifter of Year, Scholar-Athlete of Year and Paul Coffman Award for outstanding leadership, attitude and improvement...second-team all-conference following junior year by Big 12 coaches and K.C. Star, and honorable mention by Associated Press...also named


TN

team's Outstanding Offensive Lineman...played at Kansas State from 2002-05...graduated with degree in psychology.

**PERSONAL:** Born in Norfolk, Nebraska...all-region, all-area, all-district and academic all-state choice at Mansfield High School in Mansfield, Texas...named team's Offensive MVP as senior and selected to play in Coca-Cola All-Star Game...married. Breanna.

Games Played-Started: 2007 (16-6, San Diego).

Postseason Games Played-Started: 2007 (3-3, San Diego).



# STEPHEN COOPER Linebacker Maine 6-1, 235 Free Agent - '03 6th NFL Season Wareham HS 6th with Chargers Wareham, Mass.

In his first year as a starter, linebacker Stephen Cooper became one of the key cogs in the Chargers' defense.

Unfortunately his second year as one of the team's starting inside linebackers will be delayed. In April, the NFL announced that Cooper will be suspended for the Chargers' first four regular season games for violating the NFL's Policy on Steroids and Related Substances.

In 2007, Cooper led the team with 179 tackles in the regular season and tallied double-digit tackle totals in 13 of the team's 16 regular season games. He also paced the team in the playoffs with 38 total tackles and double digit tallies in two of the team's three playoff games, including 18 against Indianapolis in the Divisional Playoffs.

Chargers General Manager A.J. Smith had a feeling that Cooper was on the fast track to a breakout season and the Bolts inked him to a new five-year deal in 2007 before the season even started. It was quite a dimb for a player who originally found his way to

the NFL as an undrafted rookie from the University of Maine.

Cooper enjoys playing basketball and spending time with his son, Koby, and daughter, Karis. Stephen is the third-oldest of five children and he often returns to his native Wareham, Mass. to visit his family. Cooper was a quarterback in high school and led Wareham to a Super Bowl championship in 1995. In 2006, the school retired his No. 4 jersey during the Chargers' bye week and Cooper attended the ceremony. As a collegian at the University of Maine, Cooper switched to defense as a linebacker and went on to become the Atlantic-10 Conference's Defensive Player of the Year.

Stephen is the first member of the Cooper family to graduate from college. He has already decided that when the time comes to hang up his football helmet, he would like to pursue a career in teaching and coaching.

**TRANSACTION HISTORY:** Signed with Chargers as undrafted rookie, May 2, 2003...re-signed April 1, 2005...signed one-year contract March 23, 2006... signed new five-year contract through 2010, Aug. 25, 2006.

**2007:** Led team with 12 tackles in season opening win over Chicago...had hand in two second-half turnovers with fumble recovery on Chicago's opening drive of third quarter and forced fumble on Bears' opening drive of fourth...forced fumble was recovered by safety Clinton Hart and eight plays later, Tomlinson scored on seven-yard run to give Bolts final points in 14-3 win...for second week in row, led team in tackles, racking up 12 stops Week 2 at New England...led team with 10 stops Week 3 at Green Bay...backed up Green Bay effort with another 10-tackle game Week 4 vs. Kansas City...collected eight-vard sack of Jay Cutler midway through fourth

guarter of 41-3 win at Denver Oct. 7...recorded 10tackle game Week 6 vs. Oakland...collected second interception of career and first since 2003 with late third-quarter pick off Sage Rosenfels in Texans' game Oct. 28...interception at San Diego's 10-vard line and was part of big game for Cooper in which he tied Clinton Hart and Matt Wilhelm for team high with 12 stops, including second-quarter shared tackle for loss (-2 yards) with Luis Castillo...second on squad with 11 stops Week 8 at Minnesota...paced unit with careerhigh 19 tackles Week 9 vs. Indianapolis on NBC's Sunday Night Football...led team with 10 tackles, including two for loss, Nov. 25 vs. Baltimore...late third-quarter tackle for loss (-3) on second-down play helped force end to drive on downs...led squad with 16 stops Dec. 2 at K.C...also had eight-yard sack early in third guarter on Chiefs QB Damon Huard...led team with 10 tackles Dec. 16 against Detroit and intercepted fourth guarter pass that Chargers converted into final



touchdown in 51-14 win...led team with 16 tackles and forced fumble by Dominic Rhodes at Oakland Dec. 30...led team with 12 tackles in AFC Wild Card Playoff win over Tennessee Jan. 6...paced squad with 18 tackles in Jan. 13 AFC Divisional Playoff win over Indianapolis...led team with nine tackles and shared eight-yard sack with Igor Olshansky midway through fourth guarter of Jan. 20 AFC Championship Game at New England. 2006: Played Weeks 1-16...started against Cleveland, Denver, at Seattle and vs. Arizona for Randall Godfrey... closed out 27-0 win at Oakland with late fourth-guarter six-yard sack of Andrew Walter...Week 3 at Baltimore, tackled Daniel Wilcox at one-yard line and forced fumble to prevent potential score...ball was recovered by Donnie Edwards...tallied season-high eight tackles and tied team-high with two special teams stops in Nov. 12 win at Cincinnati...turned in stellar performance against Denver Dec. 10 while starting for injured Godfrey...led team with nine tackles, including eight-vard sack, and made two spectacular pass breakups in open field...both pass breakups occurred during same second-quarter drive when Chargers led 21-3 and they helped force Denver to punt...after punt, Bolts put together 13play, 80-yard drive that ended with touchdown for 28-3 lead...collected half-sack and tied for team high with 11 stops at Seattle Dec. 24...shared five-vard sack with Donnie Edwards on second-and-seven play in third quarter...collected lone stop for one-yard loss late in fourth guarter of AFC Playoff game vs. New England. 2005: Teamed with Donnie Edwards for big third-and-one stop at five-yard line on opening series of game to hold New York Giants to field goal in Sept. 25 ESPN Sunday Night Football game...started Kansas City game Oct. 30 for injured Randall Godfrey and racked up season-high eight tackles along with one-half sack...shared five-vard sack with Luis Castillo on Chiefs second offensive play of game...recorded eight tackles for second consecutive week in Chargers 31-26 win over New York Jets Nov. 6...collected one-yard sack late in fourth guarter of 48-10 win over Buffalo Nov. 20...racked up season-high three special teams tackles against Miami Dec. 11...turned in critical play that didn't show up on stat sheets in 26-17 win at Indianapolis Dec. 18...with Bolts hanging on to narrow 19-17 lead in fourth guarter, pressured Peyton Manning and forced errant throw that drew intentional grounding penalty when Colts had advanced as far as Chargers' 23-yard line...on following play, Manning was sacked for three-yard loss, taking them out of field goal range and forcing punt...after punt went for touchback, Michael Turner took carry 83 yards for touchdown to put final points on board in victory...recorded tackle for loss at Kansas City Dec. 24. 2004: Spelled injured Randall Godfrey against New York Jets Sept. 19 and led team with nine tackles including one for loss...named Chargers Alumni Player of Week following Jets game...recovered fumbled caused by Steve Foley in third quarter versus New Orleans Nov. 7...tied for team high with two tackles on special teams against Denver Dec. 5...started Tampa Bay game Dec. 12 as team opened with extra linebacker...started against Kansas City Jan. 2 at inside linebacker and had seven tackles...led team with two stops on special teams and added tackle on defense in Wild Card Playoff game vs. New York. 2003: Tied for fifth on team with eight special teams tackles...racked up two special teams tackles against Minnesota Nov. 9...recorded first-career interception Dec. 14 off Green Bay's Brett Favre after pass was tipped by Donnie Edwards...returned interception 25 yards to set up LaDainian Tomlinson touchdown on ensuing drive...tallied first-career sack and career-best three tackles at Pittsburgh Dec. 21.

**COLLEGE:** Atlantic-10 Conference Defensive Player of Year in 2002...recipient of George H. "Bulger" Lowe award from Gridiron Club of Greater Boston as top defensive football player in New England... named All-America by Associated Press, American Football Coaches Association and Sports Network as senior...named conference's Defensive Player of Week after 3.5 sacks and five tackles for loss performance in win over Rhode Island... Atlantic-10 Co-Defensive Player of Year as junior...earned first-team All-America honors from Associated Press. second-team from Sports Network and third-team from Football Gazette... earned school's Roger Ellis Rookie of Year Award in 1999...earned conference rookie of week honors after big game against James Madison...wrapped up career with 374 tackles, 57 tackles for loss, seven interceptions and 25 sacks...played at Maine from 1999-2002...mass communications major.

**PERSONAL:** Born in Wareham, Massachusetts... linebacker and quarterback at Wareham High School...earned all-scholastic honors from *Boston Globe* and *Boston Herald* in football and basketball...set school scoring record in basketball... lettered in track.

									Pass	Fumbles
Year	Team	G-S	TackAsst.	Total	Sacks-Yds.	IntYds.	Long	TD	Def.	ForRec.
2003	San Diego	16-0	5-3	8	1-6	1-25	25	0	1	0-0
2004	San Diego	16-2	25-8	33	0-0	0-0	0	0	2	0-1
2005	San Diego	16-2	20-10	30	1.5-3.5	0-0	0	0	0	0-0
2006	San Diego	16-4	41-41	82	2.5-16.5	0-0	0	0	2	1-0
2007	San Diego	16-16	89-90	179	2-16	2-23	18	0	6	2-2
	Totals	80-24	180-152	332	7.0-42	3-48	25	0	11	3-3
	Postseason	5-3	23-18	41	0.5-4	0-0	Ω	Ω	1	0-0



#### Single-game Highs

Tackles - 19, vs. Indianapolis, Nov. 11, 2007 Sacks - 1, six times, Last: at Kansas City, Dec. 2, 2007 Interceptions - 1, three times, Last: vs. Detroit, Dec. 16, 2007 Interception Return Yards - 25, vs. Green Bay, Dec. 14, 2003 Interception Return Long - 25, vs. Green Bay, Dec. 14, 2003

#### Postseason Single-game Highs


Tackles -18, at Indianapolis, Jan. 13, 2008 Sacks -0.5, at New England, Jan. 20, 2008

#### **Additional Statistics**

Tackles for Loss — **2004**, 1; **2005**, 1; **2006**, 1; **2007**, 3. Special Teams Tackles — **2003**, 8; **2004**, 9; **2005**, 9; **2006**, 4; **Total**, 30.

#### Additional Postseason Statistics

Tackles for Loss — **2006**, 1. Special Teams Tackles — **2004**, 2.



# ANTONIO CROMARTIE Cornerback Florida State

6-2, 203 3rd NFL Season 3rd with Chargers Florida State Draft 1 - '06 Lincoln HS Tallahassee, Fla.



When Antonio Cromartie stepped into the starting lineup in Week 10 of the 2007 season, his presence made an immediate impact on the team and was felt around the League.

Cromartie, the Chargers' 2006 first-round draft choice out of Florida State. led the NFL with 10



interceptions, becoming only the second player in team history to do so, joining Charlie McNeil (1961). Cromartie became an All-Pro, garnered several votes as the

NFL's Defensive Player of the Year and became the first Chargers cornerback to make the Pro Bowl since Ryan McNeil in 2002. Although he started just eight games, his impact was profound. Cromartie recorded at least one interception in each of the last three games and all 10 of his interceptions came in the team's last nine contests.

Cromartie's coming-out party took place in a span of three weeks in late October and early November. On Oct. 28 against Houston, Cromartie scored two touchdowns, recovering an errant punt snap in the end zone and returning an interception 70 yards for a score. They were his first NFL TDs. A week later in Minnesota, Cromartie set an NFL record that will never be broken when he returned a missed field goal 109 yards for a touchdown on the final play of the first half. The following week, Cromartie turned in his crown-jewel performance of the season in front of a national-television audience on NBC's Sunday Night Football when he racked up a career-high three picks

against Indianapolis' Peyton Manning, the reigning Super Bowl MVP. Cromartie's three picks off Manning, which all took place in the first half, included a one-handed leaping interception that made everyone's highlight reel.

Including the Indianapolis game, Cromartie had three multi-pick games during the season, one shy of the NFL single-season record. Cromartie added two more picks in the postseason and was one of only seven players to intercept multiple passes in the playoffs. He intercepted Manning once again in the Chargers-Colts Jan. 13 Divisional Playoff Game at the RCA Dome and added another a week later against Tom Brady in the AFC Championship Game.

Antonio left Florida State after playing just two seasons in Tallahassee. His collegiate career started



with great promise as he was one of only a handful of true freshmen to letter in 2003. He delivered another solid season in 2004, earning first-team

All-ACC honors despite starting only one game.

The reason Cromartie left school early was because in 2005, while preparing for his junior season during a voluntary workout, he injured his knee while defending a pass in a one-on-one drill. The injury required surgery, forcing him to sit out the entire season. After the injury, Antonio worked diligently in his rehabilitation and exceeded the medical timetable that the doctors and trainers had set for him.

Antonio was planning to return to Florida State for the 2006 season, but days before his team played in



the 2006 Orange Bowl, he got a phone call from his mom, Cassandra, informing him that she'd been diagnosed with breast cancer. With his mom facing a life-threatening illness, and a young son at home, Cromartie decided it was best for his family if he were to leave Florida State and make himself available for the 2006 NFL Draft. The Chargers are glad that he did and they demonstrated it by making him the 19th pick in the first round.

Antonio grew up in Tallahassee so it was only natural that he enrolled with the hometown Seminoles. Interestingly, he had never been to a game at FSU's Doak Campbell Stadium until he was recruited by Florida State.

As a way of giving back to the community in which he was raised, Cromartie recently started The Bam Bam 13 Foundation in Tallahassee. The goal of the nonprofit foundation is to help youth reach their dreams by offering unique programs, resources and opportunities. In April, Cromartie hosted a Celebrity Weekend, which included a youth football camp at his alma mater, Lincoln High School. The camp was attended by several of Cromartie's Chargers' teammates, including Marcus McNeill and Cletis Gordon.

Cromartie comes from a very athletic family. His



brother T.J. played wide receiver at Michigan State. Their cousin is former Major League outfielder Warren Cromartie, a career .281 hitter who played 11 seasons with the Montreal Expos and Kansas City Royals. Another cousin, Dominique Rodgers-

**TRANSACTION HISTORY:** First-round draft choice (19) by San Diego, April 29, 2006...signed five-year contract with Chargers, July 26, 2006.

2007: Named first-team All-Pro by Associated Press and Sports Illustrated...All-NFL and All-AFC by Pro Football Weekly and Professional Football Writers of America...also All-NFL by USA Today Sports Weekly...selected to AFC Pro Bowl squad...named Chargers Defensive Player of Year...became first-ever Charger to win NFL's interceptions title (10)...tied Carlos Polk for team high with three special teams tackles Week 3 at Green Bay...turned in big third-quarter effort in Bolts Oct. 14 win over Oakland...on Raiders' first drive of third guarter, broke up pass on 3rd-and-6 play to force punt...Chargers drove 68 yards for touchdown and 21-7 lead on ensuing possession...then, on Raiders' next possession, recorded first-career interception off Daunte Culpepper on third-and-13 deep pass to Jerry Porter...named Associated Press NFL Player of Week and Sports Illustrated.com Defensive Player of Week after scoring two touchdowns Oct. 28 vs. Houston for first two scores of career...recovered errant punt snap in end zone for first TD and scored second on 70-vard interception return... became only second defensive player in team history Cromartie recently finished his college career at Tennessee State University and was chosen by the Arizona Cardinals with the 16th pick of the first round in April's NFL Draft. Antonio is often compared to another very talented athlete, former Florida State and NFL cornerback and return specialist, Deion "Prime" Sanders. The two are close friends and speak frequently throughout the year.

While Antonio's superior speed and athleticism have tricked a few people into thinking that he could fly, he had the chance to take flight with some of the

nation's best in March when he received a special invitation to fly in an FA-18 Hornet with the U.S. Navy's Blue Angels from their base in El Centro, California. Cromartie stayed awake

during the entire 45-minute flight, which saw his FA-18 exceed speeds of 800 mph while the gravitational pull neared 6 Gs.

Cromartie got married in June, tying the knot with the former Rhonda Patterson in Atlanta.

Cromartie enjoys spending time with his children, Alonzo, Karis, Antonio, Deyjah and Jaden. His hobbies include playing basketball, watching movies and



collecting trading cards. He estimates that his collection numbers around 2,000 pieces and one of his best cards is that of Chargers Hall of Fame quarterback Dan Fouts. Cromartie also spends time looking after his four doas: Noah, Bear,

Serena and Diamond.

to score two return touchdowns in same game... "Speedy" Duncan was first, scoring on 100-yard interception return and 35-yard fumble return Oct. 15, 1967 vs. Kansas City...finished Texans' game with two interceptions, becoming first Chargers cornerback since 2003 to do so...second interception and 21-yard return in second quarter set up touchdown that gave Chargers 35-3 lead...in addition to two picks, led team with three passes defensed, including one on third-and-15 play late in second guarter to force punt...AFC Special Teams Player of Week, as well as Sports Illustrated.com and USA Today.com Special Teams Player of Week after setting NFL record with 109-vard return of missed field goal Nov. 4 at Minnesota...play occurred on last play of first half as 57-yard field goal fell short and into waiting arms of Cromartie...was third touchdown return in two weeks...also partially blocked punt attempt in Vikings game...making first-career start in place of injured Quentin Jammer (hamstring), named AFC Defensive Player of Week, GMC Defensive Player of Week, Sports Illustrated.com Defensive Player of Week and Pro Football Weekly Player of the Week after tying team record with three interceptions off Indy's Peyton Manning Nov. 11 on NBC Sunday Night Football...11th time in team history that player recorded three interceptions in game...third-interception,

774

which was highlight-reel quality one-handed leaping pick, led to LaDainian Tomlinson touchdown that gave Bolts 23-0 lead at time...had all three picks in first half, most interceptions in one half of game since Stevon Moore of Cleveland had three in first half at Houston Oilers on Sept. 17, 1995...became first Chargers player since Chris Fletcher in 1975 to have six picks in four-week stretch...replaced Drayton Florence in starting lineup vs. Baltimore Nov. 25...named AFC Defensive Plaver of Month for December...collected his seventh and eighth of season Dec. 2 at Kansas City...picked off both passes in end zone to eliminate 14 potential points in game Bolts won by 14 points, 24-10...collected first pick in first quarter while covering veteran Eddie Kennison and second in fourth quarter while covering perennial Pro Bowler Tony Gonzalez... tied Charlie McNeil's 46vear old team record with ninth interception of season, Dec. 9 at Tennessee... Titans only threw two passes in his direction, one was intercepted and second was broken up and nearly picked as well...intercepted 10th pass of season on first play of fourth quarter Dec. 16 vs. Detroit...set new single-season team record for interceptions, breaking mark set 46 years earlier by Charlie McNeil of nine in 1961...Cromartie recorded all 10 of his picks in nine game stretch and was only starter for last six...McNeill recorded his nine picks in 11-game stretch in '61...also recovered fumble on kickoff return that Bolts converted into third guarter field goal for 44-7 lead...intercepted fourth pass of season off Peyton Manning late in second guarter of Jan. 13 AFC Divisional Playoff game at Indianapolis...returned pick 89 yards for apparent touchdown, but phantom holding penalty behind play negated score and return was reduced to 30 yards...earlier in contest, helped set up Chargers' first touchdown of game as Marvin Harrison fumbled while being tackled by Cromartie after catch...Marlon McCree recovered fumble and Bolts' offense responded with 78-yard touchdown drive that tied the game, 7-7...intercepted Tom Brady in end zone on third-and-two play with 3:05 remaining in third guarter and Chargers down 14-12 in Jan. 20 AFC Championship Game at New England...tied Pro Bowl record with two interceptions in Feb. 10 all-star contest at Honolulu's Aloha Stadium and added tackle for loss...tackled Terrell Owens for three-yard tackle for loss on third-and-five play early in first quarter... intercepted first pass early in second quarter on tipped ball intended for Chris Cooley at AFC's 15-vard line...returned that pick 56 yards to NFC 29, setting up touchdown four plays later that gave AFC 24-7 lead...intercepted second pass on third-and-five play late in third quarter, returning it 21 yards to AFC's 42-yard line. 2006: Saw action Weeks 1-16 and in AFC Playoff game on defense and special teams...made outstanding play in single coverage to break up deep pass near goal line intended for Torry Holt in Oct. 29 game against St. Louis...had perhaps best day as pro in Chargers' 32-25 win over Cleveland Nov. 5...in first guarter with score tied 3-3, chased down NFL's leading punt returner Dennis Northcutt as he appeared on way to 91-yard touchdown return...was able to catch him from across field and force out of bounds at 10-vard line...instead of touchdown. San Diego's defense held Cleveland to field goal and kept score at 6-3 instead of 10-3...made even bigger play on special teams late in third quarter...with Cleveland up 12-10, Chargers punted from Browns' 37-yard line and he made great play to get downfield and down ball at two-yard line...San Diego's defense forced three-andout on ensuing drive and after Browns punt, LaDainian Tomlinson scored touchdown on 41-yard run on first play to give San Diego lead for good at 17-12...on top of it all, Cromartie finished game with team-high two special teams tackles...helped force third quarter three-and-out in Chargers Nov. 19 win at Denver...with Chargers' trailing 24-14, broke up deep pass intended for Rod Smith on first-down play...after three-and-out, Bolts scored TD to climb



In April, Cromartie hosted the second-annual Antonio Cromartie Youth Football Camp at Lincoln High School in Tallahassee, Florida. Photo: Don Juan Moore, Capital Outlook



back within 24-21...set up Chargers' first touchdown of Oakland game Nov. 26 with 91-yard kickoff return...it tied for seventh-longest in team history and was Bolts' longest since Ronney Jenkins 93varder against Raiders in Oakland Nov. 18, 2001... LT scored on four-yard run two plays after KOR...teamed with Kassim Osgood to down punt at two-yard line in second guarter of Dec. 3 game at Buffalo...afterward, defense forced three-and-out and offense scored TD before end of half to take 17-0 lead to locker room...helped set up touchdown that gave Chargers 21-3 lead over Denver Dec. 10 with 45-yard kickoff return...collected two special teams tackles Week 15 at Seattle...had big pass breakup on third-and-two play early in fourth guarter of playoff game...after punt, Bolts drove 83 vards for touchdown to take 21-13 lead.

**COLLEGE:** First-team All-Atlantic Coast Conference selection in 2004...scored three touchdowns during his career including two interception returns of 40 and 71 yards and fumble return of 61 yards... made only start of career in 2004 Gator Bowl against West Virginia...redshirted in 2005 due to knee injury suffered during preseason voluntary workout...was one of only five true freshmen to letter for Seminoles in 2003...also ran track at Florida State and was member of school's 2004 ACC championship track team running sprints and hurdles...played at Florida State from 2003-05... majored in social science.

**PERSONAL:** Born in Tallahassee, Florida...2002 *USA Today* National Defensive Player of Year and *Parade* 

Magazine All-America as defensive back at Lincoln High School in Tallahassee...led Lincoln to Class 4A state title as junior and record of 12-1-1 as senior...also saw time as running back, wide receiver and kick returner...finished career with 10 interceptions and 27 touchdowns, including 22 on offense, four on special teams and one on defense...multisport star averaged 14 points and nine rebounds on school's basketball team...lettered in track running 110-meters and 4x100 meter relav.



As Cromartie's legend continues to grow, so does his popularity. He was featured in the May 12 issue of *The Sporting News*, his first national magazine cover. Photo: K.C. Alfred



In March, Cromartie strapped in and received some final instructions before taking flight in an FA-18 Hornet with the U.S. Navy's Blue Angels from the Naval Air Facility in El Centro, California. Photo: Casey Pearce.

Year	Team	G-S	TackAsst.	Total	Sacks-Yds.	IntYds.	Long	TD	Pass Def.	Fumbles ForRec.
2006	San Diego	16-0	9-2	11	0-0	0-0	0	0	5	0-0
2007	San Diego	16-8	33-8	41	0-0	10-144	70t	1	18	0-1
	Totals	32-8	42-10	52	0-0	10-144	70t	1	23	0-1
	Postseason	4-3	11-2	13	0-0	2-37	30	0	3	1-0

	KICKOTT RETURNS			
Year	NoYds.	Avg.	Long	TD
2006	10-297	29.7	91	0
2007	3-67	22.3	26	0
Totals	13-364	28.0	91	0
Postseason	1-19	190	15	Ω

#### Single-game Highs

Tackles — 7, vs. Indianapolis, Nov. 11, 2007 Interceptions — 3, vs. Indianapolis, Nov. 11, 2007 Interception Return Yards — 91, vs. Houston, Oct. 28, 2007 Interception Return Long — 70t, vs. Houston, Oct. 28, 2007

#### Postseason Single-game Highs

Tackles — 5, at Indianapolis, Jan. 13, 2008 Interceptions — 1, twice, Last: at New England, Jan. 20, 2008 Interception Return Yards — 30, at Indianapolis, Jan. 13, 2008 Interception Return Long — 30, at Indianapolis, Jan. 13, 2008

#### **Additional Statistics**

Special Teams Tackles — **2006**, 10; **2007**, 7; **Total**, 17.

Special Teams Fumble Recoveries — 2007, 1\*.

Missed Field Goal Returns - 2007, 1\*\*.

#### 2007 Game-By-Game Interceptions

Date	Opponent	No.	Yards	Avg.	Long	TD
09/09	Chicago	0	0	0.0	Ō	0
09/16	at New England	0	0	0.0	0	0
09/23	at Green Bay	0	0	0.0	0	0
09/30	Kansas City	0	0	0.0	0	0
10/07	at Denver	0	0	0.0	0	0
10/14	Oakland	1	0	0.0	0	0
10/28	Houston	2	91	45.5	70t	1
11/04	at Minnesota	0	0	0.0	0	0
11/11	Indianapolis*	3	27	9.0	21	0
11/18	at Jacksonville*	0	0	0.0	0	0
11/25	Baltimore*	0	0	0.0	0	0
12/02	at Kansas City*	2	28	14.0	28	0
12/09	at Tennessee*	1	0	0.0	0	0
12/16	Detroit*	1	-2	-2.0	-2	0
12/24	Denver*	0	0	0.0	0	0
12/30	at Oakland*	0	0	0.0	0	0
	Totals	10	144	14.4	70t	1
01/06	Tennessee*+	0	0	0.0	0	0
01/13	at Indianapolis*+	1	30	30.0	30	0
01/20	at New England*	+ 1	7	7.0	7	0
	Totals	2	37	18.5	30	0
+ D t	and the set of the set					

<sup>\*</sup> Denotes starter



2008 Pro Bowl

Photo: Mike Nowak

<sup>\*</sup>Recovered errant punt snap in end zone for touchdown vs. Houston, Oct. 28, 2007.

<sup>\*\*</sup>Returned missed field goal NFL-record 109 yards at Minnesota, Nov. 4, 2007.

<sup>+</sup> Denotes postseason game



# **BUSTER DAVIS**

Wide Receiver 6-1, 202 2nd NFL Season 2nd with Chargers Louisiana State Draft 1 - '07 Walker HS New Orleans, La.



Wide receiver Buster Davis, the Chargers' top pick in the 2007 NFL Draft, gained valuable experience as a rookie. He benefited from working alongside a pair of proven veterans in Chris Chambers and Vincent Jackson.

Davis, who played collegiately at LSU in one of the nation's top football conferences, was unshaken as a rookie. He started his first-ever game on NBC's Sunday Night Football against the three-time Super Bowl Champion New England Patriots and a week later caught his first NFL touchdown pass in Green Bay's Lambeau Field.

A tireless worker, Davis spent the summer before his senior season at LSU running routes and catching passes from Peyton and Eli Manning at the annual Manning Passing Academy in Thibodaux, Louisiana.

Davis experienced many highs and lows during his collegiate career in Baton Rouge. The highs included winning a National Championship as a freshman in 2003; the ritual walk down "The Hill into LSU's Tiger

Stadium, and his first-ever live game action as a redshirt freshman in the '03 Southeastern Conference opener against Georgia.

The lows included enduring the destruction and devastation that ravaged the South when Hurricane Katrina hit just before his junior season was set to begin in 2005. Katrina forced the relocation of a home game against Arizona State, and it pushed back the Tigers' next home game against Tennessee to a Monday night, a game that Davis will remember for the rest of his life. It was the first major sporting event in the state following the Hurricane. He will also remember having 14 of his family members staying in his Baton Rouge apartment as their New Orleans' homes were either badly damaged or destroyed. Following the devastation, Davis lent his time to the relief effort, unloading trucks and helping collect clothing donations at the school's Maravich Assembly Center.

Davis' hobbies include fishing, baseball, video games and watching old war movies.

**TRANSACTION HISTORY:** Selected by Chargers in first round (30) of NFL Draft, April 28, 2007...signed five-year contract with Chargers, July 25, 2007.

2007: Made first-career start Week 2 at New England and helped keep third-quarter touchdown drive alive by drawing 37-yard pass interference penalty on 3rd-and-7 play...caught first-career touchdown pass (nine yards) in Lambeau Field on Sept. 23 against Green Bay Packers...TD catch helped Bolts get within three points (17-14) late in first half...helped extend first-quarter touchdown drive Week 6 vs. Oakland with 18-yard catch on 3rd-and-2 play...11-yard catch on third-and-eight play helped sustain TD drive on opening series of third quarter vs. Detroit Dec. 16...helped set up Chargers' first touchdown in Jan. 13 AFC Divisional Playoffs at Indianapolis with 18-yard catch on third-and-eight play.

**COLLEGE:** Finished career as school's seventh all-time leading receiver with 141 catches and 2,107 yards...only seventh player in school history to eclipse 2,000 career receiving yards...caught pass in 35-straight games to close out career...scored seven touchdowns as receiver and one on punt returns... second-team All-Southeastern Conference return specialist as senior...redshirted in 2002...played at LSU from 2003-06...arts and sciences major.

**PERSONAL:** Born in New Orleans, Louisiana... All-America wide receiver at Walker High School in New Orleans...also lined up at split end, quarterback, punter and place kicker as senior...caught 82 passes for 1,171 yards and 16 touchdowns in leading Walker to Class 4A state championship game as senior...runner up for state title as junior...also lettered in baseball.

			Receiving				Rushing			
Year	Team	G-S	NoYds.	Avg.	Long	TD	NoYds.	Avg.	Long	TD
2007	San Diego	14-1	20-188	9.4	18	1	3-9	3.0	6	0
	Postseason	3-0	2-23	11.5	18	0	0-0	0.0	0	0
	Punt Ret	urns								
Year	NoYd:	s. Avg.	Long	TD						
2007	6-52	8.7	24	0						



### 2007 Game-By-Game Receiving

,						
Opponent	No.	Yards	Avg.	Long	TD	
Chicago	2	15	7.5	10	0	
at New England*	0	0	0.0	0	0	
at Green Bay	4	31	7.8	12	1	
Kansas City	1	8	8.0	8	0	
at Denver	0	0	0.0	0	0	
Oakland	2	30	15.0	18	0	
Houston		Ir	nactive			
at Minnesota		Ir	nactive			
Indianapolis			id Not	Play		
at Jacksonville	3	39	13.0	16	0	
Baltimore	1	4	4.0	4	0	
at Kansas City	0	0	0.0	0	0	
	Opponent Chicago at New England* at Green Bay Kansas City at Denver Oakland Houston at Minnesota Indianapolis at Jacksonville Baltimore	OpponentNo.Chicago2at New England*0at Green Bay4Kansas City1at Denver0Oakland2Houston1at Minnesota1Indianapolisat Jacksonville3Baltimore1	Opponent         No. Yards           Chicago         2         15           at New England*         0         0           at Green Bay         4         31           Kansas City         1         8           at Denver         0         0           Oakland         2         30           Houston         In         In           at Minnesota         In         In           Indianapolis         E         In           at Jacksonville         3         39           Baltimore         1         4	Chicago     2     15     7.5       at New England*     0     0     0.0       at Green Bay     4     31     7.8       Kansas City     1     8     8.0       at Denver     0     0     0.0       Oakland     2     30     15.0       Houston     Inactive       at Minnesota     Inactive       Indianapolis     Did Not       at Jacksonville     3     39     13.0       Baltimore     1     4     4.0	Opponent         No. Yards         Avg.         Long           Chicago         2         15         7.5         10           at New England*         0         0         0.0         0           at Green Bay         4         31         7.8         12           Kansas City         1         8         8.0         8           at Denver         0         0         0         0           Oakland         2         30         15.0         18           Houston         1         Inactive         Inactive           Indianapolis         Did Not Play         1           at Jacksonville         3         39         13.0         16           Baltimore         1         4         4.0         4	Opponent         No. Yards         Avg.         Long         TD           Chicago         2         15         7.5         10         0           at New England*         0         0         0.0         0         0           at Green Bay         4         31         7.8         12         1           Kansas City         1         8         8.0         8         0         0           at Denver         0         0         0.0         0         0           Oakland         2         30         15.0         18         0           Houston         Inactive         1         Inactive         1           at Minnesota Indianapolis         Did Not Play         1         0           at Jacksonville         3         39         13.0         16         0           Baltimore         1         4         4.0         4         0

12/09	at Tennessee	2	2	1.0	5	0
12/16	Detroit	2	20	10.0	11	0
12/24	Denver	2	27	13.5	17	0
12/30	at Oakland	1	12	12.0	12	0
	Totals	20	188	9.4	18	1
01/06	<b>Totals</b> Tennessee+	<b>20</b>	<b>188</b> 5	<b>9.4</b> 5.0	<b>18</b> 5	<b>1</b> 0
01/06 01/13		20 1 1				_
. ,	Tennessee+	1	5	5.0	5	0

- \* Denotes starter
- + Denotes postseason game



# KRIS DIELMAN Guard Indiana 6-4, 310 Free Agent - '03 6th NFL Season Troy HS 6th with Chargers Troy, Ohio

Kris Dielman's game reached new heights in 2007, earning a place on the 2008 Pro Bowl squad. Fearing he may never get a chance to play in the NFL's all-star game due to a ferocious style of play that often infuriates opponents, Dielman earned the utmost respect of his peers in his selection. It was an enjoyable week as he was joined in Hawaii by the entire Chargers coaching staff.

Dielman's hard-nosed, physical play in the trenches helped set the tone for the NFL's seventh-ranked

HomeOwner

PROMISE CONCERNAT This Old House.

MARKAN THIS AND DIEGO Chargers' Kris Dielman plans to lay his helmet in his new place—and with his team—for a long time

ORSIDE CONCERNATION OF THE CONCERNATION

In March, Kris' home was featured in Sports Illustrated in a special advertising section called "HomeOwner."

rushing attack in 2007. The Chargers rushed for 2,039 yards and an average of 127.4 yards per game. It included a 274-yard performance against Detroit in December, the second-most prolific rushing day in team history. In 13 of 19 games last season (including playoffs), the Chargers gave up zero or one sack, and three times the Bolts rushed for more than 200 yards. Dielman was a key asset in pass protection and, according to his coaches, did not give up a sack in '07.

Dielman had added incentive to play well. An unrestricted free agent following the 2006 season, he passed up a chance to chase riches and start anew in a different NFL city and signed one of the biggest contracts ever awarded to an offensive lineman in team history. He chose to follow his heart and signed a new six-year deal to stay with the Chargers through 2012. Team President Dean Spanos played a key role in the Bolts' push to retain their starting left quard.

Dielman is a throwback. He's tough and nasty, the kind of player opposing defensive linemen don't want to face on a Sunday afternoon. Three hours in the trenches against Dielman is like a 15-round heavy-weight title fight. A former defensive lineman in college, Kris made the move to the offensive line shortly after joining the Chargers as an undrafted free agent and he hasn't looked back since.

Dielman moved into the starting lineup in 2005 and a year later he helped the Chargers shatter several offensive records, including points and rushing yards for a season. He and his fellow lineman's play up front also helped LaDainian Tomlinson score an NFL-record 31 touchdowns en route to winning NFL Most Valuable Player honors.

One of the reasons Dielman elected to stay in San Diego is that the 27-year-old Ohio native owns a home on a hill overlooking Pacific Beach. The house



offers a stunning panoramic view of San Diego from the La Jolla coast to Mexico. In March, Kris' house was featured in Sports Illustrated in a special advertising section called "Home Owner." One of Dielman's favorite pastimes is riding his beach cruiser along the boardwalk in Pacific Beach and Mission Beach. A regular on the beach scene, Dielman was invited to serve as a judge in the Miss Mission Beach Contest in May.

Another reason he chose to stay is the cadre of friends that he has made in San Diego. Among his closest friends are several San Diego Padres. Dielman regularly attends

their games at Petco Park and he even caught a foul ball during a game in 2005.

Dielman enjoys watching NASCAR races, rodeos and ultimate fighting. Dielman is in a Fantasy



Racing League with several friends, including teammate Scott Mruczkowski. In March, a group of them traveled to

Bristol, Tennessee and sat in the pit area to watch NASCAR's Food City 500 at the Bristol Motor Speedway. Dielman has even met several of NASCAR's top drivers, including Jimmie Johnson, Dale Earnhardt, Jr. and Clint Boyer.

**TRANSACTION HISTORY:** Signed with Chargers as undrafted rookie, May 2, 2003...waived Aug. 26, 2003...signed to Chargers practice squad Sept. 2, 2003...signed to active roster Oct. 16, 2003... re-signed March 15, 2005...signed one-year contract March 20, 2006...signed new six-year contract with Chargers, March 3, 2007.

2007: Earned All-NFL honors from USA Today Sports Weekly...selected to AFC Pro Bowl squad...named Chargers Lineman of Year...



San Diego's Offensive Line turned in its best performance of season Oct. 7 at Denver...didn't allow sack in 18 pass plays, and more importantly, helped clear way for 214-

yard rushing day, Bolts' highest total since Oct. 29, 2006 against St. Louis...on Oct. 14 against Oakland, line was again at its best as they did not allow sack in 21 pass plays while anchoring 206-yard rushing performance...Bolts allowed only one sack in 11 pass plays Oct. 28 vs. Houston...third-quarter sack was Bolts' first allowed since Sept. 30 vs. K.C....ended string of 57-straight pass plays without allowing sack...line powered way for 191-yard rushing attack in 24-10 win at Kansas City Dec. 2...Bolts broke 10-10 tie at half with rushing touchdowns of 31 and 28 yards in third and fourth guarters...line helped Chargers rush for 274 yards vs. Detroit on Dec. 16, secondhighest total ever in team history...team record (287) was set against the New York Jets on Oct. 13, 1963...line also did not allow any sacks against Lions...line only allowed one sack in 26 pass plays and helped team rush for 147 yards in 23-3 win over Denver on ESPN Monday Night Football Dec. 24...unit only allowed one sack in 31 pass plays in AFC Wild Card Playoff win over Tennessee Jan. 6...did not allow any sacks in Jan. 13 AFC Divisional Playoff win at Indianapolis...line also had perfect blocks as Billy Volek scored game-winning touchdown on one-yard guarterback sneak. 2006: First-alternate to AFC Pro Bowl squad... named Chargers co-Lineman of Year by teammates...shared award with Jamal Williams and Marcus McNeill... selected to ESPN.com's All-Pro Team...started Weeks 1-10, 12-16 and in AFC Divisional Playoff game vs. New England... inactive for Week 11 game against Oakland and replaced in start-

ing lineup by Scott Mruczkowski...line did not allow any sacks and paved way for team to rush for 194 yards and two touchdowns in season opener at Oakland...quarterback Philip Rivers was only hit one time all night by Raiders defense, but on that play he completed 38-yard pass to Eric Parker that set up touchdown to give team 20-0 lead...line cleared way for 241-yard rushing day and three touchdowns, including two by LT, against Tennessee Sept. 17...for second-consecutive week, line did not allow any sacks...also for second week in row, Rivers was only hit one time in game by Tennessee's defense and on that play, he still completed 12-yard pass to Michael Turner...line cleared way for 150-yard rushing game Week 3 against Baltimore, team which was ranked first in league against run and only surrendering 34.3 yards per game on ground coming into contest...only surrendered one sack to Ravens defense and it came on Hail Mary play on last snap of game...line helped Bolts rush for 119 yards against Pittsburgh in Sunday Night game Oct. 8...Steelers had come into contest ranked fourth in league vs. run and only allowing 78.3 yards per game...line didn't allow any sacks in 39 pass attempts at San Francisco Oct. 15...marked third game of season group did not allow sack...line set tone for big day against St. Louis Oct. 29 as Bolts rushed for 216 yards against Rams, second 200-yard rushing game of season, and group only allowed one sack in 24 passing plays...line helped pave way for 190-yard rushing effort against Cleveland Nov. 5...helped clear way for LT to rush for 104 vards and four touchdowns in 49-41 win at Cincinnati Nov. 12...Bolts' starting five all named Chargers Alumni Players of Week after clearing way for 125 rushing yards and three touchdowns, while only allowing one sack in 26 pass attempts in 35-27 comeback win at Denver Nov. 19...line allowed only one sack for two yards in 33 pass plays and helped block for 110 yards and two TDs in 21-14 win over Oakland Nov. 26...helped Bolts rush for 197 yards and two LT touchdowns in 24-21 win at Buffalo Dec. 3...came up big on fourth-quarter game-clinching touchdown drive which consumed season-long 8:06, covering 13 plays and 80 yards as Bolts ran on nine of 13 plays...group allowed Bolts to rush for 147 yards and four touchdowns Dec. 10 against Denver, allowing only two sacks, one of which was coverage sack,



in 25 total pass plays...line key reason Bolts rushed for 265 yards, fifth-most in team history, in 20-9 win over Kansas City Dec. 17...helped Bolts rush for 168 yards, including 62-yard run by Tomlinson, and only allowed one sack in 31 pass plays in rainy conditions at Seattle Dec. 24...closed out season with 169-yard rushing effort in Dec. 31 win over Arizona...anchored 148-yard effort in AFC Playoffs vs. New England. 2005: Started Weeks 3-16 at left guard...saw extensive action on offensive line in season opener against Dallas, lining up as tight end...replaced injured Toniu Fonoti at left guard in fourth guarter at Denver Sept. 18...started ESPN Sunday Night Football game against New York Giants Sept. 25 at left guard for injured Fonoti...line paved way for 268 yards rushing, third-best in team history, and did not allow any sacks against Giants...started Oct. 2 against New England on line that did not allow any sacks for second-consecutive week and helped Chargers rush for 183 yards en route to ending Patriots' NFL-record 21-game home winning streak...Oct. 16 at Oakland helped hold All-Pro tackles Warren Sapp and Ted Washington to three combined tackles while opening holes for running game to generate 190 yards on ground...offensive line did not allow any sacks in 44 pass attempts against Kansas City Oct. 30...did not allow any sacks in 27 pass attempts and paved way for 133 rushing yards in 31-26 win over New York Jets Nov. 6...line allowed only one sack in 33 pass attempts against Buffalo Week 10 and created running lanes for 202-yard rushing effort at Washington Week 11...in 26-17 win at Indianapolis Dec. 18, offensive line allowed only one sack and helped team rush for 206 yards. 2004: Did not play Week 1...saw action on special teams Weeks 2-3, 5-16 and Wild Card Playoff game...saw brief action at end of Tennessee game Oct. 3, New Orleans game Nov. 7 and Kansas City game Jan. 2 at guard...played in goal line offense at Oakland Nov. 21 and at Kansas City Nov. 28. 2003: Spent first five weeks on practice squad...dressed but did not play Weeks 6-8...played on special teams Weeks 9-11, 13 and 15-16...inactive Weeks 12 and 14...saw brief action as reserve left guard Week 15.

**COLLEGE:** Two-time honorable mention All-Big Ten Conference selection...voted Most Valuable Player by teammates as senior after leading team with five sacks and 14 tackles for loss...began career at Indiana as tight end...saw action at defensive tackle as sophomore and spent entire senior season on defense... recorded 62 tackles on defense and 26 catches for 361 yards and five touchdowns on offense...played at Indiana from 1999-2002...majored in management.

**PERSONAL:** Born in Goshen, Indiana...all-state and all-conference linebacker and tight end at Troy High School in Troy, Ohio...also lettered in basketball.

Games Played-Started: 2003 (6-0, San Diego); 2004 (15-0, San Diego); 2005 (16-14, San Diego); 2006 (15-15, San Diego); 2007 (16-16, San Diego); Total (68-45).

Postseason Games Played-Started: 2004 (1-0, San Diego); 2006 (1-1, San Diego); 2007 (3-3, San Diego); Total (5-4).



2008 Pro Bowl Photo: Mike Nowak

73



# **TIM DOBBINS**

Linebacker 6-1. 246 3rd NFL Season 3rd with Chargers Iowa State Draft 5 - '06 Glencliff HS Nashville, Tenn.

A fearless competitor who's become a solid contributor on special teams. Tim Dobbins' 12 special teams tackles in 2007 tied for third on the squad. Dobbins is a compact and powerful inside linebacker that the Chargers selected in the fifth-round of the 2006 NFL Draft. While his defensive reps have been limited, Dobbins has become one of the team's top special teams players.

Off the field, Dobbins is mature beyond his years. Tim and his wife. Amanda, have two daughters. Timera and Anna. His hobbies include working out, bowling. golf, pool, skydiving, white-water rafting and riding dirt bikes. He also eniovs watching movies with his family, particularly action films. Though he no longer maintains his collection, as a child Tim collected coins with his grandmother, the late Mary McKinney.

TRANSACTION HISTORY: Fifth-round draft choice (151) by San Diego, April 30, 2006...signed four-year contract with Chargers, July 25, 2006.

**2007:** Logged extensive playing time and recorded nine stops at inside linebacker after Matt Wilhelm left contest in first guarter with calf injury...recovered muffed kickoff late in second quarter against Baltimore Nov. 25 as Bolts tacked on late first-half field goal to take 22-7 lead...huge day on special teams Dec. 16 vs. Detroit, forcing fumble and tying Jyles Tucker for team-high with three tackles...recorded FF on kickoff after Chargers scored on opening drive of third quarter...Bolts tacked on field goal after recovering fumble for 44-7 lead...led team with pair of unassisted special teams tackles in AFC Championship Game at New England. 2006: Played Weeks 1-16 and in playoff game, primarily on special teams...tied Matt Wilhelm for team lead with two special teams tackles in Week 2...led squad with two special teams stops Week 3 at Baltimore...added two more ST stops at SF Week 5...led team with pair of special teams stops at Buffalo Dec. 3...logged two special teams stops in Dec. 10 win over Denver...collected two special teams tackles Week 15 at Seattle...scored first-career touchdown when he recovered muffed punt in end zone in Dec. 31 season finale against Arizona...score gave Bolts 24-7 lead in third guarter.

**COLLEGE:** Two-time All-Big 12 selection at lowar State, earning first-team honors as senior in 2005 and honorable mention recognition as junior in 2004...Big 12 Defensive Newcomer of Year in 2004...started every game for Cyclones...spent 2002-03 seasons at Copiah-Lincoln Junior College in Mississippi...all-state honorable mention in Mississippi Association of Community and Junior Colleges after 2003 season in which he returned 48-yard interception and 44-yard fumble for touchdowns... finished JC career with 210 tackles, 13 sacks and four interceptions...played at Iowa State from 2004-05...sociology major.

PERSONAL: Born in Nashville, Tennessee...all-state linebacker at Glencliff High School selected to play in 2002 Tennessee-Kentucky All-Star Game in Knoxville...rushed for more than 1,400 yards as fullback...married, Amanda...has two daughters, Anna and Timera.

Year	Team	G-S	TackAsst.	Total	Sacks-Yds.	Int -Yds	Long	TD	Pass Def.	Fumbles ForRec.
							_og		DC	
2006	San Diego	16-0	0-4	4	0-0	0-0	U	U	U	0-0
2007	San Diego	16-0	9-7	16	0-0	0-0	0	0	1	0-0
	Totals	32-0	9-11	20	0-0	0-0	0	0	1	0-0
	Postseason	4-0	0-0	0	0-0	0-0	0	0	0	0-0

### Single-game Highs

Tackles - 9, at New England, Sept. 16, 2007

### Additional Statistics

Special Teams Tackles — 2006, 18: 2007, 12: Total, 30.

Special Teams Forced Fumbles — 2007, 1

Special Teams Fumble Recoveries — 2006, 1; 2007, 2; Total, 3.

Special Teams Fumble Recovery Touchdowns - 2006, 1.

### Additional Postseason Statistics

Special Teams Tackles — 2006, 1; 2007, 3; Total, 4.



# **MALCOM FLOYD**

Wide Receiver 6-5, 225 3rd NFL Season 5th with Chargers Wyoming Free Agent - '04 River City HS Sacramento, Calif.



At 6-5, Malcom Floyd is the tallest member of a deep and talented group of wide receivers. He's shown the ability to make acrobatic catches look routine. Floyd also can stretch the field and gives the Chargers another legitimate deep threat. That explosiveness in making plays downfield led several teammates to christen him with the nickname "M-80."

Floyd's older brother, Malcolm, played wide receiver for the Houston Oilers during

the 1994-97 seasons. The elder Floyd is now an elementary school principal in Sacramento.

Malcom's hobbies include playing basketball, boogie boarding at Mission Beach and playing the newest video games. He was an all-conference basketball player in high school and his team won an intramural championship while he was in college at Wyoming.

**TRANSACTION HISTORY:** Signed with Chargers as undrafted rookie, April 30, 2004 ...waived Sept. 5, 2004...signed to practice squad Sept. 7, 2004...signed to active roster Dec. 11, 2004...waived Sept. 3, 2005...re-signed to practice squad Sept. 5, 2005... signed to active roster Dec. 7, 2005...signed one-year contract with Bolts, March 7, 2007...re-signed one-year contract with Chargers, March 25, 2008.

2007: 25-yard catch on 3rd-and-13 play during opening drive of second half in Sept. 23 game at Green Bay helped set up 21-yard touchdown catchand-run by LT...helped extend Chargers touchdown drive on opening series of Week 6 game vs. Oakland with 16-yard catch on 3rd-and-7 play. 2006: Caught 31-vard touchdown pass at Baltimore Oct. 1 on play in which Samari Rolle slipped and fell in coverage... caught touchdown pass for second time in as many weeks with nine-yard tiptoeing catch in back corner of the end zone against Pittsburgh Oct. 8 in NBC Sunday Night game...catch withstood instant replay challenge and tied him for team lead with two touchdown catches on season...caught career-long 46-yard touchdown pass in third quarter of 49-41 win at Cincinnati Nov. 12...score helped Chargers get within 28-21 after trailing 28-7...on previous drive, helped set up LT four-yard touchdown run with 27-yard catch and run to four-vard line... Chargers Alumni Player of Week following Nov. 12 game at Cincinnati...subbing for injured Eric Parker (neck), Floyd left "Queen City" with his first-career 100-yard game, hauling in five catches for 109 yards and score against Bengals...among catches was late fourth-quarter 12-yard tiptoe catch along boundary on third-and-nine play...catch withstood replay challenge and kept drive alive that ended six plays later with touchdown that give Chargers final points in win over Bengals...inactive for Week 13 Denver game with ankle injury...placed on "Reserve-Injured" list due to ankle injury Dec. 14. 2005: Spent Weeks 1-12 on Chargers' practice squad...inactive Weeks 13-16. 2004: Started against Kansas City Jan. 2 and caught first-career touchdown pass of 13 yards from Philip Rivers...was also Rivers' first-career touchdown pass... set up second-quarter touchdown catch by Ryan Krause with 27-yard catch to Chiefs' 10-yard line that led to touchdown three plays later... saw action as reserve in Wild Card Playoff game vs. New York Jets.

**COLLEGE:** Honorable mention All-Mountain West Conference as senior...first-team all-conference by Football News and Sporting News as sophomore...finished career with 186 catches for 2,411 yards and 14 touchdowns...redshirted in 1999...played at Wyoming from 1999-2003...majored in health sciences.

**PERSONAL:** Born in Sacramento, California...all metro and offensive MVP of league at River City High School in Sacramento...first-team all-league in basketball.

			Receiving			
Year	Team	G-S	NoYds.	Avg.	Long	TD
2004	San Diego	4-2	3-49	16.3	27	1
2005	San Diego	0-0	0-0	0.0	0	0
2006	San Diego	12-0	15-210	14.0	46t	3
2007	San Diego	6-1	7-97	13.9	25	0
	Totals	22-3	25-356	14.2	46t	4
	Postseason	1-0	0-0	0.0	0	0



### Single-game Highs

Receptions — 5, at Cincinnati, Nov. 12, 2006 Receiving Yards — 109, at Cincinnati, Nov. 12, 2006 Receiving Long — 46t, at Cincinnati, Nov. 12, 2006 Receiving TDs — 1, four times, Last: at Cincinnati, Nov. 12, 2006 Receiving Long TD — 46t, at Cincinnati, Nov. 12, 2006

### **Additional Statistics**

Special Teams Tackles — 2006, 1.

2007 Game-By-Game Receiving	]
-----------------------------	---

Date	Opponent	No.	Yards	Avg.	Long	TD	
09/09	Chicago	0	0	0.0	0	0	
09/16	at New England	1	19	19.0	19	0	
09/23	at Green Bay	1	25	25.0	25	0	
09/30	Kansas City	3	28	9.3	17	0	
10/07	at Denver*	0	0	0.0	0	0	
10/14	Oakland	2	25	12.5	16	0	
10/28	Houston		li	nactive			
11/04	at Minnesota		li	nactive			
11/11	Indianapolis		li	nactive			
11/18	at Jacksonville		li	nactive			
11/25	Baltimore		li	nactive			
12/02	at Kansas City		li	nactive			
12/09	at Tennessee		li li	nactive			
12/16	Detroit		li	nactive			
12/24	Denver		li	nactive			
12/30	at Oakland		li	nactive			
	Totals	7	97	13.9	25	0	
01/06	Tennessee+		li	nactive			
01/13	at Indianapolis+		li	nactive			
01/20	at New England+		li	nactive			

2006 Ga	me-By-Game Rec	eivin	g			
Date	Opponent	No.	Yards	Avg.	Long	TD
09/11	at Oakland	0	0	0.0		0
09/17	Tennessee	1	9	9.0	9	0
10/01	at Baltimore	1	31	31.0	31t	1
10/08	Pittsburgh	2	18	9.0	9t	1
10/15	at San Francisco	0	0	0.0		0
10/22	at Kansas City	1	19	19.0	19	0
10/29	St. Louis	1	5	5.0	5	0
11/05	Cleveland	2	8	4.0	6	0
11/12	at Cincinnati	5	109	21.8	46t	1
11/19	at Denver	1	7	7.0	7	0
11/26	Oakland	0	0	0.0		0
12/03	at Buffalo	1	4	4.0	4	0
12/10	Denver		li	nactive		
12/17	Kansas City	- 1	njured-	Reserve	2	
12/24	at Seattle	- 1	Injured-	Reserve	2	
12/31	Arizona	- 1	njured-	Reserve	2	
	Totals	15	210	14.0	46t	3
01/14	New England+	- 1	njured-	Reserve	5	

2006 Cama Dy Cama Dagairing



# **ANTONIO GATES**

Tight End 6-4, 260 6th NFL Season 6th with Chargers Kent State Free Agent - '03 Central HS Detroit, Mich.

\* Denotes starter + Denotes postseason game



About the only thing that could slow down Antonio Gates in 2007 was a big toe.

Gates was his typical outstanding self during the regular season, leading the team with 75 catches, 984 yards and nine touchdowns. Then in the Chargers' playoff opener against the Tennessee Titans, Gates was hit on the ground after a catch and sprained his big toe. He left the game and did not return. Doctors were able to alleviate the discomfort so that he could play in the Divisional Playoffs and the AFC Championship Game, but Gates truly wasn't himself and had to undergo surgery following the season. He's been determined in his rehab and is expected to return at full strength for the 2008 season.

Gates had several memorable games in 2007. Among those that stood out were games against the Houston Texans and Titans. In October when the Chargers hosted the Texans while wildfires were still smoldering throughout scattered regions of San Diego, Gates caught 49 and 31-yard touchdown

catches to lead the Chargers to a 35-10 win. On his second TD catch, Gates went over 4,000 yards receiving in just his 68th career game, making him the third-fastest tight end in NFL history to get there. The only two TEs to do it faster were former Bolt Kellen Winslow (58 games) and former Chicago Bear Mike Ditka (67). Then in December when the Chargers faced the Titans in a regular season game in Nashville's LP Field, Gates caught a game-tying touchdown pass with nine seconds left in the fourth quarter and then hauled in a key third down pass in overtime to sustain the game-winning drive.

A four-time Pro Bowler and a three-time All-Pro, Gates' 340 receptions since he came into the league in 2003 are the third most among tight ends. He ranks behind only Kansas City's Tony Gonzalez and Dallas' Jason Witten. Gates' 4,362 yards rank second to Gonzalez, but his 43 touchdown catches lead all tight ends and are tied for the fifth-most among all active players, including wide receivers.



Off the field, Gates has shown San Diegans that he can be a giver as well as a receiver. For the last several



years, Gates has served as the honorary chairman for the Shoot to Cure HD, a speed free-throw shooting event that raises money for the Huntington's Disease Society of America. He has also served as the host of a holiday event for homeless teens from the San Diego

Center for Children, the Clark Teen Center and the Ronald McDonald House.

Gates' unique route to the NFL is well-chronicled. When he signed with the Chargers in 2003, he had not strapped on shoulder pads since his senior season at Central High School in Detroit. He began his collegiate career at Michigan State under the assumption that he could play both football and basketball. When the school's football coach relented, Gates chose to focus on hoops and decided it was best to leave the East Lansing campus. An up-and-down start to his basketball career sent Antonio bouncing to three different schools before he finally found a home at Kent State. In two seasons for the Golden Flashes, he

helped lead the team to back-to-back conference championships and the "Elite Eight" in the 2002 NCAA



Tournament. Gates left the Kent, Ohio campus as the school's sixth all-time scorer. Labeled as a classic "tweener" coming out of college

and not likely to be drafted into the NBA, Gates opted to give football another shot and that led to his signing with the Chargers.

In the May 2007 issue of Pro Football Hall of Fame Magazine, Gates was listed as the fourth-best undrafted player in NFL history.

Gates still follows college basketball closely and often participates in pickup games in the open gym at nearby San Diego State. In 2005 he attended his first-ever Final Four, traveling to St. Louis to cheer on Michigan State.

Gates enjoys movies and live comedy shows. Last May, he was invited to New York to tape a commercial with actor Bruce Willis for the movie "Die Hard 4." Gates often travels to Los Angeles comedy clubs to watch some of the West Coast's top comedians. Among his favorites are Mike Epps and Alex Thomas.

**TRANSACTION HISTORY:** Signed with Chargers as undrafted rookie, May 2, 2003...signed six-year contract with Chargers Aug. 22, 2005.



2007: Selected to start for AFC Pro Bowl squad...All-AFC selection by Pro Football Weekly and Professional Football Writers of America...led NFL tight ends and

ranked fifth overall in NFL with 27 third-down catches...ranked second among NFL tight ends in TD catches (nine) and fourth in receptions (75) and yards (984)...scored Chargers' first touchdown of season on 17-yard halfback-option pass from LaDainian Tomlinson in 14-3 Opening Day win over Chicago...set game-highs with nine catches and 107 yards receiving, averaging 11.9 yards per catch...caught 12-yard TD pass from Philip Rivers early in the fourth guarter against New England Sept. 16...during earlier thirdquarter TD drive against Patriots, Gates had three big third-down catches, making plays of 13 yards on 3rdand-6; 22 yards on 3rd-and-9, and 8 yards on 3rdand-4...caught game-high 11 passes and led team with 113 yards receiving Week 3 at Green Bay...eightyard catch on 3rd-and-6 play help set up team's first TD of game...earned Game Ball from Head Coach Norv Turner after leading Bolts with seven catches, 113 yards and touchdown Oct. 7 against Broncos... scored touchdown in third guarter on nine-yard pass from Philip Rivers that gave San Diego a 27-3 lead...also had several key third-down catches during game, including 13 yarder on third-and-eight play during second-quarter field goal drive and another 13 yarder on third-and-eight during third quarter touch-

down drive...two plays after his second 13-yard catch, Gates stretched field for big 34-yard pickup on second-and-10 play to eclipse 100 yards for day and keep TD drive moving along...led Chargers with 58 yards receiving Week 6 vs. Oakland, including gamelong 28-yard catch on first offensive play of third guarter that helped kick-start TD drive...caught two touchdown passes against Houston Oct. 28 covering 49 and 31 yards...first TD catch (49 yards) was thirdlongest catch of career and second TD catch put him over 4,000 receiving yards for his career...Texans' game was 68th of career, making him third-fastest tight end in NFL history to reach that mark, bettered only by former Charger Kellen Winslow (58 games) and former Chicago Bear Mike Ditka (67)...finished game as team leader with three catches for 92 yards and two scores...other catch was 12-yarder on thirdand-nine play during second-quarter touchdown drive...in addition to passing 4,000 yards, Gates also moved past Ronnie Harmon (3,939 yards ) and into eighth place on Chargers' all-time receiving vardage list, and with two TD catches, 38th and 39th of his career, he broke tie with Antony Miller and moved into sole possession of sixth-place on team's career touchdown catches list...seven-yard catch on thirdand-seven play led to touchdown two plays later and 23-0 lead for Bolts in Nov. 11 NBC Sunday Night Football contest against Indianapolis...tallied 105 vards receiving against Baltimore Nov. 25...was fourth 100-yard game of season, tying career high...went over 100-yard mark during third-quarter 25-yard TD catch on third-and-eight play...was second TD catch of game, tying season high...had 35-yard scoring catch in second quarter...two TD catches against



Ravens (41st and 42nd of his career) moved him past Wes Chandler and into fifth place on team's career touchdown receptions list...also increased career yardage total to 4,212 to move past Tony Martin and into seventh place on team's all-time list...caught game-tying touchdown pass (two yards) with nine seconds left in fourth quarter of OT win at Tennessee Dec. 9...was one of team-leading six catches in game...made another big catch in overtime, securing 11-yard catch on third-and-four play during gamewinning TD drive...lone catch against Denver on ESPN Monday Night Football Dec. 24 was spectacular 24yard one-handed catch on third-and-10 play during third quarter touchdown drive...led team with six catches for 62 yards Dec. 30 at Oakland...left AFC Wild Card Playoff Game vs. Tennessee with toe injury...played in AFC Divisional Playoff game at Indianapolis with injured toe and helped set up Bolts' first touchdown of game with 23-yard catch...did not

PRO BOWL

play in Pro Bowl due to toe injury. 2006: Selected to 2007 AFC Pro Bowl squad...first-team All-Pro by Associated Press, Sporting News, USA Today Sports Weekly, Pro

Football Weekly and Professional Football Writers of America, Sports Illustrated and SportsIllustrated.com, and ESPN.com...named to PFW's and PFWA's All-AFC Team...named to NFL.com's All-Interview Team...team's leading receiver with 71 catches, 924 yards and nine touchdowns...finished year just one touchdown catch shy of becoming first tight end in NFL history with 10 or more touchdown catches in three straight seasons... among NFL tight ends, led league in yards and touchdown catches, while ranking fourth in receptions...also led league's tight ends with 14 catches of 20-or-more vards...caught four-vard touchdown pass to give Bolts 20-0 lead in Sept. 11 season opener at Oakland...had game-long 28-yard catch during third-quarter field goal drive Week 2 against Tennessee... 22-yard touchdown catch in third quarter helped Bolts overcome deficit and take 17-13 lead against Pittsburgh in Sunday Night Football game Oct. 8...earlier in game, he helped set up touchdown that trimmed 10-0 deficit with another 22-yard catch on third-and-11 play during drive that ended with Malcom Floyd touchdown catch... scored Bolts first touchdown of game in San Francisco Oct. 15 on 57-yard catch-and-run in first guarter...was second-longest score of career...caught touchdown pass for third game in row Oct. 22 against Chiefs...it was his eighth-career touchdown catch against Kansas City, most he's scored against any single opponent during his NFL career...led Chargers with nine catches in game, including game-long 21-yard catch on third-and-20 play during second-quarter field goal drive...led team with five catches and 66 yards Oct. 29 vs. St. Louis...set tone early against Rams with 27 and 16-yard catches on second-and-eight plays during team's first two scoring drives as Bolts jumped out to 14-0 lead... Chargers scored and took

7-0 lead on next play after Gates' 27-yard catch on opening drive... came up with huge 27-yard catch on third-and-eight play late in fourth quarter at Cincinnati Nov. 12...three plays after catch, Chargers scored touchdown for final points in 49-41 win...helped Chargers pull out 35-27 come-from-behind win at Denver Nov. 19 with big fourth-guarter effort... responsible for 32 of team's 55 yards on drive in which Bolts reclaimed lead at 28-27, including key 10vard catch to Broncos' seven on third-and-three play...led team with six catches for 81 yards, including 19-yard touchdown pass from LaDainian Tomlinson, in 21-14 win over Oakland Nov. 26...caught his teamleading sixth touchdown pass of season Dec. 3 at Buffalo...11-yard pass from Rivers with 24 seconds left in first half gave Chargers 17-0 lead...helped own cause on drive with 26-vard catch on third-and-four two plays before touchdown...second TD in as many weeks after going four games without one...led team with seven grabs for 90 yards in Buffalo...included among catches was 19-yarder on third-and-four play during 8:06 fourth-guarter drive in which Bolts claimed 24-14 lead and essentially seal victory... Chargers Alumni Player of Week after catching two touchdown passes Dec. 10 against Denver...scored on 12 yarder in first guarter and seven-yarder on thirdand-five play at end of second quarter...was first multi-touchdown game of season and first since Oct. 30, 2005 at Kansas City...were first-career TDs against Denver...finished game with 104 yards on seven catches for first 100-yard game of season...was also first-career 100-yard game against Broncos...went over 100-yard mark on 19-yard catch on third-andseven play during fourth guarter field goal drive that gave Chargers 34-20 lead...two big catches in rain during second half of Seattle game Dec. 24...25-yard catch on first play of third quarter helped set up field goal for 10-0 lead...38-yard catch on third-and-10 play later in guarter kept alive field goal drive to give Bolts 13-7 edge...caught team-leading ninth touchdown pass of season on 33-yard play in the Bolts' Dec. 31 season finale against Arizona... touchdown gave Chargers first lead of game in second guarter (10-7)...was 14th catch of season covering 20+ yards, most in NFL by tight end...led team with six catches for 61 yards in Jan. 14 AFC Playoff game vs. New England...had 19-yard catch on second-and-nine play and 12-yard catch on third-and-seven play during fourthquarter touchdown drive in which Bolts took 21-13 lead. 2005: AFC Pro Bowl starter...first-team All-Pro by Associated Press, Sporting News, Sports

Illustrated, SportsIllustrated.com, ESPN.com, Pro

Football Weekiy, Pionessa.... ball Writers of America and USA

Wookly Chargers Co- Offensive Player of Year... Midseason All-Pro selection by Pro

Football Weekly...set career highs with 89 catches and 1,101 yards...tied Kellen Winslow's team record for most receptions by tight end and yardage total

PRO BOWL



was most by Bolts' tight end since Winslow's 1.172 in 1983...led team and all NFL tight ends in receptions. yards and scores (10)... became only second player in NFL history (Todd Christensen, 1983) to rack up at least 1.100 receiving vards while catching at least 10 touchdown passes...was second-consecutive season with at least 10 touchdown catches, becoming first tight end in NFL (since 1970) with consecutive seasons of 10 or more...23 touchdown catches last two seasons were most ever by NFL tight end in two-year stretch...did not play in season opener against Dallas due to roster exemption...led team with six catches for 80 vards at Denver Sept. 18...caught 12-vard pass on third-and-five and 13-vard pass on third-and-four during second-guarter touchdown drive...also had 13and 24-yard catches during fourth guarter game-tying drive... caught 14-yard touchdown pass in third guarter to give Bolts 35-20 lead over New York Giants in ESPN Sunday Night Football game Sept. 25...during drive, caught 23-yard pass on third-and-six play to keep drive alive...ended night with team-leading six catches and 92 vards against Giants...had 19-vard catch on first offensive play of game...during secondguarter drive when Chargers took 21-3 lead, caught 15-vard pass on first play of drive and later caught 12yarder on third-and-five play to sustain drive...led team with six catches for 108 vards in 41-17 win at New England on Oct. 2 that ended Patriots' NFLrecord 21-game home winning streak...three of six catches against Patriots were on third-down plays and all three resulted in first downs to sustain scoring drives...11-vard touchdown catch in second guarter against Pittsburgh on Monday Night Football Oct. 10 helped Chargers begin to erase 14-0 deficit...eightyard touchdown catch at Philadelphia Oct. 23 gave Bolts 14-10 lead in fourth quarter...during drive caught three passes for 28 yards, including eight-yard catch on third-and-four play to keep drive alive... led team with eight catches against Eagles...



2007 Pro Bowl Photo: Mike Nowak

Chargers Alumni Player of Week after setting career highs with 10 catches and 145 yards against Kansas City Oct. 30...tied his career high with three touchdown catches... Bolts improved to 5-0 in games when Gates has more than one touchdown catch...scoring catches covered 19 and 20 yards in first half and 35 yards in fourth guarter...set new career high for receiving vards on final touchdown catch...led team with eight catches and 132 yards receiving at New York Jets Nov. 6...17-vard catch on opening offensive drive of game led to touchdown and 7-0 lead one play later...took 29-yard pass to three-yard line to set up second-quarter touchdown which gave Bolts 21-7 lead over Jets... caught eight-yard pass to go over 100 vards for game during third guarter touchdown drive...named to Pro Football Weekly's Midseason All-Pro Team...27-yard touchdown catch gave Chargers 14-3 lead over Buffalo Nov. 20...injured foot on first offensive series of second half while making 21vard catch on third-and-eight play...did not return to game but came back for following game at Washington...caught 24-vard pass on first play of overtime against Redskins to set up LaDainian Tomlinson's game-winning 41-yard touchdown run on following play...in Dec. 4 ESPN Sunday Night Football game against Oakland, caught six-yard touchdown pass to give Bolts 10-3 lead in second guarter...pass was originally ruled incomplete but overturned on replay challenge...two plays before touchdown, caught 17-yard pass on third-and-13 play to keep drive alive...three of four catches against Raiders resulted in first downs...racked up 123 receiving yards against Miami Dec. 11 to raise season total to new career-high of 997...set career high with 13 catches against Dolphins and caught eight-yard touchdown pass with 15 seconds left in fourth guarter...caught eight-yard pass on fourth-and-four play two snaps before touchdown catch...led squad with six catches at Indianapolis Dec. 18...helped sustain second-quarter field-goal drive at Indianapolis Dec. 18 by drawing defensive holding penalty on third-and-six play and then catching fiveand 10-vard passes on successive third-and-two plays...field goal gave Bolts 13-0 first-half lead...drew another illegal contact penalty during third-guarter field-goal drive for 16-0 edge...caught 18-yard touchdown pass on third-and-five play in first guarter at Kansas City Dec. 24...started 10-play touchdown drive

with 22-yard catch on first play.
2004: AFC Pro Bowl starter...
first-team All-Pro by Associated
Press, Football Digest, Sporting
News. Sports Illustrated and

SportsIllustrated.com...second-team All-Pro by College & Pro Football Newsweekly...All-NFL, All-AFC and All-Pro second-team by Pro Football Weekly and Professional Football Writers of America...NFL Alumni Association Tight End of Year...Chargers Offensive Player of Year...led team with 81 catches, 964 yards and 13 touchdowns...set NFL single-season record for touchdown catches by

PRO BOUII

Continued next page



tight end...tied for second-most single-season touchdown catches in team history...finished year fourth in NFL in touchdown catches...ranked second in NFL with 30 third-down catches, fifth with 358 thirddown receiving vards and third with six third-down touchdown catches...set career highs with eight catches and 123 yards in season opener at Houston...caught four passes on third-down plays that resulted in first downs and seven of his eight total catches went for first downs...caught 11-yard touchdown pass on third-and-10 play in second guarter against Tennessee Oct. 3...was first touchdown catch of season...led team with seven catches against Titans...had three catches for 25 yards during Chargers other second quarter touchdown drive versus Tennessee, including 12-yard catch on third-and-seven play...career-high two touchdown catches against Jacksonville Oct. 10... caught one- and 11-yard scoring passes on third-down plays in first half...26-yard third-down catch on opening series of game against Jaquars helped set up first touchdown and 29-yard catch on third-down in third quarter helped set up Nate Kaeding field goal...tied career high with eight catches versus Jacksonville ...led team with 80 yards receiving and tied for team high with six catches at Atlanta Oct. 17...four of his six catches resulted in first downs...caught three passes for 67 yards on fourthguarter touchdown drive that ended with Kaeding field goal...led team with seven catches for 61 yards in 17-6 win at Carolina Oct. 24...five of seven catches against Panthers, including four on third-down, resulted in first downs...critical third-down catches on both of team's third-quarter scoring drives enabled Chargers to turn 6-0 deficit into 10-6 lead...notched fiveand one-yard touchdown catches in third guarter against Oakland Oct. 31...all five catches against Raiders resulted in first down...season-long 29-yard catch on first play of third guarter ignited drive that ended with his five-vard touchdown catch...16-vard catch on first offensive play of game started drive that ended with 17-yard touchdown catch by Justin Peelle... Chargers Alumni Player of Week after pulling down career-high three touchdown catches against New Orleans Nov. 7... scores covered 12, seven and two yards... first Chargers receiver to have three touchdown catches in game since Tony Martin had three against Baltimore Sept. 28, 1997...first three-touchdown game by Chargers tight end since Kellen Winslow against Kansas City Dec. 11, 1983...raised season touchdown total to eight, most by tight end on team since Winslow had eight in 1983...led team with eight catches for 101 yards and touchdown at Oakland Nov. 21...scored touchdown on 11-yard catch to cap game's opening drive on third-and-six play...also had 23-yard catch on thirdand-two early in drive to keep chains moving...caught 12-yard pass from Brees on third-and-five play in fourth quarter that resulted in six-yard touchdown run by LaDainian Tomlinson three plays later for deciding points in 23-17 win...led team with 92 receiving yards and two touchdowns on seven catches at Kansas City Nov. 28...touchdown catches were 10th and 11th of season to set new team record for tight ends, surpassing mark of 10 set by Winslow and Willie Frazier... touchdown catches against Chiefs raised total to eight in last four games, tied with Wes Chandler for most in team history in four-game stretch... both scoring catches came in fourth guarter and covered 18 and 11 yards...held to three catches and 31 yards against Broncos Dec. 5, but two of three catches were on third-down plays that resulted in first downs, including 10-yard catch on third-and-five during second-quarter touchdown drive to give Chargers 14-7 lead...snapped two-game scoreless streak with careerlong 72-yard touchdown catch at Cleveland Dec. 19 ...12th touchdown catch of season tying NFL record for tight ends shared by Wesley Walls, Todd Christensen, Jerry Smith and Mike Ditka...touchdown was lone catch versus Browns... caught four-yard touchdown pass at Indianapolis Dec. 26 for 13th touchdown of season to set new NFL record for tight ends...also caught 20-yard pass on third-and-18 on fourth play of touchdown drive... three of seven catches against Colts were third downs that resulted in first downs, including touchdown catch...did not play against Kansas City Jan. 2...caught game-tving one-yard touchdown pass with 11 seconds left in fourth guarter to force overtime in Wild Card Playoff game against New York Jets...caught 21- and 44-yard passes during drive to help set up touchdown...started and caught three passes for 51 yards for AFC in 38-27 win over NFC in Pro Bowl Feb. 13... 12-yard touchdown catch from Peyton Manning gave AFC 28-7 lead in second quarter ... caught 33-vard pass from Brees to start scoring drive in fourth guarter...drive ended with Tomlinson touchdown run for deciding points in victory. 2003: Caught first-career touchdown pass against Minnesota Nov. 9 on four-yard pass from Doug Flutie...26-yard catch in fourth guarter set up final touchdown against Minnesota... grabbed 18-yard touchdown catch on pass from Flutie on final play of Kansas City game Nov. 30...set season high with 117 yards receiving on five catches against Green Bay Dec. 14...season-long 48-yard catch against Packers...was first Chargers rookie to have 100 receiving yards in game since Wayne Walker at Washington Dec. 10, 1989...matched season high with five catches at Pittsburah Dec. 21.

**COLLEGE:** Associated Press honorable mention All-America following senior season when he averaged 20.6 points and 7.7 rebounds...also named first-team All-Mid American Conference and was runner-up for Player of Year honors...played on teams that won back-to-back MAC East Division Titles and posted consecutive 20-win seasons (2001-02 and 2002-03)...finished career ranked sixth in school history with 1,216 points...spent first college semester at Michigan State and transferred to Eastern Michigan University for spring semester in 1999 where he

averaged 10.2 points and team-leading 7.4 rebounds...transferred to College of Sequoias in California for 2000-01 season but did not play basketball...majored in general studies.

**PERSONAL:** Born June 18, 1980 in Detroit, Michigan... led Detroit Central High School to Class A state championship as senior... first-team all-state selection in fnotball and baskethall

# ANTONIO GATES' ALL-PRO HONORS











Four-time Pro Bowl selection (2005-08)

Three-time All-Pro by Sporting News (2004-06)



Three-time All-Pro by Associated Press (2004-06)



Three-time All-Pro by Pro Football Weekly and Professional Football Writers of America (2004-06)



Two-time All-Pro by USA Today Sports Weekly (2005-06)



Three-time All-Pro by Sports Illustrated and Sl.com (2004-06)



Two-time All-Pro by ESPN.com (2005-06)



All-Pro by Football Digest (2004)

			Receiving			
Year	Team	G-S	NoYds.	Avg.	Long	TD
2003	San Diego	15-11	24-389	16.2	48	2
2004	San Diego	15-15	81-964	11.9	72t	13
2005	San Diego	15-15	89-1,101	12.4	38	10
2006	San Diego	16-16	71-924	13.0	57t	9
2007	San Diego	16-16	75-984	13.1	49t	9
	Totals	77-73	340-4,362	12.8	72t	43
	Postseason	5-4	18-210	117	44	1

### Single-game Highs

Receptions - 13, vs. Miami, Dec. 11, 2005 Receiving Yards - 145, vs. Kansas City, Oct. 30, 2005 Receiving Long - 72t, at Cleveland, Dec. 19, 2004 Receiving TDs - 3, twice, Last: vs. Kansas City, Oct. 30, 2005 Receiving Long TD - 72t, at Cleveland, Dec. 19, 2004

### Postseason Single-game Highs

Receptions — 6, twice, Last: vs. New England, Jan. 14, 2007 Receiving Yards — 89, vs. New York Jets, Jan. 8, 2005 Receiving Long — 44, vs. New York Jets, Jan. 8, 2005 Receiving TDs — 1, vs. New York Jets, Jan. 8, 2005 Receiving Long TD — 1t, vs. New York Jets, Jan. 8, 2005

### Additional Statistics

Special Teams Tackles - 2003, 4.



MIIIOIIIO	Gate	<b>5,</b> continued								
100-Yard Receivi	ng Gam	nes (11)								
Date	Орро	nent	W-L	NoYds.	Avg.	Long	TD			
12/14/03	Greer		L	5-117	23.4	48	0			
09/12/04	at Ho		W	8-123	15.4	29	0			
11/21/04	at Oa		W	8-101	12.6	28	1			
10/02/05		w England	W	6-108	18.0	38	0			
10/30/05 11/06/05	Kansa at No	w York Jets	W	10-145 8-132	14.5 16.5	35t 29	3			
12/11/05	Miam		L	13-123	9.5	25	1			
12/10/06	Denve		W	7-104	14.9	26	2			
09/23/07		een Bay	Ĺ	11-113	10.3	26	0			
10/07/07	at De		W	7-113	16.1	34	1			
11/25/07	Baltin	nore	W	6-105	17.5	35t	2			
	_	(0)								
Multi-Touchdowi Date	n Game Oppo		W-L	NoYds.	Avg.	Long	TD			
10/10/04		onville	W	8-93	11.6	29	2			
10/31/04	Oakla		W	5-63	12.6	29	2			
11/07/04		Orleans	W	5-56	11.2	29	3			
11/28/04	at Kar	nsas City	W	7-92	13.1	27	2			
10/30/05	Kansa	as City	W	10-145	14.5	35t	3			
12/10/06	Denve		W	7-104	14.9	26	2			
10/28/07	Hous		W	3-92	30.7	49t	2			
11/25/07	Baltin	nore	W	6-105	17.5	35t	2			
Receptions by Op	ponen	t (incl. playoff	Fs)	2007 G	ame-By-Game	Receivin	g			
Opponent		Yards Avg.		Date	Opponent		Yards			TD
Arizona (1)	4	56 14.0	33t 1	09/09	Chicago*	9	107	11.9	19	1
Atlanta (1)	6	80 13.3	23 0	09/16	at New Engl		77	11.0	22	1
Baltimore (3)	10	146 14.6	35t 2	09/23	at Green Bay		113 79	10.3	26 27	0
Buffalo (2)	12	167 14.0	27t 2 14 0	09/30 10/07	Kansas City* at Denver*	7	113	13.2 16.1	34	1
Carolina (1)	7 9	61 8.7 107 11.9	14 0 19 1	10/07	Oakland*	3	58	19.3	28	0
Chicago (2) Cincinnati (2)	6	81 13.5	27 0	10/28	Houston*	3	92	30.7	49t	2
Cleveland (3)	3	94 31.3	72t 1	11/04	at Minnesota		10	10.0	10	0
Denver (10)	36	453 12.6	34 3	11/11	Indianapolis3		26	8.7	14	0
Detroit (2)	3	26 8.7	10 0	11/18	at Jacksonvil	le* 4	54	13.5	24t	1
Green Bay (2)	16	230 14.4	48 0	11/25	Baltimore*	6	105	17.5	35t	2
Houston (2)	11	215 19.5	49t 2	12/02	at Kansas Cit		-1	-1.0	-1	0
Indianapolis (4)	18	132 7.3	23 1	12/09	at Tennessee		57	9.5	17	1
Jacksonville (3)	13	155 11.9	29 3	12/16	Detroit*	1	8	8.0	8	0
Kansas City (8)	41	486 11.9	35t 8	12/24 12/30	Denver* at Oakland*	1 6	24 62	24.0 10.3	24 21	0
Miami (2) Minnesota (2)	13 4	123 9.5 65 16.3	25 1 26 1	12/30	Totals	75	984	13.1	49t	9
New England (4)	21	263 12.5	38 1	01/06	Tennessee*+		15	7.5	16	0
New Orleans (1)	5	56 11.2	29 3	01/13	at Indianapo		28	14.0	23	Ō
New York Giants (		92 15.3	23 1	01/20	at New Engl	and*+ 2	17	8.5	9	0
New York Jets (3)	18	260 14.4	44 1		Totals	6	60	10.0	23	0
Oakland (10)	40	525 13.1	29 6	2005.5						
Philadelphia (1)	8	72 9.0	16 1 22t 2	Date	ame-By-Game Opponent		g Yards	Λνα	Long	TD
Pittsburgh (3) St. Louis (1)	13 5	180 13.8 66 13.2	22t 2 27 0	09/11	at Oakland*	2		13.0	22	1
San Francisco (1)	5	78 15.6	57t 1	09/17	Tennessee*	4	55	13.8	28	0
Seattle (1)	2	63 31.5	38 0	10/01	at Baltimore	* 4	41	10.3	18	0
Tampa Bay (1)	1	17 17.0	17 0	10/08	Pittsburgh*	3	55	18.3	22t	1
Tennessee (4)	19	184 9.7	28 2	10/15	at San Franc		78	15.6	57t	1
Washington (1)	3	39 13.0	24 0	10/22	at Kansas Cit		63	7.0	21	1
Totals (82)		4,572 12.8	72t 44	10/29	St. Louis*	5	66	13.2	27	0
Total number of ga	imes ag	ainst each oppo	onent in parenthes		Cleveland*	2	22	11.0	15	0
				11/12 11/19	at Cincinnati	* 5 5	69 48	13.8	27 17	0
				11/19	at Denver* Oakland*	6	48 81	9.6 13.5	27	1
				12/03	at Buffalo*	7	90	12.9	26	1
				12/10	Denver*	7	104	14.9	26	2
				12/17	Kansas City*		7	7.0	7	0
				12/24	at Seattle*	2	63	31.5	38	0
				12/31	Arizona*	4	56	14.0	33t	1
					Totals	71	924	13.0	57t	
				01/14	New England	d*+ 6	61	10.2	19	0



2005 Ga	ame-By-Game Reco	eivin	g				11/21	at Oakland*	8	101	12.6	28	1
Date	Opponent	No.	Yards	Avg.	Long	TD	11/28	at Kansas City*	7	92	13.1	27	2
09/11	Dallas		Ros	ter Exe	mpt		12/05	Denver*	3	31	10.3	13	0
09/18	at Denver*	6	80	13.3	24	0	12/12	Tampa Bay*	1	17	17.0	17	0
09/25	New York Giants*	6	92	15.3	23	1	12/19	at Cleveland*	1	72	72.0	72t	1
10/02	at New England*	6	108	18.0	38	0	12/26	at Indianapolis*	7	49	7.0	20	1
10/10	Pittsburgh*	5	61	12.2	20	1	01/02	Kansas City			Inactiv	/e	
10/16	at Oakland*	2	17	8.5	16	0		Totals	81	964	11.9	72t	13
10/23	at Philadelphia*	8	72	9.0	16	1	01/08	New York Jets*+	6	89	14.8	44	1
10/30	Kansas City*	10	145	14.5	35t	3							
11/06	at New York Jets*	8	132	16.5	29	0	2003 Ga	ime-By-Game Red	eivin	g			
11/20	Buffalo*	5	77	15.4	27t	1	Date	Opponent	No.	Yards	Avg.	Long	TD
11/27	at Washington*	3	39	13.0	24	0	09/07	at Kansas Citylna	active				
12/04	Oakland*	4	51	12.8	19	1	09/14	Denver	0	0	0.0	0	0
12/11	Miami*	13	123	9.5	25	1	09/21	Baltimore	0	0	0.0	0	0
12/18	at Indianapolis*	6	29	4.8	10	0	09/28	at Oakland	2	30	15.0	17	0
12/24	at Kansas City*	4	52	13.0	22	1	10/05	at Jacksonville*	1	8	8.0	8	0
12/31	Denver*	3	23	7.7	12	0	10/19	at Cleveland*	0	0	0.0	0	0
	Totals	89	1,101	12.4	38	10	10/27	Miami	0	0	0.0	0	0
							11/02	at Chicago*	0	0	0.0	0	0
2004 Ga	ame-By-Game Reco	eivin	g				11/09	Minnesota*	3	55	18.3	26	1
Date	Opponent	No.	Yards	Avg.	Long	TD	11/16	at Denver*	0	0	0.0	0	0
09/12	at Houston*	8	123	15.4	29	0	11/23	Cincinnati*	1	12	12.0	12	0
09/19	New York Jets*	4	39	9.8	14	0	11/30	Kansas City*	3	49	16.3	18t	1
09/26	at Denver*	4	30	7.5	10	0	12/07	at Detroit*	2	18	9.0	10	0
10/03	Tennessee*	7	57	8.1	12	1	12/14	Green Bay*	5	117	23.4	48	0
10/10	Jacksonville*	8	93	11.6	29	2	12/21	at Pittsburgh*	5	64	12.8	20	0
10/17	at Atlanta*	6	80	13.3	23	0	12/28	Oakland*	2	36	18.0	28	0
10/24	at Carolina*	7	61	8.7	14	0		Totals	24	389	16.2	48	2
10/31	Oakland*	5	63	12.6	29	2	* Denote	es starter					

# 11/07 New Orleans\* 5 56 11.2 29 3 + Denotes postseason game

	REC	GULAR-SEA	SON SEAT	SALES	AND ATTEN	DANCE	
Year	Season Seat Sales	Average Attendance	Total Attendance	Year	Season Seat Sales	Average Attendance	Total Attendance
1960	n/a	15,665	109,656	1984	56,600	51,136	409,085
1961	9,138	27,859	195,014	1985	51,300	51,953	415,626
1962	10,104	21,987	153,908	1986	49,014	51,826	414,611
1963	8,828	27,356	191,491	1987	48,114	53,097	371,676
1964	10,492	24,237	169,656	1988	40,328	43,425	347,400
1965	11,309	28,915	202,402	1989	38,124	47,054	376,434
1966	16,316	26,531	185,712	1990	40,026	49,134	393,071
1967	24,301	39,616	277,311	1991	38,217	48,293	386,341
1968	22,301	43,313	303,188	1992	36,040	46,966	375,725
1969	23,904	46,311	324,178	1993	47,550	59,447	475,578
1970	27,940	45,078	315,549	1994	44,442	59,980	479,842
1971	30,045	49,647	347,530	1995	51,500	58,697	469,575
1972	37,144	52,271	366,035	1996	52,500	57,544	460,355
1973	40,341	43,726	306,079	1997	48,447	58,238	465,906
1974	30,174	36,876	258,135	1998	51,500	59,590	476,718
1975	22,926	32,959	230,714	1999	46,000^	59,625	476,999
1976	20,467	37,106	259,739	2000	43,000^	54,182	433,459
1977	21,847	43,975	307,826	2001	46,000^	59,356	474,844
1978	32,186	47,328	378,623	2002	45,000^	61,872	494,973
1979	43,600	50,841	406,725	2003*	45,000^	59,879	419,151
1980	49,675	51,191	409,530	2004	45,000^	60,683	485,462
1981	49,675	51,458	411,661	2005	51,000^	66,240	529,916
1982	49,675	50,062	200,248	2006	56,821^	66,379	531,031
1983	49,675	46,243	369,944	2007	63,000	65,502	524,019
*Based or	seven home games i	n 2003 Oct 5 name v	was moved to Arizon	ıa's Sun Devil	Stadium due to San D	ieno wildfires	

<sup>\*</sup>Based on seven home games in 2003. Oct. 5 game was moved to Arizona's Sun Devil Stadium due to San Diego wildfires.

<sup>^</sup>Based on season ticket equivalent including season, mini-season and single-game tickets.



# **MIKE GOFF**

Guard 6-5, 311 11th NFL Season 5th with Chargers Iowa UFA (Cincinnati) - '04 LaSalle-Peru Township HS Peru, III. 79

Mike Goff is a true ironman in every sense of the word. A senior member of the squad in his 11th NFL season, Goff comes into 2008 having started 90 straight games, nearly double the next-closest player on the Bolts' roster. Goff hasn't missed a start in the last five-plus seasons, despite playing a position where players routinely are blindsided and hit from all angles.

Goff has been a steadying force along a line that has helped the Chargers rush for more than 2,000 yards for a team-record and NFL-best six consecutive seasons. It includes a team-record 2,578 yard season in 2006, the same one during which LaDainian Tomlinson was named the NFL's Most Valuable Player after scoring a league-record 28 touchdowns while claiming the first of his two-straight NFL rushing titles.

Goff's steadying presence extends beyond the line of scrimmage. After signing with the Chargers as a free agent in 2004, he immediately assumed a leadership role on the offensive line. He took youngsters like Nick Hardwick and Marcus McNeill under his wing and opened his Pacific Beach home to guard Kris Dielman. And he regularly hosted members of the offensive line and other current and former teammates to his house for dinner. This camaraderie has paid huge dividends as the offensive line has excelled as a unit. In each of Goff's four seasons in San Diego, the Chargers have ranked in the NFL's top 10 in rushing offense, including a No. 7 ranking in 2007 and a No. 2 ranking in 2006.

For years, one of Goff's most recognizable characteristics was his long hair. That was until last summer when he cut his hair and donated it to Locks of Love, a public non-profit



organization that provides hairpieces for children under 18 who have lost their hair as a result of undergoing chemotherapy treatments.

Goff's hobbies include traveling, reading, movies, golf and fishing, but his favorite hobby is cooking.



Mike learned to cook by watching The Food Network and enjoys having teammates over to the house to sample his many specialty dishes. Since then.

they have crowned him with the nickname "Chef." Goff has mastered many culinary specialties, but lists among his favorites: Creole tomato soup with croutons, stuffed jumbo shrimp with crabmeat dressing, lamb chops and pork Wellington.

Goff has competed in several Battle of the Chefs events, including one which served as a fundraiser to help Chef Gavin Kaysen travel to the world finals of the prestigious Bocuse d'Or culinary competition in France. Every Christmas and Thanksgiving, Goff deep-fries a couple turkeys and hams and invites teammates over who are away from their families during the holidays. Mike's travels this year included trips to Australia and Mexico, while past trips include the U.S. Virgin Islands, Aspen, St. Lucia, Thailand and Ireland.

Whenever he's not slaving over a hot stove or touring the globe, Goff helps his father, Lyman, run a trucking business the two own in Columbus, Ohio. Their company hauls outdoor materials, including gravel and bedrock.

Before being drafted by the Bengals in 1998, he posted score of 38 on the Wunderlich intelligence test. It was the second-highest score among offensive linemen tested at the '98 NFL Combine.

**TRANSACTION HISTORY:** Third-round draft choice (78) by Cincinnati, April 18, 1998...signed five-year contract with Chargers, March 8, 2004.

2007: Earned All-NFL honors from USA Today Sports Weekly and named to USA Today's All-Joe Team...offensive line turned in its best performance of season Oct. 7 at Denver, not allowing sack in 18 pass plays, and more importantly, helping clear way for 214-yard rushing day, Bolts' highest total since Oct. 29, 2006 against St. Louis...on Oct. 14 against Oakland, line was again at its best as they did not allow sack in 21 pass plays while anchoring 206-yard rushing performance...Bolts allowed only one sack in 11 pass plays Oct. 28 vs. Houston and third-quarter sack was

Bolts' first allowed since Sept. 30 vs. K.C....ended string of 57-straight pass plays without allowing sack...line powered way for 191-yard rushing attack in 24-10 win at Kansas City Dec. 2...offense broke 10-10 tie at half with rushing touchdowns of 31 and 28 yards in third and fourth quarters...line helped Chargers rush for 274 yards without allowing any sacks vs. Detroit on Dec. 16, second-highest total ever in team history... team record (287) was set against the New York Jets on Oct. 13, 1963...unit allowed just one sack in 26 pass plays and helped team rush for 147 yards in 23-3 win over Denver on ESPN Monday Night Football Dec. 24...only allowed one sack in 31 pass plays in AFC Wild Card Playoff win over Tennessee Jan. 6...did not allow any sacks in Jan. 13 AFC Divisional Playoff win at

Indianapolis and Goff recovered LaDainian Tomlinson fumble in second quarter to keep alive Bolts' first scoring drive of game...line also had perfect blocks as Billy Volek scored game-winning touchdown on onevard guarterback sneak. 2006: First-team All-Pro by SportsIllustrated.com...started all 16 games plus AFC Divisional Playoff game vs. New England...line did not allow any sacks and paved way for team to rush for 194 yards and two touchdowns in season opener at Oakland...quarterback Philip Rivers was only hit one time all night by Raiders defense, but on that play he completed 38-yard pass to Eric Parker that set up touchdown to give team 20-0 lead...line cleared way for 241-yard rushing day and three touchdowns, including two by LT, against Tennessee Sept. 17...for second-consecutive week, line did not allow any sacks...also for second week in row. Rivers was only hit one time in game by Tennessee's defense and on that play, he still completed 12-yard pass to Michael Turner...line cleared way for 150-yard rushing game Week 3 against Baltimore, team which was ranked first in league against run and only surrendering 34.3 yards per game on ground coming into contest...only surrendered one sack to Ravens defense and it came on Hail Mary play on last snap of game...line helped Bolts rush for 119 yards against Pittsburgh in Sunday Night game Oct. 8...Steelers had come into contest ranked fourth in league vs. run and only allowing 78.3 yards per game...line didn't allow any sacks in 39 pass attempts at San Francisco Oct. 15...marked third game of season group did not allow sack...line set tone for big day against St. Louis Oct. 29 as Bolts rushed for 216 yards against Rams, second 200-yard rushing game of season, and group only allowed one sack in 24 passing plays...line helped pave way for 190-yard rushing effort against Cleveland Nov. 5...helped clear way for LT to rush for 104 yards and four touchdowns in 49-41 win at Cincinnati Nov. 12...starting five all named Chargers Alumni Players of Week after clearing way for 125 rushing yards and three touchdowns, while only allowing one sack in 26 pass attempts, in 35-27 comeback win at Denver Nov. 19...line allowed only one sack for two yards in 33 pass plays and helped block for 110 yards and two TDs in 21-14 win over Oakland Nov. 26...helped Bolts rush for 197 yards and two LT touchdowns in 24-21 win at Buffalo Dec. 3...came up big on fourth-quarter game-clinching touchdown drive which consumed season-long 8:06, covering 13 plays and 80 yards as Bolts ran on nine of 13 plays...group allowed Bolts to rush for 147 vards and four touchdowns Dec. 10 against Denver, allowing only two sacks, one of which was coverage sack, in 25 total pass plays...line key reason Bolts rushed for 265 yards, fifth-most in team history, in 20-9 win over Kansas City Dec. 17...helped Bolts rush for 168 yards, including 62-yard run by Tomlinson, and only allowed one sack in 31 pass plays in rainy conditions at Seattle Dec. 24...closed out season with 169-yard rushing effort in Dec. 31 win over Arizona...anchored 148-yard effort in AFC Playoffs

vs. New England. 2005: First-team All-Pro by Sports Illustrated and SportsIllustrated.com...selected to USA Today's All-Joe Team...only offensive lineman to start all 16 games... played in 100th career game as starting right quard in season opener against Dallas...line paved way for 268 yards rushing, thirdbest in team history, and did not allow any sacks against New York Giants in ESPN Sunday Night Football game Sept. 25...line did not allow any sacks for second-consecutive week and helped Chargers rush for 183 yards at New England Oct. 2 to end Patriots' NFL-record 21-game home winning streak...line allowed only one sack against Pittsburgh on Monday Night Football Oct. 10...started Oct. 16 game at Oakland and helped hold All-Pro tackles Warren Sapp and Ted Washington to three combined tackles while opening holes for running game to generate 190 yards on ground...started 50th consecutive game against Kansas City Oct. 30...offensive line did not surrender any sacks to Chiefs in 44 pass attempts...did not allow any sacks in 27 pass attempts and paved way for 133 rushing yards in 31-26 win over New York Jets Nov. 6...line allowed only one sack in 33 pass attempts vs. Buffalo Week 10 and created running lanes for 202-yard rushing effort at Washington Week 11...Goff made block to spring LaDainian Tomlinson for game-winning 41-yard touchdown run in overtime against Redskins...in 26-17 win at Indianapolis Dec. 18, offensive line allowed only one sack and helped team rush for 206 yards. 2004: Second-team All-Pro by Football Digest ... named to USA Today's All-Joe Team...Chargers Alumni Player of Week along with fellow starting offensive linemen following Week 11 win at Kansas City...started Weeks 1-16 and Wild Card Playoff game at right quard...blocked for NFL's sixth-ranked rush offense...line surrendered only 21 sacks, fourthfewest in NFL and fewest by Chargers squad since 1990. 2003: Valuable member of offense that ranked in NFL's top-half in total yards, rushing yards and passing yards for first time since 1997...started Week 1 at center...started Weeks 2-16 at right quard. 2002: Key component of offense which posted streak of six consecutive games with 350 or more yards, longest team streak since 10-game stretch in 1986...started Weeks 1-3 and 7-16 at right quard...inactive Weeks 4-6 due to knee laceration suffered Sept. 22 at Atlanta. 2001: Starting right guard was only offensive lineman to play all 1,071 offensive snaps...Bengals offensive line allowed only 28 sacks, fourthfewest in team history. 2000: Starting right guard led offensive line playing in 991 of possible 1,001 snaps during season...anchor of offensive line which blocked for Corey Dillon to rush for team-record 1,435 yards...played every snap against Denver Oct. 22 when Dillon rushed for NFL-record 278 yards and team rushed for club-record 407 yards...Bengals' rush offense ranked second in NFL...Goff surrendered only 2.5 sacks during entire season. 1999: Saw reserve action at right quard Sept. 26...inactive Weeks 6-7




due to left knee sprain...subbed for Jones after injury Dec. 26 at Baltimore...starting left tackle for season finale at Jacksonville Jan. 2 for injured Rod Jones. **1998:** Inactive Weeks 5-9 recovering from partial ligament tear in left knee injured during practice... started Weeks 12-16 at right guard.

**COLLEGE:** Started every game as senior at right guard for nation's eighth-ranked rush offense... played at lowa from 1994-9...majored in sociology.

**PERSONAL:** Born in Peru, Illinois...All-America defensive tackle and team captain at LaSalle-Peru Township High School.

Games Played-Started: 1998 (10-5, Cincinnati); 1999 (12-1, Cincinnati); 2000 (16-16, Cincinnati); 2001 (16-16, Cincinnati); 2002 (13-13, Cincinnati); 2003 (16-16, Cincinnati); 2004 (16-16, San Diego); 2005 (16-16, San Diego); 2006 (16-16, San Diego); 2007 (16-16, San Diego); 70tal (147-131).

Postseason Games Played-Started: 2004 (1-1, San Diego); 2006 (1-1, San Diego); 2007 (3-3, San Diego); Total (5-5).



# **CLETIS GORDON**

Cornerback 6-1, 197 3rd NFL Season 3rd with Chargers Jackson State Free Agent - '06 Amite HS Amite City, La. 24

Cletis "Flash" Gordon, a former undrafted free agent from Jackson State, has great speed and athleticism and has become one of the Chargers' top special teams performers. He has a great opportunity to become the Chargers' nickel-back in 2008.

Gordon is the third member of his family to play in the NFL. His older cousin, Alan Ricard, played fullback for the Baltimore Ravens and Alan's younger brother, Lester, plays quarterback for the Jacksonville Jaguars. Cletis and Lester were teammates at Amite High School in Amite, Louisiana. Cletis was the team's star wide receiver and Lester was its quarterback.

Here in San Diego, Cletis isn't the only Gordon in the Chargers' locker room. On occasion, his brother, Kevin, an accomplished barber, stops by the Chargers locker room to offer haircuts for Cletis' teammates and anyone else in the organization in need of a trim.



Gordon grew up in Louisiana, but was a big fan of the Dallas Cowboys. His favorite players were Tony Dorsett and Deion Sanders. As a child, he had an extensive collection of football, baseball and basketball cards

Gordon enjoys spending time with his family in Amite and his teammates in San Diego. In April, Cletis traveled to Tallahassee, Florida to coach youngsters at teammate Antonio Cromartie's football camp. In May, Cromartie returned the favor, traveling with Gordon to Amite to lend his expertise at Cletis' Flash24 Youth Football Camp. Gordon's first-ever camp in Amite attracted nearly 250 kids, who were put through a battery of football drills at the city's Russell Memorial Stadium. As a child, Gordon worked to save money so that he could attend football camps and he made a pledge that if he made it to the NFL, then he would offer a free camp for kids. He stayed true to his word.

Gordon's hobbies include basketball, golf, watching movies, bowling and shopping. He is also a local spokesperson for Mothers Against Drunk Driving (MADD) and makes regular appearances in San Diego schools to warn youth about

the dangers of drinking and driving.

Cletis and several of his teammates are investors in the Passion 4 Life vitamin company.

**TRANSACTION HISTORY:** Signed two-year contract with Chargers as undrafted rookie, May 10, 2006...signed one-year contract with Chargers, April 2, 2008.

**2007:** Saw first significant playing time of season Week 4 against Kansas City and helped force opening series three-and-out with pass defensed on third-down play...made touchdown saving tackle on special teams in first quarter at Minnesota Nov. 4, chasing down and tackling Aundrae Allison from behind after 62 yard return. **2006:** Inactive Weeks 1-10, 12, 14-

15 and for playoff game vs. N.E....spent Weeks 1-2 recovering from wrist injury...dressed but did not play Week 11...saw action on special teams Week 13 vs. Denver...handled kickoff and punt returns in Dec. 31 season finale against Arizona...returned two kickoffs for 55 yards with long of 32.

**COLLEGE:** First-team All-Southwestern Athletic Conference choice as senior after racking up 41 tackles and four interceptions ...versatile player with nickname "Flash" saw action as defensive back, wide receiver, punt returner and kickoff returner...led



squad in 2005 with 737 all-purpose yards...set record with 95-yard kickoff return for touchdown in 2003 Circle City Classic against Florida A&M...finished career with 26 yards rushing, 691 yards and nine touchdowns receiving, 492 yards and two scores on punt returns, 1,508 yards and two touchdowns on kickoff returns, and intercepted 11 passes with three returns for touchdowns final defensive stats included 98 tackles, 4.5 tackles for loss and 16 passes defensed...played at Jackson State from 2001-05... majored in psychology.

PERSONAL: Born in Amite City, Louisiana...all-district choice at Amite High School...also lettered in basketball.

Year	Team	G-S	TackAsst.	Total	Sacks-Yds.	IntYds.	Long	TD	Pass Def.	Fumbles ForRec.
2006	San Diego	2-0	1-0	1	0-0	0-0	0	0	0	0-0
2007	San Diego	14-0	4-4	8	0-0	0-0	0	0	1	0-0
	Totals	16-0	5-4	9	0-0	0-0	0	0	1	0-0
	Postseason	2-0	0-0	0	0-0	0-0	0	0	0	0-0

	Kickoff Returns	;		Punt Returns						
Year	NoYds.	Avg.	Long	TD	NoYds.	FC	Avg.	Long	TD	
2006	2-55	27.5	32	0	3-12	1	4.0	6	0	

### Additional Statistics

Special Teams Tackles — 2007. 8.

### Additional Postseason Statistics

Special Teams Tackles — 2007. 1.



# **STEVE GREGORY**

Cornerback-Safety 5-11. 185 3rd NFL Season 3rd with Chargers

Syracuse Free Agent - '06 Curtis HS Staten Island, N.Y.



Another of the Chargers' outstanding special teams players, Steve Gregory has continued to see more time on defense as he enters his third NFL season. A former standout at Syracuse who worked his way onto the Chargers' roster as an undrafted free agent. Gregory's nine special teams tackles in 2007 were the fifth-most on the squad. His ability to play both cornerback and safety make him an asset on defense.

Gregory grew up in Staten Island, New York and his family still resides there. His father. Steve. and stepmother, Judy, are both retired from the New York Police Department, however both were on active duty when the terror attacks of 9/11 struck New York City. His brother, Anthony, also makes his home in New York City, working as a chef at the Four Seasons Hotel in Manhattan

Steve's hobbies include golf, video games, movies, pool, bowling, darts and poker. He played baseball through high school as a shortstop and center fielder and had tryouts with the New York Mets and New York Yankees before enrolling at Syracuse to pursue a career on the college gridiron.





TRANSACTION HISTORY: Signed two-vear contract with Chargers as undrafted rookie, May 8, 2006...waived Sept. 2, 2006...re-signed to practice squad, Sept. 4, 2006...signed two-year deal to active roster, Sept. 30, 2006...signed one-year contract with Chargers, March 17, 2008.

2007: Made clutch open field tackle at 24-yard line late in first half of Nov. 11 game vs. Indianapolis on NBC Sunday Night Football...one play later, Colts missed 42-vard field goal, allowing Chargers to preserve 23-7 lead at half...led unit with pair of special

teams tackles Nov. 18 in Jacksonville...collected two special teams tackles against Denver Dec. 24 to tie Brandon Siler for team high. 2006: Spent Weeks 1-2 on Chargers' practice squad and played Weeks 3-16 and in playoff game vs. New England...signed to active roster Sept. 30 and played against Rayens Oct. 1...took over at corner for injured Quentin Jammer in fourth quarter and made great play to break up deep pass intended for Derrick Mason on third-and-five play to force punt...collected two special teams tackles Oct. 15 at San Francisco...led team with seasonhigh three special teams tackles against St. Louis Oct.

Continued next page

TM.

29...led team with three special teams stops against Denver Dec. 10.

**COLLEGE:** Four year starter at Syracuse played three seasons as cornerback and spent junior year as wide receiver...finished career ranked third in school history with 40 passes defensed, including single-game school record with six against North Carolina in 2002...finished career with 168 tackles, six interceptions and two forced fumbles ...team's second-leading receiver in 2004 with 38 catches for 420 yards...special teams standout blocked five kicks during career, tied for second all-time...returned 36 kickoffs for 737 yards and 10 punts for 115 yards... named to All-Big East Freshman Team and Freshman All-America Team by The Sporting News after leading all freshmen in nation with 21 passes defensed... earned Big East Special Teams Player of Week honors in 2002 after game against Central Florida...

redshirted in 2001...played at Syracuse from 2001-05...earned degrees in finance and marketing.

**PERSONAL:** Born in Brooklyn, New York...all-city wide receiver by Newsday and New York Daily News as wide receiver at Curtis High School in Staten Island, N.Y....selected to New York squad for 2001 Governor's Bowl...named MSG Network/ Downtown Athletic Club/Heisman Trophy Tri-State All-Star as senior...winner of Al Fabbri Award as Staten Island's best player...played on New York Public Schools Athletic League championship teams as sophomore and junior...played guarterback, running back, wide receiver and returned punts and kickoffs...as prep, rushed for 2,703 yards, had 1,037 yards receiving, passed for 606 yards and scored 51 touchdowns... recorded 184 stops and five picks on defense... set Staten Island record with 2,060 rushing yards as senior.

Pass

**Fumbles** 

Year	Team	G-S	TackAsst.	Total	Sacks-Yds.	IntYds.	Long	TD	Def.	ForRec.
2006	San Diego	14-0	0-0	0	0-0	0-0	0	0	1	0-0
2007	San Diego	16-0	2-0	2	0-0	0-0	0	0	1	0-0
	Totals	30-0	2-0	2	0-0	0-0	0	0	2	0-0
	Postseason	4-0	0-0	0	0-0	0-0	0	0	0	0-0

### **Additional Statistics**

Special Teams Tackles — **2006**, 12; **2007**, 9; **Total**, 21. Special Teams Fumble Recoveries — **2006**, 1.



# NICK HARDWICK Center Purdue 6-4, 295 Draft 3B - '04 5th NFL Season Lawrence North HS 5th with Chargers Indianapolis, Ind.

Nick Hardwick is starting the 2008 season on the mend.

In March, Hardwick was forced to have surgery for a severely sprained right foot that had plagued him since last October. The surgery, which was performed the day he and his wife Jayme were due to leave for a trip to Maui and Australia, typically requires a four to six-month rehabilitation period. Hardwick is optimistic though that he'll be healed and ready to go in time for the season.

Hardwick is a key cog in the offensive line. In addition to his responsibilities as a run blocker, Hardwick plays a huge role in pass protection and calling out the blocking signals for the entire offensive line. He's been a starter since his rookie season in 2004 and the Chargers have rushed for at least 2,000 yards each of those seasons, including a team-record 2,578 yards in 2006. With Hardwick leading the way, LaDainian Tornlinson was named the NFL's Most Valuable Player in '06 and has won the last two NFL rushing titles.

Hardwick's route to the NFL was not a common one. A standout prep wrestler, he enrolled at Purdue intent on wrestling for the Boilermakers. That all



changed however after former Chargers QB Drew Brees led the Boilermakers to the 2001 Rose Bowl and Hardwick saw the excitement

that it generated on the West Lafayette, Indiana campus. The following fall, he decided to walk on to the school's football team. A year after earning a spot as a defensive tackle on the scout team, Hardwick became the team's starting center and earned all-conference honors. In 2004, the Chargers made him a third-round draft pick and he's been a starter ever since. Hardwick's wife, Jayme, is also a former Boilermaker, having played soccer for Purdue's women's team.

Hardwick still maintains close ties to his alma mater. In 2007, he endowed a football scholarship at the school that will be given annually to a walk-on



player who earns a scholarship just as Hardwick did. And this past June, he returned to West Lafayette to receive the Drew Brees Mental Attitude Award, presented by the Joe Tiller/Northwest Indiana Chapter of the National Football Foundation. Hardwick became the fourth former Boilermaker to receive the award. The winner each year is chosen by Brees and recognizes an athlete who exemplifies exceptional mental attitude.

Nick enjoys a wide range of extreme sports

including surfing, snowboarding and skateboarding. The 300-pounder often can be seen paddling out on his 10-foot Ace longboard at Tourmaline Street Beach, one of San Diego's premier longboard surfing spots. The Point Loma resident also enjoys skateboarding and rides his long skateboard on the boardwalks of San Diego's beaches. One of many Chargers with an interest in classic cars, Hardwick owns a 1975 Chrysler Cordoba.

**TRANSACTION HISTORY:** Third-round pick (66) by San Diego, April 24, 2004...signed three-year contract July 29, 2004...signed new six-year contract through 2011. June 16, 2006.

2007: Earned All-NFL honors from USA Today Sports Weekly and named to USA Today's All-Joe Team...second-alternate for AFC Pro Bowl squad...on Oct. 7 at Denver, line didn't allow sack in 18 pass plays, and more importantly, helped clear way for 214-yard rushing day, Bolts' highest total since Oct. 29, 2006 against St. Louis...injured foot on seventh play of Oct. 14 game against Raiders and was replaced in lineup by Cory Withrow for remainder of game...inactive Weeks 7-10 with same foot injury...returned to starting lineup Nov. 25 vs. Baltimore...with Hardwick back. line powered way for 191-yard rushing attack in 24-10 win at Kansas City Dec. 2...Bolts broke 10-10 tie at half with rushing touchdowns of 31 and 28 vards in third and fourth guarters...line helped Chargers rush for 274 yards vs. Detroit on Dec. 16, second-highest total ever in team history...team record (287) was set against the New York Jets on Oct. 13, 1963...line also did not allow any sacks against Lions...line only allowed one sack in 26 pass plays and helped team rush for 147 yards in 23-3 win over Denver on ESPN Monday Night Football Dec. 24...only allowed one sack in 31 pass plays in AFC Wild Card Playoff win over Tennessee Jan. 6...line did not allow any sacks in Jan. 13 AFC Divisional Playoff win at Indianapolis and group had perfect blocks as Billy Volek scored gamewinning touchdown on one-yard guarterback sneak.

PRO BOWL

**2006: Selected to AFC Pro Bowl squad**...started Weeks 1-16 and AFC Divisional Playoff game vs. New England as offense produced team-record 2,578 yards rushing...line did

not allow any sacks and paved way for team to rush for 194 yards and two touchdowns in season opener at Oakland...quarterback Philip Rivers was only hit one time all night by Raiders defense, but on that play he completed 38-yard pass to Eric Parker that set up touchdown to give team 20-0 lead...line cleared way for 241-yard rushing day and three touchdowns, including two by LT, against Tennessee Sept. 17...for second-consecutive week, line did not allow any sacks...also for second week in row, Rivers was only hit one time in game by Tennessee's defense and on

that play, he still completed 12-yard pass to Michael Turner...line cleared way for 150-yard rushing game Week 3 against Baltimore, team which was ranked first in league against run and only surrendering 34.3 yards per game on ground coming into contest...only surrendered one sack to Ravens defense and it came on Hail Mary play on last snap of game...line helped Bolts rush for 119 yards against Pittsburgh in Sunday Night game Oct. 8...Steelers had come into contest ranked fourth in league vs. run and only allowing 78.3 yards per game...line didn't allow any sacks in 39 pass attempts at San Francisco Oct. 15...marked third game of season group did not allow sack...line set tone for big day against St. Louis Oct. 29 as Bolts rushed for 216 yards against Rams, second 200-yard rushing game of season, and group only allowed one sack in 24 passing plays...line helped pave way for 190-yard rushing effort against Cleveland Nov. 5...helped clear way for LT to rush for 104 yards and four touchdowns in 49-41 win at Cincinnati Nov. 12...starting five named Chargers Alumni Players of Week after clearing way for 125 rushing yards and three touchdowns, while only allowing one sack in 26 pass attempts in 35-27 comeback win at Denver Nov. 19...line allowed only one sack for two yards in 33 pass plays and helped block for 110 yards and two TDs in 21-14 win over Oakland Nov. 26...helped Bolts rush for 197 yards and two LT touchdowns in 24-21 win at Buffalo Dec. 3...came up big on fourth-quarter game-clinching touchdown drive which consumed season-long 8:06, covering 13 plays and 80 yards as Bolts ran on nine of 13 plays...group allowed Bolts to rush for 147 vards and four touchdowns Dec. 10 against Denver, allowing only two sacks, one of which was coverage sack, in 25 total pass plays...line key reason Bolts rushed for 265 vards, fifth-most in team history, in 20-9 win over Kansas City Dec. 17...helped Bolts rush for 168 yards, including 62-yard run by Tomlinson, and only allowed one sack in 31 pass plays in rainy conditions at Seattle Dec. 24...closed out season with 169-vard rushing effort in Dec. 31 win over Arizona...anchored 148-yard effort in AFC Playoffs vs. New England. 2005: Started Weeks 1-6 and 10-16 at center...line paved way for 268 yards rushing, third-best in team history, and did not allow any sacks against New York Giants in ESPN Sunday Night Football game Sept. 25...line did not allow any sacks for second-consecutive week and helped Chargers



rush for 183 yards at New England Oct. 2 to end Patriots' NFL-record 21-game home winning streak... line allowed only one sack against Pittsburgh on Monday Night Football Oct. 10...started Oakland game Oct. 16 but left contest early with high ankle sprain...inactive Weeks 7-9 due to ankle injury... returned to starting lineup Week 10...line allowed only one sack in 33 pass attempts vs. Buffalo Week 10 and created running lanes for 202-yard rushing effort at Washington Week 11 ...in 26-17 win at Indianapolis Dec. 18, offensive line allowed only one sack and helped team rush for 206 yards. 2004: Named to ESPN.com's All-Rookie Team... started Weeks 1-4 at center...left Tennessee game Oct. 3 with knee injury... inactive Weeks 5-6 while recovering from injury... returned to starting lineup Weeks 7-16 and for Wild Card Playoff game...left Oakland game Oct. 31 briefly in second guarter with concussion...named **Chargers**  **Alumni Player of Week** along with fellow starting offensive linemen following Nov. 28 win at Kansas City...left playoff game versus Jets with ankle injury...returned to game for one play and left with knee injury and did not return.

**COLLEGE:** Second-team All-Big Ten and recipient of team's Pit Bull Award for sustained tenacity and intense play as senior...Academic All-Big Ten as junior...walked on to team in 2001 as scout team defensive tackle and earned scholarship before junior season...played at Purdue from 2001-03...earned degree in economics.

**PERSONAL:** Born in Franklin, Indiana... earned three wrestling letters at Lawrence North High School in Indianapolis...member of state championship wrestling team... played football as freshman.

Games Played-Started: 2004 (14-14, San Diego); 2005 (13-13, San Diego); 2006 (16-16; San Diego); 2007 (12-12; San Diego); Total (55-55).

Postseason Games Played-Started: 2004 (1-1, San Diego); 2006 (1-1, San Diego); 2007 (3-3; San Diego); Total (5-5).



# **MARQUES HARRIS**

Linebacker 6-1, 231 4th NFL Season 4th with Chargers Southern Utah Free Agent - '05 Grand Junction HS Grand Junction, Colo.



Marques Harris is one of the many undrafted free agents on the Chargers' roster making a name for himself as a top-tier special teams performer. He is also a valuable situational performer in the team's linebacking corps. Harris has gained national notoriety for celebrating big plays with a back-handspring that has been replayed on highlight shows across the country, including ESPN's SportsCenter.

Harris is highly respected among teammates for his outstanding work ethic and commitment to preparing his body for the rigors of the game.

Harris is just as astute in the classroom as he is on the football field. In March, he and teammate Cory Withrow attended the NFL's Business Management and Entrepreneurial Program at the Stanford University Graduate School of Business. The three-day program taught NFL players how to evaluate business opportunities, specifically in the sports industry. Harris is interested in real estate and envisions a post-football career in that industry. He currently owns homes in San Diego and Colorado.

Having spent most of his childhood in Colorado, Marques participates in a wide range of outdoor activities, including snowboarding, backpacking, camping and fishing.

When Marques began his collegiate career at the University of Colorado, he became a second



generation Buffalo. His dad, Alvin Phillips, played linebacker for the Buffaloes from 1972-76 and his uncle, Chuck Wiman, also played for

the Buffaloes in the '70s.

Marques regularly volunteers for community events in San Diego. He got an early start in community service, founding two non-profit organizations while he was still in college. In October 2002, he founded Harris' Kids Inc., an organization to help underprivileged kids who need mentoring, and he later founded a similar organization called Baseline, Inc.

In his spare time, Harris enjoys spending time with family and friends. Teammates Jacques Cesaire and Quentin Jammer are among his closest friends. Last October during the Chargers' bye week, Harris and his wife, Brandy, and Cesaire and his wife, Jill, all went to Los Angeles together to watch a taping of the hit reality show, "The Contender," hosted by former boxing champion, "Sugar" Ray Leonard.



**TRANSACTION HISTORY:** Signed two-year contract with Chargers as undrafted rookie, April 29, 2005... signed one-year contract with Chargers, March 16, 2007...signed one-year contract with Chargers, April 2, 2008.

2007: Combined with Carlos Polk to record four-yard tackle for loss on botched fake punt Week 6 vs. Oakland...shared one-yard sack with Luis Castillo on third-and-six play Oct. 28 vs. Houston to force punt in third guarter...tallied 13-yard sack late in first guarter of Nov. 11 win over Indianapolis...two plays after sack, Peyton Manning was intercepted by Antonio Cromartie on third-and-25 play...recovered secondquarter fumble that helped set up field goal after Shawne Merriman sack and forced fumble Nov. 25 vs. Baltimore...inactive for Oakland game Dec. 30 while recovering from thumb injury. 2006: saw action Weeks 1-13 & 15-16...recorded fourth-guarter fumble recovery in season opener at Oakland's nine-vard line after guarterback Andrew Walter put ball on ground...three plays after recovering fumble. Michael Turner scored one-yard touchdown run for final points in 27-0 win...logged extensive time for injured Shaun Phillips Week 6 at Kansas City...helped force three-and-out on Chiefs' first drive of third quarter when he pressured quarterback Damon Huard and broke up pass on Chiefs' third-down play...Eric Parker returned resulting punt career-long 50 yards to set up touchdown that allowed Bolts to get back within seven points at 20-13...then, midway through fourth quarter, Harris sacked Huard for nine-yard loss on third-and-five play and also forced fumble by Chiefs' quarterback...Luis Castillo recovered ball at Chiefs' 23-vard line and five plays later Chargers scored touchdown to tie game at 27-27...started Week 8 for injured Phillips...scored first career touchdown Nov. 5 against Cleveland when he recovered football in end zone after Randall Godfrev sacked Charlie Frve and forced fumble...score gave Chargers 10-6 lead in game...later collected sack for no yards in fourth quarter against Frye...in middle of fourth quarter of Nov. 12 game at Cincinnati, teamed with Shaun Phillips to stop Chris Perry for three-yard loss on shovel pass on third-and-six play...it ended Cincinnati drive and forced field goal that prevented Bengals from re-taking lead late in game, holding score at 42-41...Bolts then drove and scored on their next possession to help seal victory...made one of biggest defensive plays of night in Chargers 35-27 Sunday Night Football win at Denver Nov. 19...made great read and tackled running back Damien Nash for

six-yard loss late in fourth quarter with Chargers leading 28-27...it forced Broncos to go for it three plays later on fourth-and-four from their own 38-vard line...Jake Plummer's fourth down pass was in turn intercepted by Drayton Florence and returned to 23vard line...it led to one-vard touchdown run by Tomlinson on following drive that gave Bolts 35-27 lead and essentially put game away...Nov. 26 against Oakland with game tied 14-14 late in fourth guarter, closed out three-and-out by Raiders with three-vard sack against Aaron Brooks on third-and-20 play...after punt, San Diego drove 67 yards in six plays to claim 21-14 lead and defense made final stand to seal victory...inactive for Week 14 Kansas City game while recovering from hamstring injury...returned to action Weeks 15-16...inactive for divisional playoff game vs. New England. 2005: Inactive Weeks 1-2, 4-5 & 7...helped close out ESPN Sunday Night Football win over New York Giants Sept. 25 with late fourthquarter nine-vard sack of Eli Manning...was firstcareer NFL tackle...recorded multiple guarterback pressures against Kansas City's Trent Green in 28-20 win Oct. 30...two special teams tackles in wins over Oakland Raiders Dec. 4 and Indianapolis Dec. 18.

COLLEGE: Third-team All-America by Sports Network and first-team All-Great West Football Conference at Southern Utah in 2004...led team and ranked seventh in NCAA Division I-AA with 25 tackles for loss as senior...finished season with 68 tackles and 11 sacks...transferred from Colorado prior to senior season...spent 2000-03 seasons at Colorado... redshirted in 2003 after suffering broken leg in second game of season...honorable mention All-Big 12 from league's coaches in 2002...named to team's prestigious Victory Club by coaching staff in 2002 and 2003...tallied 133 tackles. 24 tackles for loss. 10 sacks and two interceptions during career with Buffaloes...earned degree in communications from Colorado...enrolled in master's program for education at Southern Utah.

**PERSONAL:** Born in Salt Lake City, Utah...PrepStar All-America at Grand Junction High School in Grand Junction, Colorado...named all-state by Denver Post and Rocky Mountain News...two-time first-team all-league choice...lettered four years and three times all-state in wrestling...won state title as senior in 189-pound weight class...lettered as freshman and sophomore in baseball as catcher and outfielder... married. Brandv. and couple has daughter. Savannah.

Team	G-S	TackAsst.	Total	Sacks-Yds.	IntYds.	Long	TD	Pass Def.	Fumbles ForRec.
San Diego	11-0	2-0	2	1-9	0-0	0	0	1	0-0
San Diego	15-1	15-10	25	3-9	0-0	0	0	3	1-2
San Diego	15-2	8-11	19	1.5-13.5	0-0	0	0	0	0-1
Totals	41-3	25-21	46	5.5-31.5	0-0	0	0	4	1-3
Postseason	2-0	0-0	0	0-0	0-0	0	0	0	0-0
	San Diego San Diego San Diego <b>Totals</b>	San Diego 11-0 San Diego 15-1 San Diego 15-2 <b>Totals</b> 41-3	San Diego     11-0     2-0       San Diego     15-1     15-10       San Diego     15-2     8-11       Totals     41-3     25-21	San Diego         11-0         2-0         2           San Diego         15-1         15-10         25           San Diego         15-2         8-11         19           Totals         41-3         25-21         46	San Diego         11-0         2-0         2         1-9           San Diego         15-1         15-10         25         3-9           San Diego         15-2         8-11         19         1.5-13.5           Totals         41-3         25-21         46         5.5-31.5	San Diego         11-0         2-0         2         1-9         0-0           San Diego         15-1         15-10         25         3-9         0-0           San Diego         15-2         8-11         19         1.5-13.5         0-0           Totals         41-3         25-21         46         5.5-31.5         0-0	San Diego         11-0         2-0         2         1-9         0-0         0           San Diego         15-1         15-10         25         3-9         0-0         0           San Diego         15-2         8-11         19         1.5-13.5         0-0         0           Totals         41-3         25-21         46         5.5-31.5         0-0         0	San Diego     11-0     2-0     2     1-9     0-0     0     0       San Diego     15-1     15-10     25     3-9     0-0     0     0       San Diego     15-2     8-11     19     1.5-13.5     0-0     0     0       Totals     41-3     25-21     46     5.5-31.5     0-0     0     0	Team         G-S         TackAsst.         Total         Sacks-Yds.         IntYds.         Long         TD         Def.           San Diego         11-0         2-0         2         1-9         0-0         0         0         1           San Diego         15-1         15-10         25         3-9         0-0         0         0         3           San Diego         15-2         8-11         19         1.5-13.5         0-0         0         0         0           Totals         41-3         25-21         46         5.5-31.5         0-0         0         0         0

Franklas

# Marques Harris, continued

## Single-game Highs

Tackles — 7, at Denver, Nov. 19, 2006 Sacks — 1, five times, Last: vs. Indianapolis, Nov. 11, 2007

### **Additional Statistics**

Special Teams Tackles - **2005**, 8; **2006**, 1; **2007**, 8; **Total**, 17. Tackles for Loss - **2006**, 2. Fumble Recovery Touchdowns - **2006**, 1.

### **Additional Postseason Statistics**

Special Teams Tackles — 2007, 2.



# **CLINTON HART**

Safety 6-0, 205 6th NFL Season 5th with Chargers Central Florida CC Waivers (Phi.) - '04 South Sumter HS Bushnell, Fla. 42

It is often said that good things happen to good people, and Clinton Hart is a perfect example.

To get to this point of his career, Hart traveled down an unconventional path. Now on the cusp of becoming one of the NFL's premier safeties, Chargers General Manager A.J. Smith rewarded Hart for his persistence and perseverance by re-signing him to a new five-year deal in April 2008 that will keep him in San Diego through the 2012 season.

Last season, Hart made his debut as the team's new starting strong safety and turned in his finest season as a pro. He played a key role as the Chargers led the NFL in interceptions, takeaways and turnover ratio. Hart finished the year tied for ninth in the NFL and was second on the squad with a career-high five interceptions, including one on the final play of a Nov. 11 game against Indianapolis that helped the Chargers clinch a victory over the defending Super Bowl Champion Colts. Hart backed up his interception totals with a career-best 109 tackles, which led the secondary and ranked third on the team. He also registered his first sack since 2003.

Interestingly, Hart never donned a helmet or shoulder pads in college. Instead, he was a standout on his school's baseball team. At Sumter South High School in Bushnell, Florida, he played both football and baseball, but after graduating, Hart enrolled at Central Florida Community College to play baseball and stay close to his family.

It seems Hart was always destined to play football. During college, he used to bring a football to baseball practice to warm up his arm. The coaches teased him that he was playing the wrong sport.

In 2000, Hart had a tryout with the Tallahassee Thunder of AFL2 and made the team. Hart earned just



\$162 per week and had to endure bus rides of up to 20 hours. In 2001, he signed with the Tampa Bay Storm of the AFL and had a breakout season that ended with AFL Rookie of the Year honors.

Hart's success in the Arena League landed him a contract offer from the Philadelphia Eagles in 2002. Once signed, he was allocated to NFL Europe where he played for the Rhein Fire and Amsterdam Admirals. Upon returning to the states, he went to training camp with the Eagles, but was released toward the end of camp. Philadelphia later signed him to their practice squad.

Hart's career took off in 2003 and teams began to take notice of his play. Still with the Eagles, he was called upon in midseason to replace injured Pro Bowl safety Brian Dawkins. Hart filled in admirably and the Eagles went 7-2 in the nine games that he started. After being waived by the Eagles the following season, he was immediately claimed off waivers by the Bolts.

Clinton has not forgotten his roots in Florida. He hosts a youth football camp and donates time and resources to the Webster Sports Complex near his hometown of Bushnell, Fla. He also helped rebuild the roof on the church he and his family attended in Webster.

Clinton has always enjoyed working with kids. He worked as a counselor and recreation specialist at the Marion Youth Development Center in Ocala, Fla.

In October of 2006 Clinton and his wife, Kelli Fugua, had their first child, a daughter named Lillian.

One of Hart's favorite hobbies is watching DVDs of "Sanford and Son" and the movie "Rocky." He even

keeps a statue of Rocky Balboa in his locker. Hart is also an accomplished barber and has a barber's license. In April 2008, Hart opened his own barber shop called The Brickhouse Salon in Ocala.





**TRANSACTION HISTORY:** Signed with Philadelphia, Jan. 29, 2002...waived by Eagles, Aug. 24, 2002... signed to Eagles' practice squad, Nov. 19, 2002... re-signed with Philadelphia, Jan. 30, 2003...waived by Eagles, Sept. 14, 2004...claimed by Chargers, Sept. 15, 2004...signed three-year contract with Chargers Feb. 2, 2006...agreed to new five-year contract thru 2012. April 7, 2008.

2007: Tied for ninth in NFL with career-high five interceptions...making his debut as team's new starting strong safety, Hart's nine tackles ranked third on defense and fumble recovery early in fourth quarter led to offensive touchdown eight plays later that gave Bolts 14-3 lead over Chicago in season opener...collected first interception of season off pass tipped by Randy Moss in Week 2 game at New England...interception and 20-yard return came at 10-yard line with 18 seconds left in first half...helped stop potential scoring drive with Patriots already leading 24-0...intercepted pass in fourth guarter of Sept. 30 game vs. Kansas City...tied Stephen Cooper and Matt Wilhelm for team high with 12 stops Oct. 28 vs. Houston...tackle for loss among eight stops Nov. 4 at Minnesota...sealed Nov. 11 NBC Sunday Night Football win over defending Super Bowl Champion Indianapolis Colts with interception on final play of game...finished night with 12 tackles, including one for two-yard tackle for loss on late fourth-guarter Indy drive that ended with missed 29yard field goal as Bolts held on for 23-21 win...tallied fourth guarter tackle for loss (-5 yards) Nov. 18 at Jacksonville...Bolts scored on ensuing possession to cut deficit in half to 24-17....recorded career-high fourth interception in first quarter of Detroit game Dec. 16...Bolts tacked on touchdown three plays later to take 17-0 lead in game...also led squad with two passes defensed...made great tackle on final play of first half to keep Calvin Johnson out of end zone after he had caught 49-yard "Hail Mary" at one-yard line...big game against Denver Dec. 24 on ESPN Monday Night Football with interception and second sack of career...sacked Jay Cutler for nine-yard loss in first guarter...was first sack since 2003 with Philadelphia...then in third guarter, intercepted Cutler pass that had been tipped by Drayton Florence at one-yard line after Broncos had driven deep into Chargers territory...tallied 11 stops at Oakland Dec. 30, going over 100 tackles for first time in career...effort included one-yard tackle for loss in first quarter. 2006: Led squad with 22 special teams tackles...played Weeks 1-16 and playoff game vs. N.E. on defense and special teams... collected two special teams stops in season opener at Oakland...started Week 3 at Baltimore at strong safety, collecting six tackles...delivered big-time performance in Oct. 8 Sunday Night Football game against Pittsburgh, leading team with three tackles on special teams... also collected tackle for loss when he and Matt Wilhelm combined to stop Bryant McFadden for two-yard loss on fake punt attempt in second guarter...racked up career-high six tackles on special teams to go along with four stops on defense Oct. 15 at San Francisco...put Chargers in position to potentially drive for late game-winning score in fourth guarter of Oct. 22 game at Kansas City with thirddown pass defensed against Tony Gonzalez to force punt...second on squad with two special teams tackles Oct. 29 vs. Rams...turned in several big plays in Nov. 5 game against Cleveland... broke up secondquarter pass intended for Braylon Edwards and Donnie Edwards came away with interception on play...also had forced fumble in game and tied for team high with two passes defensed...tied for team high with two special teams tackles Nov. 12 at Cincinnati... intercepted pass and recovered fumble at Buffalo Dec. 3...recovered fumble on last play of first half and intercepted JP Losman in fourth guarter with Chargers leading 24-14...recorded career-high two interceptions in Chargers' 27-20 win at Seattle on Christmas Eve... both picks occurred in San Diego territory, and he tied Donnie Edwards for team lead with season-high three passes defensed...had first pick in first quarter at Chargers' 23-yard line on pass that was tipped by Edwards and he had second late in second guarter on ball that he made diving catch on at Bolts' six-vard line...also had hand in another HUGE play in third quarter, drawing holding penalty against Seattle's Ben Joppru to negate 96-yard kickoff return for touchdown by Nate Burleson after Chargers had kicked field goal to take 10-0 lead. 2005: Saw action as reserve safety Weeks 1-2...helped set up final points of game in 45-23 win over New York Giants Sept. 25 by recovering fumble in fourth guarter on third-and-one play against New York's David Tyree at Chargers' 10-yard line...fumble was caused by Donnie Edwards and resulted in Nate Kaeding 44-vard field goal on ensuing possession... scored touchdown against New England Oct. 2 after Donnie Edwards intercepted pass in fourth quarter and pitched it to Clinton...play came late with under one minute remaining in fourth quarter and provided final points in 41-17 win over Patriots that ended New England's NFL-record 21 game home winning streak...was firstcareer touchdown...also had two special teams tackles in game...led squad with three tackles on special teams in Oct. 10 Monday Night Football game against Pittsburgh... broke up two passes in Oct. 23 game at Philadelphia...broke up fourth quarter pass from Chargers' nine-yard line to preserve 28-13 lead in 28-20 win over Kansas City Oct. 30...started Week 9 at strong safety for injured Terrence Kiel... Chargers Alumni Player of Week after starting ESPN Sunday Night Football 34-10 win over Oakland Dec. 4 for injured Terrence Kiel and helping account for 14 points...late in first guarter of 3-3 game, tackled LaMont Jordan and jarred ball loose on hit...it was recovered by Randall Godfrey at Raiders' 34-yard line and seven plays later, Drew Brees threw six-yard touchdown pass to Antonio Gates to give Bolts 10-3



lead...midway through fourth guarter with Bolts leading 27-10, intercepted pass intended for tight end Courtney Anderson and returned it 70 yards for touchdown and final points of game...was second interception return for touchdown of season, most since Stanley Richard had two during 1994 Super Bowl season...recovered Ronnie Brown fumble at San Diego one-yard line in fourth guarter to help keep Chargers within six points against Miami Dec. 11...started at free safety in Dec. 18 game at Indianapolis for injured Bhawoh Jue (knee)...started Weeks 15-16 at strong safety for injured Kiel. 2004: Tied Hanik Milligan for team lead with 15 special teams tackles...inactive Week 2 vs. New York Jets...led squad with two special teams stops at Atlanta Oct. 17...intercepted pass off Kerry Collins late in second quarter against Oakland Oct. 31...pick led to 23-vard touchdown catch by Tim Dwight four plays later that gave San Diego 28-7 halftime lead over their arch rivals...also tied team high with two stops on special teams against Raiders...collected three stops, including one for loss, and tied for team high with two special teams tackles against New Orleans Nov. 7...tied for team high with two stops on special teams at Oakland Nov. 21 ...tied for team high with two special teams tackles against Denver Dec. 5...led team with two stops on special teams at Cleveland Dec. 19...filled in for injured Terrence Kiel at strong safety in Wild Card Playoff game vs. New York...left game briefly with ankle sprain but returned to action...finished contest with six tackles. 2003: Started Weeks 2-9 and 11 for injured Pro Bowl free safety Brian Dawkins...first-career start versus New England Sept. 14...logged career-high 10 tackles at New York Giants Oct. 19...chalked up first-career sack at Atlanta Nov. 2. 2002: Spent final six weeks of regular season and three weeks of postseason on Philadelphia's practice squad...allocated to Rhein Fire of NFL Europe and later traded to Amsterdam Admirals, 2001: Defensive back and wide receiver for Tampa Bay Storm of Arena Football League...recorded three interceptions and 69 tackles on defense...caught 24 passes for 242 yards and touchdown on offense. 2000: Played for Tallahassee Thunder of AFL2.

**COLLEGE:** Played baseball from 1996-98 at Central Florida Community College.

**PERSONAL:** Born in Dade City, Florida...all-state defensive back at South Sumter High School in Bushnell, Florida...also lettered in basketball, baseball and track.

Fumbles

Year	Team	G-S	TackAsst.	Total	Sacks-Yds.	IntYds.	Long	TD	Def.	ForRec.
2003	Philadelphia	16-9	39-22	61	1-7	0-0	0	0	7	0-1
2004	San Diego	14-0	5-4	9	0-0	1-13	13	0	2	0-0
2005	San Diego	16-5	26-9	35	0-0	1-110	70t	2	6	1-2
2006	San Diego	16-1	21-6	27	0-0	3-37	22	0	8	1-1
2007	San Diego	16-16	77-32	109	1-9	5-73	22	0	9	0-1
	Totals	78-31	168-73	241	2-16	10-233	70t	2	32	2-5
	Postseason	7-3	19-6	25	0-0	0-0	0	0	0	0-0

### Single-game Highs

Tackles — 12, twice, Last: vs. Indianapolis, Nov. 11, 2007 Sacks — 1, twice, Last: vs. Denver, Dec. 24, 2007 Interceptions — 2, at Seattle, Dec. 24, 2006 Interception Return Yards — 70, vs. Oakland, Dec. 4, 2005

Interception Return Long — 70t, vs. Oakland, Dec. 4, 2005

Interception Return for Touchdown — 1, twice, Last: vs. Oakland, Dec. 4, 2005

### Postseason Single-game Highs

Tackles — 7. at Indianapolis, Jan. 13, 2008

### Additional Statistics

Tackles for Loss — 2004, 1; 2006, 1; 2007, 4.

Special Teams Tackles — 2003, 11; 2004, 15; 2005, 11; 2006, 22; 2007, 3; Total, 62.

### **Additional Postseason Statistics**

Special Teams Tackles — 2003, 1; 2007, 1; Total, 2.





# **VINCENT JACKSON**

Wide Receiver 6-5, 241 4th NFL Season 4th with Chargers Northern Colorado Draft 2 - '05 Widefield HS Colorado Springs, CO



Vincent Jackson picked the right time to shine for the San Diego Chargers.

After grinding through a regular season in which he caught 41 passes for 623 yards and three touchdowns, Jackson burst onto the scene in the NFL Playoffs, leading the league with 300 postseason receiving yards. He had at least 93 yards receiving in all three of the Chargers' playoff games, including his first career 100-yard game when he recorded 114 yards and a touchdown in the Bolts' Wild Card Playoff win over the Tennessee Titans. Throughout the postseason, Jackson routinely made huge catches on third down, tying for the league lead with eight third-down catches, good for 152 yards (19.0 avg) and a touchdown.

At 6-5, 241 pounds, Jackson possesses a rare blend of size and speed that often draws comparisons to the league's best receivers. Despite the high praise, Jackson remains humble. He had to work for everything that he earned in life. As a high schooler, "Jax" worked several odd jobs, including cleaning rooms in a Super 8 Motel and selling vacuum cleaners door-to-door. And despite oustanding grades, a solid prep football career and jobs

throughout high school, Jackson was unable to attract attention from the state's two biggest schools, Colorado or Colorado State.

As a collegian at Northern Colorado, Jackson became a two-sport standout, excelling in football and basketball. He rewrote most of the school's football records:

the school's football records; was a two-time All-America, and became the highest NFL draft



choice in school history. On the hardwood, Jackson played two seasons for the Bears and earned All-Independent League honors as a junior when he led the team in points and assists.

Jackson is happy to call San Diego home after spending much of his childhood in Louisiana. His father, Terence, was an Army medic and the family moved often. Jackson's family also lived in Phoenix, Arizona and Grafenwoher, Germany before settling in Colorado Springs.

This summer, Jackson passed along his experience as an NFL wide receiver at a football camp that he hosted for kids of all ages at Westview High School in San Diego.

**TRANSACTION HISTORY:** Second-round pick (61) by San Diego, April 23, 2005...signed five-year contract with Chargers July 29, 2005.

2007: Set career highs with six catches and 98 yards, while catching first touchdown pass of season (27) vards) from Philip Rivers Week 3 at Green Bay...came up just two yards shy of first-career 100-yard game...touchdown versus Packers came on Bolts' opening possession of game to give team 7-0 lead...was also team's first first-half touchdown of season...helped set up first-quarter touchdown against Kansas City Sept. 30 with 39-yard catch...was thirdlongest catch of his career and Bolts longest pass completion of season...made three big second-half catches to help put away hometown Denver Broncos Oct. 7 at Invesco Field...on third play of third guarter, caught 24vard pass to kick-start scoring drive...then after penalties found Bolts facing second-and-33 on same drive, Jackson beat linebacker lan Gold on seam route, picking up 45 yards and huge first down...four plays later, Philip Rivers and Antonio Gates hooked up on ninevard touchdown play and Bolts took 27-3 lead...one series later after Marlon McCree interception, Jackson capped 79-yard drive with 15-yard touchdown catch

in back corner of end zone as San Diego took 34-3 lead...19-yard catch on third-and-10 play in second quarter Week 9 vs. Indianapolis helped keep alive touchdown drive that gave Bolts 23-0 lead over defending Super Bowl Champion Colts...20-yard catch on opening play of third quarter Nov. 18 at Jacksonville helped kick start touchdown drive...13-yard catch on third-and-nine play helped set up Chargers' first TD vs. Baltimore Nov. 25...38-yard touchdown catch Dec. 2 at Kansas City helped Bolts even game at 10-10...12-yard catch and run in overtime Dec. 9 at Tennessee set up LaDainian Tomlinson's game-winning touchdown run on following play...11-yard catch on third-and-eight play helped sustain TD drive on opening series of third quarter vs. Detroit Dec. 16...also drew pass interference penalty on third-and-nine play in first quarter that led to touchdown and 17-0 lead on very next play...28yard catch on third-and-11 play against Denver Dec. 24 on ESPN MNF helped set up late second-quarter field goal...racked up first-career 100-yard game and first playoff touchdown with 114 yards and go-ahead score in Jan. 6 AFC Wild Card Playoff Game vs. Tennessee ...went over 100-yard mark on 25-yard touchdown catch with 2:35 remaining in third quarter that Bolts up 10-6 for first lead of game...he and Chris



Chambers (121 yards) teamed to give Bolts first pair of receivers to both go over 100 yards in playoff game since 1983...monster day included 32-yard catch on third-and-12 play in second guarter during drive that ended with missed field goal and 34-yard catch on third-and-nine play during third guarter which ended with made field goal...racked huge effort in Jan. 13 AFC Divisional Playoff game at Indianapolis, leading team with career-high seven catches for 93 yards and touchdown...out-jumped two defenders in back of end zone on 14-yard touchdown catch to give Chargers their first points of game in second guarter...TD grab came on third-and-eight play to cap drive he helped sustain with nice nine-yard grab on earlier third-andfive play...helped Chargers take 14-10 lead on opening drive of third quarter with catches of 17 and 13 yards on consecutive plays...led team with 93 yards receiving on six catches in Jan. 20 AFC Championship Game at New England...helped set up second-quarter field goal that cut Chargers' deficit to 7-6 with catches of 15, 17 and 21 yards on drive...added two more catches for 17 and six yards on Chargers' field goal drive to open third guarter...led NFL with 300 yards receiving in playoffs...also led league in postseason third-down catches, with eight for 152 yards and touchdown...tied for fourth in NFL with 18 catches during playoffs. 2006: Led team with 16.8 yards per catch average...second on squad with six touchdown catches...caught firstcareer touchdown pass of 12 yards from Philip Rivers to give Chargers 33-0 lead over Tennessee in fourth quarter of Sept. 17 game at Qualcomm Stadium...caught 33-yard touchdown pass in second guarter to give Bolts 21-10 lead at San Francisco Oct. 15...lone catch against Cleveland Nov. 5 was key as hauled in 11-yard pass on third-and-eight play during fourth-quarter touchdown drive... two plays after catch, LT scored on seven-yard run to give Bolts' 24-15 lead...on Bolts' next drive, he helped extend lead to 32-18 by catching two-point conversion on fade pattern...helped Chargers overcome 17-point deficit and take 28-27 lead in fourth quarter of 35-27 win at Denver Nov. 19 with acrobatic five-yard touchdown catch along back line of end zone at Invesco Field... caught TD pass with 6:45 remaining in fourth quarter...early in Denver game had 26-yard catch during Chargers' first TD drive...had key 13-yard catch on fourth-and-two play during Bolts' game-tying fourth-guarter touchdown drive in 21-14 win over Oakland Nov. 26...three plays later, drew pass interference penalty on thirdand-eight play and Bolts scored touchdown two plays later to tie game at 14-14...came up just five yards shy of his first career 100-yard game Dec. 10 against Denver...effort included career-long 55-yard catch on first play of fourth quarter that helped set up field goal by Nate Kaeding for 31-20 lead over Broncos... Chargers **Alumni Player of Week** after leading team with three catches and 66 yards against K.C. Dec. 17, including 46-yard catch to eight-yard line in fourth guarter that helped set up field goal for 20-9 lead...caught gamewinning 37-yard touchdown pass with 29 seconds remaining in fourth guarter of Chargers' Dec. 24 win at Qwest Field in Seattle...was his career-best second touchdown catch of day...also had nine-yard touchdown catch in second quarter... set season-highs with 97 yards and five catches against Seahawks...14-yard touchdown catch in Dec. 31 season finale against Arizona gave Chargers 17-7 lead in second guarter...31yard catch to three-yard line set up fourth quarter touchdown to give Chargers 21-13 lead in AFC Divisional Playoff game against New England. 2005: Inactive Weeks 1-5, 7, 10 & 12...saw first action of career at Oakland Oct. 16 primarily on special teams...caught first-career pass good for 18 yards during second guarter touchdown drive in Chargers 31-26 win over New York Jets Nov. 6...set up second-quarter field goal at Indianapolis Dec. 18 with 21-yard catch to four-yard line...field goal gave Bolts 13-0 first-half lead...also caught 20-yard pass on third-and-eight play during opening drive of game.

COLLEGE: Set school records with 177 catches, 3,548 receiving yards, 37 touchdown catches, 1,024 punt return yards and 5,810 all-purpose yards...had four 200-yard receiving games and 12 100-yard games during career...first-team All-America by NFL Draft Report and second-team by Sports Network in 2004...All-Great West Conference Offensive Player of Year in '04 and first-team all-conference pick...as senior, finalist for Walter Payton Award for nation's best player in NCAA Division I-A...school-record 80 catches and 1,952 all-purpose yards in 2004...firstteam All-America by Football Gazette and NFL Draft Report as junior after leading team to NCAA national semifinals...second-team All-America by Associated Press and Sports Network...set school records with 1,462 yards receiving and 21 touchdown catches in '03...honorable mention All-America by D2Football.com as freshman...Division I All-Independent selection during 2003-04 basketball season after leading team with 13.6 points and 3.1 assists per game and ranking second with 5.6 rebounds...scored career-high 25 points and tied career best with seven assists in Senior Night victory over Johnson & Wales Feb. 21, 2004...named UNC's Student Athlete of Month in December 2003 after averaging 15.0 points, 7.0 boards, 2.8 assists and 1.3 steals...final hoops totals from 2002-03 and 2003-04 seasons include 517 points (12.3 ppg), 203 rebounds (4.8 rpg), 100 assists, 18 blocks and 40 steals...played in 42 games with 23 starts while shooting .490 from field, .313 from three-point range and .543 from free-throw line...played football for Bears from 2001-04...business major.

**PERSONAL:** Born in Fort Polk, Louisiana...honorable mention all-state from *Rocky Mountain News* as senior on gridiron at Widefield High School in Colorado Springs, Colorado...added first-team all-conference and all-area accolades...also lettered in basketball.



		Receiving				Rushing						
Year	Team	G-S	NoYds.	Avg.	Long	TD	NoYds.	Āvg.	Long	TD		
2005	San Diego	8-0	3-59	19.7	21	0	0-0	0.0	Ō	0		
2006	San Diego	16-7	27-453	16.8	55	6	3-16	5.3	8	0		
2007	San Diego	16-16	41-623	15.2	45	3	0-0	0.0	0	0		
	Totals	40-23	71-1,135	16.0	55	9	3-16	5.3	8	0		
	Postseason	4-4	20-343	17.2	34	2	0-0	0.0	0	0		

### Single-game Highs

Receptions — 6, at Green Bay, Sept. 23, 2007 Receiving Yards — 98, at Green Bay, Sept. 23, 2007 Receiving Long — 55, vs. Denver, Dec. 10, 2006 Receiving TDs — 2, at Seattle, Dec. 24, 2006 Receiving Long TD — 38t, at Kansas City, Dec. 2, 2007

### Postseason Single-game Highs

Receptions — 7, at Indianapolis, Jan. 13, 2008 Receiving Yards — 114, vs. Tennessee, Jan. 6, 2008 Receiving Long — 34, vs. Tennessee, Jan. 6, 2008 Receiving TDs — 1, twice, Last: at Indianapolis, Jan. 13, 2008 Receiving Long TD — 25t, vs. Tennessee, Jan. 6, 2008

### **Additional Statistics**

Special Teams Tackles — **2005**, 1; **2006**, 1; **Total**, 2.

2007 G	iame-By-Game R	eceiving			
Date	Opponent	No. Yards	Ava.	Long	TD

Date	Орропепт	NO.	Yarus	Avg.	Long	עו	
09/09	Chicago*	3	28	9.3	10	0	
09/16	at New England*	4	53	13.3	21	0	
09/23	at Green Bay*	6	98	16.3	27t	1	
09/30	Kansas City*	3	52	17.3	39	0	
10/07	at Denver*	3	84	28.0	45	1	
10/14	Oakland*	1	5	5.0	5	0	
10/28	Houston*	0	0	0.0		0	
11/04	at Minnesota*	1	16	16.0	16	0	
11/11	Indianapolis*	2	28	14.0	19	0	
11/18	at Jacksonville*	1	20	20.0	20	0	
11/25	Baltimore*	5	65	13.0	31	0	
12/02	at Kansas City*	1	38	38.0	38t	1	
12/09	at Tennessee*	3	47	15.7	29	0	
12/16	Detroit*	2	30	15.0	19	0	
12/24	Denver*	4	46	11.5	28	0	
12/30	at Oakland*	2	13	6.5	9	0	
	Totals	41	623	15.2	45	3	
01/06	Tennessee*+	5	114	22.8	34	1	
01/13	at Indianapolis*+	7	93	13.3	21	1	
01/20	at New England*+	⊦ 6	93	15.5	21	0	
	TOTALS	18	300	16.7	34	2	

### 2006 Game-By-Game Receiving

Date	Opponent	No.	Yards	Avg.	Long	TD	
09/11	at Oakland	0	0	0.0	0	0	
09/17	Tennessee	2	15	7.5	12t	1	
10/01	at Baltimore	1	6	6.0	6	0	
10/08	Pittsburgh	1	13	13.0	13	0	
10/15	at San Francisco*	1	33	33.0	33t	1	
10/22	at Kansas City	0	0	0.0	0	0	
10/29	St. Louis*	0	0	0.0	0	0	

11/05	Cleveland	1	11	11.0	11	0
11/12	at Cincinnati	1	18	18.0	18	0
11/19	at Denver	3	39	13.0	26	1
11/26	Oakland*	3	32	10.7	13	0
12/03	at Buffalo	0	0	0.0	0	0
12/10	Denver*	3	95	31.7	55	0
12/17	Kansas City*	3	66	22.0	46	0
12/24	at Seattle*	5	97	19.4	37t	2
12/31	Arizona*	3	28	9.3	14t	1
	Totals	27	453	16.8	55	6
01/14	New England*+	2	43	21.5	31	0

### 2005 Game-By-Game Receiving

Date	Opponent	No.	Yards	Avg.	Long	TD
09/11	Dallas		li	nactive		
09/18	at Denver		li	nactive		
09/25	New York Giants		li	nactive		
10/02	at New England		li	nactive		
10/10	Pittsburgh		li			
10/16	at Oakland	0	0	0.0	0	0
10/23	at Philadelphia		li	nactive		
10/30	Kansas City	0	0	0.0	0	0
11/06	at New York Jets	1	18	18.0	18	0
11/20	Buffalo		li	nactive		
11/27	at Washington	0	0	0.0	0	0
12/04	Oakland		li	nactive		
12/11	Miami	0	0	0.0	0	0
12/18	at Indianapolis	2	41	20.5	21	0
12/24	at Kansas City	0	0	0.0	0	0
12/31	Denver	0	0	0.0	0	0
	Totals	3	59	19.7	21	0

<sup>\*</sup> Denotes starter

<sup>+</sup> Denotes postseason game



# **QUENTIN JAMMER**

Cornerback 6-0, 204 7th NFL Season 7th with Chargers Texas Draft 1 - '02 Angleton HS Angleton, Tex. 23

Quentin Jammer, the veteran leader of the Chargers' secondary, has quietly become one of the NFL's top all-around cornerbacks. While his play doesn't always make the highlight reels, Jammer is as solid as they come and week-in and week-out he is called upon to go toe-to-toe with the NFL's best receivers.

With Jammer manning the left cornerback spot, the Chargers' defense led the NFL in opponent passer rating (70.0) in 2007. It marked the first time the Chargers ever led the NFL in that category. The secondary's stellar play continued in the playoffs, where the Chargers' 76.7 opponent passer rating was fourth-best among the NFL's 12 playoff teams.

Quentin and his wife, Alicia, are very active in the community. They oversee the Jammer Family



Foundation, which has partnered with the San Pasqual Academy, a first-of-its-kind residential education campus designed specifically for

foster teens. Jammer officially announced this partnership with the Academy last year at the Foundation's "Building Futures 2007" event. The Jammers intend on making "Building Futures" an

annual event. Last year's inaugural event was held at the Crosby Golf Club in Rancho Santa Fe. The Jammer Family Foundation's goal is to provide support and activities that will allow San Pasqual students to grow, succeed and experience the joy of being a child by helping to form relationships between peers and the community. The Foundation already hosts annual Thanksgiving and Christmas dinners for students of the Academy. In addition, Jammer has invited players from the Academy's football team to be his special guests at Chargers training camp practices and he hosts 20 students from the school at each Chargers home game in partnership with the Chargers Community Corner.

Quentin and Alicia have two sons. Their youngest, Kaleb, was born in February on Valentine's Day and their oldest, Kaden Matthew, was born in March 2006.

The Jammer family enjoys vacationing in Mexico and spending time with family and friends in both San Diego and their native Texas. They like to entertain and often host other members of the Chargers' secondary at their home for barbecues.

**TRANSACTION HISTORY:** First-round draft pick (5) by San Diego, April 20, 2002...signed six-year contract with Chargers Sept. 10, 2002...signed five-year contract extension through 2012, Aug. 8, 2006.

**2007:** Broke up slant pass in fourth guarter of Sept. 30 game vs. Kansas City and deflected pass was intercepted by Clinton Hart...helped end Broncos fourthguarter drive on downs Week 5 at Denver when he and Eric Weddle combined for third-down tackle for loss (-3 yards) of Travis Henry...on ensuing drive, Michael Turner scored on 74-yard TD run to give Bolts 41-3 lead...finished Broncos game with teamleading eight tackles, all unassisted...turned in pivotal defensive play in Week 6 win over Oakland...late in first half, came off his man to force Raiders wide receiver Ronald Curry out of bounds at one-yard line in 14-7 game after 31-yard pass play...instead of potential touchdown, San Diego's defense recorded sacks on back to back plays and forced fumble on second, which Bolts recovered to preserve sevenpoint lead...Bolts would go on to win game 28-14...two pass breakups against Houston Oct. 28, including one on third down play of Texans' opening drive of third guarter to force punt...inactive for Nov. 11 game vs. Indianapolis with hamstring injury...col-

lected first interception of season late in fourth guarter of Dec. 24 ESPN Monday Night Football contest vs. Denver...helped set up Chargers' first field goal of AFC Championship Game with first-guarter interception off Tom Brady at Patriots' 40-yard line...Bolts drove to eight-yard line on following possession to kick field goal and take early 3-0 lead...also led team with three passes defensed vs. Patriots with all three coming on third down plays to force punts, including two while covering Randy Moss and third while covering Wes Welker. 2006: Matched career high and led team with four interceptions...also paced defense with 17 passes defensed...ranked second on team with 89 tackles...started Weeks 1-16 at left cornerback...collected first interception of season Week 2 against Tennessee with 11-yard return...pick came on fourth-and-seven play late in third quarter and resulted in Vincent Jackson touchdown catch on ensuing drive to give Bolts 33-0 lead over Titans...finished Tennessee game with five unassisted tackles and pass defensed...intercepted pass and led team with two passes defensed Week 3 at Baltimore...interception came on 42-yard pass intended for Derrick Mason at Chargers' 29-yard line...Jammer returned pick 11 vards...made another outstanding play with pass breakup on out route intended for Mason on second



play of third quarter...paced secondary with seven solo tackles while helping limit Pittsburgh to 220 yards passing in Sunday Night Football win Oct. 8...made key block against Torry Holt to allow Marlon McCree to go distance on 79-vard fumble return for touchdown in Chargers' 38-24 win over St. Louis Oct. 29...was third-longest fumble return in team history...recorded nine tackles against Cleveland Nov. 5. tied with Terrence Kiel for most among secondary...led team with three passes defensed. including two outstanding plays in the fourth quarter of Chargers' Nov. 12 win at Cincinnati...had first breakup on opening drive of third guarter on deep ball intended for Chris Henry to force three-andout...then early in fourth quarter, he helped force punt by breaking up pass intended for T.J. Houshmandzadeh in front of Bengals' bench to prevent a first down...then at end of game as Cincinnati was driving for potential game-tying touchdown, Jammer broke up pass intended for Chris Henry in end zone... Chargers Alumni Player of Week after making one of bigger defensive plays of season with early fourth quarter interception against Oakland Nov. 26...pick came as Raiders were driving with 14-7 lead... offense converted INT into touchdown that tied game at 14-14...he also finished contest with team-high three of squad's eight passes defensed... helped force second-quarter punt by breaking up passes on consecutive second and third-down plays, including deep pass to John Madsen and another to Randy Moss...intercepted pass on first series of game at Buffalo Dec. 3 and Bolts converted turnover into field goal for early 3-0 lead...was fourth pick of season to match career high...Dec. 17 vs. Kansas City. led team with five passes defensed... part of season-high 10 PBU effort by defense...turned in perhaps one of biggest defensive plays of Dec. 31 game against Arizona...at end of first half with Chargers up 17-7, closed out half by tackling Anguan Boldin short of goal line and keeping him in bounds as Arizona was out of time outs...play would be key as Chargers would eventually win game by seven points, 27-20...finished the game with eight tackles and two passes defensed, both of which led secondary...both of his passes defensed came on drives when Chargers defense forced Cardinals to go three-and-out...started AFC Playoff game vs. New England and led secondary with seven tackles, including one for loss...broke up pass on third down which was then tipped by Marlon McCree and nearly intercepted by Clinton Hart during Patriots' opening drive to force three and out...ended second guarter drive with three-and-out by breaking up third down pass intended for Reche Caldwell...Bolts scored touchdown on ensuing drive to take lead in game at 7-3...stopped Jabar Gaffney for two-vard loss on second play of third quarter to help force three-and-out. 2005: Set career highs with 72 tackles and 19 passes defensed...team's third-leading tackler... highlight-reel interception in second quarter of season opener against Dallas negated because Chargers had 12 men on field...led team with two passes defensed against Pittsburgh in Oct. 10 Monday Night Football game...led secondary with solid outing in Oct. 16 win at Oakland with four tackles and two passes defensed while not allowing any touchdown passes...two passes defensed tied for team high...broke up pass on third-down play in third guarter with big hit on Raiders tight end Courtney Anderson to force punt...on next series. Bolts kicked field goal to extend lead to 27-7... team-high 10 tackles at Philadelphia Oct. 23...broke up fourth-down pass in end zone during late fourth quarter goal-line stand to preserve Chargers victory over New York Jets Nov. 6...led squad with two pass breakups on day...stripped football from Ricky Williams in Dec. 11 game against Miami and fumble was recovered by Randall Godfrey and returned 35 yards...in third guarter had pass breakup in end zone on ball intended for Wes Welker to force Dolphins to settle for field goal...sealed Dec. 18 win over Indianapolis with interception in end zone with 1:46 remaining in fourth guarter...recorded season-high five passes defensed, including thirdquarter pass breakup in end zone on pass intended for Brandon Stokley...in fourth guarter, broke up third-down pass intended for Marvin Harrison on first drive after Colts had taken 17-16 lead...was big play as Bolts drove for 49-yard field goal on ensuing drive to take 19-17 lead...ended fourth-guarter series at Kansas City Dec. 24 with fourth-down pass breakup on ball intended for Tony Richardson. 2004: Snagged interception on final play of first half against Tampa Bay Dec. 12...finished Bucs game with season-high seven tackles, including one for loss, and two passes defensed...matched season high with seven stops against Indianapolis Dec. 26...tallied four tackles and one pass defensed in Wild Card Playoff game. 2003: Team leader with four interceptions and 13 passes defensed...ranked fifth on squad with 71 total tackles...recorded first-career interception off Trent Green at Kansas City Sept. 7...led to Chargers first touchdown on ensuing drive...added four stops, including one for loss, against Chiefs...recovered fumble against Miami Oct. 27 which led to LaDainian Tomlinson touchdown on ensuing drive...racked up interception and season-high eight tackles, including one for loss, at Denver Nov. 16...ripped off career-high two interceptions against Kansas City's Trent Green Nov. 30...first interception came on first play of game and second was in end zone on first play of fourth quarter...also led squad with three passes defensed and added five tackles, including one for loss against Chiefs...counted tackle for loss among seven stops versus Green Bay Dec. 14. 2002: Named to Pro Football Weekly's All-Rookie Team...did not play in preseason or Week 1 due to contract holdout... signed on Sept. 11 and was inactive versus Houston. Sept. 15...made first-career start at Oakland Oct. 20...started and tied for team high with seven tackles at St. Louis Nov. 10...had season-high three passes



# Quentin Jammer, continued

defensed against San Francisco Nov. 17...started Dec. 8 versus Oakland and had career-high 10 tackles.

**COLLEGE:** Unanimous All-America and All-Big 12 Conference first-team selection as senior...first player in school history to be named finalist for Jim Thorpe Award, given to nation's top defensive back...team co-Most Valuable Player and Outstanding Defensive Player of Year in 2001...first-team all-conference selection as junior...medical redshirt in 1999 while

recovering from shoulder injury...intercepted seven passes during career and recorded 195 tackles... played at Texas from 1997-2001...majored in ethnic studies.

**PERSONAL:** Born in Bay City, Texas...two-time all-district defensive back and quarterback at Angleton High School in Angleton, Texas...district's defensive MVP as senior... lettered in track and field in 100 and 200 meters and long jump...cousin is New Orleans Saints defensive end Cedric Woodard.

Fumbles

									1 433	i unibica
Year	Team	G-S	TackAsst.	Total	Sacks-Yds.	IntYds.	Long	TD	Def.	ForRec.
2002	San Diego	14-4	56-8	64	0-0	0-0	Ō	0	10	0-0
2003	San Diego	16-16	57-14	71	0-0	4-6	6	0	13	0-1
2004	San Diego	16-16	53-9	62	0-0	1-12	12	0	10	0-0
2005	San Diego	16-16	60-12	72	0-0	1-14	14	0	19	1-0
2006	San Diego	16-16	77-12	89	0-0	4-57	35	0	17	0-0
2007	San Diego	15-14	56-10	66	0-0	1-0	0	0	10	0-1
	Totals	93-82	359-65	424	0-0	11-89	35	0	79	1-2
	Postseason	5-5	18-2	20	0-0	1-0	0	0	6	0-0

### Single-game Highs

Tackles — 10, twice, Last: vs. Kansas City, Dec. 17, 2006 Interceptions — 2, vs. Kansas City, Nov. 30, 2003 Interception Return Yards — 35, vs. Oakland, Nov. 26, 2006 Interception Return Long — 35, vs. Oakland, Nov. 26, 2006

### Postseason Single-game Highs


Tackles — 7, vs. New England, Jan. 14, 2007 Interceptions — 1, at New England, Jan. 20, 2008

### **Additional Statistics**

Tackles for Loss — **2004**, 1; **2007**, 1. Special Teams Tackles — **2002**, 3; **2005**, 2; **2006**, 2; **Total** 7. Special Teams Fumble Recoveries — **2007**, 1.

# **Additional Postseason Statistics**

Tackles for Loss — 2006. 1.



# Wide Receiver-Punt Returner 5-9, 185 Free Agent - '08 Strath Haven HS Lst with Chargers Wallingford, Pa.

In June, the Chargers signed wide receiver and punt returner Mark Jones to a one-year deal.

Originally drafted by Tampa Bay in the seventh round in 2004, Jones ended up spending his rookie season with the New York Giants after

being waived by the Buccaneers. He re-signed with Tampa Bay in 2005 and spent the 2005-07 seasons there.

Jones is a wide receiver, but his NFL experience has been almost exclusively as a punt returner.

**TRANSACTION HISTORY:** Selected by Tampa Bay in seventh round of 2004 NFL Draft (206th overall), April 25, 2004...signed with Buccaneers, July 30, 2004...waived Sept. 5, 2004...claimed by New York Giants, Sept. 6, 2004...waived Sept. 3, 2005... re-signed with Tampa Bay, Sept. 7, 2005...waived Nov. 13, 2006...re-signed with Buccaneers, Dec. 5,

2006...waived Sept. 1, 2007...re-signed with Tampa Bay, Sept. 12, 2007...signed one-year contract with Chargers, June 20, 2008.

**2007:** Signed with Tampa Bay prior to second game of season...had career-long 35-yard punt return against St. Louis, Sept. 23...injured knee in Detroit



game on Oct. 21 and placed on "Reserve-Injured" list, Oct. 24. 2006: Returned career-high seven punts against Chicago, Dec. 17. 2005: Led NFL with 51 punt returns, good for 492 yards and 9.6 yards per return average...posted NFL's seventh-highest vards per return average...averaged season-high 16.3 yards per return at Carolina, Dec. 11...season-long 31-yard return against Panthers helped set up field goal on final play of first half...28-yard punt return in overtime at Atlanta on Dec. 24 set up Matt Bryant's game-winning 41-yard field goal...played in lone playoff game, returning four punts for 37 yards against Washington in Jan. 7 NFC Wild Card Playoff game. 2004: Season-long 29-yard punt return against Chicago Nov. 7 set up Giants' fourth-guarter touchdown...missed last two games of season due to injury.

**COLLEGE:** Caught school-record 90-yard touchdown pass against Georgia, Oct. 11, 2003...SEC Special Teams Player of Week after Nov. 22 game vs.

Vanderbilt...recorded 216 all-purpose yards against Commodores, including 58-yard punt return for touchdown and 51-yard interception return to set up another score...as senior, ranked third in nation, averaging 15.7 yards per punt return...returned kickoff 82 yards for touchdown against Alabama, Oct. 26, 2002...finished career with 36 catches for 556 yards and five TDs...as safety tallied 116 tackles, four INTs, 10 passes defensed and two forced fumbles...returned 46 punts for 543 yards (11.8 avg) and one score, and four kickoffs for 138 yards and additional score...played at Tennessee from 2000-03...majored in psychology.

PERSONAL: Born in Wallingford, Pennsylvania... Pittsburgh Post-Gazette and USA Today Pennsylvania Player of Year as senior WR and DB at Strath Haven HS in Wallingford in 1999...also named all-state and helped team post 15-0 record...lettered in track... married. Kati.

		Kickoff Returns			Punt Returns							
Year	Team	G-S	NoYds.	Avg.	Long	TD	NoYds.	FC	Avg.	Long	TD	
2004	New York Giants	14-0	2-37	18.5	20	0	34-227	11	6.7	29	0	
2005	Tampa Bay	16-0	5-95	19.0	24	0	51-492	18	9.6	31	0	
2006	Tampa Bay	7-0	1-29	29.0	29	0	20-155	4	7.8	18	0	
2007	Tampa Bay	6-0	10-286	28.6	36	0	12-143	6	11.9	35	0	
	Totals	43-0	18-447	24.8	36	0	117-1,017	39	8.7	35	0	
	Postseason	1-0	0-0	0.0	0	0	4-37	1	9.3	24	0	

### Single-game Highs

Punt Returns — 6, twice, Last: vs. Atlanta, Dec. 24, 2005 Punt Return Yards — 71, at Carolina, Sept. 30, 2007 Punt Return Long — 35, at St. Louis, Sept. 23, 2007



# NATE KAEDING Kicker lowa 6-0, 187 Draft 3A - '04 5th NFL Season West HS 5th with Chargers lowa City, lowa

A Pro Bowler in 2006, Nate Kaeding has earned a reputation as one of the NFL's best young kickers. He comes into 2008 off another outstanding season, one where his 24 of 27 (.889) success rate on field goals was fifth-best in the NFL.

Kaeding turned in a courageous performance in the 2007 AFC Championship Game. Despite playing with a fractured left leg, he hit all four of his field goal tries against New England on a day when the game-time temperature was just 23 degrees and winds of 17-22 mph lowered the wind-chill to a bitter nine degrees.

Since being drafted by the Chargers in 2004, Kaeding has hit on 91 of 105 field goal tries in the regular season, an 86.7% conversion percentage that is the NFL's fifth-highest over the last five seasons. Just as impressive is his team-record streak of 175 consecutive made PATs that dates back to the '04 season. Though he has not yet made 100 field goals, the criteria for the team's all-time record, Kaeding's field goal percentage (.867) is much higher than that of the top two kickers all-time in team history, John Carney (.816) and Rolf Benirschke (.702). Kaeding should make his 100th field goal early in the 2008 season.

Kaeding is an avid golfer and frequently tees off with fellow special teamers David Binn and Mike Scifres. Several years ago, Kaeding transferred his golfing experience onto the football field, enlisting the services of a local golf professional to videotape and



analyze his leg swing. The golf pro attends offseason workouts with Nate to film him while he is kicking. After each session, the two review the tape to help Nate improve on his kicking mechanics.

Kaeding is still renowned in his native Iowa City where one local restaurant, Bob's Your Uncle Pizza and Cafe, named a pizza after the former Hawkeye standout. The Nate "Kato" Kaeding pizza is decked out with sausage, pepperoni, mushrooms and onions.

Each year, Kaeding returns to lowa City to host a football camp with several former lowa Hawkeyes,



including Chargers teammate Mike Goff and Oakland Raiders tackle Robert Gallery. Kids who attend the camp receive instruction in football, soccer

and basketball, all sports in which Nate excelled during

his prep career at West High School.

Nate is married to the former Samantha Gervich. Their first child, Jack, was born in May. Samantha is a substitute teacher in San Diego. Nate too has a long-standing interest in education. He earned a teaching certificate in secondary studies from lowa and completed the Character Education Certification Program at the University of San Diego. That program is designed for educators to enhance their knowledge and ability to assess character education in schools and communities.

An admitted movie buff, Kaeding has his own internet blog where he reviews films for www.corridorbuzz.com, an online magazine that provides arts and entertainment news and reviews for the Cedar Rapids/Iowa City Corridor.

TRANSACTION HISTORY: Third-round draft pick (65) by San Diego, April 24, 2004 ...signed three-year contract July 26, 2004...signed six-year contract extension through 2012, Sept. 25, 2006.

2007: Posted NFL's fifth-highest field goal conversion rate (.889), making 24 of 27...hit first field goal of season from 44 yards late in fourth guarter of Week 3 game at Green Bay's Lambeau Field...kick helped Chargers get within seven points with 20 seconds left, but Packers recovered onsides kick attempt to clinch victory...recorded first touchback of season against Kansas City Week 4...hit 51-yard field goal in second guarter against Chiefs, which was career-long at Qualcomm Stadium...also was first-career field goal of 50+ yards at Qualcomm...also added field goals from 24 and 38 yards for most field goals in game (three) since Oct. 8, 2006...recorded careerhigh four touchbacks in Mile High air of Denver's Invesco Field Oct. 7...also connected on two field goals, 72nd and 73rd of his career as he took over sole possession of third place on team's all-time made field goals list...Kaeding actually had to hit three field goals as his 35 yarder in second guarter was negated by holding penalty...undeterred, Kaeding calmly stepped up and stroked resulting 45 varder on final play of first half to give his side 20-3 edge...hit all five PATs Week 7 vs. Houston, raising his career scoring total past 400 to 402...earned Game Ball from **Head Coach Norv Turner** after going 4-for-4 with three 40+ field goals against Baltimore Nov. 25...tied career-high with four FGs...hit from 27, 46 and 41 (twice)...was most 40+ FGs he'd ever hit in game and marked first time in his career he'd had more than two 40+ FGs at Qualcomm Stadium...injured left nonkicking leg on during opening kickoff of Dec. 24 ESPN Monday Night Football game against Denver, but remained in game and went three-for-three on field goal attempts, hitting from 40, 23 and 29 yards...did however relinquish kickoff duties to Mike Scifres...was perfect four-of-four on field goal attempts in AFC Championship Game, hitting from 26, 23, 40 and 24 yards on day not ideal for kicking as temperature at kickoff was 23 degrees with wind gusts of 17-22 mph that lowered wind chill factor to nine degrees. 2006: Selected to 2007 AFC Pro Bowl squad...named second-team All-Pro by Associated Press...named to All-AFC Team by Pro Football



Weekly and Professional Football Writers of America...NFL's second-PRO BOWL leading kick scorer with team-record 136 points...finished year 26-of-29 (.867), for second-highest field goal

conversion percentage in team history...set team single-season record with 58 PATs and closed out season with team record 129 consecutive made PATs going into 2007...went 2 for 2 in season opener, hitting from 47 and 29 yards...actually missed kick from 42 yards in second guarter, but was run into by Oakland's Nnamdi Asomugha, giving Bolts first down and four plays later he hit from 29...tied career-high with 4-for-4 effort Week 2 against Tennessee, hitting in order from 28, 31, 35 and 44 yards...hit career-long 54-yard field goal to tie team-record Oct. 1 at Baltimore...was 15th-consecutive made field goal which gave him third-longest streak in team history...streak ended when next kick was wide right from 40 yards out...bounced back from tough miss at Baltimore to go 3-for-3 in NBC Sunday Night game against Pittsburgh Oct. 8...all three makes (28, 33 and 22 yards) came in second half...also hit third touchback of season against Steelers, tying career-high...tied Rolf Benirschke's team record with 87th consecutive made PAT on Oct. 15 at San Francisco...hit from 24 and 44 yards against 49ers, running string of good kicks to six in row...broke Benirschke's record by hitting 88th consecutive PAT following Chargers' first touchdown at Kansas City Oct. 22...named Chargers Alumni Player of Week following Chiefs' game... racked up career-high three touchbacks at Denver Nov. 19...hit 42-yard field goal in extremely windy conditions at Buffalo Dec. 3...at Seattle on Dec. 24 went 2-for-2 on field goals in second half on 47degree, rainy day with 18 mile per hour winds at kick-



off...made both kicks in third quarter, including 46 yarder that gave Bolts 10-0 lead and 40 yarder that put them up 13-7...both would be huge as Chargers prevailed 20-17...scored nine points against Arizona in Dec. 31 season finale to raise season total to 136 and set new team kick-scoring record...slid past previous mark of 135, set by John Carney in 1994...hit both field goal tries against Cardinals, from 47 and 35 yards out...kicked game-winning field goal from 21 vards out for AFC as time expired to give AFC 31-28 win over NFC in 2007 Pro Bowl. 2005: Hit lone fieldgoal attempt from 33 yards to break 21-21 tie late in third guarter of season opener against Dallas...also recorded first touchback of season against Cowboys...made 42-yard field goal with 5:21 remaining in fourth guarter at Denver Sept. 18 that tied game 17-17...Broncos won game short time later on last-second field goal...had one touchback against Broncos and several kickoffs traveled into end zone...hit lone field-goal attempt from 44 yards for final points in 45-23 win over New York Giants in ESPN Sunday Night Football game Sept. 25...recorded third touchback of season against Giants...hit both field-goal attempts in 41-17 win at New England Oct. 2, connecting from 42 and 21 yards...set new career high with three field goals in Oct. 10 Monday Night Football game against Pittsburgh, hitting all three attempts from 34, 32 and 41 yards...nailed both field-goal attempts from 32 and 33 yards in 27-14 win at Oakland Oct. 16...hit 34-yard field-goal to give Chargers 17-10 lead in fourth guarter at Philadelphia Oct. 23...later in fourth quarter had 40-yard field goal blocked and returned 65 yards for touchdown and game winning points in 20-17 Eagles victory...was first missed field goal of season...hit lone field-goal attempt from 18 yards in fourth guarter for final points in 31-26 victory over New York Jets Nov. 6...converted kicks from 28 and 38 yards against Buffalo Nov. 20...also chalked up two special teams tackles versus Bills...bounced back from misses of 42 and 46 yards to hit season-long 48-yarder to bring Bolts back to within 17-10 at Washington Nov. 27...began comeback in which Bolts went on to win 23-17 in overtime...hit field goals of 41 and 32 yards in 34-10 ESPN Sunday Night Football win over Oakland Dec. 4...named Very Special Teams Player of Week by FOXSports.com and the Chargers Alumni Player of Week after hitting game-winning and season-long 49-yard field goal with 6:41 remaining in fourth guarter to lead Bolts to 26-17 win over previouslyunbeaten Indianapolis Colts Dec. 18 ...set new career high with four field goals against Colts...49-yarder gave Chargers 19-17 lead after Colts had rallied from 16-0 deficit to take 17-16 lead...also hit 36, 20 and 48-yard field goals...48-yarder was then-season-long and had given Chargers 16-0 edge. 2004: Named to Pro Football Weekly and ESPN.com All-Rookie **Teams** ...set team rookie record with 114 points...was leading scorer among all NFL rookies...finished season converting 20 of 25 field goals for impressive 80 percent...54 PATs for season were second-most in team history...hit first-career field goal from 48 yards in season opener at Houston...drilled 51-yard field goal in fourth guarter at Denver Sept. 26...nailed careerlong 53-vard attempt at Atlanta Oct. 17...missed first-career field goal attempt from 29 yards in second guarter at Carolina Oct. 24 but bounced back with 44-varder in fourth quarter to give Bolts 10-6 lead...missed first-career PAT on block at Oakland Nov. 21 following game's opening touchdown... kicked game-winning 43-yard field goal with 2:24 remaining in fourth guarter at Kansas City Nov. 28...overcame difficult first half against Chiefs during which he missed field goals of 29 and 52 yards and had kickoff roll out of bounds...with 10 points against Chiefs, raised point total for season to 83, third-most by rookie in team history...40-yard field goal with 2:06 remaining in fourth guarter helped ice 31-24 victory over Tampa Bay Dec. 12... finished Buccaneers game with seven points, including four PATs, to raise season total to 98 points, good to move into second place on team's all-time list for rookie scoring...drilled 50-yard field goal at Indianapolis Dec. 26...scored seven points against Colts to raise season total to 108, setting new rookie record, surpassing previous mark of 106 by Dennis Partee in 1968...hit 35-yard field goal in fourth guarter to bring Chargers within seven points in Wild Card Playoff game against New York Jets Jan 8.

**COLLEGE:** Set school records for consecutive field goals (22), consecutive extra points (60), career field goals (67) and career extra points (166)...set school and conference kicking record with 373 career points...converted 24 of 29 career field goals beyond 40 yards...made 20 of 21 as senior...unanimous All-America choice as junior and senior including Associated Press...Lou Groza Award winner as junior as nation's top kicker...two-time Academic All-America... three-time All-Big Ten selection...five-time selection as Big Ten Special Teams Player of Week...two-time Academic All-Big Ten... two-time team captain and three-time Special Teams Player of Year...recipient of Hayden Fry "Extra Heartbeat" Award as senior... National Honor Society student...served on school's Leadership Council...played at Iowa from 2000-03... earned degree in history and secondary education.

**PERSONAL:** Born in Iowa City, Iowa...all-state and all-conference kicker at West High School in Iowa City...set state records for kicking points (93), extra points (63) and touchbacks (53) as senior... teams won consecutive state championships junior and senior seasons posting perfect 26-0 record...lettered in basketball and soccer...starting point guard on state championship basketball team as senior...clinched state championship for soccer team senior year by scoring game-winning goal in overtime shootout.



# Nate Kaeding, continued

Year	Team	G-S	FG-Att.	Pct.	PAT-Att.	Pct.	Pts.	Long
2004	San Diego	16-0	20-25	.800	54-55	.982	114	53
2005	San Diego	16-0	21-24	.875	49-49	1.000	112	49
2006	San Diego	16-0	26-29	.897	58-58	1.000	136	54
2007	San Diego	16-0	24-27	.889	46-46	1.000	118	51
	Totals	64-0	91-105	.867	207-208	.995	480	54
	Postseason	5-0	6-10	.600	11-11	1.000	29	40

### Single-game Highs

Points — 16, vs. Tennessee, Sept. 17, 2006

Field Goals — 4, three times, Last: vs. Baltimore, Nov. 25, 2007

Field Goal Attempts - 4, four times, Last: vs. Baltimore, Nov. 25, 2007

Longest Field Goal - 54, at Baltimore, Oct. 1, 2006

Longest Attempt — 54, at Baltimore, Oct. 1, 2006

PATs — 7, at Cincinnati, Nov. 12, 2006

PAT Attempts - 7, at Cincinnati, Nov. 12, 2006

### Postseason Single-game Highs

Points — 12, at New England, Jan. 20, 2008 Field Goals — 4, at New England, Jan. 20, 2008 Field Goal Attempts — 4, at New England, Jan. 20, 2008 Longest Field Goal — 40, at New England, Jan. 20, 2008 Longest Attempt — 54, vs. New England, Jan. 14, 2007

PATs — 4, at Indianapolis, Jan. 13, 2008 PAT Attempts — 4, at Indianapolis, Jan. 13, 2008

### **Additional Statistics**

Special Teams Tackles — **2004**, 2; **2005**, 3; **2006**, 5; **2007**, 1; **Total**, 11.

# Field Goal Accuracy (incl. playoffs)

Year	Team	1-19	20-29	30-39	40-49	50+	Total
2004	San Diego	1-1	9-11	3-3	5-7	3-5	21-27
2005	San Diego	1-1	3-3	9-9	8-11	0-0	21-24
2006	San Diego	0-0	7-7	11-12	7-9	1-2	26-30
2007	San Diego	0-0	15-15	5-6	8-11	1-2	29-34
	Totals	2-2	34-36	28-30	28-38	5-9	97-115

### Field Goal Accuracy (incl. playoffs)

Surface	1-19	20-29	30-39	40-49	50+	Total
Home	0-0	18-18	18-19	12-14	1-4	49-55
Away	3-3	15-17	10-11	16-24	4-5	48-60
Outdoors	3-3	30-32	26-28	25-34	3-7	87-104
Indoors	0-0	3-3	2-2	3-4	2-2	10-11
Grass	2-2	28-30	25-26	22-30	2-6	79-94
FieldTurf	1-1	5-5	3-4	6-8	2-2	17-20
AstroTurf	0-0	0-0	0-0	0-0	1-1	1-1
Rain	0-0	3-3	2-2	2-4	0-0	7-9
Snow	0-0	0-0	0-0	0-0	0-0	0-0

Indoor Games: 9/12/04 at Houston; 10/17/04 at Atlanta; 12/26/04 at Indianapolis; 12/18/05 at Indianapolis; 11/4/07 at Minnesota

**Field Turf Games:** 10/17/04 at Atlanta; 11/6/05 at New York Jets; 12/18/05 at Indianapolis; 10/1/06 at Baltimore; 11/12/06 at Cincinnati; 12/3/06 at Buffalo; 12/24/06 at Seattle; 11/4/07 at Minnesota; 1/13/08 at Indianapolis; 1/20/08 at New England **AstroTurf Games:** 12/26/04 at Indianapolis

**Rain Games:** 12/5/04 vs. Denver; 1/8/05 vs. New York Jets; 12/24/05 at Kansas City; 12/31/05 vs. Denver; 12/24/06 at Seattle; 11/11/07 vs. Indianapolis; 1/8/06 vs. Tennessee Titans

Snow Games: 12/19/04 at Cleveland

2007 Game-By-Game		Total		PAT			FG		
Date	Opponent	Pts.	M	Α	BK	M	Α	BK	Yardages
09/09	Chicago	2	2	2	0	0	1	1	33B
09/16	at New England	2	2	2	0	0	0	0	
09/23	at Green Bay	6	3	3	0	1	1	0	44G
09/30	Kansas City	10	1	1	0	3	3	0	24G, 51G, 38G
10/07	at Denver	11	5	5	0	2	2	0	26G, 45G
10/14	Oakland	4	4	4	0	0	1	0	50WL
10/28	Houston	5	5	5	0	0	0	0	
11/04	at Minnesota	5	2	2	0	1	1	0	36G

					VE	ΓERAI	NS &	RET	URNING PLAYERS
11/11 11/18 11/25 12/02 12/09 12/16 12/24 12/30 01/06 01/13 01/20	Indianapolis at Jacksonville Baltimore at Kansas City at Tennessee Detroit Denver at Oakland <b>Totals</b> Tennessee+ at Indianapolis+ at New England+ <b>Totals</b>	5 5 14 6 5 15 8 12 <b>115</b> 5 4 12 <b>21</b>	2 2 3 2 6 2 3 <b>46</b> 2 4 0 <b>6</b>	2 2 2 3 2 6 2 3 <b>46</b> 2 4 0 <b>6</b>	0 0 0 0 0 0 0 0	1 4 1 1 3 3 3 24 1 0 4 5	1 4 2 1 3 3 3 27 2 1 4	0 0 0 0 0 0 0 0 0 0	33G 23G 27G, 46G, 41G, 41G 25G, 45WR 20G 22G, 22G, 45G 40G, 23G, 29G 36G, 31G, 24G 45WR, 20G 48RU 26G, 23G, 40G, 24G
2006 Ga Date 09/11 09/17 10/01 10/08 10/15 10/29 11/05 11/12 11/19 11/26 12/03 12/10 12/17 12/24 12/31 01/14	me-By-Game Opponent at Oakland Tennessee at Baltimore Pittsburgh at San Francisco at Kansas City at St. Louis Cleveland at Cincinnati at Denver Oakland at Buffalo Denver Kansas City at Seattle Arizona Totals New England Patriots+	Total Pts. 9 16 7 7 11 12 9 8 6 7 7 5 3 6 12 8 8 9 9 136 3	M 3 4 1 2 6 3 5 3 7 5 3 6 2 2 3 58 3	PAT A 3 4 1 2 6 3 3 5 3 7 5 3 3 6 6 2 2 3 58 3	BK 0 0 0 0 0 0 0 0 0 0 0 0 0 0 0 0 0 0 0	M 2 4 2 3 2 2 1 1 0 0 0 1 2 2 2 2 2 2 6 1	FG A 2 4 3 3 3 2 3 1 1 0 0 0 0 2 2 2 2 2 2 2 2 2 2 2 2 2 2	BK 0 0 0 0 0 0 0 0 0 0 0 0 0 0 0 0 0 0 0	Yardages 47G, 29G 28G, 31G, 35G, 44G 34G, 54G, 40WR 28G, 33G, 22G 24G, 44G 39G, 31G, 47RU 31G 29G 42G, 36WL 34G, 35G 30G, 22G 46G, 40G 47G, 35G
2005 Ga Date 09/11 09/18 09/25 10/10 10/16 10/23 11/06 11/20 11/27 12/04 12/11 12/18 12/24	me-By-Game Opponent Dallas at Denver New York Giants at New England Pittsburgh at Oakland at Philadelphia Kansas City at New York Jets Buffalo at Washington Oakland Miami at Indianapolis at Kansas City Denver Totals	Total Pts. 6 5 9 11 10 9 5 4 7 7 12 5 10 3 14 1 1 112	M 3 2 6 6 5 1 3 2 4 4 6 6 2 4 3 2 1 1 49	PAT A 3 2 6 5 1 3 2 4 4 6 6 2 4 3 2 1 1 49	BK 0 0 0 0 0 0 0 0 0 0 0 0 0 0 0 0 0 0 0	M 1 1 1 2 3 2 1 0 1 2 1 2 0 4 0 0 21	FG A 1 1 1 2 3 3 2 2 0 0 1 2 3 3 2 0 4 4 0 0 0 244	BK 0 0 0 0 0 0 0 0 0 0 0 0 0 0 0 0 0 0 0	Yardages 33G 42G 44G 44G 42G, 21G 34G, 32G, 41G 32G, 33G 34G, 40B  18G 28G, 38G 42WL, 46WL, 48G 41G, 32G 36G, 20G, 48G, 49G
2004 Ga Date 09/12 09/19 09/26 10/03 10/10 10/17 10/24 10/31 11/07 11/21	me-By-Game Opponent at Houston New York Jets at Denver Tennessee Jacksonville at Atlanta at Carolina Oakland New Orleans at Oakland at Kansas City	Total Pts. 9 4 7 8 10 8 5 6 11 5 10	<b>M</b> 3 4 1 5 4 2 6 5 2 4	PAT A 3 4 1 5 4 2 2 6 5 3 4	<b>BK</b> 0 0 0 0 0 0 0 0 0 0 0 0	M 2 0 2 1 2 2 1 0 2 2 1 2 2	FG A 2 0 2 1 2 2 2 0 2 2 4	<b>BK</b> 0 0 0 0 0 0 0 0 0 0 0 0	Yardages 48G, 29G 23G, 51G 31G 21G, 28G 53G, 28G 29WL, 44G 40G, 27G 42WL, 19G 29WL, 52SH, 25G, 43G

Continued next page

# Nate Kaeding, continued

12/05	Denver	8	2	2	0	2	2	0	23G, 23G
12/12	Tampa Bay	/	4	4	U	1	2	U	51WR, 40G
12/19	at Cleveland	3	3	3	0	0	0	0	
12/26	at Indianapolis	7	4	4	0	1	1	0	50G
01/02	Kansas City	6	3	3	0	1	1	0	34G
	Totals	114	54	55	0	20	25	0	
01/08	New York Jets+	5	2	2	0	1	2	0	35G, 40WR
+ Denotes postseason game									



# **BRANDON MANUMALEUNA**

Tight End 6-2, 288 8th NFL Season 3rd with Chargers

Arizona Trade (St. Louis) - '06 Narbonne HS Torrance, Calif.



It's rare that an NFL team can boast about possessing the best blocking tight end in the game and the game's best receiving tight end. The Chargers can make such a boast.

Brandon Manumaleuna (MAH-noo-mah-lee-oonah) and Antonio Gates give the Chargers a great one-two punch at tight end. While the two differ in size and speed, both make a huge impact in Norv Turner's high-powered offense. And it doesn't hurt that Manumaleuna is an extremely versatile player who has lined up at tight end, fullback, H-back and wide receiver, in addition to playing special teams during his career.

The 6-2, 288-pound Manumaleuna is as agile and shifty as he his big. And while he doesn't catch as many passes as Gates, Manumaleuna is as surehanded as any of the Chargers' pass catchers. Having a tight end who is a dependable blocker and a good receiver is a key component of Turner's offensive system. For the fifth-year in a row, Manumaleuna recorded double-digit reception totals and in each of his two years with the Chargers, San Diego's offense

has rushed for more than 2,000 yards.

Manumaleuna joined the Chargers in 2006 after General Manager A.J. Smith pulled off one of the biggest steals of the draft, shipping a fourth-round pick to the St. Louis Rams in exchange for his services. Right away, Manumaleuna became a key cog in the Chargers' offense, scoring touchdowns on three of his 14 catches, and helping to block for a running game that netted a team-record 2,578 yards and an NFL MVP award for LaDainian Tomlinson.

Brandon's off-the-field hobbies include playing basketball and spending time with family. Brandon is



a second-generation NFL player. His father, Frank, played linebacker for the Kansas City Chiefs from 1979-1981. Frank also played at

UCLA in the early 1970s. Brandon showed early signs of following in his father's footsteps. As a 12-year-old, he won the NFL's Punt, Pass and Kick Competition before a 1992 Los Angeles Raiders game at the Coliseum.

**TRANSACTION HISTORY:** Fourth-round pick (128) by St. Louis, April 22, 2001...signed with Rams June 21, 2001...re-signed five-year contract with Rams March 16, 2004...traded to Chargers April 30, 2006 for fourth-round pick (113) in 2006 NFL Draft... signed one-year contract extension through 2009, June 22, 2007.

2007: Set up third-quarter touchdown Week 6 vs. Oakland with 12-yard catch on 3rd-and-7 play...on following play, LaDainian Tomlinson scored on 13vard run to give Bolts 21-7 lead...40-vard catch Dec. 2 at Kansas City was longest catch since 2004... scored first TD of season on one-vard pass from Philip Rivers Dec. 16 vs. Detroit...clutch nine-yard catch-and-run on third-and six play in AFC Wild Card Playoff Game vs. Tennessee Jan. 6 helped sustain touchdown drive that gave Bolts comfortable 17-6 lead in fourth quarter. 2006: Caught eight-yard pass

that led to LT one-yard touchdown run on following play for 10-0 lead in season-opening win at Oakland...caught his first touchdown pass of season at Arrowhead Stadium Week 6...his one-yard touchdown catch on halfback option pass from LT on thirdand-goal play from one-yard line tied game at 27-27 in fourth guarter... caught season-high four passes against Chiefs...had extensive role in blocking for 216-vard, three-touchdown rushing effort against former team, St. Louis, on Oct. 29...had huge hand in Chargers' 49-41 win over Cincinnati Nov. 12 with career-high two touchdown catches...first came from nine yards out late in third quarter to get Chargers within three points at 31-28 after team had trailed 21-0 and 28-7...second came on third-and-five play late in fourth quarter to put Chargers ahead 49-41...among two catches against Denver Dec. 10 was highlight-reel play in which he broke several tackles and lost his helmet en route to 19-yard pickup on



third-and-seven play late in second guarter...catch came during touchdown drive that allowed Bolts to take 28-3 lead at half...blocking helped Chargers rush for 265 yards against Kansas City, 168 yards at Seattle and 169 vards against Arizona during final three weeks of season. 2005: Caught six-vard touchdown pass in season opener at San Francisco...inactive Weeks 4-5 due to knee injury...set season highs with three catches for 51 yards at Seattle Nov. 13...included season-long 33-vard catch against Seahawks... added 29-yard catch in season finale at Dallas. 2004: Season-high three catches for 33 yards and touchdown in 33-27 overtime win at Seattle Oct. 10... eight-vard touchdown catch sparked 17-point fourth-guarter comeback against Seahawks...also caught three passes for season-high 53 yards against New England Nov. 7...caught career-long 48-vard pass against Patriots. 2003: Set career highs with 29 catches, 238 yards and two touchdowns...seasonlong 39-vard catch against Atlanta Oct. 13...finished Falcons' game with career-high 56 yards receiving... caught season-high four passes against Green Bay Oct. 19...four-yard touchdown catch at Chicago Nov. 16...eight-yard touchdown catch at Detroit Dec. 28. 2002: Tallied two catches each at San Francisco Oct. 6, against San Diego Nov. 10 and at Kansas City Dec. 8...season-high 38 yards receiving against Chargers...six-yard touchdown catch in season finale against 49ers. 2001: Only catch of season went for one-yard touchdown against Tampa Bay Nov. 26.

**COLLEGE:** Second-team All-Pac-10 as junior... finished collegiate career with 40 catches for 544 yards and three scores... began career at Arizona as defensive lineman and made switch to tight end and H-back...played for Wildcats from 1997-2000... majored in political science.

**PERSONAL:** Born in Torrance, California...second-team all-state defensive lineman at Narbonne High School in Torrance...also lettered in basketball and track.

			Receiving				Rushing					
Year	Team	G-S	NoYds.	Avg.	Long	TD	NoYds.	Avg.	Long	TD		
2001	St. Louis	16-0	1-1	1.0	- 1t	1	0-0	0.0	Ō	0		
2002	St. Louis	16-10	8-106	13.3	27	1	0-0	0.0	0	0		
2003	St. Louis	16-15	29-238	8.2	39	2	4-15	3.8	4	0		
2004	St. Louis	16-16	15-174	11.6	48	1	0-0	0.0	0	0		
2005	St. Louis	14-14	13-129	9.9	33	1	1-2	2.0	2	0		
2006	San Diego	16-7	14-91	6.5	19	3	1-1	1.0	1	0		
2007	San Diego	16-12	10-86	8.6	40	1	0-0	0.0	0	0		
	Totals	110-74	90-825	9.2	48	10	6-18	3.0	4	0		
	Postseason	10-6	5-58	11.6	19	0	0-0	0.0	0	0		

	Kickoff Returns			
Year	NoYds.	Avg.	Long	TD
2002	3-30	10.0	15	0
2004	2-13	6.5	13	0
2006	1-14	14.0	14	0
2007	1-6	6.0	6	0
Totals	7-63	9.0	15	0

# Single-game Highs

Receptions — 4, twice, Last: at Kansas City, Oct. 22, 2006 Receiving Yards — 56, vs. Atlanta, Oct. 13, 2003 Receiving Long — 48, vs. New England, Nov. 7, 2004 Receiving TDs — 2, at Cincinnati, Nov. 12, 2006 Receiving Long TD — 9t, at Cincinnati, Nov. 12, 2006

# Postseason Single-game Highs

Receptions -2, vs. Tennessee, Jan. 6, 2008 Receiving Yards -19, vs. Carolina, Jan. 10, 2004 Receiving Long -19, vs. Carolina, Jan. 10, 2004

#### **Additional Statistics**

Special Teams Tackles — 2001, 2; 2002, 1; Total 3.

#### Additional Postseason Statistics

Special Teams Tackles — 2001, 1.



# **BRANDON McKINNEY**

Defensive Tackle 6-2, 324 3rd NFL Season 3rd with Chargers Michigan State Free Agent - '06 Chaminade-Julienne HS Dayton, Ohio



Brandon McKinney's size, strength and versatility make him a valuable part of the Chargers' defensive line. The big man with the big heart will play with an angel by his side this year as Brandon has had to cope with the untimely death of his mother, Diane McKinney, earlier this year. A former social worker in his native Dayton, Ohio, Diane helped mold Brandon into as fine a young man as you will find inside of an NFL locker room.

Last year in 2007, McKinney's second professional season, he saw time at both nose tackle and defensive end. When Pro Bowl nose tackle Jamal Williams was bothered by injuries late in the season, McKinney stepped up his game. He posted a career-high six tackles in Dec. 9 win at Tennessee and had three stops in each of the Bolts' last three regular-season contests.

A former undrafted free agent, McKinney split time between the practice squad and the active roster as a rookie. The former Michigan State Spartan has benefited from working under veteran defensive line coach Wayne Nunnely and is expected to continue to provide valuable depth in 2008.

McKinney lives in Chula Vista in the home of teammate Marcus McNeill. His hobbies include spending time with family, basketball and video games.

Following in the footsteps of his parents, Brandon was a sociology major in college. He enjoys working with kids, and while a student at MSU, he helped run an on-campus summer day program for kids 12-18 years old. While his mother was a social worker, his father, Timothy, is the state director for Dayton's Urban League.

**TRANSACTION HISTORY:** Signed two-year contract with Chargers as undrafted rookie, May 8, 2006... waived, Sept. 2, 2006...re-signed to practice squad, Sept. 4...signed to active roster, Nov. 11, 2006... signed one-year contract, March 25, 2008.

**2007:** Inactive Weeks 1-2...saw extensive action at defensive tackle and collected season-high six tackles at Tennessee Dec. 9...started final two games against Denver and Oakland...recorded tackle for loss among three stops against Raiders...inactive for all three postseason contests. **2006:** Spent Weeks 1-8 on practice squad...signed to active roster Nov. 11 and saw reserve action Weeks 9-12, 15-16 and in AFC Divisional Playoff game vs. New England...inactive Weeks 13-14...saw

extensive action in season finale against Arizona after Jacques Cesaire left game injured.

**COLLEGE:** Started two-and-a-half seasons at defensive tackle for Michigan State Spartans...finished career with 93 tackles, 2.5 sacks and six tackles for loss... second-leading tackler on defensive line with careerhigh 42 stops as junior in 2004...received medical redshirt in 2003 while recovering from foot injury... played at Michigan State from 2002-05...earned degree in social science.

**PERSONAL:** Born in Dayton, Ohio...*PrepStar* All-America and two-time Associated Press all-state selection at Chaminade-Julienne High School in Dayton.

Year	Team	G-S	TackAsst.	Total	Sacks-Yds.	IntYds.	Long	TD	Pass Def.	Fumbles ForRec.
2006	San Diego	6-0	1-1	2	0-0	0-0	Õ	0	1	0-0
2007	San Diego	14-2	15-20	35	0-0	0-0	0	0	1	0-0
	Totals	20-2	16-21	37	0-0	0-0	0	0	2	0-0
	Postseason	1-0	0-0	0	0-0	0-0	Ω	0	0	0-0

#### Single-game Highs

Tackles - 6, at Tennessee, Dec. 9, 2007

#### **Additional Statistics**

Tackles for Loss -2007, 1.



# **MARCUS McNEILL**

Tackle 6-7, 336 3rd NFL Season 3rd with Chargers Auburn Draft 2 - '06 Cedar Grove HS Ellenwood, Ga. 73

The only thing bigger than Marcus McNeill's smile is his talent. Two years into his NFL career, the former Auburn Tiger has been to two Pro Bowls and is starting to hear his name mentioned among the best left tackles in football.

McNeill earned his second trip to Hawaii in February following a strong sophomore campaign in which he helped running back LaDainian Tomlinson capture his second-consecutive NFL rushing title. McNeill's long arms and quick feet help him keep pass rushers at bay as he is served with the crucial task of protecting Philip Rivers' blindside.

The Chargers stole McNeill in the second round of the 2006 NFL Draft. While McNeill undoubtedly possessed first-round talent, it was reported that he was slowed by a lumbar spinal injury in college that would most likely limit him in the NFL. The Chargers were confident in their medical research and their diligence has paid off. In his first two seasons, McNeill has yet to miss a start or practice during the regular season.

McNeill's rookie season in 2006 was one for the storybooks. He helped the Bolts rush for a team-record 2,578 yards and according to the coaches grading system, allowed only two quarterback sacks in 494 total pass plays during the season. More often than not, Tomlinson found running room behind the 336-pound McNeil.

More honors came pouring in during and after the

'06 season for the Bolts' behemoth tackle. In September, he was named the NFL's Offensive Rookie of the Month and at the end of the year, his Pro Bowl selection was accompanied by several All-Pro and All-Rookie honors.

McNeill's first trip to Hawaii was unique. He became just the third rookie offensive lineman in NFL history to earn Pro Bowl honors, joining Richmond Webb (1991 Pro Bowl) and Chris Hinton (1984 Pro Bowl).

Off the field, McNeill enjoys spending time with his family in Decatur, Georgia. The easygoing McNeill particularly likes to spend time with his father, James, who was his high school coach at Cedar Grove High School and now teaches and coaches at Cedar Grove Middle School, and his mother, Leola, who is a nurse and a Colonel in the Air Force Reserves at Dobbins Air Force Base in Marietta, Georgia. He also likes to watch his neohew. Marquez ride his four-wheeler.

Marcus makes his home locally in Chula Vista where his house-mate is Chargers defensive tackle Brandon McKinney. Marcus' hobbies include playing basketball, bowling and watching movies. This offseason, McNeill started his own charitable foundation called "Mac's Miracles." In April, he put his bowling ball to good use, hosting a bowling fundraiser in Decatur to benefit the foundation. Proceeds from the foundation will go toward youth fitness programs in and around Decatur.


**TRANSACTION HISTORY:** Second-round draft choice (50) by San Diego, April 29, 2006...signed four-year contract, July 25, 2006.

# 2007: Selected as second-alternate to AFC Pro Bowl roster and tabbed to play in place of Baltimore's Jonathan Ogden...

PRO BOWL

San Diego's Offensive Line turned in one of its best performances of season Oct. 7 at Denver, not allowing sack in 18 pass plays, and more

importantly, helping clear way for 214-yard rushing day, Bolts' highest total since Oct. 29, 2006 against St. Louis...on Oct. 14 against Oakland, line was again at its best as they did not allow sack in 21 pass plays while anchoring 206-yard rushing performance... Bolts allowed only one sack in 11 pass plays Oct. 28 vs. Houston and third-quarter sack was Bolts' first allowed since Sept. 30 vs. K.C...ended string of 57-straight pass plays without allowing sack...line



2008 Pro Bowl

Photo: Mike Nowak Continued next page

# Marcus McNeill, continued

powered way for 191-yard rushing attack in 24-10 win at Kansas City Dec. 2...Bolts broke 10-10 tie at half with rushing touchdowns of 31 and 28 yards in third and fourth quarters...line helped Chargers rush for 274 yards vs. Detroit on Dec. 16. second-highest total ever in team history...team record (287) was set against the New York Jets on Oct. 13, 1963...line also did not allow any sacks against Lions...line only allowed one sack in 26 pass plays and helped team rush for 147 yards in 23-3 win over Denver on ESPN Monday Night Football Dec. 24...allowed only one sack and blocked for 120 yard rush day at Oakland Dec. 30...only allowed one sack in 31 pass plays in AFC Wild Card Playoff win over Tennessee Jan. 6...did not allow any sacks in Jan. 13 AFC Divisional Playoff win at Indianapolis... line also had perfect blocks as Billy Volek scored game-winning touchdown on oneyard quarterback sneak. 2006: Selected as first-



alternate to AFC Pro Bowl squad and added to team after Cincinnati's Willie Anderson pulled out due to injury...selected to USA Today Sports Weekly's All-Pro Team...

named to All-Rookie Team by Pro Football Weekly and Professional Football Writers of America... chosen to USA Today's All-Joe Team...named Chargers co-Lineman of Year...named NFL Offensive Rookie of Month in September...started Weeks 1-16 and AFC Divisional Playoff game vs. New England...line did not allow any sacks and paved way for team to rush for 194 yards and two touchdowns in season opener at Oakland...quarterback Philip Rivers was only hit one time all night by Raiders defense, but on that play he completed 38-yard pass to Eric Parker that set up touchdown to give team 20-0 lead...line cleared way for 241-yard rushing day and three touchdowns, including two by LT, against Tennessee Sept. 17...for second-consecutive week, line did not allow any sacks...also for second week in row, Rivers was only hit one time in game by Tennessee's defense and on that play, he still completed 12-yard pass to Michael Turner...line cleared way for 150-yard rushing game Week 3 against Baltimore, team which was ranked first in league against run and only surrendering 34.3 yards per game on ground coming into contest...only surrendered one sack to Ravens defense and it came on Hail Mary play on last snap of game...line helped Bolts rush for 119 yards against Pittsburgh in Sunday Night game Oct. 8...Steelers had come into contest ranked fourth in league vs. run and only allowing 78.3 yards per game...line didn't allow any sacks in 39 pass attempts at San Francisco Oct. 15...marked third game of

season group did not allow sack...line set tone for big day against St. Louis Oct. 29 as Bolts rushed for 216 yards against Rams, second 200-yard rushing game of season, and group only allowed one sack in 24 passing plays...line helped pave way for 190-yard rushing effort against Cleveland Nov. 5...helped clear way for LT to rush for 104 yards and four touchdowns in 49-41 win at Cincinnati Nov. 12...shared Chargers Alumni Player of Week honors with offensive line as starting five cleared way for 125 rushing yards and three touchdowns, while only allowing one sack in 26 pass attempts in 35-27 comeback win at Denver Nov. 19...line allowed only one sack for two yards in 33 pass plays and helped block for 110 yards and two TDs in 21-14 win over Oakland Nov. 26...helped Bolts rush for 197 yards and two LT touchdowns in 24-21 win at Buffalo Dec. 3...came up big on fourth-guarter game-clinching touchdown drive which consumed season-long 8:06, covering 13 plays and 80 yards as Bolts ran on nine of 13 plays...group allowed Bolts to rush for 147 yards and four touchdowns Dec. 10 against Denver, allowing only two sacks, one of which was coverage sack, in 25 total pass plays...line key reason Bolts rushed for 265 yards, fifth-most in team history, in 20-9 win over Kansas City Dec. 17...helped Bolts rush for 168 yards, including 62-yard run by Tomlinson, and only allowed one sack in 31 pass plays in rainy conditions at Seattle Dec. 24...closed out season with 169-yard rushing effort in Dec. 31 win over Arizona...anchored 148-yard effort in AFC Playoffs vs. New England... starting right tackle for AFC in 2007 Pro Bowl...squad rushed for 120 yards and one touchdown, while allowing just one sack in 40 passing plays.

**COLLEGE:** Consensus All-America selection as senior...first-team All-SEC as junior and senior... between 2002 and 2006 Capital One Bowl, played string of 43 consecutive games without allowing quarterback sack...during junior season, named SEC Lineman of Week following game against Kentucky and Auburn Player of Game following contest against Citadel...named to 2002 SEC All-Freshman Team by *The Sporting News* and conference coaches...played at Auburn from 2002-05...majored in adult education.

**PERSONAL:** Born in Chicago, Illinois...SuperPrep All-America at Cedar Grove High School in Ellenwood, Georgia...selected to play in Georgia-Florida High School All-Star Game...played offensive and defensive line while also lettering in baseball, basketball and track...finished second in state in shot put.

Games Played-Started: 2006 (16-16, San Diego); 2007 (16-16, San Diego); Total (32-32).

Postseason Games Played-Started: 2006 (1-1, San Diego); 2007 (3-3, San Diego); Total (4-4).



# **SHAWNE MERRIMAN**

Linebacker 6-4, 272 4th NFL Season 4th with Chargers Maryland Draft 1A - '05 Frederick Douglas HS Upper Marlboro, Md.



In just three seasons, Shawne "Lights Out" Merriman has become one of the NFL's preeminent superstars. In 2007 he earned his third Pro Bowl invitation in as many professional seasons and he continued to strike fear in opponents as one of the game's most lethal defenders.

While Merriman takes pride in all facets of his game, getting to the quarterback is his specialty. Despite regularly facing multiple blockers, Merriman still managed to finish tied for sixth in the NFL with 12.5 sacks in '07, and among linebackers, only Dallas' DeMarcus Ware (14) had more.

Merriman has recorded at least 10 sacks in each of his three NFL seasons and he's already among the most prolific pass rushers in Chargers history. With 39.5 career sacks, including an NFL-leading and team record-tying 17 in 2006, Merriman enters the 2008 season with the eighth-most sacks in team annals. He needs just four more to move into a tie with Leroy Jones for seventh all time.

It is said that sacks come in bunches and Merriman certainly likes to collect them that way. In 42 career games, the Maryland product has recorded two or more sacks 11 times and the Chargers have gone 10-1 when he does

Merriman is a workout fanatic who spends countless hours in the gym. He has incorporated boxing into his exercise regimen and trains at the Boxing Club of La Jolla. Shawne's uncle, Henry "Sugar Poo" Buchanan, boxes professionally and is one of the nation's top up-and-coming super middleweight fighters with a professional record of 16-1 and 11 wins by knockout. As part of Merriman's offseason cardiovascular training, it is not uncommon to find him running the hills of the famed Mulholland Drive in Los Angeles.

The question Merriman is most often asked is where the nickname "Lights Out" originated. He was given that moniker during his sophomore season in high school after knocking out four players in the first half of a game. Merriman was such a ferocious hitter in high school that his coaches didn't even allow him to participate in contact drills with his teammates. On his right forearm is a tattoo of a light switch in the off position and the words "Lights Out," and his Mercedes G500 has the "Lights Out" logo emblazoned on its headrests and floor mats.

Merriman still maintains close ties with his alma mater. He bought new uniforms, a whirlpool and other equipment for the Douglass HS football program after he signed with the Chargers. He also speaks regularly to Eagles' Head Coach J.C. Pinkney, who was an assistant coach when Merriman played at the school. In 2006 during the Chargers' bye week, Douglass High School retired Merriman's No. 44 and he attended the ceremony.

Despite all of the notoriety that comes with being a first-round draft choice and a Pro Bowler, Meriman has not let go of his past and the tough upbringing that he endured as a child. Several times when money was tight for the family, Merriman found himself living in one of the many homeless shelters in Maryland and the District of Columbia. He knows how important



In February, Merriman was asked to wave the green flag to signal the start of the Auto Club 500 in Fontana, California. Photo: Auto Club Speedway



those shelters can be and has contributed his own earnings to support homeless shelters in San Diego. His main devotion is toward the San Diego Salvation Army and the Alpha Project. Last summer, Merriman hosted a weekend of activities surrounding the Lights



On Comedy Jam and in December he hosted the Lights On Bowl at the Poway Fun Bowl. The two events helped raise more than \$200,000 for

the Salvation Army and



the Alpha Project. Both organizations paid tribute to Merriman in 2007 for his support of the homeless.

Merriman's work in helping the homeless extends his native Maryland and around the country. He



continues to host a coat collection drive at his collegiate alma mater, the University of Maryland. It benefits the Community for Creative Non-Violence Shelter in

Washington D.C. Piggybacking off the success of his coat drive, last year Burlington Coat Factory asked Merriman to be a national spokesperson for their "One Warm Coat Drive."

In recent years, Merriman has visited wounded U.S. soldiers at the Bethesda and Walter Reed Hospitals in Washington D.C., and in 2006 while serving a fourgame suspension from the NFL, he volunteered for Habitat for Humanity, helping to rebuild homes in and around New Orleans that were still in disrepair following Hurricane Katrina, which struck in 2005.

More recently, Merriman had the privilege of helping a San Diego couple get back on its feet after they lost their Rancho Bernardo home in last October's Witch Creek wildfire. Through Lights Out Development, a construction company of which Merriman is part-owner, he helped make sure that Josh and Kristy Mellow would be among the first residents to move into a new home. Lights Out Development completed the work in just 56 days and in January, Merriman joined the Mellows as they toured their new two-story home for the first time.

Losing his own home twice to fires during his childhood years in Maryland taught Merriman all that

he needed to know about what it's like to lose everything. He remembers the helplessness and leaned on that experience as added motivation to help the Mellows.

Aside from his work with Lights Out Development, Merriman is a part-owner of the Stingaree and Bar West nightclubs in San Diego, as well as the owner of the Lights Out clothing line. He also owns a Lights Out nightclub in Maryland and is planning to open a similar club in San Diego.

Merriman is now one of the NFL's most recognizable celebrities. In February, he was invited to wave the green flag to signal the start of NASCAR's Auto Club 500 at the Auto Club Speedway in Fontana, California. In March, ESPN invited him to Bristol, Connecticut to serve as a guest host on the network's NFL Live show, while also making guest appearances on several other ESPN television and radio shows. In April, he was asked to be a judge for the Miss USA Pageant Finals in Las Vegas. And in May, he introduced pop music sensation Jessica Simpson and mingled backstage with superstar entertainers like Janet Jackson, Snoop Dogg, Pamela Anderson and Kendra Wilkinson at the made-for-TV concert "America United: In Support of our Troops."

Spinning off his interest in NASCAR, Merriman hosted the Enduro Challenge go-kart race in the parking lot at Qualcomm Stadium in June. He partnered with the Richard Petty Driving Experience as team's competed on the track and in the pits to raise money for Merriman's Lights On Foundation. Several of NASCAR's top drivers, and current and former NFL players participated in the Enduro Challenge.

Shawne's hobbies include riding Jet Skis, bowling, baseball and basketball. In April 2006, the San Diego Padres invited him to throw out the ceremonial first pitch before a game at PETCO Park and in March '06, ESPN asked him to be a celebrity judge during the McDonald's High School All-America game's slam dunk contest at San Diego State's Cox Arena. Merriman played basketball in high school and one of his teammates was Eric Arrington, the younger brother of former Washington Redskins and New York Giants linebacker LaVar Arrington.

**TRANSACTION HISTORY:** First-round pick (12) by San Diego, April 23, 2005...signed five-year contract, Aug. 2, 2005.



2007: Named second-team All-Pro by Associated Press...named All-NFL by USA Today Sports Weekly...selected to AFC Pro Bowl squad...tied for sixth in NFL

and ranked third among linebackers with 12.5 sacks... totaled career-high 96 tackles and nine tackles for loss...led team with two tackles for loss in season opener against Chicago...turned in outstanding individual defensive effort Week 2 against New England on NBC's Sunday Night Football that included two

sacks, forced fumble, tackle for loss and pass break-up that helped stall first quarter drive resulting in missed field goal by Patriots...Merriman's tackle for loss, minus one-yard stop on 3rd-and-2 play at Chargers' five-yard line in second quarter, helped hold N.E. to field goal instead of potential touchdown...he also had 6-yard sack and forced fumble on same drive...Merriman's other sack for minus 10 yards led to N.E. three-and-out...turned in solid all-around effort Week 4 vs. Kansas City with sack, two tackles for loss and 10 total tackles...sack was 30th of career, ying him with Derrick Thomas as second-fastest player (31 games) in NFL history to record 30 sacks...Reqqie White (28 games) was fastest...became

second-youngest player to reach 30-sack mark, behind only Baltimore's Terrell Suggs...also helped cause second guarter interception against Chiefs as Damon Huard pass caromed off Merriman's helmet and was intercepted by Marlon McCree...Sports Illustrated.com Defensive Player of Week after ripping off 2.5 sacks Week 6 against Oakland, his 10th-career multi-sack game...in second guarter, stalled Oakland drive with five-yard sack on thirdand-five play at Raiders 45 yard line...then late in second guarter as Oakland was on doorstep (one yard line) of scoring potential touchdown to tie game at 14-14, sacked Daunte Culpepper for six-yard loss back to seven...on very next play, linebacker-mate Shaun Phillips sacked Culpepper again and forced fumble which Bolts recovered, allowing them to preserve their seven point lead at half...at end of game. Merriman and defensive end Igor Olshansky shared two-yard sack on Raiders' final offensive play of game...matched season high with 10 stops and batted down two passes Oct. 28 vs. Houston...Merriman's pressure on second quarter third-and-three play led to Antonio Cromartie's team-record-tying third interception during Nov. 11 game vs. defending Super Bowl Champion Indianapolis Colts...later added one-yard tackle for loss at end of quarter...huge allaround game that included sack and forced fumble. two tackles for loss and nine total stops vs. Baltimore Nov. 25...three plays after Bolts scored TD to go up 9-7, sacked Ravens QB Kyle Boller and forced fumble that was recovered by Margues Harris...four plays later Nate Kaeding kicked 46-yard FG to extend lead to 12-7...AFC Defensive Player of Week and AP **Player of Week** after season-high three-sack performance in 24-10 win at K.C. Dec. 2...also recovered

fumble and had tackle for loss...collected five-yard

sack on second-and-seven play in second guarter and

five and nine-yard sacks on second-down plays in

fourth guarter...also had four-vard tackle for loss on

first play of fourth guarter after Shaun Phillips sack and forced fumble...biggest play of Chiefs game however may have been quarterback pressure to force incompletion and three-and-out early in fourth quarter... Chargers drove 80 yards for touchdown on ensuing drive to extend lead to 24-10...had two sacks Dec. 9 at Tennessee before leaving game in second guarter with knee injury...first sack for five-vard loss raised season total to 10.5, making him only sixth player in NFL history to begin career with three straight seasons with 10 or more sacks...joined late Reggie White (1985-93), Dwight Freeney (2002-05), late Derrick Thomas (1989-92), Jevon Kearse (1999-2001) and Anthony Smith (1991-93) on list...joins Leslie O'Neal (1992-95) as only players in team history with threeor-more consecutive seasons with 10+ sacks...both sacks against Titans took place on third down plays to end drives...five-yard sack on third-and-two play forced Tennessee FG attempt...later had key hand in second-guarter Tennessee three-and-out as he sacked and nearly stripped Kerry Collins on third-andthree play for fourth multi-sack game of season...with two sacks, increased career total to 38.5 to move into ninth place on team's career sacks list...inactive for Detroit game Dec. 16 while recovering from knee injury suffered on questionable hit by Tennessee week prior...was first career game missed due to injury...recovered first-quarter fumble after sack and forced fumble by Igor Olshansky in Monday Night Football game vs. Denver Dec. 24...recorded teamleading 12.5 sack of season at Oakland Dec. 30...was 39.5 sack of career, moving him past Louie Kelcher and into eighth place on team's all-time sacks list...wreaked havoc in Jan. 6 AFC Wild Card Playoff Game against Tennessee...early in second quarter, blew up Titans' Chris Brown to force a fumble which was recovered by Shaun Phillips after Titans had driven to San Diego's 11-yard line...turnover kept score 3-0. ending potential scoring drive...his four-vard sack



In March, Merriman joined hosts Trey Wingo (left) and Mark Schlereth (right) on the set of NFL Live at the ESPN studios in Bristol, Connecticut. Photo: John Atashian, ESPN.



ed team-leading two tackles for loss and helped clinch victory with late fourth-quarter QB pressure in Jan. 13 AFC Divisional Playoff win at Indianapolis...both tackles for loss came on opening series of game as he and Igor Olshansky teamed to stop Joseph Addai for one-yard loss on second play of game...two plays later, tackled Peyton Manning for six-yard loss on broken play...very late in fourth quarter, ended potential Colts' game-winning drive by pressuring Manning into incompletion on fourth-andgoal play from Chargers' seven-yard line with Bolts leading 28-24 and only 2:01 left in game...saw reserve action in Pro Bowl, finishing qame with four



tackles. 2006: Selected as starter in 2007 Pro Bowl... named first-team All-Pro by Associated Press, Sports Illustrated, Sporting News, USA Today Sports Weekly, Pro Football

Weekly and the Professional Football Writers of America (also earning All-AFC honors from PFW & PFWA) and ESPN.com...voted by teammates to receive David Griggs Memorial Award as team's 2006 Defensive Player of Year...named to NFL.com's All-Interview Team...led NFL and team with 17 sacks, tied for second-most in season in team history...led squad with 21 quarterback hits...tied for team lead with four forced fumbles...started Weeks 1-7...Chargers Alumni Player of Week after leading team with three sacks and six tackles, including one for loss, in Sept. 11 season opener at Oakland...tackled LaMont Jordan for four-vard loss in first guarter and after defense held to force punt, offense drove five plays for touchdown and 10-0 lead on ensuing possession...started Oakland's next series with eightyard sack against Aaron Brooks on first play of



2008 Pro Bowl

Photo: Mike Nowak

drive...after forcing thee-and-out, Bolts offense drove for field goal and 13-0 edge on following drive... sacked Brooks again for another eight-vard loss on third-and-17 play right before two-minute warning in second guarter...logged final sack of night, this one for three yards, on first down play at end of third quarter...once again, defense forced three-and-out and offense answered with touchdown for 20-0 advantage on next possession...logged his first-career interception Week 2 against Tennessee...pick and 10yard return led to field goal and 26-0 lead on ensuing drive...also tied for team lead with two passes defensed against Titans...collected five-yard sack and led team with two quarterback hits Week 3 at Baltimore...credited with sack against Ravens on final play of third quarter as Steve McNair fell while pulling away from center and Merriman was first to make contact...collected half-sack and tackle for loss in Sunday Night Football victory over Pittsburgh Oct. 8 despite facing barrage of double teams...shared eight-yard sack with Derrick Robinson in second quarter and tackled Willie Parker for three-vard loss in fourth guarter...delivered another big game with sack. tackle for loss and six stops at San Francisco Oct. 15...had six-vard sack on third-down play to force three-and-out on San Francisco's first possession of third quarter...Bolts kicked field goal on next drive to stretch lead to 38-19...on first play of 49ers next drive, tackled running back Frank Gore for one-yard loss and he hit Gore so hard that his own helmet came off...of course he followed hit with his patented "Lights Out" celebration...collected tackle for loss among seven stops at Kansas City Oct. 22...named Defensive Player of Week by USA Today and **SportsIllustrated.com** after matching career high with three sacks Oct. 29 against St. Louis...first sack of day, seven-yard sack against Marc Bulger on Rams first offensive series of game, helped force threeand-out and Chargers scored touchdown on ensuing drive to go up 14-0 in first guarter...later ended St. Louis' first drive of third guarter with five-yard sack on third down...also ended late third-quarter drive with pressure on Bulger to force incompletion...Bolts scored touchdown on ensuing drive to take 31-10 lead...suspended Weeks 8-11 after testing positive for banned substance in violation of NFL's substance abuse policy...returned to starting lineup Weeks 12-16...in first game back Dec. 3 at Buffalo, racked up two sacks, two forced fumbles and pass broken up at line of scrimmage en route to earning honors as **Defensive Player of Week by** SportsIllustrated.com...also had quarterback pressure which led to interception by Quentin Jammer on first series of game...midway through second quarter, sacked JP Losman for seven-yard sack and forced fumble which Igor Olshansky recovered on third-and-10 play...on last play of first half, stripped Roscoe Parrish after catch and had fumble recovered by Clinton Hart...then in fourth quarter, sacked Losman again for 12-yard loss on first-and-10 play...recorded two



sacks against Denver Dec. 10...was second straight game with two sacks and fourth multi-sack game of vear...late in first quarter, sacked Jav Cutler and forced fumble on third-and-14 play at Denver's 14vard line...after Broncos recovered and punted. Chargers drove 54 yards for TD and 14-0 lead...had even bigger sack on his second go-around...late in fourth quarter, sacked Cutler again and forced another fumble which he recovered by himself at Broncos' own seven-vard line...on very next play. LT scored his record-breaking 29th touchdown of season on seven-yard run...he also ended another early fourthquarter drive by breaking up pass at line of scrimmage on fourth-and-two play...Chargers converted stop into field goal that allowed them to take 34-20 lead...AFC Defensive Player of Week after racking up career-high 3.5-sacks in 27-20 win at Seattle Dec. 24...was his fifth-multi sack and third three-sack game of season, moving him into league lead with 16 sacks on season...Chargers improved to 5-0 this season and 8-0 in his career when Merriman has more than one sack in game...sacked Seattle's Matt Hasselbeck for four-yard loss on first play of game, sacked him for five-yard loss during second series of game, shared six-yard sack with Jacques Cesaire on thirdand-10 play in second guarter and added one for no vards on Seahawks' last series of fourth quarter...his 16 sacks are second-most in season in team history...also comes up with two key passes defensed in Seattle game...closes out season Dec. 31 against Arizona with 17th sack of season to put away NFL sack title...10-yard sack on third-down play in third quarter forced three-and-out by Cardinals at time when Bolts led 24-7...on drive after Cards punted. Bolts added another field goal to stretch lead to 27-7...later in the contest with Chargers up 27-17, Merriman broke up pass on third-and-goal play at twoyard line to force field goal try instead of a potential touchdown...started AFC Playoff game vs. New England and ended their second offensive series with pressure and quarterback hit on third down play to force incompletion and three-and-out...later collected sack for no yards on third down play in fourth quarter...recorded four tackles and forced fumble in Pro Bowl. 2005: 2006 Pro Bowl starter...NFL Defensive



Rookie of Year by Associated Press, SportsIllustrated.com, Pro Football Weekly, Professional Football Writers of America and San Diego Union-Tribune...NFL Rookie of Year and All-Pro by Sporting News...


Sports Illustrated and SI.com All-Pro...All-Rookie Team selection by Pro Football Weekly. Professional Football Writers of America and NFL.com... named to 2005 NFL Tough Guys Team by Fox Sports' Howie Long...led team and all NFL rookies with 10 sacks...tied for second on squad with six tackles for loss and tied for fifth with 54 tackles...inactive for season opener against Dallas due to knee injury...collected special teams tackle on game's opening kickoff of first-career game played at Denver Sept. 18...registered tackle for loss among two stops versus New York Giants Sept. 25...collected two special teams stops at New England Oct. 2...racked up sack and forced fumble which was recovered by Randall Godfrey in first guarter of Monday Night Football game against Pittsburgh Oct. 10...pressured Raiders guarterback Kerry Collins into first-quarter interception by Bhawoh Jue in Oct. 16 win at Oakland Coliseum...Chargers scored touchdown on ensuing drive to take 14-0 lead...moved into starting lineup and recorded 10-yard sack among five

# SHAWNE MERRIMAN'S ALL-PRO HONORS











Associated Press NFL Defensive Rookie of the Year (2005), first-team All-Pro (2005-06) and second-team All-Pro (2007)



Sports Illustrated NFL Defensive Rookie of the Year (2005) and All-Pro (2005-06)



Sporting News' NFL Rookie of the Year (2005) and All-Pro (2005-06)



USA Today Sports Weekly All-Pro (2006-07)



Pro Football Weekly and Professional Football Writers of America NFL Defensive Rookie of the Year (2005) and All-Pro (2006)



ESPN.com All-Pro (2006)



# Shawne Merriman, continued

stops at Philadelphia Oct. 23...huge outing with two sacks, forced fumble and five stops against Kansas City Oct. 30...in first quarter, pressure caused incomplete pass on third down on Chiefs' second offensive series...on ensuing drive. Bolts scored touchdown for 7-0 lead...came out of locker room strong in third quarter with pressure and four-yard sack on successive plays to force Chiefs punt...sack resulted in fouryard loss on third-and-11 play... later in third quarter, sacked Green again for nine-vard loss on third-and-12 play while also stripping ball that was recovered by Shaun Phillips...first Chargers rookie since Ben Leber in 2002 with at least two sacks in game...charted sack and led team with nine tackles in 31-26 win over New York Jets Nov. 6...sack went for eight-yard loss midway through fourth quarter on second-and-10 play...Diet Pepsi NFL Rookie of Week after recording two sacks in 48-10 win over Buffalo Nov. 20...racked up four-yard sack on final play of first quarter...sacked Bills quarterback JP Losman for eight-yard loss on fourth-down-and-23 play in fourth quarter...Bolts scored touchdown on ensuing drive to cap victory... two-yard tackle for loss among six stops in 34-10 win over Oakland Dec. 4...shared three-yard tackle for loss with Luis Castillo in first quarter against Miami Dec. 11...helped force Dolphins punt two plays later and on ensuing drive, Chargers scored touchdown to take 7-0 lead...AFC Defensive Player of Week, recipient of ESPN NFL Prime Time Game Ball, Rookie of Week by FOXSports.com and Defensive Player of Week by SportsIllustrated.com following effort in 26-17 win Dec. 18 in Indianapolis knocked 13-0 Colts from ranks unbeaten...was involved in three sacks, recording one solo and two assists, and was also credited with three tackles for loss...on first play of Colts first three offensive series, all in first quarter, shared seven-vard sack with Igor Olshansky, shared three-yard tackle for loss with Jamal Williams and then shared another seven-yard sack with Olshansky...first and third drives ended in three-and-outs while second drive ended in interception...made two tackles for loss inside Chargers' 12-yard line in second quarter...after two-yard tackle for loss against Edgerrin James at 10-yard line, made one of biggest plays of game on fourth-andgoal play at one-yard line, reading bootleg by Peyton Manning and tackling him at seven for a six-yard loss, turning ball back over to Bolts on downs as San Diego took 13-0 first half lead...on opening drive of third quarter, sacked Manning for five-yard loss on third-and-nine play to force punt...Chargers kicked field goal on ensuing possession to stretch lead to 16-0...closed out season with three-yard sack against Denver's Jake Plummer...was 10th sack of year.

**COLLEGE:** First-team All-America by *NFL Draft Report*, second-team by *Sporting News* and first-team All-ACC following junior season...led team in sacks (8.5) and tackles for loss (17) in 2004...tied for second in ACC in sacks and ranked third in tackles for loss ...named ACC Player of Week following Clemson game in '04...led team and ranked second in conference with 8.5 sacks in 2003 ...named ACC Rookie of Week following North Carolina game in 2002...finished collegiate career with 189 tackles, 22 sacks, 32.5 tackles for loss, 27 pressures, 10 passes defensed, four forced fumbles and three fumble recoveries...played at Maryland from 2002-04...majored in criminology and criminal justice.

**PERSONAL:** Born in Washington, D.C....all-time leader at Frederick Douglass High School in Upper Marlboro with 443 career tackles...Associated Press Maryland Defensive Player of Year and first-team all-state as senior...SuperPrep All-America, first-team all-metro by Washington Post, and Defensive Player of Year by PG Journal in 2001...all-county as junior and senior and all-league as senior...also played tight end and started for three years on school's basketball team.

									Pass	Fumbles
Year	Team	G-S	TackAsst.	Total	Sacks-Yds.	IntYds.	Long	TD	Def.	ForRec.
2005	San Diego	15-10	41-13	54	10-61	0-0	Ō	0	5	2-0
2006	San Diego	12-12	46-20	66	17-93	1-10	10	0	8	4-1
2007	San Diego	15-15	63-33	96	12.5-81	0-0	0	0	5	1-2
	Totals	42-37	150-66	216	39.5-235	1-10	10	0	18	7-3
	Postseason	4-4	13-7	20	2-4	0-0	0	0	1	1-0

#### Single-game Highs

Tackles =10, twice, Last: vs. Houston, Oct. 28, 2007 Sacks =3.5, at Seattle, Dec. 24, 2006 Interceptions =1, vs. Tennessee, Sept. 17, 2006 Interception Return Yards =10, vs. Tennessee, Sept. 17, 2006 Interception Return Long =10, vs. Tennessee, Sept. 17, 2006

#### Postseason Single-game Highs

Tackles — 6, vs. Tennessee, Jan. 6, 2008 Sacks — 1, twice, Last: vs. Tennessee, Jan. 6, 2008

#### **Additional Statistics**

Tackles for Loss — **2005**, 6; **2006**, 4; **2007**, 9. Special Teams Tackles — **2005**, 3.



# **Additional Postseason Statistics**

Tackles for Loss -2007, 2.

2007 G	ame-By-Game Defen	sive Sta	tistics			10/29	St. Louis*	3	16	0	0
Date	Opponent	Sacks	Yards	TFL	FF	11/05	Cleveland	Sı	uspende	d	
09/09	Chicago*	0	0	2	0	11/12	at Cincinnati	Sı	uspende	d	
09/16	at New England*	2	16	1	1	11/19	at Denver	Sı	uspende	d	
09/23	at Green Bay*	0	0	0	0	11/26	Oakland	Sı	uspende	d	
09/30	Kansas City*	1	8	2	0	12/03	at Buffalo*	2	15	0	2
10/07	at Denver*	0	0	0	0	12/10	Denver*	2	6	0	2
10/14	Oakland*	2.5	12	0	0	12/17	Kansas City*	0	0	0	0
10/28	Houston*	0	0	0	0	12/24	at Seattle*	3.5	12	0	0
11/04	at Minnesota*	0	0	0	0	12/31	Arizona*	1	10	0	0
11/11	Indianapolis*	0	0	1	0		Totals	17	93	4	4
11/18	at Jacksonville*	0	0	0	0	01/14	New England*+	1	0	0	0
11/25	Baltimore*	1	14	2	0						
12/02	at Kansas City*	3	19	1	0	2005 G	ame-By-Game Defen	sive Stat	istics		
12/09	at Tennessee*	2	10	0	0	Date	Opponent	Sacks	Yards	TFL	FF
12/16	Detroit	I	nactive			09/11	Dallas	Ir	nactive		
12/24	Denver*	0	0	0	0	09/18	at Denver	0	0	0	0
12/30	at Oakland*	1	2	0	0	09/25	New York Giants	0	0	1	0
	Totals	12.5	81	9	1	10/02	at New England	0	0	0	0
01/06	Tennessee*+	1	4	0	1	10/10	Pittsburgh	1	3	0	1
01/13	at Indianapolis+	0	0	2	0	10/16	at Oakland	0	0	0	0
01/20	at New England*+	0	0	0	0	10/23	at Philadelphia*	1	10	0	0
	Totals	1	4	2	1	10/30	Kansas City*	2	13	0	1
						11/06	at New York Jets*	1	8	0	0
2006 G	ame-By-Game Defen	sive Sta	tistics			11/20	Buffalo*	2	12	0	0
Date	Opponent	Sacks	Yards	TFL	FF	11/27	at Washington*	0	0	0	0
09/11	at Oakland*	3	19	1	0	12/04	Oakland*	0	0	1	0
09/17	Tennessee*	0	0	0	0	12/11	Miami*	0	0	1	0
10/01	at Baltimore*	1	5	0	0	12/18	at Indianapolis*	2	12	3	0
10/08	Pittsburgh*	.5	4	1	0	12/24	at Kansas City*	0	0	0	0
10/15	at San Francisco*	1	6	1	0	12/31	Denver*	1	3	0	0
10/22	at Kansas City*	0	0	1	0		Totals	10	61	6	2

TOD TE		ATTENIDA	NICE FICE	IDEC
101216	мымы	$\Delta$ I I $\vdash$ NI I $\Delta$	MICE E 11.51	IIRES

Date			Opponent	W-L	Score	Attendance		
Sun. Jan.	14,	2007	New England+	L	24-21	68,810		
Mon. Oct.	10,	2005	Pittsburgh	L	22-24	68,537		
Sun. Oct.	24,	1999	Green Bay	L	3-31	68,274		
Sun. Dec	. 8,	2002	Oakland	L	7-27	67,968		
Sun. Sep	t. 9,	2007	Chicago	W	14-3	67,837		
Sun. Oct.	8,	2006	Pittsburgh	W	23-13	67,837		
Sun. Nov	. 11,	2007	Indianapolis	W	23-21	67,726		
Sun. Sep	t. 11,	2005	Dallas	L	24-28	67,679		
Sat. Jan.	8,	2005	New York Jets^	L	17-20 (OT)	67,536		
Sun. Oct.	14,	2007	Oakland	W	28-14	67,523		
+ AFC Divisional Playoff game			^ AFC Wild Card Pla	^ AFC Wild Card Playoff game				

# **TOP TEN ROAD ATTENDANCE FIGURES**

Date				Opponent	W-L	Score	Attendance
Sun.	Nov.	27,	2005	at Washington	W	23-13 (OT)	84,930
Sun.	Nov.	1,	1970	at Cleveland	W	27-10	80,047
Sun.	Oct.	15,	1972	at Miami	L	10-24	80,010
Mon.	Oct.	9,	1995	at Kansas City	L	23-29	79,288
Sun.	Nov.	19,	1972	at Kansas City	W	27-17	79,011
Mon.	Sept.	7,	1981	at Cleveland	W	44-14	78,904
Sun.	Oct.	31,	1999	at Kansas City	L	0-34	78,473
Sun.	Sept.	7,	2003	at Kansas City	L	14-27	78,048
Sun.	Dec.	22,	2002	at Kansas City	L	22-24	77,899
Sun.	Nov.	22,	2006	at Kansas City	L	27-30	77,752
				· · · · · · · · · · · · · · · · · · ·			



# **SCOTT MRUCZKOWSKI**

Guard-Center 6-5, 318 4th NFL Season 4th with Chargers Bowling Green Draft 7 - '05 Benedictine HS Garfield Heights, Ohio



The Chargers have high hopes for Scott Mruczkowski (Merch-COW-ski). With that in mind, the team awarded the four-year veteran with a new three-year contract in February. A former seventhround draft choice, Mruczkowski was scheduled to become a restricted free agent this spring before signing his new deal.

Mruczkowski has become a key reserve on the Chargers' offensive line. He is a versatile player who can line up at either center or guard and also contributes on special teams. Mruczkowski's value as a reserve was on full display last season as he was on the field for key touchdown plays in the regular season against Kansas City and in the playoffs against Tennessee. In the Titans' game, Mruczkowski threw the key block that allowed Philip Rivers to buy some extra time and throw the go-ahead touchdown pass

to Vincent Jackson.

Scott is not the only NFL player in the family. His brother, Gene, has enjoyed an NFL career as an offensive lineman with the New England Patriots and Miami Dolphins.

Since college, Scott has been an avid golfer and he tries to play at least twice a week. In 2004, he scored a hole in one on the par-three ninth hole at the Brandywine Country Club in Ohio while playing with Gene and a family friend.

Scott also enjoys fishing. As a Cleveland-area native, Mruczkowski certainly doesn't miss Ohio winters. He spends as much time as possible at San Diego's beaches and loves the water. Scott's uncle, Steve, has a boat and a cabin on Catawba Island in Ohio and taught Scott to fish when he was a child.

**TRANSACTION HISTORY:** Seventh-round choice (242) by San Diego, April 24, 2005...signed three-year contract June 16, 2005...signed three-year contract with Chargers thru 2010, Feb. 27, 2008.

2007: Came in for one snap at right quard Dec. 2 at Kansas City after Mike Goff was injured on screen play and buried Chiefs defender as LaDainian Tomlinson scored on 31-yard TD run to give Bolts 17-10 lead in third quarter...saw extensive action at right quard late in blowout win over Detroit Dec. 16...reported as extra lineman for one play late in third guarter of AFC Wild Card Playoff game against Tennessee and threw key block to help give Philip Rivers extra time to throw 25-yard touchdown pass to Vincent Jackson that gave Chargers' their first lead of game. 2006: Saw action at left guard late in Week 1 after Kris Dielman came out of game with tight hamstring...saw late action in Sept. 17 game against Tennessee at left guard and helped deliver key blocks during 73-yard run by Michael Turner and 14-yard touchdown run by guarterback Charlie Whitehurst two plays later...did not play Weeks 3-4 & 6-9...saw action on offensive line Week 5 at San Francisco and briefly at left guard Week 12 at Buffalo...played on special teams Week 10 at Denver...started Week 11 against Oakland for injured Kris Dielman (ankle) and had solid game against Warren Sapp and Raiders' front line...Bolts only allowed one sack (-2 yards) in 33 pass plays and blocked for 110 rush yards and two touchdowns...injured knee in Week 13 game versus Denver during PAT and was inactive Weeks 14-16...returned to action and played on special teams in AFC Playoffs vs. New England. **2005:** Inactive Weeks 1-3 & 5...dressed but did not play Weeks 4, 8, 12-14 & 16...saw action on special teams. Weeks 6-7 & 9-11... played Week 15 on special teams.

**COLLEGE:** Second-team All-Mid-American Conference in 2004...selected to play in 2005 East-West Shrine Game...started school-record 49 consecutive games during career...anchored offensive line that allowed fewest sacks in MAC in '04...same '04 squad set school records for total offense and points per game...team captain as senior...first-team all-conference in 2003... also named team's Top Offensive Lineman...started every game at left guard in 2001-02 and center in 2003-04...redshirted in 2000... played at Bowling Green from 2000-04...majored in productions and operations management.

**PERSONAL:** Born in Cleveland, Ohio...second-team all-area choice in 1999 by *Cleveland Plain Dealer* at Benedictine High School in Cleveland...team won state title in 1996 and regional crown in 1997... lettered in track...student council president...earned dean's list honors with 3.5 grade-point average.

Games Played-Started: 2005 (6-0, San Diego); 2006 (7-1, San Diego); 2007 (15-0, San Diego); Total (28-1).



# **LEGEDU NAANEE**

Wide Receiver 6-2, 226 2nd NFL Season 2nd with Chargers Boise State Draft 5 - '07 Franklin HS Portland, Ore.



Last summer after the Chargers drafted Legedu Naanee (LEG-a-doo Nah-NAY), the Boise State product spent time at wide receiver, tight end and fullback. The Bolts quickly learned that they had found a player who could make things happen when he had the hall in his hands.

As a rookie, Naanee caught eight passes for 69 yards and contributed on special teams. Although they have a roster full of playmakers, the Chargers hope to get Naanee more involved in the offense this season and let him put his unique skills to use.

This year, Naanee will focus strictly on playing wide receiver and he has changed his number, trading in last year's No. 40 for his new number, No. 11.

Naanee was part of the Boise State team that captured the nation's attention and shocked the college football establishment by upsetting the Oklahoma Sooners with a stunning come-frombehind, overtime win in the 2007 Tostitos Fiesta Bowl.

Naanee had his hand in the famed "Statue of Liberty Play" on which the Broncos scored the game-winning touchdown. Naanee was the receiver whom Jared Zabransky faked a throw to before handing the ball to running back lan Johnson.



Naanee began his career at Boise State as a quarterback and was named Offensive Scout Team Player of the Year following his redshirt year in 2002 and his freshman year in 2003. The Broncos' coaching staff moved him to wide receiver late in his sophomore season of 2004. By his junior season in '05, Legedu started all 13 games for the Broncos at wide receiver.

Legedu's background as a quarterback paid dividends for the Chargers during his rookie season. Prior to playing the Tennessee Titans on Dec. 9 and in the Wild Card round of the playoffs, Naanee went under center and ran the scout team offense. His athleticism helped the Bolts prepare for

Titans quarterback Vince Young, who is known for his ability to make plays with his legs. Apparently Naanee did a good



acting job. The Chargers beat Tennessee in both contests and only allowed 23 points in the two victories.

Pound-for-pound, Naanee is one of the strongest players ever to play for Boise State. As a freshman in 2003, he set several weight-lifting records for quarterbacks and as a sophomore in 2004 he set some of the same records for a wide receiver.

Naanee was born in Portland, Oregon, but his father, Agbora, was born in Nigeria in a village outside of Lagos. His first name, Legedu, means "Good is

coming" in Nigerian and Naanee is the family surname. Legedu has been to Nigeria twice to visit family members who still live there



**TRANSACTION HISTORY:** Fifth-round pick by Chargers (172) in NFL Draft, April 29, 2007...signed four-year contract thru 2010, July 25, 2007.

**2007:** Caught first two career passes, both during touchdown drive, in Bolts' Nov. 4 game at Minnesota... included 17-yard catch on third-and-12 play...had big hand in second-quarter touchdown drive against Indianapolis Nov. 11 with three-yard catch on fourth-and-two play...later added nine-yarder on third-and-two play...made one of biggest catches of season, setting up game-winning fourth-quarter touchdown in Jan. 20 AFC Divisional Playoffs at Indianapolis on 27-yard screen play down to Colts' 15-yard line...also had huge performance on special teams, leading unit with three unassisted tackles.

**COLLEGE:** First-team All-Western Athletic Conference choice as senior after leading team in receptions and touchdown catches...caught career-high seven passes for 129 yards and touchdown, his first-career 100-yard game, in Broncos' BCS bowl-clinching win over Nevada in season finale...also led squad in TD catches as junior...redshirted in 2002...played at Boise State from 2002-06...graduated in December 2006 with degree in business management.

**PERSONAL:** Born in Portland, Oregon...league offensive player of year as junior and senior at Franklin High School in Portland...earned first-team all-league honors as quarterback and defensive back...team captain who led team to state playoffs as senior... outstanding basketball player earned all-league honors as junior.



# Legedu Naanee, continued

		Receiving							
Year	Team	GP	NoYds.	Avg.	Long	TD			
2007	San Diego	13-0	8-69	8.6	22	0			
	Postseason	3-0	1-27	27.0	27	0			

#### Single-game Highs

Receptions — 3, at Jacksonville, Nov. 18, 2007 Receiving Yards — 39, at Minnesota, Nov. 4, 2007 Receiving Long — 22, at Minnesota, Nov. 4, 2007

#### Additional Statistics

Special Teams Tackles — 2007, 1.

# **Additional Postseason Statistics**Special Teams Tackles — **2007**, 4.





The Chargers strengthened their depth at center when they signed veteran offensive lineman and two-time Pro Bowler, Jeremy Newberry, in June. One of the toughest players you'll find in the National Football League, Newberry is a two-time winner of the Ed Block Courage Award, given to a player on each team who best exemplifies courage and toughness. He also won three Bobb McKittrick Awards for dedication, commitment and excellence during his years with the 49ers. With Pro Bowl center Nick Hardwick returning from offseason foot surgery, Newberry's acquisition comes at the optimum time.

A native of Antioch in Northern California, Newberry has been fortunate to spend his entire life in the



Golden State. He played his college football at Cal-Berkeley and was drafted in the second round of the 1998 NFL Draft by the San Francisco

49ers. Newberry was a second-generation Golden Bear as his father, Dave, lettered at Cal in 1976. After spending the first nine seasons of his career wearing 49ers Red and Gold, Jeremy moved across the Bay to play for the Silver and Black of the Oakland Raiders in 2007, his 10th season in the league.

The opportunity to remain in California was one of the biggest reasons Newberry signed with the Chargers. He and his wife, Mindy, have two young daughters, Mylah and Maysi, with whom he is very close and the prospect of playing in another state did not appeal to Newberry or his family.

While he may be a teddy bear in his own home, Newberry plays with fire between the lines. That toughness was instilled in him at a young age by his father, a retired policeman, and his mother, Cheryll. When Jeremy was young, he actually didn't like the contact of football, but that all changed when his parents began to reward him for big hits during games. It didn't take long for that fear to subside. So tough did Jeremy become as a child that he once competed in a wrestling match with a broken arm that he didn't even know he had. When Jeremy was a child, his parents ran a gym. That too rubbed off on Jeremy, who converted his garage at home into a full-service gym complete with a squat rack, three racks of dumbbells, Nautilus machines and floor-to-ceiling mirrors.

Newberry has been a locker room and fan favorite everywhere that he's played. Part of that reputation was fostered by his work in the community. A three-time state wrestling champion as a prep at Antioch High School, Newberry hosted a bowling fundraiser while with the 49ers to help support the school's wrestling team after learning that the program was in jeopardy. His efforts helped keep the program alive. Aside from his work with the wrestling team, Newberry has also hosted several youth football camps at the school. And for the greater community, Newberry also co-hosted an annual Holiday Toy Drive in the Bay Area in conjunction with the Bay Point Family Service Center.

One of Jeremy's biggest fans however is his maternal grandfather, Bob Eyestone, who has been a fixture at games and practices for as long as he can remember. In tribute, Jeremy has a tattoo of Grandpa Bob on his left forearm.



**TRANSACTION HISTORY:** Selected by San Francisco in second round (58th overall) of NFL Draft, April 18, 1998...signed with 49ers, July 18, 1998...re-signed with 49ers, March 12, 2002, Feb. 24, 2003, Feb. 11, 2004 and July 28, 2006...signed with Oakland, March 7, 2007...signed one-year contract with Chargers, June 3, 2008.

2007: Started 14 games at center for Raiders...inactive Week 2 at Denver and did not play Week 3 against Cleveland due to hamstring injury...anchored line for NFL's sixth-ranked unit that rushed for 1,964 yards and had 1,009-yard rusher in Justin Fargas. 2006: Spent entire season on "Reserve-Injured" list while recovering from knee surgery. 2005: Recipient of Bobb McKittrick Award and Ed Block Courage Award...McKittrick Award is determined by team's offensive linemen and given to lineman who portrays dedication, commitment and excellence...named for former 49ers' offensive line coach who died in March 2000 from bile-duct cancer and liver disease...started first eight games of season...inactive Nov. 13 at Chicago due to knee injury...returned for two games before being placed on "Reserve-Injured" list because of knee, Nov. 29...made all 10 starts playing on right knee which had no cartilage and forced him to undergo microfracture surgery on Dec. 6 with five games remaining on schedule. 2004: Started season opener against Atlanta Sept. 12 but inactive Weeks 2-10 with knee injury and Weeks 11-13 with ailing back...went on "Reserve-Injured" list Dec. 9 and missed remainder of season. 2003: Won Bobb McKittrick Award and Ed Block Courage Award after starting all 16 games despite torn ligament in left ankle...anchor of offensive line that finished season ranked third in NFC in rushing and total offense. 2002: Selected to NFC Pro Bowl squad...All-NFC by Pro Football Weekly...blocked on offensive line which allowed only 22 sacks, third-fewest in NFL...helped pave way for 252-yard rushing game against Washington, Sept. 22...started Wild Card



Playoff game vs. New York Giants, Jan. 5 and Divisional Playoff game at Tampa Bay, Jan. 12. **2001: Selected to NFC Pro Bowl squad** for first time in career...blocked for NFL's

second-leading rush offense with 2,244 yards...left

Jets game Oct. 1 with ankle injury at halftime and inactive following week against Carolina because of



ankle...started Oct. 14 at Atlanta but left game in first quarter after re-aggravating ankle injury...helped offense rush for 230 yards against Buffalo Dec. 2...started Jan. 13 Wild Card Playoff


game at Green Bay. 2000: Won team's Bob McKittrick Award...became 49ers center after Chris Dalman suffered career-ending injury during training camp...ended up starting all 16 games and missing only one snap during season...with 6,040 yards, 49ers ranked fourth in NFL in total offense...Niners allowed NFL's third-fewest sacks (25) and line played five games without allowing any sacks...line helped Charlie Garner rush for team-record 201 yards at Dallas Sept. 24 and did not allow Jeff Garcia to be sacked while throwing career-high four touchdown passes. 1999: Started all 16 games for NFL's top-ranked rushing team with 2.085 vards...started Weeks 1-2 at right tackle...moved to right guard for Week 3 game at Arizona and threw key block to spring Lawrence Phillips for game-clinching 68-yard TD run...finished out season at right quard, including 250-yard rushing game against Washington Dec. 26. 1998: Spent first nine weeks of season on "Physically Unable to Perform" list after suffering torn left ACL in offseason Mini-Camp...taken off PUP list Nov. 7...did not play against Carolina Nov. 8 and inactive remainder of season, including playoff contests against Green Bay and Atlanta.

**COLLEGE:** Entered NFL Draft following junior season at California...second-team All-Pac-10 selection as junior...93 percent blocking grade during 1997 junior season was highest by any Cal lineman during 1990s...honorable mention All-Pac-10 as sophomore, splitting time between center and guard...redshirted in 1994 and played at Cal from 1994-97...majored in social welfare.

**PERSONAL:** Born in Martinez, California...first-team All-Bay Valley Athletic League, All-East Bay, All-Bay Area, All-NorCal and All-Far West at Antioch High School in Antioch, Calif....three-time state wrestling champion.

Games Played-Started: 1998 (0-0, San Francisco); 1999 (16-16, San Francisco); 2000 (16-16, San Francisco); 2001 (15-15, San Francisco); 2002 (16-16, San Francisco); 2003 (16-16, San Francisco); 2004 (1-1, San Francisco); 2005 (10-10, San Francisco); 2006 (0-0, San Francisco); 2007 (14-14, Oakland); Total (104-104).

Postseason Games Played-Started: 2001 (1-1); 2002 (2-2); Total (3-3).



# **PAUL OLIVER**

Cornerback-Safety Georgia 5-10. 195 2nd NFL Season 2nd with Chargers Kennesaw, Ga.

Draft 4 (Supplemental) - '07 Harrison HS

Paul Oliver got a late start as a rookie in 2007 and spent most of the season watching and waiting, but the Chargers believe the second-year pro is ready to contribute to their secondary in 2008.

Oliver joined the Chargers in July of 2007 when they selected him in the fourth round of the NFL's Supplemental Draft. As a rookie, he was inactive for all 16 regular-season games, but drew praise from the Chargers' coaching staff for his work on the scout team, mimicking in practice the best defensive back the Bolts would be facing in the coming week.

Oliver played cornerback throughout his career at Georgia, but the Chargers like his versatility and are exploring different ways they can use him in the defensive backfield.

Oliver became the first Charger selected in the supplemental draft since the team used a secondround pick in 1998 to take two-time Pro Bowl defensive tackle Jamal Williams.

TRANSACTION HISTORY: Fourth-round draft choice by San Diego in the 2007 Supplemental Draft...signed four-year contract thru 2010, July 24, 2007.

2007: Inactive for all 16 games and all three playoff contests.

**COLLEGE:** Set career high with nine tackles, including three for loss in final college game, Chick-fil-A Bowl win over 14th-ranked Virginia Tech...as junior, helped seal wins over Ole Miss and 16th-ranked Georgia Tech with late-game interceptions...finished career with 94 tackles, seven interceptions, three sacks and 8.5 tackles for loss...named team's Most Improved Defensive

Player as sophomore...recipient of team's Iron Man Award at end of 2002 redshirt freshman season for perfect attendance at practice and summer workouts...entered NFL's Supplemental Draft following junior season...redshirted in 2003...played at Georgia from 2003-06...majored in housing.

PERSONAL: Born in Kennesaw, Georgia...Parade Magazine first-team All-America and USA Today second-team All-USA as a senior at Harrison High School in Kennesaw...intercepted 12 passes over final two prep seasons...chose Georgia over numerous schools including Florida State, Michigan and Ohio State.



# **IGOR OLSHANSKY**

**Defensive End** 6-6.309 5th NFL Season 5th with Chargers

Oregon Draft 2 - '04 St. Ignatius HS San Francisco, Calif.



One of the strongest players in the National Football League, Igor Olshansky (E-gor, ol-SHAN-ski) continues to hold down the right side of the Chargers' defensive line. He has been a starter since the day he was drafted in the second round in 2004. In three of his four NFL seasons, the Bolts have ranked in the league's top seven in rushing defense.

The 2007 season was without a doubt Olshansky's finest. He finished the year with career highs in tackles (69) and sacks (3.5) and he also recorded the first interception of his career when he picked off Oakland's JaMarcus Russell on the first play from scrimmage in the regular season finale.

It's no coincidence that 2007 was the first season

since his rookie vear in which Olshansky was healthy enough to start all 16 games. While the five-year veteran is known for his brute strength, he's worked hard with defensive line coach Wavne Nunnely to develop better technique with his hands and body. The extra work paid dividends in 2007 as Olshansky demonstrated his ability to shed blockers in the run game and set a career high with nine guarterback hits.

Olshansky is proud of his Jewish heritage. He has many tattoos, including two of the Star of David, and he is regularly featured in local and national Jewish news publications.

Olshansky is the first player from the former Soviet Union to be drafted by and play for an NFL team. He



was born in Dnepropetrovsk, Ukraine and his family immigrated to the United States from the Ukraine when he was seven years old, settling in San Francisco. The

Olshansky family spoke virtually no English when they arrived in the States, but the Jewish community in San Francisco embraced them and they quickly assimilated in their new home. For several years Igor attended the Chabad-run Hebrew Academy, where he developed a strong Jewish identity. Igor also stayed true to his family's Russian heritage and speaks fluent Russian.

Olshansky is married to the former Liya Rubinshteyn. Like Igor, Liya is a native of the Ukraine. Both grew up in the San Francisco area and have known each other their entire lives. They began dating in junior high school and in January, Liya gave birth to the couple's first child, a son named Lourence Lev. The Olshanskys also have two Schnauzers. Nika and Caesar.

Initially, Igor played basketball in high school. His dad, Yury, played basketball in the Russian Army and Igor followed in his footsteps. He did not play



football until his junior year of high school, yet he was good enough to earn a scholarship in the Pac-10 at the University of Oregon. After an outstanding career for the Ducks, Igor left school following his junior season. He was one of the strongest rookies in the league. At the 2004 NFL Combine, Igor bench-pressed 225 pounds an amazing 41 times. At Oregon, he set a team record with a 505-pound bench press and during his on-campus pre-draft workout, Igor increased his 225-pound bench press to 43 reps.

Perhaps some of Olshansky's strength rubbed off from his grandfather, Abraham Rubashevsky, who fought for the Red Army in World War II and was wounded 11 times, leaving his left hand disabled. Due in part to the influence of his grandfather, Igor still studies military history and martial arts.

Igor's passion for working out led him to develop his own line of nutritional products and active-wear, appropriately named Igor Super Human Strength (SHS). He enthusiastically promotes fitness training, weightlifting and proper nutrition. The company's nutritional supplements are made from the finest organic ingredients and contain no

organic ingredients and contain no artificial colors, flavors or sweeteners. Olshansky has developed his own website at www.lgorSHS.com.



**TRANSACTION HISTORY:** Second-round pick (35) by San Diego, April 24, 2004...signed six-year contract, Aug. 2, 2004.

2007: Named to USA Today's All-Joe Team...set new career highs with 69 tackles and 3.5 sacks...led Bolts' defensive line in tackles...recorded three forced fumbles, tying Shaun Phillips for team high...shared five-yard sack of Brett Favre Week 3 at Green Bay with Shaun Phillips on 2nd-and-7 play that helped force Packers punt...shared two-yard sack with Shawne Merriman on Oakland's final play of Oct. 14 win at Qualcomm Stadium...forced fourth-quarter fumble by Adrian Peterson at Chargers' 12-yard line Week 8 at Minnesota...fumble was recovered by Drayton Florence...also tallied tackle for loss against Vikings...collected late third-quarter sack and forced fumble vs. Baltimore Nov. 25...Ravens recovered fumble, but drive would end on downs later in series... shared four-yard sack with Jacques Cesaire in fourth quarter of Dec. 2 game at K.C....season-high 10 stops Dec. 9 in overtime win at Tennessee...came up with huge play on first series of ESPN Monday Night Football game against Denver Dec. 24...sacked Jay Cutler on third-and-seven play and forced fumble after Broncos had driven to Chargers' 18-yard line...fumble was recovered by Shawne Merriman and Bolts drove for field goal on ensuing possession...recorded first interception of career on first snap of game at Oakland Dec. 30...Bolts scored touchdown on ensuing possession to take 7-0 lead...was first official

interception in game since playing in 2000 California-Texas Prep All-Star game following senior year at St. Ignatius High School in San Francisco...had 37-yard interception return for touchdown as collegian at Oregon negated by teammates' penalty...teamed with Shawne Merriman for one-yard tackle for loss of Joseph Addai on second play of game in AFC Divisional Playoffs at Indianapolis...shared eight-yard sack with Stephen Cooper midway through fourth guarter of AFC Championship Game at New England. 2006: Started Week 1 at Oakland but left game after first play of night with knee sprain and did not return...was inactive Week 2 with same knee injury...returned to starting lineup Weeks 3-5...tallied half-sack and tackle for loss in Oct. 8 game against Pittsburgh...teamed with Shaun Phillips to stop Najeh Davenport for oneyard loss on third-and-one play in second quarter, forcing Steelers to kick 39-yard field goal...instead of potential 14-0 lead, they only went up 10-0 and the Chargers scored touchdown on their next possession to trim lead to 10-7...following that drive, Pittsburgh only scored three points rest of night... shared threevard sack of Ben Roethlisberger with Luis Castillo in third quarter on drive after Bolts had scored touchdown to take 17-13 lead...helped force punt three plays later...inactive Weeks 6-7 while recovering from minor knee surgery during week leading up to Oct. 22 game at Kansas City...returned to starting lineup Weeks 8-16...collected eight-yard sack in second quarter of Chargers' Nov. 12 game at Cincinnati... collected season-high seven tackles and recovered

Continued next page

# m

# Igor Olshansky, continued

fumble in second quarter after Shawne Merriman sack and forced fumble Dec. 3 at Buffalo...helped Bolts hold Bills to just 63 yards rushing...collected tackle for loss among seven stops Dec. 24 at Seattle, stopping Shaun Alexander for four-yard loss early in second guarter...started AFC Playoffs vs. New England and collected five tackles. 2005: Started Week 1 at right defensive end...inactive Week 2 at Denver while recovering from knee and ankle injuries suffered in season opener against Dallas...saw action off bench Weeks 3-4...moved back into starting lineup against Pittsburgh on Monday Night Football Oct. 10 and responded with seven tackles, including one for loss...racked up career-high two sacks in 27-14 win at Oakland Oct. 16...helped hold Philadelphia to seasonlow 24 yards rushing Oct. 23, just one week after holding Oakland to 39 rushing vards...counted tackle for loss among three stops in 31-26 win over New York Jets Nov. 6...combined with Randall Godfrey for one-vard tackle for loss against Washington Nov. 27...helped hold Oakland to 81 rushing yards in ESPN Sunday Night Football game Dec. 4 with 24 yards coming on final play of game...shared two seven-yard sacks with Shawne Merriman in 26-17 win at Indianapolis Dec. 18...sacks came on first play of first and third drives of game, both leading to punts after three-and-outs...inactive for Dec. 31 season finale against Denver with thigh injury. **2004:** Tackle for loss among three stops versus Tennessee Oct. 3...first-career sack at Atlanta Oct. 17...career-high seven tackles, including one for loss, at Carolina Oct. 24...four tackles, including one for loss, against New Orleans Nov. 7...tallied tackle for loss at Indianapolis Dec. 26.

**COLLEGE:** Second-team All-Pac-10 as junior...honorable mention as sophomore...recipient of Joe Schaffeld Trophy as Ducks' top defensive lineman after sophomore and junior seasons...finished career with 146 tackles and 11.5 sacks...honorable mention academic all-conference as freshman in 2001...red-shirted in 2000...played at Oregon from 2000-03... majored in psychology.

**PERSONAL:** Born in Dnepropetrovsk, Ukraine... first-team all-league at St. Ignatius High School in San Francisco, California...second-team all-metro by San Francisco Examiner and honorable mention all-area by San Jose Mercury News...scored touchdown on 17-yard interception return in California-Texas All-Star Game.

Team	G-S	TackAsst.	Total	Sacks-Yds.	IntYds.	Long	TD	Def.	Fumbles ForRec.
San Diego	16-16	24-15	39	1-5	0-0	Ō	0	2	0-0
San Diego	14-12	18-11	29	3-11	0-0	0	0	0	0-0
San Diego	13-13	23-27	50	1.5-9.5	0-0	0	0	1	0-1
San Diego	16-16	32-37	69	3.5-10.5	1-0	0	0	3	3-0
Totals	59-57	97-90	187	9.0-36	1-0	0	0	6	3-1
Postseason	5-5	8-12	20	0.5-4	0-0	0	0	0	0-0
	San Diego San Diego San Diego San Diego <b>Totals</b>	San Diego     16-16       San Diego     14-12       San Diego     13-13       San Diego     16-16       Totals     59-57	San Diego     16-16     24-15       San Diego     14-12     18-11       San Diego     13-13     23-27       San Diego     16-16     32-37       Totals     59-57     97-90	San Diego         16-16         24-15         39           San Diego         14-12         18-11         29           San Diego         13-13         23-27         50           San Diego         16-16         32-37         69           Totals         59-57         97-90         187	San Diego         16-16         24-15         39         1-5           San Diego         14-12         18-11         29         3-11           San Diego         13-13         23-27         50         1.5-9.5           San Diego         16-16         32-37         69         3.5-10.5           Totals         59-57         97-90         187         9.0-36	San Diego         16-16         24-15         39         1-5         0-0           San Diego         14-12         18-11         29         3-11         0-0           San Diego         13-13         23-27         50         1.5-9.5         0-0           San Diego         16-16         32-37         69         3.5-10.5         1-0           Totals         59-57         97-90         187         9.0-36         1-0	San Diego         16-16         24-15         39         1-5         0-0         0           San Diego         14-12         18-11         29         3-11         0-0         0           San Diego         13-13         23-27         50         1.5-9.5         0-0         0           San Diego         16-16         32-37         69         3.5-10.5         1-0         0           Totals         59-57         97-90         187         9.0-36         1-0         0	San Diego         16-16         24-15         39         1-5         0-0         0         0           San Diego         14-12         18-11         29         3-11         0-0         0         0           San Diego         13-13         23-27         50         1.5-9.5         0-0         0         0           San Diego         16-16         32-37         69         3.5-10.5         1-0         0         0           Totals         59-57         97-90         187         9.0-36         1-0         0         0	San Diego     16-16     24-15     39     1-5     0-0     0     0     2       San Diego     14-12     18-11     29     3-11     0-0     0     0     0       San Diego     13-13     23-27     50     1.5-9.5     0-0     0     0     1       San Diego     16-16     32-37     69     3.5-10.5     1-0     0     0     3       Totals     59-57     97-90     187     9.0-36     1-0     0     0     6

#### Single-game Highs

Tackles — 10, at Tennessee, Dec. 9, 2007 Sacks — 2, at Oakland, Oct. 16, 2005 Interceptions — 1, at Oakland, Dec. 30, 2007

#### Postseason Single-game Highs

Tackles — 7, at New England, Jan. 20, 2008 Sacks — 0.5, at New England, Jan. 20, 2008

## **Additional Statistics**

Tackles for Loss — 2004, 4; 2005, 3; 2006, 2; 2007, 2.

### **Additional Postseason Statistics**

Tackles for Loss -2007, 1.



# KASSIM OSGOOD

Wide Receiver 6-5, 220 6th NFL Season 6th with Chargers San Diego State Free Agent - '03 North Salinas HS Salinas, Calif.



Kassim Osgood continues to make the most of his opportunities. Despite catching only two passes last season, he can call himself something that few others can: a two-time NFL Pro Bowler. That's because the six-year veteran out of San Diego State has fashioned himself into one of the NFL's top special teams players.

Osgood recorded 14 special teams tackles last season, second most among Chargers, though his impact in the kicking game can hardly be measured by the box score. Osgood is so good at his trade that he routinely commands a double or triple team when covering kickoffs or punts. It's the ultimate show of respect.

If it weren't for an unfortunate injury late in the 2005 season, Osgood would likely be a three-time Pro Bowler. Late in his third pro season, Kassim was the team's leading special teams tackler and a player thought by many to be headed to his first all-star game until a freak injury in a game against Oakland turned out to be a season-ending torn pectoral muscle. Osgood was still recognized by his teammates as the squad's Special Teams Player of the Year and shortly after the season ended, the team rewarded him with a new four-year contract that will run through 2009.

Off the field, Osgood has taken full advantage of the platform that football has afforded him. He is jokingly referred to by his teammates as "The Mayor of



numerous contacts in the business and nonprofit commu-

nities. Kassim oversees the Team K.O. Athletes for Education Foundation. He hosts an annual golf tournament at the Del Mar Country Club; a Battle of the Chefs event to raise money and awareness for the foundation, and several holiday parties for children and their families. In 2006, the San Diego Police Historic Association honored Kassim with its Jose Cota Man of the Year Award for community service. In April, Osgood was one of 12 NFL players selected by CBS's James Brown and the NFL Players Association to receive a JB Award for his contributions to the community.

As part of his commitment to local youth through Team K.O., Osgood donates 50 tickets to each Chargers home game for San Diego City School students to sit in the Chargers Community Corner. The students are selected by a committee of teachers based on outstanding academics and citizenship.

Another passion of Osgood's is acting. For most of his life, Osgood has been involved in acting but he really became hooked after taking a class while a student at Cal Poly-San Luis Obispo. He landed a role as an



extra in the movie "We Were Soldiers" and has appeared in several television w was southes commercials. Last year, Osgood earned a coveted Screen Actors Guild card, as well as one from the American Film, TV and Radio Association, after earning the required amount

of screen credits. In May 2006, he appeared in the season finale of the CBS drama, "Jericho" and made



appearances on the MTV shows "Road Rules: Viewers Revenge" and "Short Circutz." He is also scheduled to

appear in the HBO series "Entourage."

Boxing and basketball are among Kassim's hobbies. He is friends with former UFC Champion, Chuck



"The Iceman" Liddell, and has attended several UFC bouts. Kassim also boxes at the Reves Gym in Chula Vista and practices Capoeira,

which is a Brazilian form of martial arts. He does both to stay in shape and prepare his body for the physical toll of professional football. He also plays basketball in the Aztec Recreation Center at San Diego State.

TRANSACTION HISTORY: Signed with Chargers as undrafted rookie, May 2, 2003...signed four-year contract with Chargers, Jan. 27, 2006.



2007: Named All-NFL and All-AFC as special teams player by Pro Football Weekly and Professional Football Writers of America... selected to AFC Pro Bowl squad as special teamer... named Chargers Special Teams Player of Year...huge role in team's kicking game Sept. 16 at New England on NBC's Sunday Night Fooball, leading Bolts with three special teams tackles...also made big play by stripping Ellis Hobbs from behind on kickoff return after Bolts had scored touchdown early in fourth quarter to cut New England's lead to

# Kassim Osgood, continued

31-14...just one week earlier, Hobbs tied NFL record with 108-yard kickoff return against the New York Jets...turned in outstanding performance on special teams Oct. 28 vs. Houston tying Brandon Siler for team high with three stops in kicking game...all three stops were made inside 20-yard line...made two huge special teams plays in Dec. 9 game at Tennessee... early in fourth quarter, downed punt at one-vard line...following three-and-out, Bolts drove for TD to cut deficit to 17-10...then when game went to overtime, correctly called heads on coin toss to give San Diego ball...when Bolts had to punt after first series of OT, he and Antonio Cromartie teamed to down ball at Titans' two-vard line...after defense registered another three-and-out, Chargers offense drove for game-winning score...saw action on special teams and at wide receiver for AFC in Pro Bowl. 2006:

PRO BOWL

Named to 2007 AFC Pro Bowl squad as special teams player...All-AFC selection by Pro Football Weekly and Professional Football Writers of America...Chargers Special Teams

**Player of Year**...saw action Weeks 1-16, primarily on special teams...logged two ST tackles Week 5 at San Francisco...teamed with Antonio Cromartie to down punt at two-yard line in second quarter of Dec. 3 game at Buffalo...afterward, defense forced threeand-out and offense scored TD before end of half to take 17-0 lead to locker room...came up with big special teams play in Week 13 win over Denver...early in first quarter, raced down field on punt and caught Mike Scifres' 39-yard punt on fly at six-yard line...after Bolts' defense forced three-and-out and backed Broncos up to four. Bolts took ensuing possession and drove 44 yards for touchdown and 7-0 lead...made outstanding special teams play to down second-guarter punt at six-yard line in Dec. 17 win over Kansas City...racked up team-leading four special teams tackles, highest total of season, in AFC Divisional Playoff game vs. New England... made great play in third quarter to keep punt from rolling into end zone, allowing David Binn to down it at two-yard line. 2005: Chargers Special Teams Player of Year... **Chargers Alumni Player of Week** after tying Hanik Milligan for team lead with two special teams tackles in season opener vs. Dallas...logged two special teams stops at New England Oct. 2...had one catch for six yards and first down on third-and-four play in second guarter against Pittsburgh on Monday Night Football Oct. 10...racked up team-high three special teams tackles at Oakland Oct. 16...paced team with careerhigh four special teams tackles in 28-20 win over Kansas City Oct. 30...among stops versus Chiefs, tackled Dante Hall for three-yard loss on punt return late in fourth quarter... two stops on special teams in 48-10 win over Buffalo Nov. 20...suffered torn pectoral muscle Dec. 4 against Oakland on first-guarter kickoff...placed on "Reserve-Injured" list Dec. 7. 2004: Led team's wide receivers with 20.5 yards per catch average...third on squad with 13 tackles on special

teams...saw extensive action at Atlanta Oct. 17 after Reche Caldwell was injured and set season high with three catches...first touchdown of season on 12-vard catch and run against New Orleans Nov. 7...broke several tackles and delivered highlight-reel stiff-arm to cornerback Mike McKenzie on way to end zone...turned in two biggest plays of season in 34-31 win at Kansas City Nov. 28...on opening kickoff of second half, Osgood ran down Chiefs returner Dante Hall from behind as Hall appeared headed toward end zone and 92-yard touchdown return...Osgood's pursuit caused Hall to fumble ball while changing hands to avoid him and Jerrell Pippens recovered ball to keep score 17-14...in fourth quarter with Chargers facing second-and-22 from their own 19-yard line while trailing 31-24, Osgood caught career-long 65yard pass from Brees...four plays later, Antonio Gates caught his second touchdown pass and Chargers tied game, 31-31 ...Osgood finished Chiefs' game with season-high 92 yards receiving...caught 19-yard touchdown pass late in second quarter against Tampa Bay Dec. 19...caught eight-yard pass on thirdand-five on third play of same drive to keep chains moving and enable touchdown...started for injured Keenan McCardell Weeks 14-15...started against Kansas City Jan. 2...28-yard catch in second guarter against Chiefs set up touchdown two plays later to give Chargers 10-3 lead...led team with season-high three special teams tackles against Kansas City. 2003: Tied for third on squad with nine special teams tackles...career day at Pittsburgh Dec. 21 with 102 yards, four catches and season-long 57-yard touchdown catch...first-career 100-yard game against Steelers... first-career touchdown on 19-yard pass from Doug



2008 Pro Bowl

Photo: Mike Nowak

Flutie in fourth quarter at Denver Nov. 16...caught first-career pass, good for 18 yards on Chargers' lone touchdown drive against Baltimore Sept. 21.

**COLLEGE:** First-team All-Mountain West Conference in 2002...ranked second in nation with 108 catches and fourth in nation with average of 119.4 yards per game for total of 1,552 yards...he and teammate J.R. Tolver (Dallas Cowboys) combined to set NCAA records for receiving yards in season by teammates with 3,337 yards and catches with 236...Division I-AA

All-America at Cal Poly-San Luis Obispo...led nation in receiving yards as sophomore while ranking second in receiving yards per game and sixth in catches per game...set NCAA I-AA record with 376 yards receiving against Northern lowa...played at San Diego State from 2001-02 and Cal Poly from 1999-2000... earned sociology degree.

**PERSONAL:** Born in Boston, Massachusetts...lettered in football, basketball and track at North Salinas High School in Salinas. California.

			Receiving				Rushing			
Year	Team	G-S	NoYds.	Avg.	Long	TD	NoYds.	Avg.	Long	TD
2003	San Diego	16-2	13-278	21.4	57t	2	0-0	0.0	0	0
2004	San Diego	16-7	15-308	20.5	65	2	0-0	0.0	0	0
2005	San Diego	12-3	2-21	10.5	15	0	1-4	4.0	4	0
2006	San Diego	16-0	0-0	0.0	0	0	0-0	0.0	0	0
2007	San Diego	16-0	2-23	11.5	15	0	0-0	0.0	0	0
	Totals	76-12	32-630	19.7	65	4	1-4	4.0	4	0
	Postseason	5-0	0-0	0.0	0	0	0-0	0.0	0	0

#### Single-game Highs

Receptions — 4, at Pittsburgh, Dec. 21, 2003 Receiving Yards — 102, at Pittsburgh, Dec. 21, 2003 Receiving Long — 65, at Kansas City, Nov. 28, 2004 Receiving TDs — 1, four times, Last: vs. Tampa Bay, Dec. 12, 2004 Receiving Long TD — 57t. at Pittsburgh. Dec. 21, 2003

#### **Additional Statistics**

Special Teams Tackles — **2003**, 9; **2004**, 13; **2005**, 19; **2006**, 9; **2007**, 14; **Total**, 64. Special Teams Forced Fumbles — **2005**, 1; **2007**, 1; **Total**, 2. Special Teams Fumble Recoveries — **2007**, 1.


#### **Additional Postseason Statistics**

Special Teams Tackles — 2006, 4; 2007, 2; Total, 6.

# 100-Yard Receiving Games (1)

 Date
 Team
 W-L
 No.-Yds.
 Avg.
 Long
 TD

 Dec. 21, 2003
 at Pittsburgh
 L
 4-102
 25.5
 57t
 1



# SHAUN PHILLIPS Linebacker Purdue 6-3, 262 Draft 4 - '04 5th NFL Season Willingboro HS 5th with Chargers Willingboro, N.J.

In four professional seasons, including two as a starter, Shaun Phillips has established his own identity as an elite pass rusher. Phillips finished the 2007 season with 8.5 sacks to run his career total to 31. His athleticism and explosive first step make it difficult for opposing linemen to get their hands on the 6-3, 262-pound linebacker.

This season, Shaun will donate \$1,000 to the After-School All-Stars for every sack that he records. After-School All-Stars is a sports program for inner city youth.



Phillips prides himself on being a complete player and his 2007 highlight reel would attest to that. While he thrives on getting to the quarterback, Shaun is adept at stopping the run. He also has a keen eye for the football and last season recorded the first two interceptions of his career. Both picks came after Phillips got in the quarterback's face and tipped the ball to himself. His first interception came against Peyton Manning and proved to be a crucial play in Chargers' nationally televised Nov. 11 win over the Colts. His second was against Detroit's Jon Kitna on a play in which after securing the ball, he raced 18 yards



for his first career touchdown.

During his first two years in the NFL, Phillips thrived on special teams and had an impact as a situational pass rusher. Then prior to the 2006 season, he was thrust into the starting lineup after Steve Foley was lost for the season. Phillips excelled in his new starting role and racked up a career-high 11.5 sacks, earning himself a nod as a second-alternate to the AFC Pro Bowl squad. The Chargers rewarded Phillips for his outstanding play with a new six-year contract in February 2007.

Phillips and teammate Shawne Merriman have proven to be a potent combination. In 2006, they became the first pair of Bolts to record at least 11 sacks in the same season since Leslie O'Neal and Chris Mims did it in 1994. The Chargers and Baltimore Ravens were the only teams in the league to feature two players that recorded at least 11 sacks that season. Phillips and Merriman led the Chargers to 61 sacks in 2006, one shy of the team record and among all NFL linebackers, Merriman and Phillips ranked 1-2 in sacks.

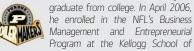
Shaun enjoys bowling, basketball, movies and traveling. He has a unique celebration following each of his sacks, rolling an imaginary bowling ball toward a set of pins. He does so as a tribute to his grandmother, Jackie, who used to be a professional bowler. As far as travels, his favorite cities to visit are New York, Miami and Las Vegas. Shaun also spends as much time as he can at home with his son, Jaylen. He understands the importance of spending time with Jaylen after having grown up in a single-parent home and being raised by

**TRANSACTION HISTORY:** Fourth-round draft pick (98) by Chargers, April 25, 2004... signed three-year contract, July 22, 2004...re-signed to six-year contract with Chargers, Feb. 20, 2007.

2007: Named to USA Today's All-Joe Team...delivered crushing sack and six-yard loss on Bears quarterback Rex Grossman on first defensive play of season...led team with 1.5 sacks and added tackle for loss at Lambeau Field in Week 3 game vs. Packers...shared five-yard sack with Igor Olshansky in third guarter on 2nd-and-7 play that helped force punt...turned in big series during late fourth guarter drive, sacking Brett Favre for one-yard loss at Chargers' five-yard line on second down and then helping to stall drive that would end on downs two plays later at Bolts' one-vard line with pass breakup at line of scrimmage on fourth down...collected 12-yard sack and forced fumble late in first guarter of Sept. 30 game vs. Kansas City...racked up two sacks and led team with 11 stops Week 6 vs. Oakland...late in second quarter as Oakland was on doorstep of scoring potential touchdown to tie game at 14-14, sacked Daunte Culpepper for four-yard loss while forcing fumble at same time...loose ball was recovered by Jamal Williams and Chargers held on to 14-7 lead at half...recorded second sack of game for 10-yard loss

his mother, Sherri. Shaun resides in San Diego and used to share a home with teammate Luis Castillo. When Phillips earned a new contract last February, he purchased his own home, but he and Castillo remain close friends.

Phillips earned a degree in management from Purdue. He is the first member of his family to



Management at Northwestern University in Evanston, Illinois. The four-day program focused on developing and selling a brand and evaluating franchise opportunities. He attended the program with Castillo, who is a Northwestern grad.

Shaun is one among many Chargers who are active in the community. Last December, he and teammate Quentin Jammer hosted a group of foster students from the San Pasqual Academy to a Christmas Dinner at Peohe's Restaurant in Coronado. The Academy is a first-of-its-kind residential education campus designed specifically for foster teens. And each June, Shaun returns to his hometown of Willingboro, New Jersey to co-host a youth football camp with fellow NFL stars and Willingboro natives Wali Lundy of the Houston Texans and Kareem McKenzie of the New York Giants.

This past Spring, Shaun tried his hand at acting, making a guest appearance on the CW Network's TV show, "The Game." In the past, he has also appeared on ABC's hit show, "The Bachelor," and El Entertainment Television's "The Girls Next Door."

early in fourth guarter...Oct. 28 vs. Houston, brought end to Texans opening drive of game after they had driven to San Diego's 42 in 11 plays with pass breakup at line of scrimmage on third-and-three play...after punt. Chargers drove 80 yards in four plays for touchdown and 7-0 lead...later in first guarter though, Phillips would injure groin...he returned briefly in second quarter but left game for good shortly thereafter...tipped first-quarter pass to self for interception and 18-yard return that helped set up field goal in 23-21 win over Indianapolis Nov. 11...double-digit tackles (10) Nov. 18 at Jacksonville...shared fourth-quarter sack of Kyle Boller with Ryon Bingham and had tackle for loss among six stops vs. Baltimore Nov. 25...had 1.5 sacks in fourth guarter during 24-10 win at K.C. Dec. 2...had eightvard sack and forced fumble, which was recovered by Shawne Merriman, on first play of fourth quarter and later shared eight-yard sack with Jyles Tucker...also in fourth guarter had huge pass breakup on third-and-10 play to force K.C. punt...on ensuing possession, Bolts drove 80 yards in six plays for touchdown to extend lead to 24-10...scored first-ever NFL touchdown on 18-yard interception return Dec. 16 vs. Detroit...broke up pass in midair and tipped to self...play gave Bolts 27-0 lead in game they would eventually win 51-14...collected seven-yard sack on

second-down play against Denver Dec. 24 to help force second-quarter three-and-out...outstanding allaround performance in AFC Wild Card Playoffs Jan. 6 vs. Tennessee, racking up 11 tackles, including one for loss, and fumble recovery...on first series of game. pressured Vince Young into incomplete pass on third down play which forced field goal try after Titans had driven to Chargers' 12-yard line...then second-quarter fumble recovery after massive open-field hit by Shawne Merriman at Chargers' 11-vard line prevented potential Titans score in game they already led, 3-0...made even bigger play to prevent another potential score late in game...on first play of fourth quarter, tackled LenDale White for three-yard loss after Titans had driven to Chargers' 17-yard line...after two incomplete passes, Titans attempted field goal from 38 yards that barely missed wide left, helped in part to Phillips' tackle for loss...after miss, Bolts drove for game-clinching touchdown that gave them 17-6 lead...tackled Kenton Keith for two-vard tackle for loss in first guarter of AFC Divisional Playoff game at Indianapolis...two plays later Colts fumbled at end of third-and-10 pass play and Bolts recovered to set up first touchdown of game to tie contest at 7-7...very late in game, helped seal win for Bolts by breaking up pass on third-and-goal play from Chargers' sevenyard line during potential game-winning TD drive for Colts...shared one-yard tackle for loss with Marlon McCree in first guarter of AFC Championship Game at New England. 2006: Second-alternate for AFC Pro Bowl squad... selected to USA Today's All-Joe

**Team**...started Weeks 1-6, inactive Weeks 7-8 with

AFC Playoff game...delivered in big way with 2.0 sacks, five tackles and pair of passes defensed in Sept. 11 season opener at Oakland...teamed with Luis Castillo to sack Aaron Brooks for three-yard loss on third-and-nine play in second quarter...on ensuing drive, Bolts kicked field goal for 13-0 lead...later in second guarter, teamed with Donnie Edwards for seven-vard sack of Brooks...in fourth quarter, sacked Andrew Walter for five-yard loss on third-and-15 play to force Raiders punt...had solid all-around game Week 3 at Baltimore with seven stops, three-vard sack, forced fumble and fumble recovery...collected five-yard sack and forced fumble against Steve McNair on second-and-13 play in second guarter... ball was recovered by Ravens' Jonathan Ogden and only netted three-yard sack for Phillips...in fourth quarter recovered fumble after Donnie Edwards was stripped while returning interception...had perhaps biggest game of his life on NBC's Sunday Night Football against Pittsburgh Oct. 8. finishing game with sack, three tackles for loss and quarterback pressure which led to interception that helped seal victory... had three-yard tackle for loss and sack for no yards on second and third down during opening series of game to force punt...biggest stop may have been when he and Igor Olshansky teamed to stop Najeh Davenport for one-vard loss on a third-and-one play in second guarter...it was his second tackle for loss on that drive and forced Steelers to kick 39-yard field goal after they had begun to move ball at will and appeared headed toward end zone for 14-0 lead...instead, they only went up 10-0 and Chargers scored touchdown on their next possession to trim



Shaun celebrates each of his sacks, including this one against the Raiders, with an imaginary roll of a bowling ball. It's a tribue to his grandmother, Jackie, who is a former professional bowler. Photo: Mike Nowak



lead to 10-7...following that drive, Steelers only scored three points rest of night...in fourth guarter with Chargers up 20-13, pressured Ben Roethlisberger into throwing errant pass which was intercepted by Marlon McCree...Bolts offense drove and kicked field goal with 1:05 left in fourth guarter to take 10 point lead and seal victory...recorded fifth and sixth sacks of season Oct. 15 at San Francisco... first sack of game came on third-and-four play with the Bolts up 21-10 in second quarter, sacking Alex Smith for eight-yard loss while forcing fumble at same time...Niners recovered and punted, but San Diego tacked on touchdown on next drive to take 28-10 lead...later in guarter on first play after safety had enabled S.F. to get back within nine points, Phillips tipped Smith pass at line of scrimmage that was then intercepted by Luis Castillo...nine plays later. Bolts tacked on their fifth touchdown of half to go up 35-19...Phillips closed out his day with five-yard sack during San Francisco's final offensive possession of game...left Kansas City game Oct. 22 with calf injury in second quarter and did not return...inactive Weeks 7-8 due to calf injury...turned in outstanding individual defensive effort against Cincinnati in Chargers' 49-41 win Nov. 12...in first game back after sitting out last two with calf injury, made biggest play of game early in fourth guarter when he sacked Carson Palmer and at same time stole ball from him for turnover on Bengals' first play after Chargers had scored touchdown to get within 38-35...on very next play after turnover, LT scored touchdown on nineyard run and Bolts took lead for first time, 42-38, helping erase 21-point first-half deficit...also finished game with two tackles for loss, tied with Carlos Polk for team high...in second quarter, his three-yard tackle for loss against Rudi Johnson turned second-andfour into third-and-seven...after incomplete pass. Bengals attempted and missed 51-yard field goal try while leading 21-0...Chargers then scored their first touchdown of game on ensuing possession to cut Cincinnati's lead to 21-7...in middle of fourth quarter, Phillips and Margues Harris teamed to stop Chris Perry for another three-yard loss on shovel pass on third-and-six play...it ended Cincinnati drive and forced another field goal that prevented Bengals from re-taking lead late in game, holding score at 42-41...Bolts then drove and scored on their next possession to help seal victory...came up with game-clinching sack in Chargers' 35-27 win at Denver Nov. 19...after Chargers scored to go up 35-27, Broncos got ball back with 1:14 to play...aided by couple of passes and two penalties, Broncos moved to Chargers' 32-yard line with 24 seconds left, but on first-and-five play, Phillips put victory on ice when he sacked Jake Plummer for 14-yard loss and stripped ball from Denver OB...Broncos recovered fumble but as they scrambled to line of scrimmage, time ran out on clock...racked up 1.5 sacks to take over team lead with 9.5 in 21-14 win over Oakland Nov. 26...tallied 3.5 total sacks in two games against Raiders...sacked Aaron Brooks for five-yard loss late in second guar-

ter...then had hand, literally, in one of biggest plays of game...with Oakland up 14-7 and driving early in fourth quarter, he and Rvon Bingham combined to sack Brooks for five-yard loss...then two plays later, with Raiders facing third-and-15 at San Diego's 25yard line, tipped pass at line of scrimmage that was intercepted by Quentin Jammer and returned 35 yards to Raiders' 48...eight plays later, LT threw 19yard TD pass to Antonio Gates and Bolts tied game at 14-14...tallied sack and tackle for loss among six-stop effort at Buffalo Dec. 3...combined with Jamal Williams to stop Willis McGahee for two-yard loss on second play of game and collected two-yard sack midway through second quarter...collected six-yard sack and pair of passes defensed in Dec. 17 win over K.C....sacked Trent Green for six-yard loss on firstdown play in second quarter and then broke up pass on second down to help force punt... Chargers Alumni Player of Week after Dec. 31 regular-season finale vs. Arizona...sacked Tom Brady for seven-yard loss and forced fumble on third-and-13 play in third quarter of divisional playoff game against New England, however Patriots recovered ball to retain possession. 2005: Ranked second on squad with seven sacks and tied for third with 15 tackles on special teams...recorded 10-yard sack on third-down play against Cowboys...unfortunately Chargers were flagged for roughing passer on play and Dallas drive continued and ended with touchdown...inactive Week 3 due to calf strain...returned to action and had career-high three special teams tackles and forced fumble at New England Oct. 2... in fourth guarter of 31-17 game, pressured Tom Brady on key third-down play to force punt situation...Chargers scored field goal on ensuing possession to increase their lead to 34-17...tallied sack against Pittsburgh in Monday Night Football game Oct. 10...six-yard sack on thirddown play at end of third guarter forced punt in game Steelers led 14-13...on ensuing drive. Bolts kicked field goal to take 16-14 lead for first lead of game... started for injured Steve Foley and credited with tackle for loss among two stops and fumble recovery against Kansas City Oct. 30...recovered fumble after Shawne Merriman sack and forced fumble in third quarter of Chiefs' game... Chargers Alumni Player of Week after returning to hometown and responding with huge effort against New York Jets in 31-26 win Nov. 6...tallied two sacks and five tackles, including one for loss, against New York...tallied first sack for eight-yard loss on third down play in third quarter...on ensuing drive. Bolts scored touchdown to take 28-13 lead...added second sack for another eight yards early in fourth quarter...also had special teams tackle...outstanding all-around effort in Buffalo game Nov. 20 with sack, tackle for loss and forced fumble...four-vard tackle for loss on third-and-six play forced Bills punt...on ensuing drive Bolts scored touchdown for 21-3 lead...added six-yard sack and forced fumble in fourth quarter...sack for no yards on third-down play late in fourth quarter of 17-17 game at Washington Nov. 27 resulted in punt on following



play...sack occurred on series following Chargers' game-tying touchdown and Bolts went on to win 23-17 in overtime...tied Hanik Milligan for team lead with three special teams tackles at Indianapolis Dec. 18...paced squad with three special teams tackles at Kansas City Dec. 24...ended first-quarter series in Dec. 31 season finale with 11-yard sack and forced fumble on third down play against Jake Plummer...Broncos recovered fumble but were forced to punt on following play. 2004: Tied for second on squad with four sacks...was second-most sacks among rookie linebackers...had key fourth-quarter sack on thirddown play in season opener at Houston...12-yard sack on third-down play against Tennessee halted 11-play drive that had advanced as far as Chargers' 43-vard line...Bolts kicked field goal on ensuing drive to take 24-7 lead over Titans...finished Tennessee game with season-high two tackles on special teams...racked up eight-yard sack and season-high four tackles at Carolina Oct. 24...recovered fumble to close out Oct. 31 win over Oakland...tied team and season high with two special teams tackles at Oakland Nov. 21...recorded highlight-reel interception after tipping pass at line of scrimmage and making fingertip catch late in second quarter against Denver Dec. 5...Chargers scored field goal on ensuing possession on last play of half to turn 14-7 lead into 17-7 advantage over Broncos...one of two passes defensed by Shaun in game...recovered fumble after Steve Foley sack and forced fumble with 3:10 remaining in fourth guarter against Tampa Bay Dec. 12...four plays later, Chargers kicked 40-yard field goal to stretch lead to 31-21 in game eventually won 31-24...recorded three-yard sack on last play of first half at Cleveland Dec. 19...shared nine-yard sack on third- down play in second quarter of Wild Card Playoff game against New York Jan. 8.

**COLLEGE:** Finished career as Purdue's all-time leader with 33.5 career sacks...also left campus with thirdmost tackles for loss (60.5) among 231 total tackles and added nine forced fumbles...started 49 straight games for Boilermakers...second-team All-America by Associated Press, Sports Illustrated, College Football News and NFL Draft Report as senior...Big Ten Defensive Player of Year by College Football News... unanimous first-team all-conference...honorable mention all-conference as frosh, sophomore and iunior...Big Ten leader with 14.5 sacks and 23 tackles for loss in 2003...earned back-to-back Big Ten Player of Week honors during senior campaign...caught two career touchdown passes as tight end, including one against Notre Dame in '03...Most Valuable Lineman in 2002 Sun Bowl win over Washington...recipient of Newcomer Award in 2000...redshirted in 1999... played at Purdue from 1999-2003...holds degree in restaurant, hotel and institutional management.

**PERSONAL:** Born in Philadelphia, Pennsylvania... all-state, All-South Jersey and all-city at Willingboro High School in Willingboro, New Jersey...selected to play in Governor's Bowl New Jersey-New York All-Star Game...lettered in basketball and track.

Year	Team	G-S	TackAsst.	Total	Sacks-Yds.	IntYds.	Long	TD	Pass Def.	Fumbles ForRec.
2004	San Diego	16-0	14-4	18	4-23	1-0	0	0	3	0-2
2005	San Diego	15-3	18-2	20	7-49	0-0	0	0	2	3-1
2006	San Diego	14-14	48-15	63	11.5-67.5	0-0	0	0	8	4-2
2007	San Diego	15-15	62-25	87	8.5-56.5	2-36	18t	1	5	3-0
	Totals	60-32	142-46	188	31.0-196	3-36	18t	1	18	10-5
	Postseason	5-4	18-10	28	1.5-8.5	0-0	0	0	1	1-1

#### Single-game Highs

Tackles — 11, vs. Oakland, Oct. 14, 2007
Sacks — 2, four times, Last: vs. Oakland, Oct. 14, 2007
Interceptions — 1, three times, Last: vs. Detroit, Dec. 16, 2007
Interception Return Yards — 18, vs. Detroit, Dec. 16, 2007
Interception Return Lonq — 18t, vs. Detroit, Dec. 16, 2007

### Postseason Single-game Highs

Tackles -11, vs. Tennessee, Jan. 6, 2008 Sacks -1, vs. New England, Jan. 14, 2007

#### Additional Statistics

Tackles for Loss — **2005**, 3; **2006**, 6; **2007**, 2. Special Teams Tackles — **2004**, 9; **2005**, 15; **Total**, 24.

#### **Additional Postseason Statistics**

Tackles for Loss — **2007**, 3. Special Teams Tackles — **2004**, 1.



# Shaun Phillips, continued

2007 G	2007 Game-By-Game Defensive Statistics					2006 G	2006 Game-By-Game Defensive Statistics						
Date	Opponent	Sacks	Yards	TFL	FF	Date	Opponent	Sacks	Yards	TFL	FF		
09/09	Chicago*	1	6	0	0	09/11	at Oakland*	2	10	0	0		
09/16	at New England*	0	0	0	0	09/17	Tennessee*	0	0	0	0		
09/23	at Green Bay*	1.5	3.5	1	0	10/01	at Baltimore*	1	3	0	1		
09/30	Kansas City*	1	12	0	1	10/08	Pittsburgh*	1	0	3	0		
10/07	at Denver*	0	0	0	0	10/15	at San Francisco*	2	14	0	1		
10/14	Oakland*	2	14	0	1	10/22	at Kansas City*	0	0	0	0		
10/28	Houston*	0	0	0	0	10/29	St. Louis	0	0	0	0		
11/04	at Minnesota		nactive			11/05	Cleveland	0	0	0	0		
11/11	Indianapolis*	0	0	0	0	11/12	at Cincinnati*	1	11	2	1		
11/18	at Jacksonville*	0	0	0	0	11/19	at Denver*	1	14	0	1		
11/25	Baltimore*	0.5	5	1	0	11/26	Oakland*	1.5	7.5	0	0		
12/02	at Kansas City*	1.5	9	0	1	12/03	at Buffalo*	1	2	1	0		
12/09	at Tennessee*	0	0	0	0	12/10	Denver*	0	0	0	0		
12/16	Detroit*	0	0	0	0	12/17	Kansas City*	1	6	0	0		
12/24	Denver*	1	7	0	0	12/24	at Seattle*	0	0	0	0		
12/30	at Oakland*					12/31	Arizona*	0	0	0	0		
	Totals	8.5	56.5	2	3		Totals	11.5	67.5	6	4		
01/06	Tennessee*+	0	0	1	0	01/14	New England*+	1	4	0	1		
01/13	at Indianapolis+	0	0	1	0								
01/20	at New England*+	0	0	1	0								
	Totals	0	0	3	0								

Date				Opponent	W-L	Score	То
Sun.	Oct.	12.	1975	L.A. Rams	L	10-13	V
Sun.	Nov.	30.	1975	at Denver	L	10-13	L
Sun.	Dec.	5.	1976	San Francisco	W	13-7	V
Sun.	Nov.	12,	1978	Kansas City	W	29-23	L
Sun.	Sept.	14,	1980	Oakland	W	30-24	L
Thur.	Nov.	20,	1980	at Miami	W	27-24	V
Sun.	Oct.	25,	1981	at Chicago	L	17-20	L
Sat.	Jan.	2,	1982	at Miami*	W	41-38	V
Sun.	Sept.	25,	1983	Cleveland	L	24-30	L
Sun.	Nov.	18,	1984	Miami	W	34-28	V
Sun.	Nov.	10,	1985	L.A. Raiders	W	40-34	V
Sun.	Nov.	17,	1985	at Denver	L	24-30	V
Thur.	Nov.	20,	1986	L.A. Raiders	L	31-37	Į
Sun.	Nov.	1,	1987	Cleveland	W	27-24	L
Sun.	Nov.	25,	1990	Seattle	L	10-13	V
Sun.	Oct.	20,	1991	Cleveland	L	24-30	V
Sun.	Dec.	8,	1991	at Kansas City	L	17-20	L
Mon.	Oct.	9,	1995	at Kansas City	L	23-29	L
Sun.	Nov.	21,	1999	Chicago	L	20-23	L
Sun.	Oct.	15,	2000	at Buffalo	L	24-27	L
Sun.	Nov.	27,	2005	at Washington	W	23-17	V
Sun.	Oct.	14,	2001	at New England	L	26-29	V
Sun.	Dec.	2,	2001	at Seattle	L	10-13	L
Sun.	Oct.	20,	2002	at Oakland	W	27-21	V
Sun.	Nov.	17,	2002	San Francisco	W	20-17	V
Sun.	Dec.	1,	2002	Denver	W	30-27	l
Sun.	Dec.	29,	2002	Seattle	L	28-31	L
Sun.	Sept.	28,	2003	at Oakland	L	31-34	V
Sun.	Dec.	26,	2004	at Indianapolis	L	31-34	l
Sat.	Jan.	8,	2005	N.Y. Jets^	L	17-20	V
Sun.	Dec.	9,	2007	at Tennessee	W	23-17	V

2005 Game-By-Game Defensive Statistics					2004 G	2004 Game-By-Game Defensive Statistics						
Date	Opponent	Sacks	Yards	TFL	FF	Date	Opponent	Sacks	Yards	TFL	FF	
09/11	Dallas	1	10	0	0	09/12	at Houston	1	0	0	0	
09/18	at Denver	0	0	0	0	09/19	New York Jets	0	0	0	0	
09/25	New York Giants	I	nactive			09/26	at Denver	0	0	0	0	
10/02	at New England	0	0	0	1	10/03	Tennessee	1	12	0	0	
10/10	Pittsburgh	1	6	0	0	10/10	Jacksonville	0	0	0	0	
10/16	at Oakland	0	0	0	0	10/17	at Atlanta	0	0	0	0	
10/23	at Philadelphia	0	0	0	0	10/24	at Carolina	1	8	0	0	
10/30	Kansas City*	0	0	1	0	10/31	Oakland	0	0	0	0	
11/06	at New York Jets*	2	16	1	0	11/07	New Orleans	0	0	0	0	
11/20	Buffalo*	1	6	1	1	11/21	at Oakland	0	0	0	0	
11/27	at Washington	1	0	0	0	11/28	at Kansas City	0	0	0	0	
12/04	Oakland	0	0	0	0	12/05	Denver	0	0	0	0	
12/11	Miami	0	0	0	0	12/12	Tampa Bay	0	0	0	0	
12/18	at Indianapolis	0	0	0	0	12/19	at Cleveland	1	3	0	0	
12/24	at Kansas City	0	0	0	0	12/26	at Indianapolis	0	0	0	0	
12/31	Denver	1	11	0	1	01/02	Kansas City	0	0	0	0	
	Totals	7	49	3	3		Totals	4	23	0	0	
						01/08	New York Jets+	0.5	4.5	0	0	



# ANDREW PINNOCK

**Fullback** 5-10, 250 6th NFL Season 6th with Chargers South Carolina Draft 7 - '03 Bloomfield HS Bloomfield. Conn.

Andrew Pinnock's time is now.

For the first five years of his NFL career, Pinnock contributed on special teams and patiently waited his turn while learning from Lorenzo Neal, one of the game's top fullbacks. When Neal went down with a leg injury in December, Pinnock became the Bolts' starting fullback and impressed the coaching staff with his performance. He started the final three games of the regular season and two of the Chargers' three playoff contests.

Pinnock played so well that the Chargers decided to hand him the kevs this offseason.

The Chargers have long held Pinnock in high regard. In February 2006, he signed a new five-year contract to remain with the team through 2010. With his financial future secure, he purchased a new home for he and his family in his hometown of Bloomfield. Connecticut.

While this past offseason should have been one

of the most enjoyable of his career considering his new role, it turned out to be a difficult one for Pinnock. He had surgery on his right knee immediately after the 2007 Playoffs and spent the last several months undergoing intense rehab in hopes of getting back on the field in time for the start of the 2008 season. Pinnock is confident that he won't let his teammates down.

When he's not playing football, Pinnock enjoys spending time with his children, Andrell and Dior. His hobbies include collecting trading cards and

plaving basketball. His trading card collection features more than 5.000 pieces. He began collecting in the seventh grade and his collection includes baseball, football and basketball cards. His most prized

cards are those of Nolan Rvan. Michael Jordan. Shaquille O'Neal and LeBron James.

TRANSACTION HISTORY: Seventh-round pick (229) by San Diego, April 27, 2003... signed with Chargers, June 19, 2003...re-signed to five-year contract with Chargers, Feb. 15, 2006.

2007: Threw key block to spring Darren Sproles loose for 89-yard touchdown return on opening kickoff of Nov. 11 game vs. Indianapolis...also had two-yard tackle for loss on Indy punt return late in second guarter...ensuing drive would conclude with Colts missing 42-yard field goal on final play of half as Chargers maintained 23-7 lead...started for Lorenzo Neal (leg) Dec. 16 against Detroit and was lead blocker for 274 yard rushing day, second-highest rushing performance in team history. 2006: Inactive Weeks 1-10, 14-16 and for divisional playoff game...played Weeks 11-13 while Michael Turner recovered from hamstring injury. 2005: inactive Weeks 1-2, 4 & 9...had lone carry of season Nov. 20 against Buffalo... took opening kickoff of second half 24 yards and out

# TM.

# Andrew Pinnock, continued

to 45-yard line against Oakland Raiders on Dec. 4. **2004:** Inactive Weeks 1-9 and 15...suspended Weeks 10-13...roster-exempt Week 14...saw first significant playing time of career, rushing for 26 yards and adding 26 yards receiving against Kansas City Jan. 2...inactive for Wild Card Playoff game. **2003:** Played every game on special teams... saw action at fullback against Baltimore Sept. 21 and Cleveland Oct. 19...had two special teams stops against Browns and Miami Oct. 27.

**COLLEGE:** Led Gamecocks in rushing as junior... finished career with 422 carries for 1,852 yards and 27 touchdowns...played at South Carolina from 1999-2002...majored in African-American studies.

**PERSONAL:** Born in Hartford, Connecticut...prepped at Bloomfield High School...named Mr. Football in Connecticut in 1998...selected to play in state's high school all-star game...all-state and all-district selection following senior year.

			Rusiiiig				Receiving			
Year	Team	G-S	NoYds.	Avg.	Long	TD	NoYds.	Avg.	Long	TD
2003	San Diego	16-0	0-0	0.0	Ō	0	0-0	0.0	Ō	0
2004	San Diego	1-0	9-26	2.9	11	0	3-26	8.7	14	0
2005	San Diego	12-0	1-4	4.0	4	0	0-0	0.0	0	0
2006	San Diego	3-0	4-25	6.3	15	0	0-0	0.0	0	0
2007	San Diego	10-3	4-1	0.3	5	0	1-5	5.0	5	0
	Totals	42-3	18-56	3.1	15	0	4-31	7.8	14	0
	Postseason	3-2	0-0	0.0	0	0	0-0	0.0	0	0

Duching

Year	NoYds.	Avg.	Long	TD
2003	2-50	25.0	41	0
2005	1-24	24.0	24	0
Totals	3-74	24.7	41	0

### Single-game Highs

Rushing Attempts — 9, vs. Kansas City, Jan. 2, 2005 Rushing Yards — 26, vs. Kansas City, Jan. 2, 2005 Rushing Long — 15, vs. Denver, Dec. 10, 2006 Receptions — 3, vs. Kansas City, Jan. 2, 2005 Receiving Yards — 26, vs. Kansas City, Jan. 2, 2005 Receiving Long — 14, vs. Kansas City, Jan. 2, 2005

Kickoff Returns

# Additional Statistics

Special Teams Tackles — 2003, 5; 2005, 3; 2007, 3; Total, 11.



# CARLOS POLK Linebacker Nebraska 6-2, 262 Draft 4 - '01 8th NFL Season Guilford HS 8th with Chargers Rockford, Ill.

Carlos Polk was having another strong season in 2007 when misfortune struck again for a guy who just can't catch a break. In a Week 11 win over the Baltimore Ravens, Polk injured his shoulder while doing what he does best: making a special teams tackle. At the time, he was the Bolts' leader in special teams tackles with 12, but the injury ended his season and Polk finished the 2007 campaign on "Reserved-Injured" for the third time in four seasons.

Polk is healthy and once again ready to make a run at it in 2008. Prior to last season's injury, his play over the span of a two-year period was as inspirational as any player in the NFL. After missing the entire 2005 season and all but one game of the 2004 season due to Achilles and shoulder injuries, Polk played in all 16 games in 2006 and saw the most significant action of

his career on both defense and special teams. Playing on a one-year contract, Polk set career highs with 32 tackles and two sacks on defense to go along with 19 stops on the specialty units. His special teams tackle total was second on the team to Clinton Hart's 22. When it was all said and done, his teammates recognized this Herculean effort by selecting Carlos as the team's recipient of the Ed Block Courage Award.

Last fall, he started two games at inside linebacker in place of an injured Matt Wilhelm and was his usual self in the kicking game. In a Week 5 win at Denver, Polk laid a huge hit on Broncos return man Brian Clark that forced a fumble. Teammate Brandon Siler scooped up the loose ball and ran to the end zone to give the Bolts an early 14-0 lead in a game that allowed the Chargers to snap a three-game losing



streak. At the end of the season, Polk's teammates voted him and Philip Rivers as co-recipients of the team's Most Inspirational Player Award.

Polk considers his father, John Moore, his biggest influence. A construction worker by trade, Moore commuted to and from Chicago for work, leaving the house at 4 a.m. and often times returning home after

9 p.m. It is from his father that Polk inherited his tireless work ethic and family values.

Carlos and his father enjoy working on classic cars. Carlos' first car was a Pontiac Firebird that he and his dad spent weekends restoring before Carlos was old enough to drive. Over the years, the two have also restored a 1947 Ford Coupe and a 1949 Plymouth.

**TRANSACTION HISTORY:** Fourth-round pick (112) by Chargers, April 22, 2001...signed with Chargers, June 20, 2001...re-signed with Chargers, April 23, 2004...re-signed with Chargers, March 17, 2005... signed one-year contract with Chargers, Jan. 30, 2006...signed new two-year contract with Chargers, March 22, 2007.

2007: Shared team's Most Inspirational Player Award with Philip Rivers...paced team with two special teams tackles in Week 1 win vs. Chicago... started Week 3 game against Green Bay Packers at Lambeau Field and Week 4 game against Kansas City at inside linebacker for injured Matt Wilhelm...finished Packers game with five tackles, but made even bigger impact in kicking game with three stops on special teams, tying Antonio Cromartie for team high...led team with 11 tackles in Week 4 against Kansas City and for second-consecutive week, broke up pass on first defensive play of game...named Special Teams Player of Week by Sports Illustrated.com's Peter King and earned Game Ball from Head Coach Norv Turner after delivering huge special teams tackle and forced fumble that resulted in touchdown midway through first guarter of Chargers' 41-3 win at Denver, Oct. 7...on kickoff after Chargers had scored touchdown to take 7-0 lead, Polk belted Broncos return man Brian Clark, forcing fumble on hit...after ball bounced in and out of hands of Michael Turner, rookie linebacker Brandon Siler plucked it out of mid-air and returned it 23 yards for touchdown and 14-0 lead for Chargers...it was Polk's first-career special teams forced fumble...combined with Margues Harris to record four-yard tackle for loss on botched fake punt Week 6 vs. Oakland...forced fumble by Minnesota's Chester Taylor at Chargers' three-yard line Nov. 4 which was recovered by Marlon McCree to prevent touchdown...collected four-yard sack and led team with two special teams tackles Nov. 11 on NBC Sunday Night Football game vs. Indianapolis...placed on "Reserve-Injured" Nov. 21 with left shoulder injury sustained in Nov. 18 game at Jacksonville. 2006: Recipient of Ed Block Courage Award for displaying commitment to principles of courage and sportsmanship while serving as inspiration inside locker room...came back after missing most of last two seasons with injury and played Weeks 1-16 and in AFC playoffs, primarily on special teams... racked up career-high four special teams stops to lead team in Sept. 11 season opener at Oakland... racked up thencareer-high five tackles as reserve linebacker against Tennessee Week 2...spelled injured Shaun Phillips

Week 6 at Kansas City, collecting three tackles...started first career game in place of Phillips Oct. 29 vs. St. Louis...tied for team high with two special teams tackles against Cleveland Nov. 5...started Nov. 12 at Cincinnati, collecting sack and tackle for loss among five stops...also tied team-high with two stops on special teams...dropped Bengals quarterback Carson Palmer for four-yard loss in second guarter...started Week 10 on Sunday Night Football at Denver and led linebacking corps with two QB pressures...also started Week 11 vs. Oakland and racked up season-high six tackles...collected one-yard sack against Trent Green late in second guarter and paced squad with two stops on special teams Dec. 17 vs. Kansas City...also made very good special teams play against Chiefs, downing Mike Scifres punt at four-yard line in first guarter...led team with three special teams stops at Seattle Dec. 24 and with two against Arizona Dec. 31. 2005: Spent entire season on "Reserve-Injured" list while recovering from torn Achilles' tendon. 2004: Inactive Week 1 with shoulder injury...returned to action Sept. 19 against New York Jets and had special teams tackle...placed on "Reserve-Injured" list Sept. 22 due to shoulder injury. 2003: Chargers Co-Special Teams Player of Year...tied for team lead with 16 special teams tackles...tackle for loss among two stops against Denver Sept. 14...season-high three special teams stops at Jacksonville Oct. 5...lone tackle for loss against Kansas City Nov. 30. 2002: Chargers Special Teams Player of Year...led squad with 13 stops on specialty units...recorded first-career safety after blocking Scott Player punt out of end zone at Arizona Sept. 22...was first-career blocked kick... inactive for San Francisco game Nov. 17 with ankle injury...season-high three special teams tackles at Buffalo Dec. 15. 2001: Limited to action in six games due to shoulder injury...placed on "Reserve-Injured" list Nov. 14.

**COLLEGE:** First-team All-America by Associated Press, American Football Coaches Association and College Football News...first team All-Big 12 as junior...Big 12 Commissioner's Academic Honor Roll as sophomore...played at Nebraska from 1996-2000 ...holds degree in sociology.

**PERSONAL:** Born Feb. 22, 1977 in Memphis, Tennessee...*USA Today* All-America at Guilford High School in Rockford, Illinois... all-state and all-conference pick...Northern Illinois Conference-9 Defensive Player of Year...lettered in basketball...has son DeVonn and daughter Deja.

Continued next page



Team	G-S	TackAsst.	Total	Sacks-Yds.	IntYds.	Long	TD	Pass Def.	Fumbles ForRec.
San Diego	6-0	0-0	0	0-0	0-0	Õ	0	0	0-0
San Diego	15-0	3-1	4	1-7	0-0	0	0	0	0-0
San Diego	16-0	5-1	6	0-0	0-0	0	0	0	0-0
San Diego	1-0	0-0	0	0-0	0-0	0	0	0	0-0
San Diego	0-0	Reserve-Inju	red (Achill	les)					
San Diego	16-4	25-7	32	2-5	0-0	0	0	0	0-0
San Diego	10-2	14-11	25	1-4	0-0	0	0	1	1-0
Totals	64-6	47-20	67	4-16	0-0	0	0	1	1-0
Postseason	1-0	1-0	1	0-0	0-0	0	0	1	0-0
	San Diego San Diego San Diego San Diego San Diego San Diego San Diego Totals	San Diego         6-0           San Diego         15-0           San Diego         16-0           San Diego         1-0           San Diego         0-0           San Diego         16-4           San Diego         10-2           Totals         64-6	San Diego         6-0         0-0           San Diego         15-0         3-1           San Diego         16-0         5-1           San Diego         1-0         0-0           San Diego         0-0         Reserve-Inju           San Diego         16-4         25-7           San Diego         10-2         14-11           Totals         64-6         47-20	San Diego         6-0         0-0         0           San Diego         15-0         3-1         4           San Diego         16-0         5-1         6           San Diego         1-0         0-0         0           San Diego         0-0         Reserve-Injured (Achill San Diego         16-4         25-7         32           San Diego         10-2         14-11         25         7           Totals         64-6         47-20         67	San Diego         6-0         0-0         0         0-0           San Diego         15-0         3-1         4         1-7           San Diego         16-0         5-1         6         0-0           San Diego         1-0         0-0         0         0-0           San Diego         0-0         Reserve-Injured (Achilles)         San Diego         16-4         25-7         32         2-5           San Diego         10-2         14-11         25         1-4           Totals         64-6         47-20         67         4-16	San Diego         6-0         0-0         0         0-0         0-0           San Diego         15-0         3-1         4         1-7         0-0           San Diego         16-0         5-1         6         0-0         0-0           San Diego         1-0         0-0         0         0-0         0-0           San Diego         0-0         Reserve-Injured (Actilles)         San Diego         16-4         25-7         32         2-5         0-0           San Diego         10-2         14-11         25         1-4         0-0           Totals         64-6         47-20         67         4-16         0-0	San Diego         6-0         0-0         0         0-0         0-0         0           San Diego         15-0         3-1         4         1-7         0-0         0           San Diego         16-0         5-1         6         0-0         0-0         0           San Diego         1-0         0-0         0         0-0         0-0         0           San Diego         16-4         25-7         32         2-5         0-0         0           San Diego         10-2         14-11         25         1-4         0-0         0           Totals         64-6         47-20         67         4-16         0-0         0	San Diego         6-0         0-0         0         0-0         0-0         0         0           San Diego         15-0         3-1         4         1-7         0-0         0         0           San Diego         16-0         5-1         6         0-0         0-0         0         0           San Diego         1-0         0-0         0         0-0         0-0         0         0           San Diego         0-0         Reserve-Injured (Achilles)         2-5         0-0         0         0           San Diego         16-4         25-7         32         2-5         0-0         0         0           San Diego         10-2         14-11         25         1-4         0-0         0         0           Totals         64-6         47-20         67         4-16         0-0         0         0	Team         G-S         TackAsst. Dotal         Sacks-Yds.         IntYds.         Long         TD         Def.           San Diego         6-0         0-0         0         0-0         0-0         0

# Single-game Highs

Tackles — 11, vs. Kansas City, Sept. 30, 2007

Sacks — 1, four times, Last: vs. Indianapolis, Nov. 11, 2007

#### **Additional Statistics**

Tackles for Loss — 2006, 1.

Special Teams Tackles — **2001**, 4; **2002**, 13; **2003**, 16; **2004**, 1; **2006**, 19; **2007**, 12; **Total,** 65.

Special Teams Forced Fumbles — 2007, 1.



# **PHILIP RIVERS**

Quarterback 6-5, 228 5th NFL Season 5th with Chargers North Carolina State Trade (NY Giants)-'04 Athens HS Athens, Ala. 17

Combine

There are two things that Chargers quarterback Philip Rivers has proven in his first two years as an NFL starter. One, he's a winner. Two, he's as tough as they come.

Since he became the Bolts' starting signal caller prior to the 2006 season, Rivers' 25 regular-season wins are tied with Indianapolis' Peyton Manning for the second-most in the NFL, behind only 28 by New England's Tom Brady. Rivers has posted an impressive 25-7 record as a starter, including an astounding mark of 15-1 at home. He led the Chargers to the playoffs in each of his two seasons at the helm, and in 2007 his stellar play in January helped the Bolts pick up their first postseason victories in 13 seasons as they advanced all the way to the AFC Championship Game.

Rivers' toughness, both mental and physical, was on full display in the postseason and the final weeks of the regular season last fall. In a Dec. 9 victory over Tennessee, Rivers had to leave the game after spraining his knee. He returned in the second half and led the Chargers to a come-from-behind victory in overtime. Rivers continued to play and he fought through the final month of the season in severe pain.

Another knee injury in the Bolts' Divisional Playoff game also sent him to the sideline, but Rivers refused to let it end his season. He had an arthroscopic procedure done on the Monday following the Chargers' playoff victory in Indianapolis. His status for the AFC Championship Game was in the balance throughout the entire week leading up to the game, but Rivers toughed it out and played the entire game. After the

loss in New England it was revealed that Rivers had played the AFC Championship Game with a torn ACL in his right knee. He suffered the injury while throwing a touchdown pass in the third quarter of the win over the Colts and gutted it out to play in the most important game of his young career a week later. He's spent the last few months aggressively rehabbing the knee and is confident he'll be ready to go when the Bolts open the 2008 season.

Rivers' commitment to the game and his leadership skills endeared him to teammates and the organization. They love his confidence and fiery attitude on the field. Before last season's playoffs began, the Chargers picked up the option on the final two years of his rookie contract to ensure the quarterback will be in lightning bolts through at least the 2009 season. When asked about the move, Chargers General Manager A.J. Smith simply said, "You know how I feel about Philip Rivers." His words spoke volumes about his appreciation for the player and leader that Rivers has become.

In 2007, Rivers was sensational down the stretch when the Chargers needed him the most. During the Chargers' eight-game winning streak that led to the AFC Championship Game (including Wild Card and Divisional Playoff games), he completed 133 of 214 passes (62.1%) for 1,656 yards with 14 TDs and only five INTs for a rating of 98.2, nearly 16 points higher than his cumulative season rating (82.4).

Rivers has always been a winner. Since his junior season at Athens High School in 1998, his first as a





starting QB, Rivers has never had a losing record. He went 11-2 (1998) and 10-3 (1999) at Athens; 8-4 (2000), 7-5 (2001), 11-3 (2002) and

8-5 (2003) at North Carolina State, and with the Chargers he's posted seasons of 14-2 (2006) and 11-5 (2007). Rivers' collegiate totals at N.C. State

included a 3-1 mark in bowl games. He was a five-time MVP in bowl games, including the 2004 Senior Bowl.

Rivers patiently waited his turn through his first two seasons before finally getting his chance to play in 2006. When his turn came, Rivers lived up to expectations. He led the Chargers to a franchise-record 14 wins and earned a nod for the 2007 Pro Bowl. In spite of being in just his first season as a starter, Rivers played with the confidence and poise of a seasoned veteran. He completed nearly 62 percent of his passes, threw more than twice as many touchdowns as he did interceptions and posted a first-year passer rating that ranked right up there with some of the league's greats. Only one other starting QB, St. Louis' Marc Bulger, threw more TD passes and fewer interceptions in 2006.

The Chargers closed out the 2006 season by winning their last 10 games and finished the regular season undefeated at home for the first time in team history. Rivers helped the Bolts score a team-record 492 points, including a stretch during the season in which the Chargers capped off 19 consecutive scoring drives with touchdowns. The stretch set a new team record and was the fifth-longest in NFL history. In just two seasons as a starter, Rivers already ranks fifth in team history in touchdown passes (44), passing yards (6,688) and completions (578).

Rivers and his family now make their year-round home in San Diego. However, they frequently return to Decatur. Alabama, the city in which he grew up and worked as a water boy when his dad, Steve, was the head coach at Decatur High School. In February 2007 while Philip was back in Alabama to visit his folks, he picked up the local paper one day and read a Q&A with Lawrence County High School student Will Inman. One of the guestions posed to Inman was about a famous person he'd like to meet. His answer was Rivers. After reading the story, Philip was so impressed that he decided to surprise the young man and he showed up unannounced on campus a couple of days later. It was a total surprise to all of the students on campus. Rivers spent time visiting with Inman and many of the school's student athletes.

**TRANSACTION HISTORY:** Drafted in first-round (4) by New York Giants, April 24, 2004...traded to Chargers for Eli Manning, third-round choice in 2004, and first and fifth-round choices in 2005, April 24, 2004... signed six-year contract, Aug. 24, 2004.

During another trip home this spring, Rivers took part in the grand opening of D1 Sports Training and



Therapy, a new training and rehabilitation center in Huntsville, Alabama that he co-owns with University of Tennessee Assistant Athletic Director Condredge

Holloway. Holloway is well-known in the south as the first black quarterback in SEC history. D1 is a specialized facility that provides its clients with training at a level expected by athletes in NCAA Division I sports. While in Alabama, Rivers regularly visited the D1 facility to rehab his own knee.

Philip and his father have always been close. Steve was the best man in Philip's wedding and he wears number 17 because it was the same number his dad wore in high school. In college, North Carolina State retired that number before Philip's final home game. Nearly every day after practice, Rivers calls home to speak with his family. Most of his conversations with his dad include a rehash of certain plays the Chargers ran that day.

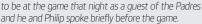
Perhaps because of the special bond Philip shares with his dad, he has always had a special admiration



for coaches. One of his favorites is former Texas Tech University basketball coach Bob Knight. During Philip's junior season in 2002, the Wolfpack traveled to Lubbock, Texas to face the Red Raiders in an early

season football game. While talking to reporters in the week leading up to the game, Rivers mentioned that he wanted to do two things that week, beat Texas Tech and meet Coach Knight. When Knight caught wind of the story, he made a special trip to greet Rivers and his teammates when they arrived in town for the game. The two spoke and Coach Knight gave Philip a Texas Tech basketball sweater that Rivers still wears to work. Rivers also won the game, leading the Wolfpack to a thrilling 51-48 overtime win over the Red Raiders.

Coincidentally, Rivers and Coach Knight had a chance to reunite in April 2007 when Philip was invited to throw out the first pitch before a San Diego Padres game at Petco Park. Coach Knight happened



Rivers and his wife, Tiffany, were married after Philip's freshman season at N.C. State. They met as kids in Alabama and now live in Poway with their three daughters, Halle, Caroline and Grace, and son, Philip "Gunner," who was born in February. Both Philips spell their names with one "I" after the biblical apostle, Philip.

**2007:** Shared team's Most Inspirational Player Award with Carlos Polk...recorded first 300-yard game of season with 306 yards and three TDs Week 3 at Lambeau Field...completed 75 percent of his passes (27 of 36) with touchdown passes to Vincent Jackson (27 yards), Buster Davis (9 yards) and



LaDainian Tomlinson (21 yards)...completed first 15 passes of game to tie Dan Fouts' team record for consecutive completions...16th pass was incompletion intentionally thrown away out of back of end zone...finished first half 16 of 17 for 159 yards and two touchdowns (144.9 rating)...helped rally Bolts from 17-7 deficit to take 21-17 in second half, lead but late fourth-quarter interception by Nick Barnett after Packers had taken 24-21 lead then led to touchdown two plays later that helped Packers seal victory...named AFC Offensive Player of Week and FedEx Air NFL Player of Week after posting careerbest 151.4 passer rating Week 5 at Denver...Rivers was efficient, completing 13 of his 18 pass attempts (.722) for 270 yards with two touchdowns and no interceptions...also helped beat Broncos with his legs, scoring San Diego's first touchdown of game on twoyard run on naked bootleg, his first career rushing touchdown...three was magic number for Rivers in Broncos game...scored his rushing touchdown on third-and-one play...was four of five passing for 74 yards on third downs...and in third quarter, was perfect eight of eight passing for 160 yards and two touchdowns, en route to recording perfect passer rating of 158.3 in quarter...during third quarter second-and-33 play, hooked up with Vincent Jackson for 45 yards on perfectly executed seam route...Oct. 28 against Houston, threw first-quarter touchdown pass to Antonio Gates covering 49 yards for his first touchdown pass of season at Qualcomm Stadium and his first in home game since Dec. 31, 2006 vs. Arizona...finished afternoon completing seven of 11 for 130 yards with three touchdowns and no interceptions for passer rating of 143.9...touchdown passes covered 49 and 31 yards to Gates and 14 yards to Chris Chambers...at halftime, Rivers had completed six of eight for 128 yards and three TDs for 156.2 passer rating...posted second 300-yard game of season with 309 yards at Jacksonville Nov. 18...surpassed 300-yard mark with fourth-quarter 24-yard touchdown pass to Antonio Gates...matched career high with three TD passes Nov. 25 against Baltimore...threw strikes of 35 and 25 yards to Antonio Gates and five yards to Chris Chambers...received Game Ball in locker room from Head Coach Norv Turner following Ravens game...threw 38-yard touchdown pass to Vincent Jackson in second guarter of Kansas City game Dec. 2...threw two fourthquarter touchdown passes Dec. 9 at Tennessee to engineer 14-point fourth-quarter comeback while leading Bolts to overtime victory...first touchdown pass covered seven yards to Tomlinson midway through fourth quarter and second to Gates (two yards) tied and sent game to overtime as he scored with nine seconds remaining in fourth quarter...gametying touchdown pass was 14th play of 80-yard drive...completed 19-yard pass to Chambers on fourth-and-five play during game-tying TD drive and two plays later hit Chambers again for 28-yard gain...also on drive completed nine-yard pass to Tomlinson on third-and-five play...2-for-2 on gamewinning TD drive in overtime, hitting Gates for 11 vards on third-and-four play and Vincent Jackson for 12 yards to set up Tomlinson's winning TD run...engineered comeback after having to leave game for most of third quarter with knee injury, but returned to open third guarter...lone touchdown pass Dec. 16 vs. Detroit covered one vard to Brandon Manumaleuna...passed for 189 yards against Denver Dec. 24 on ESPN Monday Night Football to raise his season total past 3,000 yards (3,017) for second 3,000-yard season in two years as starter...threw 14-yard touchdown pass to Chris Chambers on opening series of third guarter...came out of game following Chambers TD pass...threw touchdown passes of seven yards to Tomlinson and 19 yards to Chambers in 30-17 win at Oakland Dec. 30...opened game 4-of-4 for 33 yards and score on opening TD drive...went 5-for-6 for 71 yards on Chambers TD drive with lone incompletion being pass to Gates overturned by replay challenge...earned Game Ball in Locker Room from **Turner** after passing for 292 yards in AFC Wild Card Playoff win over Tennessee Jan. 6...25-yard touchdown pass to Vincent Jackson in third guarter capped 78-yard drive to give Chargers' first lead of game...went 4-of-4 for 55 yards and TD on drive and finished guarter 9-of-10 for 137 yards and touchdown (152.1 rating) to turn 6-0 deficit into 10-6 lead...opened third quarter with field goal drive, completing 19 yard pass to Chris Chambers on third-andsix play and 34-yarder to Jackson on third-and-nine play...during early fourth guarter drive that helped ice victory, completed nine-yard pass to Brandon Manumaleuna on third-and-six play and 39-varder to Chambers on third-and-10 play...completed 19 of 30 for 292 yards with one touchdown and one intercep-



In 2007, the San Diego Padres invited Rivers to throw out the ceremonial first pitch before a game against the San Francisco Giants. Photo: San Diego Padres

TM

tion for 92.6 passer rating vs. Titans...second-quarter interception ended string of 104 pass attempts without throwing one...started Jan. 13 Divisional Playoff win at Indianapolis but did not finish game, leaving contest on last play of third quarter after injuring knee while throwing screen pass to Darren Sproles that turned into 56-yard touchdown catch and run to put Bolts up 21-17...forced to give way to Billy Volek after completing 14 of 19 for 264 yards with three touchdowns in three quarters of work...still set career playoff highs for TD passes (three), completion percentage (.737) and passer rating (133.2)...besides TD to Sproles, threw second quarter touchdown to Vincent Jackson (14 yards) and 30-yarder to Chris Chambers on first drive of third quarter...made several big third down throws during Colts game...completed touchdown pass to Jackson on third-and-eight play. while during same drive, completed nine-yarder to Jackson on third-and-five play and 18-yarder to Chambers on third-and-eight...he also got Chargers out of huge hole on third-down play late in third quarter, hitting Chambers again, this time for 22 yards on third-and-14 play that kept drive alive and led to Sproles' TD on screen...turned in one of most heroic performances in NFL Playoff history, starting and playing entire AFC Championship Game Jan. 20 at New England with torn ACL in right knee...passed for 211 yards, but was unable to get Bolts into end

PRO BOWL

zone as Patriots won, 21-12. 2006: Selected to play in 2007 Pro Bowl...recipient of Rodney Culver Memorial Award as Chargers Offensive Player of Year in voting

by teammates...led NFL in fourth quarter passer rating (116.6), going 58 of 88 for 798 yards with seven TDs and one INT...NFL's second-highest-rated passer in second half of games (99.3), going 123 or 203 for



Rivers was featured on the cover of ESPN Magazine in December 2006. Photo: ESPN Magazine

1,616 yards with 12 scores and three picks...made his first career start Sept. 11 at Oakland and earned first career victory in 27-0 win...completed 73 percent of passes (8 of 11) and finished game with 133.0 passer rating...threw four-vard touchdown pass to Antonio Gates for 20-0 lead in fourth guarter...two plays before Gates' touchdown, completed game-long 38vard pass to Eric Parker on third-and-seven play while being hit by Warren Sapp right as he released ball...since 1995, was second-highest completion percentage and third-highest passer rating for NFL guarterback making first career start in season opener.... Chargers Alumni Player of Week after 40-7 win over Tennessee Sept. 17...threw 12-yard touchdown pass to Vincent Jackson on third-and-eight play in fourth quarter...completed 71 percent of passes against Titans, going 25 of 35...during first-guarter touchdown drive that gave Bolts 10-0 lead, Rivers completed 25-yard pass to Eric Parker on third-andnine play and later in drive set up touchdown with two-yard leap over pile on fourth-and-one play from six-vard line...threw 31-vard touchdown pass to Malcom Floyd in first quarter at Baltimore Oct. 1...featured on Sports Illustrated's "Who's Hot" list after leading Bolts to 23-13 win over defending Super Bowl Champion Steelers Oct. 8...threw nine-yard touchdown pass to Malcom Floyd on third-and-two play to erase 10-0 deficit in second guarter and 22yard touchdown pass to Antonio Gates in third quarter to give Bolts lead at 17-13...during Floyd touchdown drive, completed 10-yard pass to Keenan McCardell on third-and-five play and 22-yard pass to Gates on third-and-11 play...during Gates touchdown drive, completed 16 and 25-vard passes to Eric Parker on successive third-and-seven plays...helped seal victory over Steelers with 15-yard run on third-andnine play late in fourth quarter as drive ended with field goal that gave Chargers 23-13 lead in final minutes of game...finished Steelers game with careerhigh 37 pass attempts...AFC Offensive Player of Week and FedEx Air NFL Player of Week after recording first-career 300-yard game with 334 yards and pair of touchdowns at San Francisco Oct. 15...completed 29-of-39 without any interceptions for passer rating of 116.8...had stretch of 13 straight completions in first half, equaling third-longest stretch in team history... during completion streak, racked up 195 yards through air and two scores, including 57yard catch-and-run by Antonio Gates and 33-yard bomb to end zone to Vincent Jackson...completed 14 of his first 15 passes of game, with lone incompletion being intentionally thrown away...led four scoring drives in game during which he did not throw single incompletion, including three touchdown drives and one field goal drive...was even better on third downs against S.F., completing 9-of-10 for 142 yards and touchdown...he converted 7-of-10 for first downs and added two first downs rushing on third-and-one plays...after throwing interception that led to touchdown and losing fumble that led to another in the



first half, Rivers bounced back in second half and completed 8-of-12 for 104 yards and two touchdowns (133.3 second-half passer rating) Oct. 22 at Kansas City...rallied squad from a 20-6 halftime deficit with touchdown passes of one yard to Gates on third-and-goal from one in third guarter and 37 yards to Tomlinson on fourth-and-three early in fourth quarter...posted third game this season with passer rating over 100 in Oct. 29 win over St. Louis...was efficient 15-of-23 for 206 yards and touchdown for rating of 108.2...helped Bolts jump out to 14-7 lead in first half by completing 10-of-14 for 121 yards and 97.6 rating...of his four incompletions in first half, one was intentional throwaway...hit on his first four passes of game for 70 yards, including 3-of-3 for 54 yards during gameopening touchdown drive...sensational on third downs against Rams, completing 6-of-9 for 101 yards and a touchdown (141.1 rating)...threw lone touchdown pass, good for 25 yards to LT on thirdand-eight play in fourth quarter, to give Bolts 38-17 lead to seal victory...did not throw touchdown pass for first time of season in 32-25 win over Cleveland Nov. 5...NBC Football Night in America's Player of Day and SportsIllustrated.com Offensive Player of Week after passing for 337 yards and three touchdowns as he helped lead Chargers to improbable 49-41 comefrom behind victory over Cincinnati Bengals at Paul Brown Stadium on Nov. 12...helped Chargers overcome first-half deficits of 21-0 and 28-7 as Bolts scored team-record 42 points in second half...threw all three of his touchdown passes in second half, including throws of 46 yards to Malcom Floyd and 9 and 5 yards to Brandon Manumaleuna...completed 19-of-25 for 291 yards and three scores after Bolts fell behind 21-0 and three of incompletions were intentional throwaways...completed passes to eight different receivers...led drives of 59, 69, 46, 80, 40, nine and 72 yards during comeback and team scored touchdowns on all six possessions inside 20-yard line...his last touchdown drive of game was possibly his most impressive as he engineered 12-play, 72drive that ate up 5:19 on clock as Chargers held slight 42-41 lead and he capped it with five-yard touchdown pass to Manumaleuna on third-and-goal to stretch Bolts' lead to 49-41...completed 4-of-7 for

52 yards on that drive, including 12-yard pass to Malcom Floyd on third-and-nine, 27-yard pass to Antonio Gates on third-and-eight, and touchdown pass on third down...finished Cincinnati game with passer rating of 124.4, second-highest of season (Oakland, 133.9)...went 9-or-11 for 113 yards and touchdown on third-down plays against Bengals, including 8-of-8 for 93 yards and touchdown (154.7 rating) in second half...seven of those eight second-half third-down passes went for first downs...was second 300-yard game of season...did not throw any interceptions in 36 pass attempts against Cincinnati, extending streak to three straight games (15 guarters) and 122 consecutive passes without throwing interception, longest active streak in NFL...completed 73 percent of his passes (19-of-26) in 35-27 come-from-behind win in Denver Nov. 19...led Chargers from 17-point deficit (24-7) becoming first ever QB to lead team from at least 17 point deficit in consecutive weeks...showed a lot of resiliency against Broncos, battling back after throwing interception that was returned 31 yards for touchdown to give Denver 24-7 lead...on very next series after INT, led seven-play, 60-yard touchdown drive during which he completed all four of his pass attempts for 54 yards...completed comeback by throwing 51-yard touchdown pass to Tomlinson on third-and-three play and then gave Chargers lead when he completed 4 of 4 for 37 yards, including five-yard touchdown pass to Vincent Jackson...completed 11 of 13 for 148 yards and two touchdowns on three scoring drives after interception...early in game, Chargers jumped out to 7-0 lead on 99-yard drive in which Rivers completed 5-of-5 for 59 yards...was Bolts' longest drive since Nov. 25, 2001...Rivers fourth pass of game was intercepted by Broncos Nick Ferguson, ending streak of 125 consecutive passes thrown without interception...at time, was longest active streak in NFL...was first interception since Oct. 22 game at Kansas City...led Chargers on three touchdown drives against Oakland Nov. 26, marking 19-straight scoring drives that ended in touchdowns to set new team record...previous mark was 17 in 1981...threw 11-yard touchdown pass to Gates in Dec. 3 win at Buffalo...engineered seasonlong 8:06 drive late in fourth guarter to seal victory as team traveled 80 yards in 13 plays for touchdown

# **AFC WEST SUPERIORITY**

In two seasons as the Chargers' starting quarterback, Rivers has led the team to 10 wins and just two losses in AFC West games (.833 winning %). His cumulative passer rating against AFC West opponents is 80.8. Below is a look at how Rivers has fared against all three of the Chargers' AFC West opponents.

Opponent	AttComp.	Pct.	<u>Yards</u>	<u>TD</u>	INT	Rating	W-L Record
Denver	92-64	.696	960	7	2	119.8	4-0
Kansas City	129-64	.496	731	3	6	55.4	2-2
Oakland	86-49	.570	532	3	2	77.3	4-0
Totals	307-177	.577	2,223	13	10	8.08	10-2



and 24-14 lead over Bills...completed 4-of-4 for 47 yards on drive...racked up season-high 136.0 passer rating against Denver Dec. 10 after completing 15of-23 for 279 yards with two touchdowns and no interceptions...posted a perfect passer rating of 158.3 in first half after going 11-of-13 for 180 yards and two touchdowns...after throwing incompletion on second pass attempt of game, he proceeded to complete his next eight passes for 133 yards and touchdown...threw 12-yard TD pass to Gates in first quarter and seven yarder to Gates in second guarter...Rivers didn't have many completions in Dec. 24 game at Seattle (10-of-30), but he made them count...lone completion in first half was good for nine-yard touchdown to Vincent Jackson...late in fourth quarter, he delivered picture-perfect 37-yard game-winning touchdown pass to Jackson with 29 seconds left...closed out season by completing career-high 79.2 percent (19-of-24) vs. Arizona Dec. 31...posted 117.2 passer rating against Cardinals. fourth-highest of season and second-highest at home...Rivers was at his best during two secondquarter touchdown drives when he went 9-for-10 for 135 yards and two scores for perfect 158.3 passer rating...threw TD passes of 33 yards to Antonio Gates and 14 yards to Vincent Jackson...despite playing with foot sprain, finished first half against Arizona 17-of-20 for 196 yards and two TDs for 120.0 rating...connected with LT for 58-yard screen pass to set up second guarter touchdown in Jan. 14 playoff game against New England...did not play in 2007 Pro Bowl while recovering from foot injury. 2005: Did not play Weeks 1-9 & 11-15...took knee on final snap of game versus Buffalo Nov. 20...took over for injured Drew Brees in second guarter of Dec. 31 season finale against Denver...led team on 10-play, 69-yard touchdown drive on first series, completing three of six for 39 yards. **2004:** Inactive as third quarterback Weeks 1-3 and 14-15...did not play Weeks 4-8 and 10-13 as number two quarterback...saw action at end of New Orleans game Nov. 7 but did not attempt any passes...played second half against Kansas City Jan. 2 and threw first-career touchdown pass to Malcom

Playoff game against New York.

COLLEGE: NCAA's second all-time leading passer with 13,484 yards...MVP of five bowl games, including 2004 Senior Bowl...holds every major school passing record at N.C. State...seventh in Heisman Trophy voting as senior...34-17 record as starter among NCAArecord 51 career starts...second in NCAA history with 13,582 total yards...tied for fifth in NCAA history with 95 touchdown passes...set school and Atlantic Coast Conference career records for passing attempts (1,710), completions (1,147), touchdowns responsible for (112), 300-yard passing games (18) and 400-yard passing games (7) ... seventh quarterback in NCAA history and first in ACC history with three 3,000-yard seasons...second-team All-America by NFL Draft Report as senior...2003 ACC Player of Year and firstteam All-ACC after leading NCAA in completion percentage (.720) and passer rating (170.5)...ranked second nationally in passing yards (4.491) and total offense per game (353.9)...MVP of 2003 Tangerine Bowl after career-high 475 vards and school-recordtving five touchdowns in 56-26 win over Kansas... second-team All-ACC as junior...received "Award of Distinction" from Columbus Touchdown Club... co-recipient of Governor's Award as team MVP... MVP of 2002 Gator Bowl win over Notre Dame... CNN/Sports Illustrated National Player of Week after five-touchdown game against Navy in junior year... honorable mention all-conference as sophomore and MVP of Citrus Bowl...ACC Rookie of Year and Academic All-ACC choice in 2000...Newcomer of Year by ABC Sports and Freshman of Year by Football News and Columbus Touchdown Club...MVP of 2000 Micron PC Bowl...ACC Player of Week once, ACC Offensive Back of Week twice and league-record ACC Rookie of Week eight times during career... played at N.C. State from 2000-03...graduated with degree in business.

**PERSONAL:** Born in Decatur, Alabama...Alabama Player of Year as senior at Athens High School...father Steve was his high school head coach.

			Passing						Sacks-	Pass
Year	Team	G-S	AttComp.	Yards	Pct.	TD	Int.	Long	Lost	Rating
2004	San Diego	2-0	8-5	33	.625	1	0	13t	0-0	110.9
2005	San Diego	2-0	22-12	115	.545	0	1	22	3-16	50.4
2006	San Diego	16-16	460-284	3,388	.617	22	9	57t	27-144	92.0
2007	San Diego	16-16	460-277	3,152	.602	21	15	49t	22-163	82.4
	Totals	36-32	950-578	6,688	.608	44	25	57t	52-323	86.6
	Postseason	4-4	118-66	997	.559	4	5	58	5-40	77.5

Rushing			
AttYds.	Avg.	Long	TD
4-(-5)	-1.0	0	0
1-(-1)	-1.0	-1	0
48-49	1.0	15	0
29-33	1.1	10	1
82-76	0.9	15	1
7-1	0.1	2	0
	AttYds. 4-(-5) 1-(-1) 48-49 29-33 82-76	AttYds.         Avg.           4-(-5)         -1.0           1-(-1)         -1.0           48-49         1.0           29-33         1.1           82-76         0.9	AttYds.         Avg.         Long           4-(-5)         -1.0         0           1-(-1)         -1.0         -1           48-49         1.0         15           29-33         1.1         10           82-76         0.9         15

Floyd...inactive as third quarterback for Wild Card



# Philip Rivers, continued

# Single-game Highs

Attempts — 43, at Kansas City, Oct. 22, 2006
Completions — 29, at San Francisco, Oct. 15, 2006
Yards — 338, at Cincinnati, Nov. 12, 2006
Passing Touchdowns — 3, four times, Last: vs. Baltimore, Nov. 25, 2007
Interceptions — 2, seven times, Last: at Tennessee, Dec. 9, 2007
Long — 57t, at San Francisco, Oct. 15, 2006
Completion Percentage — .792, vs. Arizona, Dec. 31, 2006
Passer Rating — 151.4, at Denver, Oct. 7, 2007

# Postseason Single-game Highs

Attempts — 37, at New England, Jan. 20, 2008 Completions — 19, twice, Last: at New England, Jan. 20, 2008 Yards — 292, vs. Tennessee, Jan. 6, 2008 Passing Touchdowns — 3, at Indianapolis, Jan. 13, 2008 Interceptions — 2, at New England, Jan. 20, 2008 Long — 58, vs. New England, Jan. 14, 2007 Longest Touchdown Pass — 56t, at Indianapolis, Jan. 13, 2008 Completion Percentage — .737, at Indianapolis, Jan. 13, 2008 Passer Rating — 133.2, at Indianapolis, Jan. 13, 2008

2007	Game-By-	Game	Passing
------	----------	------	---------

Date	Opponent	AttComp.	Yards	Pct.	TD	Int.	Long	Sacks-Lost	Rating
09/09	Chicago*	31-22	190	.710	0	1	20	3-21	73.3
09/16	at New England*	30-19	179	.633	2	2	22	3-30	74.2
09/23	at Green Bay*	36-27	306	.750	3	1	27t	2-15	116.2
09/30	Kansas City*	42-21	211	.500	0	2	39	1-11	44.8
10/07	at Denver*	18-13	270	.722	2	0	45	0-0	151.4
10/14	Oakland*	21-14	156	.667	0	1	28	0-0	68.8
10/28	Houston*	11-7	130	.636	3	0	49t	1-2	143.9
11/04	at Minnesota*	42-19	197	.452	0	1	22	1-10	49.4
11/11	Indianapolis*	24-13	104	.542	0	2	19	2-18	30.6
11/18	at Jacksonville*	40-22	309	.550	1	2	44	0-0	67.6
11/25	Baltimore*	35-25	249	.714	3	0	35t	0-0	119.8
12/02	at Kansas City*	21-10	157	.476	1	1	40	3-18	68.9
12/09	at Tennessee*	40-21	228	.525	2	2	29	4-28	65.4
12/16	Detroit*	21-14	142	.667	1	0	28	0-0	101.7
12/24	Denver*	25-17	189	.680	1	0	30	1-3	103.6
12/30	at Oakland*	23-13	135	.565	2	0	21	1-7	102.6
	Totals	460-277	3152	.602	21	15	49t	22-163	82.4
01/06	Tennessee*+	30-19	292	.633	1	1	39	1-10	92.6
01/13	at Indianapolis*+	19-14	264	.737	3	1	56t	0-0	133.2
01/20	at New England*+	37-19	211	.514	0	2	21	1-4	46.1
	Totals	86-52	767	.605	4	4	56t	2-14	85.8

## 2006 Game-By-Game Passing

Date	Opponent	AttComp.	Yards	Pct.	TD	Int.	Long	Sacks-Lost	Rating
09/11	at Oakland*	11-8	108	.727	1	0	38	0-0	133.9
09/17	Tennessee*	35-25	235	.714	1	0	28	0-0	99.1
10/01	at Baltimore*	22-13	145	.591	1	1	31t	1-11	75.0
10/08	Pittsburgh*	37-24	242	.649	2	1	25	4-20	90.1
10/15	at San Francisco*	39-29	334	.744	2	0	57t	0-0	116.8
10/22	at Kansas City*	43-25	266	.581	2	1	37t	4-15	82.1
10/29	St. Louis*	23-15	206	.652	1	0	27	1-3	108.2
11/05	Cleveland*	28-19	211	.679	0	0	28	3-20	90.0
11/12	at Cincinnati*	36-24	338	.667	3	0	46t	3-14	124.5
11/19	at Denver*	26-19	222	.731	2	2	51t	1-5	92.1
11/26	Oakland*	31-14	133	.452	0	1	27	1-2	44.2
12/03	at Buffalo*	29-17	160	.586	1	0	26	3-22	85.4
12/10	Denver*	23-15	279	.652	2	0	55	1-3	136.0
12/17	Kansas City*	23-8	97	.348	0	2	46	2-9	12.4
12/24	at Seattle*	30-10	181	.333	2	0	38	1-9	77.2
12/31	Arizona*	24-19	231	.792	2	1	33t	2-11	117.2
	Totals	460-284	3388	.617	22	9	57t	27-144	92.0
01/14	New England*+	32-14	230	.438	0	1	58	3-26	55.5
* Departure stocker									

<sup>\*</sup> Denotes starter

<sup>+</sup> Denotes postseason game



# **MIKE SCIFRES**

Punter 6-2, 236 6th NFL Season 6th with Chargers Western Illinois Draft 5 - '03 Destrehan HS Destrehan, La.



Mike Scifres (SIGH-furs) is among the top punters in the NFL today. He's earned a reputation for pinpoint accuracy and high punts that are rarely returned by the opposition. Mike is coming off yet another banner season, one in which he was named a first-alternate to the AFC Pro Bowl squad for the second-consecutive season.

After posting a career-high average of 46.1 yards per punt in 2007, Scifres is now tied with his mentor and good friend Darren Bennett for the highest career average in team history (43.8 yards per punt). Scifres' 46.1-yard average was the second-highest for a single-season, trailing only Bennett's 46.2-yard season in 2000. Since taking over the punting duties in 2004, Scifres has backed that up with a 38.7-yard net punting average.

Throughout the 2007 season, Scifres pinned opponents deep in their own territory, landing 36 of his punts inside the 20, second-most in the NFL. Scifres finished the regular season as the NFL's third-leading punter in terms of net average (39.6), narrowly missing out on becoming only the second punter in team history to post a season net average of 40.0+. Dennis Partee (40.6 in 1971) is the only punter in team history to finish a season with a net average of 40.0+. Scifres had only 29 punts returned last season, fourth-fewest among the league's Top 25 punters. Six times in '07, opponents had either zero or negative punt return yards against the Chargers – Chicago (0), Kansas City (0), Oakland (0), Indy (-5), Baltimore (0),

Detroit (0) and Denver (0).

The success carried into the postseason where Scifres had a monster playoff game against Indianapolis in the Divisional Round that saw him set a new team postseason record by averaging 59.0 yards per punt. It shattered the previous mark of 54.5 yards set by Bennett against the Colts in a 1995 AFC Wild Card Playoff game. Scifres saved his best for last, hitting a postseason team-record 66-yarder with the Bolts backed up at their own 14-yard line and only 1:42 left in the fourth quarter. Kicking from his own goal line, Scifres punt was fielded back at the Colts' 20. It fired up the entire sideline and the defense promptly went out and ended the Colts' season on downs four plays later, sending the Chargers to the AFC Championship Game.

Scifres lived in Bakersfield, California from ages 5-13 while his father worked for Shell Oil. He was born in New Orleans and returned there to attend high school. He went to college at Western Illinois upon referral from a close family friend, Dan Neal, who once coached at the school. At the time, Neal was an assistant coach with the New Orleans Saints and recently coached the tight ends for the Buffalo Bills.

Mike is an avid golfer and one of the team's best players. He plays golf frequently in San Diego with his special teams mates, David Binn and Nate Kaeding. He also likes to play golf in exotic locales like Hawaii and Mexico. Scifres currently plays to a 15 handicap.

**TRANSACTION HISTORY:** Fifth-round pick (149) by San Diego, April 27, 2003...signed with Chargers, July 19, 2003...signed four-year contract extension through 2011, Nov. 3, 2005.

2007: Named to USA Today's All-Joe Team... selected as first-alternate to AFC Pro Bowl squad... ranked third in NFL with 39.6 net punting average and sixth with 46.1 gross average...blasted six high punts in season-opening win over Chicago (averaging 40.7 yards per punt) and did not allow Bears single return yard...three times, forced Bears Pro Bowl return man Devin Hester to call for fair catches and had fourth downed by long snapper David Binn at Chicago's 12-yard line...late in third quarter, hit 22-yard punt that actually deflected off cable supporting FOX's Cable-Cam, but fortunately punt took great bounce and hit Bears' safety Brandon McGowan on shoulder...errant ball was recovered by heads up

cover man Matt Wilhelm and four plays later, Tomlinson threw TD pass to Gates and Bolts took 7-3 lead...had first punt of his career blocked in Denver Oct. 7...punt was blocked by Tony Scheffler and Denver recovered at San Diego's 22-yard line, but defense held and forced Broncos to turn ball back over on downs...landed all four of his punts against Oakland Week 6 inside 20-yard line, his first punts I-20 since Sept. 23 at Green Bay...AFC Special Teams Player of Week after career performance against Houston Oct. 28, posting career-best 50.2 net average...landed all five of his punts against Texans inside 20-yard line...ran streak of consecutive punts inside 20 to nine...combined with Chargers' outstanding coverage play, Houston started drives at 16, 6, 14, 4 and 1-yard lines following punts...first punt of day was season-long 63-yarder...upped season-long to 65 yards and landed five of eight inside 20 in Bolts' Nov. 4 game at Minnesota...forced Vikings to start



drives at 8, 4, 10, 16 and 19-yard lines following punts...two other Vikings drive following punts started at 20 and 21 yard lines...landed three of five punts against Indianapolis on NBC's Sunday Night Football Nov. 11 inside 20-yard line and for third week in row hit punt over 60 yards with game-long 61-yarder...hit season-long 70-yard punt vs. Baltimore in first guarter Nov. 25...landed two of four punts vs. Ravens inside 20 and did not allow any returns or yards...70 yarder was longest punt since 71-yarder against Ravens last season in Baltimore on Oct. 1, 2006...stuck two huge punts late in Tennessee game Dec. 9...hit first for 39 yards early in fourth quarter, which was downed at one-yard line...it led to threeand-out by Bolts' defense and touchdown on ensuing offensive possession...then in overtime, had 51-yard punt downed at two-vard line...it too was followed by three-and-out before offense responded with gamewinning touchdown drive...solid night against Denver Dec. 24 on ESPN Monday Night Football, landing four-of-five punts inside 20-yard line and not allowing any returns to post 44.0 net average...also filled in to handle kickoffs for Nate Kaeding, who injured left non-kicking leg during game's opening kickoff...had monster playoff game against Indianapolis in Jan. 13 Divisional Playoffs, setting new team postseason record by averaging 59.0 yards per punt...shattered previous mark of 54.5 yards set by Darren Bennett against Colts in 1995 AFC Wild Card Playoff game...Scifres saved his best for last, hitting postseason team-record 66-yarder with Bolts backed up at their own 14-yard line and only 1:42 left in fourth guarter...kicking from his own goal line, Scifres punt was fielded back at Colts' 20...it fired up entire sideline and defense promptly went out and ended Indy's season on downs four plays later, sending Chargers to AFC Championship Game...landed two of five punts inside 20-yard line in AFC Championship Game at New England and did not allow any punts to be returned, having three fair caught, one downed and one roll into end zone for touchback. 2006: Named first-alternate to AFC Pro Bowl squad...had banner night in Sept. 11 season opener at Oakland, punting five times for 43.8-yard average with two inside 20yard line and two punts fair caught...Raiders returned other three punts for total of one yard...only called upon to punt two times against Tennessee Week 2, landing both punts inside 20-yard line and now allowing any returns as both were downed by Chargers... punted five times for 53.8-yard average and tied his career long with 71-yard effort Oct. 1 at Baltimore...landed two inside 20, but also had first touchback of season...did not allow any returns on three punts Oct. 22 at Kansas City, having two downed and one fair caught...against St. Louis Oct. 29, landed all three punts inside 20-yard line with long of 55 and allowed only one return for 0 yards...hit 66-yard punt in second quarter against Cleveland Nov. 5...late in third quarter of Browns game, hit 35-yard punt which was downed at

two-yard line by Antonio Cromartie...proved to be big play as San Diego's defense forced three-and-out and on first play after Browns' punt, LT took run 41 yards for touchdown and 17-12 lead...allowed only 10 yards two punt returns Week 9 at Cincinnati... landed two of five punts inside 20-yard line...landed all three punts at Denver Nov. 19 inside 20-yard line, with all three resulting in fair catches at nine, 16 and 14-yard lines...dropped first three punts inside 20yard line without allowing any returns on Dec. 3 at Buffalo... punts forced Bills to start first-half drives at their own 12, 17 and two-yard lines as Chargers jumped out to 17-0 first-half lead...last punt of day, 50-yarder in fourth quarter, rolled into end zone for touchback... only second TB of season (Oct. 1 at Baltimore), ending streak of 38 consecutive punts without one...netted 45.3 yards per punt against Denver Dec. 10...was third-highest of season and highest since Oct. 15 at San Francisco (47.0)...of three punts against Broncos, two landed inside 20-yard line and Denver managed only one return for -3 yards... landed three punts inside 20-yard line without any touchbacks against Kansas City Dec. 17, placing punts at four, six and 16-yard lines...only allowed two punts to be returned for total of six yards...punted career-high 10 times with three landing inside 20yard line with no touchbacks in rainy Dec. 24 game at Seattle...hit long of 59 yards against Seahawks...landed all three of his punts in Dec. 31 season finale against Arizona inside 20-yard line without any touchbacks...tied team playoff record with seven punts in AFC Divisional Playoff game vs. New England...John Kidd also had seven on Jan. 10, 1993 at Miami...landed five punts inside 20-vard line, tied with Kidd for most in playoff game in team history...Kidd had five in AFC Wild Card Playoffs against Kansas City on Jan. 2. 1993. 2005: Second-alternate to Pro **Bowl**...averaged 50.3 yards on three punts at New England Oct. 2 and had only one returned for eight yards...averaged solid 48.3 yards on four punts with long of 52 yards and two inside 20-yard line in Oct. 10 Monday Night Football game... Steelers only had one return for no yards and fair caught two other punts...another solid effort with seven punts for 42.6-yard average and landed four of seven inside 20-yard line in 27-14 win at Oakland Oct. 16... allowed only three of seven punts to be returned for total of 15 yards...mishandled fourth-guarter snap in end zone, but recovered and still managed to get off 33-yard punt...averaged solid 49.2 yards per punt against Kansas City Oct. 30...averaged season-high 57.5 yards per punt on two attempts against New York Jets Nov. 6...attempted only one punt against Buffalo Nov. 20, which traveled 53 yards and was fair caught...allowed only one of six punts to be returned for total of three yards in 23-17 overtime win at Washington Nov. 27...landed three punts inside 20yard line and had four fair caught by Redskins...bailed Chargers out of own 10-yard line with career-long 71-yard punt in ESPN Sunday Night Football game



against Oakland Dec. 4...tied for third-longest punt in team history...was second-longest punt in team history at sea level...Paul Maquire, who was in broadcast booth as color analyst for ESPN, hit longest punt in team history at sea level with 82-yard effort against Dallas Nov. 19, 1961...71-yarder was downed at Raiders' 19-yard line...three of four punts on night landed inside 20-vard line...Raiders had only one return for no yards...had first punt of game against Miami on Dec. 11 go for touchback...was first touchback since Nov. 6 at New York Jets, ending string of 13 straight quarters and 11 consecutive punts without touchback...during stretch, landed 7 of 11 inside 20-yard line...allowed only one punt return for six yards in win over Indianapolis Dec. 18...landed two of four punts inside 20-yard line and forced two fair catches...landed three of seven punts inside 20-yard line with long of 56 in season finale versus Denver. 2004: First-alternate to Pro Bowl... first-team All-Pro by Sports Illustrated and SportsIllustrated.com...Chargers Special Teams Player of Year...ranked third in NFL with 38.4-yard net punting average...hit four punts against New York Jets Sept. 19 and had only one returned for two yards...averaged 49.2 yards per punt on six attempts at Denver Sept. 26...hit 59-yarder against Broncos and did not allow any returns...drilled 57-vard punt at sea level at home against Tennessee Oct. 3 and landed three punts inside 20-yard line...two of four punts were returned for no yards against Titans...landed all four punts inside 20-yard line against Jacksonville Oct. 10 with only one returned for one yard... landed two of five punts inside 20-yard line at Atlanta Oct. 17 and allowed only one to be returned...had two punts downed and two fair caught against Falcons... punted five times at Carolina Oct. 24, allowing only one return for no vards while landing three punts inside 20-yard line and forcing other four punts to be fair caught...averaged 48.7 yards per punt, including season-long 60-yard bomb against Oakland Oct. 31...landed one punt inside 20-yard line and had only one returned by Raiders...lone punt against New Orleans Nov. 7 traveled 31 yards and was fair caught at 10-yard line...averaged 43.3 yards and hit long of 57 on four punts at Oakland Nov. 21...landed three of four inside 20-yard line...had only two returned for nine yards by Raiders, while one was fair caught and other was downed...landed all three punts inside 20yard line at Kansas City Nov. 28...two of the punts traveled 51 and 55 yards...allowed only one return for one vard and two others were fair caught by Chiefs

return man Dante Hall...set career highs with eight punts and 372 yards against Denver Dec. 5...landed three inside 20-vard line...hit timely 60-vard punt to tie career long and later added 52-yarder in fourth quarter against Broncos to help preserve victory...had first punt go for touchback since Sept. 26 at Denver ending string of 36 consecutive punts without touchback...23 of 36 punts during stretch landed inside 20yard line...Chargers Alumni Player of Week after averaging 46.8 yards on four punts with long of 50 and three inside 20-yard line against Tampa Bay Dec. 12...allowed only three returns for five yards against Bucs...tied season long with 60-yard punt at Indianapolis Dec. 26...season-high 49.8 yards per punt against Colts, landing one inside 20-yard line with two touchbacks on artificial turf...landed one of four punts inside 20-vard line and allowed only one return against Kansas City Jan. 2...had pass intercepted by Chiefs on botched field-goal attempt and injured thumb on play...averaged 36.4 yards per punt on five attempts against Jets in Wild Card Playoff game... landed one punt inside 20-vard line with no touchbacks. 2003: Handled kickoffs Weeks 4, 7, 12-14 and 16...inactive Weeks 1-3, 5-6, 8-11 and 15.

COLLEGE: First-team Division I-AA All-America selection by Football Gazette as sophomore and senior...three-time first-team all-conference choice... second-team All-America by Sports Network as sophomore...only Division 1-AA punter to be named finalist to Ray Guy Award list in 2002...second in nation with 48.0-yard gross average as senior... National Player of Week four times by Football Gazette and Special Teams Player of Week for Gateway Conference twice during senior campaign...conference Player of Week three times and Sports Network National Player of Week three times as sophomore...Division I-AA National Special Teams Player of Week after kicking school and conference record 89-yard punt against SW Missouri in 2000... school record 56-yard field goal against Northern Iowa as time expired in 44-41 win for 2000 conference title for Western Illinois on first-career field-goal attempt...Gateway Conference All-Newcomer selection as redshirt freshman in 1999...played at Western Illinois from 1998-2002...earned degree in communications and broadcasting.

**PERSONAL:** Born in Metairie, Louisiana...all-district selection at Destrehan High School in Destrehan, Louisiana...lettered in football, soccer and baseball.

										Орр.
Year	Team	G-S	NoYards	Avg.	Net Avg.	TB	In-20	Long	Blk.	RetYds.
2003	San Diego	6-0	0-0	0.0	0.0	0	0	0	0	0-0
2004	San Diego	16-0	69-2,974	43.1	38.4	8	29	60	0	23-164
2005	San Diego	16-0	71-3,104	43.7	38.0	8	25	71	0	26-244
2006	San Diego	16-0	69-2,893	41.9	38.2	2	35	71	0	27-216
2007	San Diego	16-0	81-3,735	46.1	39.6	9	36	70	1	29-311
	Totals	70-0	290-12,706	43.8	38.6	27	125	71	1	105-935
	Postseason	5-0	24-968	40.3	37.0	1	10	66	0	6-61
2006	San Diego San Diego <b>Totals</b>	16-0 16-0 70-0	69-2,893 81-3,735 290-12,706	41.9 46.1 43.8	38.2 39.6 38.6	2	35 36 125	71 70 71	0 1 1 0	27-2 29-3 105-9



	Passing		_				Sacks-	Pass
	AttComp.	Yards	Pct.	TD	Int.	Long	Lost	Rating
Totals	2-0	0	.000	0	1	0	0-0	0.0
	Rushing NoYds.	Avg.	Long	TD				
Totals	1-(-7)	-7.0	-7	0				

#### Single-game Highs

Punts — 10, at Seattle, Dec. 24, 2006 Punt Yards — 439, at Minnesota, Nov. 4, 2007 Punt Long — 71, twice, Last: at Baltimore, Oct. 1, 2006 Punt Average — 57.5, at New York Jets, Nov. 6, 2005 Inside 20 — 5, twice, Last: at Minnesota, Nov. 4, 2007

#### Postseason Single-game Highs

Punts — 7, vs. New England Patriots, Jan. 14, 2007 Punt Yards — 256, vs. New England Patriots, Jan. 14, 2007 Punt Long — 66, at Indianapolis, Jan. 13, 2008 Punt Average — 59.0, at Indianapolis, Jan. 13, 2008 Inside 20 — 5, vs. New England Patriots, Jan. 14, 2007


#### **Additional Statistics**

Special Teams Tackles — 2003, 1; 2004, 1; 2005, 2; Total, 4.

2007 Gam	e-By-Game Punting								Орр.
Date	Opponent	NoYards	Avg.	Net Avg.	TB	In-20	Long	Blk.	RetYds.
09/09	Chicago	6-244	40.7	40.7	0	1	54	0	1-0
09/16	at New England	5-248	49.6	39.0	2	1	61	0	2-13
09/23	at Green Bay	5-230	46.0	37.8	0	1	61	0	4-41
09/30	Kansas City	4-155	38.8	33.8	1	0	42	0	0-0
10/07	at Denver	2-111	55.5	24.3	1	0	60	1	1-18
10/14	Oakland	4-142	35.5	35.5	0	4	41	0	0-0
10/28	Houston	5-264	52.8	50.2	0	5	63	0	3-13
11/04	at Minnesota	8-439	54.9	45.0	1	5	65	0	4-59
11/11	Indianapolis	5-225	45.0	46.0	0	3	61	0	2-(-5)
11/18	at Jacksonville	4-179	44.8	35.3	0	2	63	0	2-38
11/25	Baltimore	4-192	48.0	43.0	1	2	70	0	0-0
12/02	at Kansas City	7-296	42.3	33.6	1	2	63	0	3-41
12/09	at Tennessee	8-382	47.8	41.0	1	2	60	0	3-34
12/16	Detroit	2-103	51.5	41.5	1	1	56	0	0-0
12/24	Denver	5-220	44.0	44.0	0	4	59	0	0-0
12/30	at Oakland	7-305	43.6	35.1	0	3	54	0	4-59
	Totals	81-3,735	46.1	39.6	9	36	70	1	29-311
01/06	Tennessee+	4-163	40.8	37.0	0	2	54	0	2-15
01/13	at Indianapolis+	3-177	59.0	43.7	0	0	66	0	3-46
01/20	at New England+	5-190	38.0	34.0	1	2	49	0	0-0
	Totals	12-530	44.2	37.4	1	4	66	0	5-61

2006 Game	e-By-Game Punting	Орр.							
Date	Opponent	NoYards	Avg.	Net Avg.	TB	In-20	Long	Blk.	RetYds.
09/11	at Oakland	5-219	43.8	43.6	0	2	56	0	3-1
09/17	Tennessee	2-77	38.5	38.5	0	2	39	0	0-0
10/01	at Baltimore	5-269	53.8	46.4	1	2	71	0	1-17
10/08	Pittsburgh	3-134	44.7	40.7	0	2	55	0	2-12
10/15	at San Francisco	1-53	53.0	47.0	0	0	53	0	1-6
10/22	at Kansas City	3-121	40.3	40.3	0	1	47	0	0-0
10/29	St. Louis	3-130	43.3	43.3	0	3	55	0	1-0
11/05	Cleveland	6-291	48.5	31.2	0	2	66	0	3-104
11/12	at Cincinnati	5-186	37.2	35.2	0	2	53	0	2-10
11/19	at Denver	3-110	36.7	36.7	0	3	41	0	0-0
11/26	Oakland	5-194	38.8	37.6	0	2	45	0	3-6
12/03	at Buffalo	6-250	41.7	32.0	1	3	50	0	2-38
12/10	Denver	3-133	44.3	45.3	0	2	48	0	1-(-3)
12/17	Kansas City	6-173	28.8	27.8	0	3	40	0	2-6
12/24	at Seattle	10-425	42.5	40.6	0	3	59	0	5-19
12/31	Arizona	3-128	42.7	42.7	0	3	55	0	1-0
	Totals	69-2893	41.9	38.2	2	35	71	0	27-216

				LIVAILO	~	LION			LKJ /
01/14	New England+	7-256	36.6	36.6	0	5	51	0	1-0
2005 Game	-By-Game Punting								Орр.
Date	Opponent	NoYards	Avg.	Net Avg.	TB	In-20	Long	Blk.	RetYds.
09/11	Dallas	2-63	31.5	30.5	0	0	45	0	1-2
09/18	at Denver	6-275	45.8	34.8	0	0	54	0	4-66
09/25	at New York Giants	2-85	42.5	43.5	0	0	50	0	1-(-2)
10/02	at New England	3-151	50.3	34.3	2	0	53	0	1-8
10/10	Pittsburgh	4-193	48.3	48.3	0	2	52	0	1-0
10/16	at Oakland	7-298	42.6	40.4	0	4	51	0	3-15
10/23	at Philadelphia	7-312	44.6	41.6	1	2	50	0	1-1
10/30	Kansas City	6-295	49.2	36.8	1	1	55	0	3-54
11/06	at New York Jets	2-115	57.5	40.0	1	0	60	0	1-15
11/20	Buffalo	1-53	53.0	53.0	0	1	53	0	0-0
11/27	at Washington	6-230	38.3	37.8	0	3	54	0	1-3
12/04	Oakland	4-172	43.0	43.0	0	3	71	0	1-0
12/11	Miami	4-139	34.8	29.8	1	3	55	0	0-0
12/18	at Indianapolis	4-167	41.8	35.3	1	2	54	0	1-6
12/24	at Kansas City	6-245	40.8	31.0	0	1	49	0	4-59
12/31	Denver	7-311	44.4	39.1	1	3	56	0	3-17
	Totals	71-3,104	43.7	38.0	8	25	71	0	26-244
2004 Game	-By-Game Punting								Opp.
2004 Game Date	-By-Game Punting Opponent	NoYards	Avg.	Net Avg.	ТВ	In-20	Long	Blk.	Opp. RetYds.
		<b>NoYards</b> 4-156	<b>Avg.</b> 39.0	<b>Net Avg.</b> 32.8	<b>TB</b>	<b>In-20</b>	Long 41	Blk.	
Date	Opponent								RetYds.
<b>Date</b> 09/12	<b>Opponent</b> at Houston	4-156	39.0	32.8	0	0	41	0	<b>RetYds.</b> 2-25
<b>Date</b> 09/12 09/19	<b>Opponent</b> at Houston New York Jets	4-156 4-157	39.0 39.3	32.8 33.8	0	0	41 51	0	<b>RetYds.</b> 2-25 1-2
<b>Date</b> 09/12 09/19 09/26	Opponent at Houston New York Jets at Denver	4-156 4-157 6-295	39.0 39.3 49.2	32.8 33.8 39.2	0 1 3	0 0 1	41 51 59	0 0 0	<b>RetYds.</b> 2-25 1-2 0-0
Date 09/12 09/19 09/26 10/03	Opponent at Houston New York Jets at Denver Tennessee	4-156 4-157 6-295 4-176	39.0 39.3 49.2 44.0	32.8 33.8 39.2 44.0	0 1 3 0	0 0 1 3	41 51 59 57	0 0 0 0	RetYds. 2-25 1-2 0-0 2-0
Date 09/12 09/19 09/26 10/03 10/10 10/17 10/24	Opponent at Houston New York Jets at Denver Tennessee Jacksonville	4-156 4-157 6-295 4-176 4-166	39.0 39.3 49.2 44.0 41.5	32.8 33.8 39.2 44.0 41.3	0 1 3 0 0	0 0 1 3 4	41 51 59 57 48	0 0 0 0	RetYds. 2-25 1-2 0-0 2-0 1-1
Date 09/12 09/19 09/26 10/03 10/10 10/17	Opponent at Houston New York Jets at Denver Tennessee Jacksonville at Atlanta	4-156 4-157 6-295 4-176 4-166 5-217	39.0 39.3 49.2 44.0 41.5 43.4	32.8 33.8 39.2 44.0 41.3 40.0	0 1 3 0 0	0 0 1 3 4 2	41 51 59 57 48 51	0 0 0 0 0	RetYds. 2-25 1-2 0-0 2-0 1-1 1-17
Date 09/12 09/19 09/26 10/03 10/10 10/17 10/24	opponent at Houston New York Jets at Denver Tennessee Jacksonville at Atlanta at Carolina	4-156 4-157 6-295 4-176 4-166 5-217 5-175	39.0 39.3 49.2 44.0 41.5 43.4 35.0	32.8 33.8 39.2 44.0 41.3 40.0 35.0	0 1 3 0 0 0	0 0 1 3 4 2 3 1	41 51 59 57 48 51 40	0 0 0 0 0 0	RetYds. 2-25 1-2 0-0 2-0 1-1 1-17 1-0
09/12 09/19 09/26 10/03 10/10 10/17 10/24 10/31	Opponent at Houston New York Jets at Denver Tennessee Jacksonville at Atlanta at Carolina Oakland	4-156 4-157 6-295 4-176 4-166 5-217 5-175 3-146	39.0 39.3 49.2 44.0 41.5 43.4 35.0 48.7	32.8 33.8 39.2 44.0 41.3 40.0 35.0 42.7	0 1 3 0 0 0 0	0 0 1 3 4 2 3 1 1	41 51 59 57 48 51 40 60	0 0 0 0 0 0	RetYds. 2-25 1-2 0-0 2-0 1-1 1-17 1-0 1-18
Date 09/12 09/19 09/26 10/03 10/10 10/17 10/24 10/31 11/07 11/21 11/28	Opponent at Houston New York Jets at Denver Tennessee Jacksonville at Atlanta at Carolina Oakland New Orleans	4-156 4-157 6-295 4-176 4-166 5-217 5-175 3-146 1-31 4-173 3-135	39.0 39.3 49.2 44.0 41.5 43.4 35.0 48.7 31.0 43.3 45.0	32.8 33.8 39.2 44.0 41.3 40.0 35.0 42.7 31.0 44.0	0 1 3 0 0 0 0	0 0 1 3 4 2 3 1 1 3	41 51 59 57 48 51 40 60 31 57	0 0 0 0 0 0 0	RetYds. 2-25 1-2 0-0 2-0 1-1 1-17 1-0 1-18 0-0 2-9 1-1
Date 09/12 09/19 09/26 10/03 10/10 10/17 10/24 10/31 11/07 11/21 11/28 12/05	Opponent at Houston New York Jets at Denver Tennessee Jacksonville at Atlanta at Carolina Oakland New Orleans at Oakland	4-156 4-157 6-295 4-176 4-166 5-217 5-175 3-146 1-31 4-173 3-135 8-372	39.0 39.3 49.2 44.0 41.5 43.4 35.0 48.7 31.0 43.3	32.8 33.8 39.2 44.0 41.3 40.0 35.0 42.7 31.0 41.0	0 1 3 0 0 0 0 0	0 0 1 3 4 2 3 1 1 3 3 3	41 51 59 57 48 51 40 60 31 57 55 60	0 0 0 0 0 0 0	RetYds. 2-25 1-2 0-0 2-0 1-1 1-17 1-0 1-18 0-0 2-9 1-1 4-33
Date 09/12 09/19 09/26 10/03 10/10 10/17 10/24 10/31 11/07 11/21 11/28 12/05 12/12	Opponent at Houston New York Jets at Denver Tennessee Jacksonville at Atlanta at Carolina Oakland New Orleans at Oakland at Kansas City Denver Tampa Bay	4-156 4-157 6-295 4-176 4-166 5-217 5-175 3-146 1-31 4-173 3-135 8-372 4-187	39.0 39.3 49.2 44.0 41.5 43.4 35.0 48.7 31.0 43.3 45.0 46.5 46.8	32.8 33.8 39.2 44.0 41.3 40.0 35.0 42.7 31.0 41.0 44.7 39.9	0 1 3 0 0 0 0 0 0	0 0 1 3 4 2 3 1 1 3 3 3 3 3	41 51 59 57 48 51 40 60 31 57 55 60 50	0 0 0 0 0 0 0	RetYds. 2-25 1-2 0-0 2-0 1-1 1-17 1-0 1-18 0-0 2-9 1-1 4-33 3-5
Date 09/12 09/19 09/26 10/03 10/10 10/17 10/24 10/31 11/07 11/21 11/28 12/05 12/19	Opponent at Houston New York Jets at Denver Tennessee Jacksonville at Atlanta at Carolina Oakland New Orleans at Oakland at Kansas City Denver Tampa Bay at Cleveland	4-156 4-157 6-295 4-176 4-166 5-217 5-175 3-146 1-31 4-173 3-135 8-372 4-187 6-233	39.0 39.3 49.2 44.0 41.5 43.4 35.0 48.7 31.0 43.3 45.0 46.5 46.8 38.8	32.8 33.8 39.2 44.0 41.3 40.0 35.0 42.7 31.0 41.0 44.7 39.9 45.5 28.0	0 1 3 0 0 0 0 0 0 0 0	0 0 1 3 4 2 3 1 1 3 3 3 3 3 3	41 51 59 57 48 51 40 60 31 57 55 60 50	0 0 0 0 0 0 0 0	RetYds. 2-25 1-2 0-0 2-0 1-1 1-17 1-0 1-18 0-0 2-9 1-1 4-33 3-5 2-45
Date 09/12 09/19 09/26 10/03 10/10 10/17 10/24 10/31 11/07 11/21 11/28 12/05 12/12 12/19 12/26	Opponent at Houston New York Jets at Denver Tennessee Jacksonville at Atlanta at Carolina Oakland New Orleans at Oakland at Kansas City Denver Tampa Bay at Cleveland at Indianapolis	4-156 4-157 6-295 4-176 4-166 5-217 5-175 3-146 1-31 4-173 3-135 8-372 4-187 6-233 4-199	39.0 39.3 49.2 44.0 41.5 43.4 35.0 48.7 31.0 43.3 45.0 46.5 46.8 38.8 49.8	32.8 33.8 39.2 44.0 41.3 40.0 35.0 42.7 31.0 44.7 39.9 45.5 28.0 38.0	0 1 3 0 0 0 0 0 0 0 0 1 1 2	0 0 1 3 4 2 3 1 1 3 3 3 3 3 3 0	41 51 59 57 48 51 40 60 31 57 55 60 50 60	0 0 0 0 0 0 0 0 0	RetYds. 2-25 1-2 0-0 2-0 1-1 1-17 1-0 1-18 0-0 2-9 1-1 4-33 3-5 2-45 1-7
Date 09/12 09/19 09/26 10/03 10/10 10/17 10/24 10/31 11/07 11/21 11/28 12/05 12/19	Opponent at Houston New York Jets at Denver Tennessee Jacksonville at Atlanta at Carolina Oakland New Orleans at Oakland at Kansas City Denver Tampa Bay at Cleveland	4-156 4-157 6-295 4-176 4-166 5-217 5-175 3-146 1-31 4-173 3-135 8-372 4-187 6-233 4-199 4-156	39.0 39.3 49.2 44.0 41.5 43.4 35.0 43.3 45.0 46.5 46.8 38.8 49.8 39.0	32.8 33.8 39.2 44.0 41.3 40.0 35.0 42.7 31.0 41.0 44.7 39.9 45.5 28.0	0 1 3 0 0 0 0 0 0 0 0 1 2 0	0 0 1 3 4 2 3 1 1 3 3 3 3 0 0 1	41 51 59 57 48 51 40 60 31 57 55 60 50 60 41		RetYds. 2-25 1-2 0-0 2-0 1-1 1-17 1-0 1-18 0-0 2-9 1-1 4-33 3-5 2-45 1-7 1-1
Date 09/12 09/19 09/26 10/03 10/10 10/17 10/24 10/31 11/07 11/21 11/28 12/05 12/12 12/19 12/26 01/02	Opponent at Houston New York Jets at Denver Tennessee Jacksonville at Atlanta at Carolina Oakland New Orleans at Oakland at Kansas City Denver Tampa Bay at Cleveland at Indianapolis Kansas City Totals	4-156 4-157 6-295 4-176 4-166 5-217 5-175 3-146 1-31 4-173 3-135 8-372 4-187 6-233 4-199 4-156 <b>69-2,974</b>	39.0 39.3 49.2 44.0 41.5 43.4 35.0 48.7 31.0 46.5 46.8 38.8 49.8 39.0 <b>43.1</b>	32.8 33.8 39.2 44.0 41.3 40.0 35.0 42.7 31.0 44.7 39.9 45.5 28.0 38.8 38.4	0 1 3 0 0 0 0 0 0 0 0 0 1 0 1 2 0 8	0 0 1 3 4 2 3 1 1 3 3 3 3 0 0 1 1	41 51 59 57 48 51 40 60 31 57 55 60 50 60 41 <b>60</b>	0 0 0 0 0 0 0 0 0 0	RetYds. 2-25 1-2 0-0 2-0 1-1 1-17 1-0 1-18 0-0 2-9 1-1 4-33 3-5 2-45 1-7 1-1 23-164
Date 09/12 09/19 09/26 10/03 10/10 10/17 10/24 11/07 11/21 11/28 12/05 12/12 12/19 12/26 01/02 01/08	opponent at Houston New York Jets at Denver Tennessee Jacksonville at Atlanta at Carolina Oakland New Orleans at Oakland at Kansas City Denver Tampa Bay at Cleveland at Indianapolis Kansas City	4-156 4-157 6-295 4-176 4-166 5-217 5-175 3-146 1-31 4-173 3-135 8-372 4-187 6-233 4-199 4-156	39.0 39.3 49.2 44.0 41.5 43.4 35.0 43.3 45.0 46.5 46.8 38.8 49.8 39.0	32.8 33.8 39.2 44.0 41.3 40.0 35.0 42.7 31.0 44.7 39.9 45.5 28.0 38.0 38.8	0 1 3 0 0 0 0 0 0 0 0 1 2 0	0 0 1 3 4 2 3 1 1 3 3 3 3 0 0 1	41 51 59 57 48 51 40 60 31 57 55 60 50 60 41		RetYds. 2-25 1-2 0-0 2-0 1-1 1-17 1-0 1-18 0-0 2-9 1-1 4-33 3-5 2-45 1-7 1-1



# L.J. SHELTON

Tackle 6-6, 345 10th NFL Season 1st with Chargers Eastern Michigan Free Agent - '08 Rochester HS Rochester, Mich. 70

In May, the Chargers signed former Miami Dolphin L.J. Shelton to a two-year contract. He provides the Chargers with valuable NFL experience on the offensive line as Shelton has started at both tackle spots during his career, while also seeing spot duty as

a right guard. He will figure prominently in the Chargers' offensive tackle rotation along with returning starters Marcus McNeill and Jeromey Clary.

L.J. is kind of the odd man out in his family. He's the only member of the

immediate Shelton clan to make his mark on the gridiron, as his father, Lonnie, and all three of his brothers, Marlon, Titus and Tim, made their mark on the basketball hardwood. Lonnie played collegiately at



Oregon State and then went on to have a standout 10-year career in the NBA, starring for the New York Knicks, Seattle Supersonics and Cleveland Cavaliers. Lonnie won an NBA

Championship with the Sonics in 1978-79 and gave his championship ring to L.J. Marlon played at the



University of Washington from 1998-03. Titus will be a senior this season at Cal Poly-San Luis Obispo. The starting power forward for the Mustangs, he was the Big West Conference's Defensive Player of the Year as a sophomore (2006-07) and averaged nearly eight points and five rebounds a game last season as a junior. Titus currently ranks No. 2 in school history for career blocks. Youngest brother Tim will be a sophomore at San Diego State. As a freshman he was limited due to a knee injury but still averaged 10 points a game for the Aztecs. Their cousin, Damian Shelton, did play in the NFL however, enjoying a nine-year career from 1997-06 as a fullback with the Jacksonville Jaguars, Chicago Bears and Buffalo Bills.

L.J. is the part-owner of a production company, LJS Entertainment, in Phoenix, Arizona. It specializes in production and distribution of music. He also works closely with brother, Marlon, who runs Shelstar Sports another company the family owns in Phoenix that operates youth basketball camps and clinics.

L.J.'s hobbies include spending time with his three sons – Stephen, Christian and Ajani – and listening to his vast LP collection. Shelton estimates that he owns close to 2,500 original LPs, mainly soul, R&B and jazz.

In 2007, Shelton created the L.J. Shelton Foundation for Kids. He enjoys reaching out to kids from the Boys and Girls Clubs, as well as kids from women's shelters. For the last several years, Shelton has donated tickets to home games wherever he's played to kids who have earned good grades. He has a website were fans can learn more about his foundation at www.LJShelton.com.

**TRANSACTION HISTORY:** Selected by Arizona in first round (21st overall) of 1999 NFL Draft, April 19, 1999...signed with Cardinals, Sept. 25, 1999... released by Arizona, May 18, 2005...signed one-year contract with Cleveland Browns, June 4, 2005... signed four-year contract with Miami, March 13, 2006...released by Dolphins, Feb. 11, 2008...signed two-year deal with Chargers, May 1, 2008...


**2007:** Started all 16 games at right tackle. **2006:** Started first five games of season at left tackle... played in 100th career game Sept. 17 vs. Buffalo...moved to starting right guard for Green Bay game Oct. 22 and then started remaining nine games there...Packers game was his 100th career start...only Dolphins lineman to play every offensive snap during season. 2005: Started all 16 games at left tackle for Browns...anchored line that blocked for Cleveland's first 1,000-yard rusher since 1985. 2004: In final season with Arizona, played in 12 games with nine starts at right tackle...Inactive for Sept. 12 season opener at St. Louis...placed on "Reserve-Injured" list with knee injury Dec. 14, missing final three games of season. **2003:** Started first 15 games of season, playing in all 921 offensive snaps...injured ankle Dec. 21 at Seattle, resulting in him being inactive for Dec. 29 season finale against Minnesota. 2002: Started all 16 games at left tackle...only Cardinals lineman to start every game...missed only nine offensive snaps during season...Cardinals averaged 113.9 rush yards per game

during '02 season. 2001: Started all 16 games at left tackle and played all 955 offensive snaps...key cog on line that allowed only 29 sacks on season, secondfewest in team history since league went to 16-game schedule. 2000: Started season opener at left tackle against New York Giants Sept. 3, but suffered sprained right knee during game...inactive next two games against Dallas and Green Bay...returned to starting lineup Week 4 and started final 13 games at left tackle. 1999: Did not sign rookie contract until third week of regular season...placed on "Roster-Exempt" list for next two games...made NFL debut as reserve against Giants, Oct. 10...started first-career game against New England Oct. 31 and then started next six games...injured ankle in second half of Dec. 12 game at Washington and did not play rest of year.

**COLLEGE:** First-team All-Mid-American Conference as junior and senior...second-team All-America pick by Sports Network following senior season...three-year starter as left tackle...as junior, protected blind side of current Pittsburgh Steelers QB Charlie Batch...red-shirted in 1994...played at Eastern Michigan from 1994-98...majored in telecommunications and film.

**PERSONAL:** Born in Corvallis, Oregon...lettered in football and basketball at Rochester High School in Rochester, Michigan...did not play football as senior in order to concentrate on basketball.

Games Played-Started: 1999 (9-7, Arizona); 2000 (14-14, Arizona); 2001 (16-16, Arizona); 2002 (16-16, Arizona); 2003 (15-15, Arizona); 2004 (12-9, Arizona); 2005 (16-16, Cleveland); 2006 (16-16, Miami); 2007 (16-16, Miami); Total (130-125).



# **BRANDON SILER**

Linebacker 6-2, 239 2nd NFL Season 2nd with Chargers Florida Draft 7 - '07 Evans HS Orlando, Fla.



It's not rare to see a late-round NFL draft pick find a way to contribute on special teams, but as a rookie, Brandon Siler did much more than that. He excelled in the kicking game.

After making the squad as a seventh-round pick in the 2007 draft, Siler led the Chargers with 21 special



teams tackles, seven more than the team's second-leading special teams tackler. For his efforts, the former Florida Gator earned All-Rookie

honors from Pro Football Weekly and the Pro Football Writers of America. Siler saw more action on defense as the season moved on and could see his role increase in 2008.

The unquestioned highlight of Siler's rookie year came in a Week 5 win at Denver. After the Chargers took a 7-0 lead on their opening drive, teammate Carlos Polk knocked the ball loose on the ensuing kickoff. Siler scooped up the loose ball and raced 23 yards for his first career NFL TD that gave the Bolts a 14-0 advantage.

A three-time All-Southeastern Conference selection at Florida, the Chargers may have made the steal of the 2007 NFL Draft with their selection of Siler in the seventh round. A member of the Gators' 2007 BCS national championship team, Siler elected to leave school early and make himself available for the NFL Draft following his junior season. An academic honoree as well for his work in the classroom, Siler studied criminology in Gainesville.

To get himself ready for the draft, Siler spent



several weeks training with Baltimore Ravens All-Pro linebacker Ray Lewis. And when draft day rolled around and Brandon slipped to the seventh round, it was Lewis who called him during the draft to offer words of encourage-

ment. Lewis is a native of Lakeland, Florida who attended the University of Miami, while Siler is from Orlando, less than an hour drive from Lakeland. He and Lewis maintain a close friendship.

**TRANSACTION HISTORY:** Seventh-round choice (240) by Chargers in NFL Draft, April 29, 2007... signed four-year contract with Chargers, July 25, 2007.

2007: Earned All-Rookie honors for special teams play from Pro Football Weekly and Professional Football Writers of America...combined with

Shawne Merriman for tackle for loss in Week 4 game vs. Kansas City...two-yard tackle for loss on third-andgoal play from Bolts' one-yard line helped force K.C. field goal...scored first career NFL TD Week 5 at Denver's Invesco Field, returning special teams fumble 23 yards for score...fumble had been caused by teammate Carlos Polk on Denver kickoff return and score gave Bolts 14-0 lead...showed outstanding performance in kicking game Oct. 28 vs. Houston, tying Kassim Osgood with team-high three special teams tackles, including two inside Texans' 20-yard line...helped set up Darren Sproles' 45-yard punt return for touchdown Nov. 11 against Indy by forcing Colts to start previous drive inside own 20-yard line with special teams tackle on kickoff return at their own 15-yard line...made big play to recover secondguarter muffed punt return Dec. 2 at Kansas City...led team with four special teams tackles Dec. 9 vs. Tennessee...had two special teams stops vs. Detroit

Dec. 16, including crushing open-field tackle of Aveion Cason on game's opening kickoff...tied Steve Gregory with team-high two special teams tackles against Denver Dec. 24...led squad with three special teams tackles at Oakland Dec. 30...paced squad with pair of special teams stops in Jan. 6 AFC Wild Card Playoff win over Tennessee.

**COLLEGE:** Second-team All-SEC by league's coaches and Associated Press as junior...earned third-team honors from coaches as sophomore...Academic All-District III choice in 2005...named SEC Freshman of Year by coaches in 2004 after leading Gators with 77 tackles...was only second true freshman to lead squad in tackles...also named to Scripps/Football Writers of America and *Sporting News'* Freshman All-America first team...also named to SEC Freshman Academic Honor Roll...only second true...played at Florida from 2004-06...criminology major.

**PERSONAL:** Born in Daytona Beach, Florida...one of top prep outside linebackers in nation at Evans High School in Orlando, Fla...second-team all-state selection by Florida Sports Writers Association...also saw action as tight end...named MVP of 2003 California-Florida All-Star Game after recording two interceptions... graduated from Evans with 4.2 GPA.



Year	Team	G-S	TackAsst.	Total	Sacks-Yds.	IntYds.	Long	TD	Pass Def.	
2007	San Diego	15-0	2-4	6	0-0	0-0	0	0	0	0-0
	Postseason	3-0	0-0	0	0-0	0-0	0	0	0	0-0

#### **Additional Statistics**

Tackles for Loss -2007, 1.

Special Teams Tackles - 2007, 21.

Special Teams Fumble Recoveries — 2007, 2.

Special Teams Fumble Recovery Touchdowns — 2007, 1, Oct. 7 at Denver.

#### **Additional Postseason Statistics**

Special Teams Tackles — 2007, 6.



# DEREK SMITH Linebacker Arizona State 6-2, 240 Free Agent - '08 12th NFL Season American Fork HS 1st with Chargers American Fork, UT

The Chargers made a key signing in February when General Manager A.J. Smith inked former 49ers and Redskins linebacker Derek Smith to a two-year contract. That move proved to be even more shrewd in April when it was learned that starting inside linebacker Stephen Cooper, the team's leading tackler in 2007, would be suspended for the 2008 season's first four games. Smith is the man expected to fill Cooper's shoes.

Smith will be playing his 12th NFL season in 2008. He has nine 100-tackle seasons under his belt. When Cooper returns, Smith likely will back up him and Matt Wilhelm in the Bolts' 3-4 defense. Last year when Wilhelm injured his calf in the Sept. 16 New England game and missed the following two contests, the Chargers went 0-3 in his absence. Smith will help shore up any holes should either Cooper or

Wilhelm be injured again.

A workout fanatic, Smith trains in San Diego with a personal trainer along with the team's strength and conditioning staff. While playing in San Francisco, Smith had the 49ers' strength coach help him design a replica of the 49ers weight room in the garage of his home.

C. . . . blac

A true outdoorsman from rugged American Fork, Utah, Smith's favorite pastimes include hunting and fishing. He recently purchased a kayak so that he can fish off the San Diego coastline. Smith's biggest-ever catch is a 76-pound sailfish that he caught during a trip to Mazatlan, Mexico.

Smith's wife, Taryn, is a San Diego native and for the last few years, the couple made their offseason home in the San Diego coastal suburb of Encinitas.

**TRANSACTION HISTORY:** Third-round choice of Washington Redskins (80th overall) in 1997 NFL Draft, April 19, 1997...signed three-year contract with Redskins, July 12, 1997...re-signed one-year contract with Washington April 11, 2000...signed contract with San Francisco 49ers, March 23, 2001...re-signed renegotiated contracts with 49ers Peb. 18, 2002 and March 2, 2004...signed three-year contract with San Francisco, March 5, 2006...released by 49ers Feb. 19, 2008...signed two-year contract with Chargers, Feb. 28, 2008.

**2007:** Finished year with 98 tackles...tallied 10 stops against Arizona Sept. 10 and Seattle Sept. 30... season-high 12 tackles against Baltimore Oct. 7...intercepted lone pass of season against New York Giants Oct. 21, leading to 49ers touchdown on ensuing possession...did not start Dec. 15 at Cincinnati as team opened in nickel package...inactive Dec. 30 with

shoulder injury originally suffered in Bengals game. 2006: Finished year with 93 tackles, first season of career under 100 stops...forced fumble by Lions' Roy Williams at Detroit Nov. 12...season-high nine stops against St. Louis Sept. 17, Chargers Oct. 15 and at Rams Nov. 26...left New Orleans' game Dec. 3 with hamstring injury and inactive for following games against Green Bay Dec. 10 and Seattle Dec. 14... played but did not start Week 15 vs. Arizona...inactive for season finale at Denver Dec. 31 with foot and hamstring injuries. 2005: Co-recipient of team's Bill Walsh Award as Most Valuable Plaver...shared award, which is voted by coaches, with kicker Joe Nedney...led team with 160 stops...recovered fumble in end zone for touchdown against Arizona in game played in Mexico City Oct. 2...also tied for team high with 11 stops vs. Cardinals...intercepted pass against Indianapolis' Peyton Manning Oct. 9 and tied for team-best with 10 stops...racked up season-high 17



tackles Dec. 4 against Arizona to go over 100-tackle mark for ninth-straight season...led team with 14 stops at Jacksonville Dec. 18...counted tackle for loss among 11 stops at St. Louis on Christmas Eve, stopping Steven Jackson for one-vard loss on fourth-andone play in fourth guarter of 24-20 win over Rams. 2004: Led 49ers with 167 stops...inactive for games against Arizona Oct. 10 and at New York Jets Oct. 17 with shin injury...led team with 15 stops and added half-sack against Seattle Nov. 7...scored first-career touchdown on 46-yard fumble return in fourth quarter against Miami Nov. 28...also added eight-yard sack against Dolphins and led team with 12 stops...led team with back-to-back season-high 16tackle games against Washington Dec. 19 and Buffalo Dec. 26. 2003: Logged career-high and teamrecord 189 tackles...tallied half-sack to go along with 13 stops against Chicago Sept. 7...added seven-yard sacks in consecutive weeks at St. Louis Sept. 14 and against Cleveland Sept. 21...paced squad with 15 stops against Detroit Oct. 5...led team with consecutive 15-tackle games at Green Bay (Nov. 23) and Baltimore (Nov. 30)...collected half-sack for 7.5 yard loss Dec. 7 against Arizona...matched career-best with 18 tackles and added half-sack for -6.5 vards Dec. 14 at Cincinnati. 2002: Paced squad with 138 total tackles...counted tackle for loss among team-high 11 stops against Rams Oct. 6...another tackle for loss among game-high 12 stops vs. Chargers Nov. 17...posted season-high 17 tackles, including one for loss, Dec. 15 vs. Green Bay...followed up with 15tackle effort to lead team and one stop for loss at Arizona Dec. 21...closed out season with sack at St. Louis Dec. 30...led team with 10 stops against New York Giants in Jan. 5 NFC Wild Card Playoff game...forced fumble and led all players with 11 stops week later in Jan. 12 Divisional Playoff game at Tampa Bay. 2001: Led team with 126 tackles during first season with 49ers...opened year with seasonhigh 15-tackle game Sept. 9 against Atlanta...shared sack with Jason Webster and led squad with 11 tackles at New York Jets Oct. 1...sprained knee during week in practice and missed Carolina (Oct. 7) and Atlanta (Oct. 14) contests...recorded solo sack against Detroit Nov. 4...solid all-around game at St. Louis Dec. 9 with team-high 10 stops, pass defensed, fumble recovery and half-sack...spearheaded remarkable goal line stand against Philadelphia Dec. 22, intercepting pass in end zone on sixth play run from inside twovard line...also recorded sack and 10 stops vs. Eagles. 2000: Finished second on Redskins' defense with 128 stops...opened season with sack against Carolina Sept. 3...posted season-high 12-tackle games at Giants Sept. 24 and against Tennessee Oct. 30...forced fumble in second game vs. Giants Dec. 3...recovered fumble in Dec. 24 season finale vs. Arizona 1999: Switched from MI B to OI B and led Redskins with 11 tackles for loss and finished third on team with 123 total stops...racked up season-high 18 stops Nov. 7 against Buffalo...led squad with 11 stops in NFC Divisional Playoff game at Tampa Bay Jan. 15. 1998: Second-leading tackler in Washington with 145 stops...tallied half-sack among 14 stops at Philadelphia Oct. 11...recorded season-high 19 stops at Arizona Nov. 8. 1997: Became first Redskins rookie since Andre Collins (1990) to start all 16 games...finished fourth on squad with 126 stops...collected first sack of career for nine-yard loss at Pittsburgh Sept. 7...had breakout game Sept. 14 against Arizona, recovering fumble in overtime to set up win over Cardinals and collecting first double-figure tackle game with 10 stops...posted season-high 15 tackles at Giants Dec. 13.

**COLLEGE:** Honorable mention All-Pac-10 as senior while also earning academic all-conference honors with 3.5 GPA in finance...spent first two years at Snow (UT) Junior College, earning honorable mention All-America honors, along with all-region and All-WSFL accolades...played at Snow from 1993-94 and Arizona State from 1995-96...majored in finance.

**PERSONAL:** Born in American Fork, Utah...lettered in football, baseball and wrestling at American Fork High School...football team captain and all-state and all-region pick as senior...married, Taryn...couple has son, Carson, and daughter, Cassidy.

								Pass	Fumbles
Team	G-S	TackAsst.	Total	Sacks-Yds.	IntYds.	Long	TD	Def.	ForRec.
Washington	16-16	86-40	126	2-17	0-0	0	0	1	1-2
Washington	16-16	102-43	145	0.5-2	0-0	0	0	1	1-1
Washington	16-16	84-39	123	1-7	1-0	0	0	5	0-1
Washington	16-14	88-40	128	1-5	0-0	0	0	2	1-1
San Francisco	14-14	75-51	126	3-13.5	1-0	0	0	5	0-2
San Francisco	16-16	88-50	138	1-9	0-0	0	0	5	1-1
San Francisco	16-16	105-84	189	3.5-30.5	0-0	0	0	6	0-1
San Francisco	14-14	97-70	167	1.5-8.5	0-0	0	0	1	0-2
San Francisco	16-16	106-54	160	0-0	1-13	13	0	7	1-1
San Francisco	13-12	52-41	93	0-0	0-0	0	0	0	1-0
San Francisco	15-14	54-44	98	0-0	1-4	4	0	0	0-1
Totals	168-164	937-556	1,493	13.5-92.5	4-17	13	0	33	6-13
Postseason	5-5	25-14	39	0-0	0-0	0	0	1	1-0
	Washington Washington Washington San Francisco San Francisco San Francisco San Francisco San Francisco San Francisco San Francisco	Washington     16-16       Washington     16-16       Washington     16-16       Washington     16-14       San Francisco     14-14       San Francisco     16-16       San Francisco     14-14       San Francisco     16-16       San Francisco     16-16       San Francisco     15-14       Totals     168-164	Washington         16-16         86-40           Washington         16-16         102-43           Washington         16-16         84-39           Washington         16-14         88-40           San Francisco         14-14         75-51           San Francisco         16-16         88-50           San Francisco         16-16         105-84           San Francisco         14-14         97-70           San Francisco         16-16         106-54           San Francisco         13-12         52-41           San Francisco         15-14         54-44           Totals         168-164         937-556	Washington         16-16         86-40         126           Washington         16-16         102-43         145           Washington         16-16         84-39         123           Washington         16-14         88-40         128           San Francisco         14-14         75-51         126           San Francisco         16-16         88-50         138           San Francisco         16-16         105-84         189           San Francisco         14-14         97-70         167           San Francisco         16-16         106-54         160           San Francisco         13-12         52-41         93           San Francisco         15-14         54-44         98           Totals         168-164         937-556         1,493	Washington         16-16         86-40         126         2-17           Washington         16-16         102-43         145         0.5-2           Washington         16-16         84-39         123         1-7           Washington         16-14         88-40         128         1-5           San Francisco         16-14         88-40         128         1-5           San Francisco         16-16         88-50         138         1-9           San Francisco         16-16         105-84         189         3.5-30.5           San Francisco         14-14         97-70         167         1.5-8.5           San Francisco         16-16         106-54         160         0-0           San Francisco         13-12         52-41         93         0-0           San Francisco         15-14         54-44         98         0-0           Totals         168-164         937-556         1,493         13.5-92.5	Washington         16-16         86-40         126         2-17         0-0           Washington         16-16         102-43         145         0.5-2         0-0           Washington         16-16         84-39         123         1-7         1-0           Washington         16-14         88-40         128         1-5         0-0           San Francisco         14-14         75-51         126         3-13.5         1-0           San Francisco         16-16         88-50         138         1-9         0-0           San Francisco         16-16         105-84         189         3.5-30.5         0-0           San Francisco         14-14         97-70         167         1.5-8.5         0-0           San Francisco         16-16         106-54         160         0-0         1-13           San Francisco         15-14         52-41         93         0-0         0-0           San Francisco         15-14         54-44         98         0-0         1-4           Totals         168-164         937-556         1,493         13.5-92.5         4-17	Washington         16-16         86-40         126         2-17         0-0         0           Washington         16-16         102-43         145         0.5-2         0-0         0           Washington         16-16         84-39         123         1-7         1-0         0           Washington         16-16         88-40         128         1-5         0-0         0           San Francisco         14-14         75-51         126         3-13.5         1-0         0           San Francisco         16-16         88-50         138         1-9         0-0         0           San Francisco         16-16         105-84         189         3.5-30.5         0-0         0           San Francisco         14-14         97-70         167         1.5-8.5         0-0         0           San Francisco         16-16         106-54         160         0-0         1-13         13           San Francisco         16-16         106-54         160         0-0         1-13         13           San Francisco         15-14         54-44         98         0-0         1-4         4           Totals         168-164         937-55	Washington         16-16         86-40         126         2-17         0-0         0         0           Washington         16-16         102-43         145         0.5-2         0-0         0         0           Washington         16-16         84-39         123         1-7         1-0         0         0           Washington         16-16         88-40         128         1-5         0-0         0         0           San Francisco         14-14         75-51         126         3-13.5         1-0         0         0           San Francisco         16-16         88-50         138         1-9         0-0         0         0           San Francisco         16-16         105-84         189         3.5-30.5         0-0         0         0           San Francisco         14-14         97-70         167         1.5-8.5         0-0         0         0           San Francisco         16-16         106-54         160         0-0         1-13         13         0           San Francisco         15-14         54-44         98         0-0         0-0         0         0           San Francisco         15-14	Team         G-5         TackAsst.         Total         Sacks-Yds.         IntYds.         Long         TD         Def.           Washington         16-16         86-40         126         2-17         0-0         0         0         1           Washington         16-16         102-43         145         0.5-2         0-0         0         0         1           Washington         16-16         84-39         123         1-7         1-0         0         0         5           Washington         16-14         88-40         128         1-5         0-0         0         0         2         2           San Francisco         14-14         75-51         126         3-13.5         1-0         0         0         5         5           San Francisco         16-16         88-50         138         1-9         0-0         0         0         5         5           San Francisco         16-16         105-84         189         3.5-30.5         0-0         0         0         6           San Francisco         14-14         97-70         167         1.5-8.5         0-0         0         0         1

# Derek Smith, continued

#### Single-game Highs

Tackles — 18, three times, Last: at Cincinnati, Dec. 14, 2003 Sacks - 1, 12 times, Last: vs. Miami, Nov. 28, 2004 Interceptions — 1, four times, Last: at New York Giants, Oct. 21, 2007 Interception Return Yards — 13, vs. Indianapolis, Oct. 9, 2005

#### Postseason Single-game Highs

Tackles — 11, twice, Last: at Tampa Bay, Jan. 12, 2003

#### Additional Statistics

Special Teams Tackles — 1997, 5; 1998, 6; 1999, 4; 2002, 1; 2003, 3; 2007, 2; Total, 21. Special Teams Forced Fumbles — 2003, 1.



# DARREN SPROLES

Running Back-Kick Returner Kansas State 5-6, 181 4th NFL Season 4th with Chargers

Draft 4 - '05 Olathe North HS Olathe, Kan.

On a personal level, there weren't many better stories in the NFL in 2007 than Darren Sproles.

After a stellar rookie year in 2005, the Kansas State product broke his ankle in the first preseason game of 2006 and the injury caused him to miss the entire season. Sproles fought his way back, regained his job as the Chargers' top return man in 2007 and performed so well that he was named as a second alternate to the AFC Pro Bowl squad.

Sproles finished the season ranked fifth in the NFL in kickoff return average (27.2 yards per return)



and seventh in punt return average (9.5 yards per return). At the end of the year, his teammates honored him with the Ed Block Courage Award in recognition of the way Sproles battled

back from injury.

In addition to rehabbing the ankle, Sproles devoted himself to improving his game during his year-long absence from the field. Following a rookie season in which he occasionally had problems fielding punts cleanly, Sproles spent the offseason with a member of the Chargers' equipment staff feeding him punts through the team's JUGS machine. Sproles would spend as many as four days a week on the field and estimates that he fielded close to 2,000 punts last spring. The work paid off as he didn't bobble a single kick in 2007.

Late in the season, Sproles saw his opportunities increase on offense. He posted the first 100-yard rushing game of his career on Dec. 16 against the Detroit Lions (122 yards and two touchdowns), and in the postseason he scored a 56-yard touchdown on a screen play that gave the Chargers a 21-17 lead in their Divisional Playoff win over the Indianapolis Colts.

His breakout game, however, came in an earlier meeting against the Colts. On a rainy November night in San Diego, Sproles electrified a national-television audience on NBC's Sunday Night Football by returning a punt and a kickoff for touchdowns to help lead the Bolts to a 23-21 win over the defending Super Bowl Champions. He became just the ninth player in NFL history to return a punt and a kickoff for a touchdown in the same game.

Coming out of Kansas State. Sproles was one of the most prolific runners and all-purpose performers in college football history. He set nearly every school



record imaginable - 23 in all - and he is regarded by many as the best player in the 110-year history of Kansas State football.

Darren plays the game with a heavy heart and an angel on his shoulder. On April 25, 2004, he lost one of his greatest supporters when his mom, Annette, died at the age of 41 after a five-year battle with cancer. To honor their late mother. Darren and his brother. Terence, wear charms that read "RIP Mom."

The loss of his mother is one reason that Sproles is an active participant in the San Diego community. Last November he hosted a "Thanksgiving with Darren Sproles" dinner for patients and their families at San Diego's Rady Children's Hospital.

Darren further honored his mother when he bypassed potential NFL riches following his junior season and returned to Kansas State to complete his degree in speech pathology. In college, school officials arranged for him to work with a speech pathologist because he was uncomfortable and stuttered during

interviews. Darren also spoke with basketball great and San Diego native Bill Walton, who had a stuttering problem many years ago and is now an NBA analyst. Darren lends his name and support to the Stuttering





Foundation of America

Darren's nickname is "Tank," which came from his family because he weighed 10 pounds at birth. The first time Tank picked up a football in a game at the age of 9, he ran 80 yards for a touchdown in a Pop Warner game.

Darren still maintains close ties to Gene Wier, his

former high school coach at Olathe North High School. During the summers while he was in college, Darren would return to his alma mater to volunteer at football camps and lift weights with the players. Darren has said that he would like to coach high school football after his playing career comes to an end.

**TRANSACTION HISTORY:** Fourth-round choice (130) by San Diego, April 24, 2005...signed four-year contract, July 26, 2005.

2007: Named second-alternate to AFC Pro Bowl squad...team's recipient of Ed Block Courage Award after returning from broken ankle to play entire 2007 season...NFL's fifth-leading kickoff returner (27.2 avg) and seventh-leading punt returner (9.5)...helped ignite Chargers' first touchdown drive at Denver Week 5 with season-long 23-vard punt return...season-long 43-yard kickoff return Week 8 at Minnesota...Special Teams Player of Week for AFC and USA Today.com, and Pro Football Weekly's NFL Player of Week after returning kickoff and punt for touchdown Nov. 11 vs. Indianapolis on NBC Sunday Night Football...89-yard kickoff return for touchdown on the opening play Colts game was Chargers' first KOR TD since Tim Dwight had 87-yard return for touchdown on Sept. 19, 2004 against New York Jets...was Sproles' first career kickoff return for TD...scored again later in first guarter on 45-yard punt return...Chargers' first PR TD since Dwight's 84yarder Sept. 9, 2001 against Washington...it too was first career punt return for touchdown...became ninth player in NFL history to score on kickoff and punt return for touchdown in same game...former Cleveland Brown Bobby Mitchell is only other player to score both return TDs in first quarter, doing so against Philadelphia on Nov. 23, 1958...took over for Tomlinson in second half of Dec. 16 game vs. Detroit and rushed for team-high 122 yards and two touchdowns...were first two career rush TDs. scoring on runs of one and 11 yards...combined with Tomlinson (116 yards) marked first time in team history two running backs had 100 yards in same game...broke off career-long 34-yard run during first touchdown drive...he and LT (116 yards, two touchdowns) became first pair of running backs to rush for at least 116 yards and two scores in same game since Tank Younger and Dan Towler of Los Angeles Rams on Oct. 24, 1954 vs. Chicago...was first time two Chargers running backs had two rush TDs each in same game since James Brooks and Chuck Muncie at Cleveland on Dec. 5, 1982...also had 56-vard TD catch-and-run on screen pass in middle of fourth quarter negated by penalty...averaged career-best 46.7 yards per kickoff return on three returns at Oakland Dec. 30...helped set up two second-half FGs with returns of 61 and 54 vards...gave Chargers 21-17 lead over Indianapolis on final play of third quarter of AFC Divisional Playoff game at RCA Dome with 56-yard touchdown catch and run on screen play...helped set up late secondguarter field goal in AFC Championship Game at New England with consecutive runs of eight and 26 yards on draw plays...40-yard Nate Kaeding field goal at end of drive helped Bolts get within 14-9 at halftime. 2006: Spent entire season on "Reserve-Injured" list after suffering broken ankle on punt return during Chargers Aug. 12 preseason opener vs. Green Bay. **2005:** Averaged 36.5 yards on four kickoff returns with long of 49 yards in season opener against Dallas...49-yard return on opening kickoff of third guarter helped set table for Keenan McCardell touchdown catch to give San Diego 21-14 lead...46-yard return later in third quarter set up Nate Kaeding 33-yard field goal that gave Chargers 24-21 lead...seasonlong 58-yard kickoff return in fourth guarter against New York Giants Sept. 25 led to LaDainian Tomlinson touchdown six plays later and 42-23 lead... 21-yard run on third-and-two play in third quarter on lone carry of night kept drive alive and helped set up Drew Brees to Antonio Gates touchdown that gave Bolts 35-20 lead...averaged 33.5 yards on four kickoff returns against Giants...injured ankle at end of New England game Oct. 2...averaged impressive 31.4 yards per return on five kickoffs against Pittsburgh on Monday Night Football Oct. 10...48-yard return in second quarter ignited drive that set up Gates touchdown to help Chargers overcome 14-0 deficit... inactive Week 6 at Oakland nursing ankle injury... 31-yard kickoff return in fourth quarter of 28-20 win over Kansas City Oct. 30 helped set up touchdown to give Bolts 28-13 lead after Chiefs had climbed to within 21-13...50-yard kickoff return helped set up field goal to give Chargers final points in 31-26 win over New York Jets on Nov. 6...posted 47-yard kickoff return against Washington Nov. 27.

**COLLEGE:** Holds virtually every school record for career, single-season and single-game rushing and all-purpose yards...set school marks with 48 total touchdowns and 45 rushing scores...racked up five 200-yard rushing games and 24 100-yard games... offensive MVP of North team in 2005 Senior Bowl...named Wildcats Offensive MVP 2003-04 and co-MVP in 2002...first-team All-Big 12 by Associated Press in 2004...second-team all-conference by league coaches, *Kansas City Star, Dallas Morning News, Austin American-Statesman, Fort Worth Star-Telegram* and *San Antonio Express News* in 2004...Big 12 Player of Year by *College Football News* in 2003 after

# Darren Sproles, continued

leading nation with school-record 1,986 rushing yards and 2,735 all-purpose yards... fifth in voting for Heisman Trophy, third for Associated Press Player of Year and runner up for Doak Walker Award as nation's top running back in 2003...first-team All-America by Associated Press, Sports Illustrated and NFL Draft Report in 2003...first running back and 10th player in KSU history named first-team All-America by AP...first-team all-conference in '03 by league coaches, AP, Kansas City Star, Dallas Morning News, Fort Worth Star-Telegram, Austin American-Statesman, San Antonio Express-News, ESPN.com and College Football News...Big 12 Special Teams Player of Week after 63-yard punt return for score against Kansas Oct. 25, 2003...Big 12 Offensive Player of Week after 273-yard rushing game against Missouri Nov. 22. 2003...racked up 235 vards rushing and 88 yards receiving, including 60-yard touchdown catch in 2003 Big 12 Championship Game against top-ranked Oklahoma...second-team All-Big 12 in 2002 by league's coaches, AP, Austin Āmerican

Statesman, Dallas Morning News and Kansas City Star...finished career at KSU with 4,979 rushing yards, 80 rushing touchdowns, 609 yards receiving, two touchdown catches, 846 kickoff return yards, 378 punt return yards, one punt return touchdown and 6,812 all-purpose yards...played at Kansas State from 2001-04...earned degree in speech pathology.

**PERSONAL:** Born in Waterloo, lowa...named Kansas Player of Year by *USA Today* and Kansas Hall of Fame Player of Year as senior at Olathe North High School in Olathe, Kansas in 2000...winner of Thomas A. Simone Trophy given to top big-class football player in Kansas City metro area...named All-America by *Student Sports Magazine...*named to All-Class Kansas Top-11 Team...*Kansas City Star* Player of Year in 1999 and 2000...two-time all-state, all-metro and All-Sunflower League selection...as senior, led Olathe North to fourth Kansas 6A state title in five years... rushed for 5,230 yards and 79 touchdowns during prep career.

# DARREN'S BIG NIGHT ON SUNDAY NIGHT FOOTBALL

Last November 11, Darren Sproles electrified a national-television audience on NBC's Sunday Night Football when he returned a punt and a kickoff for touchdowns to help the Chargers beat the Indianapolis Colts, 23-21. At the time, Sproles became only the ninth player in NFL history to return a punt and a kickoff for a touchdown in the same game. The other eight are listed below. Incidentally, just two weeks after Sproles achieved this remarkable feat. Chicago Bears return man Devin Hester became the

Team

10th player in league history to record the feat with a punt and a kickoff return for touchdown against the Denver Broncos on Nov. 25.

Date		<u>Player</u>
Oct. 31,	1995	Jimmy Patton
Nov. 23,	1958	Bobby Mitchell
Dec. 3,	1961	Al Frazier
Dec. 3,	1967	Gale Sayers
Nov. 2,	1969	Travis Williams
Dec. 17,	1977	Eddie Payton
Oct. 13,	2002	Michael Lewis

Jimmy Patton

Bobby Mitchell

Al Frazier

Denver Broncos

Gale Sayers

Travis Williams

Eddie Payton

Michael Lewis

Dante Hall

Danten Sproles

San Diego Chargers

San Diego Chargers

San Dies Siants

San Diego Chargers





Dec. 8, 2002

Nov. 11, 2007





			Rushing				Receiving			
Year	Team	G-S	NoYds.	Avg.	Long	TD	NoYds.	Avg.	Long	TD
2005	San Diego	15-0	8-50	6.3	21	0	3-10	3.3	6	0
2006	San Diego	0-0	Reserve-In	jured (ank	de)					
2007	San Diego	15-0	37-164	4.4	34	2	10-31	3.1	14	0
	Totals	30-0	45-214	4.8	21	2	13-41	3.2	14	0
	Postseason	3-0	4-35	8.8	26	0	3-61	20.3	56t	1

	<b>Kickoff Returns</b>			Punt Returns							
Year	NoYds.	Avg.	Long	TD	NoYds.	FC	Avg.	Long	TD		
2005	63-1,528	24.3	58	0	18-108	5	6.0	23	0		
2007	37-1,008	27.2	89t	1	24-229	2	9.5	45t	1		
Postseason	10-223	22.3	30	0	5-28	2	5.6	13	0		



#### Single-game Highs

Rushing Attempts — 25, vs. Detroit, Dec. 16, 2007 Rushing Yards — 122, vs. Detroit, Dec. 16, 2007 Rushing Long — 34, vs. Detroit, Dec. 16, 2007 Rushing Touchdowns — 2, vs. Detroit, Dec. 16, 2007 Rushing Long Touchdown — 11t, vs. Detroit, Dec. 16, 2007 Receptions - 4, vs. Denver, Dec. 24, 2007 Receiving Yards — 14, vs. Kansas City, Sept. 30, 2007 Receiving Long - 14, vs. Kansas City, Sept. 30, 2007 Kickoff Returns — 6, three times, Last: vs. Kansas City, Sept. 30, 2007 Kickoff Return Yards - 161, vs. Kansas City, Sept. 30, 2007 Kickoff Return Long — 89t, vs. Indianapolis, Nov. 11, 2007 Kickoff Return Touchdowns — 1, vs. Indianapolis, Nov. 11, 2007 Punt Returns — 3, six times, Last: vs. Baltimore, Nov. 25, 2007 Punt Return Yards — 45, vs. Indianapolis, Nov. 11, 2007 Punt Return Long — 45t, vs. Indianapolis, Nov. 11, 2007 Punt Return Touchdowns — 1, vs. Indianapolis, Nov. 11, 2007 Fair Catches — 2, twice, Last: vs. Kansas City, Oct. 30, 2005

#### Postseason Single-game Highs

Rushing Attempts — 3, at New England, Jan. 20, 2008
Rushing Yards — 34, at New England, Jan. 20, 2008
Rushing Long — 26, at New England, Jan. 20, 2008
Receiving Long — 26, at New England, Jan. 20, 2008
Receiving Yards — 56, at Indianapolis, Jan. 13, 2008
Receiving Touchdowns — 1, at Indianapolis, Jan. 13, 2008
Receiving Touchdowns — 1, at Indianapolis, Jan. 13, 2008
Kickoff Returns — 4, twice, Last: at New England, Jan. 20, 2008
Kickoff Return Vards — 99, at Indianapolis, Jan. 13, 2008
Kickoff Return Long — 30, at Indianapolis, Jan. 13, 2008
Punt Return Yards — 16, at New England, Jan. 20, 2008
Punt Return Yards — 16, at New England, Jan. 20, 2008
Punt Return Long — 13, at New England, Jan. 20, 2008
Fair Catches — 2, vs. Tennessee, Jan. 6, 2008

2007 Gam	e-By-Game		Kickoff Returns						Punt Returns					
Date	Opponent	No.	Yards	Avg.	Long	TD	No.	Yards	FC	Avg.	Long	TD		
09/09	Chicago	1	22	22.0	22	0	0	0	0	0.0	Ō	0		
09/16	at New England	1	20	20.0	20	0	1	0	0	0.0	0	0		
09/23	at Green Bay	3	76	25.3	39	0	1	3	0	3.0	3	0		
09/30	Kansas City	6	161	26.8	42	0	3	28	0	9.3	20	0		
10/07	at Denver	2	49	24.5	27	0	2	27	0	13.5	23	0		
10/14	Oakland	1	18	18.0	18	0	3	29	0	9.7	21	0		
10/28	Houston	2	54	27.0	31	0	2	17	0	8.5	10	0		
11/04	at Minnesota	4	122	30.5	43	0	2	29	0	14.5	19	0		
11/11	Indianapolis	3	125	41.7	89t	1	1	45	1	45.0	45t	1		
11/18	at Jacksonville	2	15	7.5	15	0	3	17	0	5.7	7	0		
11/25	Baltimore	2	59	29.5	32	0	3	17	1	5.7	7	0		
12/02	at Kansas City	2	40	20.0	24	0	2	3	0	1.5	3	0		
12/09	at Tennessee		- 1	nactive										
12/16	Detroit	3	63	21.0	29	0	0	0	0	0.0	0	0		
12/24	Denver	2	44	22.0	24	0	0	0	0	0.0	0	0		
12/30	at Oakland	3	140	46.7	61	0	1	14	0	14.0	14	0		
	Totals	37	1008	27.2	89t	1	24	229	2	9.5	45t	1		
01/06	Tennessee+	2	40	20.0	22	0	2	12	2	6.0	10	0		
01/13	at Indianapolis+	4	99	24.8	30	0	0	0	0	0.0	0	0		
01/20	at New England+	4	84	21.0	23	0	3	16	0	5.3	13	0		
	Totals	10	223	22.3	30	0	5	28	2	5.6	13	0		

2005 Gan	2005 Game-By-Game		Kickoff Returns					Punt Returns						
Date	Opponent	No.	Yards	Avg.	Long	TD	No.	Yards	FC	Avg.	Long	TD		
09/11	Dallas	4	146	36.5	49	0	2	25	0	12.5	14	0		
09/18	at Denver	3	71	23.7	27	0	1	0	0	0.0	0	0		
09/25	at New York Giants	4	134	33.5	58	0	2	10	0	5.0	6	0		
10/02	at New England	4	80	20.0	29	0	3	24	0	8.0	14	0		
10/10	Pittsburgh	5	157	31.4	48	0	2	11	2	5.5	8	0		
10/16	at Oakland			Inactive										
10/23	at Philadelphia	5	81	16.2	20	0	1	8	0	8.0	8	0		

Continued next page

# The state of the s

# Darren Sproles, continued

10/30	Kansas City	4	84	21.0	31	0	3	29	2	9.7	23	0
11/06	at New York Jets	6	145	24.2	50	0	0	0	0	0.0	0	0
11/20	Buffalo	3	51	17.0	17	0	2	0	1	0.0	2	0
11/27	at Washington	5	128	25.6	47	0	0	0	0	0.0	0	0
12/04	Oakland	2	63	31.5	35	0	0	0	0	0.0	0	0
12/11	Miami	6	145	24.2	31	0	2	1	0	0.5	1	0
12/18	at Indianapolis	4	71	17.8	22	0	0	0	0	0.0	0	0
12/24	at Kansas City	4	85	21.3	26	0	0	0	0	0.0	0	0
12/31	Denver	4	87	21.8	26	0	0	0	0	0.0	0	0
	Totals	63	1,528	24.3	58	0	18	108	5	6.0	23	0



Denotes postseason game

# **LaDAINIAN TOMLINSON**

Running Back 5-10, 221 8th NFL Season 8th with Chargers Texas Christian Draft 1 - '01 University HS Waco, Tex. 21

LaDainian Tomlinson is the National Football League's preeminent superstar and represents all that is good about football players and professional athletes, both on and off the field.

In 2006, Tomlinson won the NFL's Most Valuable Player and Man of the Year Awards. He became only



the second player to win both awards in the same season, joining Walter Payton, for whom the Man of the Year Award is named. Payton won both awards in 1977.

"LT," as he is known by his legion of fans around the world, had yet

another stellar season on the field in 2007. Tomlinson became the first player to lead the NFL in rushing in back-to-back years since Edgerrin James in 1999 and 2000. While his 1,474 yards were good enough to claim the second rushing title of his career, it was only LT's fourth-highest single-season total. Tomlinson's 15 rushing touchdowns were also a league best.

As the season drew to a close, the awards and recognition poured in for LT as usual. In addition to earning Pro Bowl honors for the fourth-consecutive season and fifth time in his career, Tomlinson was named first-team All-Pro by the Associated Press and Sporting News, All-NFL by Pro Football Weekly and the Professional Football Writers of America and his teammates unanimously voted him Chargers Most Valuable Player and Offensive Player of the Year.

Tomlinson has a deep appreciation for the history of the NFL and over the last couple years, he's seen his name join many of his childhood heroes in the record books. In 2007, he surpassed the likes of Walter Payton and Jim Brown on the NFL's all-time rushing touchdowns list.

LT enters 2008 ranked third in the category and needs only eight scores to tie Marcus Allen for second all-time. With 10,650 career rushing yards and 14,025

career scrimmage yards, Tomlinson ranks 18th and 21st, respectively, on the NFL's all-time lists and will likely pass several big names in 2008.

When LT passed the 1,000-yard mark in 2007, he joined Eric Dickerson (1983-89), Barry Sanders





(1989-98) and Curtis Martin (1995-04) as the only players in NFL history to begin careers with seven-or-more-consecutive 1,000yard seasons. In surpassing 1,200 yards, he also joined Dickerson as only the second player in NFL history

to rush for more than 1,200 yards in each of their first seven seasons in league.

Passing along values that were instilled at an early age by his mom, Loreane, Tomlinson and his wife, LaTorsha, have teamed up to become community leaders in both San Diego and their native Texas. Together, they oversee the Tomlinson Touching Lives Foundation. The foundation hosts events throughout the year, including youth football camps in San Diego and Texas, a golf tournament, a fishing trip for kids from The Monarch School for homeless and at-risk teens in San Diego, a Thanksgiving program in which they provide more than 2,100 San Diego families with complete holiday dinners and a Christmas program in which they give away more than 1,500 holiday gifts to the patients at San Diego's Children's Hospital and Health Center. At each Chargers' home game, LT hosts "The 21 Club," where he invites 21 kids from San Diego youth groups and nonprofit organizations to attend a game. After the game, LT invites the children down to the field where they get a one-onone visit with their football hero.

Another important branch of the Touching Lives Foundation is the "School is Cool Scholarship

Fund," which awards 30 annual scholarships to college-bound students based on academics. community involvement and volunteerism. Of the 30 students selected by Tomlinson each year, 15 are selected from San Diego and 15 are chosen from LT's alma mater, University High School in Waco, Texas. Proceeds from his annual golf tournament help support the scholarship fund. The Foundation has also sponsored students from Morse High School in San Diego to participate in a summer business program at Columbia University, where the students received entrepreneurial training.

Another cause which is close to Tomlinson's heart is the Make-A-Wish Foundation. Several times over the last few years.

Tomlinson has spent MAKE (A) time with children facing

life-threatening illnesses whose wish is to spend a day with the Chargers' superstar rusher.

In April, Tomlinson was honored at the Muhammad Ali Celebrity Fight Night XIV in Phoenix, a nationallyrenowned charity event that raises money for the Muhammad Ali Parkinson Center and numerous other charities. Tomlinson was honored along with actor Kevin Costner, recording artist Reba McEntire and longtime recording industry executive Clive Davis.

Just seven seasons into what appears to be a sure Hall of Fame career, Tomlinson has already left an indelible mark on the game. En route to his selection as the Chargers' first-ever Associated Press MVP in 2006. LT became the first player in team history to win the league's rushing title with 1,815 yards. He racked up 2,323 total yards from scrimmage, the sixth-highest single-season total in league history. He set a total of 13 new NFL records and added six new team records to his resume. He went to his third-straight and fourth-career Pro Bowl, and led the Chargers to a franchise-record 14 wins and their second AFC West title in three years. Along the way, Tomlinson helped the Bolts set a new team scoring record and he completely obliterated the NFL's single-season scoring record of 186 points, which had stood in place since the leaendary Paul Hornung established it way back in 1960. Tomlinson also helped the Bolts shatter the team's rushing record as the 2006 unit racked up 2,578 yards, easily surpassing the previous team mark of 2,257 yards in 1990. It marked the fifth year in a row that the Bolts had rushed for more than 2,000 yards, tied with Denver for the NFL's longest active streak. That streak ended in 2007 for the Broncos, but the Chargers amassed 2,039 yards to extend the league's longest streak to six seasons (2002-07).

In 2005, Tomlinson tied Lenny Moore's NFL record by scoring a touchdown in 18 straight games and he

set a new NFL record by scoring a rushina touchdown in 14 straight games during that stretch. After setting the rushing touchdowns mark on Sept. 18 in Denver, the Pro



Football Hall of Fame in Canton, Ohio requested LT's game-worn jersey.

Also during the '05 season, LT had a chance to stand alongside two of the greats in Chargers history. In the season finale against Denver, LT scored his 20th touchdown of the season, breaking Chuck Muncie's then 24-year-old team record for the most touchdowns in a season, a mark which Muncie established way back in 1981. Coincidentally, Muncie was at the game that day and afterward greeted LT on the sidelines to congratulate the team's new touchdown king. Tomlinson also shared the spotlight that day with another Charger great as he moved past Lance Alworth to become the team's all-time leader in career vards from scrimmage. Though Alworth wasn't at the game to congratulate LT, the two met earlier in the season when Alworth had his No. 19 jersey retired by the club.

Jersey retirement is a subject LT was familiar with as he also had a jersey retired in 2005. During the team's November bye week, Tomlinson returned to his alma mater. TCU. where he was honored with "LT Dav" at the school's Amon Carter Stadium. At halftime of the Horned Frogs' game against UNLV, a ceremony was held at midfield during which LT was joined by nearly 50 former teammates. His No. 5 Horned



Frogs jersey was honored so that no other player will ever be allowed to wear that number without Tomlinson's approval. During the ceremony, a highlight video was

shown and Tomlinson was serenaded by the capacity crowd with an "LT" chant.

While 2006 was filled with career highlights for LT, 2007 began with disappointment for the Chargers superstar. On a Friday afternoon in late February, a life-changing incident took place when LT's father, Oliver, and his older stepbrother, Ronald McClain, were tragically killed in a single-car accident near Waco, Texas,

Away from football, Tomlinson enjoys quiet time at home. He and LaTorsha own a home in the San Diego suburb of Poway where they live with their three dogs: Coco, Fendi and Sweetness. Coco is a teacup poodle; Fendi is a miniature Yorkshire terrier, and Sweetness is a pit bull named after Walter Payton. A superstar's house wouldn't be complete without a sports memorabilia room and LT's includes autographed helmets from some of his favorite NFL players, including Payton, Jim Brown and Barry Sanders.

When wildfires ravaged San Diego in October 2007 for the second time in five years, many of the Chargers' players and staff were affected, but none perhaps as perilously close as Tomlinson. He and LaTorsha were forced to flee their home in the middle of the night with little more than the clothes on their backs as flames roared toward their home. Thankfully though, firefighters waged a heroic battle,



stopping the fire at the Tomlinson's back fence, preserving the home and all of its contents, including LT's memorabilia collection.

In December, long after the fires were put out, Tomlinson hosted an event to support the first responders and volunteers who helped fight the fires. He also donated 300 flat-screen televisions to families that lost their homes in the fires.

Tomlinson enjoys traveling and going to the movies for his weekly date nights with LaTorsha. Past travels

have included trips to Hawaii, Jamaica, Mexico Costa Rica and the Bahamas, and he is planning to attend the 2008 Major League Baseball All-Star Game at Yankee Stadium in New York.

LT's individual hobbies include playing basketball and golf. Like many of his teammates, Tomlinson also has an interest in classic cars and owns a restored 1964 cherry-red Chevy Impala, complete with a hydraulic lift kit.

**TRANSACTION HISTORY:** First-round pick (5) by Chargers, April 21, 2001...signed with Chargers, Aug. 23, 2001...signed eight-year contract with Chargers, Aug. 14, 2004.

2007: Named first-team All-Pro by Associated Press, Sporting News and ESPN.com...All-NFL by USA Today Sports Weekly, and All-NFL and All-

AFC by Pro Football Weekly and Professional Football Writers of America...selected as starter for AFC Pro Bowl squad...named Chargers Most Valuable Player and

Offensive Player of Year...won NFL rushing title with 1,474 yards and led NFL with 15 rushing touchdowns...scored 18 total touchdowns to rank second in NFL behind New England's Randy Moss...ranked second in league with 1,949 total yards from scrimmage behind Philadelphia's Brian Westbrook (2,104 yards)...also had second-most first downs (96) in NFL to Westbrook's 104...threw 17-yard touchdown pass to Antonio Gates to give Chargers 7-0 lead late in the third guarter of season opening win vs. Chicago...was seventh-career TD pass, second-most all-time by non-quarterback...one series later, scored first TD of season on seven-yard run for final points in 14-3 win...21-yard touchdown catch at Green Bay Sept. 23 gave Bolts 21-17 lead midway through third guarter....scored Chargers' first touchdown of day on Sept. 30 vs. Kansas City on five-yard run...was 114th career TD, good for sole possession of 11th place on League's all-time TDs list...finished first half with 116 yards and game with 132 yards for first 100-yard game of season and 40th of career, including playoffs...was first 100-yard half since first half of Dec. 24. 2006 game at Seattle...he went over 100 yards on 37-yard run in second quarter that helped set up field goal on final play of first half...was Tomlinson's longest run of the season...raised career rushing total at end of game to 9,438 and moved past Earl Campbell (9,407) and into 23rd place on NFL's all-time rushing yardage list....tallied season-high 73 yards receiving Week 5 at Denver...included 36-yard catchand-run on first-quarter screen play that helped set up touchdown and was ninth-longest receiving play of his career...also added 29-yard catch-and-run on another screen play that ultimately led to Nate Kaeding field goal...Sports Illustrated.com Offensive Player of Week and Stud of Week by USA **Today.com** after tying career high with four rushing touchdowns against Oakland Oct. 14...were 103rd-106th of his career...scored from 3, 27, 13 and 41 yards...salted away game with 41-yard TD run to give Bolts 28-14 lead with 2:43 left in fourth guarter...carried four times for 73 yards on game-deciding drive...in Raiders' game, moved past John Riggins (fifth all-time, 104 TDs, 1971-85) and into tie with Jim Brown (106 TDs, 1957-65) for fourth place on league's all-time rushing TDs list...also raised his career TD total (rushing and receiving) to 118, again moving past Riggins (116) on list and into 10th place...finished afternoon with 198 yards rushing, eighth-career 100-yard game vs. Oakland...went over 100-yard mark during 13-yard TD run in third guarter...was sixth-best rushing performance of his career and second-best against Oakland...added 16 vards as receiver to finish afternoon with 214 total yards from scrimmage for 12th career 200-yard game...scored touchdown on one-yard run Nov. 4 at Minnesota for 107th career rushing touchdown to move into sole possession of fourth place on NFL's all-time list, breaking tie with Jim Brown...gave Chargers 23-0 lead over defending Super Bowl Champion Indianapolis Colts on Nov. 11 with four-yard touchdown run...scored touchdown on six-yard run on opening series of third guarter at Jacksonville Nov. 18...helped set up score with 34-yard catch-and-run on screen during drive...finished game with season-high 93 yards receiving, tying Chris Chambers for team high...rushed for 77 yards Nov. 25 against Baltimore to raise career total to 10.048...tied Emmitt Smith as fourth fastest player in NFL history to rush for 10,000 yards (106 games)...surpassed 10,000-yard mark during 36-yard run in third guarter...became 23rd player to reach 10K milestone...named FedEx Ground NFL Player of Week and Stud of Week by **USA Today.com** after surpassing 1,000-yard mark with 177 rushing yards in 24-10 win at Kansas City Dec. 2...scored two touchdowns against Chiefs (31 and 28 yards), 110th and 111th of his career to move past boyhood hero Walter Payton (110) and into third place on NFL's all-time rushing touchdowns list...they were his 10th and 11th rushing touchdowns of season...marked seventh consecutive



season with 10-or-more rushing TDs...he's only player in NFL history to begin career with more than four straight 10+ touchdown seasons...both touchdowns against Chiefs came in second half to break 10-10 tie at half...were only scores by either team in final two guarters...helped set up final touchdown with 34vard run, going over 1,000 yards on that carry...in doing so, joined Eric Dickerson (1983-89), Barry Sanders (1989-98) and Curtis Martin (1995-04) as only players in NFL history to begin careers with seven or more 1,000-yard seasons...went over 100 yards for day on 12-yard run in third guarter...marked sixth-career 100-yard game vs. Chiefs and second of 2007 season...scored game-winning touchdown on 16-yard run in overtime at Tennessee on Dec. 9...became first player in NFL history with three game-winning TDs in OT...game winner was second touchdown of game, having scored on seven-yard catch midway through fourth quarter to bring Bolts to within seven points at 17-10...finished game with 146 yards rushing for fourth 100-yard game of season and second in as many weeks...146 yards rushing was most allowed by Titans in 2007...rushed for 119 of 146 yards in second half and overtime...added 27 vards receiving, including key nine-yard catch to two yard line on late fourth-quarter game-tying touchdown drive...opened third quarter with game-long 32-yard run to kick start field goal drive for Bolts' first points of game...scored two touchdowns against Detroit Dec. 16, 126th and 127th of career to move past Hall of Famers, Walter Payton (125) and Jim Brown (126) and into seventh place on NFL's all-time touchdowns list...TDs were runs of six and two yards...rushed for 116 yards against Lions, all in first half, and finished day with 1,311 yards for season...in surpassing 1,200 yards on 11-yard run in first quarter, he joined another Hall of Famer, Eric Dickerson, as only two players in NFL history to rush for more than 1,200 yards in each of their first seven seasons in league...also raised career rushing total to 10,487 vards to move into 19th place on NFL's all-time rushing list...started day ranked 21st, but during game, made his way past Eddie George, who had been 20th with 10,441 yards and Tiki Barber, who had been 19th with 10,449 yards...was third-straight 100-yard game...late in second guarter, had season-long 49yard run to nine on third-and-one play to help set up Bolts' final touchdown of first half...was 25th straight game with run of at least 10 yards and fourth straight with run of at least 30 yards...combined with Darren Sproles (122 yards, two touchdowns) to become first pair of running backs to rush for at least 116 yards and two scores in same game since Tank Younger and Dan Towler of Los Angeles Rams on Oct. 24, 1954 vs. Chicago...was first time two Chargers running backs had two rush TDs each in same game since James Brooks and Chuck Muncie at Cleveland on Dec. 5, 1982...scored 15th rushing TD of season against Denver Dec. 24 on ESPN Monday Night Football on 17-yard run in first guarter to extend streak of 15-TD

seasons to four...rushed for 107 yards against Broncos in just over one half of game for fourth-straight 100-yard game...was fifth-career 100-yard game vs. the Broncos...had 16-yard run on first offensive series of night to stretch streak of games with rush of 10 vards or longer to 26...rushed for 56 yards at Oakland Dec. 30 to move past Ricky Watters (10,643) and into 18th place on NFL's all-time rushing list...finished Raiders game with 63 scrimmage yards to surpass 14,000 scrimmage yards for career...scored touchdown on opening drive of game, catching seven-yard TD pass from Rivers...scored game-clinching fourthquarter touchdown on one-yard run on fourth-andgoal play from one-yard line in Jan. 6 AFC Wild Card Playoff Game vs. Tennessee...scored on patented leap over pile and was given touchdown after secondeffort to stretch out ball beyond goal line...he helped ignite that touchdown drive with 12-yard run on second-and-10 play on second play of drive...his TD gave Bolts 17-6 lead midway through final guarter...started AFC Divisional Playoff Game at Indianapolis but was forced to sideline after suffering left knee injury in second guarter...fumbled on play during which he was injured, ending streak of 708 consecutive carries without fumble...it had been longest streak in NFL by running back...longest run against Colts was just eight vards, ending NFL-long streak of 29 consecutive games with run of 10 yards or longer...started AFC Championship Game at New England, but came out of game after two series after re-aggravating knee injury...did not play in Feb. 10 Pro Bowl due to knee injury. 2006: NFL Most Valuable Player, Offensive Player of Year and first-team All-Pro by Associat-



ed Press...received 44 of possible 50 MVP votes, 38 of possible 50 OPOY votes and was unanimous All-Pro choice...runner up to Tiger Woods for AP Male Athlete of

Year Award...shared Walter Payton NFL Man of Year Award with Drew Brees...starter in 2007 Pro Bowl...named Best Player in NFL by Sports Illustrated and Sportsman of Year by Sporting News...also named NFL Player of Year and All-Pro by TSN...48th Annual Bert Bell Award winner as Professional Player of Year by Maxwell Football Club...named Running Back of Year by NFL Alumni Association...MVP, Offensive Player of Year, first-team All-NFL and first-team All-AFC by Pro Football Weekly and Professional Football Writers of America...FedEx Ground NFL Player of Year as voted by fans on NFL.com...MVP and Offensive Player of Year by CBS Sportsline.com...MVP and Offensive Player of Year by Dallas Morning News...also named All-Pro by USA Today Sports Weekly, ESPN.com, Sports Illustrated.com...won four ESPY Awards in July 2007 for 2006 Male Athlete of Year, Best NFL Player, Record-Breaking Performance and Like Nothing Else Award... selected as Chargers' Most Valuable Player by teammates...named to NFL.com's All-Interview




Team and selected as PFWA's "Good Guy" for dealings with media...set NFL records with 31 total touchdowns, 28 rushing touchdowns and 186 total points...rushed for 1,815 yards to win league's rushing title...became first Charger to win NFL rushing crown...racked up 2,323 total yards from scrimmage, sixth-most in NFL history...averaged 11.6 points per game, fifth-highest average in NFL history and most since Paul Hornung averaged 12.2 ppg for Green Bay in 1961...with 31 touchdowns in 404 total touches, recorded NFL's second-highest ratio of touchdowns per times handling ball in league history (13.0)...only St. Louis' Marshall Faulk had better ratio (12.85), scoring 26 TDs in 334 touches in 2000...scored more rushing touchdowns (28) than any other team in the league, with Jacksonville (23) being closest...became fifth player in NFL history to score more rushing touchdowns than any other team...also set NFL records for touchdowns in five (15) and six-game stretch (19); games with two or more touchdowns (8); games with four touchdowns (3), and games with three rushing touchdowns (5)...FedEx Ground NFL Player of Week after rushing for 131 yards and touchdown on 31 carries in Sept. 11 season opener at Oakland...58-yard run late in first guarter set up one-yard touchdown run four plays later...tied fifthlongest run of his career on 58 yarder...was sixth career 100-yard game against Raiders...became 63rd player in NFL history to surpass 10,000 career yards from scrimmage in Sept. 17 win over Tennessee... crossed 10,000-yard threshold with five-yard run on second-and-four play with 2:11 remaining in second quarter...tied Jim Brown (81 games) as third-fastest players in NFL history to reach 10,000 career yards (Edgerrin James, 78 games & Eric Dickerson, 80



Tomlinson has been featured on the cover of virtually every sports magazine in the U.S. Earlier this year he added ESPN the Magazine to his portfoloio when he was profiled on the cover of their special 10th anniversary issue. Photo: K.C. Alfred

games)...rushed for two touchdowns against Titans, 82nd and 83rd of career, on four and eight-yard runs in second guarter to tie Lance Alworth's team record for career touchdowns...was 17th career game with two or more rushing TDs...also led team with seven catches against Titans...FedEx Ground NFL Player of Week and Chargers Alumni Player of Week after tying team record and scoring career-high four rushing touchdowns in 48-19 win at San Francisco Oct. 15...marked 19th team record he either owns or shares...scored two times each from one and five vards out...became third player in team history to rush for four scores in game, matching feat achieved first by Clarence Williams against Buffalo in 1979 and later by Chuck Muncie against Denver in 1981...his first touchdown run of game, five-yard run in first quarter, was 84th of his career, giving him sole possession of team's all-time touchdowns record which he had shared with HOF wide receiver Lance Alworth...overcame early fumble and was responsible for two touchdowns in Oct. 22 game at Kansas City...his 37-yard touchdown catch-and-run on fourth-and-three play in fourth quarter allowed Bolts to get within seven points of Chiefs at 27-20...then after takeaway by Bolts' defense, Tomlinson threw one-yard TD pass to Brandon Manumaleuna on thirdand-goal play from one-yard line, fifth TD pass of his career, to tie game at 27-27...against St. Louis Oct. 29, LT scored three times, including twice on ground and once through air...they were 89th, 90th and 91st touchdowns of his career...Rams game was 86th of career, tying him with Emmitt Smith as secondfastest player in NFL history to 90 TDs...scored 90th TD on 38-yard run in first quarter, longest TD run of season...after being held for five games without 100 yards on ground, Tomlinson erupted for 183 against St. Louis, eighth-highest single-game total of his career...included in effort was 51-yard run during third-quarter field goal drive, which was 11th run of 50+ yards during his career and second of season... early in fourth guarter, he went over 8,000 rushing yards for his career, becoming eighth player in NFL history to do so in fewer than 90 games...had three catches for 57 yards against Rams, including 25-yard touchdown catch on third-and-eight play to give Chargers 38-17 lead late in fourth guarter...started drive by recovering onsides kick and also had 14-yard run on second-and-nine play during drive...earlier in final guarter, set up Michael Turner touchdown run with 26-yard catch to St. Louis 14-yard line on thirdand-nine play...finished Rams game with 240 total yards from scrimmage, most by any player in league at that point of season...**AFC Offensive Player of** Month for November...AFC Offensive Player of Week, FedEx Ground NFL Player of Week and CBS Radio-Westwood One Amtrak Player of Week after rushing for 172 yards and three touchdowns against Cleveland Nov. 5...was ninth-highest singlegame rushing total of career...after being limited to 43 yards and no touchdowns on seven carries in first

half, Tomlinson exploded for 129 yards and three touchdowns in second...scores came from 41, 7 and 8 vards...his 41-vard TD in late third quarter turned 12-10 deficit into 17-12 lead, which Chargers would not relinquish...was his 14th-career carry of 40+ yards...later added 32-yard carry on Bolts' final TD drive...averaged 9.6 yards per carry against Browns (18 for 172), second-highest single-game average of career...became first player since 2003 and the fifth player since 2000 to rush for 170+ yards and two touchdowns in consecutive games...FedEx Ground NFL Player of Week, SportsIllustrated.com Offensive Player of Week and USA Today Stud of Week after scoring four touchdowns Nov. 12 in Cincinnati to set NFL record with 15 touchdowns in last five games...helped lead Chargers to improbable 49-41 come-from-behind victory over Bengals... scored three of his four touchdowns in second half. including his fourth with 14:40 left in fourth guarter to give Chargers their first lead of game at 42-38 and help erase 21-point first-half deficit...the touchdown came one play after Shaun Phillips recorded a sack. forced fumble and fumble recovery and was LT's second touchdown in 15 seconds...he had just scored from two vards out with 14:55 left to make score 38-35...touchdowns for game were scored from 9, 4, 2 and 9 yards...finished game with 104 yards rushing, marking third-straight 100-yard game, tying longest stretch of his career...had perhaps biggest run of game on third-and-two late in fourth guarter taking toss-pitch 14 yards to sustain drive that would end in touchdown and give Chargers 49-41 edge...fourtouchdown effort against Bengals was his second of season, tving NFL record for single-season fourtouchdown games shared by Shaun Alexander (2005) and Jim Taylor (1962)...Tomlinson now has 18 touch-



2007 Pro Bowl

Photo: Mike Nowak


downs on the season, joining Alexander (2005) as the only players in NFL history to score 15 or more touchdowns in five consecutive seasons...AFC Offensive Player of Week, FedEx Ground NFL Player of Week, SportsIllustrated.com Offensive Player of Week and USA Today Stud of Week after scoring four touchdowns in 35-27 win at Denver Nov. 19...were 99th, 100th, 101st and 102nd touchdowns of career...three of touchdowns were on rushes (3, 3 and 1 vard) and one on reception (51 yards)...touchdown catch was sixth-longest reception of career...catch was third touchdown of night and 21st of season, setting new team record...combined with his 20 touchdowns in 2005. Tomlinson becomes fifth player in NFL history to score 20 touchdowns in back-to-back seasons...became fastest player in NFL history to score 100 touchdowns (89 games), easily surpassing Jim Brown and Emmitt Smith (93 games)...became 20th player in NFL history to score 100 touchdowns...scored NFL-record 19 touchdowns in last six games, including back-to-back fourtouchdown games...was third time of season he scored four touchdowns in game (NFL record) and became third player in league history to score four touchdowns in back-to-back games, joining Jim Tavlor (1962) and Marshall Faulk (2000)...four touchdowns against Broncos raised season total to 22, setting new Chargers' single-season mark and breaking old mark (20), which he had set in 2005...they are also most touchdowns ever scored by NFL player in first 10 games of season...scored three times on ground at Invesco Field, raising his season rushing TD total to 19, tying team's single-season mark held by Chuck Muncie (1981)...his three rushing touchdowns against Broncos were 89th, 90th and 91st of career, making him NFL's second-fastest player to score 90 rushing touchdowns (89 games)...Emmitt Smith was fastest (88 games)...Tomlinson became 13th player in NFL history to score 90 rushing TDs...scored 10 rushing touchdowns in last three games alone, including three against Cleveland, four at Cincinnati and three at Denver to become first player in league history to score three or more rushing TDs in three straight games...including touchdown catch against St. Louis Oct. 29. Tomlinson scored three or more touchdowns in four consecutive games, becoming first NFL player to do so...rushed for 105 yards against Broncos, firstcareer 100-yard game in Mile High City...it was his

#### Top 10 Rushing Performances

- 243 vs. Oakland, Dec. 28, 2003
- vs. Denver, Dec. 1, 2002
- vs. New England, Sept. 29, 2002
- at Cleveland, Oct. 19, 2003
- 199 vs. Kansas City, Dec. 17, 2006
- 198 vs. Oakland, Oct. 14, 2007
- vs. New York Giants, Sept. 25, 2005
- 187 at Oakland, Sept. 28, 2003
- 184 at Washington, Oct. 30, 2005 183 vs. St. Louis, Oct. 29, 2006

# LaDainian Tomlinson, continued

fourth game in row with over 100 yards, marking first such stretch in his career...on Chargers' fourth-guarter drive in which they scored touchdown to take lead at 28-27, Tomlinson started drive with 15-yard run that put him over 1,000 yards for season...he's rushed for at least 1,000 yards in each of his first six NFL seasons and is one of only five players to do so, joining Barry Sanders (first 10 seasons, 1989-1998), Curtis Martin (10, 1995-2004), Eric Dickerson (7, 1983-89) and Corey Dillon (6, 1997-2002)...scored two rushing touchdowns, including 10-yard game-winner late in fourth quarter, and threw 19-yard touchdown pass to Antonio Gates in 21-14 win over Oakland Nov. 26...was sixth career touchdown pass, tied for second-most all-time by non-quarterback with Keith Byars, Greg Pruitt and Marcus Allen...racked up 109 rushing yards against Raiders...scored Chargers' first touchdown on four-yard run in second guarter...was 20th rushing TD of season, setting new team singleseason record (19, Chuck Muncie, 1981)...that touchdown raised his season point total to 138, which also set new team record for single-season scoring (135, John Carney, 1994)...scored game-winner late in fourth quarter on 10-yard run...went over 100 yards rushing for day on touchdown, marking career-best fifth-straight 100 yard game...set up touchdown run with 44-yard carry on first play of drive...after running to his left most of day, ran cutback to right and took off down sidelines untouched...five plays later he took it to house and delivered Bolts 21-14



In December 2006, LT graced the cover of Sports Illustrated for the first time in his career after he was named "The Best Player in the NFL." Tomlinson was the first Chargers running back featured on the cover of SI since Natrone Means in 1994. Photo: Sports Illustrated

lead...FedEx Ground NFL Player of Week, SportsIIlustrated.com Offensive Player of Week and USA Today Stud of Week after scoring two touchdowns Dec. 3 in Buffalo while rushing for 178 yards... extending longest streak of 100-yard games during career to six...increased season TD total to 26, mostever in NFL through first 12 games of season...first touchdown run covered 51 yards in first quarter and put him over 1,200 yards rushing for season...joined Hall of Famer Eric Dickerson as only two players in NFL history to rush for more than 1,200 yards in each of their first six NFL seasons...51-yard run was his longest touchdown run since 2003...was his 12thcareer run of 50+ yards and tied for 11th-longest of career...went over 100-yard mark on 22-yard run in second guarter...his second touchdown of day, twoyarder late in fourth quarter, gave Bolts seemingly insurmountable 24-14 lead and capped off 8:06 drive that was Chargers' longest of season...Bills game was LT's sixth-consecutive multi-touchdown game, tying Emmitt Smith (1994) for league's secondlongest streak...was seventh 100-yard rushing game of season, tying team's single-season record (Don Woods, 1974 and LT, 2002)...averaged lofty 6.4 yards per carry against Bills (28 for 178), third-highest average of season and second-highest in game with at least 25 carries...AFC Offensive Player of Week, FedEx Ground NFL Player of Week, CBS Radio-Westwood One Amtrak Player of Week and SportsIllustrated.com Offensive Player of Week after scoring 27th, 28th and 29th touchdowns of year Dec. 10 against Denver to set new NFL singleseason touchdown record...broke previous mark of 28 set by Seattle's Shaun Alexander in 2005...scored from one, six and seven yards out...set NFL record for fifth game of season with at least three rushing touchdowns...previous mark (four games) was held by New York Giants' Joe Morris (1985) and Kansas City's Priest Holmes (2003)...raised career touchdown total to 109 and moved into tie with Barry Sanders (1989-1998) for 12th place on NFL's all-time list...was seventh-consecutive multi-touchdown game, tying NFL record set by former Washington Redskin John Riggins in 1983...finished Broncos game with 103 yards rushing, going over 100-yard mark on record-

#### LT's Long Runs - 50+

- 85t vs. Kansas City, Dec. 17, 2006
- 76 vs. Denver, Dec. 1, 2002
- vs. Minnesota, Nov. 9, 2003
- 70t at Cleveland, Oct. 19, 2003
- 62 at Seattle, Dec. 24, 2006 vs. New York Giants, Sept. 25, 2005
- 58 at Oakland, Sept. 11, 2006
- 58t vs. New England, Sept. 29, 2002
- vs. Kansas City, Nov. 30, 2003
- vs. Minnesota, Nov. 9, 2003 at Oakland, Sept. 28, 2003
- 54 at Cleveland, Oct. 7, 2001
- at Buffalo, Dec. 3, 2006
- 51 vs. St. Louis, Oct. 29, 2006

breaking touchdown run in fourth guarter...was his career-best seventh-consecutive 100-yard rushing game...was eighth 100-yard game of season, setting new franchise record...AFC Offensive Player of Week, FedEx Ground NFL Player of Week and USA Today Stud of Week after rushing for season-high 199 yards on NBC's Sunday Night Football Dec. 17 against Kansas City...eighth consecutive 100-yard game and ninth of season...fifth-highest single-game rushing total in NFL this season and sixth-highest team history...scored two rushing touchdowns in Chiefs game, 99th and 100th of his career...became fastest player in NFL history to score 100 rush TDs (93 games), beating Emmitt Smith (99 games)... became seventh player in NFL history with 100, joining Smith (164), Marcus Allen (123), Walter Payton (110). Jim Brown (106). John Riggins (104) and Marshall Faulk (100)...on first TD of game, 15-yard run in first quarter, broke Paul Hornung's NFL single-season scoring record (176 points), set in 1960...finished K.C. game with two TDs, increasing season scoring total to 186 points...scored second TD of game on careerlong 85-yard run...on that play, he set new NFL single-season record for rushing touchdowns (28), breaking previous mark (27) shared by Shaun Alexander (2005) and Priest Holmes (2003)...85-yard run



#### LT THE QUARTERBACK

In the 2007 season opener against Chicago, Tomlinson threw his seventh-career touchdown pass, hitting Antonio Gates on a 17-yard halfback-option pass for a touchdown in the third quarter. LT now has thrown the second-most touchdown passes by a non-quarterback in NFL history. Walter Payton holds the NFL record with eight. Below is an updated look at each of his seven career TD passes. Photo: Mike Nowak

09/28/03 - 21 yards to Drew Brees at Oakland

09/25/05 - 26 yards to Keenan McCardell vs. N.Y. Giants

10/16/05 — 4 yards to Justin Peelle at Oakland

10/30/05 - 17 yards to Eric Parker vs. K.C.

10/22/06 — 1 yard to Brandon Manumaleuna at K.C.

11/26/06 - 19 yards to Antonio Gates vs. Oakland 09/09/07 - 17 yards to Antonio Gates vs. Chicago

since 1962...Paul Lowe had 87-yard TD run at Dallas on 9/10/61 and Keith Lincoln had 86-yard run at Oakland 9/30/62...Chiefs game was eighth-consecutive multi-touchdown game, also setting new NFL record...previous mark (seven) was set by former Washington Redskin John Riggins in 1983...on 85yard TD run, he went over 2,000 scrimmage yards for season, marking third time during his career and first time since 2003 that he's gone over 2,000 yards in season...finished K.C. game with 204 total vards from scrimmage (199 rushing and 5 receiving) for his second 200-yard game of season...rushed for 123 yards in Seattle on Christmas Eve, his ninth-straight 100yard game...tied for third most consecutive 100-yard games in NFL history with Walter Payton, Fred Taylor, Deuce McAllister and Larry Johnson...finished game with new team single-season rushing record of 1.749 yards...went over 9,000 rushing yards for his career during Seahawks game to join Emmitt Smith and Barry Sanders as fourth-fastest players in NFL history to do so (94 games)...set up first touchdown of game with 62-vard run in second guarter...later had 48yard run on opening drive of third guarter negated by personal foul penalty...rushed for 66 yards against Arizona Dec. 31 to finish season with 1.815 vards and claim NFL rushing title...officially won title on eightvard run in second quarter...became first Charger in NFL history to win league's rushing crown...finished Cardinals game with 80 total yards from scrimmage to go over 12,000-yard mark for career (12,076)...finished second in NFL with 2,323 yards from scrimmage...was the second-most in season in team history and the sixth-most in a season in NFL history...had 16 carries against Cardinals to finish season with 348. second-most for season in team history...rushed for 123 yards in Jan. 14 AFC playoff game against Patriots...58-vard catch-and-run on screen pass in second quarter was longest postseason pass play in team history and fifth-longest reception of his career...finished game with 187 total yards from scrimmage, most by Charger in postseason game since Keith Lincoln's team-record 329-yard performance in 1963 AFL Championship Game against Boston Patriots Jan. 5. 1964...scored two touchdowns on rushes of two and three yards to become first player in team history to score two rushing touchdowns in playoff game...also only fifth time in team history player scored two touchdowns in playoff game...started and

#### LT's 10 Longest Receiving Plays

74t at Indianapolis, Dec. 26, 2004

73t at Detroit, Dec. 7, 2003

68t vs. Green Bay, Dec. 14, 2003

vs. New York Jets, Sept. 19, 2004

vs. Jacksonville, Oct. 10, 2004 54

51t at Denver, Nov. 19, 2006

41 vs. Pittsburgh, Oct. 10, 2005 at Kansas City, Oct. 22, 2006

36 at Denver, Oct. 7, 2007

at Jacksonville, Nov. 18, 2007

at Oakland, Oct. 16, 2005



rushed for game-high 51 yards on 10 carries in 2007 Pro Bowl...scored touchdown on three-yard run early in third quarter to give AFC 21-14 advantage. 2005: Pro Bowl selection...Sporting News first-team All-Pro...Chargers Most Valuable Player and

PRO BOWL

co-Offensive Player of Year...
selected to NFL.com's All-Interview Team...scored team-record 20 touchdowns to rank third in NFL...NFL's sixth-leading rusher with 1,462 yards...third-highest single-


season total in team history...added 370 yards receiving for 1,832 total scrimmage yards to rank fifth in league and third-best in team annals...carried 339 times, tied for third-most in team history...threw three touchdown passes, tied for second-most in season by running back or fullback since 1970 joining Green Bay's Willard Harrell (1975), Cleveland's Greq Pruitt (1977), Los Angeles Raiders Marcus Allen (1983) and Chicago's Walter Payton (1983)...became fourth player in NFL history with at least two rushing touchdowns, two touchdown catches and two touchdown passes in same season joining Allen (1983), Payton (1983) and Craig James (1985)...twoyard touchdown run in season opener against Dallas marked 13th consecutive game with rushing touchdown, tving NFL record shared by John Riggins (1982-83) and George Rogers (1985-86)...held without catch against Dallas for first time in career, ending streak of 63 consecutive games with at least one reception...16-yard touchdown run in second guarter at Denver Sept. 18 marked NFL-record 14th consecutive game with rushing touchdown...added fourvard touchdown run later in guarter to give Bolts 14-3 halftime lead over Broncos...**AFC Offensive Player** of Week, FedEx Ground NFL Player of Week, CBS/Westwood One Radio Amtrak Player of the Week and Chargers Alumni Player of Week after racking up 192 yards rushing and three touchdowns against New York Giants Sept. 25 on ESPN Sunday Night Football...tied career high with three touchdowns...192 yards was fifth-highest output of career, seventh-highest in team history and seventh-best performance of season in NFL...first 100-vard rushing game of season and 24th of career...marked 15th consecutive game with rushing touchdown to extend personal NFL record streak...also marked secondlongest streak in league history for touchdowns either rushing or receiving breaking tie with O.J. Simpson (14 games)...logged 62-yard run in fourth guarter to set up Nate Kaeding field goal for final points in 45-23 victory...was fourth-longest run of career and seventh-longest play from scrimmage...early in second guarter had 28-yard run that led to 15-yard touchdown pass from Drew Brees to Keenan McCardell on following play...later threw 26-yard touchdown pass to McCardell on halfback option play in third guarter...on touchdown reception. McCardell went over 10,000 career receiving yards ...was Tomlinson's second career touchdown pass... added 28 yards receiving against Giants for 220 total yards from scrimmage...marked eighth career game with 200-plus yards and Chargers improved to 8-0 in said games...sixth-highest total yardage effort of career... on first touchdown against Giants, moved past Dennis Partee (380 points) and into fourth place on team's all-time scoring list...Tomlinson came into game with 378 points and finished night with 394 points...FedEx Ground NFL Player of Week after logging 134 yards rushing and two touchdowns in 41-17 win at New England Oct. 2 that ended Patriots' NFL-record 21-game home winning streak...on first touchdown run in second guarter from eightyard line, broke three tackles on way to end zone and dragged one defender with him across goal line...scored again in third guarter from one yard out after breaking free from open-field tackle to give Bolts 24-17 lead...added 34 vards as receiver for 168 total yards from scrimmage...second 100-yard rushing game of season and 25th of career...extended NFL record streak of consecutive games with rushing touchdown to 16...scored touchdown on two-yard



In December 2006, LT appeared on The Tonight Show with Jay Leno the week before he broke the NFL single-season touchdown record against Denver. Photo: NBCU Photos



run with 4:42 remaining in fourth guarter to give Bolts brief 22-21 lead over Pittsburgh on Monday Night Football Oct. 10...stopped short of goal line on two-point conversion attempt...touchdown run extended NFL-record streak to 17 consecutive games with rushing touchdown...converted two third downs during drive, including 14-yard carry on third-andfour and four-yard carry on third-and-one on play before touchdown run...earlier in guarter helped set up Nate Kaeding field goal with season-long 41-vard catch and run on screen pass...was sixth-longest reception of career...play came on second-and-17 from own eight-yard line...led team with seven catches, good for 68 yards...finished MNF contest with 130 total yards, including 62 yards rushing...named AFC Offensive Player of Week, FedEx Ground NFL Player of Week and earned Game Ball from ESPN NFL Prime-Time host Chris Berman after 27-14 win at Oakland Oct. 16...caught 35-yard touchdown pass from Drew Brees, scored another touchdown on seven-yard run, and threw four-yard touchdown pass to Justin Peelle...accounted for all three touchdowns in first half...was only fifth time in Super Bowl era (since 1966), and first time since New England's David Patten in 2001, that player scored rushing touchdown, caught touchdown pass and threw touchdown pass in same game...joined Patten, Walter Payton (1979), Harmon Wages (1969) and Dan Reeves (1967) as others to achieve this rare feat...finished Raiders contest with 183 vards of total offense. including 140 yards rushing, four yards passing and 39 yards receiving...was third 100-yard rushing game of season...during Raiders' game, Tomlinson reached several milestones...tied Lenny Moore's (1963-65) NFL record by scoring touchdown in 18th consecutive game... touchdown that he tied record on was 35-vard catch, first touchdown catch of season, sev-



In December 2006, LT was featured on the cover of Sporting News after being named the magazine's "Sportsman of the Year." Photo: Sporting News

enth-longest catch of career and fourth-longest touchdown catch...when he scored on Chargers' next series on seven-vard run, it was his 10th rushing touchdown of season, making him first player in NFL history to rush for 10 or more touchdowns in each of his first five NFL seasons...touchdown run also extended NFL-record streak to 18 consecutive games with rushing touchdown... two scores against Raiders raised career touchdown total to 70...reached mark in 69th career game, tying Hall of Fame running back Jim Brown as second-fastest player to reach total...held to career-low seven yards rushing and no touchdowns in 20-17 loss to Philadelphia Eagles Oct. 23...ended NFL record streak of 18 consecutive games with rushing touchdown...also left him tied with Lenny Moore for longest total touchdown streak (rushing or receiving) in NFL history at 18 games...threw 17-yard touchdown pass to Eric Parker on halfback option play in 28-20 win over Kansas City Oct. 30... marked third-consecutive pass attempt that went for touchdown...became first player to throw three consecutive passes for touchdowns since Minnesota's Daunte Culpepper did it against Green Bay Dec. 24, 2004... Fed Ex Ground NFL Player of Week and CBS/Westwood One Radio Amtrak Player of the Week after four-touchdown performance in 31-26 win over New York Jets on Nov. 6...helped give Bolts 21-10 lead at half with scoring runs of four and one-yard and catch of 25 yards...added one-yard run in third guarter to stretch lead to 28-13...kept first touchdown dive of game alive with 15-yard catch on third-and-seven play...added eight-yard run on thirdand-four play during second guarter scoring drive... named Midseason Most Valuable Plaver by

named Midseason Most Valuable Player by ESPN.com and Offensive MVP by NFL.com, SportsIllustrated.com and CBS SportsLine.com...

#### LT's Team Records

Career Touchdowns – 129

Career Rushing Touchdowns – 115

Career 100-Yard Rushing Games (regular season) – 44
Career 200-Net-Yard Games – 12

Career Rushing Yards – 10.650

Career Rushing Attempts – 2,365

Career Total Yards from Scrimmage - 14,025

Single Season Points - 186

Single Season Touchdowns - 31

Single-Season 100-Yard Rushing Games – 10

Single-Season 200-Net-Yard Games - 5

Single-Season Rushing Yards – 1,815

Single-Season Rushing Attempts - 372

Single-Season Total Yards from Scrimmage – 2,370

Single-Season Receptions – 100

Single-Game Rushing Touchdowns - 4\*

Single-Game Rushing Yards – 243

Single-Game Rushing Attempts – 39

Career Postseason Rushing Touchdowns – 3+

Single-Game Postseason Rushing Touchdowns – 2 Single-Game Postseason Rushing Attempts – 26

Consecutive Games with a Touchdown – 18


\*Tied with Clarence Williams and Chuck Muncie

+Tied with Muncie



named to Pro Football Weekly's Midseason All-Pro

**Team**... scored Chargers first touchdown of game on one-vard run against Buffalo Nov. 20... scored touchdown on fourth-and-one play... also converted thirdand-one play with five-yard run during drive...Bolts went on to beat Bills 48-10...beat Washington Redskins with 41-yard touchdown run on second play of overtime at FedEx Field in Landover, Maryland on Nov. 27...capped off 184-yard, three-touchdown performance against Redskins...was 10th-best rushing performance in team history and NFL's eighthbest rushing game of season...scored Chargers first touchdown of game on one-yard run in second guarter and tied game at 17-17 in fourth guarter with 3:29 left on 32-yard run...threw first incomplete pass of season on halfback option play to Brees in first quarter...ended streak of three-straight touchdown passes... in fourth guarter of Redskins game, moved past Charlie Joiner and into second place on team's all-time scrimmage vards list...also went over 1.000 rushing yards for season in fourth guarter to become seventh player in NFL history with 1,000 rushing yards in each of first five NFL seasons...briefly left Raiders game Dec. 4 in second guarter with apparent rib injury but returned to finish game... held out of end zone by Raiders...only third game of season without touchdown... rushed for 75 yards against Miami Dec. 11 to raise season total to 1.247...became only third player in NFL history with 1,200 rushing yards in each of first five NFL seasons, joining Erick Dickerson (1983-89) and Eddie George (1996-2000)...pulled



Tomlinson, one of the NFL's preeminent superstars, is a pitchman for several national companies, including FOX Sports.com, which featured him in this 2008 ad to promote Fantasy Football. Tomlinson also has national endorsement deals with Nike, Campbell's Soup, Gatorade and VIZIO Televisions, and local deals with Palomar Pomerado Health (PPH), Oggi's Pizza, ESPN Radio and Easy Turf. Later this year, Nike will introduce a new lineup of LT signature shoes, including a limited edition LT Air Force One. Photo: Fox Sports.com

himself out of Indianapolis game Dec. 18 in fourth quarter due to chest injury suffered in Dec. 4 game against Oakland...rushed for 76 yards on 24 carries before exiting game...scored touchdown on six-yard run on fourth-and-one play late in second quarter of Dec. 31 season finale against Denver...was 20th touchdown of season, breaking Chuck Muncie's 24-year-old team record of 19 touchdowns in 1981...was 80th career touchdown...tied Emmitt Smith as second-fastest player (79 games) to score 80 touchdowns...on 28-yard run during touchdown drive, passed Lance Alworth (9,721 yards) to become team's all-time leader in total scrimmage yards...took Alworth nine seasons to set record while LT did so in



fifth pro season. 2004: Pro Bowl selection...first-team All-Pro by Associated Press and College & Pro Football Newsweekly...All-Interview Team by NFL.com...led NFL with 17 rushing touchdowns...

ranked second in league with 18 total scores...ranked fifth in NFL with 1.776 scrimmage vards...rushed for 1,335 yards to rank seventh in league...rushed 26 times for 121 yards and touchdown in season opener at Houston for 18th career 100-yard game...scored against Texans on one-yard run in second guarter... set team record against Texans for most career carries, raising total to 1,050 and passing Marion Butts who carried 1,031 times from 1989-1993... scored touchdown on four-yard run against New York Jets Sept. 19...was 39th career rushing touchdown, giving him sole possession of second place on team's alltime list, breaking deadlock with Paul Lowe...also had 59-vard catch and run against Jets, fourth-longest reception of career...finished game with 163 total yards from scrimmage, including 87 rushing and 76 receiving...was limited against New York due to jammed big toe...completed 38-yard pass to Drew Brees at Denver Sept. 26...pass helped set up Nate Kaeding field goal...became Chargers all-time leading rusher with 147-yard effort against Tennessee Oct. 3...finished Titans' game with 4,979 career yards, passing Lowe, who had rushed for 4,972 yards from 1960-68...carried 17 times against Tennessee to average season-high 8.6 yards per carry...scored firstguarter touchdown on 15-yard run to move into tie with Chuck Muncie and Kellen Winslow for ninth-

# Since 2001, including playoffs, the Chargers record when LT...

Rushes for more than 100 yards: 35-10 Rushes for less than 100 yards: 29-42 Carries 20 or more times in a game: 44-22 Carries less than 20 times in a game: 20-30

Scores a touchdown: 49-30 Scores no touchdowns: 15-22 Throws a touchdown pass: 5-2

Scores two or more touchdowns: 31-5 Makes a play of 70 yards or longer: 5-1 Rushes for more than 200 yards: 4-0 Records 200 combined yards: 11-1



place all-time on team's career scoring list with 270 points...was 19th career 100-yard rushing game...also against Tennessee had 42-yard run in third guarter that was ninth-longest of career and set up Kaeding field goal...one-vard touchdown run in first guarter against Jacksonville Oct. 10...was 46th career touchdown, giving him 276 career points and vaulting him into tie for seventh place with Lowe on team's all-time scoring list...54-yard catch on screen pass during touchdown drive was fifth-longest of his career...finished Jaguars' game with 134 total yards from scrimmage to raise career total to 6,789 and move past Winslow for fourth place on team's alltime list...touchdown on one-yard run in second guarter at Atlanta Oct. 17...was 47th career touchdown. tving him for third place with Charlie Joiner on team's all-time touchdowns list...also tied Joiner for sixth place on career scoring list with 282 points...scored touchdown on eight-yard run in third guarter at Carolina Oct. 24 to turn 6-0 deficit into 7-6 Chargers lead...touchdown against Panthers was 43rd rushing score of career and moved him into tie with Muncie for most rushing scores in team history...also gave him sole possession of third place on team's all-time total touchdowns list with 48 and sole possession of sixth place on all-time scoring list with 288 points...scored team-record 44th career rushing touchdown on one-yard run in second quarter against Oakland Oct. 31...scored 50th career touchdown on one-yard run in first guarter against New Orleans Nov. 7... Chargers Alumni Player of Week after rushing for season-high 164 yards and touchdown on season-high 37 carries at Oakland Nov. 21...scored deciding points against Raiders on sixyard touchdown run in fourth guarter...marked seventh-straight game with touchdown, tied for thirdlongest stretch in team history...attempted pass to Keenan McCardell on halfback option play, which was dropped near goal line at Oakland...scored two rushing touchdowns from one- and three- yards at Kansas City Nov. 28...were first two career scores at Arrowhead Stadium... became third player in NFL history to rush for 10 or more touchdowns in each of first four NFL seasons, joining Eric Dickerson and Earl Campbell...was 12th career multi-touchdown game... marked eighth-straight game with touchdown tying Paul Lowe for second-longest streak in team history...led team with season-high 10 catches against Chiefs...rushed for 113 yards and two touchdowns on 30 carries versus Denver Dec. 5...five-yard touchdown run on team's opening drive tied team record of nine-consecutive games with touchdown shared by Natrone Means and Lance Alworth...added onevard touchdown run in second quarter for 50th career rushing touchdown...was 13th career and second-consecutive multi-touchdown game...was 21st career and fourth 100-yard game of season...raised season total to 1,012 rushing yards to become ninth player in NFL history with over 1,000 rushing yards in first four league seasons...also led squad with five catches against Broncos...selected FedEx Ground

NFL Player of Week by fans voting on NFL.com after rushing for 131 yards and touchdown against Tampa Bay Dec. 12...touchdown was seven-vard run in third guarter...was fifth 100-yard game of season and 22nd of career...10th consecutive game with touchdown set new team record and tied Greg Bell and Terry Allen for third-most consecutive games in NFL history with rushing touchdown...was 14th rushing touchdown of season, tying his own team mark for second-most in season...finished day with 150 total yards, including 19 receiving, to raise career total to 7,638 and move past Gary Garrison (7,562) for third place on team's all-time total yards list...rushed for 111 yards and two touchdowns on 26 carries in snowstorm at Cleveland Dec. 19...both touchdowns were one-yard runs...scored touchdowns against Browns in 11th-consecutive game, setting new team record and tying NFL mark for second-most consecutive games with rushing touchdown...joined Lenny Moore, Emmitt Smith and Priest Holmes as only players to rush for touchdowns in 11 consecutive games...scores against Browns were 15th and 16th of season, marking second-most in season in team history...career-long 74-yard touchdown catch at Indianapolis Dec. 26...also scored touchdown against Colts on 16-yard run to extend streak of games with rushing touchdown to 12, second-longest in NFL history...moved into eighth place on team's career receptions list with touchdown catch...was first touchdown catch since Dec. 14, 2003 vs. Green Bay...finished Colts' game with season-high 176 total yards from scrimmage, including 81 rushing and 95 receiving ...inactive versus Kansas City Jan. 2...carried team-record 26 times for 80 yards in Wild Card Playoff Game against New York Jets Jan. 8...tied Eric Parker for team high with nine catches for 53 yards, tied for third-most receptions in playoff game in team history...sealed AFC's 38-27 victory in Pro Bowl Feb. 13 at Honolulu with four-vard touchdown run late in fourth quarter...started and tallied seven carries for 28 vards and score in Pro Bowl. 2003: First-alternate for AFC Pro Bowl squad...second-team All-Pro by Associated Press...named to USA Today's "All Joe Team"...Offensive Player of Year and All-Pro by Sports-Illustrated.com...Chargers' Most Valuable Player, Offensive Player of Year and co-Most Inspirational Player recipient of JB Award for community service from James Brown, host of FOX NFL Sunday... led NFL with 2,370 total yards from scrimmage...second-most in NFL history behind only Marshall Faulk who had 2,429 vards for St. Louis in 1999...first player in NFL history to rush for 1,000 yards and catch 100 passes in same season...league's fourth-leading receiver with 100 catches...accounted for 45.9 percent of team's offensive yards, second-

#### **ALL-TIME RUSHING TOUCHDOWNS**

1.	Emmitt Smith (1990-2004)
2.	Marcus Allen (1982-1997)

LaDainian Tomlinson (2001-07) 115



highest in NFL behind Baltimore's Jamal Lewis (46.1 percent)...finished season with 1,645 rushing yards, second-most in team history and 38 yards shy of his own team record of 1,683 set in 2002...ranked third in NFL in rushina...scored 13 rushina touchdowns... caught team-record 100 passes, good for career-high 725 yards and four touchdowns...became eighth player in NFL history with consecutive seasons with more than 2,000 scrimmage yards...tied for third in league with 17 total TDs...third in league with 107 first downs...led team with five catches at Kansas City Sept. 7...led team with 93 yards against Denver Sept. 14 ...had first 100-yard game of season, rushing for 105 yards on 23 carries against Baltimore Sept. 21...scored first touchdown of season on two-yard run and led team with eight catches for 51 yards against Ravens...accounted for 232 yards of total offense at Oakland Sept. 28...rushed for 187 yards and touchdown against Raiders, his second-consecutive game with more than 100 yards rushing and touchdown...touchdown was 55-yarder in second guarter... added 24 yards receiving on team-high seven catches...threw 21-yard touchdown pass to Drew Brees...was first-ever pass thrown during his NFL career...also against Raiders, Tomlinson climbed into fourth place on team's all-time rushing list for career yards and carries, moving past Chuck Muncie...AFC Offensive Player of Week, Pro Football Weekly Offensive Player of Week and Sportslllustrated.com Offensive Player of Week after racking up 200 rushing yards at Cleveland Oct. 19...scored on 70-yard run against Browns, secondlongest touchdown run of career...also led team with three catches for 21 yards, giving him total of 221 yards from scrimmage for game...was third career 200-yard rushing game and became fastest player in NFL history to record three 200-yard games (38) games)...combined for 142 yards and one touchdown against Miami Oct. 27...had 11 catches and 80 vards receiving against Dolphins, while carrying 24 times for 62 yards and one-yard touchdown run in fourth guarter...scored touchdown on three-yard run at Chicago Nov. 2...FedEx Ground NFL Player of Week for effort against Minnesota Nov. 9...rushed for 162 yards and two touchdowns against Vikings and added 45 yards receiving for 207 total yards from scrimmage...first touchdown was 73-yard career-long scoring run in first guarter...added one-yard touchdown in third quarter...averaged career-high 10.1 yards per carry against Minnesota rushing for 162 vards on 16 carries...also had 55-vard run on opening possession of third quarter...scored touchdown on six-yard run in fourth quarter against Cincinnati Nov. 23...rushed for 106 yards and touchdown on 19 carries against Kansas City Nov. 30...55-yard run in third guarter pushed him over 100-yard ledger... marked 16th career 100-yard game to set new team record for regular season...touchdown was six-yard run in second guarter... caught career-high two touchdown passes for both Chargers scores in 14-7 win at Detroit Dec. 7...caught 16- and career-long 73-yard

scoring passes...set career high with 148 yards receiving on nine catches against Lions...rushed for 88 yards on 25 carries for 236 combined net yards against Detroit...matched season high with 11 catches for 144 yards and two touchdowns against Green Bay Dec. 14...touchdowns covered seven and 68 yards...68-yard scoring catch and run was secondlongest of career...became first running back in team history to record back-to-back 100-yard receiving games...became first player on team to record consecutive 100-yard receiving games since Jeff Graham in 1999... added 51 rushing yards for 195 total yards from scrimmage and raised season total to 2,011 yards becoming first player in team history and eighth player in NFL history with consecutive 2,000-yard seasons...with 11 catches against Packers, set new single-season team record for receptions by running back, increasing total to 86...previous mark was 79, which he shared with Ronnie Harmon...rushed for two touchdowns at Pittsburgh Dec. 21...were 10th and 11th touchdowns of season...scored first touchdown on five-vard run in second guarter and became first player in team history and fifth player in NFL history to rush for 10 or more touchdowns in first three NFL seasons... second touchdown was two-vard run in fourth guarter...caught six passes to raise season total to 92, breaking team's single-season record of 90, set by Tony Martin in 1995...became only second player in NFL history (Roger Craig, San Francisco, 1985) to rush for 1,000 yards and catch at least 90 passes...Pro Football Weekly Offensive Player of Week after rushing for team-record 243 yards and two touchdowns on 31 carries in 21-14 win over Oakland Dec. 28... touchdowns were both two-vard runs, including game-winner with 11:42 remaining in game...243 rushing yards was second-best singlegame effort in NFL in 2003... added 17 yards receiving on eight catches against Raiders for 260 total yards from scrimmage...set new team record with seventh career game with more than 200 combined net yards...set new team record with fifth game this season with more than 200 combined net yards...was fourth 200-yard rushing game of career, tied for second-most in NFL history with Jim Brown, Earl Campbell and Barry Sanders, two shy of O.J. Simpson's NFL record of six...raised season total to 100 receptions to become only player in NFL history to rush for 1,000 yards and catch 100 passes...two touchdowns against Raiders raised season total to 17, second-most in team history...fourth-consecutive multi-touchdown game...included eight touchdowns in final four games, tying Wes Chandler (1982) and

# ALL-TIME TOUCHDOWNS 1. Jerry Rice (1985-04) 208 2. Emmitt Smith (1990-04) 175 3. Marcus Allen (1982-97) 145 4. Marshall Faulk (1994-05) 136 5. Terrell Owens (1996-07) 131 Cris Carter (1987-02) 131 7. LT (2001-07) 129



Chuck Muncie (1981) for most touchdowns by Charger in four-game stretch. 2002: Named to AFC Pro Bowl squad... team's Most Valuable Player and



recipient of Rodney Culver Memorial Award as Offensive Player of Year... second team All-Pro from Associated Press and Football Digest...finished season with team-

record 1,683 rushing yards and 2,172 total yards from scrimmage... ranked second in NFL in rushing yards, third in scrimmage yards and sixth in touchdowns ...scored 15 touchdowns, 14 rushing and one receiving...tied team record for running backs with 79 catches, good for 489 yards... ranked second in NFL with 110 first downs ... recorded fifth career 100-vard game with 114 yards and one touchdown on 21 carries in season opener at Cincinnati Sept. 8...had 45 receiving yards on three catches for combined 159 yards against Bengals...scored two touchdowns from four and two yards against Arizona Sept. 22...carried 26 times for 91 yards and caught five passes for 25 more yards for total of 116 against Cardinals...AFC Co-Offensive Player of Week after tying Gary Anderson's then-team record with 217 yards rushing against New England Sept. 29...added 20 receiving vards for 237 total yards from scrimmage...carried 27 times against New England while Anderson needed 34 carries for his share of record...had 37- and 58yard touchdown runs against Patriots...had one-yard touchdown run versus Chiefs...led team with seven catches for 49 yards at Denver Oct. 6...racked up combined 156 yards against Kansas City Oct. 13, including 78 yards rushing and 78 receiving...scored game-winning touchdown on 19-vard run in overtime at Oakland Oct. 20...carried career-high 39 times for 153 yards against Raiders ...scored first career receiving touchdown on four-yard pass from Drew Brees against Oakland...added 28 receiving yards on five catches to finish Raiders' game with 181 combined yards...39 carries tied Marion Butts' team record set at Kansas City, Dec. 17, 1989...scored eighth rushing touchdown of season against New York Nov. 3...rushed for 120 yards and one touchdown on 24 carries at St. Louis Nov. 10...became first running back to rush for more than 100 yards against Rams in St. Louis since New England's Robert Edwards rushed for 196 yards on Dec. 13, 1998...was span of 32 games... surpassed 1,000-yard mark for season with 88-yard rushing performance against San Francisco Nov. 17...led team with eight catches for 57 yards for combined 145 yards against 49ers...AFC and Pro Football Weekly Offensive Player of Week after rushing for team record and career-high 220 yards against Denver Dec. 1...tied career high with three touchdowns against Broncos...became first player in team history to rush for 10 touchdowns in back-to-back seasons and only 11th player in NFL history... had career-long 76-yard run in first quarter of Denver game that for fourth-longest run from scrimmage in team history...caught season-high 11 passes for 51 yards

against Broncos for 271 total yards from scrimmage...tied for seventh-most combined yards in single game in team history...37 carries was secondhighest tally of career and season and tied for second-most in game in team history...broke team's single-season rushing mark with 57-yard effort against Oakland Dec. 8 to raise season figure to 1.375 vards...eclipsed Natrone Means' total of 1.350 yards set in 1994... scored 13th rushing touchdown of season against Raiders...racked up 110 yards and one touchdown on 28 carries at Buffalo Dec. 15...tied Don Woods' 1974 team record with seventh 100yard game of season at Kansas City Dec. 22...rushed 24 times for 131 yards against Chiefs...caught game-high nine passes for additional 26 yards. 2001: Associated Press Offensive Rookie of Year runner-up...team's Offensive Player of Year... third-alternate to Pro Bowl... named to Pro Football Weekly's All-Rookie Team...set then-team record with 1,603 total yards from scrimmage...bettered Lance Alworth's total of 1,590 yards set in 1965, though Alworth posted his total in 14 games ...became first player in team history to eclipse 1,600 total yards...ranked ninth in league in scrimmage yards...finished season with 1,236 rushing yards, 367 receiving yards and 10 rushing touchdowns...his 1,236 rushing yards was second-highest single-season total in team history and highest ever for rookie...ranked ninth in rushing ...became team's first 1,000-yard rusher since Natrone Means posted 1,350 yards in 1994...was only 10th 1,000-yard season in team history...10 rushing touchdowns were most-ever by rookie and most since Means' 12 in 1994...tied for 11th in NFL and seventh in AFC in touchdowns...recorded 339 carries, second-most in team history...Tomlinson and Chicago's Thomas finished season tied for second among NFL rookies with four 100-yard rushing games, behind Indianapolis' Dominic Rhodes who led all rookies with five 100-yard games...AFC Rookie of Month for September...racked up 113 yards and two touchdowns on rookie record 36 carries Week 1 vs. Washington...became 20th player in NFL history since 1970 to rush for more than 100 yards in first career game ...rushed for 107 yards and three touchdowns versus Cincinnati Sept. 30...rushed for 102 yards and one touchdown on 19 carries at Cleveland, Oct. 7...season-long 54-yard run against Browns...scored one touchdown at New England Oct. 14...recorded eighth touchdown of season against Kansas City Nov. 4...scored ninth touchdown of season at Oakland Nov. 18...career-high 13 receptions against Arizona Nov. 25...tied for third-most receptions in game in team history and was most-ever by running back... recorded team-rookie record 10th touchdown of season at Seattle Dec. 2...had fourth 100-yard game of season with 145 yards at Kansas City Dec. 23 to pass Don Woods for team rookie rushing record... Woods racked up 1,162 yards in 1974 and is only other rookie in team history to eclipse 1,000 yards.

# TM.

# LaDainian Tomlinson, continued

**COLLEGE:** Second player in college football history to rush for 2,000 yards in season and 5,000 yards in career...5,263 rushing yards during career at TCU ranked sixth in Division I-A history...ninth player in I-A history to rush for more than 5,000 career yards...in final two seasons, combined for 4,008 yards and led nation both years...third player to lead the nation in rushing back-to-back years...2,158 yards as senior were fourth-best in NCAA history...rushed for Division I-A single-game record 406 yards against Texas-El Paso as junior...scored school-record 54 touchdowns, eighth-most in NCAA history...set school records for 100-yard rushing games (21), all purpose yards (6,337) and longest run from scrimmage (89t)...Doak Walker

Award winner in 2000 and Football News' National Offensive Player of Year...All-America by Associated Press as senior and second team as junior...two-time WAC Offensive Player of Year and three-time all-conference...WAC Player of Week 11 times...All-America from Football News, Sporting News, Walter Camp, American Football Coaches Association and Football Writers Association...played at TCU from 1997-2000...holds degree in general studies.

**PERSONAL:** Born June 23, 1979 in Rosebud, Texas... district 25-4A Most Valuable Player and Super Centex Offensive Player of Year as senior at Waco University High in Waco, Texas...second-team all-state.

#### LT's HONORS AND AWARDS

Pro Bowl choice after 2002, 2004, 2005, 2006 and 2007 seasons Pro Bowl first-alternate in 2003 and third-alternate in 2001

Associated Press NFL Most Valuable Player and Offensive Player of the Year in 2006

Associated Press runner-up for Male Athlete of the Year in 2006 Associated Press first-team All-Pro in 2004, 2006 and 2007 Associated Press second-team All-Pro in 2002 and 2003 Associated Press Offensive Rookie of the Year runner-up in 2001





Walter Payton co-NFL Man of the Year in 2006

Maxwell Football Club's Bert Bell Award winner as Professional Player of the Year in 2006

NFL Alumni Association Running Back of the Year in 2006

Sports Illustrated's "Best Player in the NFL" in 2006

Sporting News "Sportsman of the Year" in 2006 Sporting News NFL Player of the Year in 2006 Sporting News first-team All-Pro in 2005, 2006 and 2007

College & Pro Football Newsweekly first-team All-Pro in 2004

USA Today Sports Weekly first-team All-Pro in 2006 and 2007

USA Today's All-Joe Team in 2003

Dallas Morning News Most Valuable Player and Offensive Player of the Year in 2006

Football Digest second-team All-Pro in 2002

CBS Sportsline.com Most Valuable Player and Offensive Player of the Year in 2006

ESPN.com first-team All-Pro in 2006 and 2007

SportsIllustrated.com Offensive Player of the Year in 2003 SportsIllustrated.com first-team All-Pro in 2003 and 2006

Male Athlete of the Year, Best NFL Player, Record-Breaking Performance, Like Nothing Else Award — 2007 ESPYs















# LT's HONORS AND AWARDS

Pro Football Weekly and the Professional Football Writers of America Most Valuable Player and Offensive Player of the Year in 2006



Pro Football Weekly and the Professional Football Writers of America first-team All-NFL and All-AFC in 2006 and 2007

Pro Football Weekly and the Professional Football Writers of America All-Rookie Team in 2001. Professional Football Writers of America "Good Guy" Award winner in 2006

Chargers Most Valuable Player in 2002, 2003, 2005, 2006 and 2007 Chargers co-Offensive Player of the Year in 2005 Chargers Offensive Player of the Year in 2001, 2002, 2003 and 2007 Chargers co-Most Inspirational Player in 2003.



AFC Offensive Player of the Month — November 2006 AFC Rookie of the Month — September 2001



NFL.com All-Interview Team in 2005 and 2006





- · Nov. 21, 2004 at Oakland Raiders
- Sept. 25, 2005 vs. New York Giants
- Oct. 15, 2006 at San Francisco 49ers



# AFC Offensive Player of the Week

- Sept. 29, 2002 vs. New England (co-Offensive Player of the Week)
- Dec. 1, 2002 vs. Denver Broncos
- Oct. 19, 2003 at Cleveland Browns
- Nov. 5, 2006 vs. Cleveland Browns
- Nov. 19, 2006 at Denver Broncos.
- Dec. 10. 2006 vs. Denver Broncos
- Dec. 10, 2006 vs. Denver Broncos
   Dec. 17, 2006 vs. Kansas City Chiefs



#### FedEx Ground NFL Player of the Year in 2006

#### FedEx Ground NFL Player of the Week Awards

- Nov. 9, 2003 vs. Minnesota Vikings
- Dec. 12, 2004 vs. Tampa Bay Buccaneers
- Sept. 25, 2005 vs. New York Giants
- Oct. 2, 2005 at New England Patriots
- · Oct. 16, 2005 at Oakland Raiders
- Nov. 6. 2005 at New York Jets
- Nov. 27, 2005 at Washington Redskins
- Sept. 11, 2006 at Oakland Raiders
- Oct. 15. 2006 at San Francisco 49ers
- Nov. 5, 2006 vs. Cleveland Browns
- Nov. 12, 2006 at Cincinnati Bengals.
- Nov. 19, 2006 at Denver Broncos
- Dec. 3, 2006 at Buffalo Bills
- Dec. 10, 2006 vs. Denver Broncos
- · Dec. 17, 2006 vs. Kansas City Chiefs
- Dec. 2, 2007 at Kansas City Chiefs

# NFL PRIME

#### ESPN NFL Prime Time Game Balls

- · Oct. 16, 2005 at Oakland Raiders
- Nov. 6, 2005 at New York Jets
- · Nov. 27, 2005 at Washington Redskins



#### CBS Radio-Westwood One Amtrak Player of the Week Awards

- · Sept. 25, 2005 vs. New York Giants
- · Nov. 5, 2006 vs. Cleveland Browns
- · Dec. 10, 2006 vs. Denver Broncos

#### Pro Football Weekly Offensive Player of the Week Awards

- Dec. 1, 2002 vs. Denver Broncos
- · Oct. 19, 2003 at Cleveland Browns
- Dec. 28, 2003 vs. Oakland Raiders







# LT's HONORS AND AWARDS

SportsIllustrated.com Offensive Player of the Week Awards

- · Oct. 19, 2003 at Cleveland Browns
- Nov. 12, 2006 at Cincinnati Bengals
- Nov. 19, 2006 at Denver Broncos
- Dec. 3, 2006 at Buffalo Bills
- Dec. 10, 2006 vs. Denver Broncos
- · Oct. 14. 2007 vs. Oakland Raiders

#### USA Today Stud of the Week Awards

- Nov. 12, 2006 at Cincinnati Bengals
- · Nov. 19, 2006 at Denver Broncos
- Dec. 3, 2006 at Buffalo Bills
- Dec. 17, 2006 vs. Kansas City Chiefs
- · Oct. 14, 2007 vs. Oakland Raiders
- Dec. 2, 2007 at Kansas City





			Rushing				Receiving			
Year	Team	G-S	NoYds.	Avg.	Long	TD	NoYds.	Avg.	Long	TD
2001	San Diego	16-16	339-1,236	3.6	54	10	59-367	6.2	27	0
2002	San Diego	16-16	372-1,683	4.5	76	14	79-489	6.2	30	1
2003	San Diego	16-16	313-1,645	5.3	73t	13	100-725	7.3	73t	4
2004	San Diego	15-15	339-1,335	3.9	42	17	53-441	8.3	74t	1
2005	San Diego	16-16	339-1,462	4.3	62	18	51-370	7.3	41	2
2006	San Diego	16-16	348-1,815	5.2	85t	28	56-508	9.1	51t	3
2007	San Diego	16-16	315-1,474	4.7	49	15	60-475	7.9	36	3
	Totals	111-111	2,365-10,650	4.5	85t	115	458-3,375	7.4	74t	14
	Postseason	5-5	79-278	3.5	15	3	16-157	9.8	58	0

Year	Passing AttComp.	Yards	Pct.	TD	Int.	Long	Sacks- Lost	Pass Rating
2003	1-1	21	1.000	1	0	21t	0-0	158.3
2004	2-1	38	.500	0	0	38	1-1	95.8
2005	4-3	47	.750	3	0	26t	0-0	153.1
2006	3-2	20	.667	2	0	19t	0-0	125.0
2007	1-1	17	1.000	1	0	17t	0-0	158.3
Totals	11-8	143	.727	7	0	38	1-1	154.4

#### Single-game Highs

Rushing Attempts — 39, at Oakland, Oct. 20, 2002

Rushing Yards — 243, vs. Oakland, Dec. 28, 2003 Rushing Long — 85t, vs. Kansas City, Dec. 17, 2006

Rushing TDs - 4, three times, Last: vs. Oakland, Oct. 14, 2007

Rushing Long TD — 85t, vs. Kansas City, Dec. 17, 2006

Receptions - 13, vs. Arizona, Nov. 25, 2001

Receiving Yards - 148, at Detroit, Dec. 7, 2003

Receiving Long - 74t, at Indianapolis, Dec. 26, 2004

Receiving TDs — 2, twice, Last: vs. Green Bay, Dec. 14, 2003

Receiving Long TD — 74t, at Indianapolis, Dec. 26, 2004

#### Postseason Single-game Highs

Rushing Attempts — 26, vs. New York Jets, Jan. 8, 2005 Rushing Yards — 123, vs. New England, Jan. 14, 2007

Rushing Long - 15, vs. New England, Jan. 14, 2007 Rushing TDs - 2, vs. New England, Jan. 14, 2007

Rushing Long TD — 3t, vs. New England, Jan. 14, 2007

Receptions - 9, vs. New York Jets, Jan. 8, 2005

Receiving Yards — 64, vs. New England, Jan. 14, 2007

Receiving Long - 58, vs. New England, Jan. 14, 2007

100-Yard Rushing Games (45 - 44 regular season, 1 postseason)										
Date	Opponent	W-L	NoYds.	Avg.	Long	TD				
09/09/01	Washington	W	36-113	3.1	9	2				
09/30/01	Cincinnati	W	21-107	5.1	23	3				

	1
	M
,	,

10/07/01	at Cleveland	L	19-102	5.4	54	1
12/23/01	at Kansas City	L	27-145	5.4	34	0
09/08/02	at Cincinnati	W	21-114	5.4	17	1
09/29/02	New England	W	27-217	8.0	58t	2
10/20/02	at Oakland	W	39-153	3.9	19t	1
11/10/02	at St. Louis	L	24-120	5.0	30	1
12/01/02	Denver	W	37-220	5.9	76	3
12/15/02	at Buffalo	L	28-110	3.9	31	1
12/22/02	at Kansas City	L	24-131	5.5	34	0
09/21/03	Baltimore	L	23-105	4.6	17	1
09/28/03	at Oakland	L	28-187	6.7	55t	1
10/19/03	at Cleveland	W	26-200	7.7	70t	1
11/09/03	Minnesota	W	16-162	10.1	73t	2
11/30/03	Kansas City	L	19-106	5.6	55	1
12/28/03	Oakland	W	31-243	7.8	35	2
09/12/04	at Houston	W	26-121	4.7	32	1
10/03/04	Tennessee	W	17-147	8.6	42	1
11/21/04	at Oakland	W	37-164	4.4	16	1
12/05/04	Denver	W	30-113	3.8	15	2
12/12/04	Tampa Bay	W	25-131	5.2	35	1
12/19/04	at Cleveland	W	26-111	4.3	20	2
09/25/05	New York Giants	W	21-192	9.1	62	3
10/02/05	at New England	W	25-134	5.4	11	2
10/16/05	at Oakland	W	31-140	4.5	29	1
11/06/05	at New York Jets	W	25-107	4.3	16	3
11/27/05	at Washington	W	25-184	7.4	41t	3
09/11/06	at Oakland	W	31-131	4.2	58	1
10/29/06	St. Louis	W	25-183	7.3	51	2
11/05/06	Cleveland	W	18-172	9.6	4lt	3
11/12/06	at Cincinnati	W	22-104	4.7	17	4
11/19/06	at Denver	W	20-105	5.3	24	3
11/26/06	Oakland	W	19-109	5.7	44	2
12/03/06	at Buffalo	W	28-178	6.4	51t	2
12/10/06	Denver	W	28-103	3.7	17	3
12/17/06	Kansas City	W	25-199	8.0	85t	2
12/24/06	at Seattle	W	22-123	5.6	62	0
01/14/07	New England+	L	23-123	5.3	15	2
09/30/07	Kansas Čity	L	20-132	6.6	37	1
10/14/07	Oakland	W	24-198	8.3	4lt	4
12/02/07	at Kansas City	W	23-177	7.7	34	2
12/09/07	at Tennessee	W	26-146	5.6	32	1
12/16/07	Detroit	W	15-116	7.7	49	2
12/24/07	Denver	W	19-107	5.6	17t	1
+ Denotes postseas	son game					

# 100-Yard Receiving Games Games (2)

Date	Opponent	W-L	NoYds.	Avg.	Long	TD
12/07/03	at Detroit*	W	9-148	16.4	73t	2
12/14/03	Green Bay*	1	11-144	131	68t	7

Multi-Touchdo	wn Games (36)			Touchdowns	
Date	Opponent	W-L	Total	Rushing	Receiving
09/09/01	Washington	W	2	2	0
09/30/01	Cincinnati	W	3	3	0
09/22/02	at Arizona	W	2	2	0
09/29/02	New England	W	2	2	0
10/20/02	at Oakland	W	2	1	1
12/01/02	Denver	W	3	3	0
11/09/03	Minnesota	W	2	2	0
12/07/03	at Detroit	W	2	0	2
12/14/03	Green Bay	L	2	0	2
12/21/03	at Pittsburgh	L	2	2	0
12/28/03	Oakland	W	2	2	0
11/28/04	at Kansas City	W	2	2	0
12/05/04	Denver	W	2	2	0
12/19/04	at Cleveland	W	2	2	0
12/26/04	at Indianapolis	L	2	1	1
09/18/05	at Denver	L	2	2	0



# LaDainian Tomlinson, continued

09/25/05	New York Giants	W	3	3	0
10/02/05	at New England	W	2	2	0
10/16/05	at Oakland	W	2	1	1
11/06/05	at New York Jets	W	4	3	1
11/27/05	at Washington	W	3	3	0
09/17/06	Tennessee	W	2	2	0
10/15/06	at San Francisco	W	4	4	0
10/29/06	St. Louis	W	3	2	1
11/05/06	Cleveland	W	3	3	0
11/12/06	at Cincinnati	W	4	4	0
11/19/06	at Denver	W	4	3	1
11/26/06	Oakland	W	2	2	0
12/03/06	at Buffalo	W	2	2	0
12/10/06	Denver	W	3	3	0
12/17/06	Kansas City	W	2	2	0
01/14/07	New England+	L	2	2	0
10/14/07	Oakland	W	4	4	0
12/02/07	at Kansas City	W	2	2	0
12/09/07	at Tennessee	W	2	1	1
12/16/07	Detroit	W	2	2	0

<sup>+</sup> Denotes postseason game

By Opponent (incl. playoffs)	Rushing					Receiving					
Opponent	No.	Yards	Avg.	Long	TD	No.	Yards	Avg.	Long	TD	
Atlanta (1)	23	64	2.8	10	1	4	16	4.0	8	0	
Arizona (3)	63	232	3.7	17	2	20	111	5.6	12	0	
Baltimore (3)	73	280	3.8	36	1	15	103	6.9	15	0	
Buffalo (4)	91	431	4.7	51t	4	10	58	5.8	12	0	
Carolina (1)	17	47	2.8	16	1	3	13	4.3	7	0	
Chicago (2)	33	86	2.6	14	2	11	72	6.5	20	0	
Cincinnati (4)	80	420	5.3	38	9	14	163	11.6	30	0	
Cleveland (4)	89	585	6.6	70t	7	9	48	5.3	11	0	
Dallas (2)	46	162	3.5	16	1	2	27	13.5	27	0	
Denver (14)	292	1,222	4.2	76	15	49	369	7.5	51t	1	
Detroit (2)	40	204	5.1	49	2	11	155	14.1	73t	2	
Green Bay (2)	42	113	2.7	12	0	14	177	12.6	68t	3	
Houston (3)	70	295	4.2	32	1	5	3	0.6	6	0	
Indianapolis (2)	45	157	3.5	16t	1	9	104	11.6	74t	1	
Jacksonville (5)	73	260	3.6	22	3	18	242	13.4	54	0	
Kansas City (13)	251	1,261	5.0	85t	10	64	396	6.2	37t	1	
Miami (3)	59	182	3.1	16	1	14	94	6.7	18	0	
Minnesota (2)	32	202	6.3	73t	3	7	55	7.9	23	0	
at New York Giants (1)	21	192	9.1	62	3	6	28	4.7	9	0	
New York Jets (4)	82	334	4.1	19	5	17	188	11.1	59	1	
New England (6)	119	596	5.0	58t	7	17	147	8.6	58	0	
New Orleans (1)	17	36	2.1	8	1	4	40	10.0	13	0	
Oakland (14)	357	1,709	4.8	58	16	55	350	6.4	35t	3	
Philadelphia (2)	36	58	1.6	13	0	8	39	4.9	11	0	
Pittsburgh (3)	53	189	3.6	20	3	21	110	5.2	41	0	
St. Louis (2)	49	303	6.2	51	3	6	81	13.5	26	1	
San Francisco (2)	45	159	3.5	27	4	15	121	8.1	16	0	
Seattle (4)	77	315	4.1	62	1	18	122	6.8	15	0	
Tampa Bay (1)	25	131	5.2	35	1	4	19	4.8	10	0	
Tennessee (4)	83	406	4.9	42	5	17	110	6.5	14	1	
Washington (2)	61	297	4.7	4lt	5	7	41	5.9	14	0	
Totals (116)	2,444	10,928	4.5	85t	118	474	3,532	7.5	74t	14	

2007 Gam	2007 Game-By-Game		1	Rushing			Receiving					
Date	Opponent	No.	Yards	Avg.	Long	TD	No.	Yards	Avg.	Long	TD	
09/09	Chicago*	17	25	1.5	10	1	7	51	7.3	20	0	
09/16	at New England*	18	43	2.4	11	0	4	15	3.8	6	0	
09/23	at Green Bay*	22	62	2.8	11	0	3	33	11.0	21t	1	
09/30	Kansas City*	20	132	6.6	37	1	5	22	4.4	10	0	
10/07	at Denver*	21	67	3.2	11	0	3	73	24.3	36	0	
10/14	Oakland*	24	198	8.3	4lt	4	3	16	5.3	12	0	
10/28	Houston*	17	90	5.3	20	0	1	1	1.0	1	0	
11/04	at Minnesota*	16	40	2.5	11	1	6	37	6.2	10	0	
11/11	Indianapolis*	21	76	3.6	16	1	4	21	5.3	12	0	

	VETERANS & RETURNING PLAYERS											
11/18	at Jacksonville*	16	62	3.9	19	1		5	93	18.6	35	0
11/25	Baltimore*	24	77	3.2	36	0		6	45	7.5	15	Ö
12/02	at Kansas City*	23	177	7.7	34	2		3	20	6.7	15	0
12/09	at Tennessee*	26	146	5.6	32	1		5	27	5.4	9	1
12/16	Detroit*	15	116	7.7	49	2		2	7	3.5	7	0
12/24	Denver*	19	107	5.6	17t	1		2	7 7	3.5	5	0
12/30	at Oakland* <b>Totals</b>	16 <b>315</b>	56 <b>1474</b>	3.5 <b>4.7</b>	12 <b>49</b>	0 <b>15</b>		0	475	7.0 <b>7.9</b>	7t <b>36</b>	1 <b>3</b>
01/06	Tennessee*+	21	42	2.0	12	1		3	19	6.3	9	0
01/13	at Indianapolis*+	7	28	4.0	8	Ō		1	20	20.0	20	0
01/20	at New England*+	2	5	2.5	3	0		1	1	1.0	1	0
	Totals	30	75	2.5	12	1		5	40	8.0	20	0
2006 Game	a-Rv-Game			Rushing					D.	eceiving		
Date	Opponent	No.	Yards	Avg.	Long	TD	No	o. \	/ards	Avg.	Long	TD
09/11	at Oakland*	31	131	4.2	58	1		3	18	6.0	10	0
09/17	Tennessee*	19	71	3.7	15	2		7	51	7.3	14	0
10/01	at Baltimore*	26	98	3.8	29	0		1	7	7.0	7	0
10/08	Pittsburgh*	13	36	2.8	12	0		8	34	4.3	19	0
10/15	at San Francisco*	21	71	3.4	9	4		7	64	9.1	16	0
10/22 10/29	at Kansas City* St. Louis*	15 25	66 183	4.4 7.3	19 51	0 2		6 3	72 57	12.0 19.0	37t 26	1
11/05	Cleveland*	18	172	9.6	41t	3		3	20	6.7	7	0
11/12	at Cincinnati*	22	104	4.7	17	4		6	54	9.0	19	0
11/19	at Denver*	20	105	5.3	24	3		3	74	24.7	51t	1
11/26	Oakland*	19	109	5.7	44	2		1	5	5.0	5	0
12/03	at Buffalo*	28	178	6.4	51t	2		3	14	4.7	7	0
12/10	Denver*	28	103	3.7	17	3		1	9	9.0	9	0
12/17	Kansas City*	25	199	8.0	85t	2		1	5	5.0	5	0
12/24	at Seattle*	22 16	123	5.6	62	0		1	10	10.0	10 12	0
12/31	Arizona* <b>Totals</b>	348	66 <b>1815</b>	4.1 <b>5.2</b>	11 <b>85t</b>			6	14 <b>508</b>	7.0 <b>9.1</b>	51t	3
01/14	New England*+	23	123	5.3	15	2		2	64	32.0	58	0
	_											
									_			
2005 Game	•	No		Rushing	Lana	TD	Na			eceiving		TD
Date	Opponent	<b>No.</b>	Yards	Avg.	Long	TD	No		/ards	Avg.	Long	<b>TD</b>
<b>Date</b> 09/11	<b>Opponent</b> Dallas*	19	Yards 72	<b>Avg.</b> 3.8	10	1		0	<b>fards</b> ()	<b>Avg.</b> 0.0	<b>Long</b> ()	0
Date	Opponent		Yards	Avg.	_				/ards	Avg.	Long	
<b>Date</b> 09/11 09/18	<b>Opponent</b> Dallas* at Denver*	19 19	<b>Yards</b> 72 52	<b>Avg.</b> 3.8 2.7	10 16t	1		0 0 6 3	<b>/ards</b> 0 0	<b>Avg.</b> 0.0 0.0	<b>Long</b>	0
Date 09/11 09/18 09/25 10/02 10/10	Opponent Dallas* at Denver* New York Giants* at New England* Pittsburgh*	19 19 21 25 18	72 52 192 134 62	Avg. 3.8 2.7 9.1 5.4 3.4	10 16t 62 11 14	1 2 3 2 1		0 0 6 3 7	7ards 0 0 28 34 68	Avg. 0.0 0.0 4.7 11.3 9.7	0 0 0 9 21 41	0 0 0 0
Date 09/11 09/18 09/25 10/02 10/10 10/16	Opponent Dallas* at Denver* New York Giants* at New England* Pittsburgh* at Oakland*	19 19 21 25 18 31	72 52 192 134 62 140	Avg. 3.8 2.7 9.1 5.4 3.4 4.5	10 16t 62 11 14 29	1 2 3 2 1		0 0 6 3 7 2	7ards 0 0 28 34 68 39	Avg. 0.0 0.0 4.7 11.3 9.7 19.5	0 0 9 21 41 35t	0 0 0 0 0
Date 09/11 09/18 09/25 10/02 10/10 10/16 10/23	Opponent Dallas* at Denver* New York Giants* at New England* Pittsburgh* at Oakland* at Philadelphia*	19 19 21 25 18 31	72 52 192 134 62 140 7	Avg. 3.8 2.7 9.1 5.4 3.4 4.5 0.4	10 16t 62 11 14 29 7	1 2 3 2 1 1 0		0 0 6 3 7 2	7ards 0 0 28 34 68 39 26	Avg. 0.0 0.0 4.7 11.3 9.7 19.5 6.5	0 0 9 21 41 35t 11	0 0 0 0 0 1
Date 09/11 09/18 09/25 10/02 10/10 10/16 10/23 10/30	Opponent Dallas* at Denver* New York Giants* at New England* Pittsburgh* at Oakland* at Philadelphia* Kansas City*	19 19 21 25 18 31 17	72 52 192 134 62 140 7 69	Avg. 3.8 2.7 9.1 5.4 3.4 4.5 0.4 4.1	10 16t 62 11 14 29 7	1 2 3 2 1 1 0		0 0 6 3 7 2 4	7ards 0 0 28 34 68 39 26 23	Avg. 0.0 0.0 4.7 11.3 9.7 19.5 6.5 7.7	0 0 9 21 41 35t 11 16	0 0 0 0 0 1 0
09/11 09/18 09/25 10/02 10/10 10/16 10/23 10/30 11/06	Opponent Dallas* at Denver* New York Giants* at New England* Pittsburgh* at Oakland* at Philadelphia* Kansas City* at New York Jets*	19 19 21 25 18 31 17 17	72 52 192 134 62 140 7 69 107	Avg. 3.8 2.7 9.1 5.4 3.4 4.5 0.4 4.1 4.3	10 16t 62 11 14 29 7 15 16	1 2 3 2 1 1 0 0		0 0 6 3 7 2 4 3	7ards 0 0 28 34 68 39 26 23 46	Avg. 0.0 0.0 4.7 11.3 9.7 19.5 6.5 7.7 15.3	0 0 9 21 41 35t 11 16 25t	0 0 0 0 0 1 0 0
Date 09/11 09/18 09/25 10/02 10/10 10/16 10/23 10/30 11/06 11/20	Opponent Dallas* at Denver* New York Giants* at New England* Pittsburgh* at Oakland* at Philadelphia* Kansas City* at New York Jets* Buffalo*	19 19 21 25 18 31 17 17 25	7ards 72 52 192 134 62 140 7 69 107 67	Avg. 3.8 2.7 9.1 5.4 3.4 4.5 0.4 4.1 4.3 3.5	10 16t 62 11 14 29 7 15 16	1 2 3 2 1 1 0 0 3 1		0 0 6 3 7 2 4 3 3	7ards 0 0 28 34 68 39 26 23 46 22	Avg. 0.0 0.0 4.7 11.3 9.7 19.5 6.5 7.7 15.3 7.3	0 0 9 21 41 35t 11 16 25t 12	0 0 0 0 0 1 0 0
09/11 09/18 09/25 10/02 10/10 10/16 10/23 10/30 11/06	Opponent Dallas* at Denver* New York Giants* at New England* Pittsburgh* at Oakland* at Philadelphia* Kansas City* at New York Jets*	19 19 21 25 18 31 17 17	72 52 192 134 62 140 7 69 107	Avg. 3.8 2.7 9.1 5.4 3.4 4.5 0.4 4.1 4.3	10 16t 62 11 14 29 7 15 16	1 2 3 2 1 1 0 0		0 0 6 3 7 2 4 3	7ards 0 0 28 34 68 39 26 23 46	Avg. 0.0 0.0 4.7 11.3 9.7 19.5 6.5 7.7 15.3	0 0 9 21 41 35t 11 16 25t	0 0 0 0 0 1 0 0
Date 09/11 09/18 09/25 10/02 10/10 10/16 10/23 10/30 11/06 11/20 11/27	Opponent Dallas* at Denver* New York Giants* at New England* Pittsburgh* at Oakland* at Philadelphia* Kansas City* at New York Jets* Buffalo* at Washington*	19 19 21 25 18 31 17 17 25 19	72 52 192 134 62 140 7 69 107 67 184	Avg. 3.8 2.7 9.1 5.4 4.5 0.4 4.1 4.3 3.5 7.4	10 16t 62 11 14 29 7 15 16 19 41t	1 2 3 2 1 1 0 0 3 1 3		0 0 6 3 7 2 4 3 3 6 5 1	7ards 0 0 28 34 68 39 26 23 46 22 29	Avg. 0.0 0.0 0.0 4.7 11.3 9.7 19.5 6.5 7.7 15.3 7.3 4.8	0 0 9 21 41 35t 11 16 25t 12 14	0 0 0 0 0 1 0 0 1 0
Date 09/11 09/18 09/25 10/02 10/10 10/16 10/23 10/30 11/20 11/27 12/04 12/11 12/18	Opponent Dallas* at Denver* New York Giants* at New England* Pittsburgh* at Oakland* at Philadelphia* Kansas City* at New York Jets* Buffalo* at Washington* Oakland*	19 19 21 25 18 31 17 17 25 19 25 25 21 24	72	Avg. 3.8 2.7 9.1 5.4 3.4 4.5 0.4 4.1 4.3 3.5 7.4 3.6 3.2	10 16t 62 11 14 29 7 15 16 19 41t 13 16	1 2 3 2 1 0 0 3 1 3 0 0		0 0 6 3 7 2 4 4 3 3 6 5 1 4	7ards 0 0 28 34 68 39 26 23 46 22 29 24 0 9	Avg. 0.0 0.0 4.7 11.3 9.7 19.5 6.5 7.7 15.3 7.3 4.8 4.8 0.0 2.3	0 0 9 21 41 35t 11 16 25t 12 14 16 0 6	0 0 0 0 0 1 0 0 1 0 0
Date 09/11 09/18 09/25 10/02 10/10 10/16 10/23 11/06 11/20 11/27 12/04 12/11 12/18 12/24	Opponent Dallas* at Denver* New York Giants* at New England* Pittsburgh* at Oakland* at Philadelphia* Kansas City* at New York Jets* Buffalo* at Washington* Oakland* Miami* at Indianapolis* at Kansas City*	19 19 21 25 18 31 17 17 25 19 25 25 21 24	72 52 192 134 62 140 7 69 107 67 184 86 75 76 47	Avg. 3.8 2.7 9.1 5.4 3.4 4.5 0.4 4.1 4.3 3.5 7.4 3.6 3.2 3.4	10 16t 62 11 14 29 7 15 16 19 41t 13 16 12 20	1 2 3 2 1 0 0 3 1 3 0 0 0		0 0 6 3 7 2 4 3 3 3 6 5 1 4 3 3	7ards 0 0 28 34 68 39 26 23 46 22 29 24 0 9 18	Avg. 0.0 0.0 4.7 11.3 9.7 19.5 6.5 7.7 15.3 7.3 4.8 4.8 0.0 2.3 6.0	0 0 9 21 41 35t 11 16 25t 12 14 16 0 6 9	0 0 0 0 0 1 0 0 0 0 0 0
Date 09/11 09/18 09/25 10/02 10/10 10/16 10/23 10/30 11/20 11/27 12/04 12/11 12/18	Opponent Dallas* at Denver* New York Giants* at New England* Pittsburgh* at Oakland* at Philadelphia* Kansas City* at New York Jets* Buffalo* at Washington* Oakland* Miami* at Indianapolis* at Kansas City* Denver*	19 19 21 25 18 31 17 17 25 29 25 21 24 14	72 52 192 134 62 140 7 69 107 67 184 86 75 76 47 92	Avg. 3.8 2.7 9.1 5.4 4.5 0.4 4.1 4.3 3.5 7.4 3.6 3.2 3.4 4.8	10 16t 62 11 14 29 7 15 16 19 41t 13 16 12 20 28	1 2 3 2 1 1 0 0 3 1 3 0 0 0 0		0 0 6 3 7 2 4 3 3 3 6 5 1 4 3 1	7ards 0 0 28 34 68 39 26 23 46 22 29 24 0 9 18 4	Avg. 0.0 0.0 4.7 11.3 9.7 19.5 6.5 7.7 15.3 7.3 4.8 4.8 0.0 2.3 6.0 4.0	0 0 9 21 41 35t 11 16 25t 12 14 16 0 6 9 4	0 0 0 0 0 1 0 0 0 0 0 0
Date 09/11 09/18 09/25 10/02 10/10 10/16 10/23 11/06 11/20 11/27 12/04 12/11 12/18 12/24	Opponent Dallas* at Denver* New York Giants* at New England* Pittsburgh* at Oakland* at Philadelphia* Kansas City* at New York Jets* Buffalo* at Washington* Oakland* Miami* at Indianapolis* at Kansas City*	19 19 21 25 18 31 17 17 25 29 25 21 24 14	72 52 192 134 62 140 7 69 107 67 184 86 75 76 47	Avg. 3.8 2.7 9.1 5.4 3.4 4.5 0.4 4.1 4.3 3.5 7.4 3.6 3.2 3.4	10 16t 62 11 14 29 7 15 16 19 41t 13 16 12 20	1 2 3 2 1 0 0 3 1 3 0 0 0		0 0 6 3 7 2 4 3 3 3 6 5 1 4 3 3	7ards 0 0 28 34 68 39 26 23 46 22 29 24 0 9 18	Avg. 0.0 0.0 4.7 11.3 9.7 19.5 6.5 7.7 15.3 7.3 4.8 4.8 0.0 2.3 6.0	0 0 9 21 41 35t 11 16 25t 12 14 16 0 6 9	0 0 0 0 0 1 0 0 0 0 0 0
Date 09/11 09/18 09/25 10/02 10/10 10/16 10/23 10/30 11/27 12/04 12/11 12/18 12/24 12/31	Opponent Dallas* at Denver* New York Giants* at New England* Pittsburgh* at Oakland* at Philadelphia* Kansas City* at New York Jets* Buffalo* at Washington* Oakland* Miami* at Indianapolis* at Kansas City* Denver* Totals	19 19 21 25 18 31 17 17 25 19 25 25 21 14 19 339	Yards 72 52 192 134 62 140 7 69 107 67 184 86 75 76 47 92 1,462	Avg. 3.8 2.7 9.1 5.4 3.4 4.5 0.4 4.1 4.3 3.5 7.4 3.6 3.2 3.4 4.8 4.3 Rushing	10 16t 62 11 14 29 7 15 16 19 41t 13 16 12 20 28 <b>62</b>	1 2 3 2 1 1 0 0 0 3 1 3 0 0 0 0 0 0 0 1 1 1 1 1	5	0 0 0 6 3 7 2 4 3 3 3 6 5 1 4 3 1	7ards 0 0 28 34 68 39 26 23 46 22 29 24 0 9 18 4 370	Avg. 0.0 0.0 4.7 11.3 9.7 19.5 6.5 7.7 15.3 4.8 4.8 0.0 2.3 6.0 4.0 7.3 ecciving	Long 0 0 9 21 41 35t 11 16 25t 12 14 16 0 6 9 4 41	0 0 0 0 0 1 0 0 0 0 0 0 0 0 0 0 0 0 0 0
Date 09/11 09/18 09/25 10/02 10/10 10/16 10/23 10/30 11/06 11/27 12/04 12/11 12/18 12/24 12/31 2004 Game Date	Opponent Dallas* at Denver* New York Giants* at New England* Pittsburgh* at Oakland* at Philadelphia* Kansas City* at New York Jets* Buffalo* at Washington* Oakland* Miami* at Indianapolis* at Kansas City* Denver* Totals  Py-Game Opponent	19 19 21 25 18 31 17 17 25 25 25 21 24 14 19 339	Yards 72 52 192 134 62 140 7 69 107 67 184 86 75 76 47 92 1,462  Yards	Avg. 3.8 2.7 9.1 5.4 4.5 0.4 4.1 4.3 3.5 7.4 3.6 3.2 3.4 4.8 4.3 Rushing Avg.	10 16t 62 11 14 29 7 15 16 19 41t 13 16 12 20 28 <b>62</b>	1 2 3 2 1 1 0 0 0 3 1 3 0 0 0 0 1 <b>18</b>	5 No	0 0 0 6 3 7 2 4 3 3 3 6 5 1 4 3 1	7 o 0 0 0 28 34 68 39 26 23 46 22 29 24 0 9 18 4 4 370 Reference	Avg. 0.0 0.0 0.0 4.7 11.3 9.7 19.5 6.5 7.7 15.3 7.3 4.8 4.8 0.0 2.3 6.0 4.0 7.3 ecciving Avg.	0 0 9 21 41 35t 11 16 25t 12 14 16 0 6 9 4 41 Long	0 0 0 0 0 0 1 0 0 0 0 0 0 0 0 0 0 0 0 0
Date 09/11 09/18 09/25 10/02 10/10 10/16 10/23 10/30 11/06 11/20 11/27 12/04 12/11 12/18 12/24 12/31 2004 Game Date 09/12	Opponent Dallas* at Denver* New York Giants* at New England* Pittsburgh* at Oakland* at Philadelphia* Kansas City* at New York Jets* Buffalo* at Washington* Oakland* Miami* at Indianapolis* at Kansas City* Denver* Totals  E-By-Game Opponent at Houston*	19 19 21 25 18 31 17 17 25 25 25 21 24 14 19 339	72 52 192 134 62 140 7 69 107 67 184 86 75 76 47 92 1,462 Yards	Avg. 3.8 2.7 9.1 5.4 3.4 4.5 0.4 4.1 4.3 3.5 7.4 3.6 3.2 3.4 4.8 4.3  Rushing Avg. 4.7	10 16t 62 11 14 29 7 15 16 19 41t 13 16 12 20 28 <b>62</b>	1 2 3 2 1 1 0 0 0 3 1 3 0 0 0 0 0 1 1 1 8 1 1 1 1 1 1 1 1 1 1 1	5 No	0 0 0 6 3 7 2 4 4 3 3 3 6 5 1 1 1	7 (ards	Avg. 0.0 0.0 0.0 4.7 11.3 9.7 19.5 6.5 7.7 15.3 4.8 4.8 0.0 2.3 6.0 4.0 7.3 ecceiving Avg1.3	Long 0 0 9 21 41 35t 11 16 25t 12 14 16 0 6 9 4 41 Long 0	0 0 0 0 0 1 0 0 0 0 0 0 0 0 0 0 0 0 0 0
Date 09/11 09/18 09/25 10/02 10/10 10/16 10/23 10/30 11/06 11/27 12/04 12/11 12/18 12/24 12/31 2004 Game Date 09/12 09/19	Opponent Dallas* at Denver* New York Giants* at New England* Pittsburgh* at Oakland* at Philadelphia* Kansas City* at New York Jets* Buffalo* at Washington* Oakland* Miami* at Indianapolis* at Kansas City* Denver* Totals  e-By-Game Opponent at Houston* New York Jets*	19 19 21 25 18 31 17 17 25 19 25 25 21 24 14 19 <b>339</b> <b>No.</b>	Yards 72 52 192 134 62 140 7 69 107 67 184 86 75 76 47 92 1,462  Yards 121 87	Avg. 3.8 2.7 9.1 5.4 3.4 4.5 0.4 4.1 4.3 3.5 7.4 3.6 3.2 3.4 4.8 4.3  Rushing Avg. 4.7 4.6	10 16t 62 11 14 29 7 15 16 19 41t 13 16 12 20 28 <b>62</b> <b>Long</b> 32 19	1 2 3 2 1 1 0 0 0 3 3 1 3 0 0 0 0 1 1 1 1 1 1 1	5 No	0 0 0 6 3 3 7 2 2 4 4 3 3 3 3 6 5 1 4 4 3 3 1 <b>1 1 2. 1</b>	7 (ards) 0 0 0 28 34 68 39 26 23 46 22 29 24 0 9 18 4 370 8 R (ards) -4 76	Avg. 0.0 0.0 4.7 11.3 9.7 19.5 6.5 7.7 15.3 7.3 4.8 0.0 2.3 6.0 4.0 7.3 ecceiving Avg1.3 25.3	0 0 9 21 41 35t 11 16 25t 12 14 16 0 6 9 4 41 Long 0 59	0 0 0 0 0 1 0 0 0 0 0 0 0 0 0 0 0 0 0 0
Date 09/11 09/18 09/25 10/02 10/10 10/16 10/23 10/30 11/06 11/27 12/04 12/11 12/18 12/24 12/31 2004 Game Date 09/12 09/26	Opponent Dallas* at Denver* New York Giants* at New England* Pittsburgh* at Oakland* at Philadelphia* Kansas City* at New York Jets* Buffalo* at Washington* Oakland* Miami* at Indianapolis* at Kansas City* Denver* Totals  -By-Game Opponent at Houston* New York Jets* at Houston* New York Jets* at Landianapolis* at Kansas City* Denver* Totals  -By-Game Opponent at Houston* New York Jets* at Denver*	19 19 21 21 25 18 31 17 17 25 19 25 25 21 24 14 19 339 No. 26 26 29	Yards 72 52 192 134 62 140 7 69 107 67 184 86 75 76 47 92 1,462  Yards 121 87	Avg. 3.8 2.7 9.1 5.4 3.4 4.5 0.4 4.1 4.3 3.5 7.4 3.6 3.2 3.4 4.8 4.3  Rushing Avg. 4.7 4.6 2.7	10 16t 62 11 14 29 7 15 16 19 41t 13 16 12 20 28 62	1 2 3 2 1 1 0 0 0 0 3 1 1 3 0 0 0 0 0 0 1 1 1 1	5 No	0 0 0 6 3 7 2 4 4 3 3 3 6 5 1 4 3 1 1 1 1 1 1 1 1 1 1 1 1 1 1 1 1 1	7 (ards	Avg. 0.0 0.0 4.7 11.3 9.7 19.5 6.5 7.7 15.3 7.3 4.8 0.0 2.3 6.0 4.0 7.3 ecciving Avg1.3 25.3 3.3	Long 0 0 9 21 41 35t 11 16 25t 12 14 41 16 6 9 4 4 41 Long 0 5 9 7	0 0 0 0 0 1 0 0 0 0 0 0 0 0 0 0 0 0 0 0
Date 09/11 09/18 09/25 10/02 10/10 10/16 10/23 10/30 11/06 11/27 12/04 12/11 12/18 12/24 12/31 2004 Game Date 09/12 09/19	Opponent Dallas* at Denver* New York Giants* at New England* Pittsburgh* at Oakland* at Philadelphia* Kansas City* at New York Jets* Buffalo* at Washington* Oakland* Miami* at Indianapolis* at Kansas City* Denver* Totals  e-By-Game Opponent at Houston* New York Jets*	19 19 21 25 18 31 17 17 25 19 25 25 21 24 14 19 <b>339</b> <b>No.</b>	Yards 72 52 192 134 62 140 7 69 107 67 184 86 75 76 47 92 1,462  Yards 121 87	Avg. 3.8 2.7 9.1 5.4 3.4 4.5 0.4 4.1 4.3 3.5 7.4 3.6 3.2 3.4 4.8 4.3  Rushing Avg. 4.7 4.6	10 16t 62 11 14 29 7 15 16 19 41t 13 16 12 20 28 <b>62</b> <b>Long</b> 32 19	1 2 3 2 1 1 0 0 0 3 3 1 3 0 0 0 0 1 1 1 1 1 1 1	5 No	0 0 0 6 3 3 7 2 2 4 4 3 3 3 3 6 5 1 4 4 3 3 1 <b>1 1 2. 1</b>	7 (ards) 0 0 0 28 34 68 39 26 23 46 22 29 24 0 9 18 4 370 8 R (ards) -4 76	Avg. 0.0 0.0 4.7 11.3 9.7 19.5 6.5 7.7 15.3 7.3 4.8 0.0 2.3 6.0 4.0 7.3 ecceiving Avg1.3 25.3	0 0 9 21 41 35t 11 16 25t 12 14 16 0 6 9 4 41 Long 0 59	0 0 0 0 0 1 0 0 0 0 0 0 0 0 0 0 0 0 0 0
Date 09/11 09/18 09/25 10/02 10/10 10/16 10/23 10/30 11/06 11/27 12/04 12/11 12/18 12/24 12/31  2004 Game Date 09/12 09/19 09/26 10/03	Opponent Dallas* at Denver* New York Giants* at New England* Pittsburgh* at Oakland* at Philadelphia* Kansas City* at New York Jets* Buffalo* at Washington* Oakland* Miami* at Indianapolis* at Kansas City* Denver* Totals  PBy-Game Opponent at Houston* New York Jets* at Houston* New York Jets* Tennessee*	19 19 21 25 18 31 17 17 25 25 25 21 14 19 339  No. 26 19 22 17	Yards 72 52 192 134 62 140 7 69 107 67 184 86 75 76 47 92 1,462  Yards 121 87 60 147	Avg. 3.8 2.7 9.1 5.4 3.4 4.5 0.4 4.1 4.3 3.5 7.4 3.6 3.2 3.4 4.8 4.3  Rushing Avg. 4.7 4.6 2.7 8.6	10 16t 62 11 14 29 7 7 15 16 19 41t 13 16 6 12 20 28 62	1 2 3 2 1 1 0 0 0 3 1 3 0 0 0 1 18 TD 1 1 0 0 1	5 No	0 0 6 3 7 2 4 4 3 3 3 6 5 1 1 1 1 3 3 3 3 3 3 3 3 3 3 3 3 3 3 3	76rds 0 0 0 28 34 68 39 26 6 22 29 24 0 9 18 4 70 8 76 6 10 13	Avg. 0.0 0.0 4.7 11.3 9.7 19.5 6.5 7.7 15.3 7.3 4.8 4.8 0.0 2.3 6.0 4.0 7.3 ecciving Avg1.3 25.3 3.3 6.5	Long 0 0 9 21 41 35t 11 16 25t 12 14 41 6 0 6 9 4 4 41 Long 0 59 7 7 7	0 0 0 0 0 1 0 0 0 0 0 0 0 0 0 0 0 0 0 0
Date 09/11 09/18 09/25 10/02 10/10 10/16 10/23 10/30 11/06 11/27 12/04 12/11 12/18 12/24 12/31 2004 Game Date 09/12 09/19 09/26 10/03 10/17 10/24	Opponent Dallas* at Denver* New York Giants* at New England* Pittsburgh* at Oakland* at Philadelphia* Kansas City* at New York Jets* Buffalo* at Washington* Oakland* Miami* at Indianapolis* at Kansas City* Denver* Totals  e-By-Game Opponent at Houston* New York Jets* at Denver* Tennessee* Jacksonville* at Atlanta* at Carolina*	19 19 21 25 18 31 17 17 25 19 25 25 21 24 14 19 339  No. 26 6 19 22 17 19 23 17	Yards 72 52 192 134 62 140 7 69 107 67 184 86 75 76 47 92 1,462  Yards 121 87 60 147 56 64 47	Avg. 3.8 2.7 9.1 5.4 3.4 4.5 0.4 4.1 4.3 3.5 7.4 3.6 3.2 3.4 4.3  Rushing Avg. 4.7 4.6 2.7 8.6 2.9 2.8	10 16t 62 11 14 29 7 15 16 19 41t 13 31 62 28 62 Long 32 19 16 42 22 10 16 16 16 17 18 18 18 18 18 18 18 18 18 18 18 18 18	1 2 3 2 1 1 1 0 0 0 3 3 1 1 3 3 0 0 0 1 18 TD 1 1 1 1 1 1 1 1	5 No	0 0 6 3 7 2 4 3 3 3 6 5 1 4 3 1 <b>1 2. 3</b> 3 3 3 2 4 4 4 3	/ards 0 0 28 34 68 39 26 22 29 24 0 9 18 4 370  Ri fards -4 10 13 78 16 13	Avg. 0.0 0.0 0.0 4.7 11.3 9.7 19.5 6.5 7.7 15.3 7.3 4.8 0.0 2.3 6.0 4.0 7.3 ecciving Avg1.3 25.3 3.3 6.5 19.5 4.0 4.3	Long 0 0 9 21 41 35t 11 16 25t 12 14 16 0 6 9 4 41 Long 0 59 7 7 7 54 8 7	0 0 0 0 0 1 0 0 0 0 0 0 0 0 0 0 0 0 0 0
Date 09/11 09/18 09/25 10/02 10/10 10/16 10/23 10/30 11/06 11/27 12/04 12/11 12/18 12/24 12/31  2004 Game Date 09/12 09/19 09/26 10/03 10/17 10/24 10/31	Opponent Dallas* at Denver* New York Giants* at New England* Pittsburgh* at Oakland* at Philadelphia* Kansas City* at New York Jets* Buffalo* at Washington* Oakland* Miami* at Indianapolis* at Kansas City* Denver* Totals  De-By-Game Opponent at Houston* New York Jets* at Denver* Tennessee* Jacksonville* at Atlanta* at Carolina* Oakland*	19 19 21 25 18 31 17 17 25 19 25 25 21 14 19 339  No. 26 19 22 17 19 23 17	Yards 72 52 192 134 62 140 7 69 107 67 184 86 75 76 47 92 1,462  Yards 121 87 60 147 56 644 47 71	Avg. 3.8 2.7 9.1 5.4 3.4 4.5 0.4 4.1 4.3 3.5 7.4 3.6 3.2 3.4 4.8 4.3  Rushing Avg. 4.7 4.6 2.7 8.6 2.9 2.8 3.7	10 16t 62 11 14 29 7 7 15 16 19 41t 13 3 16 12 20 28 62 Long 32 19 16 42 22 21 10 16 16 17 18 18 18 18 18 18 18 18 18 18 18 18 18	1 2 3 2 1 1 0 0 0 3 1 3 3 0 0 0 0 1 18 TD 1 1 1 1 1 1 1 1 1 1	5 No	0 0 6 3 7 2 4 3 3 3 6 5 1 4 3 1 <b>1 2. 3</b> 3 3 3 2 4 4 4 3 1	7 (ards 0 0 0 28 34 68 39 26 23 446 22 29 18 4 370 8 6 10 13 78 16 13 7	Avg. 0.0 0.0 0.0 4.7 11.3 9.7 19.5 6.5 7.7 15.3 7.3 4.8 4.8 0.0 2.3 6.0 4.0 7.3 ecciving Avg1.3 3.3 6.5 19.5 4.0 4.3 7.0	Long 0 0 9 21 41 35t 11 16 25t 12 14 41 16 6 9 4 41 Long 0 59 7 7 7 54 8 8 7 7 7	0 0 0 0 0 1 0 0 0 0 0 0 0 0 0 0 0 0 0 0
Date 09/11 09/18 09/25 10/02 10/10 10/16 10/23 10/30 11/06 11/20 11/27 12/04 12/11 12/18 12/24 12/31 2004 Game Date 09/12 09/19 09/26 10/03 10/10 10/17 10/24 10/31 11/07	Opponent Dallas* at Denver* New York Giants* at New England* Pittsburgh* at Oakland* at Philadelphia* Kansas City* at New York Jets* Buffalo* at Washington* Oakland* Miami* at Indianapolis* at Kansas City* Denver* Totals  E-By-Game Opponent at Houston* New York Jets* at Denver* Tennessee* Jacksonville* at Atlanta* at Carolina* Oakland* New Orleans*	19 19 21 25 18 31 17 17 25 19 25 25 21 24 14 19 339  No. 26 19 22 17 19 23 17 19 17	Yards 72 52 192 134 62 140 7 69 107 67 184 86 75 76 47 92 1,462  Yards 121 87 60 147 56 64 47 71 36	Avg. 3.8 2.7 9.1 5.4 3.4 4.5 0.4 4.1 4.3 3.5 7.4 3.6 3.2 3.4 4.8 4.3  Rushing Avg. 4.7 4.6 2.7 8.6 2.9 2.8 2.8 2.8 3.7 2.1	10 16t 62 11 14 29 7 15 16 19 41t 13 16 61 22 20 28 62 Long 32 19 16 42 22 10 16 16 17 18 18 18 18 18 18 18 18 18 18 18 18 18	1 2 3 2 1 1 0 0 0 3 1 3 3 0 0 0 0 1 18 TD 1 1 1 1 1 1 1 1 1 1 1 1 1 1 1 1 1 1	5 No	0 0 6 3 7 2 4 4 3 3 3 6 5 1 4 3 1 <b>1 b.</b> 3 3 3 2 4 4 3 1 4	74 A C C C C C C C C C C C C C C C C C C	Avg. 0.0 0.0 0.0 4.7 11.3 9.7 19.5 6.5 7.7 15.3 7.3 4.8 4.8 0.0 2.3 6.0 4.0 7.3 ecciving Avg1.3 25.3 3.3 6.5 19.5 4.0 4.3 7.0 10.0	Long 0 0 9 9 21 41 35t 11 16 25t 12 14 46 0 6 9 4 4 41 Long 0 59 7 7 54 8 8 7 7 13	0 0 0 0 0 1 0 0 0 0 0 0 0 0 0 0 0 0 0 0
Date 09/11 09/18 09/25 10/02 10/10 10/16 10/23 10/30 11/06 11/20 11/27 12/04 12/11 12/18 12/24 12/31 2004 Game 09/12 09/19 09/26 10/03 10/10 10/17 10/24 10/31 11/07 11/21	Opponent Dallas* at Denver* New York Giants* at New England* Pittsburgh* at Oakland* at Philadelphia* Kansas City* at New York Jets* Buffalo* at Washington* Oakland* Miami* at Indianapolis* at Kansas City* Denver* Totals  Pe-By-Game Opponent at Houston* New York Jets* at Denver* at Houston* New York Jets* at Carolina* Alanta* at Carolina* Oakland* New Orleans* at Oakland*	19 19 21 25 18 31 17 17 25 29 25 21 24 19 339  No. 26 19 22 17 19 23 17 19 37	Yards 72 52 192 134 62 140 7 69 107 67 184 86 75 76 47 92 1,462  Yards 121 87 60 147 56 64 47 71 136 164	Avg. 3.8 2.7 9.1 5.4 3.4 4.5 0.4 4.1 4.3 3.5 7.4 3.6 3.2 3.4 4.8 4.3  Rushing Avg. 4.7 4.6 2.7 8.6 2.9 2.8 2.8 3.7 2.1 4.4	10 16t 62 11 14 29 7 7 15 16 19 41t 13 32 20 28 62 Long 32 19 16 42 22 10 16 15 16 16 17 18 18 18 18 18 18 18 18 18 18 18 18 18	1 2 3 2 1 1 1 0 0 0 3 1 1 3 0 0 0 0 1 1 18 TD 1 1 1 1 1 1 1 1 1 1 1 1 1 1 1 1 1 1	5 No	0063724333651431 <b>1</b>	7 (ards	Avg. 0.0 0.0 0.0 4.7 11.3 9.7 19.5 6.5 7.7 15.3 7.3 4.8 0.0 2.3 6.0 7.3 ecciving Avg1.3 25.3 3.3 6.5 19.5 4.0 4.3 7.0 10.0 9.0	Long 0 0 9 21 41 35t 11 16 25t 12 14 16 0 6 6 9 4 41 Long 0 59 7 7 7 54 8 7 7 7 13 9	0 0 0 0 0 1 0 0 0 0 0 0 0 0 0 0 0 0 0 0
Date 09/11 09/18 09/25 10/02 10/10 10/16 10/23 10/30 11/06 11/27 12/04 12/11 12/18 12/24 12/31  2004 Game 09/12 09/19 09/26 10/03 10/10 10/17 10/24 10/31 11/07 11/21 11/28	Opponent Dallas* at Denver* New York Giants* at New England* Pittsburgh* at Oakland* at Philadelphia* Kansas City* at Washington* Oakland* Miami* at Indianapolis* at Kansas City* Denver* Totals  e-By-Game Opponent at Houston* New York Jets* at Denver* at Hodianapolis* at Game Opponent at Houston* New York Jets* at Denver* Tennessee* Jacksonville* at Atlanta* at Carolina* Oakland* New Orleans* at Oakland* at Kansas City*	19 19 21 21 25 18 31 17 17 25 19 25 25 21 24 14 19 339  No. 26 69 22 17 19 19 23 17 19 17 7 37 21	Yards 72 52 192 134 62 140 7 69 107 67 184 86 75 76 47 92 1,462  Yards 121 87 60 147 56 64 47 71 36 6164 46	Avg. 3.8 2.7 9.1 5.4 3.4 4.5 0.4 4.1 4.3 3.5 7.4 4.3 3.6 3.2 3.4 4.8 4.3  Rushing Avg. 4.7 8.6 2.7 8.6 2.9 2.8 3.7 2.1 4.4 2.2	10 16t 62 11 14 29 7 15 16 19 41t 13 31 6 12 20 28 62 <b>Long</b> 32 9 16 42 22 8 10 16 16 16 16 17 18 18 18 18 18 18 18 18 18 18 18 18 18	1 2 3 2 1 1 0 0 0 3 1 1 3 0 0 0 0 1 1 1 1 1 1 1	<b>5</b> <b>N</b> o	0063724333651431 <b>1</b>	7 (ards	Avg. 0.0 0.0 0.0 4.7 11.3 9.7 19.5 6.5 7.7 15.3 7.3 4.8 0.0 2.3 6.0 4.0 7.3 ecciving Avg1.3 3.3 6.5 19.5 4.0 4.3 7.0 10.0 9.0 5.7	Long 0 0 9 21 41 35t 11 16 25t 12 14 16 0 6 6 9 9 4 41 Long 0 59 7 7 7 54 8 8 7 7 7 13 8 9 10	0 0 0 0 0 1 0 0 0 0 0 0 0 0 0 0 0 0 0 0
Date 09/11 09/18 09/25 10/02 10/10 10/16 10/23 10/30 11/06 11/20 11/27 12/04 12/11 12/18 12/24 12/31 2004 Game 09/12 09/19 09/26 10/03 10/10 10/17 10/24 10/31 11/07 11/21	Opponent Dallas* at Denver* New York Giants* at New England* Pittsburgh* at Oakland* at Philadelphia* Kansas City* at New York Jets* Buffalo* at Washington* Oakland* Miami* at Indianapolis* at Kansas City* Denver* Totals  Pe-By-Game Opponent at Houston* New York Jets* at Denver* at Houston* New York Jets* at Carolina* Alanta* at Carolina* Oakland* New Orleans* at Oakland*	19 19 21 25 18 31 17 17 25 29 25 21 24 19 339  No. 26 19 22 17 19 23 17 19 37	Yards 72 52 192 134 62 140 7 69 107 67 184 86 75 76 47 92 1,462  Yards 121 87 60 147 56 64 47 71 136 164	Avg. 3.8 2.7 9.1 5.4 3.4 4.5 0.4 4.1 4.3 3.5 7.4 3.6 3.2 3.4 4.8 4.3  Rushing Avg. 4.7 4.6 2.7 8.6 2.9 2.8 2.8 3.7 2.1 4.4	10 16t 62 11 14 29 7 7 15 16 19 41t 13 32 20 28 62 Long 32 19 16 42 22 10 16 15 16 16 17 18 18 18 18 18 18 18 18 18 18 18 18 18	1 2 3 2 1 1 1 0 0 0 3 1 1 3 0 0 0 0 1 1 18 TD 1 1 1 1 1 1 1 1 1 1 1 1 1 1 1 1 1 1	<b>5</b> <b>N</b> o	0063724333651431 <b>1</b>	7 (ards	Avg. 0.0 0.0 0.0 4.7 11.3 9.7 19.5 6.5 7.7 15.3 7.3 4.8 0.0 2.3 6.0 7.3 ecciving Avg1.3 25.3 3.3 6.5 19.5 4.0 4.3 7.0 10.0 9.0	Long 0 0 9 21 41 35t 11 16 25t 12 14 16 0 6 6 9 4 41 Long 0 59 7 7 7 54 8 7 7 7 13 9 10 7 7	0 0 0 0 0 1 0 0 0 0 0 0 0 0 0 0 0 0 0 0

Continued next page



# LaDainian Tomlinson, continued

1 m											
12/12	Tampa Bay*	25	131	5.2	35	1	4	19	4.8	10	0
12/19	at Cleveland*	26	111	4.3	20	2	1	-5	-5.0	-5	0
12/26	at Indianapolis*	21	81	3.9	16t	1	5	95	19.0	74t	1
01/02	Kansas City			Inactive							
	Totals	339		3.9	42	17	53	441	8.3	74t	1
01/08	New York Jets*+	26	80	3.1	12	0	9	53	5.9	10	0
2003 Gan	ne-By-Game			Rushing				R	eceiving	1	
Date	Opponent	No.	Yards	Avg.	Long	TD	No.	Yards	Avg.	Long	TD
09/07	at Kansas City*	13	34	2.6	8	0	5	27	5.4	10	0
09/14	Denver*	16	93	5.8	23	0	5	27	5.4	11	0
09/21	Baltimore*	23	105	4.6	17	1	8	51	6.4	14	0
09/28	at Oakland*	28	187	6.7	55t	1	7	24	3.4	10	0
10/05	at Jacksonville*	10	38	3.8	12	0	4	30	7.5	20	0
10/19	at Cleveland*	26	200	7.7	70t	1	3	21	7.0	11	0
10/27	Miami*	24	62	2.6	8	1	11	80	7.3	18	0
11/02	at Chicago*	16	61	3.8	14	1	4	21	5.3	10	0
11/09	Minnesota*	16	162	10.1	73t	2	6	45	7.5	23	0
11/16	at Denver*	8	29	3.6	16	0	4	16	4.0	9	0
11/23	Cincinnati*	16	95	5.9	38	1	4	49	12.3	15	0
11/30	Kansas City*	19	106	5.6	55	1	5	17	3.4	9	0
12/07	at Detroit*	25	88	3.5	14	0	9	148	16.4	73t	2
12/14	Green Bay*	20	51	2.6	12	0	11	144	13.1	68t	2
12/21	at Pittsburgh*	22	91	4.1	20	2	6	8	1.3	10	0
12/28	Oakland*	31	243	7.8	35	2	8	17	2.1	8	0
	Totals	313	1,645	5.3	73t	13	100	725	7.3	73t	4
2002 Gan	ne-By-Game			Rushing				R	eceiving	J	
Date	Opponent	No.	Yards	Avg.	Long	TD	No.	Yards	Avg.	Long	TD
09/08	at Cincinnati*	21	114	5.4	17	1	3	45	15.0	30	0
09/15	Houston*	27	84	3.1	10	0	1	-6	6.0	6	0
09/22	at Arizona*	26	91	3.5	17	2	5	25	5.0	9	0
09/29	New England*	27	217	8.0	58t	2	4	20	5.0	8	0
10/06	at Denver*	14	48	3.4	17	0	7	49	7.0	10	0
10/13	Kansas City*	20	78	3.9	11	1	9	78	8.7	22	0
10/20	at Oakland*	39	153	3.9	19t	1	5	28	5.6	11	1
11/03	New York Jets*	12	60	5.0	15	1	2	13	6.5	10	0
11/10	at St. Louis*	24	120	5.0	30 27	1	3 8	24	8.0	11	0
11/17 11/24	San Francisco* at Miami*	24 14	88 45	3.6 3.2	9	0	2	57 14	7.1 7.0	16 12	0
12/01	Denver*	37	220	5.2 5.9	76	3	11	51	4.6	14	0
12/01	Oakland*	18	57	3.2	15	1	4	22	5.5	8	0
12/15	at Buffalo*	28	110	3.9	31	1	3	13	4.3	7	0
12/22	at Kansas City*	24	131	5.5	34	0	9	26	2.8	13	0
12/29	Seattle*	17	67	3.9	21	0	3	18	6.0	12	0
12/23	Totals	372	1,683	4.5	76	14	79	489	6.2	30	1
2001 Car	as Du Cama			Db.!						_	
Date	ne-By-Game Opponent	No.	Yards	Rushing Avg.	Long	TD	No.	Yards	eceiving Avg.	) Long	TD
09/09	Washington*	36	113	3.1	Lulig 9	2	1	12	12.0	12	0
09/23	at Dallas*	27	90	3.3	16	0	2	27	13.5	27	0
09/30	Cincinnati*	21	107	5.1	23	3	1	15	15.0	15	0
10/07	at Cleveland*	19	102	5.7	54	ĺ	2	12	6.0	6	0
10/14	at New England*	24	74	3.1	14	ī	3	13	4.3	7	0
10/21	Denver*	25	58	2.3	20	Ō	ĩ	11	11.0	11	Ö
10/28	Buffalo*	16	76	4.8	20	Ō	1	9	9.0	9	Ō
11/04	Kansas City*	13	31	2.4	8t	1	2	20	10.0	14	0
11/11	at Denver*	14	75	5.4	22	0	3	21	7.0	9	0
11/18	at Oakland*	22	68	3.1	10	1	3	14	4.7	7	Ō
11/25	Arizona*	21	75	3.6	13	0	13	72	5.5	9	0
12/02	at Seattle*	24	87	3.6	19	1	4	26	6.5	15	0
12/09	at Philadelphia*	19	51	2.7	13	0	4	13	3.3	9	0
12/15	Oakland*	17	46	2.7	9	0	6	23	3.8	7	0
12/23	at Kansas City*	27	145	5.4	34	0	3	11	3.7	6	0
12/30	Seattle*	14	38	2.7	9	0	10	68	6.8	13	0
+ 5	Totals	339	1,236	3.6	54	10	59	367	6.2	27	0
* Denotes	starter										

<sup>\*</sup> Denotes starter

<sup>+</sup> Denotes postseason game



# **JYLES TUCKER**

Linebacker 6-3, 258 2nd NFL Season 2nd with Chargers Wake Forest Free Agent - '07 Morristown Beard HS Dover, N.J.



As Jyles Tucker enters his second professional season, he appears to be the next in a long line of talented undrafted free agents that includes Kassim Osgood, Antonio Gates, Kris Dielman, Jacques Cesaire and Stephen Cooper.

A standout defensive end at Wake Forest, Tucker was not selected in last April's draft, but instead signed a free agent contract with the Chargers. He transitioned to outside linebacker in the Bolts' 3-4 scheme and was impressive enough in the preseason to earn a spot on the Chargers' practice squad. When a shoulder injury ended linebacker Carlos Polk's season in November, Tucker was elevated to the 53-man roster and he made the most of his opportunity.

In five regular-season contests, Tucker recorded six special teams tackles and provided a spark off the

bench on defense. He recorded a half sack in his first professional game at Kansas City Dec. 2 and four weeks later he was named the AFC Defensive Player of the Week after a career performance in the Bolts' regular-season finale against their arch-rivals, the Oakland Raiders. Tucker sacked Raiders quarterback JaMarcus Russell three times and during his second sack, he forced a fumble and recovered the loose ball in the end zone for his first-ever NFL touchdown.

Tucker is a New Jersey native and wisely took every opportunity to learn from another Garden State native, linebacker Shaun Phillips. Tucker could regularly be seen during and after practice chatting with Phillips and fellow OLB Shawne Merriman, who willingly helped their young pupil along the way.

**TRANSACTION HISTORY:** Signed two-year contract with Chargers as undrafted rookie, May 4, 2007...waived Sept. 1, 2007...signed to practice squad, Sept. 3, 2007...signed to active roster, Nov. 21, 2007.

2007: Played first career game on special teams Nov. 25 vs. Baltimore after being signed from practice squad... shared fourth-quarter sack eight-vard sack with Shaun Phillips Dec. 2 at K.C....tied Tim Dobbins team high with three special teams tackles against Detroit Dec. 16...named AFC Defensive Player of Week and GMC **Defensive Player of Week** following coming out party at Oakland Dec. 30 with three sacks and first-career NFL touchdown...started series in third quarter with ninevard sack on first-down...then on third-and-13 play. sacked Russell and forced fumble, and loose ball rolled into end zone where Tucker recovered...was first touchdown since freshman year at Wake Forest when he sacked and stripped current Charger teammate and former Clemson quarterback Charlie Whitehurst and returned ball 12 yards for touchdown...later sealed 3017 win over Raiders with late fourth-quarter sack and forced fumble on fourth-and-two play with under one minute remaining in game.

**COLLEGE:** Honorable mention All-ACC as senior... named ACC Rookie of Week after first career start vs. Clemson during which he stripped QB Charlie Whitehurst of ball and returned it 12 yards for touchdown...finished career with 85 tackles, nine sacks and 12.5 tackles for loss...played at Wake Forest from 2003-07...majored in religion.

**PERSONAL:** Born in Morristown, New Jersey... attended Hargrave Military Academy after graduating from Morristown Beard High School...four year starter at Morristown as defensive end and quarterback...named to New Jersey's All-Prep School Team... started four years at small forward on school's basketball team and competed in track, winning conference championship in shot put.

									Pass	Fumbles
Year	Team	G-S	TackAsst.	Total	Sacks-Yds.	IntYds.	Long	TD	Def.	ForRec.
2007	San Diego	6-0	5-2	7	3.5-32	0-0	0	0	0	2-1
	Postseason	3-0	3-1	4	0-0	0-0	0	0	0	0-0

Single-game Highs

Tackles — 3, at Oakland, Dec. 30, 2007 Sacks — 3. at Oakland. Dec. 30, 2007

#### **Additional Statistics**

Special Teams Tackles — 2007. 6.

#### **Additional Postseason Statistics**

Special Teams Tackles — 2007, 3.



# **BILLY VOLEK**

Quarterback 6-2, 214 9th NFL Season 3rd with Chargers Fresno State Trade (Tennessee) - '06 Clovis West HS Fresno, Calif. 7

Billy Volek had an opportunity to leave San Diego this spring when he became an unrestricted free agent, but the nine-year veteran and California native quickly decided that the grass doesn't get greener than playing for one of the NFL's most successful franchises while living in America's Finest City. In February, Volek signed a new three-year contract that will keep him as the primary backup to Philip Rivers through the 2010 season.

Volek gives the Chargers an experienced backup who is extremely well respected in the locker room. In eight NFL seasons, Volek has played in 30 games and started 10. All 10 starts came with the Tennessee Titans. Since joining the Chargers via trade in October of 2006, Volek has appeared in six games.

His most significant action as a Charger came in January's Divisional Playoff win at Indianapolis when Rivers was forced to the sideline at the end of the third quarter with a knee injury. Volek came off the bench and led the Bolts on an eight-play, 78-yard touchdown drive. His one-yard quarterback sneak for the go-ahead touchdown with less than five minutes left in the fourth quarter proved to be the gamewinning score.

Volek spent 10 years of his childhood in the small town of Walla Walla, Wash., where former

Titans' teammate Peter Sirmon and former Dallas Cowboys quarterback Drew Bledsoe were raised. Volek, who is the same age as Sirmon and four years younger than Bledsoe, became friends with both future NFL players at an early age. Billy's older brother, Joe, was best friends with Sirmon's older brother, John. Billy's dad, John Volek, is a former head football coach at Sacramento State and Fresno (Calif.) City College and is now the athletic director at Sierra College in Rocklin, California.

Billy played collegiately at Fresno State and is one of several quarterbacks from the school who have gone on to have successful NFL

careers, including Trent Dilfer, David Carr and Kevin Sweeney. Carr, the first pick in the 2002 NFL Draft, was Volek's backup during his junior and senior seasons.



Since 1970, Billy leads all NFL quarterbacks in passing yards (2,789) in his first 10 starts. During a two-game stretch in 2004, Volek passed for 426 yards against Kansas City and 492 yards at Oakland, becoming only the fourth player in NFL history to record back-to-back 400-yard passing games and just the second player in NFL history to record 900 or more passing yards over a two-game span.

**TRANSACTION HISTORY:** Signed with Tennessee as undrafted rookie, April 20, 2000...signed four-year contract with Titans, March 25, 2004...traded to Chargers for sixth-round draft choice in 2007, Sept. 19, 2006...signed new three-year contract with Chargers, March 1, 2008.

2007: Saw first significant action of season, replacing injured Philip Rivers in second guarter at Tennessee Dec. 9...played most of second guarter before Rivers returned to start second half...played entire second half in relief of Rivers Dec. 16 vs. Detroit, only attempting one pass...again played most of second half Dec. 24 vs. Denver and in fourth guarter Dec. 30 at Oakland...came into AFC Divisional Playoff Game at Indianapolis in fourth quarter in relief of injured Rivers (knee) and led game-winning touchdown drive...entered game with Bolts up 21-17, but Colts scored after Chargers went three-and-out to retake lead, 24-21... Volek drove team 78 yards in eight plays on ensuing drive, capped by one-yard touchdown run on QB sneak for final points in 28-24 win...went three-for-three passing for 48 yards on game-winning drive. 2006: Spent Weeks 1-2 as third quarterback for Tennessee Titans...was inactive as third quarterback for Chargers Weeks 3-5...did not play as backup quarterback Weeks 6-15...saw limited action Week 16 against Arizona while Philip Rivers was out with foot injury...took one snap at end of first guarter and took over at end of third quarter...did not play in playoff game vs. New England. 2005: Made lone start of season at Arizona Oct. 23...connected with rookie wide receiver Brandon Jones for 38-yard touchdown pass on opening drive...left game late in fourth guarter due to concussion and did not return...replaced injured Steve McNair at Miami Dec. 24 in second quarter and threw career-long 55-yard touchdown pass to Drew Bennett...threw four-yard touchdown pass to Ben Troupe in fourth guarter at Jacksonville Jan. 1...later threw pass that was tipped and caught by Bo Scaife for 10-yard touchdown. 2004: Started eight games while McNair was out with sternum injury... passed for 426 yards against Kansas City Dec. 13 and 492 yards at Oakland Dec. 19 to become

#### **VETERANS & RETURNING PLAYERS**



fourth player in NFL history with back to back 400yard passing games...others were former Chargers quarterback Dan Fouts (1982), Dan Marino (1984) and Phil Simms (1985)...with 918 passing yards in two weeks, became second player in NFL history to record 900 or more passing yards over two-game span...Simms passed for 945 yards in 1985 in consecutive games against Dallas and at Cincinnati...made second-career start at San Diego Oct. 3 and completed 39 passes, second-most in Titans' history...threw two touchdown passes at Cincinnati in Halloween day 27-20 win...threw one-yard touchdown pass to Shad Meier on final play of first half of Bengals game...recorded first-career 300-yard game with 334 yards and touchdown passes of 29 yards to Derrick Mason in first guarter and 47 yards to Drew Bennett in fourth quarter at Chicago Nov. 14...threw three first-quarter touchdown passes to Drew Bennett of 48, 28 and 48 yards at Indianapolis Dec. 5 while leading team to franchise-record 24 first-quarter points...went six of nine for 180 yards and three touchdowns in quarter... completed 29 of 43 for 426 vards and four touchdowns with no interceptions for career-high 130.6 passer rating against K.C. Dec. 13... threw touchdown passes of 42, 22 and seven yards to Drew Bennett and four yards to Derrick Mason...vardage total (426) was fifth-highest in franchise history...completed passes to 10 different receivers in Chiefs game...went 40 of 60 for 492 vards and four touchdowns for second consecutive week at Oakland Dec. 19...threw touchdown passes of 17 and 23 yards to Drew Bennett, seven yards to Ben Troupe and three yards to Derrick Mason...also scored touchdown on one-vard quarterback sneak...60 passing attempts tied George Blanda (Nov. 7, 1965) for second-most in franchise history...also was second-most single-game completions and vards in team history...left Jan. 2 game against Detroit in fourth guarter with shoulder injury. 2003: Played in first-career game, filling in for injured McNair at Indianapolis Sept. 14...threw first-career touchdown pass covering 50 yards to Eddie Berlin on fake punt in first quarter of 37-17 win at Carolina Oct. 19...replaced injured McNair again at Atlanta Nov. 23 with team trailing 21-14 and led three scoring drives, including one that ended with 14-yard touchdown pass to

Justin McCareins in fourth quarter of 38-31 win over Falcons...made first-career start at Buffalo Dec. 14 for injured McNair and led squad to 28-26 victory...threw for 295 yards and two scores against Bills...found Derrick Mason nine times for 137 yards, including passes of 32 and 37 yards in fourth quarter...scored first career touchdown on one-yard quarterback sneak to give team 28-20 lead...suffered lacerated spleen during game and was put on "Reserve-Injured" list Dec. 18 due to injury. 2002: Spent entire season as emergency third-string guarterback behind Steve McNair and Neil O'Donnell.... declared inactive for all 16 regular season and two postseason games. 2001: Inactive for 14 games and played in one contest.... served as O'Donnell's backup but did not play at Jacksonville Sept. 23...played in first-career game at Minnesota Dec. 9. 2000: Served as McNair's backup vs. Baltimore Nov. 12 and was the third-string emergency guarterback for remaining 15 games and Jan. 7 playoff game against Baltimore.

**COLLEGE:** Three-year starter at Fresno State, who threw 57 touchdown passes and only 12 interceptions during career...team MVP as senior and first-team All-Western Athletic Conference after passing for 2,559 yards, 30 touchdowns and only three interceptions on 235 of 355 passing for 153.0 quarterback rating...led Bulldogs to Las Vegas Bowl as senior...in final regular-season game for Bulldogs, threw career-high five touchdown passes against San Jose State...ranked second in WAC as junior with pass efficiency rating of 131.7...redshirted in 1995...played at Fresno State from 1995-99...majored in sociology.

**PERSONAL:** Born in Hemet, California...named Northwest Yosemite League Offensive Player of Year after his senior season at Clovis West High School in Fresno, Calif....participated in numerous charitable activities in Tennessee, including visits to schools, hospitals and soldiers of 101st Airborne Division stationed at Ft. Campbell, Kentucky...also participated in Special Olympics events with former teammate Frank Wycheck and performed public service announcements for Tennessee Humane Society... married, Kerri, and couple has daughter, Morgan, and sons, Carter and Benett.

Year	Team	G-S	Passing AttComp.	Yards	Pct.	TD	Int.	Long	Sacks- Lost	Pass Rating
2000	Tennessee	0-0	0-0	0	.000	0	0	Ō	0-0	0.0
2001	Tennessee	1-0	3-0	0	.000	0	0	0	0-0	39.6
2002	Tennessee	0-0	0-0	0	.000	0	0	0	0-0	0.0
2003	Tennessee	7-1	69-44	545	.638	4	1	50t	6-45	101.4
2004	Tennessee	10-8	357-218	2,486	.611	18	10	48t	30-216	87.1
2005	Tennessee	6-1	88-50	474	.568	4	2	55t	9-45	77.6
2006	Tennessee	0-0	0-0	0	.000	0	0	0	0-0	0.0
2006	San Diego	1-0	2-1	4	.500	0	0	4	1-6	56.3
2007	San Diego	5-0	10-3	6	.300	0	1	4	2-7	0.0
	Totals	30-10	529-316	3,515	.597	26	14	55t	48-319	84.9
	Postseason	1-0	4-3	48	.750	0	0	27	0-0	114.6



	Rushing			
Year	AttYds.	Avg.	Long	TD
2003	11-4	0.4	5	1
2004	11-50	4.5	14	1
2005	1-3	3.0	3	0
2006	3-(-3)	-1.0	-1	0
2007	11-(-7)	-0.6	0	0
Totals	37-47	1.3	14	2
Postseason	3-(-1)	-0.3	lt	1


#### Single-game Highs

Attempts — 60, at Oakland, Dec. 19, 2004 Completions — 40, at Oakland, Dec. 19, 2004 Yards — 492, at Oakland, Dec. 19, 2004

Passing Touchdowns - 4, vs. Kansas City, Dec. 13, 2004 Interceptions - 3, at Minnesota, Oct. 24, 2004

Long — 55t, vs. Miami, Dec. 24, 2005

Completion Percentage (min. 10 att.) — .674, vs. Kansas City, Dec. 13, 2004 Passer Rating (min. 10 att.) — 130.6, vs. Kansas City, Dec. 13, 2004



# ANTHONY WATERS Linebacker Clemson 6-3, 238 Draft 3 - '07 2nd NFL Season Lake View HS 2nd with Chargers Lake View, S.C.

When the Chargers drafted linebacker Anthony Waters in the third round of the 2007 NFL Draft, they knew they'd have to be patient. During the first game of his senior season at Clemson, Waters suffered a potentially career-ending knee injury and was still working his way back when the Chargers selected him.

Waters was inactive for all 16 games during his rookie season, but now that he's returned to full strength, the Chargers believe he's ready to contribute. Waters enters his second NFL season carrying high expectations for himself and from his teammates.

Overcoming the odds is nothing new for Waters. He fought through a tough upbringing, one in which he was raised in a house with eight brothers and sisters by a single-parent, his mother Lynette, and one that also saw two of his older brothers spend time in jail. His oldest brother is still incarcerated and facing a potential life sentence. Lynette works at Anthony's alma mater, Lake View High School, and even with nine children, still finds time to volunteer at a local nursing home.

Yet none of these factors prevented Anthony from reaching his goals of becoming the first member of



the Waters family to graduate from college and to play in the NFL. He achieved both. In December of 2006, he walked across the stage at Clemson's Littlejohn Coliseum to

accept his degree in sports management and four months later he was drafted by the Chargers. To earn his degree, one of the last things Waters had to do was complete a 400-hour internship in the Tigers' sports information department.

While he was sidelined during his senior season, Waters was still considered one of the team's leaders. The coaching staff allowed him to travel with the team and his teammates voted him a team captain. The coaching staff also allowed him to dress out for the team's final home game of the season against

in-state rival South Carolina so that Waters could touch Howard's Rock one last time and then make a final walk down "The Hill" and into Clemson's Memorial Stadium with his teammates.



Waters now shares his success story with others. He spends time counseling local youth and helping them work to achieve the same goals that he set for himself. Anthony regularly returns to his hometown of Lake View, South Carolina (pop. 800) where he speaks to children of all ages in the town's elementary, middle and high schools. He also helped give back to the community that gave to him, handing out Thanksgiving dinners and Christmas toys to families and children in need during last holiday season. The former senior class president at Lake View High credits several of his former coaches for helping him steer clear of trouble. They include his former football coach and Clemson alum, Jewell McLaurin; the school's baseball coach, Kip Herlong, as well as assistant football coaches Kenny Rogers and Daryl King. And while he was at Clemson, Anthony also helped a family member in need, bringing his younger brother, Henri, to live with him at

#### **VETERANS & RETURNING PLAYERS**

school at a time when he was beginning to slip into trouble back home. Waters is also very close with the Clemson fans. Before his senior season was set to begin, Waters made a surprise visit to the home of

a Tigers fan who suffers from Downs Syndrome and presented the man with one of his old Clemson game ierseys.

**TRANSACTION HISTORY:** Third-round choice (96) in NFL Draft, April 28, 2007...signed four-year contract with Chargers, July 24, 2007.

**2007:** Inactive for all 16 games plus all three of team's postseason contests.

**COLLEGE:** Sat out almost entire senior season after injuring knee in third quarter of season opener against Florida Atlantic...honorable mention All-Atlantic Coast Conference selection as junior after leading team with 109 tackles and leading ACC with 74 solo stops...recipient of team's Solid Rock Award

in 2005, given by coaches to squad's outstanding linebacker...during junior season, named team's player of game following outings vs. Maryland, N.C. State and Duke...redshirted in 2002...played at Clemson from 2002-06...graduated in December 2006 with degree in sports management.

**PERSONAL:** Born in Dillon, South Carolina...Offensive Player of Year and all-state selection as senior at Lake View High School...saw time as prep at LB, RB, DE, WR and punter...as senior, scored 27 total touchdowns and led team in rushing, receiving and tackles.



### **ERIC WEDDLE**

Safety 5-11, 200 2nd NFL Season 2nd with Chargers Utah Draft 2 - '07 Alta Loma HS Alta Loma, Calif. 32

General Manager A.J. Smith knew he was giving up a lot last April when he brokered a trade with Chicago to move up 25 spots in the second round of the 2007 NFL Draft to select safety Eric Weddle from Utah. Smith also knew he was getting a lot, and that's exactly what Weddle proved during his rookie season.

While he didn't start in 2007, Weddle saw plenty of action. He started the season as the team's "Dime" safety and utilized his unique talents to rush the quarterback, cover receivers downfield and provide a physical presence in the secondary. Weddle finished his first professional season with 48 tackles, a sack, an interception, six passes defensed and three tackles for loss. He also added a timely interception of Peyton Manning in the Bolts' Divisional Playoff win over the Colts. The pick came at the goal line and ended an Indianapolis scoring threat.

Entering year two of his NFL career, Weddle is penciled in as the Bolts' starting free safety. He'll join strong safety Clinton Hart and cornerbacks Antonio Cromartie and Quentin Jammer to form one of the most talented secondaries in the NFL In 2007, the group led the NFL with 30 interceptions.

Family is a very important part of Weddle's life. Last January, his wife Chanel gave birth to the couple's first child, a daughter named Brooklyn Marie. Eric and Chanel were married in July 2005 in La Jolla, California, just before Eric's junior season at Utah. That year,



Fric and Chanel lived near the Utah State campus in Ogden, Utah and Eric commuted nearly an hour each way. Chanel, Eric's high school

sweetheart, played soccer at Utah State.

Growing up about an hour north of San Diego in Alta Loma, California, members of the Weddle family have been Charger fans for some time, particularly Eric's mother, Debbie, and father, Steve. Eric's mom is an elementary school teacher who has logged more than 30 years in the classroom.

Weddle is an avid golfer who plays to a seven or eight handicap and he bowls once or twice a week, averaging in the 170 range. His other hobbies include baseball, basketball and watching movies with Chanel. The Weddles have a Golden Retriever named Chloe.

A special education major at Utah, Weddle tutored students with learning disabilities while he was in school. He also visited Utah's Primary Children's Hospital, spoke to children at schools and at the youth correctional facility in Salt Lake City and volunteered for the Food Bank.

**TRANSACTION HISTORY:** Selected by Chargers in second round (37) of NFL Draft, April 28, 2007...signed four-year contract, July 24, 2007.

**2007:** Turned in series of big plays in first half of first career NFL regular season game vs. Chicago...all four were third-down plays that helped stall Chicago drives...on consecutive series in first half, recorded one-

# Eric Weddle, continued

yard tackle for loss on 3rd and 14 play, helped stall next two drives with quarterback pressures on third down plays and lastly, ended fourth Bears drive with five-yard sack of Rex Grossman on a 3rd-and-9 play...helped end Broncos fourth-guarter drive on downs Week 5 at Denver when he and Eric Quentin Jammer combined for third-down tackle for loss (-3 vards) of Travis Henry...on ensuing drive. Michael Turner scored on 74-yard TD run to give Bolts 41-3 lead...recorded first interception of career deep in Chargers' territory to put final seal on 35-10 victory over Houston Oct. 28...two-yard tackle for loss on second-and-23 play in first guarter vs. Indianapolis Nov. 11 led to Antonio Cromartie interception on following play...in scoreless game Nov. 25 vs. Baltimore, broke up pass on third-down play to force punt...Bolts kicked field goal on ensuing possession for 3-0 lead...logged huge third-quarter interception on third-and-three play from Chargers' four-yard line in AFC Divisional Playoff win at Indianapolis...after Chargers had scored on opening possession of third quarter to take 14-10 lead, intercepted pass on Indv's next drive at Chargers' two-yard line with one-handed catch to prevent Colts from scoring go-ahead touchdown...Chargers would go on to win playoff game by four points, 28-24.

**COLLEGE:** Mountain West Conference Defensive Player of Year in 2005 and 2006...second-team All-America choice as junior and consensus first-team choice as senior...first Ute since Luther Elliss in 1994 to earn consensus All-America honors...first-team All-MWC as junior and senior...Defensive MVP of 2005 Emerald Bowl...second-team all-conference, honor

roll. Dean's List student and elected to school's Football Leadership Committee as sophomore in 2004... Freshman All America, All-MWC honorable mention and Academic All-MWC pick as frosh in 2003...set school record by forcing nine career fumbles...MWC record and second in school annals with 18 career interceptions...also second on Utah list with three INT returns for touchdowns...ranked eighth in country with seven interceptions as senior, tying conference record and ranking second on school's single-season list...only player in school and conference history to score touchdowns passing, rushing, on interception return and fumble return in season (2006) and career...Walter Camp National Player of Week after 2006 game against San Diego State in which he intercepted three passes, returning two for touchdowns, and ran for another score...also in '06, was on field for 90 plays in game against Air Force, scoring two rushing touchdowns and held winning field goal in 17-14 Utah victory...interception late in fourth quarter against Tulsa in 2006 Armed Forces Bowl sealed victory in final collegiate game...played at Utah from 2003-06...majored in special education.

**PERSONAL:** Born in Fontana, California...two-time Mt. Baldy League Offensive and Defensive MVP, three-time all-league choice, two-time All-CIF selection and league Rookie of Year at Alta Loma High School in Alta Loma, California...intercepted five passes, forced five fumbles, rushed for 22 scores and threw five touchdown passes as senior...helped lead Braves to 2000 Mt. Baldy League championship... lettered in basketball and baseball.

Year	Team	G-S	TackAsst.	Total	Sacks-Yds.	IntYds.	Long	TD	Pass Def.	
2007	San Diego	15-0	41-7	48	1-5	1-0	0	0	6	0-0
	Totals	3-0	6-2	8	0-0	1-0	0	0	1	0-0

#### Single-game Highs

Tackles — 6, vs. Oakland, Oct. 14, 2007 Sacks — 1, vs. Chicago, Sept. 9, 2007 Interceptions — 1, vs. Houston, Oct. 28, 2007

#### Postseason Single-game Highs

Tackles — 5, at Indianapolis, Jan. 13, 2008 Interceptions — 1, at Indianapolis, Jan. 13, 2008

#### **Additional Statistics**

Tackles for Loss — **2007**, 3. Special Teams Tackles — **2007**, 6.

#### **VETERANS & RETURNING PLAYERS**



# **CHARLIE WHITEHURST**

Quarterback 6-4. 227 3rd NFL Season 3rd with Chargers Clemson Draft 3 - '06 Chattahoochee HS Alpharetta, Ga.



Charlie Whitehurst, a third-round pick in the 2006 NFL Draft, enters his third professional season in 2008. The Chargers pride themselves on having one of the deepest rosters in the NFL, and they believe the quarterback position is particularly strong.

On gameday, Whitehurst enjoys an important role. When the Chargers are on offense, he stands next to Head Coach Norv Turner, who calls the offensive plays for the Bolts. Turner gives the play to Whitehurst, who then radios it in to Philip Rivers through the communication system in Rivers' helmet.

An honor roll student throughout his college career



at Clemson, Charlie earned his degree in marketing in December 2004, a full year before his eligibility expired. Charlie left the Clemson, South Carolina campus as the Atlantic Coast Conference's third all-time leading passer. One of the players who ranked ahead of him was Rivers, who spent his collegiate career at North Carolina State.

Charlie's dad, David, was also an NFL quarterback. He played for the Green Bay Packers from 1976-83. When the Chargers played at Lambeau Field last September, the Packers were hosting the team's annual alumni weekend.



Whitehurst's entire family made the trip to Northern Wisconsin to take part in the festivities and watch the Bolts.

Charlie is not the only former Clemson Tiger in the family. His sister, Carrie also attended Clemson on an athletic scholarship. She played forward on the Lady Tigers basketball team.

TRANSACTION HISTORY: Third-round draft choice (81) by San Diego, April 29, 2006...signed four-year contract, July 25, 2006.

2007: Inactive for all 16 regular season games and all three playoff contests as team's third quarterback. 2006: Did not play Weeks 1, 3-4...took over for Philip Rivers late in fourth guarter of Tennessee game Sept. 17 and scored first-career NFL touchdown on 14-yard run...played one series against Titans and did not attempt any passes...closed out S.F. game Oct. 15 with kneel down on final play of game...inactive as third guarterback Weeks 6-16 and for playoff game vs. New England.

COLLEGE: Second-team All-Atlantic Coast Conference as senior in 2005 after posting nation's fifthhighest completion percentage...finished career with 25 wins as starter, second-most in school history behind Rodney Williams' 32 from 1985-88...eight fourth-guarter comeback wins during career... seven career wins over top-25 teams, tying school career record with Williams...included three wins over top-10 teams...only second guarterback in school history to beat two top-10 teams in single season...only quarterback in 103-game history of series to post 4-0 record as starter against South Carolina...only quarterback in ACC history with multiple starts and winning record against Florida State...went 2-1 against Seminoles, including 16-point win in 2003 and 21-point Senior Day win in 2005...FSU was ranked No. 3 prior to 2003 meeting, giving Tigers win against highest ranked team in school history...led fourth-guarter comeback win at Miami in 2004...was only 'Canes third loss in 176 games since 1985 when entering fourth guarter with lead...graduated from Clemson with 46 school records, including career passing yardage, completions, touchdowns passes, completion percentage and 300-yard passing games...in win over No. 6 ranked Tennessee at 2003 Chick-fil-A Peach Bowl he was named ESPN/Capital One Player of Game... passed for school-record 420 yards and four touchdowns in first-career start at Duke... played at Clemson from 2001-05...redshirted in 2001... graduated with degree in marketing.

PERSONAL: Born in Green Bay, Wisconsin...highly decorated quarterback at Chattahoochee High School in Alpharetta, Georgia...also lettered in baseball as outfielder and first baseman.

<b>Year</b> 2006	<b>Team</b> San Diego	<b>G-S</b> 2-0	Passing AttComp. 0-0	<b>Yards</b>	<b>Pct.</b> .000	<b>TD</b> 0	<b>Int.</b> 0	Long O	Sacks- Lost 0-0	Pass Rating 0.0
<b>Year</b> 2006	Rushing AttYds. 2-13	<b>Avg.</b> 6.5	Long 14t	<b>TD</b>						



# **MATT WILHELM**

Linebacker 6-4, 245 6th NFL Season 6th with Chargers Ohio State Draft 4 - '03 Elyria Catholic HS Lorain, Ohio 57

Chargers linebacker Matt Wilhelm patiently waited five years for his opportunity to start in the National Football League, and when the time finally came last fall, Wilhelm made the most of it. He started 14 games in 2007 and finished second on the squad with 144 tackles. He also recorded three interceptions, a sack and four tackles for loss.

Wilhelm was a key cog in the Bolts' defense. A calf injury caused him to miss two starts and most of a third game in September and the Chargers dropped all three of those decisions. Wilhelm serves as the signal caller for the Chargers' defense and plays a key role in qetting the group lined up.

Prior to his ascension into a starting role, the Chargers saw enough promise in Wilhelm that they



inked the former Ohio State Buckeye to a five-year contract extension in December 2006. The Chargers have him locked up through the 2011 season.

Wilhelm still maintains close ties to his alma mater. He attends a host of Buckeye Alumni events in San Diego and was named the honorary chairman for the Nationwide Children's Hospital-Woody Hayes Golf Classic in Columbus. Ohio in June.

Matt and his wife, Vanessa, have started a non-profit foundation and are working closely with the San Diego County Office of Education. Among its endeavors, the "Wilhelm's Tackle It Now Foundation" plans to donate 157 backpacks filled with school supplies to children this fall. The foundation will also be awarding scholarships in San Diego and in Matt's hometown of Lorain, Ohio. This summer, he hosted a football camp at his former high school, Elyria Catholic in Ohio, for middle-school aged kids.

Away from the field, Matt enjoys playing golf and basketball, spending time with his teammates and his family. In March, Matt and Vanessa celebrated the birth of their first child, son Mason. The Wilhelms were married in April 2007 and vacationed shortly thereafter in the Bahamas. Last summer they took a more formal honeymoon, traveling to Paris, Monte Carlo and St. Tropez.

In college, Matt had a couple of interesting superstitions. He wore the same game shoes for his final three seasons and on the night before each game, he would sleep in the bed closest to the window.

**TRANSACTION HISTORY:** Fourth-round choice (112) by San Diego, April 27, 2003...signed with Chargers, July 19, 2003...re-signed one-year contract, April 19, 2006...signed five-year contract extension through 2011, Dec. 23, 2006.

**2007:** Starting first career game in season opener vs. Chicago, racked up 10 tackles, second-most on team...also made heads up special teams play late in third quarter to recover punt after it hit Bears player in shoulder...four plays later, Chargers scored TD on 17-vard pass to Antonio Gates for 7-3 lead...inactive Week 3 while nursing calf injury and replaced in starting lineup by Carlos Polk...part of three-way tie for team lead with 12 stops vs. Houston Oct. 28...racked up career-high 18 tackles, including one for loss, Week 8 at Minnesota...collected interception off Indianapolis' Peyton Manning on opening series of second half in Nov. 11 NBC Sunday Night Football game vs. Colts...finished night with 14 tackles, second-most on team...injured ankle on opening series of third guarter of Nov. 4 game at Minnesota and had surgery following day...was inactive Week 9 vs. Indianapolis... led squad with 14 tackles, including one for loss Nov. 18 at Jacksonville...tackle for loss (-1 yards) took place late in fourth quarter and helped force punt to give Bolts one last drive to attempt to tie game...credited with sack for no yards Dec. 9 at Kansas City...led team with 15 total tackles and had huge interception and pass breakup in Dec. 9 overtime win at Tennessee...intercepted pass off Vince Young on thirdand-two play on opening drive of third guarter...Bolts then kicked field goal following interception for first points of game...then in fourth guarter of 17-10 game, broke up huge third-down pass to force punt and set up San Diego's game-tying TD drive...interception and seven-vard return on first play of second guarter Dec. 16 vs. Detroit led to field goal and 20-0 lead for Bolts...was second pick in as many games and third of season...led team with 12 tackles against Denver on Dec. 24 ESPN Monday Night Football and helped end fourth-quarter drive on downs with onevard tackle for loss after Broncos had driven to San Diego's two-vard line. 2006: Played Weeks 1-16 & divisional playoff game on defense and special teams...tied for team high with two special teams tackles Sept. 17 against Tennessee...second on squad with two special teams tackles against Pittsburgh Oct. 8 and he and Clinton Hart combined to tackle Bryant McFadden for two-yard loss on fake punt

#### **VETERANS & RETURNING PLAYERS**



attempt in first guarter...had big hand in Bolts' 21-14 win over Oakland Nov. 26 by tipping pass at line of scrimmage that was intercepted by Drayton Florence on first play after two-minute warning in fourth quarter...interception came on fourth-and-13 play and Chargers ran out clock for win...also tied for team high with two special teams stops against Raiders... collected pair of special teams tackles in Dec. 24 game at Seattle. 2005: Tied for third on team with 15 special teams tackles...credited with two special teams tackles at New England Oct. 2...second on squad with two special teams stops at Oakland Oct. 16...tallied three tackles as reserve linebacker against Kansas City Oct. 30...led team with three special teams tackles at New York Jets Nov. 6...intercepted pass off JP Losman in third guarter of 48-10 win over Buffalo Nov. 20...his pick ended team's streak of 10 consecutive quarters without interception...Bolts kicked field goal after interception to take 41-10 lead...outstanding all-around effort in ESPN Sunday Night Football game against Oakland Dec. 4 with sack, three tackles on defense and team-high three tackles on special teams...seven-vard sack came on third-and-eight play late in fourth guarter to force Raiders punt...in 26-17 win at Indianapolis Dec. 18. collected two special teams tackles and forced fumble on kickoff following field goal that gave Bolts 19-17 lead in fourth quarter. **2004:** Inactive Weeks 1-9...played in first game of season Week 10 at Oakland and had one tackle on special teams...tied for team-high with two special teams stops against Tampa Bay Dec. 12...led squad with two tackles on special teams at Indianapolis Dec. 26...first-career interception along with five tackles and two passes defensed against Kansas City Jan. 2...saw action on special teams during Wild Card Playoff game vs. New York Jan. 8. **2003:** Lone two tackles on special teams against Minnesota Nov. 9...played in first-career game on special teams against Baltimore Sept. 21...inactive Weeks 1-2, 4-8 and 10-16.

**COLLEGE:** First-team All-Big Ten Conference selection as senior...recipient of Randy Gradishar Award as team's top linebacker as junior...led team with career-high 121 tackles senior season...led team with 10 tackles in 2003 Fiesta Bowl victory against Miami for National Championship... finished career with 266 tackles, eight sacks, 44 stops for loss, three interceptions and four forced fumbles...ranked sixth or the school's career-record list for tackles for loss...played at Ohio State from 1999-2002...majored in communications.

**PERSONAL:** Born in Oberlin, Ohio...first team all-state selection at Elyria Catholic High School in Lorain. Ohio.

									Pass	Fumbles
Year	Team	G-S	TackAsst.	Total	Sacks-Yds.	IntYds.	Long	TD	Def.	ForRec.
2003	San Diego	2-0	0-0	0	0-0	0-0	0	0	0	0-0
2004	San Diego	7-0	5-0	5	0-0	1-0	0	0	2	0-0
2005	San Diego	16-0	13-3	16	1-7	1-10	10	0	1	0-0
2006	San Diego	16-0	6-8	14	0-0	0-0	0	0	3	0-0
2007	San Diego	14-14	78-66	144	1-0	3-11	7	0	4	0-0
	Totals	55-14	102-77	179	2-7	5-21	17	0	10	0-0
	Postseason	5-2	6-7	13	0-0	0-0	0	0	0	0-0

#### Single-game Highs

Sacks — 18, at Minnesota, Nov. 4, 2007
Sacks — 1, twice, Last: at Kansas City, Dec. 2, 200
Interceptions — 1, five times, Last: vs. Detroit, Dec. 16, 2007
Interception Return Yards — 10, vs. Buffalo, Nov. 20, 2005
Interception Return Long — 10, vs. Buffalo, Nov. 20, 2005

#### Postseason Single-game Highs

Tackles — 10, vs. Tennessee, Jan. 6, 2008

#### **Additional Statistics**

Tackles for Loss — 2006, 1; 2007, 4.

Special Teams Tackles — **2003**, 2; **2004**, 8; **2005**, 15; **2006**, 15; **Total**, 40.

Special Teams Forced Fumbles — 2005, 1.

Special Teams Fumble Recoveries — **2007**. 1.

#### **Additional Postseason Statistics**

Special Teams Tackles - 2006, 1.



# JAMAL WILLIAMS

**Defensive Tackle** 6-3.348 11th NFL Season

Oklahoma State Draft 2 (Supplemental) - '98 Archbishop Carroll HS 11th with Chargers Washington, D.C.



The consensus among coaches of the 3-4 defense is that the key component of the scheme is the nose tackle. The Chargers have a great one, and Jamal Williams is a big reason why the Bolts' defense has had so much success in recent years.

In 2007, Williams was named to the Pro Bowl for a third-consecutive season after anchoring a defense that helped the Chargers win their third AFC West title in the last four years.

Williams has been a warrior throughout his career. Last fall, he had an arthroscopic procedure done on both of his knees during the team's bye week. He missed just one game following the operations and was back on the field. Williams also battled through a high ankle sprain during the playoffs that would have kept most players out of action. Instead, he was right

in the mix helping the Chargers advance to the AFC Championship Game.

In seven of Williams' 11 seasons in San Diego, the Chargers have ranked in the league's Top 10 in rushing defense, including league-leading seasons in 1998 and 2005. Only twice during his Chargers' tenure has the unit ranked below 11th in the league's final rankings.

Williams is widely regarded as one of the most physically imposing defensive tackles in the NFL. It's natural, considering he comes from a family in which he was the second oldest of seven boys all raised by his mother, Harriet, a single parent. She is now retired, but spent years working as a correctional officer at a iuvenile facility in Louisville. Kentucky. Jamal's vounger brother, Kwesi, played cornerback at Morehead State and had a free agent tryout with the Chargers in 2006.

TRANSACTION HISTORY: Second-round choice in Supplemental Draft, July 9, 1998...signed with Chargers, Aug. 6, 1998...re-signed, April 11, 2000 and May 11, 2001...signed five-year contract extension through 2010, May 26, 2005.

#### 2007: Selected to AFC Pro Bowl squad...earned Game Ball from Head Coach Norv Turner after



anchoring Oct. 7 defensive effort that limited Denver to 72 rushing yards at Invesco Field...in two 2006 games versus Denver, Broncos rushed for 320 yards against San Diego's

defense...inactive Oct. 28 vs. Houston while recovering from knee scope...returned to action and had season-high nine tackles, including tackle for loss on game's opening defensive play, in Nov. 11 NBC Sunday Night Football game vs. Indianapolis...led team with two passes defensed at line of scrimmage Nov. 18 at Jacksonville...first occurred on third-down play to force Jaguars' field goal try...tabbed tackle for loss among six stops Nov. 25 vs. Baltimore...inactive for Denver game Dec. 24 and Oakland game Dec. 30 with hip flexor...did not play in Feb. 10 Pro Bowl due to



ankle iniury. 2006: Starter in 2007 Pro Bowl...first-team All-Pro by Associated Press, Sporting News, USA Today Sports Weekly, Pro Football Weekly & The Professional

Football Writers of America...also earned firstteam All-AFC honors from PFW and PFWA... Chargers co-Lineman of Year...started Weeks 1-16...collected sack and pair of tackles in Sept. 11 season opener at Oakland while helping hold Raiders to 87 vards rushing...sacked Aaron Brooks for sevenyard loss on first down play in third quarter...logged four stops and helped hold Tennessee to 55 yards rushing Week 2...Chargers Alumni Player of Week after leading defensive line with seven stops at Baltimore Oct. 1...AFC Defensive Player of Week and USA Today's Unsung Hero of Week after dominating



2007 Pro Bowl

Photo: Mike Nowak

#### **VETERANS & RETURNING PLAYERS**



Pittsburgh's Pro Bowl center Jeff Hartings and guard Alan Faneca in 23-13 NBC Sunday Night Football victory over defending Super Bowl Champions Oct. 8...finished game with sack and team-leading eight tackles, including one for loss...helped Bolts hold Pittsburgh to 68 yards on ground...four-yard sack came on second-and-13 play during Steelers' first series after Chargers had taken 17-13 lead in fourth quarter...it helped force punt and Bolts drove for field goal on ensuing drive to increase their lead to 20-13...also stopped Willie Parker for one-yard loss in first quarter...delivered highlight-reel bruising hit against Kansas City's Samie Parker on reverse in fourth quarter of game at Arrowhead Stadium Oct. 22...racked up career-high 12 tackles against Cleveland Nov. 5 and helped hold Browns to 89 yards rushing... anchored run defense that held Oakland to 84 total yards and average of just 3.2 yards per carry in 21-14 win Nov. 26...collected tackle for loss among six stops and helped hold Buffalo to 63 yards rushing in Dec. 3 game at Ralph Wilson Stadium...he and Shaun Phillips combined to tackle Bills' Willis McGahee for two-yard loss on second play of game...led defensive line with six tackles and helped hold Kansas City to 90 yards and 0 TDs rushing on Dec. 17 at Qualcomm stadium after Chiefs had rushed for 134 vards and two scores in first game at Arrowhead Stadium...led defensive line and tied for team high with 11 tackles at Seattle Dec. 24...started AFC Playoff game vs. New England... collected sack and tackle for loss among four stops in AFC-NFC Pro Bowl...stopped Steven Jackson for one-yard loss on NFC's first play of third guarter...sacked Tony Romo for three-yard loss on third-and-10 play early in fourth quarter.

2005: Named starter for 2006 Pro Bowl...All-Pro by Associated Press, Sporting News and ESPN.com... All-AFC by Pro Football Weekly and Professional Football Writers of America...Chargers Defensive Player of Year and Lineman of Year...led team

with eight tackles for loss...tied career high with 53 tackles...lone tackle was for loss in season opener against Dallas...recovered fumble on opening drive of game at Denver Sept. 18 after Randall Godfrey popped ball loose from Mike Anderson at Chargers' two-yard line...tallied two stops, both for loss, in Oct. 2 win at New England...second tackle for loss was for -2 yards against Corey Dillon and forced punt three plays later...on ensuing possession Chargers scored touchdown to take 10-7 lead...racked up two tackles for loss among six stops versus Pittsburgh on Monday Night Football Oct. 10...helped hold Philadelphia to season-low 24 yards rushing Oct. 23, just one week after holding Oakland to 39 yards rushing...batted down key third-down pass during late fourth-quarter goal-line stand in 31-26 win over New York Jets Nov. 6...helped hold Oakland to 81 rushing yards in ESPN Sunday Night Football game Dec. 4 with 24 yards coming on final play of game... Chargers Alumni Player of Week after logging tackle for loss among six stops in game against Miami Dec. 11...tackle was against Ricky Williams for one-yard loss on third-andtwo play in fourth quarter, however was called for tripping penalty on play resulting in first down...four plays later, Dolphins kicked field goal to take 23-14 lead...shared three-yard tackle for loss with Shawne Merriman in first guarter of 26-17 win over Indianapolis Dec. 18...took place on first play of Colts' second drive of game and led to interception by Drayton Florence on following play...closed out campaign with season-high eight tackles, including one for loss, in Dec. 31 game versus Denver. 2004: Firstalternate to Pro Bowl...first-team All-Pro by SportsIllustrated.com...second-team All-Pro by Associated Press and Football Digest...named to USA Today's All-Joe Team...Chargers Defensive Player of Year and Lineman of Year...anchored NFL's No. 3 ranked run defense...unit held opponents to 81.7 rush yards per game while only allowing two rushes of more than 20 yards...held opponents to 3.7 vards per carry...Chargers Alumni Player of Week after collecting sack and season-high four tackles at Denver Sept. 26...set career high with two sacks against Jacksonville Oct. 10 ...turned in another fourtackle game at Atlanta Oct. 17...had tackle for loss among two stops against Oakland Oct. 31...recorded nine-yard sack and pass defensed on back-to-back plays against Denver Dec. 5... did not play against Kansas City Jan. 2...tallied two tackles in Wild Card Playoff game against Jets Jan. 8. 2003: Tallied sack and forced fumble against Oakland Dec. 28... returned to starting lineup against Green Bay and responded with season-high four tackles...inactive Week 13 after having minor knee procedure Dec. 1...had tackle for loss against Kansas City Nov. 30...tallied one tackle for loss against Miami Oct. 27... had tackle for loss at Oakland Sept. 28. 2002: Recipient of Ed Block Courage Award...placed on "Reserve-Injured" list Dec. 4 after suffering dislocated ankle in game against Denver Dec. 1 when he was hit from behind...finished season with 24 tackles, 2.5 sacks, two passes defensed and one forced fumble...had sack against Broncos before suffering injury...sack and forced fumble at Miami Nov. 24...tied season high with four stops against New York Nov. 3... one-half sack at Oakland Oct. 20...also tallied four tackles against New England Sept. 29 and Arizona Sept. 22. 2001: Started first three games at defensive tackle before being placed on "Reserve-Injured" list Oct. 3 with left knee injury...had two tackles and one fumble recovery. 2000: Set career high with 53 tackles...one of six players on defense to start all 16 games...had at least one tackle in every game...had career-high six tackles in four games, including versus New Orleans Sept. 10, versus Denver Oct. 8, at Seattle Nov. 5 and versus Kansas City Nov. 26...lone sack of season came at Denver Nov. 19. 1999: Finished season with 26 tackles, one sack and two passes defensed ...played in all 16 contests with two

# THE STATE OF THE S

#### Jamal Williams, continued

starts at defensive tackle...started at Minnesota Nov. 28 and versus Cleveland Dec. 5...had lone sack in season finale at Denver Jan. 2, 2000. **1998:** Scored touchdown on 14-yard interception return at Seattle Dec. 13.

**COLLEGE:** First team All-Big 12 conference selection...finished career with 117 tackles and 9.5 sacks...

attended Kemper Military Academy in Missouri in 1996...played at Oklahoma State in 1995 and 1997... majored in sociology.

**PERSONAL:** Born in Washington, D.C....SuperPrep All-America at Arch Bishop Carroll High School in Washington D.C....daughters Joy Danielle and Jasmine.

Fumbles

									r ass	i ullibles
Year	Team	G-S	TackAsst.	Total	Sacks-Yds.	IntYds.	Long	TD	Def.	ForRec.
1998	San Diego	9-0	5-1	6	0-0	1-14	14t	1	1	0-0
1999	San Diego	16-2	22-4	26	1-3	0-0	0	0	2	0-0
2000	San Diego	16-16	46-7	53	1-6	0-0	0	0	1	1-0
2001	San Diego	3-3	2-0	2	0-0	0-0	0	0	0	0-1
2002	San Diego	12-10	20-3	23	2.5-14	0-0	0	0	2	1-0
2003	San Diego	15-15	24-9	33	1-0	0-0	0	0	1	1-0
2004	San Diego	15-15	25-7	32	4-16	0-0	0	0	4	0-0
2005	San Diego	16-16	40-13	53	0-0	0-0	0	0	4	0-1
2006	San Diego	16-16	44-40	84	2-11	0-0	0	0	2	0-0
2007	San Diego	13-13	34-19	53	0-0	0-0	0	0	2	1-1
	Totals	131-106	262-103	365	11.5-50	1-14	14t	1	19	4-3
	Postseason	5-5	9-8	17	0-0	0-0	0	0	0	0-0

#### Single-game Highs

Tackles — 12, vs. Cleveland, Nov. 5, 2006
Sacks — 2, vs. Jacksonville, Oct. 10, 2004
Interceptions — 1, at Seattle, Dec. 13, 1998
Interception Return Yards — 14t, at Seattle, Dec. 13, 1998
Interception Return Long — 14t, at Seattle, Dec. 13, 1998
Interception Return for Touchdown — 1. at Seattle. Dec. 13. 1998

#### Postseason Single-game Highs

Tackles - 5, vs. Tennessee, Jan. 6, 2008

#### Additional Statistics

Tackles for Loss — **2004**, 1; **2005**, 8; **2006**, 2; **2007**, 3.



# **CORY WITHROW**

Center-Guard 6-2, 287 9th NFL Season 3rd with Chargers Washington State Free Agent - '06 Mead HS Spokane, Wash.



Prior to the 2007 season, the Chargers signed center Cory Withrow to a new three-year contract because they knew the veteran could provide good depth and step in to help in a pinch. It took just a few months for the move to payoff.

When Pro Bowl center Nick Hardwick went down with a foot injury against Oakland in Week 6 of the '07 season, Withrow stepped in and helped pave the way for a four-touchdown day by LaDainian Tomlinson. Withrow started a total of four games while Hardwick was sidelined and provided the Chargers with what they'd hoped for when they resigned him.

Withrow joined the Chargers during training camp in 2006. In his first year with the Bolts, he saw spot duty on offense and also played on special teams. His witty sense of humor was welcomed in the Bolts locker room, and his veteran presence benefited many

of the Chargers' young linemen.

Away from football, Cory enjoys basketball, golf, riding roller coasters and spending time with his family. In March, Cory took a break from all of the above to attend the NFL's Business Management and Entrepreneurial Program at the Stanford University Graduate School of Business. The three-day program teaches NFLers how to evaluate business opportunities in general and in the sports industry specifically. Withrow attended the program with teammate Marques Harris.

Throughout his career, Cory has enjoyed being involved in community service projects where he is able to work with children and the elderly. In Minnesota in 2003, he started a program called "Cory's Kids" in conjunction with the Fairview-University Children's Hospital in Minnesota.

#### **VETERANS & RETURNING PLAYERS**



**TRANSACTION HISTORY:** Signed with Minnesota as undrafted rookie, May 4, 1998...waived by Vikings, Aug. 30, 1998...signed to Cincinnati's practice squad, Dec. 18, 1998...re-signed with Bengals, Jan. 5, 1999... waived April 15, 1999...re-signed with Minnesota, April 30, 1999...waived by Vikings, Sept. 5, 1999...re-signed to Vikings' practice squad, Sept. 7, 1999... waived Nov. 30, 1999...signed back to Vikings' practice squad Dec. 2, 1999...re-signed with Minnesota, March 14, 2000...re-signed with Vikings, April 3, 2002...re-signed with Vikings, April 28, 2004...resigned with Vikings, March 29, 2005...signed one year contract with Chargers, Aug. 9, 2006...re-signed to three-year deal with Chargers, March 9, 2007.

2007: Replaced Nick Hardwick at center in first guarter of Oakland game Oct. 14 after he suffered foot injury...started and played Weeks 7-10 at center for Hardwick...line played most of Oct. 14 Raiders game with Withrow at center after Hardwick left game early in first quarter with foot injury...Bolts allowed only one sack in 11 pass plays Oct. 28 vs. Houston...with Withrow again at center for Hardwick, group was solid...third-quarter sack was Bolts' first allowed since Sept. 30 vs. K.C....ended string of 57straight pass plays without allowing sack. 2006: Did not play Week 1...saw late action in Week 2 game against Tennessee at center and helped deliver key blocks during 73-yard run by Michael Turner and 14yard touchdown run by guarterback Charlie Whitehurst two plays later...did not play Weeks 3-4 & 6-7...saw late action Week 5 at S.F. and on special teams Weeks 8-16 and in AFC Divisional Playoff game vs. New England...briefly filled in at center for injured Nick Hardwick (ankle) in Nov. 12 contest at Cincinnati...offense did not miss beat as he entered game with Bolts at Cincinnati's eight-yard line...three plays later. Chargers scored touchdown on two-vard run by LT to climb back within 38-35...saw brief action at center in third guarter of Denver game Dec. 10 and at Seattle Dec. 24. 2005: Started Weeks 1-4. 10 & 15-16 at center for injured Marvin Fowler. 2004: Filled in for injured Matt Birk vs. Chicago Sept. 26...Started second career game and first at center in overtime win at Houston Oct. 10...started vs. Jacksonville Nov. 28, at Chicago Dec. 5 and vs. Seattle

Dec. 12 while Birk was sidelined with his second sports hernia of season...also started Dec. 19 at Detroit and helped protect Daunte Culpepper, who completed 25 of 35 for 404 yards and 3 TDs in 28-27 comeback win...played as reserve vs. Green Bay Dec. 24 and at Washington Jan. 2...played in both postseason games at Green Bay Jan. 9 and at Philadelphia Jan. 16. 2003: Saw time on offense vs. Chicago Sept. 14...returned squib kickoff eight yards at Atlanta Oct. 5. 2002: Saw time at left and right quard as part of Vikings offensive line rotation in Sept. 8 opener against Chicago...lined up in backfield as blocking back at Seattle Sept. 29...Saw extensive time at left guard for injured Corbin Lacina at Tampa Bay Nov. 3...lined up at fullback and as tackle-eligible in Dec. 29 season finale at Detroit. 2001: Saw time at right guard vs. Chicago Nov. 25 when David Dixon left game early with calf injury...made first career start when he opened at right guard for Dixon at Pittsburgh Dec. 2...played right and left guard vs. Tennessee Dec. 9. 2000: Played special teams in Sept. 3 season opener vs. Chicago for first-career NFL game action...saw first action from scrimmage in fourth quarter as reserve tackle at Detroit Oct. 1...saw first playing time of season at center vs. Arizona Nov. 12...saw time in NFC Divisional Playoffs vs. New Orleans Jan. 6 and NFC Championship game at N.Y. Giants Jan. 14. 1999: Spent Weeks 1-7 on Minnesota's practice squad...Dressed for at Denver Oct. 31 and vs. Dallas Nov. 8 but did not play...spent last five weeks of season and both playoff games on Vikings' practice squad. 1998: Spent Weeks 15-16 on Cincinnati's practice squad.

**COLLEGE:** Started 34 straight games to close out college career...second-team All-Pac-10 and offensive team captain as senior...also as senior, Offensive Lineman of Game vs. USC, Illinois and Arizona...earned scholarship in 1994 after walking on as freshman... Redshirted in 1993...played at Washington State from 1993-97...earned degree in biology education.

**PERSONAL:** Born in Spokane, Washington...three-sport letterman at Mead High School in Spokane... all-state offensive and defensive tackle as senior... lettered in baseball and basketball...married, Kiersten... has twins, Makenzie and Maguire, and daughter Mara.

Games Played-Started: 1999 (0-0, Minnesota); 2000 (12-0, Minnesota); 2001 (16-1, Minnesota); 2002 (16-0, Minnesota); 2003 (8-0, Minnesota); 2004 (12-5, Minnesota); 2005 (16-7, Minnesota); 2006 (11-0, San Diego); 2007 (13-4, San Diego); Total (104-17).

**Postseason Games Played-Started: 2000** (2-0, Minnesota); **2004** (2-0, Minnesota); **2006** (1-0, San Diego); **2007** (1-0, San Diego); **Total** (6-0).



# 2008-09 NFL IMPORTANT DATES

- Aug. 8 If a Drafted Rookie has not signed with his club by this date, he may not be traded to any other club in 2008.
- Aug. 26 Rosters cut down to maximum of 75 players on Active List by 1 p.m. (PDT).
- Aug. 30 Rosters cut down to maximum of 53 players on Active/Inactive List by 3 p.m. (PDT).
- Aug. 31 At 9 a.m. (PDT), clubs may establish a Practice Squad of eight players by signing free agents who do not have an accrued season of free-agency credit or who were on the Active/ Inactive List for less than nine regular-season games during their only Accrued Season(s).
   A player cannot participate on the Practice Squad for more than three seasons.
- Sept. 4-8 NFL Kickoff Weekend.
- Sept. 23 Priority on multiple waiver claims is now based on 2008 standings.
- Oct. 14 All trading ends at 1 p.m. (PDT).
- Oct. 15 Players with at least four previous pension credits are subject to the waiver system for the remainder of regular season and postseason.
- Nov. 11 Deadline for clubs to sign by 1 p.m. (PST) their Draft Choices and any Unrestricted and Restricted Free Agents to whom June 1 tender was made. If still unsigned after this date, such players are prohibited from playing in NFL in 2008.
- Dec. 29 Clubs may begin signing free agent players for the 2009 season.
- Jan. 3-4 Wild Card Playoffs
- Jan. 4 Assistant coaches under contract to playoff clubs that have byes in the Wild Card weekend may be interviewed for head coaching positions through the conclusion of the Wild Card games.
- Jan. 10-11 Assistant coaches under contract to playoff clubs that won their Wild Card games may be interviewed for head coaching positions through the conclusion of Divisional Playoff games.
- Jan. 10-11 Divisional Playoffs
- Jan. 18 AFC and NFC Championship Games
- Ian. 24 Senior Bowl, Mobile Alabama
- Jan. 25 An assistant coach, whose team is participating in the Super Bowl, who has previously interviewed for another club's head coaching job may have a second interview with such club no later than the Sunday preceding the Super Bowl.
- Feb. 1 Super Bowl XLIII, Raymond James Stadium (72,500), Tampa, Florida
- Feb. 8 AFC-NFC Pro Bowl, Honolulu, Hawaii
- Feb. 18-24 NFL Scouting Combine, RCA Dome, Indianapolis, Indiana
- Feb. 27 Free Agency Period Begins
- March 16 First day teams may conduct off-season workouts.
- April 25-26 2009 NFL Draft



# DRAFT PICKS, UNDRAFTED ROOKIES, FIRST-YEAR PLAYERS & ROSTERS

Wide receiver Buster Davis, the Chargers' top choice in the 2007 NFL Draft, caught his first NFL touchdown pass in historic Lambeau Field.

Photo: Mike Nowak



# **ANTOINE CASON**

Cornerback 6-0, 190 Rookie Arizona Draft 1 – '08 Los Alamitos HS Long Beach, Calif. 20

With their first pick in the 2008 NFL Draft, the Chargers tabbed Jim Thorpe Award winner cornerback Antoine Cason from the University of

Arizona with the 27th overall choice.

A shutdown corner in the mold of former Arizona standout and current Baltimore Raven, Chris McAlister,

Cason became the first Arizona player to earn All-Pac-10 Conference defense and special teams accolades in the same season. A likely first-round choice had he elected to come out following his junior season, Cason decided to return to the University of Arizona for his senior season so that he could stay on track to graduate with his class. He's now just one three-unit elective shy of earning a degree in political science from the U of A and will very soon receive his diploma

Cason comes from a family rich in sports tradition. His father, Wendell, was a defensive back at the



University of Oregon (1981-84) and went on to play for the Atlanta Falcons (1985-87). He now runs a trucking business in Southern California. Antoine's brother, Dione,

ran track at Washington State. His cousin, Ken-yon Rambo, was a receiver at Ohio State (1997-00) before playing for the Dallas Cowboys (2001-02) and New York Jets (2003). And another cousin, Aveion Cason, was an All-America tailback at Illinois State (1997-00) and currently plays for the Detroit Lions (2001-02, 2006-present) after previously seeing stints with the St. Louis Rams (2001, 04-05) and Cowboys (2003)

earlier in his career. Last season, Antoine was in the stands at Qualcomm Stadium watching his new team beat Aveion's Lions, 51-14. All told, more than a dozen of Cason's family members have Division I college football experience.

Cason was a four-year starter for the Wildcats. He intercepted 15 passes during his career and shattered the school's record by racking up 349 yards in returns. He earned a host of postseason honors and accolades along the way, including the 2007 Jim Thorpe Award as the nation's top defensive back. As one of the fastest players on campus, he also starred on the Arizona outdoor track team for two years, competing in sprints and relays.

During his four seasons in Tucson, Cason also became a leader in the community. On behalf of the University, he donated time to community service projects and even filmed a public service announcement for the school. His largest endeavor was joining forces



with former Wildcats teammate, Matt Brooks, to create a campaign known as "Cason Cares." It's a project that Antoine decided to take on after losing his grandfather, Royce Rambo, to can-

cer in February 2006, while Brooks had several of his own family members affected by the disease. The goal of Cason Cares was to raise money for cancer research. Cason and Brooks sold rubber wristbands for \$3 apiece and the pair made a generous donation to the American Cancer Society before an Arizona men's basketball game at the McKale Center in December 2007.

**TRANSACTION HISTORY:** Drafted by Chargers in first round (27th overall), April 26, 2008.

**COLLEGE:** Winner of 2007 Jim Thorpe Award as nation's top defensive back...finished career at Arizona with 15 interceptions and set school record with 349 return yards...also set record by averaging 23.3 yards per INT return...ranks fourth in school annals for career picks...first-team All-America by Walter Camp Football Foundation...oldest existing All-America team made Cason part of its 118th class in 2007...first-team All-Pac-10 choice in 2007 as defensive back and return specialist...intercepted five passes as senior, returning two for touchdowns...scored two more touchdowns on punt returns...Pac-10 Player of Week after Oregon game Nov. 15, 2007 when he returned interception 42 yards for touchdown and scored again on 56-yard punt return...his interception

return came against quarterback Brady Leaf, brother of former Chargers QB Ryan Leaf...Cason also broke up five passes against Ducks...first-team All-Pac-10 as junior in 2006, becoming only fifth U of A corner to earn first-team honors...earned back-to-back Pac-10 Defensive Player of Week Awards following games against Washington State Nov. 4, 2006 and California Nov. 11, 2006...broke up four passes and forced fumble against Cougars...returned interception 39 yards for touchdown in 24-20 win over Golden Bears...honorable mention All-Pac-10 as freshman and sophomore...earned Freshman All-America honors from Football Writers Association and Sporting News...also earned freshman all-conference honors from Sporting News...named Pac-10 Player of Week following first-career game against Northern Arizona Sept. 4, 2004...tallied career-high 13 tackles, including one for loss, forced fumble and interception against Lumber-


# **DRAFT PICKS, UNDRAFTED ROOKIES, FIRST-YEAR PLAYERS & ROSTERS**

jacks...played football from 2004-07...competed in track from 2006-07, running 200 meters and 4x100 meter relay...only one class shy of earning degree in political science...co-president of University of Arizona's Student Athlete Advisory Board from 2006-07.

PERSONAL: Born in Long Beach, California...secondteam All-CIF Southern Section and Division I All-CIF as senior defensive back at Los Alamitos High School in Los Alamitos, Calif....Sunset League Defensive Back of Year as senior and first-team all-league choice as junior and senior...also earned first-team all-county honors from Orange County Register as senior...also lettered in track.

Team	G-S	TackAsst.	Total	Sacks-Yds.	IntYds.	Long	TD	Pass Def.	Fumbles ForRec.
Arizona	11-11	54-16	70	0-0	4-88	40	0	6	2-0
Arizona	11-11	38-12	50	0-0	3-40	27	0	5	0-0
Arizona	12-12	48-14	62	0-0	3-57	39t	1	7	1-1
Arizona	12-12	56-15	71	1-6	5-164	60t	2	14	2-0
Totals	46-46	196-57	253	1-6	15-349	60t	3	32	5-1
	Arizona Arizona Arizona Arizona	Arizona 11-11 Arizona 11-11 Arizona 12-12 Arizona 12-12	Arizona 11-11 54-16 Arizona 11-11 38-12 Arizona 12-12 48-14 Arizona 12-12 56-15	Arizona     11-11     54-16     70       Arizona     11-11     38-12     50       Arizona     12-12     48-14     62       Arizona     12-12     56-15     71	Arizona     11-11     54-16     70     0-0       Arizona     11-11     38-12     50     0-0       Arizona     12-12     48-14     62     0-0       Arizona     12-12     56-15     71     1-6	Arizona         11-11         54-16         70         0-0         4-88           Arizona         11-11         38-12         50         0-0         3-40           Arizona         12-12         48-14         62         0-0         3-57           Arizona         12-12         56-15         71         1-6         5-164	Arizona     11-11     54-16     70     0-0     4-88     40       Arizona     11-11     38-12     50     0-0     3-40     27       Arizona     12-12     48-14     62     0-0     3-57     39t       Arizona     12-12     56-15     71     1-6     5-164     60t	Arizona     11-11     54-16     70     0-0     4-88     40     0       Arizona     11-11     38-12     50     0-0     3-40     27     0       Arizona     12-12     48-14     62     0-0     3-57     39t     1       Arizona     12-12     56-15     71     1-6     5-164     60t     2	Team         G-S         TackAsst.         Total         Sacks-Yds.         IntYds.         Long         TD         Def.           Arizona         11-11         54-16         70         0-0         4-88         40         0         6           Arizona         11-11         38-12         50         0-0         3-40         27         0         5           Arizona         12-12         48-14         62         0-0         3-57         39t         1         7           Arizona         12-12         56-15         71         1-6         5-164         60t         2         14

**Punt Returns** No.-Yds. TD Year Avg. Long 27-271



# **JACOB HESTER**

Running Back-Fullback Louisiana State 5-11, 225 Draft 3 - '08 Rookie **Evangel Christian HS** Shreveport, La.

Franklaa

The Chargers opened Day 2 of the 2008 NFL Draft by trading up to the third round, to the 69th overall selection, to acquire running back Jacob Hester from LSU. The Chargers swapped picks with the New England Patriots, sending a fifth-round choice (160th overall) in the '08 draft and the Bolts' second-round



pick in 2009 to pick up the former Tiger. Hester will play both running back and fullback for the Chargers. He also played both positions at LSU, where he helped lead the Tigers to the 2007 BCS National Championship in his final colle-

giate game. As a senior, Hester rushed for 1,103 yards and 12 touchdowns, and as an adept receiver, he caught 14 passes for 106 yards and another score during his senior campaign. A starter his final two seasons at LSU, Hester finished his career with 20 touchdowns on the ground. He's a surehanded ball-carrier, fumbling just once during his collegiate career while rushing for 1,780 yards on 364 carries and averaging nearly five yards per carry in the very tough Southeastern Conference.

A fan-favorite in Baton Rouge because of his "do it all" attitude, Hester had one of the biggest games of his career as a senior against rival Florida. In front of the largest-ever crowd at Tiger Stadium, which approached 93,000, Hester scored on a two-yard run on a fourth-and-goal play with just over a minute remaining in the game to help the top-ranked Tigers erase a 10-point fourth-quarter deficit and top the ninth-ranked Gators, 28-24. Hester finished the night with 106 yards rushing, his first-career 100-yard game, and he converted two fourth-downs, including the game-winning score, on the Tigers' final drive. That performance against Florida earned him College Football Player of the Week honors from the Sporting News and Player of the Week honors from the SEC.

Mature beyond his years, Hester married the former Katie Tilley on July 28, 2007, proposing to her outside War Memorial Stadium in Little Rock, Arkansas, moments after LSU beat the Razorbacks, 31-26, in 2006. Hester kept his



nerves that day by sticking to his traditional pregame ritual of listening to his Elvis Presley CD. Katie is the niece of former Miami Dolphins standout wide receiver Pat Tilley and Hester is a distant cousin of Hall of Fame quarterback Terry Bradshaw.

TRANSACTION HISTORY: Drafted by Chargers in third round (69th overall), April 27, 2008.

**COLLEGE:** Second-team All-SEC by league's coaches as senior...College Football Player of Week by Sporting News and Player of Week by SEC after



Florida game Oct. 6, 2007...played at LSU from 2004-07...majored in sports studies.

**PERSONAL:** Born in Shreveport, Louisiana... Louisiana Class 5A Offensive MVP as junior fullback at Evangel Christian High School in Shreveport...helped lead team to back-to-back state titles in 2002-03...scored 26 touchdowns each during junior and senior seasons.

			Rusning				Receiving			
Year	Team	G-S	NoYds.	Avg.	Long	TD	NoYds.	Avg.	Long	TD
2004	Louisiana State	11-1	20-123	6.2	18	0	2-21	10.5	11	0
2005	Louisiana State	13-1	25-114	4.6	21	2	11-63	5.7	15	0
2006	Louisiana State	13-13	94-440	4.7	28	6	35-269	7.7	38	3
2007	Louisiana State	14-14	225-1,103	4.9	87t	12	14-106	7.6	28	1
	Totals	51-29	364-1,780	4.9	87t	20	62-459	7.4	38	4



# MARCUS THOMAS Running Back Texas-El Paso 6-0, 215 Draft 5 – '08 Rookie Tolleson HS Phoenix, Ariz.

In the fifth round of the 2008 NFL Draft, the Chargers added another big and powerful running back, landing Marcus Thomas from the University of Texas-El Paso. The draft selections of Thomas and Jacob Hester will help the Chargers fill the void left by Michael Turner, who signed with the Atlanta Falcons in March 2008 as an unrestricted free agent. Thomas finished his career as the Miners' fifth all-time leading rusher (2,615 yards) and third-leading scorer (26 rushing touchdowns). He also ranked fourth in

100-yard games (11) and seventh in all-purpose yards (3,660). As a senior, Thomas rushed for 1,166 yards and 16 touchdowns while averaging over five yards per carry (5.1). He racked up a school-record seven 100-yard games and became only the fourth player in school history to score more than 100 points in a season and only the seventh to rush for more than 1,000 yards. The Chargers made Thomas the 166th overall selection in this year's draft.

**TRANSACTION HISTORY:** Drafted by Chargers in fifth round (166th overall), April 27, 2008.

**COLLEGE:** Led Miners in rushing as sophomore, junior and senior...completed 27-yard touchdown pass on option play to give Miners 24-21 win over SMU Oct. 7, 2006...began sophomore year in 2005 as redshirt and came off bench to lead team in rushing with 791 yards and five scores...also became team's third-leading receiver with 32 catches for 440 yards and five more scores...ended up ranking seventh in Conference USA with 1,296 all-purpose yards...closed out season with four-straight 100-yard games,

becoming first in school history to put together such streak...played at Texas-El Paso from 2004-07... majored in multidisciplinary studies.

**PERSONAL:** Born in Phoenix, Arizona...rushed for 3,573 yards and 47 touchdowns as senior at Tolleson High School in Phoenix...rushed for 426 yards and seven scores in one game vs. Moon Valley HS...all-state choice as junior and senior...led team to 12-win season and state semifinals as senior...also lettered in track and field and basketball...won state title with track team as sophomore and runners up junior year.

D . . . . . . . . . . . .

			Rusning				Receiving			
Year	Team	G-S	NoYds.	Avg.	Long	TD	NoYds.	Avg.	Long	TD
2004	Texas-El Paso	10-0	37-145	3.9	18	0	3-7	2.3	13	0
2005	Texas-El Paso	11-6	149-791	5.3	47	5	32-440	13.8	75	3
2006	Texas-El Paso	11-10	156-513	3.3	33	5	39-242	6.2	25	1
2007	Texas-El Paso	11-11	227-1,166	5.1	59	16	20-268	13.4	42	2
	Totals	43-27	596-2,615	4.4	59	26	94-957	10.2	75	6

# **DRAFT PICKS, UNDRAFTED ROOKIES, FIRST-YEAR PLAYERS & ROSTERS**



### **DeJUAN TRIBBLE**

Cornerback 5-9, 190 Rookie Boston College Draft 6 – '08 North College Hill HS Cincinnati, Ohio

29

In the sixth round of the 2008 NFL Draft with the 192nd choice, San Diego added another ball-hawking cornerback in DeJuan Tribble, a two-time All-Atlantic Coast Conference pick from Boston College. A speedster at 5-9 and 190 pounds, Tribble tied a Boston College record with three interception returns for touchdowns, while his 15 career picks were the third-most in Eagles' history. A Boston College player

hadn't returned three picks for touchdowns in a career since the early 1960s. Twice Tribble had three interceptions in a game, performing the feat against Miami as a junior and against Wake Forest as a senior.

Antoine Cason, the Chargers' first-round pick, and Tribble, their sixth-rounder, combined to pick off 30 passes as collegians while playing in two of the NCAA's top conferences, the Pac-10 and the ACC.

**TRANSACTION HISTORY:** Drafted by Chargers in sixth round (192nd overall), April 27, 2008.

**COLLEGE:** Second-team All-ACC as senior after finishing season with four interceptions...named National Defensive Player of Week by Walter Camp Football Foundation after opening senior campaign with three picks against Wake Forest Sept. 1, 2007...intercepted one of three passes in end zone to prevent Demon Deacons score in 38-28 win...was second three-interception game of career, becoming only second player in school history to intercept three passes in two separate games...second-team All-ACC as junior after interception seven passes with three returns for touchdowns...named ACC Defensive Back of Week

after intercepting three passes against Miami, including 22-yard return for touchdown...also scored on interception returns against Florida State (36 yards) and Maryland (42 yards)...returned punt 41 yards for touchdown as freshman against West Virginia, Nov. 13, 2004...scored touchdown after recovering blocked punt vs. Syracuse, Nov. 27, 2004...redshirted in 2003...played at Boston College from 2003-07...earned degree in general management.

**PERSONAL:** Born in Cincinnati, Ohio...lettered in football, baseball, basketball and track at North College Hill High School in Cincinnati...earned All-Ohio Division IV honors as senior defensive back.

Year	Team	G-S	TackAsst.	Total	Sacks-Yds.	IntYds.	Long	TD	Pass Def.	Fumbles ForRec.
2004	Boston College	11-4	23-6	29	0-0	2-(-5)	Ō	0	3	1-0
2005	Boston College	11-10	48-9	57	0-0	2-0	0	0	6	1-0
2006	Boston College	13-12	41-8	49	0-0	7-108	42	3	5	0-1
2007	Boston College	11-11	31-4	35	0-0	4-42	29	0	8	1-0
	Totals	46-37	143-27	170	0-0	15-145	42	3	22	3-1

	Kickoff Returns	;		Punt Returns						
Year	NoYds.	Avg.	Long	TD	NoYds.	Avg.	Long	TD		
2004	0-0	0.0	Ō	0	8-110	13.8	41	2		
2005	8-150	18.8	37	0	12-132	11.0	26	0		
2006	8-185	23.1	50	0	27-236	8.7	69	0		
2007	0-0	0.0	0	0	8-43	5.4	19	0		
Totals	16-335	20.9	50	0	55-521	9.5	69	2		



# **COREY CLARK**

Tackle 6-5, 305 Rookie Texas A&M Draft 7 – '08 Smithson Valley HS Spring Branch, Tex. **75** 

The Chargers made their final selection in the 2008 NFL Draft in the seventh round, selecting offensive tackle Corey Clark from Texas A&M with the 234th overall selection. Clark was a three-year starter for the Aggies and an honorable mention All-Big 12 choice in 2007.

Clark, who already earned his degree in agricultural leadership and development, started 37 career games for the Aggies, including the 2007 Alamo Bowl, his final college game.

**TRANSACTION HISTORY:** Drafted by Chargers in seventh round (234th overall), April 27, 2008.

**COLLEGE:** Honorable mention All-Big 12 as senior...three-year starter at tackle...helped 2006 squad rush for Big 12-best 206.8 yards per game...in first year as starter in 2005, Aggies rushed for 234.9 yards per game, school's most since 1991...in terms of total offense, '05 squad's average of 442.3 yards per game was second-best in school history...

redshirted in 2003...played at Texas A&M from 2003-07...earned degree in agricultural leadership and development.

**PERSONAL:** Born in San Antonio, Texas...helped lead Smithson Valley High School in Spring Branch, Texas to Class 5A state championship game...earned all-state, all-area and all-district honors for Rangers... selected to play in 2003 U.S. Army All-American Bowl in San Antonio.

Games Played-Started: 2004 (4-0, Texas A&M); 2005 (11-11, Texas A&M); 2006 (13-13, Texas A&M); 2007 (13-13, Texas A&M); Total (41-37).

#### **UNDRAFTED ROOKIES & FIRST-YEAR PLAYERS**



LB ANTWAN APPLEWHITE 6-3, 246 San Diego State 1st NFL Season, 2nd with Chargers Free Agent - '07 Narbonne HS Torrance, Calif.

**TRANSACTION HISTORY:** Signed two-year contract with Chargers as undrafted rookie, May 4, 2007... waived Sept. 1, 2007...signed to practice squad, Nov. 21, 2007...re-signed to one-year contract, Jan. 23, 2008.

**2007:** Spent Weeks 8-16 and postseason on Chargers' practice squad.

**COLLEGE:** First-team All-Mountain West Conference as junior after leading league with seven sacks...honorable mention all-conference as sophomore...had biggest game of career as redshirt freshman in 2004 against 17th-ranked Michigan, intercepting first-career pass and returning it 75 yards to set up touchdown, while also adding sack...finished career with 126 tackles, 17 sacks and 22.5 tackles for loss...left school following junior season to enter NFL Draft... redshirted in 2003 and named scout team defensive player of year...played at San Diego State from 2003-2006...criminal justice major.

**PERSONAL:** Born in Los Angeles, California...all-league, all-area and all-region as senior at Narbonne High School in Torrance, Calif.



LB ERIC BAKHTIARI 6-3, 285 San Diego Rookie Free Agent - '08 Burlingame HS Burlingame, Calif.

**TRANSACTION HISTORY:** Signed two-year contract with Chargers as undrafted rookie, May 2, 2008.

COLLEGE: Two-time Pioneer Football League Defensive Player of Year (2006-07) and three-time first-team All-PL choice (2005-07)...first-team All-America by Associated Press and Walter Camp Football Foundation as senior...three-time first-team All-America by Sports Network (2005-07)...finished fifth in voting among 16 players for 2007 Buck Buchanon Award, given to Football Championship Subdivision's (FCS') top defensive player...invited to play in 2008 Texas vs. Nation all-star game in El Paso, Texas...racked up FCS-leading 20 sacks and 24.5 tackles for loss during senior season...2007 PFL Defensive Player of Week after games against Drake Oct. 13 (five sacks and three forced fumbles) and Morehead State Nov. 10 (three sacks and four tackles for

# **DRAFT PICKS, UNDRAFTED ROOKIES, FIRST-YEAR PLAYERS & ROSTERS**

ERS 🥖

loss)...also named defensive player of week by Sports Network and College Sporting News after Drake contest...third-team All-America by Associated Press as junior...finished career with 236 tackles, 35 sacks, six forced fumbles and 67 tackles for loss...redshirted in 2003...played at USD from 2003-07...earned degree in business administration.

**PERSONAL:** Born in San Mateo, California...first-team all-county and all-league at Burlingame High School in Burlingame, Calif....also lettered in track...hobbies include waterskiing and wakeboarding.



WR **GARY BANKS**6-0, 193
Troy
Rookie
Free Agent - '08
Southern Choctaw HS
Melvin, Ala.

**TRANSACTION HISTORY:** Signed two-year contract with Chargers as undrafted rookie, May 2, 2008.

COLLEGE: Three-time All-Sun Belt League performer, earning first-team honors as junior and second-team honors as sophomore and senior...Sun Belt Offensive Player of Week after catching eight passes for 104 yards and TD against Georgia Tech Sept. 16, 2006...earned first-team Academic All-District 4 accolades from CoSIDA and ESPN Magazine in 2006...finished career with 155 catches for 1,600 yards and 13 touchdowns...played at Troy from 2004-07...majored in physical education.

**PERSONAL:** Born in Meridian, Mississippi...led Southern Choctaw High School in Gilbertown, Alabama to Class 2A state titles in 1998 and '99...played quarterback and free safety...honorable mention All-USA Today pick in 1999...also lettered in baseball...after high school, drafted by Chicago Cubs in fifth-round of 2000 Major League Amateur Draft with 133rd overall selection...spent 2000-01 seasons with Cubs' Rookie League team in Arizona...played two full seasons for Boise Hawks in Class A Northwest League (2002-03), batting .241 in '02 and .247 in '03...married, Shaundra.



S TRA BATTLE
5-11, 173
Georgia
1st NFL Season,
2nd with Chargers
Free Agent - '07
Mary Persons HS
Forsyth. Ga.

**TRANSACTION HISTORY:** Signed two-year contract with Chargers as undrafted rookie, May 4, 2007...waived Sept. 1, 2007...signed to practice squad, Sept. 3, 2007...re-signed to one-year deal with Chargers, Jan. 25, 2008.

**2007:** Spent entire season, including playoffs, on Chargers' practice squad.

**COLLEGE:** Associated Press third-team All-America and second team All-SEC as senior...also named first-team all-conference by league's coaches...SEC and Walter Camp National Defensive Player of the Week following school

record-tying three-interception game versus fifth-ranked Auburn during 2006 season...collected all three picks, including one returned for touchdown, in first half...special teams captain as senior and recipient of team's David Jacobs Award for showing courage to overcome adversity..recipient of team's Iron Man Award for not missing practice or summer workout in 2004...part of senior class that finished 40-12, including 3-1 in bowl games, while playing in two SEC Championship Games and winning league title in 2005...finished career with 155 tackles and eight interceptions...played at Georgia from 2003-2006...chemistry major.

**PERSONAL:** Born in Forsyth, Georgia...All-Middle Georgia selection as senior at Mary Persons High School in Forsyth...also lettered in track where he qualified for state championships...cousin of former Arizona Cardinals and Dallas Cowboys defensive end, Pepi Zellner.




CB **JOSH BELL** 5-11, 177 Baylor Rookie Free Agent - '08 Skyline HS Dallas, Tex.

**TRANSACTION HISTORY:** Signed two-year contract with Chargers as undrafted rookie, May 2, 2008.

**COLLEGE:** Earned Baylor's Best Defensive Skill Player Award as senior...finished career with 94 tackles and 12 pass breakups...redshirted in 2003...played at Baylor from 2003-07...chemistry major.

**PERSONAL:** Born in Los Angeles, California...first-team all-district cornerback at Skyline High School in Dallas, Texas...also rank 400 and 800 meters in track.



HB WADE BETSCHART 6-2, 248 Wyoming Rookie Free Agent - '08 Torrington HS Torrington, Wyo.

**TRANSACTION HISTORY:** Signed two-year contract with Chargers as undrafted rookie, May 2, 2008.

**COLLEGE:** Two-time second-team All-Mountain West Conference choice (2006-07)...finished career with 64 catches for 553 yards and eight touchdowns...played at Wyoming from 2004-07...earned degree in agricultural business.

PERSONAL: Born in Liberal, Kansas...two-time all-state selection and three-time all-conference pick at Torrington High School in Torrington, Wyoming...won back-to-back prep state wrestling titles, going perfect 40-0 as senior...also excelled in track and field, capturing 2002 state title in shot put and 2003 state title in discus...four-time academic all-conference choice and member of National Honor Society at Torrington.





S BRIAN BONNER 5-11, 200 Texas Christian Rookie Free Agent - '08 A.C. Jones HS Beeville, Tex.

**TRANSACTION HISTORY:** Signed two-year contract with Chargers as undrafted rookie, May 2, 2008.

COLLEGE: Two-time first-team All-Mountain West Conference return specialist 2006-07...only second player in conference history to win back-to-back first-team all-conference honors as returner...also recognized by MWC as safety in 2006...as senior, fell just 15 yards shy of breaking TCU's 70year-old school record for single-season punt return yards...selected to play in 2008 Texas vs. Nation All-Star game in El Paso. Texas...recipient of team's 2007 Abe Martin Leadership Award and Special Teams Points Leader Award...as sophomore, had two interceptions and two sacks, including one that led to safety, in MWC title clinching win over Colorado State Nov. 5, 2005...picture from one of interceptions was featured on MSNBC's web site as one of world's top sports photos of week...finished career with 188 tackles, including 20.5 for loss, nine sacks and seven interceptions... also averaged 12.5 yards on 62 punt returns during junior and senior seasons...redshirted in 2003...played at TCU from 2003-07...earned degree in communications.

**PERSONAL:** Born in Taft, Texas...All-South Texas, District 29-4A Player of Year and *Victoria Advocate* Offensive Player of Year as quarterback at A.C. Jones High School in Beeville, Tex....also earned letters in track and basketball.



LB JASON BRISBANE 6-2, 234 Kingston (London) Rookie Free Agent - '08 Gunnersbury School London, England

**TRANSACTIONS:** Allocated to Chargers through NFL's International Practice Squad Player program, June 12, 2008.

2007: Played amateur football for National Champion London Blitz..tallied 33 tackles and one sack. 2006: Led Blitz with 77 tackles...also had sack, six passes defensed and recovered four fumbles. 2004: Most Valuable Player of British American Football League.

**COLLEGE:** Attended Kingston University in London...majored in computing.

PERSONAL: Born in London, England.



RB ELDRA BUCKLEY
5-9, 207
Tennessee-Chattanooga
1st NFL Season
2nd with Chargers
Free Agent - '07
Charleston HS
Charleston, Miss.

**TRANSACTION HISTORY:** Signed two-year contract with Chargers as undrafted rookie, May 4, 2007...waived, Sept. 1, 2007...signed to practice squad, Sept. 3, 2007...re-signed one-year contract with Chargers, Jan. 23, 2008.

**2007:** Spent entire season, including playoffs, on Chargers' practice squad.

COLLEGE: First-team All-Southern Conference choice as junior and senior...invited to play in Magnolia Gridiron Classic All-Star Game following senior season...contest pitted Division I-AA all-stars against select Division I-A players... Southern Conference Player of Month for September 2006...conference Offensive Player of Week following 210yard rushing effort against defending national champion Appalachian State Oct. 29, 2005...tacked on 187 yards and three scores to win award following week against Citadel, Nov. 5, 2005...rushed for school-record 1,233 yards as junior in '05 and won Scrappy Moore Award as team MVP, along with selection as offensive MVP...finished career at UTC with 2,437 yards and 18 touchdowns...first-team Junior College All-America and MVP of Mississippi Junior College North Division as sophomore at Northwest Community College in 2004...played at NCC from 2003-04...played at Tennessee-Chattanooga from 2005-06...first-team Junior College All-America in 2004...sociology major.

**PERSONAL:** Born in Charleston, Mississippi...standout preprunning back at Charleston High School.



DE **ANDRE COLEMAN**6-3, 287
Albany
1st NFL Season,
2nd with Chargers
Free Agent - '07
Burgard HS
Buffalo, N.Y.

**TRANSACTION HISTORY:** Signed two-year contract with Chargers as undrafted rookie, May 4, 2007...waived Sept. 1, 2007...signed to practice squad, Sept. 3, 2007...re-signed one-year contract with Chargers, Jan. 23, 2008.

**2007:** Spent entire season, including playoffs, on Chargers' practice squad.

**COLLEGE:** Earned first-team Mid-Major All-America honors as senior...two-time All-Northeast Conference choice as junior and senior...chosen to play in 2006 East Coast Bowl All-Star Game in Petersburg, Virginia...contest pits best seniors from NCAA Division I-AA, II, III and NAIA programs from across Mid-Atlantic region...voted team's top defensive lineman in 2005 and '06...NEC Defensive Player of Week after recording career-highs with 3.5 sacks, 7.5 tackles for loss and 10 total tackles in 2006 win over Robert Morris...

# **DRAFT PICKS, UNDRAFTED ROOKIES, FIRST-YEAR PLAYERS & ROSTERS**

finished career with 110 tackles, 14 sacks and 35 tackles for loss...played at Albany from 2003-06...majored in African studies.

**PERSONAL:** Born in Inglewood, California...first-team All-Western New York and second-team all-state as senior at Burgard High School in Buffalo, New York...received Jim Burt Award as team's top defensive lineman...also lettered in baseball and bowling...first cousin is New Orleans Saints wide receiver. David Patten.



DT LAMAR DIVENS
6-3, 333
Tennessee State
Rookie
Free Agent - '08
Lincoln County HS
Fayetteville, Tenn.

**TRANSACTION HISTORY:** Signed two-year contract with Chargers as undrafted rookie, May 2, 2008.

**COLLEGE:** Spent first two years of college career at Vanderbilt (2004-05) and transferred to Tennessee State for final two seasons (2006-07)...finished career with 72 tackles, including six for loss, and sack between both schools...interdisciplinary studies major.

**PERSONAL:** Born in Fayetteville, Tennessee...named Tennessee 5A Mr. Football Lineman as senior offensive and defensive tackle at Lincoln County High School in Fayetteville... first-team all-state by Associated Press and Tennessee Sportswriters Association...also named first-team All-Midstate by Nashville Tennessean...two-time all-region choice and co-winner of 2003 Region 3 5A Defensive Player of Year Award...also lettered in basketball.



G BRANDYN DOMBROWSKI 6-5, 323 San Diego State Rookie Free Agent - '08 Green Valley HS Henderson, Nev.

**TRANSACTION HISTORY:** Signed two-year contract with Chargers as undrafted rookie, May 2, 2008.

**COLLEGE:** Started all or part of four seasons for Aztecs at right and left guard...started 35 total games during career...redshirted in 2003...played at San Diego State from 2003-07...majored in criminal justice.

**PERSONAL:** Born in Buffalo, New York...began prep career at Chaparral High School in Las Vegas and spent senior season at Green Valley HS in Henderson, Nevada...named team's outstanding lineman following senior season...father, Ken, played college football at Cameron University in Oklahoma and in the Canadian Football League, and now works as corrections officer.



DE **KEITH GRENNAN**6-4, 298
Eastern Washington
1st NFL Season
2nd with Chargers
Free Agent - '07
Woodway HS
Edmonds, Wash.

**TRANSACTION HISTORY:** Signed two-year contract with Chargers as undrafted rookie, May 4, 2007...waived Sept. 1, 2007...signed to practice squad, Sept. 3, 2007...signed one-year contract with Chargers, Jan. 25, 2008.

**2007:** Spent entire regular season and playoffs on Chargers' practice squad.

**COLLEGE:** Honorable Mention All-Big Sky Conference choice as senior...named team's Defensive Player of Week and earned Hit of Week honors following two-sack game Oct. 7, 2006 vs. Montana...won team's Big Play of Week Award following Nov. 12, 2005 game vs. Montana State... team's Offensive Scout Player of Year and Scout Player of Week three times during 2004 season...redshirted in 2002 and played as tight end in 2003 at Central Washington University...played at Eastern Washington from 2004-06... graduated with degree in interdisciplinary studies.

**PERSONAL:** Born in Edmonds, Washington...all-league and all-area performer at Woodway High School in Edmonds.



DT KEITH JACKSON 6-0, 315 Arkansas 1st NFL Season, 2nd with Chargers Free Agent - '07 McClellan HS Little Rock, Ark.

**TRANSACTION HISTORY:** Selected by St. Louis Rams in seventh round of 2007 NFL Draft (248th overall), April 29, 2007...signed with Rams, July 9, 2007...waived Sept. 1, 2007...signed to St. Louis' practice squad, Sept. 3, 2007...waived Sept. 18, 2007...signed to Chargers' practice squad, Nov. 21, 2007...signed one-year contract with Chargers, Jan. 23, 2008.


**2007:** Spent Weeks 1-2 on Rams' practice squad...spent Weeks 8-16 and postseason on Chargers' practice squad.

**COLLEGE:** First-team All-Southeastern Conference by Associated Press and second-team by league's coaches as senior after career-high 79-tackle season...named Walter Camp Football Foundation National Defensive Player of Week after performance Oct. 7, 2006 vs. Auburn...earned SEC Defensive Lineman of Week honors and Arkansas' Crip Hall Award for outstanding performance by senior after returning interception 69 yards for touchdown in 63-7 win over Southeast Missouri, Oct. 14, 2006...second-team All-SEC choice as junior...finished college career with 191 tackles, seven sacks, two interceptions and four forced fumbles... played at Arkansas from 2003-06...majored in sociology and criminal justice.

Continued next page

# Keith Jackson, continued

**PERSONAL:** Born in Little Rock, Arkansas...highly decorated nose guard and fullback at McClellan High School in Little Rock...son of former six-time Pro Bowl tight end, Keith Jackson, Sr.



T TYLER LUELLEN 6-6, 302 Missouri Rookie Free Agent - '08 South Harrison HS Bethany, Mo.

**TRANSACTION HISTORY:** Signed two-year contract with Chargers as undrafted rookie, May 2, 2008.

**COLLEGE:** Finished career as second-team All-Big 12 selection on field and in classroom for earning GPA between 3.0 and 3.19...started final 40 games of Tigers' career at left tack-le...named first-team freshman all-conference by *Sporting News* in 2004...redshirted in 2003, twice earning scout team MVP honors for work in practice...played in 50 games with 42 total starts during career...played at Missouri from 2003-07...earned degree in hotel and restaurant management.

PERSONAL: Born in Bethany, Missouri...All-America, all-state, all-district and all-conference offense and defensive lineman at South Harrison High School in Bethany...was also threetime Missouri Class 2A discus champion...earned all-conference basketball honors as freshman and sophomore...member National Honor Society and seved on Student Council.



LB TERNA NANDE
6-0, 230
Miami (Ohio)
1st NFL Season,
2nd with Chargers
Free Agent - '07
Creston HS
Grand Raoids, Mich.

**TRANSACTION HISTORY:** Selected by Tennessee in fifth round of 2006 NFL Draft with 137th overall selection, April 30, 2006...signed with Titans, July 28, 2006...waived Sept. 2, 2006...signed to Titans' practice squad, Sept. 4, 2006...signed to Titans' active roster, Nov. 11, 2006...waived Nov. 18, 2006...re-signed to Tennessee's practice squad, Nov. 22, 2006...signed back to active roster, Dec. 23, 2006...waived by Titans, Sept. 1, 2007...signed to Indianapolis' practice squad, Oct. 3, 2007...waived Oct. 9, 2007...signed to Chargers' practice squad, Nov. 21, 2007...re-signed to one-year contract with Charqers, Jan. 23, 2008.

**2007:** Spent one week on Indianapolis' practice squad...joined Chargers and spent Weeks 8-16 and playoffs on team's practice squad. **2006:** Spent majority of season on Titans' practice squad, but signed to active roster for three games...saw action against Baltimore Nov. 12, recording special teams tackle...inactive for final two games of season at Buffalo Dec. 24 and against New England Dec. 31.

**COLLEGE:** First-team All-Mid-American Conference choice as junior after earning second-team honors as sophomore...had huge sophomore season, racking up 109 tackles, 5.5 sacks, 20 tackles for loss and four interceptions, including one return for

TD...finished career with 288 tackles, 38 tackles for loss, 11 sacks and four picks...played at Miami (Ohio) from 2002-05...graduated with degree in health studies.

PERSONAL: Born in Grand Rapids, Michigan...two-time All-America and first-team all-state at Creston High School in Grand Rapids...also played basketball and ran track, competing in sprints, relays and long jump...younger brother, Tersee, also played at Miami...parents, David and Veronica, were both born in Nigeria and entered United States on student visas...in 1989, Veronica returned to Nigeria with Terna, Tersee and older sister, Dooshima, due to death in family...Veronica and Dooshima, both born in Nigeria, were not allowed to board plane back to States due to visa complications and they have not been allowed back since...Terna and Tersee both returned to the States and have not seen their mother or sister in 19 years...Nande family has tried unsuccessfully to secure new visas, however efforts are still ongoing to bring them back to U.S....Terna's name means "God's gift" in Tiv, the Nande family's Nigerian tribe.



G-T TONY PAPE 6-6, 302 Michigan 1st NFL Season, 2nd with Chargers Free Agent - '07 Hinsdale South HS Darien, Ill.

**TRANSACTION HISTORY:** Selected by Miami in seventh round of 2004 NFL Draft with 221st overall choice...signed with Dolphins, July 30, 2004...waived, Sept. 5, 2004...resigned to Miami's practice squad, Sept. 7, 2004...re-signed with Dolphins, Jan. 6, 2005...placed on "Reserve-Did Not Report" list, July 25, 2005...reinstated by Dolphins, April 5, 2006...waived, Sept. 2, 2006...re-signed to Miami's practice squad, Oct. 11, 2006...waived from practice squad, Nov. 7, 2006...re-signed to practice squad, Nov. 27, 2006...signed one-year contract with Chargers, Feb. 12, 2007...waived Sept. 1, 2007...re-signed to Chargers' practice squad, Sept. 3, 2007...signed one-year deal with Chargers, Jan. 25, 2008.

2007: Spent entire regular season and playoffs on Chargers' practice squad...started all 10 games at left tackle for Amsterdam Admirals of NFL Europa in Spring 2007. 2006: Spent Weeks 6-8 & 12-16 on Miami Dolphins' practice squad. 2005: First-team All-NFL Europe selection after starting all 10 games, plus World Bowl for Berlin Thunder. 2004: Spent entire season on Miami's practice squad

**COLLEGE:** Second-team All-America by Associated Press and Sports Illustrated as senior...first-team All-Big Ten as junior and senior...honorable mention all-conference as sophomore...winner of school's Hugh H. Rader Award as top offensive lineman following junior and senior seasons...three-year starter and four-year letterman for Wolverines...finished career with 31 consecutive starts..redshirted as freshman in 1999...played at Michigan from 1999-03...earned degree in general studies.

**PERSONAL:** Born in Chicago, Illinois...Dean's List student at Hinsdale South High School in Darien, Ill...first-team All-America tackle by *USA Today, Parade, PrepStar* and *Prep Football Report*...also lettered in wrestling and track and field for discus and shot put... enjoys fishing.

# **DRAFT PICKS, UNDRAFTED ROOKIES, FIRST-YEAR PLAYERS & ROSTERS**



WR BILLY PITTMAN
6-0, 195
Texas
Rookie
Free Agent - '08
Yoe HS
Cameron, Tex.

**TRANSACTION HISTORY:** Signed two-year contract with Chargers as undrafted rookie. May 2, 2008.

**COLLEGE:** Two-time honorable mention All-Big 12 choice (2005-06)...twice selected to UT's Athletics Director's Honor Roll...finished career with 80 catches for 1,283 yards and nine touchdowns...during Texas' national championship run in 2005, led Longhorns with 750 yards receiving, while catching 34 passes and five touchdowns...during '05 campaign, had over 100 yards receiving in wins against No. 4 Ohio State, Oklahoma and No. 10 Texas Tech, including career-high 138 yards and two touchdowns in 52-17 win over Red Raiders...finished career with 80 catches for 1,283 yards and nine touchdowns...redshirted in 2003...played at Texas from 2003-07...majored in youth and community studies.

**PERSONAL:** Born in Cameron, Texas...four-year starter accounted for 7,090 yards and 66 touchdowns during career at Yoe High School in Cameron...two-time District MVP, all-state and three-time all-district pick...played basketball and ran sprints for track and field team.



G ERIK ROBERTSON 6-2, 310 California 1st NFL Season, 2nd with Chargers Free Agent - '08 Apple Valley HS Apple Valley, Calif.

**TRANSACTION HISTORY:** Signed two-year contract with Chargers as undrafted rookie, May 4, 2007...placed on "Reserve-Injured" list Aug. 28, 2007...waived from "Reserve-Injured," Sept. 2, 2007...re-signed one-year deal with Chargers, Jan. 9, 2008.

COLLEGE: Selected to play in Texas vs. Nation All-Star Game in El Paso, Texas in February 2007...honorable mention All-Pac-10 and team's Most Valuable Offensive Lineman as senior...honorable mention Academic All-Pac-10 selection as junior and senior...redshirted 2002...played at Cal-Berkeley from 2002-06...graduated with degree in Scandinavian studies.

**PERSONAL:** Born in Apple Valley, California...all-region, all-county and all-league offensive and defensive lineman at Apple Valley High School...all-league and CIF qualifier in wrestling and shot put...bass player since high school and has played in several bands...brother, John, also plays guitar and jams with Eric...has more than 20 tattoos on his body, including tribute to brother, Shane Cardwell, who died of cancer in 2005...other tattoos are mythological images from Scandinavian studies.



TE JOHN TERESHINSKI 6-3, 245 Wake Forest Rookie Free Agent - '08 Athens Academy Athens, Ga

**TRANSACTION HISTORY:** Signed two-year contract with Chargers as undrafted rookie. May 2, 2008.

**COLLEGE:** Finished career at Wake Forest with 60 catches for 702 yards and four scores...redshirted in 2003...played at Wake Forest from 2003-07...graduated with degree in communications.

PERSONAL: Born in Athens, Georgia...helped Athens Academy to quarterfinals of Georgia High School Playoffs in back-to-back seasons for first time in school history...all-state selection...earned Athens Northeast Georgia Prep of Week honors Dec. 4, 2002 after catching 31-yard touchdown pass, blocking two punts, recording two sacks and forcing fumble in game...also all-region basketball player...brother, Joe, played quarterback at University of Georgia from 2003-06...grandfather, Joseph Tereshinski, Sr., played football at Georgia and later played and coached for Washington Redskins...father, Joseph, Jr., played for Georgia too and was starting center on 1976 SEC Championship team and now works at school as strength and conditioning coach and video coordinator.



WR MARCO THOMAS 5-11, 190 Western Illinois 1st NFL Season, 1st with Chargers Free Agent - '08 Bogan HS Chicago. III.

TRANSACTION HISTORY: Signed with New York Giants as undrafted rookie, May 7, 2007...waived Aug. 23, 2007...signed to Giants' practice squad, Sept. 8, 2007...waived Sept. 10, 2007...re-signed to practice squad, Sept. 15, 2007...waived Sept. 17, 2007...re-signed to practice squad, Sept. 22, 2007...waived Sept. 25, 2007...waived Sept. 26, 2007...waived Sept. 27, 2007...waived Sept. 28, 2007...waived Sept. 29, 2007...waived by Raiders, Dec. 4, 2007...signed to New York Jets' practice squad, Dec. 12, 2007...re-signed with Jets, Dec. 31, 2007...waived April 25, 2008...signed one-year contract with Chargers, May 12, 2008.

**2007:** Spent time on practice squads with New York Giants, Oakland Raiders and New York Jets.

COLLEGE: First-team All-Gateway Conference choice as senior after garnering honorable mention honors as junior...also earned third-team all-region honors from Football Gazette as senior in 2006...left campus as school's fourth all-time leading receiver with 109 catches and 1,691 yards...scored 11 touchdowns...caught school-record 98-yard touchdown pass against Illinois State, Oct. 29, 2005...redshirted in 2003...played at Western Illinois from 2003-07...earned degree in law enforcement and justice administration.

Continued next page



#### Marco Thomas, continued

**PERSONAL:** Born in Chicago, Illinois...team MVP and all-star quarterback at Bogan High School in Chicago...also excelled in basketball and track...city champion in 100 meters and runner-up in 200 meters... honor roll student.



FB MIKE TOLBERT 5-9, 243 Coastal Carolina Rookie Free Agent - '08 Douglas County HS Douglasville, Ga.

**TRANSACTION HISTORY:** Signed two-year contract with Chargers as undrafted rookie, May 2, 2008.

**COLLEGE:** Second-team Football College Subdivision (FCS) All-America by Sports Network and first-team All-Big South Conference choice following senior season...Big South Offensive Player of Week after rushing for school-record 244 yards and two touchdowns on 13 carries (18.8 avg) in 42-35 win over VMI, Oct. 27, 2007...effort against VMI included school and conference record 86-yard TD run late in fourth quarter that broke 35-35 tie and gave Coastal win...finished game one yard shy of conference single-game rushing record...Big South Freshman of Week after 107-yard, one-touchdown performance against Liberty, Oct. 23, 2004...finished career with 1,670 yards and 21 touchdowns...played at Coastal Carolina from 2004-07...majored in sports management.

**PERSONAL:** Born in Carrollton, Georgia...four-year letterwinner and three-year starter as linebacker and fullback at Douglas County High School in Douglasville, Georgia...earned All-America and all-state recognition...awarded Howard Thompson Trophy, given to county's top senior by school system...Douglas County Sentinel Athlete of Week five times during prep career...County Defensive Player of Year as junior and senior, becoming first player to win back-to-back awards...lettered in basketball as well...earned numerous academic awards, including Who's Who in USA High School Sports, National Scholar and Presidential Scholar.



P-K BILLY VINNEDGE 6-1, 202 Wyoming Rookie Free Agent - '08 Arroyo Grande HS Arroyo Grande, Calif.

**TRANSACTION HISTORY:** Signed two-year contract with Chargers as undrafted rookie. May 2, 2008.

COLLEGE: Honorable mention All-Mountain West Conference as senior...MWC Special Teams Player of Week after Sept. 1, 2007 performance against Virginia in which hit field goals of 48, 40 and 39 yards, while averaging 49.7 yards on three punts to fuel 23-3 win...co-Special Teams Player of Week after 29-24 win over UNLV on Oct. 27, 2007...made three field goals against Rebels with long of 44 yards and placed all five punts inside 20-yard line...punted two seasons at Wyoming (2006-07), hitting 129 punts for 5,535 yards (42.9 avg) with long of 65 yards...handled placekicking duties as senior, hitting 13 of 18 field goals with long of 57 yards, while converting 22 of 24 PATs...earned Academic All-MWC honors his junior year in Laramie...started college at Cal Poly-San Luis Obispo in 2003 but did not play for Mustangs... transferred to Allan Hancock Junior College in Santa Maria, California and played 2004-05 seasons...two-time All-Western State Conference North Division punter at Hancock JC... honorable mention All-America as sophomore, as well as academic all-conference choice...communications major.

PERSONAL: Born in Visalia, California...earned 10 varsity letters in football, baseball and soccer at Arroyo Grande High School in Arroyo Grande, Calif....California State Kicker of Year as senior in 2002 after averaging 48.0 yards per punt, third-highest average in CA high school history...All-CIF and All-Los Angeles Times kicker hit field goals from 52 and 54 yards during senior season...first-team All-CIF, all-county and all-conference in baseball and first-team all-league as goalie for soccer team.



# **2008 ALPHABETICAL ROSTER**

(ages as of July 1, 2008)

	Name	Pos.		Wt.	_		College	High School	Hometown
49	Applewhite, Antwan	LB	6-3	246	22	1	San Diego State	Narbonne	Los Angeles, Calif.
48	Bakhtiari, Eric	LB	6-3	285	23	R	San Diego	Burlingame	Burlingame, Calif.
12	Banks, Gary	WR	6-0	193	26	R	Troy	Southern Choctaw	Melvin, Ala.
36	Battle, Tra	S	5-11	173	23	1	Georgia	Mary Persons	Forsyth, Ga.
37	Bell, Josh	CB	5-11	177	23	R	Baylor	Skyline	Dallas, Tex.
47	Betschart, Wade	HB	6-2	248	22	R	Wyoming	Torrington	Torrington, Wyo.
97	Bingham, Ryon	DT	6-3	303	27	4	Nebraska	Alta	Sandy, Utah
50	Binn, David	LS	6-3	223	36	15	California	San Mateo	San Mateo, Calif.
38	Bonner, Brian	S	5-11	200	24	R	Texas Christian	A.C. Jones	Beeville, Tex.
8	Bramlet, Casey	QB	6-4	220	27	2	Wyoming	Wheatland	Wheatland, Wyo.
44	Brisbane, Jason+	ĹB	6-2	234	25	R	Kingston (London)	Gunnersbury	London, England
30	Buckley, Eldra	RB	5-9	207	23	1	Tennessee-Chattanooga	Charleston	Charleston, Miss.
20	Cason, Antoine	CB	6-0	190	21	R	Arizona	Los Alamitos	Long Beach, Calif.
93	Castillo, Luis	DE	6-3	290	24	4	Northwestern	Garfield	Garfield, N.J.
74	Cesaire, Jacques	DE	6-2	295	27	6	So. Connecticut St.	Gardner	Gardner, Mass.
89	Chambers, Chris	WR	5-11	210	29	8	Wisconsin	Bedford	Bedford, Ohio
87	Chandler, Scott	TE	6-7	265	22	2	lowa	Southlake Carroll	Southlake, Tex.
75	Clark, Corey	Τ	6-5	305	24	R	Texas A&M	Smithson Valley	Spring Branch, Tex.
66	Clary, Jeromey	Т	6-6	306	24	2	Kansas State	Mansfield	Mansfield, Tex.
78	Coleman, Andre	DE	6-3	287	23	1	Albany	Burgard	Buffalo, N.Y.
54	Cooper, Stephen	LB	6-1	235	29	6	Maine	Wareham	Wareham, Mass.
31	Cromartie, Antonio		6-2		24	3	Florida State	Lincoln	Tallahassee, Fla.
84	Davis, Buster	WR	6-1	202	22	2	Louisiana State	Walker	New Orleans, La.
68	Dielman, Kris	G	6-4	310	27	6	Indiana	Troy	Troy, Ohio
71	Divens, Lamar	DT	6-3	333	22	R	Tennessee State	Lincoln County	Fayetteville, Tenn.
51	Dobbins, Tim	LB	6-1	246	25	3	Iowa State	Glencliff	Nashville, Tenn.
69	Dombrowski, Brandy		6-5	323	23	Ř	San Diego State	Green Valley	Henderson, Nev.
80	Floyd, Malcom		6-5	225	26	3	Wyoming	River City	Sacramento, Calif.
85	Gates, Antonio		6-4	260	28	6	Kent State	Central	Detroit, Mich.
79	Goff, Mike		6-5	311	32	11	lowa	LaSalle-Peru Towns	
24	Gordon, Cletis	CB	6-1	197	25	3	Jackson State	Amite	Amite City, La.
28	Gregory, Steve	CB-S			25	3	Syracuse	Curtis	Staten Island, N.Y.
96	Grennan, Keith		6-4		24	1	Eastern Washington	Woodway	Edmonds, Wash.
61	Hardwick, Nick	C	6-4	295	26	5	Purdue	Lawrence North	Indianapolis, Ind.
92	Harris, Margues	LB	6-1	231	26	4	Southern Utah	Grand Junction Gr	
42	Hart, Clinton	SS	6-0	205	30	6	Central Florida CC	South Sumter	Bushnell, Fla.
22	Hester, Jacob	RB-FB	5-11	225	23	R	Louisiana State	Evangel Christian	Shreveport, La.
90	Jackson, Keith	DT	6-0	315	22	1	Arkansas	McClellan	Little Rock, Ark.
83	Jackson, Vincent	WR	6-5	241	25	4	Northern Colorado	Widefield Colo	orado Springs, Colo.
23	Jammer, Quentin	CB	6-0	204	29	7	Texas	Angleton	Angleton, Tex.
82	Jones, Mark	WR-PR	5-9	185	27	5	Tennessee	Strath Haven	Wallingford, Pa.
10	Kaeding, Nate	K	6-0	187	26	5	lowa	West	lowa Čity, lowa
60	Luellen, Tyler	T	6-6	302	23	R	Missouri	South Harrison	Bethany, Mo.
86	Manumaleuna, Brand	don TE	6-2	288	28	8	Arizona	Narbonne	Torrance, Calif.
91	McKinney, Brandon	DT	6-2	324	24	3	Michigan State	Chaminade-Julienne	e Dayton, Ohio
73	McNeill, Marcus	T	6-7	336	24	3	Auburn	Cedar Grove	Ellenwood, Ga.
56	Merriman, Shawne	LB	6-4	272	24	4	Maryland	Douglass Up	pper Marlboro, Md.
63	Mruczkowski, Scott	C-G	6-5	318	26	4	Bowling Green	Benedictine Gar	field Heights, Ohio
11	Naanee, Legedu	WR	6-2	226	24	2	Boise State	Franklin	Portland, Ore.
45	Nande, Terna	LB	6-0	230	25	1	Miami (Ohio)	Creston C	Grand Rapids, Mich.
62	Newberry, Jeremy	C	6-5	315	32	11	California	Antioch	Antioch, Calif.
27	Oliver, Paul		5-10		24	2	Georgia	Harrison	Kennesaw, Ga.
99	Olshansky, Igor	DE	6-6	309	26	5	Oregon		San Francisco, Calif.
81	Osgood, Kassim		6-5	220	28	6	San Diego State	North Salinas	Salinas, Calif.
77	Pape, Tony		6-6	302	26	1	Michigan	Hinsdale South	Darien, III.
95	Phillips, Shaun		6-3	262	27	5	Purdue	Willingboro	Willingboro, N.J.
34	Pinnock, Andrew	FB	5-10	250	28	6	South Carolina	Bloomfield	Bloomfield, Conn.
15	Pittman, Billy	WR	6-0	195	23	R	Texas	Yoe	Cameron, Tex.

Continued next page



# Rosters, continued


No.	Name	Pos.	H+	Wt.	۸πο	Evn	College	High School	Hometown
57	Polk, Carlos	I B	6-2	262	3]	8	Nebraska	Guilford	Rockford, III.
17	Rivers, Philip	QB	6-5		26	5	North Carolina State	Athens	Athens, Ala.
64	Robertson, Erik	G		310	23	ī	California	Apple Valley	Apple Valley, Calif.
5	Scifres, Mike	P		236	27	6	Western Illinois	Destrehan	Destrehan, La.
70	Shelton, L.J.	Т.		345	32	10	Eastern Michigan	Rochester	Rochester, Mich.
59	Siler, Brandon	LB	6-2	239	22	2	Florida	Evans	Orlando, Fla.
58	Smith. Derek	LB	6-2	240	33	12	Arizona State		American Fork. Utah
43	Sproles, Darren	RB-KR		181	25	4	Kansas State	Olathe North	Olathe, Kan.
46	Tereshinski, John	TE	6-3	245	23	R	Wake Forest	Athens Academy	Athens, Ga.
3	Thomas, Marco	WR	5-11	190	24	1	Western Illinois	Bogan	Chicago, III.
25	Thomas, Marcus	RB	6-0	215	24	R	Texas-El Paso	Tolleson	Phoenix, Ariz.
35	Tolbert, Mike	FB	5-9	243	22	R	Coastal Carolina	Douglas County	Douglasville, Ga.
21	Tomlinson, LaDainian	RB	5-10	221	29	8	Texas Christian	University	Waco, Tex.
29	Tribble, DeJuan	CB	5-9	190	23	R	Boston College	North College Hill	Cincinnati, Ohio
94	Tucker, Jyles	LB	6-3	258	24	2	Wake Forest	Morristown Beard	Dover, N.J.
2	Vinnedge, Billy	P-K	6-1	202	23	R	Wyoming	Arroyo Grande A	Arroyo Grande, Calif.
7	Volek, Billy	QB	6-2	214	32	9	Fresno State	Clovis West	Fresno, Calif.
53	Waters, Anthony	LB	6-3	238	23	2	Clemson	Lake View	Lake View, S.C.
32	Weddle, Eric	S	5-11	200	23	2	Utah	Alta Loma	Alta Loma, Calif.
6	Whitehurst, Charlie	QB	6-4	227	25	3	Clemson	Chattahoochee	Alpharetta, Ga.
57	Wilhelm, Matt	LB	6-4	245	27	6	Ohio State	Elyria Catholic	Lorain, Ohio
76	Williams, Jamal	DT	6-3	348	32	11	Oklahoma State	Arch Bishop Carroll	Washington, D.C.
65	Withrow, Cory	C-G	6-2	287	33	9	Washington State	Mead	Spokane, Wash.

<sup>+ -</sup> International Practice Squad Player

# 2008 NUMERICAL ROSTER

No.	Name	Pos.	No.	Name	Pos.	No.	Name	Pos.
2	Billy Vinnedge	P-K	38	Brian Bonner	S	70	L.J. Shelton	T
3	Marco Thomas	WR	42	Clinton Hart	SS	71	Lamar Divens	DT
5	Mike Scifres	Р	43	Darren Sproles	RB-KR	73	Marcus McNeill	T
6	Charlie Whitehurst	QB	44	Jason Brisbane+	LB	74	Jacques Cesaire	DE
7	Billy Volek	QB	45	Terna Nande	LB	75	Corey Clark	T
8	Casey Bramlet	QB	46	John Tereshinski	TE	76	Jamal Williams	DT
10	Nate Kaeding	K	47	Wade Betschart	HB	77	Tony Pape	G-T
11	Legedu Naanee	WR	48	Eric Bakhtiari	LB	78	Andre Coleman	DE
12	Gary Banks	WR	49	Antwan Applewhite	LB	79	Mike Goff	G
15	Billy Pittman	WR	50	David Binn	LS	80	Malcom Floyd	WR
17	Philip Rivers	QB	51	Tim Dobbins	LB	81	Kassim Osgood	WR
20	Antoine Cason	ĊB	52	Carlos Polk	LB	82	Mark Jones	WR-PR
21	LaDainian Tomlinson	RB	53	Anthony Waters	LB	83	Vincent Jackson	WR
22	Jacob Hester	RB-FB	54	Stephen Cooper	LB	84	Buster Davis	WR
23	Quentin Jammer	CB	56	Shawne Merriman	LB	85	Antonio Gates	TE
24	Cletis Gordon	CB	57	Matt Wilhelm	LB	86	Brandon Manumale	euna TE
25	Marcus Thomas	RB	58	Derek Smith	LB	87	Scott Chandler	TE
27	Paul Oliver	CB	59	Brandon Siler	LB	89	Chris Chambers	WR
28	Steve Gregory	CB-S	60	Tyler Luellen	T	90	Keith Jackson	DT
29	DeJuan Tribble	CB	61	Nick Hardwick	C	91	Brandon McKinney	DT
30	Eldra Buckley	RB	62	Jeremy Newberry	C	92	Marques Harris	LB
31	Antonio Cromartie	CB	63	Scott Mruczkowski	C-G	93	Luis Castillo	DE
32	Eric Weddle	S	64	Erik Robertson	G	94	Jyles Tucker	LB
34	Andrew Pinnock	FB	65	Cory Withrow	C-G	95	Śhaun Phillips	LB
35	Mike Tolbert	FB	66	Jeromey Clary	Т	96	Keith Grennan	DE
36	Tra Battle	S	68	Kris Dielman	G	97	Ryon Bingham	DT
37	Josh Bell	CB	69	Brandyn Dombrowsk	i G	99	lgor Olshansky	DE

<sup>+ -</sup> International Practice Squad Player.





# **2007 IN REVIEW**

The Chargers capped one of the most memorable seasons in team history as Philip Rivers' offensive leadership sparked an eight-game winning streak, an 11-5 mark in the regular season and the team's first two playoff wins since 1995 in route to an appearance in the 2007 AFC Championship Game.



# 2007 NFL FINAL STANDINGS

#### AMERICAN FOOTBALL CONFERENCE

WEST San Diego * Denver Kansas City Oakland	W 11 7 4 4	<b>L</b> 5 9 12 12	<b>T</b> 0 0 0 0 0	Pct. .688 .438 .250 .250	<b>PF</b> 412 320 226 283	PA 284 409 335 398	<b>Home</b> 7-1 5-3 2-6 2-6	<b>Away</b> 4-4 2-6 2-6 2-6	9-3 6-6 3-9 4-8	NFC 2-2 1-3 1-3 0-4	<b>Div.</b> 5-1 3-3 2-4 2-4
SOUTH Indianapolis * Jacksonville # Tennessee # Houston	13 11 10 8	<b>L</b> 3 5 6 8	<b>T</b> 0 0 0 0 0	Pct813 .688 .625 .500	<b>PF</b> 450 411 301 379	<b>PA</b> 262 304 297 384	Home 6-2 6-2 5-3 6-2	<b>Away</b> 7-1 5-3 5-3 2-6	<b>AFC</b> 9-3 8-4 7-5 5-7	<b>NFC</b> 4-0 3-1 3-1 3-1	<b>Div.</b> 5-1 2-4 4-2 1-5
NORTH	w	L	Т	Pct.	PF	PA	Home	Away	AFC	NFC	Div.
Pittsburgh * Cleveland Cincinnati Baltimore	10 10 7 5	6 6 9 11	0 0 0 0	.625 .625 .438 .313	393 402 380 275	269 382 385 384	7-1 7-1 5-3 4-4	3-5 3-5 2-6 1-7	7-5 7-5 6-6 2-10	3-1 3-1 1-3 3-1	5-1 3-3 3-3 1-5

#### NATIONAL FOOTBALL CONFERENCE

WEST Seattle * Arizona San Francisco St. Louis	<b>W</b> 10 8 5 3	6 8 11 13	<b>T</b> 0 0 0 0	Pct. .625 .500 .313 .188	<b>PF</b> 393 404 219 263	PA 291 399 364 438	Home 7-1 6-2 3-5 1-7	Away 3-5 2-6 2-6 2-6	<b>AFC</b> 8-4 5-7 4-8 3-9	NFC 2-2 3-1 1-3 0-4	<b>Div.</b> 5-1 3-3 1-5
SOUTH Tampa Bay * Carolina New Orleans Atlanta	<b>W</b> 9 7 7 4	<b>L</b> 7 9 9	<b>T</b> 0 0 0 0 0	Pct. .563 .438 .438 .250	<b>PF</b> 334 267 379 259	<b>PA</b> 270 347 388 414	Home 6-2 2-6 3-5 3-5	Away 3-5 5-3 4-4 1-7	<b>AFC</b> 8-4 7-5 6-6 3-9	NFC 1-3 0-4 1-3 1-3	<b>Div.</b> 5-1 3-3 3-3 1-5
NORTH Green Bay * Minnesota Detroit Chicago	<b>W</b> 13 8 7 7	<b>L</b> 3 8 9	<b>T</b> 0 0 0 0	Pct. .813 .500 .438 .438	<b>PF</b> 435 365 346 334	PA 291 311 444 348	Home 7-1 5-3 5-3 4-4	Away 6-2 3-5 2-6 3-5	9-3 6-6 4-8 4-8	<b>NFC</b> 4-0 2-2 3-1 3-1	<b>Div.</b> 4-2 3-3 3-3 2-4
EAST Dallas * New York # Washington # Philadelphia	<b>W</b> 13 10 9 8	<b>L</b> 3 6 7 8	<b>T</b> 0 0 0 0	Pct813 .625 .563 .500	<b>PF</b> 455 373 334 336	PA 325 351 310 300	Home 6-2 3-5 5-3 3-5	<b>Away</b> 7-1 7-1 4-4 5-3	<b>AFC</b> 10-2 7-5 7-5 5-7	NFC 3-1 3-1 2-2 3-1	<b>Div.</b> 4-2 3-3 2-4

<sup>\*</sup> Division Champion

#### NATIONAL FOOTBALL LEAGUE POSTSEASON

#### **AFC Wild Card Round**

Jacksonville 31, PITTSBURGH 29 CHARGERS 17, Tennessee 6

#### **AFC Divisional Playoffs**

NEW ENGLAND 31, Jacksonville 20 Chargers 28, INDIANAPOLIS 24

#### **AFC Championship Game**

NEW ENGLAND 21, Chargers 12

# Super Bowl XLII, University of Phoenix Stadium, Glendale, Arizona (February 3, 2008)

New York Giants 17, NEW ENGLAND 14

Home team in CAPS

#### NFC Wild Card Round

SEATTLE 35, Washington 14 New York Giants 24, TAMPA BAY 14

#### NFC Divisional Playoffs

GREEN BAY 42, Seattle 20 New York Giants 21, DALLAS 17

#### NFC Championship Game

New York Giants 23, GREEN BAY 20 (OT)

#### Pro Bowl, Aloha Stadium

**Honolulu, Hawaii** (February 10, 2008) NFC 42, AFC 30

<sup>#</sup> Wild Card team



# 2007 REGULAR SEASON STATISTICS

† Local Television Blackout Lifted

(11-5 Overall				lorv Tu	ner				
Date W					onent			Att.	
09/09 W 09/16 L 09/23 L 09/30 L 10/07 W	/ 1: 1: 2:	4-3 4-38 4-31 5-30 1-3		Chica @ Ne @ Gr	igo † ew Englan een Bay as City †	d		57,837 58,756 70,733 55,175 76,879	
10/14 W 10/28 W	1 2	8-14 5-10 7-35 3-21 7-24		Oakla Hous @ Mi	and † ston † nnesota	(	57,523 50,439 53,043		
11/04 L 11/11 W 11/18 L 11/25 W 12/02 W 12/09 W	1 3. 1 2. 1 2	2-14 4-10 3-17 (	OT)	@ Ja Baltir @ Ka @ Te	napolis † cksonville nore † nsas City nnessee		57,726 56,732 53,337 74,874 59,143		
12/16 W 12/24 W 12/30 W <b>AFC Wild Car</b>	/ 31	1-14 3-3 )-17		Detro Denv @ Oa			6	56,505 55,477 51,706	
01/06 W	/ 1	7-6		Tenn	essee †		(	55,640	
AFC Division	/ 2	3-24		@ Inc	dianapolis			56,950	
AFC Champio	nship G	<b>ame</b> 2-21		@ Ne	w Englan	d	(	58,756	
Team Statisti	cs				Charge	rs	Орро	onents	
TOTAL FIRST I Rushing	DOWNS				27 10	)4		297 89	
Passing Penalty					15	.6		185 23	
3rd Dov	n: Made	/Att			84/21	.4	8	3/211	
3rd Dov 4th Dov	vn Pct. vn: Made	/Att			6/1	.0		.393 9/26	
4th Dov TIME OF POSS	SESSION	ı			.60 29:5	00		.346 30:10	
TOTAL NET YA	ARDS				504	+4		5124 320.3	
Avg. Per Total Pla	Game				315.3 980				
Avg. Per NET YARDS RI	Play				980 101 5.1 5. 2039 171				
Ava. Per	Game				127		107.0		
Total Ru NET YARDS PA	shes ASSING			485 41 3005 341					
Avg. Per	Game Yards Lo	ct			187		,	213.3	
Gross Ya Att./Cor	ards npletion	S .			24/17 317 471/28	55	3684 5/338 60.9		
Complet Had Inte	ercepted				1	.6		30	
PUNTS/AVERA NET PUNTING	AGE i AVG.				82/45 82/39 94/76	.5 .6	6 6	9/42.9 9/37.4 86/665	
PENALTIES/YA FUMBLES/BA TOUCHDOWN	LL LOST				1//	/8 •9		27/18	
Rushing	N.S				1	.9		11	
Passing Returns					4	22 8		20 4	
Score by Quart Chargers Opponents	ers		Q1 119 47	<b>Q2</b> 116 84	<b>Q3</b> <b>93</b> 69	<b>Q4</b> <b>78</b> 84	<b>OT 6</b> 0	PTS. 412 284	
Scoring Kaeding	TD O	RU 0	<b>PA</b>	RT O	<b>PAT</b> 46/46	FG 24/27	<b>S</b> 0	PTS. 118	
Tomlinson	18 9	15	3	0	0/0	24/27 0/0 0/0	0	108 54	
Gates Chambers	4	0	4	0	0/0	0/0	0	24	
Sproles Cromartie	4	2	0	2	0/0 0/0	0/0 0/0	0	24 18	
V. Jackson	3	0	3	0	0/0	0/0	0	18	
Davis Manumaleuna		0	1	0	0/0	0/0 0/0	0	6 6	
Neal Phillips	1	0	1	0	0/0 0/0	0/0 0/0	0	6 6	
Rivers	1	1	0	0	0/0	0/0	0	6	
Siler Tucker	1	0	0	1	0/0	0/0	0	6 6	
Turner Chargers	1 <b>49</b>	1 19	22	0 <b>8</b>	0/0 <b>46/46</b>	0/0 <b>24/27</b>	0	412	
Opponents	35	11	20	4	33/33	13/19	0	284	
2-Pt. Convers	ions: Cl	argei	rs 0-2.	Oppone	ents 1-2				

Sacks: Merriman 12.5, Phillips 8.5, Olshansky 3.5, Tucker 3.5, Castillo 2.5, Cesaire 2.5, Cooper 2, Bingham 1.5, Harris 1.5, Hart 1, Polk 1, Weddle 1, Wilhelm 1, Chargers 42, Opponents 24

Fumbles/Lost: Rivers 11/6, Chambers 1/0, Davis 1/0, Neal 1/0, Sproles 1/0, Turner 1/1, Volek 1/1

Rushing Tomlinson Turner Sproles Rivers Neal Chambers Davis Pinnock Volek Chargers Opponents		No. 315 71 37 29 13 2 3 4 11 485 416	Yds. 1474 316 164 33 32 17 9 1 -7 2039 1712	<b>Avg.</b> 4.7 4.5 4.4 1.1 2.5 8.5 3.0 0.36 <b>4.2</b>	Long 49 74t 34 10 10 9 6 5 0	TD 15 1 2 1 0 0 0 0 0 19
Receiving Gates Chambers Chambers Tomlinson V. Jackson Davis Manumaleuna Sproles Naanee Neal Floyd Turner Osgood Pinnock Chargers Opponents		No. 75 35 60 41 20 10 10 8 8 7 7 4 2 1 281 338	Yds. 984 555 475 623 188 86 31 69 23 97 16 23 5 3175 3684	Avg. 13.1 15.9 7.9 15.2 9.4 8.6 3.1 8.6 2.9 13.9 4.0 11.5 5.0 <b>11.3</b>	49t 444 36 45 18 40 14 22 9 25 12 15 5 <b>49t</b>	7D 9 4 3 3 3 1 1 0 0 0 0 0 0 0 0 0 0 0 0 0 0 0
Interceptions Cromartie Hart McCree Wilhelm Phillips Cooper Florence Jammer Olshansky Weddle Chargers Opponents		No. 10 5 3 3 2 2 2 1 1 30 16	Yds. 144 73 20 11 36 23 4 0 0 0 0 <b>311</b> 283	Avg. 14.4 14.6 6.7 3.7 18.0 11.5 2.0 0.0 0.0 0.0 10.4 17.7	Tot 22 19 7 18t 18 4 0 0 0 70t 66t	TD 0 0 0 0 1 0 0 0 0 0 0 0 0 0 0 0 0 0 0
Punting Scifres Chargers Opponents	No. 81 <b>82</b> 69	Yds. 3735 <b>3735</b> 2961	<b>Avg.</b> 46.1 <b>45.5</b> 42.9	Net TE 39.6 9 39.6 9 37.4 9	9 36 7 9 <b>36 7</b>	g. E '0 1 '0 1
Punt Returns Sproles Davis Osgood Chargers Opponents		<b>Ret.</b> 24 6 2 <b>32</b> 29	FC 2 6 0 <b>8</b> 19	229 52 0 <b>281</b>	Avg. Lg. 9.5 45t 8.7 24 0.0 0 8.8 45t 10.7 54	1 0 0 1
Kickoff Return Sproles Turner Cromartie Manumaleuna Neal Chargers Opponents	is	Ret. 37 6 3 1 1 48 75	Yds. 1008 139 67 6 4 <b>1224</b> 1566	Avg. 27.2 23.2 22.3 6.0 4.0 <b>25.5</b> 20.9	89t 28 26 6 4 <b>89t</b> 62	10 0 0 0 0 1
Field Goals Kaeding Chargers Opponents		0/0 11 <b>0/0 1</b> 1	<b>0-29</b> 1/11 1 <b>/11</b> 5/8	<b>30-39</b> 5/6 <b>5/6</b> 2/2	<b>40-49 50</b> 7/8 1/ <b>7/8</b> 1/ 4/7 1/	2 <b>2</b>

Kaeding: (33B) () (44G) (24G,51G,38G) (26G,45G) (50N) () (36G) (33G) (23G) (27G,46G,41G,41G) (25G, 45N) (20G) (22G,22G,45G) (40G,23G,29G) (36G,31G, 24G)

Defensive Tackles (solo-ast-total-pd-ff-fr-tfl): Cooper 89-90-179-6-2-2-3, Wilhelm 78-66-144-4-0-0-4, Hart 77-32-109-90-1-4, Merriman 63-33-96 5-12-9; Pfillips 62-25-879-3-0-2, McCree 51-24-75-6-11-0. Olchansty, 32-37-69-3-3-0-2, Jammer 56-10-66-10-0-1-1, Florence 54-12-66-10-0-1-3, Bingham 32-26-58-00-0-2, Williams 34-19-53-2-1-1-3, Cesaite 25-25-50-31-0-0, Weddel 4-17-48-6-0-0-3, Cornardia 33-8-4-18-0-10, Castillo 21-18-39-1-0-0-2, McKinney 15-20-35-1-0-0-1, Polk 14-11-25-1-1-0-0, Harris 8-11-19-0-1-0, Dolbbins 9-7-161-0-0-0, Gordon 4-48-1-0-0-0, Tucker 5-2-7-0-2-1-0, Siler 2-4-6-0-0-0-1, Gregory 2-0-2-1-0-0-0

Special Teams Tackles (solo-ast-total): Siler 18-3-21, Osgood 12-2-14, Dobbins 11-1-12, Polk 11-1-12, Gregory 8-1-9, Gordon 6-2-8, Harris 6-2-8, Cromartie 6-1-7, Tucker 6-0-6, Weddle 6-0-6, Hart 3-0-3, Pinnock 2-1-3, Turner 2-1-3, McCree 2-0-2, Kaeding 1-0-1, Raymer 1-0-1, Naanee 0-1-1

Passing	Att.	Comp.	Yds.	Comp.%	Yds./Att.	TD	TD%	Int.	Int.%	Long	Sack/Lost	Rating
Rivers	460	277	3152	.602	6.85	21	.046	15	.033	49t	22/163	82.4
Volek	10	3	6	.300	0.60	0	.000	1	.100	4	2/7	0.0
Tomlinson	1	1	17	1.000	17.00	1	1.000	0	.000	17t	0/0	158.3
Chargers	471	281	3175	.597	6.74	22	.047	16	.034	49t	24/170	81.3
Opponents	555	338	3684	.609	6.64	20	.036	30	.054	57t	42/272	70.0



# 2007 REGULAR SEASON DEFENSIVE STATS

Pos.	Name	Solo	Assists	Total	Sacks-Yards	QBH	IntYards	PD	FF	FR	TFL
LB	Stephen Cooper	89	90	179	2-16	2	2-23	6	2	2	3
LB	Matt Wilhelm	78	66	144	1-0	2	3-11	4	0	0	4
SS	Clinton Hart	77	32	109	1-9	1	5-73	9	0	1	4
LB	Shawne Merriman	63	33	96	12.5-81	19	0-0	5	1	2	9
LB	Shaun Phillips	62	25	87	8.5-56.5	13	2-36	5	3	0	2
FS	Marlon McCree	51	24	75	0-0	1	3-20	6	1	1	0
DE	Igor Olshansky	32	37	69	3.5-10.5	9	1-0	3	3	0	2
CB	Quentin Jammer	56	10	66	0-0	0	1-0	10	0	1	1
CB	Drayton Florence	54	12	66	0-0	0	2-4	10	0	1	3
DT	Ryan Bingham	32	26	58	1.5-8	3	0-0	0	0	0	2
DT	Jamal Williams	34	19	53	0-0	0	0-0	2	1	1	3
DE	Jacques Cesaire	25	25	50	2.5-22	5	0-0	3	1	0	0
S	Eric Weddle	41	7	48	1-5	3	1-0	6	0	0	3
CB	Antonio Cromartie*	33	8	41	0-0	0	10-144	18	0	1	0
DE	Luis Castillo	21	18	39	2.5-14.5	5	0-0	1	0	0	2
DT	Brandon McKinney	15	20	35	0-0	0	0-0	1	0	0	1
LB	Carlos Polk	14	11	25	1-4	1	0-0	1	1	0	0
LB	Marques Harris	8	11	19	1.5-13.5	2	0-0	0	0	1	0
LB	Tim Dobbins	9	7	16	0-0	0	0-0	1	0	0	0
CB	Cletis Gordon	4	4	8	0-0	0	0-0	1	0	0	0
LB	Jyles Tucker	5	2	7	3.5-32	5	0-0	0	2	1	0
LB	Brandon Siler	2	4	6	0-0	0	0-0	0	0	0	1
CB	Steve Gregory	2	0	2	0-0	0	0-0	1	0	0	0
	Totals	807	491	1,298	42-272	71	30-311	94	15	12	40

<sup>\*</sup>Cromartie's fumble recovered in end zone for touchdown Oct. 28 vs. Houston

#### **Defensive Leaders**

Tackles – Stephen Cooper (179), Matt Wilhelm (144) Sacks – Shawne Merriman (12.5), Shaun Phillips (8.5) QB Hits - Shawne Merriman (19), Shaun Phillips (13)

Interceptions – Antonio Cromartie (10), Clinton Hart (5)
Passes Defensed – Antonio Cromartie (18), Drayton Florence (10) and Quentin Jammer (10)
Forced Fumbles – Shaun Phillips (3), Igor Olshansky (3), Stephen Cooper (2) Fumble Recoveries – Stephen Cooper (2), Shawne Merriman (2)
Tackles for Loss – Shawne Merriman (9), Clinton Hart (4), Matt Wilhelm (4)

# 2007 REGULAR SEASON SPECIAL TEAM STATS

Pos.	Name	Tackles	Assists	Total	FF	FR	Blk. Punts/FGs/PATs
LB	Brandon Siler*	18	3	21	0	2	0
WR	Kassim Osgood	12	2	14	1	1	0
LB	Tim Dobbins	11	1	12	1	2	0
LB	Carlos Polk	11	1	12	1	0	0
S	Steve Gregory	8	1	9	0	0	0
CB	Cletis Gordon	6	2	8	0	0	0
LB	Marques Harris	6	2	8	0	0	0
CB	Antonio Cromartie	6	1	7	0	1	0
LB	Jyles Tucker	6	0	6	0	0	0
S	Eric Weddle	6	0	6	0	0	0
S	Clinton Hart	3	0	3	0	0	0
FB	Andrew Pinnock	2	1	3	0	0	0
RB	Michael Turner	2	1	3	0	0	0
FS	Marlon McCree	2	0	2	0	0	0
K	Nate Kaeding	1	0	1	0	0	0
K	Dave Rayner	1	0	1	0	0	0
TE-WR	Legedu Naanee	0	1	1	0	0	0
LB	Matt Wilhelm	0	0	0	0	1	0
CB	Quentin Jammer	0	0	0	0	1	0
	Totals	101	16	117	3	6	0

<sup>\*</sup>One of Siler's fumble recoveries was returned 23 yards for touchdown Oct. 7 at Denver



# 2007 POSTSEASON STATISTICS

† Local Television Blackout L	ifted						
AFC Wild Card Playoffs 01/06 W 17-6		Tenne	ssee †			55,640	
AFC Divisional Playoffs 01/13 W 28-24		@ Indi	ianapolis			56,950	
AFC Championship Game 01/20 L 12-21		@ Nev	w England		68,756		
Team Statistics TOTAL FIRST DOWNS Rushing Passing Penality 3rd Down Made/Att 3rd Down Pct. 4th Down Pct. 4th Down Made/Att 4th Down Pct. TIME OF POSSESSION TOTAL NET YARDS Avg. Per Game Total Plays Avg. Per Game Total Plays Avg. Per Game Total Rushes NET YARDS SAUSHING Avg. Per Game Total Rushes NET YARDS PASSING Avg. Per Game Sacked/Yards Lost Gross Yards Att./Completions Completion Pct. Had Intercepted PUNTS/AVERAGE NET PUNTING AVG. PENALTIES/YARDS FUMBLES/BALL LOST TOUCHDOWNS Rushing Passing Returns			Chargers 54 13 37 455 1/1 1.000 29:33 176 6.1.271 90.3 844 811 267.0 2/14 81.9 90/55 611 12/44.2 12/37.4 16/137 3/0 6 2 2 4 4 0		Opponents 69 23 41 51 1940 475 2/4 500 30:27 1041 347.0 194 5.4 312 104.0 79 729 729 110/71 .645 6 10/40.7 10/35.9 13/111 .5 15 5 0		
Score by Quarters Chargers Opponents	<b>Q1</b> <b>3</b> 10	<b>Q2</b> <b>13</b> 20	<b>Q3</b> <b>27</b> 7	<b>Q4</b> <b>14</b> 14	<b>OT</b> <b>O</b>	PTS. 57 51	
Scoring   TD   RU	PA 0 2 1 1 1 0 0 0 4 5	RT 0 0 0 0 0 0 0 0 0 0 0 0 0 0 0 0 0 0 0	PAT 6/6 0/0 0/0 0/0 0/0 0/0 0/0 0/0 6/6 6/6	FG 5/7 0/0 0/0 0/0 0/0 0/0 0/0 5/7 3/4	<b>S</b> 0 0 0 0 0 0 0 0 0 0	PTS. 21 12 6 6 6 7 57	

**2-Pt. Conversions: Chargers 0-0**, Opponents 0-0

Opponents

Sacks: Castillo 2, Cesaire 1, Merriman 1, Cooper 0.5, Olshansky 0.5, Chargers 5, Opponents 2

Fumbles/Lost: Rivers 1/0, Sproles 1/0, Tomlinson 1/0

Passing	Att.	Comp.	Yds.	Comp.%	Yds./Att.
Rivers	86	52	767	60.5	8.92
Volek	4	3	48	75.0	12.00
Chargers	90	55	815	61.1	9.06
Opponents	110	71	749	64.5	6.81

Rushing Turner Tomlinson Sproles Volek Rivers Chargers Opponents		No. 43 30 4 3 4 84 79	Yds. 164 75 35 -1 -2 271 312	Avg. 3.8 2.5 8.8 3 5 <b>3.2</b> 3.9	Long 19 12 26 11 26 20	TD 0 1 0 1 0 0 1 0 0 2 1
Receiving V. Jackson Chambers Gates Tomlinson Sproles Manumaleuna Davis Naanee Turner Chargers Opponents		No. 18 16 6 5 3 2 1 1 <b>55</b> 71	Yds. 300 278 60 40 61 21 23 27 5 815 749	Avg. 16.7 17.4 10.0 8.0 20.3 7.0 11.5 27.0 5.0 <b>14.8</b>	Long 34 39 23 20 566 9 18 27 5 566 556	0 0 0 0 0
Interceptions Cromartie Florence Jammer Weddle Chargers Opponents		No. 2 2 1 1 6 4	Yds. 37 17 0 0 <b>54</b> 8	Avg. 18.5 8.5 0.0 0.0 <b>9.0</b> 2.0	Long 30 10 0 0 30 10	TD 0 0 0 0 0
Punting Scifres Chargers Opponents	No. 12 <b>12</b> 10	Yds. 530 <b>530</b> 407	Avg. 44.2 44.2 40.7	Net 37.4 37.4 35.9	TB I-20 1 4 1 4 1 1	<b>Lg. B</b> 66 0 66 0 49 0
Punt Returns Sproles Chargers Opponents		<b>Ret.</b> 5 <b>5</b> 5	FC 2 2 4	Yds. 28 <b>28</b> 61	5.6 <b>5.6</b>	.g. TD 13 0 13 0 22 0
Kickoff Return Sproles Cromartie Chargers Opponents	ıs	Ret. 10 0 <b>10</b> 14	<b>Yds.</b> 223 4 <b>227</b> 292	Avg. 22.3  22.7 20.9	30 4 30	TD 0 0 0
Field Goals Kaeding Chargers Opponents Kaeding: (45N,2	( (	)/0 <b>)/0</b> )/0	<b>20-29</b> 4/4 <b>4/4</b> 0/0	30-39 0/0 0/0 1/2	<b>40-49</b> 1/3 <b>1/3</b> 2/2	<b>50+</b> 0/0 <b>0/0</b> 0/0
raeumy: (45N,2	UUJ (48	11V) (20U,2	44,00,24			

Defensive Tackles (solo-ast-total-pd-ff-fr-tfl): Cooper 22-17-39-0-0-0, Detensive Tackles (solo-ast-total-pet-ff-ff-ff) (2009) 27-17-39-10-0-0, Philips 16-8-24-10-1-3, Merriman 11-5-16-11-0-2, Hart 11-4-15-0-0-0. Bingham 7-7-14-0-0-0, Olshandsy 7-7-14-0-0-0-1, Williams 7-7-13-0-0-0, Castillo 9-3-12-0-0-0, Ulliams 4-8-12-0-0-0, Gromarie 8-2-10-2-1-0-0, Torcence 8-19-4-0-0-0, Jammer 8-19-4-0-0-0, McCree 7-2-9-1-0-1-1, Weddle 6-2-8-1-0-0-0, Cassire 3-2-5-0-0-0, Tucker 3-1-4-0-0-0

Special Teams Tackles (solo-ast-total): Siler 4-2-6, Naanee 4-0-4, Dobbins 2-1-3, Tucker 2-1-3, Binn 2-0-2, Osgood 2-0-2, Harris 1-1-2, Gordon 1-0-1, Hart 1-0-1

<b>TD</b>	<b>TD%</b> 4.7	<b>Int.</b> 4	Int.% 4.7	Long 56t	Sack/Lost 2/14	Rating 85.8
0	0.0	0	0.0	27	0/0	114.6
4	4.4	4	4.4	56t	2/14	87.0
ς	/ı 5	6	55	55+	5/20	76.7



# 2007 TAKEAWAY-GIVEAWAY RATIO

		Ta	keways		Pts.	Giv	veaways		Pts.		
Date	Opponent	Int.	Fum.	Total	From	Int.	Fum.	Total	From	Net	W-L
09/09	Chicago	1	3	4	14	1	1	2	3	+2	W
09/16	at New England	1	1	2	0	2	1	3	10	-1	L
09/23	at Green Bay	0	0	0	0	1	0	1	7	-1	L
09/30	K.C.	2	0	2	3	2	2	4	20	-2	L
10/07	at Denver	1	2	3	17	0	0	0	0	+3	W
10/14	Oakland	2	1	3	7	1	0	1	7	+2	W
10/28	Houston	4	1	5	21	0	0	0	0	+5	W
11/04	at Minnesota	0	2	2	0	1	1	2	7	0	L
11/11	Indianapolis	6	0	6	10	2	1	3	7	+3	W
11/18	at Jacksonville	0	0	0	0	2	0	2	0	-2	L
11/25	Baltimore	0	2	2	6	0	0	0	0	+2	W
12/02	at Kansas City	3	1	4	0	1	0	1	0	+3	W
12/09	at Tennessee	2	0	2	3	3	0	3	10	-1	W
12/16	Detroit	5	1	6	27	0	0	0	0	+6	W
12/24	Denver	2	1	3	3	0	1	1	3	+2	W
12/31	at Oakland	1	3	4	17	0	1	1	7	+3	W
	Totals	30	18	48	128	16	8	24	81	+24	11-5
01/06	Tennessee*	1	1	2	0	1	0	1	0	+1	W
01/13	at Indianapolis**	2	1	3	7	1	0	1	0	+2	W
01/20	at New England***	3	0	3	6	2	0	2	7	+1	L
	Totals	6	2	8	13	4	0	4	7	+4	2-1
	*AFC Wild Card Dlavoffe	**	AEC Divici	onal Dlavo	ffc ***	· AFC Chan	anionchin	Camo			

# 

#### MISCELLANEOUS STATS 2007

Red-Zone San Diego Opponents San Diego* Opponents*	<b>Totals</b> 52 37 7 10	<b>Scores</b> 46 28 7 6	<b>TD</b> 29 20 3 4	<b>FG</b> 17 8 4 2	Missed FG  1 2 0 2	0 1 0 0	Fum 1 4 0 1	2 2 0 1	<b>Half/Game</b> 2 0 0 0	Points 254 165 30 34	<b>TD%</b> .558 .541 .429 .400
Goal to Go	Totals	Scores	TD	FG	Missed FG	INT	Fum	Downs	Half/Game	Points	
San Diego	29	25	17	8	0	0	1	1	2	143	
Opponents	22	19	16	3	0	0	2	1	0	122	
San Diego*	4	4	2	2	0	0	0	0	0	20	
Opponents*	5	3	3	0	0	1	0	0	1	21	
Plus Territory	Totals	Scores	TD	FG	Missed FG	INT	Fum	Downs	Half/Game	Punt	Points
San Diego	34	20	10	10	2	2	2	0	2	6	100
Opponents	27	16	12	4	2	3	1	1	2	2	96
San Diego*	5	2	0	2	0	1	0	0	2	0	6
Opponents*	2	2	2	0	0	0	0	0	0	0	14
<b>Kickoff Analys</b> i San Diego Opponents	is <b>Tota</b> l 83 64	74 48	<b>TB</b> 7 12	<b>EZ</b> 17 29	Onside 1 1	<b>OB</b> 1 2	<b>Total Ya</b> 5,107 4,100	63	<b>Kick Ret. Y</b> 3.0 1,564 7.2 1,22	' <sub>+</sub>	<b>Kickoff</b> +3.7 +7.1

0

0

0

865

763

61.8

69.4

292

227

40.9

48.7

Avg. Starting Field Position	Total Drives	Cumulative Starting Yard Lines	Average Field Position
rieiu rositioii	Dilves	Starting raid Lines	rielu rositioni
San Diego	191	6,080	31.8
Opponents	185	5,476	29.6
San Diego*	32	903	28.2
Opponents*	32	899	28.1
* Playoff Totals			

14

10

0

1

14

11

2

San Diego\*

Opponents\*



# 2007 GAME-BY-GAME TEAM STATS

	Chciago	@ New England	@ Green Bay	Kansas City	@ Denver	Oakland	Houston	@ Minnesota	Indianapolis	@ Jacksonville	Baltimore	@ Kansas City	@ Tennessee	Detroit	Denver	@ Oakland	Tennessee*	@ Indianapolis**	@ New England***
First Downs Total Rush Pass Penalty	19 8 9 2	14 3 10 1	25 6 17 2	19 9 10 0	20 7 12 1	18 10 8 0	11 5 5	14 4 7 3	11 4 7 0	18 6 11 1	18 3 13 2	12 6 5	20 6 14 0	26 14 11 1	18 6 11 1	15 7 8 0	17 5 11 1	20 2 14 2	17 4 12 1
Third-Down Effi Made Attempts Pct.	8 17 47	4 11 36	5 11 45	3 12 25	6 10 60	6 12 50	3 9 33	4 16 25	3 11 27	4 12 33	7 15 47	4 14 29	6 18 33	11 18 61	7 15 47	3 13 23	8 15 53	6 10 60	3 12 25
Fourth-Down Ef Made Attempts Pct.	ficiency 1 1 100	1 1 100	0 0	0 1 0	0	0	0	0 1 0	1 1 100	1 2 50	1 1 100	0 0	1 1 100	0 1 0	0	0	1 1 100	0	0 0 0
Net Yards Total Plays Avg. / Play	263 71 3.7	201 53 3.8	364 66 5.5	333 67 5.0	484 55 8.8	362 53 6.8	237 40 5.9	229 63 3.6	177 50 3.5	388 60 6.5	332 65 5.1	330 56 5.9	341 77 4.4	416 75 5.5	334 68 4.9	253 61 4.1	350 63 5.6	411 53 7.8	311 60 5.2
Rushing Attempts Yards  Passing	36 77	20 52	28 73	24 133	37 214	32 206	28 109	20 42	24 91	20 79	30 83	32 191	30 148	53 274	38 147	33 120	32 68	30 99	22 104
Net Yards Sacks Yards Lost Gross Yards Attempts Completions Interceptions	186 3 21 207 32 21	149 3 30 179 30 19 2	291 2 15 306 36 27 1	200 1 11 211 42 21 2	270 0 270 18 13 0	156 0 0 156 21 14	128 1 2 130 11 7	187 10 197 42 19	86 2 18 104 24 13 2	309 0 0 309 40 22 2	249 0 0 249 35 25 0	139 3 18 157 21 10	193 5 35 228 42 21 3	142 0 0 142 22 14 0	187 2 3 190 28 18 0	133 7 140 27 15 0	282 1 10 292 30 19	312 0 0 312 23 17	207 1 4 211 37 19 2
<b>Punting</b> Punts Average	6 40.7	5 49.6	5 46.0	4 38.8	3 37.0	4 35.5	5 52.8	8 54.9	5 45.0	4 44.8	4 48.0	7 42.3	8 47.8	2 51.5	5 44.0	7 43.6	4 40.8	3 59.0	5 38.0
Punt Returns Returns Yards	1 -1	1 0	1	3 28	2 27	3 29	2 17	2 29	1 45	3 17	4 17	3	3 44	1	0	2 14	2 12	0	3 16
Kickoff Returns Returns Yards	2 37	5 118	3 76	6 161	2 49	2 24	2 54	4 122	4 129	2 15	2 59	3 62	3 71	3 63	2 44	3 140	2 40	4 103	4 84
Interception Ret Interceptions Yards  Penalties		1 20	0	2 17	1 19	2	4 96	0	6 49	0	0	3 32	2	5 63	2 13	1	1 10	2 30	3 14
Penalties Yards Fumbles	3 20	7 75	8 70	4 21	6 45	6 40	3 46	10 67	10 78	4 31	6 60	6 36	4 30	5 25	6 42	6 75	5 53	10 79	1 5
Fumbles Lost <b>Scoring</b>	2	2	1	2	0	0	0	3	2	0	0	2	0	0	2	1	1	1	1
Total TDs Rush TDs Pass TDs Ret. TDs PATs Made PATs Att. FGs Made FGs Att.	2 1 1 0 2 2 0 1	2 0 2 0 2 2 0 0	3 0 3 0 3 3 1 1	1 0 0 1 1 3 3	5 2 2 1 5 5 2 2	4 4 0 0 4 4 0	5 0 3 2 5 5 0	2 1 0 1 2 2 1	3 1 0 2 2 3 1 1	2 1 1 0 2 2 1 1	3 0 3 0 2 3 4 4	3 2 1 0 3 3 1 2	3 1 2 0 2 2 1 1	6 4 1 1 6 6 3 3	2 1 1 0 2 2 3 3	3 0 2 1 3 3 3	2 1 1 0 2 2 1 2	4 1 3 0 4 4 0	0 0 0 0 0 0 4 4
Total Pts.  Time of Poss.	14 37:03	14 24:14	24 32:15	16 29:55	41 32:53	28 28:48	35 23:28	17 25:53	23 23:48	17 27:03	32 31:55	24 26:02	23 31:18	51 41:32	23 36:43	30 28:07	17 32:19	28 29:39	12 26:40



# 2007 GAME-BY-GAME OPPONENTS STATS

	Chaiago	@ New England	@ Green Bay	Kansas City	@ Deriver	Oakland	Houston	@ Minnesota	Indianapolis	@ Jacksonville	Baltimore	@ Kansas City	@ Tennessee	Detroit	Denver	@ Oakland	Tennessee*	@ Indianapolis**	@ New England**
First Downs	11	25	20	17	17	10	22	26	25	10	10	10	12	10	12	17	1.5	20	25
Total Rush	11 4	25 10	20 3	17 5	17 4	18 3	22 8	26 14	25 4	18 8	19 4	18 4	13 7	19 1	12 3	17 7	15 6	29 4	25 13
Pass	7	13	15	12	11	13	13	8	19	9	12	12	6	18	8	9	9	21	11
Penalty	0	2	2	0	2	2	1	4	2	1	3	2	0	0	1	1	0	4	1
Third-Down Effi	ciency																		
Made	3	3	5	4	6	5	8	6	10	5	5	6	6	4	4	3	9	3	7
Attempts	11	8	11	11	13	14	15 53	13	19 53	14	12	18	17 35	9	14 29	12 25	16	11	13
Pct.	27	38	45	36	46	36	23	46	23	36	42	33	20	44	29	25	56	27	54
Fourth-Down Eff Made	ricienc: O	<b>y</b> 1	0	0	0	2	0	1	1	2	0	2	0	0	0	0	0	2	0
Attempts	1	1	2	0	3	3	1	1	1	2	1	4	0	1	2	3	0	4	0
Pct.	0	100	0	0	0	67	0	100	100	100	0	50	0	0	0	0	0	50	0
Total Offense																			
Net Yards	202	407	405	390	296	245	367	528	386	311	210	268	240	328	225	316	248	446	347
Total Plays	52	65	60	59	57	66	75 4.9	66	84	61	57 3.7	73 3.7	63	56 5.9	55	64	62	66	66 5.3
Avg. / Play	3.9	6.3	6.8	6.6	5.2	3.7	4.9	8.0	4.6	5.1	3./	3./	3.8	5.9	4.1	4.9	4.0	6.8	5.3
Rushing Attempts	26	32	13	28	20	24	29	43	26	37	20	24	37	9	19	29	30	18	31
Yards	80	144	42	126	72	43	115	378	75	122	56	88	131	26	92	122	119	44	149
Passing																			
Net Yards	122	263	363	264	224	202	252	150	311	189	154	180	109	302	133	194	129	402	198
Sacks	3	2	2	2	1	5	1	1	2	0	4	9	2	0	4	4	3	0	2
Yards Lost	23 145	16 279	6	20 284	8 232	27 229	1 253	8 158	17 328	0	37 191	47	10 119	0 302	22 155	30 224	9	0 402	11
Gross Yards Attempts	23	31	369 45	284	36	37	253 45	22	328 56	189 24	191	227 40	24	3UZ 47	32	31	138 29	402	209 33
Completions	12	25	28	17	23	24	28	13	34	15	21	21	14	26	14	23	16	33	22
Interceptions	1	1	0	2	1	2	4	0	6	0	0	3	2	5	2	1	1	2	3
Punting																			
Punts	6	1	3	4	3	4	4	5	2	5	6	6	8	3	5	4	5	1	4
Average	40.7	34.0	44.0	51.0	50.0	43.0	43.3	44.6	34.0	40.6	37.0	46.3	44.1	42.3	35.6	50.0	39.6	49.0	40.0
Punt Returns	,	2	,	0	1	0	2	4	2	2	0	2	2	0	0	4	2	2	0
Returns Yards	1	2 13	4 41	0	18	0	3 13	59	2 (-5)	2 38	0	3 41	3 34	0	0	59	2 15	3 46	0
Kickoff Returns									( - /										
Returns	3	3	4	3	3	4	6	2	5	4	7	5	4	10	5	7	4	5	5
Yards	70	66	59	50	70	74	117	80	101	71	152	77	93	156	140	190	71	129	92
Interception Ret	urns																		
Interceptions	1	2	1	2	0	1	0	1	2	2	0	1	3	0	0	0	1	1	2
Yards	27	69	38	8	0	66	0	0	3	39	0	0	33	0	0	0	0	1	7
Penalties	4	_	5	,	2	0	5	11	4	-	2	_	4	_	,	0	_	_	2
Penalties Yards	38	6 67	38	4 28	3 18	8 68	31	11 81	21	5 42	3 30	6 44	21	6 38	4 40	8 60	6 38	5 54	2 19
Fumbles		-								-								-	
Fumbles	4	3	0	1	3	2	1	2	0	0	3	1	0	1	2	4	1	1	1
Lost	3	1	0	0	2	1	1	2	0	0	2	1	0	1	1	3	1	1	0
Scoring																			
Total TDs	0	5	4	3	0	2	1	5	3	3	2	1	2	2	0	2	0	3	3
Rush TDs	0	1	1	0	0	0	0	4	0	1	1	0	2	0	0	1	0	0	1
Pass TDs Ret. TDs	0	3	3	2	0	1	1 0	1 0	2	2	1	1	0	2	0	1	0	3	2
PATs Made	0	5	4	3	0	2	1	5	2	3	2	1	2	2	0	2	0	3	3
PATs Att.	0	5	4	3	0	2	1	5	3	3	2	1	2	2	0	2	0	3	3
FGs Made	1	1	1	3	1	0	1	0	0	1	0	1	1	0	1	1	2	1	0
FGs Att. Total Pts.	1	2 38	1 31	30	1	0 14	1 10	1 35	21	1 24	0 14	1 10	2 17	0 14	1	2 17	3 6	1 24	0 21
Time of Poss.	22:57					31:12	36:32	34:07				33:58		18:28	23:17			30:21	33:20
ime of Poss.	22:5/	35:46	27:45	JU:U5	27:07	21:17	20:32	34:U/	20:17	/ 5:2د	∠0:U5	מכ:כר	בד:סכ	T0:7g	Z3:1/	31:53	27:41	JU:ZI	JD:ZU



# 2007 STARTING LINEUPS

					(	OFFEN:	SE					
		WR	LT	LG	C	RG	RT	TE	WR	QB	FB	RB
09/09	Chi.	Manumaleuna^	McNeill	Dielman	Hardwick	Goff	Olivea	Gates	Jackson	Rivers	Neal	Tomlinson
09/16	at N.E.	Davis	McNeill	Dielman	Hardwick	Goff	Olivea	Gates	Jackson	River	Manumaleuna^	Tomlinson
09/23	at G.B.	Manumaleuna^	McNeill	Dielman	Hardwick	Goff	Clary	Gates	Jackson	Rivers	Neal	Tomlinson
09/30	K.C.	Manumaleuna^	McNeill	Dielman	Hardwick	Goff	Olivea	Gates	Jackson	Rivers	Neal	Tomlinson
10/07	at Den.	Floyd	McNeill	Dielman	Hardwick	Goff	Olivea	Gates	Jackson	Rivers	Manumaleuna^	Tomlinson
10/14	Oak.	Manumaleuna^	McNeill	Dielman	Hardwick	Goff	Olivea	Gates	Jackson	Rivers	Neal	Tomlinson
10/28	Hou.	Chambers	McNeill	Dielman	Withrow	Goff	Olivea	Gates	Jackson	Rivers	Manumaleuna^	Tomlinson
11/04	at Minn.	Chambers	McNeill	Dielman	Withrow	Goff	Olivea	Gates	Jackson	Rivers	Manumaleuna^	Tomlinson
11/11	Ind.	Manumaleuna^	McNeill	Dielman	Withrow	Goff	Olivea	Gates	Jackson	Rivers	Neal	Tomlinson
11/18	at Jax	Manumaleuna^	McNeill	Dielman	Withrow	Goff	Olivea	Gates	Jackson	Rivers	Neal	Tomlinson
11/25	Balt.	Chambers	McNeill	Dielman	Hardwick	Goff	Olivea	Gates	Jackson	Rivers	Neal	Tomlinson
12/02	at K.C.	Chambers	McNeill	Dielman	Hardwick	Goff	Clary	Gates	Jackson	Rivers	Manumaleuna^	Tomlinson
12/09	at Tenn.	Chambers	McNeill	Dielman	Hardwick	Goff	Clary	Gates	Jackson	Rivers	Neal	Tomlinson
12/16	Det.	Manumaleuna^	McNeill	Dielman	Hardwick	Goff	Clary	Gates	Jackson	Rivers	Pinnock	Tomlinson
12/24	Den.	Chambers	McNeill	Dielman	Hardwick	Goff	Clary	Gates	Jackson	Rivers	Pinnock	Tomlinson
12/30	at Oak.	Chambers	McNeill	Dielman	Hardwick	Goff	Clary	Gates	Jackson	Rivers	Pinnock	Tomlinson
01/06	Tenn.*	Chambers	McNeill	Dielman	Hardwick	Goff	Clary	Gates	Jackson	Rivers	Pinnock	Tomlinson
01/13	at Ind.**	Chambers	McNeill	Dielman	Hardwick	Goff	Clary	Manumaleuna	Jackson	Rivers	Pinnock	Tomlinson
01/20	at N.E.**	* Manumaleuna^	McNeill	Dielman	Hardwick	Goff	Clary	Gates	Jackson	Rivers	Neal	Tomlinson
^ denot	es tight en	d										

#### DEFENSE LE DT RE OLB ILB ILB OLB LCB RCB SS 09/09 Chi Olshansky Williams Castillo Phillins Cooper Wilhelm Merriman lammer Florence Hart MrCree 09/16 at N.E. Olshansky Williams Castillo Phillips Cooper Wilhelm Merriman Jammer Florence Hart McCree 09/23 at G.B. Olshansky Williams Castillo Phillips Cooper Polk Merriman Jammer Florence McCree 09/30 K.C. Olshansky Williams Castillo Phillips Cooper Polk Merriman lammer Florence Hart McCree 10/07 at Den. Olshansky Williams Castillo Phillips Cooper Wilhelm Merriman Jammer Florence Hart McCree Olshansky 10/14 Oak. Williams Castillo Phillips Cooper Wilhelm Merriman Florence 10/28 Hou. Olshansky Bingham Castillo Phillips Cooper Wilhelm Merriman Jammer Florence Hart MrCree 11/4 at Minn. Olshansky Williams Castillo Harris Cooper Wilhelm Merriman lammer Florence Hart McCree Phillips Wilhelm Merriman 11/11 Ind. Olshansky Williams Cesaire Cooper Cromartie Florence 11/18 at Jax. Olshansky Williams Bingham Phillips Cooper Wilhelm Merriman Cromartie Florence Hart MrCree Cooper Wilhelm 11/25 Balt. Olshansky Williams Cesaire Phillins Merriman lammer Cromartie Hart McCree 12/2 at K.C. Olshansky Williams Cesaire Phillips Cooper Wilhelm Merriman Jammer Cromartie 12/9 at Tenn. Olshansky Williams Cesaire Phillips Cooper Wilhelm Merriman Jammer Cromartie Hart McCree Cooper 12/16 Det. Olshansky Williams Cesaire Phillins Wilhelm Harris lammer Cromartie Hart McCree 12/24 Den. Olshansky McKinney Cesaire Phillips Cooper Wilhelm Merriman Jammer Cromartie Hart McCree 12/30 at Oak. Olshansky McKinney Castillo Phillips Cooper Wilhelm Merriman Jammer Cromartie Hart McCree Cooper 1/6 Tenn.\* Olshansky Williams Castillo Phillins Wilhelm Merriman lammer Cromartie Hart McCree

Cooper

Cooper

Florence+

Merriman

Wilhelm Merriman

Jammer

Jammer

Cromartie

Cromartie Hart

Hart

McCree

McCree

Olshansky

Williams

Williams

Castillo

Castillo

Phillips

Phillips

<sup>\*</sup>AFC Wild Card Playoffs \*\*AFC Divisional Playoffs

<sup>\*\*\*</sup>AFC Championship Game

at Ind.\*\* 1/20 at N.E.\*\*\* Olshansky + denotes cornerback



# 2007 PARTICIPATION CHART

December   Wilson	Month			Sept. S		Oct.	Oct.			Nov.		Nov.		Dec.	Dec.				Jan.					
Department   Chain   No.   Gas   Kac   Depart   Oakh   No.   No.   Chain   No.   Chain   Oakh   No.   Oakh   Oak	Day	9	16	23	30	7	14	28	4	11	18	25	2	9	16	24	30	-						(*iotals 2007
Applewhite nor																								G-S
Birthe   Dist																		_						0-0
Bimm	Battle	ps	ps	ps	ps	ps	ps	ps	ps	ps	ps		ps.	ps	ps.	ps	ps	ps	ps	ps	0-0	0-0	0	0-0
Bewester   Nor																								16-2
Buddley   DS			500	500	500	500	500	500	500	500	500	500	500	500	500	500	500	500	500	500	2250	1100	-	16-0
Cestile of DE DE DE DE DE DE DE DE DE Na Ina Ina Ina Ina Ina Sub DE DE DE DE DE DE SA 32 2.1 6 1.1 Cestile sub																								0-0 0-0
Casaline   Sub																					0 0		-	10-9
Chambers nor																							-	16-6
Caley	Chambers										sub				sub							00 L	0	^16-12
Colorina																							-	1-0
Cooper   LiB   L																							-	16-6
Comment Bub Sub Sub Sub Sub Sub Sub Sub Sub Sub S																							-	0-0 16-16
Davis																							-	16-8
Dobbins																							-	14-1
Florence	Dielman			LG																	68-45	21-21	0	16-16
Floyd	Dobbins												sub											16-0
Garban TE																							-	16-10
Gerennen ps	. , .																						-	6-1 16-16
Gorford nor dny dny sub																					,,,,		-	0-0
Gordon dnp dnp sub																								16-16
Gregory sub		dnp	dnp			sub							sub	sub			sub			ina	16-0	14-0	0	14-0
Hardwick   C	Gregory																							16-0
Harris Sub s																								0-0
Jackson, V. WR																								12-12
Jackson, K   Nor n																							-	15-2 16-16
Jackson V																							-	0-0
Kaeding	,																						0	16-16
Leonard   ps   nor   n		CB		CB	CB		CB	CB			sub		CB	CB	CB	CB		CB		CB			_	15-14
Marnumaleuma   TE   TE   TE   TE   TE   TE   TE   T																								16-0
McKinney   Ina														1101									-	0-0 16-12
McKeill   It																							-	16-12
McMcriman   LT   LT   LT   LT   LT   LT   LT   L																								14-2
Merriam   OLB																							-	16-16
Nanee   Sub   Sub   Ina   Ina   Ina   Sub   Ina   Ina   Sub   Sub	Merriman	OLB	OLB	OLB	OLB	OLB	OLB	OLB	OLB	OLB	OLB	OLB	OLB	OLB	ina	OLB	OLB	OLB	OLB	OLB	42-37	2-2	1	15-15
Name																							-	15-0
Neal																							-	13-0
Oblive																								0-0 13-8
Oliver   Ina   I																								4-0
Ostpood   Ostp																							-	
Osgood   Sub   S	Oliver	ina			ina		ina									ina								0-0
Paper   Pape																								16-16
Parker   Ina i																							-	16-0
Phillips																								0-0 0-0
Printock   Sub   Ina   Ina   Ina   Ina   Ina   Ina   Ina   Sub   Sub   Sub   Sub   Sub   Ina																								15-15
Race   IR   IR   IR   IR   IR   IR   IR   I														OLD		OLD						0 0	-	10-3
Rayners Nor	Polk	sub	sub	ILB	ILB	sub	sub	sub	sub	sub	sub	IR	IR	IR	IR	IR	IR	IR	IR	IR	64-6	0-0	6	10-2
Rivers   QB   QB   QB   QB   QB   QB   QB   Q	Race	IR	IR		IR	IR	IR	IR	IR	IR	IR	IR	IR	IR	IR	IR								0-0
Roachi   Ps   Ps   Ps   Ps   Ps   Ps   Ps   P																								+11-0
Sandidge nor																								16-16 0-0
Sciffers						10.0	10.0	10.0															-	0-0
Silemons nor nor nor ps ps ps ps ps ps ps ps nor nor nor nor ps ps ps ps ps ps ps ps nor																							-	16-0
Sproles   Sub																							0	15-0
Torcher ps																								0-0
Tucker ps																								15-0
Turner sub																								16-16
Volek   dnp																							-	6-0 16-0
Waters         ina         ina<																						100	-	5-0
Weddle																							-	0-0
Wilhelm ILB ILB in in in ILB																								15-0
Williams DT DT DT DT DT DT ina DT					ina	ina				ina		ina	ina			ina	ina	ina	ina				-	0-0
Withrow dnp sub dnp sub sub sub sub C C C C sub dnp sub sub sub c C C C sub dnp sub sub sub sub sub sub dnp dnp $104-17$ $4-0$ $0$ $1$ $^{\circ}$ Includes six games played and five games started for Miami in 2007																								14-14
^ Includes six games played and five games started for Miami in 2007 +Includes 10 games played with Kansas City in 20																								13-13
								-	-	-	-	SUD	anp	SUD	SUD	SUD	SUD						-	13-4 in 2007
*AFC Wild Card Playoffs				reu di l	u IIVE						,0 /	***AE	C Char	mnion	shin G	iame		TITICIL	iues I	u yall	ies hidyeu	vviti i Ndi B	oas CILY	111 200 /

Capital letters denote starter and position.

 $dnp - Did \ not \ play \qquad ps - Practice \ Squad \qquad in a - Inactive \qquad nor - Not \ on \ Roster \qquad ir - Injured \ reserve \qquad sub - Substitute$ 




# 2007 GAME SUMMARIES

# San Diego Chargers 14, Chicago Bears 3 Sunday, September 9, 2007 - Qualcomm Stadium (San Diego, CA)

The Chargers opened the 2007 season with a hard-fought 14-3 win over the Chicago Bears in Norv Turner's head coaching debut in San Diego...for most of three quarters, the game was a slugfest with Chicago holding on to a 3-0 advantage...untimely penalties, turnovers and dropped passes prevented the Chargers from getting on the scoreboard until they caught a break late in the third quarter when a Mike Scifres punt took an errant bounce and hit a Bears player...Matt Wilhelm recovered the football and the Bolts were in business as four plays later LaDainian Tomlinson took a handoff from Philip Rivers and on a halfback option play threw a perfect spiral to Antonio Gates who scored from 17 yards out to give the Chargers a 7-3 lead...then six plays later on Chicago's next drive, linebacker Stephen Cooper hit Bears running back Adrian Peterson after a two yard gain and in the process he stripped the ball from the Peterson...the fumble was recovered by

Clinton Hart and it gave the Bolts great field position at their own 44-yard line...eight plays and 56 yards later, Tomlinson capped the drive with a seven-yard touchdown run and the Bolts would hold on for the 14-3 victory.



Score by Quarters	Q1	Q2	Q3	Q4	Total
Chicago Bears	0	3	0	0	3
San Diego Chargers	0	0	7	7	14

14:13 R. Gould 27 vd. Field Goal [8-27, 3:54] Bears A. Gates 17 yd. pass from L. Tomlinson (N. Kaeding kick) [4-29, 2:05] L. Tomlinson 7 yd. run (N. Kaeding kick) [8-56, 4:36] Chargers 0:45 9:09 Chargers

Attendance - 67,837

Team Statistics	Chicago	Chargers
TOTAL FIRST DOWNS	11	19
By Rushing	4	8
By Passing	7	9
By Penalty	0	2
THIRD DOWN EFFICIENCY	3-11-27%	8-17-47%
FOURTH DOWN EFFICIENCY	0-1-0%	1-1-100%
TOTAL NET YARDS	202	263
Total Offensive Plays	52	71
Average gain per offensive play	3.9	3.7
NET YARDS RUSHING	80	77
Total Rushing Plays	26	36
Average gain per rushing play	3.1	2.1
Tackles for a loss-number and ya	ards 2-4	5-15
NET YARDS PASSING	122	186
Sacked-yards lost	3-23	3-21
Gross yards passing	145	207
ATTCOMPINT.	23-12-1	32-23-1
Avg gain per pass play	4.7	5.3
KICKOFFS-EZ-TB	2-1-0	3-1-0
PUNTS Number and Average	6-40.7	6-40.7

CHICACO

			CHICA	AGO			
<b>Rushing</b> Benson Peterson			<b>Att.</b> 19 7	<b>Yds.</b> 42 38	<b>Avg.</b> 2.2 5.4	Long 11 11	<b>TD</b> 0 0
<b>Passing</b> Grossman	<b>Att.</b> 23	Comp 1.			<b>TD Lg</b> 0 2	<b>j. Int.</b> 4 1	<b>Rtng.</b> 53.7
Receiving Berrian Clark McKie Benson Muhammad			No. 5 3 2 1 1	<b>Yds.</b> 83 38 5 11	Avg. 16.6 12.7 2.5 11.0 8.0	21 24 4 11 8	TD 0 0 0 0 0 0 0
Interceptions Brown			Att.	<b>Yds.</b> 27	<b>Avg.</b> 27.0	Long 27	<b>TD</b> 0
<b>Punting</b> Maynard		<b>No.</b> 6			<b>let TB</b> 7.5 1	<b>I-20</b>	Long 46
<b>Punt Returns</b> McGowan Hester		<b>No.</b> 1 0	<b>Yds.</b> 0 0	<b>Avg.</b> 0.0 0.0	<b>FC</b> 0 3	Long 0 0	<b>TD</b> 0 0
<b>Kickoff Retur</b> Manning Hester	ns		<b>Att.</b> 2 1	<b>Yds.</b> 41 29	<b>Avg.</b> 20.5 29.0	21 29	<b>TD</b> 0 0

Team Statistics (cont.) Had Blocked	Chicago	Chargers
FGs - PATs Had Blocked	0-0	1-0
Net Punting Average	37.5	40.7
TOTAL RETURN YARDAGE	97	38
No. and Yards Punt Returns	1-0	11
No. and Yards Kickoff Returns	3-70	2-37
No. and Yards Interception Return	s 1-27	1-2
PENALTIES Number and Yards	4-38	3-20
FUMBLES Number and Lost	4-3	2-1
TOUCHDOWNS	0	2
Rushing	0	1
Passing	0	1
EXTRA POINTS Made-Attempts	0-0	2-2
Kicking Made-Attempts	0-0	2-2
FIELD GOALS Made-Attempts	1-1	0-1
RED ZONE EFFICIENCY	0-1-0%	2-5-40%
GOAL TO GO EFFICIENCY	0-0-0%	0-2-0%
SAFETIES	0	0
FINAL SCORE	3	14
TIME OF POSSESSION	22:57	37:03

CHARGERS						
Rushing Turner Tomlinson Neal Rivers	Att. 10 17 4 5	<b>Yds.</b> 41 25 12 -1	<b>Avg.</b> 4.1 1.5 3.0 -0.2	Long 11 10 5 3	<b>TD</b> 0 1 0 0	
PassingAtt.Rivers31Tomlinson1		<b>Yds. S-L</b> 190 3-21 17 0-0	0 2	<b>g. Int.</b> 0 1 7t 0	<b>Rtng.</b> 73.3 158.3	
Receiving Gates Tomlinson Jackson Davis Manumaleuna Neal	<b>No.</b> 9 7 3 2 1 1	<b>Yds.</b> 107 51 28 15 4 2	Avg. 11.9 7.3 9.3 7.5 4.0 2.0	19 20 10 10 4 2	TD 1 0 0 0 0 0 0	
<b>Interceptions</b> McCree	Att.	<b>Yds.</b> 2	<b>Avg.</b> 2.0	Long 2	<b>TD</b> 0	
<b>Punting</b> Scifres	<b>No.</b> Yds. 6 244		<b>Net TB</b> 10.7 0	<b>I-20</b>	Long 54	
<b>Punt Returns</b> Davis		<b>is. Avg.</b> -1 -1.0	<b>FC</b> 3	Long -1	<b>TD</b> 0	
<b>Kickoff Returns</b> Sproles Turner	<b>Att.</b> 1 1	<b>Yds.</b> 22 15	<b>Avg.</b> 22.0 15.0	<b>Long</b> 22 15	<b>TD</b> 0 0	



# New England Patriots 38, San Diego Chargers 14 Sunday, September 16, 2007 - Gillette Stadium (Foxborough, MA)

The Chargers watched their record fall to 1-1 as the New England Patriots handed them a resounding 38-14 defeat before a capacity crowd of 68,756 at Gillette Stadium and a national-television audience on NBC's Sunday Night Football...New England scored a touchdown on the opening drive of the game and it set the tone for the rest of the night...San Diego fell behind 24-0 at the half as Ben Watson caught a 7-yard touchdown pass, Randy Moss a 23-yarder and Adalius Thomas returned an interception 65 yards for a third score...the Chargers turned the ball over three times in the game's first 30 minutes, leading directly to 10 Patriots points...the Chargers attempted to make a game of it in the second half, scoring on a 1-yard TD catch by Lorenzo Neal midway

through the third quarter, but the Patriots answered with Moss' second touchdown catch of the night...the Chargers scored again to cut the New England lead to 31-14 and then recovered a fumble on the ensuing kickoff, but a three-and-out by the offense pretty much dashed the Bolts' hopes as New England drove 91 yards for one final score to put away the game, 38-14...linebacker Shawne Merriman turned in a big defensive effort for the Chargers, racking up two sacks, a forced fumble and a tackle for loss, but it wasn't enough as New England racked up 407 yards of total offense against San Diego's defense..offensively, New England held the Bolts to 201 total yards on the night.



Score by Quarters
San Diego Chargers
New England Patriots

Patriots	1	12:14
Patriots	1	3:55
Patriots	2	10:01
Patriots	2	5:17
Chargers	3	6:43
Patriots	3	2:56
Chargers	4	14:48
Patriots	4	3:18
Attendance -	— 68,	756

Q1	Q2	Q3	Q4	Total
0	0	7	7	14
14	10	7	7	38

B.Watson 7 yd. pass from T.Brady (S.Gostkowski kick) [7-69, 2:46] R.Moss 23 yd. pass from T.Brady (S.Gostkowski kick) [10-75, 5:58] S.Gostkowski 24 yd. Field Goal [10-50, 5:35] A.Thomas 65 yd. interception return (S.Gostkowski kick) L.Neal 1 yd. pass from P.Rivers (N.Kaeding kick) [16-72, 8:17] R.Moss 24 yd. pass from T.Brady (S.Gostkowski kick) [7-75, 3:47] A.Gates 12 yd. pass from P.Rivers (N.Kaeding kick) [8-82, 3:08] S.Morris 3 yd. run (S.Gostkowski kick) [15-91,10:07]

Team Statistics	Chargers	New England
TOTAL FIRST DOWNS	14	25
By Rushing	3	10
By Passing	10	13
By Penalty	1	2
THIRD DOWN EFFICIENCY	4-11-36%	3-8-38%
FOURTH DOWN FEFICIENCY	1-1-100%	1-1-100%
TOTAL NET YARDS	201	407
Total Offensive Plays	53	65
Average gain per offensive play	3.8	6.3
NET YARDS RUSHING	52	144
Total Rushing Plays	20	32
Average gain per rushing play	2.6	4.5
Tackles for a loss-number and ya		1-1
NET YARDS PASSING	149	263
Sacked-vards lost	3-30	2-16
Gross yards passing	179	279
ATT-COMP-INT	30-19-2	31-25-1
Avg gain per pass play	4.5	80
KICKOFFS-F7-TB	3-0-0	7-2-1
PUNTS Number and Average	5-496	1-340
FORTS Number and Average	3-43.0	1-34.0

PUNTS Number and Average					9.6	1-34.0	
			CHARG	ERS			
<b>Rushing</b> Tomlinson Rivers Turner			18 1 1	<b>Yds.</b> 43 6 3	<b>Avg.</b> 2.4 6.0 3.0	11 6 3	<b>TD</b> 0 0 0
<b>Passing</b> Rivers	<b>Att.</b> 30	Comp 19		<b>S-L</b> 3-30	<b>TD Lg</b> 2	<b>j. Int.</b> 2 2	<b>Rtng.</b> 74.2
Receiving Gates Jackson Tomlinson Turner Floyd Neal			No. 7 4 4 2 1	Yds. 77 53 15 14 19	Avg. 11.0 13.3 3.8 7.0 19.0 1.0	22 21 6 12 19 1t	TD 1 0 0 0 0 0 1
<b>Interceptions</b> Hart			Att.	<b>Yds.</b> 20	<b>Avg.</b> 20.0	Long 20	<b>TD</b> 0
<b>Punting</b> Scifres		<b>No.</b> 5	<b>Yds.</b> 248	<b>Avg. N</b> 49.6 39		<b>I-20</b>	Long 61
<b>Punt Returns</b> Sproles		<b>No.</b>	Yds.	<b>Avg.</b> 0.0	<b>FC</b> 0	Long ()	<b>TD</b> 0
<b>Kickoff Retur</b> Turner Sproles	ns		<b>Att.</b> 4 1	<b>Yds.</b> 98 20	<b>Avg.</b> 24.5 20.0	28 20	<b>TD</b> 0 0

Team Statistics (cont.)	Chargers	New England
Had Blocked	- 0	- 0
FGs - PATs Had Blocked	0-0	0-0
Net Punting Average	39.0	34.0
TOTAL RETURN YARDAĞE	138	148
No. and Yards Punt Returns	1-0	2-13
No. and Yards Kickoff Return	s 5-118	3-66
No. and Yards Interception R	eturns 1-20	2-69
PENALTIES Number and Yards	7-75	6-67
FUMBLES Number and Lost	2-1	3-1
TOUCHDOWNS	2	5
Rushing	0	1
Passing	2	1 3
Interceptions	0	1
EXTRA POINTS Made-Attempts	2-2	5-5
Kicking Made-Attempts	2-2	5-5
FIELD GOALS Made-Attempts	0-0	1-2
RED ZONE EFFICIENCY	2-2-100%	2-3-67%
GOAL TO GO EFFICIENCY	1-1-100%	1-1-100%
SAFETIES	0	0
FINAL SCORE	14	38
TIME OF POSSESSION	24:14	35:46

or 1 0332331011				-			55.10
		N	W EN	GLAND			
Rushing Maroney Morris Evans Welker Faulk Brady Gutierrez			15 10 2 1 1 1 2	<b>Yds.</b> 77 51 6 6 4 2 -2	<b>Avg.</b> 5.1 5.1 3.0 6.0 4.0 2.0 -1.0	14 14 4 6 4 2 -1	TD 0 1 0 0 0 0
	<b>tt. C</b> o 31	<b>omp.</b> 25	<b>Yds.</b> 279			<b>g. Int.</b> 4 1	Rtng. 123.0
Receiving Moss Welker Watson Stallworth Faulk Gaffney		1	No. 8 8 5 2 1	Yds. 105 91 49 19 9	Avg. 13.1 11.4 9.8 9.5 9.0 6.0	24 34 14 11 9 6	7D 2 0 1 0 0
<b>Interceptions</b> Thomas Colvin		,	<b>Att.</b> 1  1	<b>Yds.</b> 65 4	<b>Avg.</b> 65.0 4.0	<b>Long</b> 65t 4	<b>TD</b> 1 0
<b>Punting</b> Hanson	No	. <b>\</b>		<b>Avg. N</b> 34.0 3	<b>let TB</b> 4.0 0	<b>I-20</b>	Long 34
<b>Punt Returns</b> Welker Faulk	I	<b>No.</b> 2 0	<b>Yds.</b> 13 0	<b>Avg.</b> 6.5 0.0	<b>FC</b> 0 1	<b>Long</b> 13 0	<b>TD</b> 0 0
Kickoff Returns	<b>i</b>	ı	<b>Att.</b> 3	<b>Yds.</b> 66	<b>Avg.</b> 22.0	Long 28	<b>TD</b> 0



# Green Bay Packers 31, San Diego Chargers 24 Sunday, September 23, 2007 - Lambeau Field (Green Bay, WI)

The Chargers watched a victory slip from their grasp as Brett Favre rallied the Packers from a fourth-quarter 21-17 deficit with a 57 yard touchdown pass to Greg Jennings with 2:03 left to ply in the fourth quarter as Green Bay dealt the Bolts a 31-24 setback before a sellout crowd of 70,733 at historic Lambeau Field...Favre, whose touchdown pass to Jennings was the NFL-record-tying 420th of his career (tying Dan Marino), passed for 369 yards and three touchdowns without any interceptions against the Bolts defense...still down only three points after the TD reception, Philip Rivers attempted to rally the Chargers for

a tying or go-ahead score, but a pass intended for LaDainian Tomlinson was intercepted by Nick Barnett and returned to the Chargers' two-yard line...two plays later the Packers scored to go up 31-21...San Diego did manage to rally for a field goal with 20 seconds left, but Green Bay recovered the onsides kick and ran out the clock for the victory...Rivers had a very good day prior to the interception, completing 75 percent of his passes (27 of 36) for 306 yards and three touchdowns...Antonio Gates led the Bolts with 113 yards receiving, while Tomlinson, Vincent Jackson and Buster Davis all caught touchdown passes.

Score by Quarters	Q1	Q2	Q3	Q4	Total
San Diego Chargers	7	7	7	3	24
Green Bay Packers	3	14	0	14	31

Chargers	1	7:07	V.Jackson 27 yd. pass from P.Rivers (N.Kaeding kick) [9-60, 5:43]
Packers	1	2:40	M.Crosby 28 yd. Field Goal [9-77, 4:27]
Packers	2	11:53	D.Driver 5 yd. pass from B.Favre (M.Crosby kick) [7-49, 3:39]
Packers	2	2:48	B.Franks 5 yd. pass from B.Favre (M.Crosby kick) [10-79, 3:56]
Chargers	2	0:32	C.Davis 9 yd. pass from P.Rivers (N.Kaeding kick) [9-80, 2:16]
Chargers	3	9:02	L.Tomlinson 21 yd. pass from P.Rivers (N.Kaeding kick) [12-80, 5:58]
Packers	4	2:03	G.Jennings 57 yd. pass from B.Favre (M.Crosby kick) [2-57, 0:15]
Packers	4	0:59	B.Jackson 1 yd. run (M.Crosby kick) [2-2, 0:13]
Chargers	4	0:20	N.Kaeding 44 vd. Field Goal [5-43, 0:39]
Attendance -	- 70,	733	



Team Statistics	Chargers	Green Bay
TOTAL FIRST DOWNS	25	20
By Rushing	6	3
By Passing	17	15
By Penalty	2	2
THIRD DOWN EFFICIENCY	5-11-45%	5-11-45%
FOURTH DOWN EFFICIENCY	0-0-0%	0-2-0%
TOTAL NET YARDS	364	405
Total Offensive Plays	66	60
Average gain per offensive play	/ 5.5	6.8
NET YARDS RUSHING	73	42
Total Rushing Plays	28	13
Average gain per rushing play	2.6	3.2
Tackles for a loss-number and y	yards 3-10	0-0
NET YARDS PASSING	291	363
Sacked-yards lost	2-15	2-6
Gross yards passing	306	369
ATT-COMP-INT	36-27-1	45-28-0
Avg gain per pass play	7.7	7.7
KICKOFFS-EZ-TB	5-0-0	6-5-3
PUNTS Number and Average	5-46.0	3-44.0

PUNTS Number and	d Average	5	-46.0	3	-44.0
	CH	ARGERS			
Rushing Tomlinson Turner Neal Rivers	Att 22 2 1	2 62 4 12 L 0	Avg. 2.8 3.0 0.0 -1.0	11 9 0 -1	<b>TD</b> 0 0 0 0 0
Passing Att. Rivers 36	<b>Comp.</b> 27	<b>Yds. S-L</b> 306 2-15		<b>g. Int.</b> 27t 1	<b>Rtng.</b> 116.2
Receiving Gates Jackson Davis Tomlinson Neal Floyd	No 11 6 2 2 2	1 113 5 98 4 31 3 33 2 6	Avg. 10.3 16.3 7.8 11.0 3.0 25.0	26 27t 12 21t 4 25	0 1 1 0 0
<b>Interceptions</b> None	Att	. Yds.	Avg.	Long	TD
<b>Punting</b> Scifres	<b>No.</b> Yds 5 230		<b>Net TB</b> 37.8 0	<b>I-20</b>	Long 61
<b>Punt Returns</b> Sproles	No. Y	<b>/ds. Avg</b> . 3 3.0		Long 3	<b>TD</b> 0
<b>Kickoff Returns</b> Sproles	Att		<b>Avg.</b> 25.3	Long 39	<b>TD</b> 0

<b>Team Statistics (cont.)</b> Had Blocked	Chargers O	<b>Green Bay</b>
FGs - PATs Had Blocked	0-0	0-0
Net Punting Average	37.8	43.0
TOTAL RETURN YARDAGE	3	79
No. and Yards Punt Returns	1-3	4-41
No. and Yards Kickoff Returns	3-76	4-59
No. and Yards Interception Ret	urns 0-0	1-38
PENALTIES Number and Yards	8-70	5-38
FUMBLES Number and Lost	1-0	0-0
TOUCHDOWNS	3	4
Rushing	0	1
Passing	3	3
EXTRA POINTS Made-Attempts	3-3	4-4
Kicking Made-Attempts	3-3	4-4
FIELD GOALS Made-Attempts	1-1	1-1
RED ZONE EFFICIENCY	2-2-100%	3-5-60%
GOAL TO GO EFFICIENCY	1-1-100%	3-4-75%
SAFETIES	0	0
FINAL SCORE	24	31
TIME OF POSSESSION	32:15	27:45

		GREEN B	AY			
<b>Rushing</b> Jackson Grant Wynn Favre	A	Att. 1 6 3 2 2	/ds. 22 10 9 1	<b>Avg.</b> 3.7 3.3 4.5 0.5	8 5 5 2	1 0 0 0
Passing Att Favre 4		<b>Yds.</b> 369	<b>S-L</b> 2-6	<b>TD Lg</b> 3 57	<b>. Int.</b> 7t 0	<b>Rtng.</b> 110.3
Receiving Driver Jones Jennings Lee Jackson Wynn Franks Grant	1		/ds. 126 79 82 44 22 14 5	Avg. 21.0 13.2 20.5 11.0 7.3 4.7 5.0 -3.0	Long 46 26 57t 18 16 9 5t -3	1 0 1 0 0 0 0
<b>Interceptions</b> Barnett	A	\tt. \	<b>/ds.</b> 38	<b>Avg.</b> 38.0	Long 38	<b>TD</b>
<b>Punting</b> Ryan		<b>'ds. Av</b> 132 44			<b>I-20</b> 3	Long 54
<b>Punt Returns</b> Woodson	<b>No.</b>		<b>Avg.</b> 10.3	<b>FC</b> 0	Long 13	<b>TD</b> 0
<b>Kickoff Returns</b> Williams	A	۱ <b>tt.</b> ۱	<b>/ds.</b> 59	<b>Avg.</b> 14.8	Long 24	<b>TD</b> 0



# Kansas City Chiefs 30, San Diego Chargers 16 Sunday, September 30, 2007 - Qualcomm Stadium (San Diego, CA)

The Chargers let one slip through their grasp, blowing a 16-6 halftime lead and being outscored 24-0 in the second half as the Kansas City Chiefs dealt the Bolts a shocking 30-16 loss before a crowd of 65,175 at Qualcomm Stadium...the Chargers were unable to take advantage of a 132-yard performance by LaDainian Tomlinson and Kansas City capitalized on four San Diego turnovers...the Bolts led 16-6 at the half on a five-yard TD run by Tomlinson and three Nate Kaeding field goals, including a home career-long of 51 yards, but Kansas City scored their six points following a fumble and an interception...things began to unravel for the Chargers in the second half...Kansas City kicked a field goal in the latter half of the third quarter to cut the lead to 16-9...on the following drive, Philip Rivers had a pass intended for Tomlinson picked off by Derrick Johnson and three plays later Tony Gonzalez

caught a 22-yard touchdown pass to knot the score at 16-16...after San Diego's offense went three-and-out, Kansas City got the ball back and dealt the Bolts a devastating blow...facing a 3rd-and-19 from their own 49-yard line, rookie WR Dwayne Bowe caught a slant pass and broke two tackles for a 51-yard touchdown catch-and-run to put the Chiefs up 23-16..after trading possessions, the Chargers appeared to catch a break in the fourth quarter when a pass deflection by Quentin Jammer turned into an interception by Clinton Hart, but three plays after the pick, Rivers was sacked and stripped by Johnson and Chrisfs cornerback Tyron Brackenidge picked up the fumble and raced 51 yards for the game-deciding score...The Chargers attempted a late rally, but Kansas City stopped them on downs at the five-yard line and held on for the win.



Score by Quarters
Kansas City Chiefs
San Diego Chargers

Charge Charge Chiefs Charge	Prs	1 1 2 2 2 2 2 3	8:19 3:56 11:10 6:55
Chiefs		2	1:20
Charge		2	0:00
Chiefs		3	5:28
Chiefs		3	1:50
Chiefs		4	11:46
Chiefs		4	7:24
Attend	lance -	- 65 1	75

6 10 14 30 6 0 0 16 N.Kaeding 24 yd. Field Goal (12-66, 6:41)

LTomlinson 5 yd. run (N.Kaeding kick) [5-55, 3:02]
D.Rayner 21 yd. Field Goal [7-9], 3:41]
NKaeding 51 yd. Field Goal [4-3, 2:20]
D.Rayner 25 yd. Field Goal [6-41, 2:55]
N.Kaeding 38 yd. Field Goal [8-58, 1:20]
D.Rayner 41, Field Goal [9-57, 3:50]
T.Gonzalez 22 yd. pass from D.Huard (D.Rayner kick) [3-36, 0:39]

D.Bowe 51 yd. pass from D.Huard (D.Rayner kick) [8-77, 3:24] T.Brackenridge 50 yd. fumble return (D.Rayner kick)

Team Statistics TOTAL FIRST DOWNS	Kansas City	Chargers 19
By Rushing	5	19
By Passing	12	10
By Penalty	0	0
THIRD DOWN EFFICIENCY	4-11-36%	3-12-25%
FOURTH DOWN EFFICIENCY	0-0-0%	0-1-0%
TOTAL NET YARDS	390	333
Total Offensive Plays	59	67
Average gain per offensive pla		5.0
NET YARDS RUSHING	126	133
Total Rushing Plays	28	24
Average gain per rushing play	4.5	5.5
Tackles for a loss-number and		3-5
NET YARDS PASSING	264	200
Sacked-yards lost	2-20	1-11
Gross yards passing	284	211
ATT-COMP-INT	29-17-2	42-21-2
Avg gain per pass play	8.5	4.7
KICKOFFS-EZ-TB	7-5-1	4-2-1
PUNTS Number and Average	4-51.0	4-38.8

KANSAS CITY								
<b>Rushing</b> Johnson Bennett Huard		25 1 2	<b>Yds.</b> 123 6 -3	<b>Avg.</b> 4.9 6.0 -1.5	37 6 -1	<b>TD</b> 0 0		
Passing Att Huard 29				<b>TD Lg</b> 2 5.	<b>i. Int.</b>	<b>Rtng.</b> 86.0		
Receiving Bowe Gonzalez Johnson Wilson		<b>No.</b> 8 5 3	<b>Yds.</b> 164 71 25 24	<b>Avg.</b> 20.5 14.2 8.3 24.0	51t 22t 14 24	1 1 0 0		
<b>Interceptions</b> Johnson Law		<b>Att.</b> 1  1	<b>Yds.</b> 6 2	<b>Avg.</b> 6.0 2.0	<b>Long</b> 6 2	<b>TD</b> 0 0		
<b>Punting</b> Colquitt	<b>No.</b> 4			<b>let TB</b> 9.0 1	<b>I-20</b>	Long 61		
<b>Punt Returns</b> None	No.	Yds.	Avg.	FC	Long	TD		
<b>Kickoff Returns</b> Drummond		<b>Att.</b> 3	<b>Yds.</b> 50	<b>Avg.</b> 16.7	Long 17	<b>TD</b> 0		

Team St	atistics (cont.)	Kansas City	Chargers
	d Blocked	Ō	_ 0
FG:	s - PATs Had Blocked	0-0	0-0
	: Punting Average	39.0	33.8
TOTAL R	ETURN ŸARDAĞE	58	206
	and Yards Punt Returns	0-0	3-28
No.	and Yards Kickoff Returns	3-50	6-161
	and Yards Interception Ret		2-17
	ES Number and Yards	4-28	4-21
	S Number and Lost	1-0	2-2
TOUCHE	OWNS .	3	1
	shing	0 2 1 3-3	1
	sing	2	0
	nbles	1	0
	OINTS Made-Attempts	3-3	1-1
	king Made-Attempts	3-3	1-1
	DALS Made-Attempts	3-3	3-3
	NE EFFICIENCY	0-2-0%	1-3-33%
	GO EFFICIENCY	0-2-0%	1-3-33%
SAFETIE		.0	.0
FINAL SO		30	16
TIME OF	POSSESSION	30:05	29:55

CHARGERS

<b>Rushing</b> Tomlinson Davis Neal Turner	20 1 1 2	Yds. 132 4 -1 -2	6.6 4.0 -1.0 -1.0	37 4 -1 0	1 0 0 0
Passing Att. Rivers 42	Comp. Yds 21 21		<b>TD Lg</b> 0 3	<b>j. Int.</b> 9 2	Rtng. 44.8
Receiving Gates Tomlinson Jackson Floyd Neal Sproles Davis	No. 6 5 3 2 1	<b>Yds.</b> 79 22 52 28 8 14 8	Avg. 13.2 4.4 17.3 9.3 4.0 14.0 8.0	27 10 39 17 9 14 8	TD 0 0 0 0 0 0 0 0 0 0 0 0 0 0 0 0 0 0 0
<b>Interceptions</b> Hart McCree	Att. 1 1	<b>Yds.</b> 18 -1	<b>Avg.</b> 18.0 -1.0	18 -1	<b>TD</b> 0 0
<b>Punting</b> Scifres	<b>No.</b> Yds. 4 155		let TB 3.8 1	<b>I-20</b>	Long 42
<b>Punt Returns</b> Sproles	No. Yds. 3 28		<b>FC</b>	Long 20	<b>TD</b> 0
<b>Kickoff Returns</b> Sproles	<b>Att.</b> 6	<b>Yds.</b> 161	<b>Avg.</b> 26.8	Long 42	<b>TD</b> 0



# San Diego Chargers 41, Denver Broncos 3 Sunday, October 7, 2007 - Invesco Field (Denver, CO)

The Chargers ended a three-game losing streak in convincing fashion, handing the Broncos a devastating 41-3 setback before a sellout crowd of 76,879 at Invesco Field. the Chargers rushed for a season-high 214 yards, got a near-perfect passing day from Philip Rivers and took advantage of three Broncos turnovers...the Bolts scored first when Rivers scored the first rushing touchdown of his career on a two-yard naked bootleg on San Diego's first offensive possession...on the ensuing kick-off, Carlos Polk delivered a bone-jarring hit on return-man Brian Clark, forcing a fumble in the process...Brandon Siler recovered the bouncing ball and 23 yards later, he dove for the front left pylon of the end zone and San Diego scored its second touchdown in a span of 11 seconds to go up 14-0...the Chargers would go on to add a pair of second quarter field goals and led 20-3 at the half...San Diego tacked on two more

scores in the third quarter, opening the period with a 73-yard touch-down drive and a nine-yard TD catch by Antonio Gates, then adding a second score on a 15-yard catch by Vincent Jackson after Marlon McCree stalled a Broncos drive with an interception at the two-yard line...Michael Turner closed out the scoring and delivered the final blow with a 74-yard TD run in the fourth quarter...the win was San Diego's second in a row in Denver, marking their first back-to-back wins in the Mile High city since 1967-68...t was Denver's worst home loss in 41 years...the Chargers' 38-point win tied for the fifth-largest margin of victory in team history and it was the second-largest on the road...t was the Chargers' biggest win ever over the Broncos in Denver..San Diego led 20-3 at halftime, their 17-point margin after 30 minutes being their best ever in the Mile High City.

Score by Quarters	Q1	Q2	Q3	Q4	Total
San Diego Chargers	14	6	14	7	41
Denver Broncos	0	3	0	0	3

Team Statistics

Chargers Chargers Chargers Broncos Chargers Chargers Chargers	1 2 2 2 3 3	6:26 6:15 11:23 1:15 0:00 9:20 0:07	PRivers 2 yd. run (N.Kaeding kick) [8-71, 4:14] B.Siler 23 yd. fumble return (N.Kaeding kick) N.Kaeding 26 yd. Field Goal [13-83, 6:57] J.Elam 30 yd. Field Goal [10-45, 5:13] N.Kaeding 45 yd. Field Goal [5-52, 1:15] A.Gates 9 yd. pass from P.Rivers (N.Kaeding kick) [8-73, 5:40] V.Jackson 15 yd. pass from P.Rivers (N.Kaeding kick) [10-79, 6:09]
	-		
Chargers	4	9:42	M.Turner 74 yd. run (N.Kaeding kick) [2-86, 0:44]
Attendance -	- 76.	879	

Denver

Charners



realli Statistics	Delivei	Cilargers
TOTAL FIRST DOWNS	20	17
By Rushing	7	4
By Passing	12	11
By Penalty	1	2
THIRD DOWN EFFICIENCY	6-10-60%	6-13-46%
FOURTH DOWN EFFICIENCY	0-0-0%	0-3-0%
TOTAL NET YARDS	484	296
Total Offensive Plays	55	57
Average gain per offensive pla	ay 8.8	5.2
NET YARDS RUSHING	214	72
Total Rushing Plays	37	20
Average gain per rushing play	5.8	3.6
Tackles for a loss-number and	l yards 5-15	3-5
NET YARDS PASSING	270	224
Sacked-yards lost	0-0	1-8
Gross yards passing	270	232
ATT-COMP-INT	18-13-0	36-23-1
Avg gain per pass play	15.0	6.1
KICKOFFS-EZ-TB	7-6-4	2-2-0
PUNTS Number and Average	3-37.0	3-50.0

	CHA	ARGERS			
Rushing Turner Tomlinson Neal Sproles Volek Rivers	Att. 10 21 1 2 2 2	<b>Yds.</b> 147 67 3 2 -2 -3	Avg. 14.7 3.2 3.0 2.0 -1.0 -1.5	74t 11 3 2 -1 2t	1 0 0 0 0
Passing Att. Rivers 18		<b>/ds. S-L</b> 270 0-0	<b>TD Lg</b> 2	<b>j. Int.</b> 5 0	<b>Rtng.</b> 151.4
<b>Receiving</b> Gates Jackson Tomlinson	<b>No.</b> 7 3 3	<b>Yds.</b> 113 84 73	<b>Avg.</b> 16.1 28.0 24.3	34 45 36	<b>TD</b> 1 1 0
<b>Interceptions</b> McCree	Att.	<b>Yds.</b> 19	<b>Avg.</b> 19.0	Long 19	<b>TD</b> 0
<b>Punting</b> Scifres	No. Yds. 2 111		<b>let TB</b> 4.3 1	<b>I-20</b>	Long 60
<b>Punt Returns</b> Sproles	<b>No.</b> Yd	ls. Avg. 27 13.5	<b>FC</b> 0	Long 23	<b>TD</b> 0
<b>Kickoff Returns</b> Sproles	<b>Att.</b> 2	<b>Yds.</b> 49	<b>Avg.</b> 24.5	Long 27	<b>TD</b> 0

Team Statistics (cont.)	Denver	Chargers
Had Blocked	1	- 0
FGs - PATs Had Blocked	0-0	0-0
Net Punting Average	24.3	41.0
TOTAL RETURN YARDAĞE	95	88
No. and Yards Punt Returns	2-27	1-18
No. and Yards Kickoff Returns	2-49	3-70
No. and Yards Interception Ret	urns 1-19	0-0
PENALTIES Number and Yards	6-45	3-18
FUMBLES Number and Lost	0-0	3-2
TOUCHDOWNS	5	0
Rushina	5 2 2 1	Ó
Passing	2	Ó
Fumbles	1	Ó
EXTRA POINTS Made-Attempts	5-5	0-0
Kicking Made-Attempts	5-5	0-0
FIELD GOALS Made-Attempts	2-2	1-1
RED ZONE EFFICIENCY	3-5-60%	0-2-0%
GOAL TO GO EFFICIENCY	0-0-0%	0-0-0%
SAFETIES	0	0
FINAL SCORE	41	3
TIME OF POSSESSION	32:53	27:07

	DENVER								
<b>Rushing</b> Henry Cutler Young	At 1	tt. <b>Yds.</b> 16 65 3 7 1 0	4.1 2.3	<b>Long</b> 15 5 0	<b>TD</b> 0 0 0				
<b>Passing Att.</b> Cutler 36	<b>Comp.</b> 23	<b>Yds. S</b> -232 1-		<b>Lg. Int.</b> 26 1	<b>Rtng.</b> 70.6				
Receiving Marshall Martinez Young Scheffler Graham Stokley Jackson	N	o. Yds. 7 72 6 70 4 20 2 37 2 10 1 14 1 9	10.3 11.7 5.0 18.5 5.0 14.0	26 23 9 19 5 14	TD 0 0 0 0				
<b>Interceptions</b> None	At	t. Yds.	Avg.	Long	TD				
<b>Punting</b> Sauerbrun	No. Yd			B I-20	Long 53				
<b>Punt Returns</b> Martinez	<b>No.</b>	Yds. Avg 18 18.		Long 18	<b>TD</b> 0				
<b>Kickoff Returns</b> Clark	At	t. <b>Yds.</b> 3 70		Long 26	<b>TD</b> 0				



# San Diego Chargers 28, Oakland Raiders 14 Sunday, October 14, 2007 - Qualcomm Stadium (San Diego, CA)

The Bolts rode a team-record-tying four touchdown performance by the reigning NFL MVP, LaDainian Tomlinson, to knock off their archrivals, the Oakland Raiders, 28-14 at Qualcomm Stadium...the Bolts took an early 7-0 lead, driving 80 yards on the opening series of the game with Tomlinson scoring his first touchdown from three yards out...after a Dratyon Florence interception on Oakland's third offensive play of the game, the Chargers countered three plays later as Tomlinson scored his second touchdown of the day, this one from 27 yards out, and the Bolts extended their lead to 14-0...the score remained as such until midway through the second quarter when Philip Rivers threw an errant pass in an attempt to avoid a sack and it was returned 66 yards for a touchdown by the Raiders' Thomas Howard...a pivotal series of plays occurred at the end of the first half with the score still 14-7...cornerback Quentin Jammer made a touchdown-saving tackle of Robert Curry at the one-yard line after a 31-yard catch and run...Jammer's play

was followed by successive sacks by Shawne Merriman and Shaun Phillips, the second of which came with a forced fumble that gave the ball back to the Bolts, allowing them to hang on to their seven-point lead...the Chargers defense opened the third guarter with a three-andout and the offense rewarded that effort with a 68-yard TD drive that ended with Tomlinson's third TD of the day, a 13 yarder that stretched the lead to 21-7...the Bolts had a chance to ice the game early in the fourth guarter, but after Nate Kaeding missed a 50-yard field goal, Oakland drove for a touchdown to narrow the gap to 21-14...during that drive, Oakland converted two 3rd-and-7s, a 3rd-and-14, a 4th-and-12, and they scored on a 4th-and-1...San Diego answered though on its very next possession, driving 85 yards in six plays and Tomlinson's fourth TD of the day (41 yards) put the game out of reach...Tomlinson finished the day with 198 yards rushing and San Diego's defense recorded five sacks, including 2.5 by Merriman and 2.0 by Phillips.



Oakland Raiders San Diego Chargers					
Chargers Chargers Raiders Chargers Raiders Chargers Attendance	1 2 3 4 - 67,5	9:24 6:51 6:54 9:42 5:18 2:43			

4	0	7	7	28	
	I Tomline	2 2 1/6	t run (N	Vandina	kick) [11-80, 5:36]
					a kick) [3-39. 1:28]
					urn (S.Janikowski kick)
					g kick) [6-68, 3:46]
					per (S.Janikowski kick) [17-60, 8:04]
	THAIRING T	yu. pa.	22 110111	n.calhch	pc: (2.30:11100V311:11CN) [17 00, 0.04]

Total

L.Tomlinson 41 yd. run (N.Kaeding kick) [6-85, 2:35]

Team Statistics (cont.)

Manumaleuna

Team Statistics	Oakland	Chargers
TOTAL FIRST DOWNS	18	18
By Rushing	3	10
By Passing	13	8
HIRD DOWN EFFICIENCY FOURTH DOWN EFFICIENCY TOTAL NET YARDS Total Offensive Plays Average gain per offensive play NET YARDS RUSHING Total Rushing Plays Average gain per rushing play Tackles for a loss-number and ye NET YARDS PASSING Sacked-yards lost Gross yards passing ATT-COMP-INT	2 5-14-36% 2-3-67% 245 66 3.7 43 24 1.8	0 6-12-50% 0-0-0% 362 53 6.8 206 32 6.4 1-1 156 0-0 156 21-14-1
Avg gain per pass play	4.8	7.4
KICKOFFS-EZ-TB	3-2-1	5-0-0
PUNTS Number and Average	4-43.0	4-35.5

Had Blocked FGs - PATS Had Blocked Net Punting Average Not All Returns YaRDAGE No. and Yards Punt Returns No. and Yards Vickoff Returns No. and Yards Kirkoff Returns No. and Yards Interception Returns Pen Returns No. and Yards Interception Returns Robert State State FUNDELS Number and Lost TOUCHDOWNS Rushing Passing Interceptions EXTRA POINTS Made-Attempts Kicking Made-Attempts FIELD GOALS Made-Attempts FIELD GOALS Made-Attempts Red ZONE EFFICIENCY GOAL TO GO EFFICIENCY SAFETIES FINAL SCORE TIME OF POSSESSION	0 0-0 35.8 140 0-0 4-74 5 1-66 8-68 2-1 2-2 2-2 0-1 1-2-50% 1-2-50% 14 31:12	0 0 0 0 0 0 0 0 0 0 0 0 0 0 0 0 0 0 0

Oakland

Chargers

OAKLAND							
<b>Rushing</b> Jordan Fargas Lechler Culpepper		18 2 1 3	<b>Yds.</b> 42 10 -4 -5	<b>Avg.</b> 2.3 5.0 -4.0 -1.7	6 7 -4 5	<b>TD</b> 0 0 0 0 0	
Passing Att Culpepper 3				<b>TD Lg</b>		<b>Rtng.</b> 68.4	
Receiving Curry Jordan Williams Porter Miller Higgins Fargas		No. 6 6 3 3 2	<b>Yds.</b> 73 46 35 28 17 14 16	Avg. 12.2 7.7 11.7 9.3 5.7 7.0 16.0	31 11 15 16 12 16 16	TD 0 0 0 0 1 0	
<b>Interceptions</b> Howard		Att.	<b>Yds.</b> 66 6	<b>Avg.</b> 6.0	Long 66t	<b>TD</b>	
<b>Punting</b> Lechler	<b>No.</b> 4			<b>let TB</b> 5.8 0	<b>I-20</b> 0	Long 62	
<b>Punt Returns</b> Carr	<b>No.</b> 0	<b>Yds.</b> 0	<b>Avg.</b> 0.0	<b>FC</b> 3	Long ()	<b>TD</b> 0	
<b>Kickoff Returns</b> Carr		<b>Att.</b> 4	<b>Yds.</b> 74	<b>Avg.</b> 18.5	Long 29	<b>TD</b> 0	

		CHARG	ERS			
Rushing Tomlinson Turner Rivers Davis		Att. 24 5 2	Yds. 198 8 1 -1	<b>Avg.</b> 8.3 1.6 0.5 -1.0	41t 2 2 -1	<b>TD</b> 4 0 0 0
Passing Att Rivers 2:			<b>S-L</b> 0-0	<b>TD L</b> c 2	<b>j. Int.</b> 8 1	<b>Rtng.</b> 68.8
Receiving Gates Tomlinson Davis Floyd Manumaleuna Jackson Neal		No. 3 3 2 2 2 1 1	<b>Yds.</b> 58 16 30 25 18 5 4	Avg. 19.3 5.3 15.0 12.5 9.0 5.0 4.0	28 12 18 16 12 5 4	TD 0 0 0 0 0 0 0 0 0 0 0 0 0 0 0 0 0 0 0
<b>Interceptions</b> Florence Cromartie		<b>Att.</b> 1 1	<b>Yds.</b> 0 0	<b>Avg.</b> 0.0 0.0	Long () ()	<b>TD</b> 0 0
<b>Punting</b> Scifres	<b>No.</b> 4			let TB 5.5 0	<b>I-20</b>	Long 41
<b>Punt Returns</b> Sproles	<b>No.</b> 3	<b>Yds.</b> 29	<b>Avg.</b> 9.7	<b>FC</b> 0	Long 21	<b>TD</b> 0
Kickoff Returns Sproles		Att.	<b>Yds.</b> 18	<b>Avg.</b> 18.0	Long 18	<b>TD</b> 0



# San Diego Chargers 35, Houston Texans 10 Sunday, October 28, 2007 - Qualcomm Stadium (San Diego, CA)

The Chargers climbed back over .500 for the first time since opening day with a resounding 35-10 win over the Houston Texans...the Chargers got big days from Antonio Gates and Antonio Cromartie, who each scored a pair of touchdowns in the win...Gates got things going early when he and Philip Rivers took advantage of a busted coverage by the Texans defense and connected on a 49-yard touchdown pass play...after a three-and-out by the Bolts defense, the Chargers caught a huge break when the Texans long snapper put a punt snap way over the head of punter Matt Turk and the ball rolled all the way to the end zone where it was scooped up by Cromartie for a touchdown and a 14-0 lead... Houston answered with a field goal to cut the lead to 14-3, but on the Chargers' next drive, Rivers and Gates connected again, this time from 31 yards out and the Bolts went up 21-10...on the touchdown catch, Gates went over 4,000 yards receiving for his career...four plays after the Gates touchdown, Cromartie stepped in front of a Matt

Schaub pass and followed a convoy of blockers across the field and down the sideline 70 yards to the end zone for his second touchdown of the game and the Bolts lead was extended to 28-3...Cromartie wasn't done there however...on the fifth play of Houston's next drive, facing a third-and-seven, Cromartie stepped in front of yet another Schaub pass and intercepted his second of the day...eight plays later, Rivers threw a 14-yard touchdown pass to Chris Chambers, playing in his first career game for the Chargers, and the Bolts led 35-3...Houston would add a late fourth quarter touchdown, but the Chargers would prevail, 35-10...San Diego's defense and special teams both played huge roles in the win...the Chargers came away with five takeaways in the game, including four interceptions and the fumble...in the kicking game, the Chargers' coverage units pinned the Texans back all afternoon, forcing them to start five drives following punts and three drives following kickoffs inside the 20.

Score by Quarters	Q1	Q2	Q3	Q4	Total
Houston Texans	0	3	0	7	10
San Diego Chargers	14	21	0	0	35

Criargers	1	5:49
Chargers	1	3:38
Texans	2	14:07
Chargers	2	12:00
Chargers	2	9:52
Chargers	2	2:31
Texans	4	4:40
Attendance -	- 60,	439

A.Gates 49 yd. pass from P.Rivers (N.Kaeding kick) [4-80, 2:03] A.Cromartie fumble recovery in end zone (N.Kaeding kick) K.Brown 40 yd. Field Goal [10-56, 4:31] A.Gates 31 yd. pass from P.Rivers (N.Kaeding kick) [4-64, 2:07]

A.Cromartie 70 yd. interception return (N.Kaeding kick) C.Chambers 14 yd. pass from P.Rivers (N.Kaeding kick) [8-51, 4:58] J.Dreessen 28 yd. pass from S.Rosenfels (K.Brown kick) [12-94, 6:53]



Team Statistics	Houston	Chargers
TOTAL FIRST DOWNS	22	11
By Rushing	. 8	5
By Passing	13	5
By Penalty	1	1
THIRD DOWN EFFICIENCY	8-15-53%	3-9-33%
FOURTH DOWN EFFICIENCY	0-1-0%	0-0-0%
TOTAL NET YARDS	367	237
Total Offensive Plays	75	40
Average gain per offensive play	4.9	5.9
NET YARDS RUSHING	115	109
Total Rushing Plays	29	28
Average gain per rushing play	4.0	3.9
Tackles for a loss-number and v	ards 1-2	1-3
NET YARDS PASSING	252	128
Sacked-yards lost	1-1	1-2
Gross yards passing	253	130
ATT-COMP-INT	45-28-4	11-7-0
Avg gain per pass play	5.5	10.7
KICKOFFS-EZ-TB		
	3-0-0	6-3-0
PUNTS Number and Average	4-43.3	5-52.8

PUNTS Number and Average		4-4	+3.3	5	-52.8	
HOUSTON						
<b>Rushing</b> Echemandu Dayne Rosenfels Turk		10 17 1 1	<b>Yds.</b> 62 47 6 0	<b>Avg.</b> 6.2 2.8 6.0 0.0	20 12 6 0	<b>TD</b> 0 0 0 0 0
PassingAttRosenfels2Schaub1	7 1	7 176	<b>S-L</b> 1-1 0-0	TD Lg 1 2 0 1	8 2	<b>Rtng.</b> 63.2 31.2
Receiving Walter Jones Daniels Anderson Leach Echemandu Dreessen Davis Putzier Dayne		No. 7 5 4 3 3 2 1 1 1 1	Yds. 77 51 35 25 17 11 28 6 5 -2	Avg. 11.0 10.2 8.8 8.3 5.7 5.5 28.0 6.0 5.0 -2.0	Long 15 22 11 15 9 7 28t 6 5	TD 0 0 0 0 0 0 0 0 0 0 0 0 0 0 0 0 0 0 0
<b>Interceptions</b> None		Att.	Yds.	Avg.	Long	TD
<b>Punting</b> Turk	<b>No.</b> 4			let TB 4.0 1	<b>I-20</b>	Long 54
<b>Punt Returns</b> Jones	<b>No.</b> 3	<b>Yds.</b> 13	<b>Avg.</b> 4.3	<b>FC</b> 0	Long 7	<b>TD</b> 0
Kickoff Returns		Att.	Yds.	Ava.	Long	TD

98

Davis Jones

	Houston	Chargers
Had Blocked FGs - PATS Had Blocked NGT PUNTING Average TOTAL RETURN YARDAGE No. and Yards Punt Returns No. and Yards Vint Returns No. and Yards Interception Returns PENALITES Number and Yards FUMBLES Number and Lost TOUCHDOWNS Rushing Passing Interceptions	0 0-0 34.0 130 3-13 6-117 0-0 5-31 1-1 1 0	0-0 0-0 50.2 167 2-17 2-54 4-96 3-46 0-0 5 0
Fumbles EXTRA POINTS Made-Attempts Kicking Made-Attempts Kicking Made-Attempts FIELD GOALS Made-Attempts RED ZONE EFFICIENCY GOAL TO GO EFFICIENCY SAFETIES FINAL SCORE TIME OF POSSESSION	0 1-1 1-1 1-1 0-0-0% 0-0-0% 0 10 36:32	1 5-5 0-0 1-2-50% 0-1-0% 0 35 23:28

			CHARG	ERS			
Rushing Tomlinson Turner Rivers Neal Sproles		ı	Att. 17 4 4 2 1	<b>Yds.</b> 90 10 5 2	5.3 2.5 1.3 1.0 2.0	20 5 8 2	TD 0 0 0 0
<b>Passing</b> Rivers	<b>Att.</b>	<b>Comp.</b> 7	<b>Yds.</b> 130	<b>S-L</b> 1-2	<b>TD</b> 3 4	<b>Lg. Int.</b> 9 0	Rtng 143.9
<b>Receiving</b> Gates Chambers Manumaleuna Tomlinson		I	No. 3 2 1	<b>Yds.</b> 92 35 2	Avg. 30.7 17.5 2.0 1.0	Long 49t 21 2 1	<b>TD</b> 2 1 0 0
Interceptions	;	ı	Att.	Yds.	Avg.	Long	TD

Manumaleuna Tomlinson		1	2	2.0 1.0	2	0
Interceptions Cromartie Cooper Weddle		Att. 2 1 1 1	<b>Yds.</b> 91 5	<b>Avg.</b> 45.5 5.0 0.0	<b>Long</b> 70t 5 0	<b>TD</b> 1 0 0
<b>Punting</b> Scifres	<b>No.</b> 5	<b>Yds.</b> 264		<b>Net TB</b> 0.2 0	<b>I-20</b> 5	Long 63
<b>Punt Returns</b> Sproles	<b>No.</b> 2	<b>Yds.</b>	<b>Avg.</b> 8.5	<b>FC</b> 0	Long 10	<b>TD</b> 0
<b>Kickoff Returns</b> Sproles		<b>Att.</b> 2	<b>Yds.</b> 54	<b>Avg.</b> 27.0	Long 31	<b>TD</b> 0



# Minnesota Vikings 35, San Diego Chargers 17 Sunday, November 4, 2007 - Metrodome (Minneapolis, MN)

Despite an NFL-record 109-yard touchdown return by Antonio Cromatite following a missed field goal, the San Diego Chargers fell to the Minnesota Vikings by a score of 35-17...Minnesota countered Cromartie's achievement with a record-breaker of its own as rookie running back Adrian Peterson rushed for an NFL-record 296 yards and the Vikings as a team rushed for 378 yards, the second most in an NFL game since 1970...the game was tight for the entire first half, but San Diego appeared to catch a huge break at the end of the second quarter when the Vikings attempted a 57-yard field goal that fell short...unbeknownst to some of the Minnesota players, Cromartie was stationed underneath the goalpost where he fielded the missed kick and then went racing

down the sideline behind a convoy of blockers for his record TD...instead of gaining momentum off the score, it was Minnesota instead that got hot in the third quarter..they outscored the Bolts 14-0, scoring on two long touchdowns, one by Peterson and another by Sidney Rice, to take a 21-14 lead..the Chargers kicked a field goal early in the fourth quarter to get within four points at 21-17 and then got the ball back after a Peterson fumble, but the Bolts were unable to take advantage of the turnover and Minnesota made them pay with Peterson's third touchdown of the game and the Vikings went on to win the game, 35-17.



Score by Quarters
San Diego Chargers
Minnesota Vikings

Chargers	1	5:44
Vikings	1	2:49
Chargers	2	0:00
Vikings	3	12:44
Vikings	3	3:07
Chargers	4	14:09
Vikings	4	7:44
Vikings	4	4:28
Attendance	-63,0	)43

Q1	Q2	Q3	Q4	Total
7	7	0	3	17
7	0	14	14	35

LTomlinson 1 yd. run (N.Kaeding kick) [10-53, 5:39]
APeterson 1 yd. run (RLongwell kick) [5-39, 2:55]
ACromartie 109 yd. field goal retum (N.Kaeding kick)
APeterson 64 yd. run (R.Longwell kick) [6-83, 2:16]
SRice 40 yd. pass from Bollinger (R.Longwell kick) [6-81, 3:37]
N.Kaeding 36 yd. Field Goal [10-63, 3:58]
APeterson 46 yd. run (R.Longwell kick) [1-46, 0:10]
C.Taylor 2 yd. run (R.Longwell kick) [3-40, 3:02]

Team Statistics TOTAL FIRST DOWNS	Chargers 14	Minnesota 26
By Rushing	4	14
By Passing	7	8
By Penalty	3	4
THIRD DOWN EFFICIENCY	4-16-25%	6-13-46%
FOURTH DOWN EFFICIENCY	0-1-0%	1-1-100%
TOTAL NET YARDS	229	528
Total Offensive Plays	63	66
Average gain per offensive play	3.6	8.0
NET YARDS RUSHING	42	378
Total Rushing Plays	20	43
Average gain per rushing play	2.1	8.8
Tackles for a loss-number and y		4-7
NET YARDS PASSING	187	150
Sacked-yards lost	1-10	1-8
Gross yards passing	197	158
ATT-COMP-INT	42-19-1	22-13-0
Avg gain per pass play	4.3	6.5
KICKOFFS-EZ-TB	3-3-1	6-4-2
PUNTS Number and Average	8-54.9	5-44.6

<b>Team Statistics (cont.)</b> Had Blocked FGs - PATs Had Blocked	Chargers 0 0-0	Minnesota 0 0-0
Net Punting Average	45.0	38.8
TOTAL RETURN YARDAGE	151	139
No. and Yards Punt Returns	2-29	4-59
No. and Yards Kickoff Returns	4-122	2-80
No. and Yards Interception Ret	urns 0-0	1-0
PENALTIES Number and Yards	10-67	11-81
FUMBLES Number and Lost	3-1	2-2
TOUCHDOWNS	2	5
Rushing Passing	0	4 1
Other (Blocked Kicks, etc.)	1	0
EXTRA POINTS Made-Attempts	2-2	5-5
Kicking Made-Attempts	2-2	5-5
FIELD GOALS Made-Attempts	1-1	0-1
RED ZONE EFFICIENCY GOAL TO GO FFFICIENCY	1-3-33% 1-1-100%	2-3-67% 2-3-67%
SAFETIES	0	0
FINAL SCORE	17	35
TIME OF POSSESSION	25:53	34:07

CHARGERS						
<b>Rushing</b> Tomlinson Rivers Turner		Att. 16 3 1	<b>Yds.</b> 40 5 -3	<b>Avg.</b> 2.5 1.7 -3.0	Long 11 5 -3	<b>TD</b> 1 0 0
Passing Att. Rivers 42	Comp 19			<b>TD Lg</b> 0 2.		<b>Rtng.</b> 49.4
Receiving Tomlinson Chambers Naanee Osgood Manumaleuna Jackson Gates		No. 6 5 2 2 2 1	<b>Yds.</b> 37 59 39 23 13 16 10	Avg. 6.2 11.8 19.5 11.5 6.5 16.0 10.0	10 19 22 15 7 16 10	TD 0 0 0 0 0 0 0 0 0 0 0 0 0 0 0 0 0 0 0
<b>Interceptions</b> None		Att.	Yds.	Avg.	Long	TD
<b>Punting</b> Scifres	<b>No.</b> 8		<b>Avg. N</b> 54.9 45	<b>et TB</b> 5.0 1	<b>I-20</b> 5	Long 65
<b>Punt Returns</b> Sproles	<b>No.</b> 2	<b>Yds.</b> 29	<b>Avg.</b> 14.5	<b>FC</b> 0	Long 19	<b>TD</b> 0
<b>Kickoff Returns</b> Sproles		<b>Att.</b> 4	<b>Yds.</b> 122	<b>Avg.</b> 30.5	Long 43	<b>TD</b> 0

	N	IINNESO	TA			
Rushing Peterson Taylor Jackson Richardson Bollinger		30 2	96 60 19 4	<b>vg. L</b> 9.9 6.7 9.5 4.0 1.0	.ong 64t 34 10 4 -1	3 1 0 0
PassingAtt.Jackson12Bollinger10	6	<b>Yds.</b> 63 95	S-L TE 0-0 ( 1-8 ]	19	0 (	<b>tng.</b> 65.6 33.3
Receiving Rice Ferguson Taylor Shiancoe Peterson Wade	N	4 3 2 2 1	66 1 24 23 1 14 19 1	<b>vg. L</b> 6.5 8.0 1.5 7.0 9.0 2.0	40t 11 16 8 19	1 0 0 0 0
<b>Interceptions</b> Gordon	А	<b>tt. Y</b>		<b>vg. L</b> 0.0	ong (	<b>TD</b> 0
<b>Punting</b> Kluwe		ds. Av		<b>TB</b> 0	1-20 Lo	<b>ng</b> 68
<b>Punt Returns</b> Moore	<b>No.</b>		<b>Avg. F</b> 14.8	2 L	ong 42	<b>TD</b>
Kickoff Returns Allison	A	<b>tt. Y</b>		<b>vg. L</b> 0.0	ong 62	<b>TD</b>

# 2007 IN REVIEW

# San Diego Chargers 23, Indianapolis Colts 21 Sunday, November 11, 2007 - Qualcomm Stadium (San Diego, CA)

On a cool and rainy night in San Diego, the Chargers knocked off the defending Super Bowl Champion Indianapolis Colts before a National TV audience on NBC's Sunday Night Football...Darren Sproles electrified the crowd with two long touchdown returns, including an 89-yarder on the game's opening kickoff and Antonio Cromartie did his part by intercepting Peyton Manning a team-record-tying three times as part of a six interception night for the Bolts...the Chargers had complete command of the game early as Sproles scored on the kickoff and then on a 45-yard punt return later in the first quarter...Cromartie recorded all three of his interceptions in

the first half, the third of which resulted in a four-yard touchdown run by LaDainian Tomlinson that gave the Bolts a 23-0 lead. the defending champs rallied though with a 21-0 run through the rest of the game that fell short only when Adam Vinatieri missed a potential game-winning 29-yard field goal to the right...Clinton Hart sealed the victory for San Diego with an interception on the game's final play...San Diego tied its team record with the six picks on the night...for Manning, the six INTs were a career high.

Score by Quarters	Q1	Q2	Q3	Q4	Total
Indianapolis Colts	0	7	0	14	21
San Diego Chargers	16	7	0	0	23

Chargers	1	14:4/
Charger	1	7:14
Chargers	1	5:55
Chargers	2	8:47
Colts	2	2:42
Colts	4	14:53
Colts	4	14:28
Attendance	-67.72	16

D.Sproles 89 yd. kickoff return (N.Kaeding kick) [0-0, 0:13] N.Kaeding 33 yd. Field Goal [6-17, 2:14]
D.Sproles 45 yd. punt return (pass failed)
L.Tomlinson 4 yd. run (N.Kaeding kick) [12-45, 5:31]
R.Wayne 8 yd. pass from P.Manning (A.Vinatieri kick) [12-67, 6:0
K.Keith 7 yd. pass from P.Manning (P.Manning-B.Fletcher pass) [1
G.Brackett fumble recovery in end zone (run failed)



Team Statistics	Indianapolis	Chargers
TOTAL FIRST DOWNS	25	11
By Rushing	4	4
By Passing	19	7
By Penalty	2	0
THIRD DOWN EFFICIENCY	10-19-53%	3-11-27%
FOURTH DOWN EFFICIENCY	1-1-100%	1-1-100%
TOTAL NET YARDS	386	177
Total Offensive Plays	84	50
Average gain per offensive play	4.6	3.5
NET YARDS RUSHING	75	91
Total Rushing Plays	26	24
Average gain per rushing play	2.9	3.8
Tackles for a loss-number and y		3-5
NET YARDS PASSING	311	86
Sacked-yards lost	2-17	2-18
Gross yards passing	328	104
ATT-COMP-INT	56-34-6	24-13-2
Avg gain per pass play	5.4	3.3
KICKOFFS-EZ-TB	4-1-0	5-0-0
PUNTS Number and Average	2-34.0	5-45.0
Had Blocked	0	0
FGs - PATs Had Blocked	0-0	0-0
Net Punting Average	11.5	46.0

			INDIAN	ADOLIC			
<b>Rushing</b> Addai Keith			Att. 22 4	Yds. 56 19	<b>Avg.</b> 2.5 4.8	<b>Long</b> 10 9	<b>TD</b> 0 0
<b>Passing</b> Manning	<b>Att.</b> 56	Comp 34			<b>TD Lg</b> 2	<b>g. Int.</b> 9 6	<b>Rtng.</b> 49.4
Receiving Wayne Fletcher Thorpe Moorehead Utecht Addai Keith			No. 10 8 5 4 3 3	<b>Yds.</b> 140 55 41 39 30 16 7	Avg. 14.0 6.9 8.2 9.8 10.0 5.3 7.0	39 12 10 16 11 12 7t	TD 1 0 0 0 0 0 0 1
<b>Interceptions</b> Session			<b>Att.</b> 2	<b>Yds.</b> 3	<b>Avg.</b> 1.5	Long 3	<b>TD</b> 0
<b>Punting</b> Smith		<b>No.</b> 2	<b>Yds.</b> 68		<b>let TB</b> 1.5 0	<b>I-20</b>	Long 40
<b>Punt Returns</b> Thorpe		<b>No.</b> 2	<b>Yds.</b> -5	<b>Avg.</b> -2.5	<b>FC</b> 0	Long -2	<b>TD</b> 0
Kickoff Return Thorpe	ns		<b>Att.</b> 5	<b>Yds.</b> 101	<b>Avg.</b> 20.2	Long 40	<b>TD</b> 0

Team Statistics (cont.)	Indianapolis	Chargers
TOTAL RETURN YARDAGE	_ 99	223
No. and Yards Punt Returns	25	1-45
No. and Yards Kickoff Returns		4-129
No. and Yards Interception Re		6-49
PENALTIES Number and Yards	4-21	10-78
FUMBLES Number and Lost	0-0	2-1
TOUCHDOWNS	3	3
Rushing	0	1
Passing	2	0
Fumbles	2	0
Punt Returns	Ō	0 1 1
Kickoff Returns	ñ	ī
EXTRA POINTS Made-Attempts	2-3	2-3
Kicking Made-Attempts	1-1	2-2
Passing Made-Attempts	1-1	0-1
Rushing Made-Attempts	0-1	0-0
FIELD GOALS Made-Attempts	0-2	1-1
RED ZONE FEEICIENCY	2-4-50%	1-2-50%
GOAL TO GO EFFICIENCY	1-1-100%	1-1-100%
SAFETIES	U	U
FINAL SCORE	21	23
TIME OF POSSESSION	36:12	23:48

			CHAR	GERS			
<b>Rushing</b> Tomlinson Neal Rivers			Att. 21 2 1	<b>Yds.</b> 76 15 0	<b>Avg.</b> 3.6 7.5 0.0	16 10 0	<b>TD</b> 1 0 0
	<b>tt.</b> 24	Comp			<b>TD Lg</b> 0 1	<b>j. Int.</b> 9 2	<b>Rtng.</b> 30.6
Receiving Tomlinson Gates Jackson Chambers Naanee			No. 4 3 2 2 2	<b>Yds.</b> 21 26 28 17 12	5.3 8.7 14.0 8.5 6.0	12 14 19 12 9	<b>TD</b> 0 0 0 0 0 0
Interceptions Cromartie Phillips Wilhelm Hart			Att. 3 1 1	<b>Yds.</b> 27 18 4 0	9.0 18.0 4.0 0.0	21 18 4 0	<b>TD</b> 0 0 0 0 0
<b>Punting</b> Scifres	1	<b>No.</b> 5	<b>Yds.</b> 225		<b>let TB</b> 6.0 0	<b>I-20</b>	Long 61
<b>Punt Returns</b> Sproles		<b>No.</b>	<b>Yds.</b> 45 4	<b>Avg.</b> 5.0	<b>FC</b>	Long 45t	TD 1
<b>Kickoff Returns</b> Sproles Neal			<b>Att.</b> 3 1	<b>Yds.</b> 125 4	<b>Avg.</b> 41.7 4.0	Long 89t 4	<b>TD</b> 1 0



# Jacksonville Jaguars 24, San Diego Chargers 17 Sunday, November 18, 2007 - Jacksonville Municipal Stadium (Jacksonville, FL)

The San Diego Chargers absorbed a tough defeat, falling 24-17, at the hands of the Jacksonville Jaguars.—Philip Rivers posted his second 300-yard game of the season, but it wasn't enough as two fourth-quarter interceptions and several untimely penalties by the Bolts proved costly... Jacksonville scored the first 10 points of the game and led 17-3 at the half...the Chargers scored a touchdown on the opening drive of the third quarter on a six-yard run by LaDainian Tomlinson...the drive was aided by a 20-yard catch by Vincent Jackson and a 34-yard catch and run by Tomlinson on a screen...after a three-and-out by the defense, the Bolts

were unable to capitalize, opting to punt while facing a fourth-and-two at the Jags' 39-yard line...it took Jacksonville just five plays to make the Bolts pay, scoring a touchdown on a one-yard pass to Mercedes Lewis and the Jags reclaimed a 14-point lead..the Chargers scored a late touchdown on a 24-yard pass from Rivers to Antonio Gates to cut the deficit in half, but a last-gasp drive to tie the game fell short when Rivers was intercepted by Sammy Knight with 1.26 left to play in the fourth quarter and Jacksonville held on for the win.



San Diego Ch Jacksonville .		
Jaguars Jaguars Chargers Jaguars Chargers Jaguars Chargers Attendance	1 2 2 3 3 4 - 66,7	9:12 0:40 9:58 5:25 13:19 5:02 5:06

Score by Quarters

Q1	Q2	Q3	Q4	Total
0	3	7	7	17
10	7	7	0	24

Team Statistics (cont.)

J.Scobee 48 yd. Field Goal [12-46, 5:48] M.Jones-Drew 1 yd. run (J.Scobee kick) [11-48, 5:19] N.Kaeding 23 yd. Field Goal [12-75, 5:42] R.Williams 36 yd. pass from D.Garrard [J.Scobee kick) [9-73, 4:33] L.Tomlinson 6 yd. run (N.Kaeding kick) [5-60, 1:41] M.Lewis 1 yd. pass from D.Garrard (J.Scobee kick) [5-87, 2:59] A.Gates 24 yd. pass from P.Rivers (N.Kaeding kick) [7-90, 1:57]

Chargers

Jacksonville

Team Statistics TOTAL FIRST DOWNS	Chargers 18	Jacksonville 18
By Rushing By Passing	6 11	8 9
By Penalty	1	ĺ
THIRD DOWN EFFICIENCY	4-12-33%	5-14-36%
FOURTH DOWN EFFICIENCY	1-2-50%	2-2-100%
TOTAL NET YARDS	388	311
Total Offensive Plays	60	61
Average gain per offensive play	6.5	5.1
NET YARDS RUSHING	79	122
Total Rushing Plays	20	37
Average gain per rushing play	4.0	3.3
Tackles for a loss-number and y		1-5
NET YARDS PASSING	309	189
Sacked-yards lost	0-0	0-0
Gross yards passing	309	189
ATT-COMP-INT	40-22-2	24-15-0
Avg gain per pass play	7.7	7.9
KICKOFFS-EZ-TB	4-0-0	5-3-2
PUNTS Number and Average	4-44.8	5-40.6

Had Blocked	U	0
FGs - PATs Had Blocked	0-0	0-0
Net Punting Average	35.3	37.2
TOTAL RETURN YARDAGE	32	148
No. and Yards Punt Returns	3-17	2-38
No. and Yards Kickoff Returns	2-15	4-71
No. and Yards Interception Return		2-39
PENALTIES Number and Yards	4-31	5-42
FUMBLES Number and Lost	0-0	0-0
TOUCHDOWNS	2	3
Rushing	1	1
Passing	1	2
EXTRA POINTS Made-Attempts	2-2	3-3
Kicking Made-Attempts	2-2	3-3
FIELD GOALS Made-Attempts	1-1	1-1
RED ZONE EFFICIENCY	1-2-50%	2-2-100%
GOAL TO GO EFFICIENCY	1-2-50%	2-2-100%
SAFETIES	0	0
FINAL SCORE	17	24
TIME OF POSSESSION	27:03	32:57
IVCKZUNAII	LE	

			CHAR	GERS			
<b>Rushing</b> Tomlinson Rivers Neal			16 2 2	<b>Yds.</b> 62 16	<b>Avg.</b> 3.9 8.0 0.5	19 10 1	<b>TD</b> 1 0 0
	<b>tt.</b> 40	Comp 22			TD Lg		<b>Rtng.</b> 67.6
Receiving Tomlinson Chambers Gates Davis Naanee Sproles Jackson			No. 5 4 4 3 3 2 1	<b>Yds.</b> 93 93 54 39 10 0 20	Avg. 18.6 23.3 13.5 13.0 3.3 0.0 20.0	35 44 24t 16 4 0 20	TD 0 0 1 0 0 0
Interceptions None			Att.	Yds.	Avg.	Long	TD
<b>Punting</b> Scifres		<b>No.</b> 4			<b>let TB</b> 5.3 0	<b>I-20</b>	Long 63
<b>Punt Returns</b> Sproles		<b>No.</b> 3	<b>Yds.</b> 17	<b>Avg.</b> 5.7	<b>FC</b> 0	Long 7	<b>TD</b> 0
<b>Kickoff Return</b> Sproles	s		<b>Att.</b> 2	<b>Yds.</b> 15	<b>Avg.</b> 7.5	Long 15	<b>TD</b> 0

	JACKSO	NVILLE			
<b>Rushing</b> Taylor Jones-Drew Garrard	<b>Att.</b> 20 12 5	<b>Yds.</b> 85 33 4	<b>Avg.</b> 4.3 2.8 0.8	Long 13 13 15 7	0 1 0
<b>Passing</b> Att. Garrard 24	Comp. Yd: 15 18				<b>ing.</b> 14.8
Receiving Wrighster Northcutt Williams Wilford Estandia Jones-Drew Lewis	No. 5 3 2 2 1 1	<b>Yds.</b> 47 36 62 31 8 4	9.4 12.0 31.0 15.5 8.0 4.0 1.0	Long 36 36 22 36t 16 8 4 1t	0 0 1 0 0 0
<b>Interceptions</b> Nelson Knight	<b>Att.</b> 1  1	<b>Yds.</b> 34 5	<b>Avg.</b> 34.0 5.0	Long 34 5	0 0
<b>Punting</b> Podlesh	<b>No. Yds.</b> 5 203		<b>let TB</b> 7.2 0	1-20 Lo	<b>ng</b> 49
<b>Punt Returns</b> Northcutt	<b>No. Yds.</b> 2 38		<b>FC</b> 0	<b>Long</b> 1	<b>TD</b>
<b>Kickoff Returns</b> Jones-Drew	<b>Att.</b> 4	<b>Yds.</b> 71	<b>Avg.</b> 17.8	Long 7	<b>TD</b>



# San Diego Chargers 32, Baltimore Ravens 14 Sunday, November 25, 2007 - Qualcomm Stadium (San Diego, CA)

The Chargers reclaimed sole possession of first place in the AFC West after handing the Baltimore Ravens a 32-14 setback at Qualcomm Stadium...after a scoreless first quarter, things heated up in the second...Baltimore answered a San Diego field goal with a touchdown by Willis McGahee to take a 7-3 lead but the ensuing kickoff traveled out of bounds and it started a string of events that would see the Chargers outscore Baltimore 22-0 over the final 9:59 of the guarter...the Chargers took advantage of the kickoff mistake and scored a touchdown to take the lead seven plays later on a 35-yard pass from Philip Rivers to Antonio Gates...then on the third play of the Ravens' next drive, Shawne Merriman recorded a sack and forced fumble against Kyle Boller and Margues Harris recovered for the Chargers...four plays later, Nate Kaeding's 46-yard field goal stretched the lead to 12-7...a three-and-out by the defense, capped by an eight-yard sack by Jacques Cesaire on third down, set the stage for another touchdown drive, this one traveling 49 yards in nine

plays with the Bolts scoring on a five-yard pass from Rivers to Chris Chambers...Baltimore's Mike Anderson couldn't handle the kickoff after the Chambers TD and right before the end of the half, San Diego made them pay with another Kaeding field goal and the Chargers led 22-7 at the half...the Chargers came roaring out of the locker room in the third quarter, taking the opening drive 72 yards down the field and Rivers' third TD pass of the game and second to Gates (25 yards) gave the home side a 29-7 lead...Baltimore did manage a touchdown to get within 29-14, but Kaeding's career-high-tying fourth field goal of the day in the fourth quarter from 41 yards, all but put things out of reach...Gates finished the day with 105 yards and two touchdowns receiving, while LaDainian Tomlinson rushed for 77 yards and became the 23rd back in NFL history to rush for more than 10,000 career yards...San Diego's defense recorded

four sacks and held Baltimore to 210 yards of total offense.

Score by Quarters	Q1	Q2	Q3	Q4	Total
Baltimore Ravens	0	7	7	0	14
San Diego Chargers	0	22	7	3	32

Chargers Ravens Chargers Chargers Chargers Chargers Chargers Ravens Chargers	2 2 2 2 2 2 2 3 3	13:11 9:59 7:16 5:09 0:25 0:03 11:30 5:39 8:41	N.Kaeding 27 yd. Field Goal [10-47, 4:31] W.McGahee 1 yd. run (M.Stover kick) [6-37, 3:12] A.Gates 35 yd. pass from P.Rivers (kick aborted) [7-60, 2:43] N.Kaeding 46 yd. Field Goal [4-2, 0:43] C.Chambers 5 yd. pass from P.Rivers (N.Kaeding kick) [9-49, 3:22] N.Kaeding 41 yd. Field Goal [3-11, 0:22] A.Gates 25 yd. pass from P.Rivers (N.Kaeding kick) [6-72, 3:30] L.McClain 13 yd. pass from K.Boller (M.Stover kick) [11-69, 5:51] N.Kaeding 41 yd. Field Goal [11-65, 6:11]
Attendance –			N.Kaeding 41 yd. Field Goal [11-65, 6:11]
Attenuance -	- 05,5	10/	

AST	
	1
	4
	400
D. L.:	

Team Statistics	Baltimore	Chargers
TOTAL FIRST DOWNS	19	18
By Rushing	4	3
By Passing	12	13
By Penalty	3	2
THIRD DÓWN EFFICIENCY	5-12-42%	7-15-47%
FOURTH DOWN EFFICIENCY	0-1-0%	1-1-100%
TOTAL NET YARDS	210	332
Total Offensive Plays	57	65
Average gain per offensive play	3.7	5.1
NET YARDS RUSHING	56	83
Total Rushing Plays	20	30
Average gain per rushing play	2.8	2.8
Tackles for a loss-number and yards	4-11	3-6
NET YARDS PASSING	154	249
Sacked-yards lost	4-37	0-0
Gross yards passing	191	249
ATT-COMP-INT	33-21-0	35-25-0
Avg gain per pass play	4.2	7.1
KIČKOFFS-EZ-TB	3-1-0	8-2-1
PUNTS Number and Average	6-37.0	4-48.0

PUN I S Number and	a Average	6-37.0	4-48.0
	BALTI	MORE	
<b>Rushing</b> McGahee Smith	<b>Att.</b> 17 3	<b>Yds. Avg.</b> 59 3.5 -1.0	Long TD 13 1 2 0
Passing Att. Boller 33	Comp. Yds 21 19	s. S-L TD I 1 4-37 1	<b>Lg. Int. Rtng.</b> 23 0 89.3
Receiving Mason Smith Darling Clayton McGahee McClain Anderson Sypniewski Vickers	No. 7 4 2 2 1 1 1	Yds.         Avg.           99         14.1           28         7.0           24         12.0           15         7.5           2         1.0           13         13.0           9         9.0           2         2.0           -1         -1.0	Long TD  23 0 11 0 133 0 8 0 1 0 13t 1 9 0 2 0 -1 0
<b>Interceptions</b> None	Att.	Yds. Avg.	Long TD
<b>Punting</b> Koch	<b>No. Yds.</b> 6 222	<b>Avg. Net TE</b> 37.0 34.2	
<b>Punt Returns</b> Figurs	No. Yds.	<b>Avg. FC</b> 0.0 1	Long TD
<b>Kickoff Returns</b> Figurs Anderson	<b>Att.</b> 6 1	<b>Yds. Avg.</b> 152 25.3 0.0	<b>Long TD</b> 57 0 0 0

Team Statistics (cont.) Had Blocked FGs - PAIS Had Blocked Net Punting Average TOTAL RETURN YARDAGE No. and Yards Funt Returns No. and Yards Kickoff Returns No. and Yards Kickoff Returns No. and Yards Interception Returns PENALTIES Number and Yards FUMBLES Number and Lost TOUCHDOWNS Rushing Passing EXTRA POINTS Made-Attempts Kicking Made-Attempts Rushing Made-Attempts FIELD GOALS TO GO EFFICIENCY SAFETIES FINAL SCORE	Baltimore 0 0-0-0 34.2 152 0-0 7-152 0-0 3-30 3-2 1 1 2-2 2-2 0-0 0-00 2-2-100% 1-1-100%	Chargers 0 43.0 43.0 76 4-17 2-59 0-0 6-60 3 0 3 2-3 2-2 0-1 4-4 1-2-59% 1-1-100%
TIME OF POSSESSION	28:05	31:55

	c	HARGERS			
Rushing Tomlinson Rivers Turner Sproles		tt. Yds. 24 77 2 3 2 2 2 1	Avg. 3.2 1.5 1.0 0.5	2 1 1	<b>TD</b> 0 0 0 0
<b>Passing Att.</b> Rivers 35	<b>Comp.</b> 25	<b>Yds. S</b> -249 0-		<b>g. Int.</b> 35t 0	<b>Rtng</b> 119.8
Receiving Gates Tomlinson Jackson Jambers Naanee Davis Manumaleuna	N	6 105 6 105 5 65 5 22 1 8 1 4 1 0		35t 15 31 7 8 4	7D 2 0 0 1 0 0
<b>Interceptions</b> None	At	tt. Yds.	Avg.	Long	TD
<b>Punting</b> Scifres		<b>Is. Avg.</b> 92 48.0	<b>Net TB</b> 43.0 1		Long 70
<b>Punt Returns</b> Sproles Osgood	<b>No.</b> 3 1	Yds. Avg 17 5. 0 0.	7 1	<b>Long</b> 7 0	<b>TD</b> 0 0
Kickoff Returns	At	tt. Yds.	<b>Avg.</b> 29.5	Long	<b>TD</b>



# San Diego Chargers 24, Kansas City Chiefs 10 Sunday, December 2, 2007 - Arrowhead Stadium (Kansas City, MO)

The Chargers rode a huge defensive effort that included a season-high eight sacks, three interceptions and a total of four forced turnovers as they won a key AFC West game at Kansas City to take a two-game lead in the division with four weeks left to play...Shawne Merriman had a season-high three sacks and Antonio Cromartie picked off two passes in the end zone to help with the winning effort...LaDainian Tomlinson rushed for 177 yards, scoring twice in the second half on runs of 31

and 28 yards to break a 10-10 tie and give the Bolts the victory...it was a historic day for Tomlinson, who topped 1,000 rushing yards for the seventh consecutive season and scored the 110th and 111th rushing touchdowns of his career to bypass his childhood hero, Walter Payton, for third place on the NFL's all-time list...San Diego overcame cold and blustery conditions, winning on a day when the wind-chill dropped the gameday temperature to 24 degrees.



Score by Quarters
San Diego Chargers
Kansas City Chiefs

Chargers         1         5:24           Chiefs         2         5:23           Chargers         2         3:29           Chargers         3         12:16           Chargers         4         10:15           Attendance         74:874
Attendance — 74,874

Q1	Q2	Q3	Q4	Total
3	7	7	7	24
3	7	0	0	10

J.Carney 38 yd. Field Goal [6-44, 2:18] N.Kaeding 25 yd. Field Goal [9-63, 5:26] J.Allen 2 yd. pass from D.Huard [J.Carney kick] [10-64, 5:53] V.Jackson 38 yd. pass from P.Rivers [N.Kaeding kick] [5-51, 1:54] L.Tomlinson 31 yd. run [N.Kaeding kick] [4-58, 1:19] L.Tomlinson 28 yd. run (N.Kaeding kick] [6-80, 2:40]

<b>Team Statistics</b> TOTAL FIRST DOWNS By Rushing	Chargers 12 6	Kansas City
By Passing By Penalty	5 1	12 2
THIRD DOWN EFFICIENCY FOURTH DOWN EFFICIENCY TOTAL NET YARDS	4-14-29% 0-0-0% 330	6-18-33% 2-4-50% 268
Total Offensive Plays Average gain per offensive play NET YARDS RUSHING	191	73 3.7 88
Total Rushing Plays Average gain per rushing play Tackles for a loss-number and y		24 3.7 0-0
NET YARDS PASSING Sacked-yards lost Gross yards passing	139 3-18 157	180 9-47 227
ATT-COMP-INT  Avg gain per pass play KICKOFFS-EZ-TB	21-10-1 5.8 5-0-0	40-21-3 3.7 3-0-0
PUNTS Number and Average	7-42.3	6-46.3

Team Statistics (cont.)	Chargers	Kansas City
Had Blocked	0	0
FGs - PATs Had Blocked	0-0	0-0
Net Punting Average	33.6	42.5
TOTAL RETURN YARDAĞE	97	118
No. and Yards Punt Returns	3-3	3-41
No. and Yards Kickoff Returns	3-62	5-77
No. and Yards Interception Retu		1-0
PENALTIES Number and Yards	6-36	6-44
FUMBLES Number and Lost	2-0	1-1
TOUCHDOWNS	- 3	1
Rushina	2	ō
Passing	ī	ĭ
EXTRA POINTS Made-Attempts	3-3	1-1
Kicking Made-Attempts	3-3	1-1
FIELD GOALS Made-Attempts	1-2	1-1
RED ZONE FEFICIENCY	0-1-0%	1-2-50%
GOAL TO GO EFFICIENCY	0-1-0%	1-1-100%
SAFETIES	0 1 0 %	0
FINAL SCORE	24	10
TIME OF POSSESSION	26:02	33:58
THAIR OL LOSSESSION	20.02	00.00

		CHAR	GERS			
<b>Rushing</b> Tomlinson Turner Rivers		<b>Att.</b> 23 7 2	<b>Yds.</b> 177 16 -2	<b>Avg.</b> 7.7 2.3 -1.0	34 4 -1	<b>TD</b> 2 0 0
Passing Att		0. Yds 0 15		<b>TD</b> Lg		<b>Rtng.</b> 68.9
Receiving Tomlinson Chambers Manumaleuna Jackson Neal Gates		No. 3 2 2 1 1	<b>Yds.</b> 20 50 48 38 2 -1	Avg. 6.7 25.0 24.0 38.0 2.0 -1.0	15 37 40 38t 2 -1	TD 0 0 0 1 0
<b>Interceptions</b> Cromartie Florence		<b>Att.</b> 2	<b>Yds.</b> 28 4	Avg. 14.0 4.0	28 4	<b>TD</b> 0 0
<b>Punting</b> Scifres	<b>No.</b> 7	<b>Yds.</b> 296		let TB 3.6 1	<b>I-20</b>	Long 63
<b>Punt Returns</b> Sproles Osgood	<b>No.</b> 2		<b>Avg.</b> 1.5 0.0	<b>FC</b> 0 0	<b>Long</b> 3 0	<b>TD</b> 0 0
<b>Kickoff Returns</b> Sproles Cromartie		<b>Att.</b> 2 1	<b>Yds.</b> 40 22 2	<b>Avg.</b> 20.0 2.0	24 22	<b>TD</b> 0 0

		KANSAS	CITY			
<b>Rushing</b> Smith Harris Wilson		Att. 21 2 1	<b>Yds.</b> 83 5	<b>Avg.</b> 4.0 2.5 0.0	Long 15 3 0	<b>TD</b> 0 0 0
Passing Att. Huard 34 Thigpen 66 Kennison 0	19	186 41	<b>S-L</b> 7-38 1-9 1-0	1 3: 0 2: 0 0	1 2	Rtng. 56.7 18.8 0.0
Receiving Gonzalez Bowe Smith Harris Parker Webb Allen		No. 10 5 2 1 1 1	Yds. 140 55 1 19 7 3 2	Avg. 14.0 11.0 0.5 19.0 7.0 3.0 2.0	31 22 5 19 7 3 2t	TD 0 0 0 0 0 0
<b>Interceptions</b> Law		Att.	<b>Yds.</b> ()	<b>Avg.</b> 0.0	Long ()	<b>TD</b> 0
<b>Punting</b> Colquitt				<b>let TB</b> 2.5 1	<b>I-20</b>	Long 81
<b>Punt Returns</b> Kennison	<b>No.</b> 3	<b>Yds.</b> 41	<b>Avg.</b> 13.7	<b>FC</b> 0	Long 21	<b>TD</b> 0
<b>Kickoff Returns</b> Webb McBride Sippio		Att. 3 1	<b>Yds.</b> 57 14 6	Avg. 19.0 14.0 6.0	25 14 6	<b>TD</b> 0 0 0 0



# San Diego Chargers 23, Tennessee Titans 17 (OT) Sunday, December 9, 2007 - LP Field (Nashville, TN)

The Chargers overcame a very slow start and rallied from a 14-point fourth-quarter deficit for an improbable 23-17 overtime win on the road over the Tennessee Titans before a sellout crowd of 69,143 at Nashville's LP Field...the Chargers, who were held to 110 yards of total offense through the first three guarters, rallied for two touchdowns in the fourth quarter and one in overtime while gaining 231 yards during that stretch...Philip Rivers threw two touchdown passes in the fourth guarter, the first to LaDainian Tomlinson and the second to Antonio Gates to tie the game with nine seconds left...Rivers was playing on a badly sprained left knee and missed most of the game's second quarter, but he managed to drive the team 80 yards in 14 plays for the gametying score...the Chargers sustained several other costly injuries in the

game, including leading sacker Shawne Merriman, who had two sacks before he was forced from the game with a knee injury on a guestionable hit after a play was over, and starting fullback Lorenzo Neal...in overtime, San Diego was forced to punt on its first possession, but a terrific punt by Mike Scifres combined with outstanding coverage by Kassim Osgood and Antonio Cromartie pinned the Titans back at their own two...after a defensive three-and-out, the Chargers got the ball back and drove 48 yards for the game-winning score, doing so on a 16yard run by Tomlinson 7:31 into the extra period...the aforementioned Cromartie had an interception early in the game, his team-record-tying ninth of the season.

Score by Quarters	Q1	Q2	Q3	Q4	OT	Total
San Diego Chargers	0	0	-3	14	6	23
Tennessee Titans	3	0	7	7	0	17

Titans	1	5:19
Chargers	3	11:43
Titans	3	5:17
Titans	4	14:21
Chargers	4	7:29
Chargers	4	0:09
Chargers	5	7:29
Attendance -	- 69	143

R.Bironas 44 yd. Field Goal [4-3, 1:59] N.Kaeding 20 yd. Field Goal [5-39, 2:00] C.Brown 7 yd. run (R.Bironas kick) [4-19, 2:00] L.White 7 yd. run (R.Bironas kick) [7-42, 4:06] L.Tomlinson 7 yd. pass from P.Rivers (N.Kaeding kick) [4-48, 1:32] A.Gates 2 yd. pass from P.Rivers (N.Kaeding kick) [14-80, 2:15]

L.Tomlinson 16 yd. run (6-48, 3:15) [6-48, 3:15]



Team Statistics TOTAL FIRST DOWNS	Chargers 20	Tennessee
By Rushing	6	7
By Passing	14	6
By Penalty	0	0
THIRD DOWN EFFICIENCY	6-18-33%	6-17-35%
FOURTH DOWN EFFICIENCY	1-1-100%	0-0-0%
TOTAL NET YARDS	341	240
Total Offensive Plays	77	63
Average gain per offensive play	4.4	3.8
NET YARDS RUSHING	148	131
Total Rushing Plays	30	37
Average gain per rushing play	4.9	3.5
Tackles for a loss-number and y		0-0
NET YARDS PASSING	193	109
Sacked-yards lost	5-35	2-10
Gross yards passing	228	119
ATT-COMP-INT	42-21-3	24-14-2
Avg gain per pass play	4.1	4.2
KICKOFFS-EZ-TB	4-0-0	5-2-2
PUNTS Number and Average	8-47.8	8-44.1

			CHAR	GERS			
Rushing Tomlinson Rivers Turner Volek			26 1 2	Yds. 146 2 1 -1	<b>Avg.</b> 5.6 2.0 0.5 -1.0	32 2 2 -1	1 0 0 0
<b>Passing</b> Rivers Volek	<b>Att.</b> 40 2	<b>Comp</b> 2:	1 228		<b>TD Lg</b> 2 2 0		<b>Rtng.</b> 65.4 0.0
Receiving Gates Tomlinson Chambers Jackson Davis Pinnock			<b>No.</b> 6 5 4 3 2 1	<b>Yds.</b> 57 27 90 47 2	9.5 5.4 22.5 15.7 1.0 5.0	17 9 28 29 5	1 1 0 0 0
<b>Interceptions</b> Cromartie Wilhelm			<b>Att.</b> 1  1	<b>Yds.</b> 0 0	<b>Avg.</b> 0.0 0.0	Long 0 0	<b>TD</b> 0 0
<b>Punting</b> Scifres		<b>No.</b> 8			let TB 1.0 1	<b>I-20</b>	Long 60
<b>Punt Returns</b> Davis		<b>No.</b> 3	<b>Yds.</b> 44	<b>Avg.</b> 14.7	<b>FC</b> 3	Long 24	<b>TD</b> 0
<b>Kickoff Return</b> Cromartie Turner	ns		<b>Att.</b> 2 1	<b>Yds.</b> 45 26	<b>Avg.</b> 22.5 26.0	<b>Long</b> 26 26	<b>TD</b> 0 0

Team Statistics (cont.)	Chargers	Tennessee
Had Blocked	- 0	0
FGs - PATs Had Blocked	0-0	0-0
Net Punting Average	41.0	38.6
TOTAL RETURN YARDAĞE	115	160
No. and Yards Punt Returns	3-44	3-34
No. and Yards Kickoff Returns	3-71	4-93
No. and Yards Interception Retu	ırns 2-0	3-33
PENALTIES Number and Yards	4-30	4-21
FUMBLES Number and Lost	0-0	0-0
TOUCHDOWNS	3	2
Rushing	1	2 2 0
Passing	2	0
EXTRA POINTS Made-Attempts	2-2	2-2
Kicking Made-Attempts	2-2	2-2
FIELD GOALS Made-Attempts	1-1	1-2
RED ZONE EFFICIENCY	3-4-75%	2-3-67%
GOAL TO GO EFFICIENCY	2-3-67%	2-2-100%
SAFETIES	0	0
FINAL SCORE	23	17
TIME OF POSSESSION	31:18	36:13

	1	TENNES	SEE			
<b>Rushing</b> White Brown Young	A	30 5 2	<b>Yds.</b> 113 16 2	<b>Avg.</b> 3.8 3.2 1.0	25 7t	<b>TD</b> 1 1 0
Passing Att. Young 21 Collins 3	. 13	<b>Yds.</b> 121 -2	<b>S-L</b> 1-5 1-5	TD Lg 0 17 0 -2	7 2	<b>Rtng.</b> 38.1 42.4
Receiving Williams White Scaife Brown Hartsock Moulds Gage Barclay	ı	No. 3 2 2 2 2 2 1 1	Yds. 30 24 14 11 6 15 12 7	Avg. 10.0 12.0 7.0 5.5 3.0 15.0 12.0 7.0	Long 17 15 9 13 5 15 12 7	TD 0 0 0 0 0 0
<b>Interceptions</b> Harper Lowry Griffin	A	1 1 1	<b>Yds.</b> 32 1 0	<b>Avg.</b> 32.0 1.0 0.0	32 1 0	<b>TD</b> 0 0 0
<b>Punting</b> Hentrich			<b>vg. N</b> o 4.1 38		<b>I-20</b>	Long 57
<b>Punt Returns</b> Barclay	<b>No.</b> 3	<b>Yds.</b> 34	<b>Avg.</b> 11.3	<b>FC</b> 1	Long 19	<b>TD</b> 0
Kickoff Returns Barclay	A	<b>4</b>	<b>Yds.</b> 93	<b>Avg.</b> 23.3	Long 29	<b>TD</b> 0



# San Diego Chargers 51, Detroit Lions 14 Sunday, December 16, 2007 - Qualcomm Stadium (San Diego, CA)

The Chargers routed the Detroit Lions, 51-14, to improve to 9-5 and claim their second straight AFC West title and their third in the last four years...it was the most points scored by the Bolts in a game since 1985...LaDainian Tomlinson and Darren Sproles each rushed for over 100 yards and scored a pair of touchdowns in the win...they became the first pair of Chargers running backs ever to rush for more than 100 yards in the same game and the first two RBs to each score two rushing TDs in the same game since 1982...as a team, the Bolts rushed for 274 yards, the second-highest figure in team history...San Diego's defense forced six Lions turnovers, registering five interceptions and a fumble

recovery...it also limited Detroit to 26 yards rushing in the game...five different Chargers had picks, the first time that had happened in a game in more than 27 years...Shaun Phillips returned one of the interceptions for a touchdown and Antonio Cromartie had his 10th of the season to set a new team record...the Chargers didn't even punt until late in the third quarter, scoring on their first seven offensive possessions...the Chargers led 17-0 after one quarter, 27-0 before Detroit got on the scoreboard for the first time and 34-7 at the half...San Diego's 41:32 time of possession was its highest in a game since 1992.



	Detroit Lions		
ŀ	San Diego Cha	argers	
	Chargers Chargers Chargers Chargers Chargers Lions Chargers Chargers Lions Chargers Chargers Chargers Lions Chargers Attendance Attendance	1 1 1 2 2 2 2 2 2 3 3 3	10:04 3:06 1:13 8:36 8:23 2:50 0:27 8:35 5:52 3:03 2:58
-	Attendance -	00,505	,

Score by Quarters

1/ 10 / 51
L. Tomlinson 6 yd. run (N.Kaeding kick) [7-62, 3:22] N.Kaeding 22 yd. Field Goal [11-77, 5:46] L.Tomlinson 2 yd. run (N.Kaeding kick) [3-17, 0:58] N.Kaeding 22 yd. Field Goal [11-47, 6:18] S.Phillips 18 yd. interception return (N.Kaeding kick) B.Middleton 9 yd. pass from J.Kitna (J.Hanson kick) [11-66, 5:33]
B.Manumaleuna 1 yd. pass from P.Rivers (N.Kaeding kick) [8-79, 2:23]
D.Sproles 1 yd. run (N.Kaeding kick) [13-85, 6:25] N.Kaeding 45 yd. Field Goal [43, 2:35]
S.McDonald 17 yd. pass from J.Kitna (J.Hanson kick) [10-69, 2:49] D.Sproles 11 yd. p.in (N.Kaeding kick) [6-27, 3:42]

<b>Team Statistics</b> TOTAL FIRST DOWNS By Rushing	Detroit 19	Chargers 26 14
By Passing	18	11
By Penalty	0	1
THIRD DOWN EFFICIENCY	4-9-44%	11-18-61%
FOURTH DOWN EFFICIENCY	0-1-0%	0-1-0%
TOTAL NET YARDS	328	416
Total Offensive Plays	56	75
Average gain per offensive play	5.9	5.5
NET YARDS RUSHING	26	274
Total Rushing Plays	9	53
Average gain per rushing play	2.9	5.2
Tackles for a loss-number and yards	0-0	7-18
NET YARDS PASSING	302	142
Sacked-yards lost	0-0	0-0
Gross yards passing	302	142
ATT-COMP-INT	47-26-5	22-14-0
Avg gain per pass play	6.4	6.5
KICKOFFS-EZ-TB	3-1-0	10-0-0
PUNTS Number and Average	3-42.3	2-51.5

Team Statistics (cont	:.)	D	etroit	Ch	argers
Had Blocked			. 0		0
FGs - PATs Had Blocke	d		0-0		0-0
Net Punting Average			39.3		41.5
TOTAL RETURN YARDA			156		135
No. and Yards Punt Re		_	0-0		1-9
No. and Yards Kickoff			.0-156		3-63
No. and Yards Intercep		5	0-0		5-63
PENALTIES Number an			6-38		5-25
FUMBLES Number and	1 LOST		1-1		0-0
TOUCHDOWNS			2		6
Rushing			Ü		4
Passing Interceptions			2 0 2 0		4 1 1
EXTRA POINTS Made-	Attomnte		2-2		6-6
Kicking Made-Attempt			2-2		6-6
FIELD GOALS Made-A			0-0		3-3
RED ZONE EFFICIENC	Y	7-7-	-100%	5-	8-63%
GOAL TO GO EFFICIEN			-100%		7-71%
SAFETIES			0	-	Ö
FINAL SCORE			14		51
TIME OF POSSESSION			18:28		41:32
	CHAR	GERS			
Rushina	Δ++	Vds	Δνα	Long	TD

PUNTS Number and	l Average		3-1-0 3-42.3		0-0-0 2-51.5	
	DETROIT					
<b>Rushing</b> Jones Duckett	At	5 16 4 10	3.2	<b>Long</b> 8 3	<b>TD</b> 0 0	
PassingAtt.Kitna45O'Sullivan2	<b>Comp.</b> 26 0	302 0	- <b>L TD</b> -0 2 -0 0	<b>Lg. Int.</b> 49 5 0 0	<b>Rtng.</b> 53.4 39.6	
Receiving Furrey Johnson McDonald Middleton Cason Owens Jones	N	o. Yds 7 80 5 102 5 48 4 32 1 9	11.4 2 20.4 3 9.6 2 8.0 9 9.7	Long 17 49 17t 9t 18 9		
<b>Interceptions</b> None	At	t. Yds	. Avg.	Long	TD	
<b>Punting</b> Harris	No. Yd			<b>B I-20</b> 1	Long 51	
<b>Punt Returns</b> Furrey	<b>No.</b>	Yds. Av	<b>g. FC</b> .0 1	Long ()	<b>TD</b> 0	
<b>Kickoff Returns</b> Cason Fitzsimmons	At	9 150	16.7	<b>Long</b> 23 6	<b>TD</b> 0 0	

Rushing Sproles Tomlinson Turner Chambers Pinnock Volek		25 15 5 1 4	Yds. 122 116 28 9 1 -2	4.9 7.7 5.6 9.0 0.3 -0.7	34 49 10 9 5	<b>TD</b> 2 2 0 0 0 0
Passing At Rivers 2 Volek		<b>p. Yds.</b> 4 142 0 0	0-0	<b>TD</b> Lg		Rtng. 101.7 39.6
Receiving Chambers Jackson Davis Tomlinson Sproles Gates Manumaleuna Turner		No. 4 2 2 1 1 1	Yds. 69 30 20 7 13 8 1 -6	Avg. 17.3 15.0 10.0 3.5 13.0 8.0 1.0 -6.0	28 19 11 7 13 8 1t -6	TD 0 0 0 0 0 0
Interceptions Hart Phillips Cooper Wilhelm Cromartie		Att.  1 1 1 1 1 1	Yds. 22 18 18 7 -2	<b>Avg.</b> 22.0 18.0 18.0 7.0 -2.0	22 18 18 7 -2	TD 0 1 0 0 0 0 0 0
<b>Punting</b> Scifres	<b>No.</b> 2			let TB	<b>I-20</b>	Long 56
<b>Punt Returns</b> Davis	No.		<b>Avg.</b> 9.0	<b>FC</b> 0	Long 9	<b>TD</b> 0
Kickoff Returns		Att.	Yds.	Avg.	Long	TD

Sproles



# San Diego Chargers 23, Denver Broncos 3 Monday, December 24, 2007 - Qualcomm Stadium (San Diego, CA)

downs in the game.

The Chargers earned their 10th win of the season before a Christmas Eve capacity crowd at Qualcomm Stadium on ESPN's Monday Night Football...the Chargers turned in a dominating defensive performance, holding the Broncos to three points while forcing three turnovers and collecting four sacks...Denver started the game with an impressive offensive drive, but a sack and forced fumble by Luis Castillo set things in motion for the home team...the Chargers jumped out to a 16-0 lead at halftime, scoring on three Nate Kaeding field goals, including one after the sack and forced fumble, and a 17-yard touchdown run by LaDainian Tomlinson, who played only into the first series of the third

quarter...Chris Chambers added another touchdown on a 14-yard catch to open the third quarter...by the conclusion of the Chambers touchdown drive, San Diego held a 314-55 edge over the Broncos in total yardage and 35 of the Broncos' yards were attained on their opening drive of the game...Denver remained scoreless until Jason Elam hit a 23-yard field goal with 2:47 remaining in the third quarter... quarterback Philip Rivers had a solid night passing the football, throwing for 189 yards and a touchdown while completing six of his eight third-down passes for first

Score by Quarters	Q1	Q2	Q3	Q4	Total
Denver Broncos	0	0	3	0	3
San Diego Chargers	10	6	7	0	23

Attendance — 65,477

Chargers	1	7:30	N.Kaeding 40 yd. Field Goal [10-61, 5:10]
Chargers	1	1:51	L.Tomlinson 17 yd. run (N.Kaeding kick) [5-44, 2:55]
Chargers	2	3:43	N.Kaeding 23 yd. Field Goal [9-38, 4:37]
Chargers	2	0:00	N.Kaeding 29 yd. Field Goal [10-54, 2:33]
Chargers	3	7:56	C.Chambers 14 yd. pass from P.Rivers (N.Kaeding kick) [11-84, 7:04]
Broncos	3	2:47	J.Elam 23 yd. Field Goal [4-2, 0:48]



Team Statistics	Denver	Chargers
TOTAL FIRST DOWNS	12	18
By Rushing	3	6
By Passing	8	11
By Penalty	1	1
THIRD DOWN EFFICIENCY	4-14-29%	7-15-47%
FOURTH DOWN EFFICIENCY	0-2-0%	0-0-0%
TOTAL NET YARDS	225	334
Total Offensive Plays	55	68
Average gain per offensive play	4.1	4.9
NET YARDS RÜSHING	92	147
Total Rushing Plays	19	38
Average gain per rushing play	4.8	3.9
Tackles for a loss-number and y	ards 1-1	2-3
NET YARDS PASSING	133	187
Sacked-yards lost	4-22	2-3
Gross yards passing	155	190
ATT-COMP-INT	32-14-2	28-18-0
Avg gain per pass play	3.7	6.2
KICKOFFS-EZ-TB	2-0-0	5-0-0
PUNTS Number and Average	5-35.6	5-44.0

Team Statistics (cont.)	Denver	Chargers
Had Blocked	0	- 0
FGs - PATs Had Blocked	0-0	0-0
Net Punting Average	35.6	44.0
TOTAL RETURN YARDAĞE	140	57
No. and Yards Punt Returns	0-0	0-0
No. and Yards Kickoff Returns	5-140	2-44
No. and Yards Interception Returns	5 0-0	2-13
PENALTIES Number and Yards	4-40	6-42
FUMBLES Number and Lost	2-1	2-1
TOUCHDOWNS	0	2
Rushing	0	1
Passing	0	1
EXTRA POINTS Made-Attempts	0-0	2-2
Kicking Made-Attempts	0-0	2-2
FIELD GOALS Made-Attempts	1-1	3-3
RED ZONE EFFICIENCY	0-3-0%	2-4-50%
GOAL TO GO EFFICIENCY	0-1-0%	1-2-50%
SAFETIES	0	0
FINAL SCORE	3	23
TIME OF POSSESSION	23:17	36:43

DENVER					
<b>Rushing</b> Cutler Young Henry Sapp	Att. 3 10 4 2	<b>Yds.</b> 42 39 11 0	Avg. 14.0 3.9 2.8 0.0	21 10 5 1	<b>TD</b> 0 0 0 0 0
<b>Passing Att.</b> Cutler 32		<b>ds. S-L</b> 55 4-22		<b>g. Int.</b> 27 2	<b>Rtng.</b> 32.7
Receiving Marshall Scheffler Mustard Walker Young	<b>No.</b> 6 2 2 2 2 2	<b>Yds.</b> 75 37 21 14 8	Avg. 12.5 18.5 10.5 7.0 4.0	27 20 11 9 5	<b>TD</b> 0 0 0 0 0 0 0
<b>Interceptions</b> None	Att.	Yds.	Avg.	Long	TD
<b>Punting</b> Ernster	<b>No.</b> Yds. 5 178		<b>let TB</b> 5.6 0	<b>I-20</b>	Long 59
<b>Punt Returns</b> Martinez	No. Yds	s. Avg. 0 0.0	<b>FC</b> 4	Long ()	<b>TD</b> 0
<b>Kickoff Returns</b> Hall Martinez	<b>Att.</b> 4 1	<b>Yds.</b> 105 35	<b>Avg.</b> 26.3 35.0	<b>Long</b> 30 35	<b>TD</b> 0 0

CHARGERS						
Rushing Tomlinson Sproles Turner Chambers Davis Volek		19 6 7 1 1 4	Yds. 107 17 11 8 6	<b>Avg.</b> 5.6 2.8 1.6 8.0 6.0 -0.5	17t 7 4 8 6 0	1 0 0 0 0 0
Passing RiversAtt.Volek3	Comp. 17	7 18		1 3	g. Int. 0 0 1 0	Rtng. 103.6 42.4
Receiving Chambers Jackson Sproles Davis Tomlinson Gates Turner		No. 4 4 4 2 2 1 1	Yds. 71 46 7 27 7 24 8	Avg. 17.8 11.5 1.8 13.5 3.5 24.0 8.0	30 28 8 17 5 24 8	TD 1 0 0 0 0 0 0 0 0 0
<b>Interceptions</b> Hart Jammer		<b>Att.</b> 1  1	<b>Yds.</b> 13 0	Avg. 13.0 0.0	<b>Long</b> 13 0	<b>TD</b> 0 0
<b>Punting</b> Scifres	<b>No.</b> 5	<b>Yds.</b> 220		let TB 4.0 0	<b>I-20</b>	Long 59
<b>Punt Returns</b> None	No.	Yds.	Avg.	FC	Long	TD
<b>Kickoff Returns</b> Sproles		Att.	<b>Yds.</b> 44	<b>Avg.</b> 22.0	Long 24	<b>TD</b> 0



# San Diego Chargers 30, Oakland Raiders 17 Sunday, December 30, 2007 - McAfee Coliseum (Oakland, CA)

The Chargers locked up the No. 3 seed in the 2007 NFL Playoffs as they closed out the season with a 30-17 win over the Raiders...rookie linebacker Jyles Tucker had a huge afternoon for the Bolts, sacking JaMarcus Russell three times, including a third-quarter sack, forced fumble and fumble recovery in the end zone for a touchdown that gave the Bolts a 24-10 lead...lgor Olshansky set the tone of the game early, intercepting a Russell pass on the very first play to set up a Philip Rivers seven-yard touchdown pass to LaDainian Tomlinson that put the Bolts up 7-0..despite the early touchdown, the game remained close in the first half though as Oakland tied it 7-7 late in the first quarter...the Bolts didn't retake the lead until late in the second quarter when Chris

Chambers caught a 19-yard TD pass from Rivers and the Chargers went up 14-7...the Bolts never trailed again...they tacked on 10 more points in the third quarter as Nate Kaeding kicked the first of his three field goals and Tucker added his touchdown on the recovery...a Jerry Porter touchdown late in the third cut Oakland's deficit to seven [24-17], but the Chargers added another field goal to up the lead back to 10 and then the defense salted away the game as it ended successive Raider drives on downs...the Bolts took advantage of a late fourth-quarter muffed punt by Oakland and added the last of Kaeding's field goals for the final points in the wim...Oakland ended its season 4-12 while the Chargers improved to 11-5.



Oakland Raiders							
Chargers Raiders Chargers Raiders Chargers Chargers Raiders Chargers Chargers Chargers Chargers Chargers	1 2 2 3 3 3 4 4 - 61,7	9:53 4:31 0:38 0:00 12:51 7:12 1:19 13:36 1:46					

Score by Quarters
San Diego Chargers

Team Statistics TOTAL FIRST DOWNS	Chargers 15	Oakland
By Rushing	7	7
By Passing	8	9
By Penalty	0	1
THIRD DOWN EFFICIENCY	3-13-23%	3-12-25%
FOURTH DOWN EFFICIENCY	0-0-0%	0-3-0%
TOTAL NET YARDS	253	316
Total Offensive Plays	61	64
Average gain per offensive play	4.1	4.9
NET YARDS RUSHING	120	122
Total Rushing Plays	33	29
Average gain per rushing play	3.6	4.2
Tackles for a loss-number and ya	ards 2-5	3-3
NET YARDS PASSING	133	194
Sacked-yards lost	1-7	4-30
Gross yards passing	140	224
ATT-COMP-INT	27-15-0	31-23-1
Avg gain per pass play	4.8	5.5
KICKOFFS-EZ-TB	7-0-0	3-0-0
PUNTS Number and Average	7-43.6	4-50.0

Team Statistics (cont.) Had Blocked FGS - PATS Had Blocked Net Punting Average TOTAL RETURN YARDAGE No. and Yards Punt Returns No. and Yards Kickoff Return No. and Yards Kickoff Return Solven Statistics (Control of the Penal Carlo of the Pen	1-0 6-75 1-1 3 0 2 1 3-3 3-3	Oakland 0 0-0 41-5 59 4-59 7-190 0-0 8-60 4-3 2 1 0 2-2 2-2
Fumbles EXTRA POINTS Made-Attempts	2 1 3-3 3-3 3-3 2-5-40% 1-2-50% 0 30 28:07	1 0 2-2 2-2 1-2 1-1-100% 1-1-100% 17 31:53

			CHAR	GERS			
Rushing Tomlinson Turner Sproles Rivers Volek			16 11 2 3 1	<b>Yds.</b> 56 42 20 2 0	<b>Avg.</b> 3.5 3.8 10.0 0.7 0.0	12 9 13 5 0	<b>TD</b> 0 0 0 0 0 0
Passing At Rivers 2 Volek	23 4	Comp 1	3 13			g. Int. 1 0 4 0	Rtng. 102.6 56.2
Receiving Gates Chambers Jackson Sproles Davis Tomlinson			No. 6 3 2 2 1 1 1	<b>Yds.</b> 62 49 13 -3 12 7	Avg. 10.3 16.3 6.5 -1.5 12.0 7.0	21 19t 9 1 12 7t	TD 0 1 0 0 0
<b>Interceptions</b> Olshansky			Att.	<b>Yds.</b> 0	<b>Avg.</b> 0.0	Long ()	<b>TD</b> 0
<b>Punting</b> Scifres		<b>No.</b> 7	<b>Yds.</b> 305		<b>Vet TB</b> 5.1 0	<b>I-20</b>	Long 54
<b>Punt Returns</b> Sproles Davis		<b>No.</b> 1	<b>Yds.</b> 14 0	14.0	<b>FC</b> 0 0	<b>Long</b> 14 0	<b>TD</b> 0 0
<b>Kickoff Returns</b> Sproles			<b>Att.</b> 3	<b>Yds.</b> 140	<b>Avg.</b> 46.7	Long 61	<b>TD</b> 0

		UAKLA	ND			
<b>Rushing</b> Rhodes		<b>Att.</b> 29	<b>Yds.</b> 122	<b>Avg.</b> 4.2	Long 11	<b>TD</b>
	<b>tt. Comp</b> 31 2				<b>g. Int.</b> 32t 1	<b>Rtng.</b> 91.3
Receiving Miller Rhodes Griffith Porter Madsen Curry Higgins		<b>No.</b> 8  6  3  2  1  1	Yds. 84 42 18 36 21 16 7	Avg. 10.5 7.0 6.0 18.0 10.5 16.0 7.0	18 17 11 32 15 16 7	TD 0 0 0 1 0 0
<b>Interceptions</b> None		Att.	Yds.	Avg.	Long	TD
<b>Punting</b> Lechler	<b>No.</b> 4			let TB 1.5 1	<b>I-20</b>	Long 58
<b>Punt Returns</b> Higgins	<b>No.</b> 4	<b>Yds.</b> 59	<b>Avg.</b> 14.8	<b>FC</b> 3	Long 54	<b>TD</b>
Kickoff Returns Carr	5	<b>Att.</b> 7	<b>Yds.</b> 190	<b>Avg.</b> 27.1	Long 43	<b>TD</b>

OAKI AND



# 2007 AFC Wild Card Playoffs • San Diego Chargers 17, Tennessee Titans 6 Sunday, January 6, 2008 - Qualcomm Stadium (San Diego, CA)

The Chargers won their first playoff game since 1995 on a cool day with intermittent rain showers before a capacity crowd at Qualcomm Stadium. the Bolts overcame a slow start and a 6-0 deficit at the half to rally and outscore the Titans 17-0 in the third and fourth quarters to win the game, 17-6. Chris Chambers and Vincent Jackson became the first pair of Chargers to each record more than 100 yards receiving in a playoff game since 1983 as Chambers went for 121, while Jackson tallied a career-high 114, including a touchdown catch that proved to be the eventual game winner. the Bolts trailed 6-0 at the half, but a Nate Kaeding field goal to open the third quarter cut the deficit in half...after a defensive stop, the Chargers drove 78 yards in seven plays and Philip Rivers capped the drive with the 25-yard TD pass to Jackson..Rivers,

who went 4 of 4 for 55 yards on the drive, passed for 292 total yards against the Titans.. Tennessee drove deep into San Diego territory on their next drive, but Rob Bironas pushed a 38-yard field goal wide to the left and the Chargers made them pay.. Rivers engineered a 12-play, 72-yard drive and LaDainian Tomlinson scored from one yard out on a fourth-and-one play to put the game away.. Chambers helped set up the score with a 39-yard catro no a third-and-10 play.. Tennessee was stymied by a three-and-out and a Drayton Florence interception as the Bolts put the game away...the Titans finished their year 10-7, while

the Chargers advanced to face Indianapolis in the AFC Divisional Playoff round.

Team Statistics (cont.)

_		1	
	1		(II) (2564)
_		<b>1</b>	
-			
-		1	
_		Caracas	
•		S ///	
•	(		
			A 10
		1	V
			97
4.0		10 84	at-
		0 1	
			TU IN
	Į		

Chargers

Tennessee

Score by Quarters	Q1	Q2	Q3	Q4	Total
Tennessee Titans	3	3	0	0	6
San Diego Chargers	0	0	10	7	17

 Chargers
 1
 9:53
 L.Tomlinson 7 yd. pass from P.Rivers (N.Kaeding kick) [9-47, 4:55]

 Titans
 1
 9:37
 R.Bironas 30 yd. Field Goal [13-61, 5:23]

 Titans
 2
 0:00
 R.Bironas 44 yd. Field Goal [11-39, 3:06]

 Chargers
 3
 9:41
 N.Kaeding 20 yd. Field Goal [12-86, 5:19]

 Chargers
 3
 2:35
 V.Jackson 25 yd. pass from P.Rivers (N.Kaeding kick) [7-78, 3:54]

Chargers 4 8:45 L.Tomlinson 1 yd. run (N.Kaeding kick) [12-72, 5:18]

Attendance — 65,640

Team Statistics TOTAL FIRST DOWNS By Rushing By Passing By Penalty THIRD DOWN EFFICIENCY FOURTH DOWN EFFICIENCY TOTAL NET YARDS Total Offensive Plays Average gain per offensive play NET YARDS RUSHING Total Rushing Plays Average gain per rushing play Tackles for a loss-number and y NET YARDS PASSING Sacked-yards lost Gross yards passing	119 30 4.0	Chargers 17 5 11 1 8-15-53% 1-1-100% 350 63 5.6 68 32 2.1 5-9 282 1-10 292
Sacked-yards lost	3-9	1-10

I Idu Diuckeu	U	U
FGs - PATs Had Blocked	0-0	0-0
Net Punting Average	37.2	37.0
TOTAL RETURN YARDAĞE	86	62
No. and Yards Punt Returns	2-15	2-12
No. and Yards Kickoff Returns	4-71	2-40
No. and Yards Interception Returns	1-0	1-10
PENALTIES Number and Yards	6-38	5-53
FUMBLES Number and Lost	1-1	1-0
TOUCHDOWNS	0	2
Rushing	0	1
Passing	0	1
EXTRA POINTS Made-Attempts	0-0	2-2
Kicking Made-Attempts	0-0	2-2
FIELD GOALS Made-Attempts	2-3	1-2
RED ZONE EFFICIENCY	0-3-0%	1-2-50%
GOAL TO GO EFFICIENCY	0-0-0%	1-1-100%
SAFETIES	0	0
FINAL SCORE	6	17
TIME OF POSSESSION	27:41	32:19

		Т	ENNES	SSEE			
Rushing White Hall Brown Young Davis Henry		ļ	19 3 4 2 1	Yds. 69 14 13 12 11 0	<b>Avg.</b> 3.6 4.7 3.3 6.0 11.0 0.0	Long 13 11 5 9 11 0	TD 0 0 0 0
Passing A Young	<b>Att.</b> 29	<b>Comp.</b> 16	<b>Yds</b> .			<b>g. Int.</b> 6 1	<b>Rtng</b> 53.5
Receiving Troupe Moulds Hartsock Ealy Davis Gage Hall White		I	No. 3 3 2 2 1 1	Yds. 44 18 16 17 11 19 16 -3	Avg. 14.7 6.0 5.3 8.5 5.5 19.0 16.0 -3.0	26 10 6 9 7 19 16 -3	TD 0 0 0 0 0
<b>Interceptions</b> Finnegan		ı	Att. 1	Yds.	<b>Avg.</b> 0.0	Long ()	<b>TD</b> 0
<b>Punting</b> Hentrich	ı				<b>let TB</b> 7.2 0	<b>I-20</b> 0	Long 43
<b>Punt Returns</b> Davis		<b>No.</b> 2	<b>Yds.</b> 15	<b>Avg.</b> 7.5	<b>FC</b> 1	Long 8	<b>TD</b> 0
Kickoff Return	ıs	ı	Att.	Yds.	Avg.	Long	TD

Henry

		CHARG	GERS			
<b>Rushing</b> Tomlinson Turner Rivers		Att. 21 9 2	<b>Yds.</b> 42 28 -2	<b>Avg.</b> 2.0 3.1 -1.0	Long 12 11 -1	<b>TD</b> 1 0 0
Passing Att. Rivers 30	Comp.			<b>TD Lg</b>	<b>j. Int.</b> 9 1	<b>Rtng.</b> 92.6
Receiving Chambers Jackson Tomlinson Manumaleuna Gates Davis		<b>No.</b> 6 5 3 2 1	Yds. 121 114 19 18 15 5	Avg. 20.2 22.8 6.3 9.0 7.5 5.0	39 34 9 9 16 5	TD 0 1 0 0 0
<b>Interceptions</b> Florence		Att.	<b>Yds.</b> 10	<b>Avg.</b> 10.0	Long 10	<b>TD</b> 0
<b>Punting</b> Scifres	<b>No.</b> 4	<b>Yds.</b> 163		let <b>TB</b> 7.0 0	<b>I-20</b>	Long 54
<b>Punt Returns</b> Sproles	<b>No.</b> 2	<b>Yds.</b> 12	<b>Avg.</b> 6.0	<b>FC</b> 2	Long 10	<b>TD</b> 0
<b>Kickoff Returns</b> Sproles		Att. 2	<b>Yds.</b> 40	<b>Avg.</b> 20.0	Long 22	<b>TD</b> 0



# 2007 Divisional Playoffs • San Diego Chargers 28, Indianapolis Colts 24 Sunday, January 13, 2008 - RCA Dome (Indianapolis, IN)

The Chargers advanced to the AFC Championship game with a 28-24 win over the Indianapolis Colts...the contest included multiple comeback efforts that were sparked by a handful of reserves who were forced into action after key starters were sidelined with injuries...with the Colts already up 7-0 and driving deep into Chargers' territory, Marvin Harrison fumbled after making a catch and Marlon McCree recovered the loose ball to end the threat...the Chargers capitalized on the takeaway, driving 78 yards in 10 plays on the ensuing possession and tying the game on a 14-yard touchdown pass from Philip Rivers to Vincent Jackson...up 10-7 late in the second quarter, the Colts were looking to score again, but Antonio Cromartie intercepted a tipped pass intended for Reggie Wayne...he returned the interception 89 yards for what appeared to be a go-ahead score, but a holding call during the return brought the play back to midfield and the teams went to the locker room with Indy up 10-7...the Chargers scored on their opening possession of the second half when Rivers and Chris Chambers connected on a 30-yard TD pass that gave the Chargers their first lead of the game, 14-10...Indianapolis responded by driving to the Chargers' four yard-line, but another turnover doomed the drive, this time Eric Weddle intercepting a Peyton Manning pass that was intended for Kenton Keith...after the teams traded

possessions. Indy did reclaimed the lead when Manning and Wayne connected on a nine-vard TD pass...Indv's lead didn't last long however, as Rivers tossed his third touchdown pass of the game, a short screen pass to Darren Sproles who took it 56 yards to the house to give the Bolts a 21-17 lead on the final play of the third quarter...the excitement was temporarily dampened however as Rivers sprained his right knee on the TD pass to Sproles and he would not return to the game...with 10:16 remaining in the fourth guarter, Indianapolis reclaimed the lead, 24-21, on a 55-yard touchdown catch by Anthony Gonzalez...with Rivers out and LaDainian Tomlinson also battling a sore knee, backups Billy Volek and Michael Turner were called on to carry the load...four Turner runs and a 27-yard catch and run by Legedu Naanee set up what proved to be the game-winning score, a one-yard guarterback sneak by Volek with 4:54 remaining...Indianapolis had two chances to re-take the lead late in the game, but both times the Chargers' defense forced the Colts to turn it over on downs...the first series ended at the Bolts' seven-yard line with just over two minutes remaining in the fourth quarter and the second ended on four plays with 58 seconds left after Mike Scifres had boomed a team-playoff-record 66-yard punt to force the Colts to start their final drive from well inside their own territory.



Score by Quarters
San Diego Chargers
Indianapolis Colts

Colts	1	. 9:13
Charger	5 2	
Colts	2	5:10
Charger		
Colts	3	2:53
Charger	s 3	0:00
Colts	4	10:07
Charger	5 4	4:50
Attenda	nce — 5	6,950

Q1	Q2	Q3	Q4	Total
0	7	14	7	28
7	3	7	7	24

Toam Statistics (cont.)

D.Clark 25 yd. pass from P.Manning (A.Vinatieri kick) [9-76, 5:47]
V.Jackson 14 yd. pass from P.Rivers (N.Kaeding kick) [10-78, 7:16]
A.Vinatieri 46 yd. Field Goal [8-44, 3:28]
C.Chambers 30 yd. pass from P.Rivers (N.Kaeding kick) [6-83, 3:27]
R.Wayne 9 yd. pass from P.Manning (A.Vinatieri kick) [5-50, 3:02]
D.Sproles 56 yd. pass from P.Rivers (N.Kaeding kick) [5-74, 2:53]
A.Gonzaiez 55 yd. pass from P.Rivers (N.Kaeding kick) [3-56, 0:43]
B.Volek 1 yd. run (N.Kaeding kick) [8-78, 5:17]

Indiananolic

Team Statistics	Chargers	Indianapolis
TOTAL FIRST DOWNS	20	29
By Rushing	4	4
By Passing	14	21
By Penalty	2	4
THIRD DOWN EFFICIENCY	6-10-60%	3-11-27%
FOURTH DOWN EFFICIENCY	0-0-0%	2-4-50%
TOTAL NET YARDS	411	446
Total Offensive Plays	53	66
Average gain per offensive play	7.8	6.8
NET YARDS RUSHING	99	44
Total Rushing Plays	30	18
Average gain per rushing play	3.3	2.4
Tackles for a loss-number and y	ards 0-0	3-9
NET YARDS PASSING	312	402
Sacked-vards lost	0-0	0-0
Gross yards passing	312	402
ATT-COMP-INT	23-17-1	48-33-2
Avg gain per pass play	13.6	8.4
KICKOFFS-EZ-TB	5-2-0	5-5-1
PUNTS Number and Average	3-59.0	1-49.0
-		

NET YARDS PASSIN Sacked-yards s Gross yards pa ATT-COMP-INT Avg gain per p KICKOFFS-EZ-TB PUNTS Number and	lost assing ass play	312 0-0 312 23-17-1 13.6 5-2-0 3-59.0	402 0-0 402 48-33-2 8.4 5-5-1 1-49.0
Rushing	CHAR Att.	GERS Yds. Avg.	Long TD
Turner Tomlinson Sproles Rivers Volek	17 7 1 2 3	71 4.2 28 4.0 1 1.0 0 0.0 -1 -0.3	19 0 8 0 1 0 1 0 1t 1
Passing Att. Rivers 19 Volek 4	Comp. Yd: 26 3 4	4 0-0 3 !	<b>.g. Int. Rtng.</b> 56t 1 133.2 27 0 114.6
Receiving Jackson Chambers Gates Sproles Naanee Tomlinson Davis Manumaleuna	No. 7 3 2 1 1 1	Yds.         Avg.           93         13.3           67         22.3           28         14.0           56         56.0           27         27.0           20         20.0           18         18.0           3         3.0	Long TD  21 1 30t 1 23 0 56t 1 27 0 20 0 18 0 3 0
<b>Interceptions</b> Cromartie Weddle	<b>Att.</b> 1 1	<b>Yds. Avg.</b> 30.0 0.0	<b>Long TD</b> 30 0 0 0
<b>Punting</b> Scifres	<b>No. Yds.</b> 3 177	<b>Avg. Net TB</b> 59.0 43.7 0	
Punt Returns None	No. Yds.	Avg. FC	Long TD
Kickoff Returns	Att.	Yds. Avg.	Long TD

99

24.8

30 0

ream Statistics (cont.)	Chargers	indianapolis
Had Blocked	0	0
FGs - PATs Had Blocked	0-0	0-0
Net Punting Average	43.7	29.0
TOTAL RETURN YARDAGE	133	176
No. and Yards Punt Returns	0-0	3-46
No. and Yards Kickoff Return		5-129
No. and Yards Interception Re		1-1
PENALTIES Number and Yards	10-79	5-54
FUMBLES Number and Lost	1-0	1-1
TOUCHDOWNS	4	3
Rushing	1 3	0 3 3-3
Passing	3	3
EXTRA POINTS Made-Attempts	4-4	3-3
Kicking Made-Attempts	4-4	3-3
FIELD GOALS Made-Attempts	0-1	1-1
RED ZONE EFFICIENCY	2-2-100%	1-3-33%
GOAL TO GO EFFICIENCY	1-1-100%	1-2-50%
SAFFTIFS	n	0
FINAL SCORE	28	24
TIME OF POSSESSION	29:39	30:21
TIIVIL OI FOSSESSIOIN	23.33	30.21
INDIAN	APOLIS	
Rushing Att	Yds Avn	Long TD

		IN	IDIANA	POLIS			
<b>Rushing</b> Addai Keith Manning		ı	13 4 1	<b>Yds.</b> 43 7 -6	Avg. 3.3 1.8 -6.0	10 5 -6	<b>TD</b> 0 0
<b>Passing</b> Manning	<b>Att.</b> 48	<b>Comp.</b> 33				<b>g. Int.</b> 5t 2	<b>Rtng.</b> 97.7
Receiving Addai Wayne Clark Gonzalez Harrison Keith Utecht Aromashodu Fletcher			No. 9 7 6 4 2 2 1 1	Yds. 67 76 95 79 27 23 20 13 2	<b>Avg.</b> 7.4 10.9 15.8 19.8 13.5 11.5 20.0 13.0 2.0	22 21 25t 55t 17 18 20 13 2	TD 0 1 1 1 0 0 0 0 0 0 0 0
<b>Interceptions</b> Hayden			Att.	Yds.	Avg. 1.0	Long 1	<b>TD</b> 0
<b>Punting</b> Smith		No. '			let TB 9.0 1	<b>I-20</b> 0	Long 49
<b>Punt Returns</b> Rushing		<b>No.</b> 3	<b>Yds.</b> 46	<b>Avg.</b> 15.3	<b>FC</b> 0	Long 22	<b>TD</b>
Kickoff Return Rushing	ns		Att. 5	<b>Yds.</b> 129	<b>Avg.</b> 25.8	Long 37	<b>TD</b>



# 2007 AFC Championship Game • New England Patriots 21, San Diego Chargers 12 Sunday, January 20, 2008 - Gillette Stadium (Foxborough, MA)

The Chargers magical run through the postseason came to an abrupt end following a 21-12 loss to the New England Patriots in the AFC Championship Game at Foxborough, Massachusetts...despite playing with a torn ACL in his right knee, Philip Rivers started and played the entire game...the contest was played in subfreezing weather with a kickoff temperature of 23 degrees and a wind-chill factor of nine degrees...the Chargers were doomed by their inability to score touchdowns inside the red zone, instead settling for four Nate Kaeding field goals...NFL rushing champion LaDainian Tomlinson, who was suffering from a strained MCL in his left knee, tried to go, but was unable to complete the game...the teams traded possessions early in the contest and the Chargers struck first with a 26-yard Kaeding field goal following a Tom Brady interception...the Patriots answered right back though with a touchdown run by Laurence Maroney, but another Kaeding field goal trimmed the lead to 7-6...the Chargers were also hurt by turnovers as a second-quarter interception thrown by Rivers resulted in another TD and a 14-6 lead for the Pats...the Chargers added a late second-quarter field goal by Kaeding and trailed 14-9 at the half...the Chargers made another run at the Patriots in the third guarter, intercepting Brady on the opening drive of the third...it would lead to one of the game's most critical plays...after the turnover, the Chargers drove all the way down to New England's four-yard line, but facing a third-and-one, Michael Turner was tackled for a two-yard loss back to the six by former Bolt Junior Seau and the Chargers had to settle for another field goal...unable to take the lead, New England made the Chargers pay three series later as Wes Welker caught a six-yard pass from Brady and the Patriots extended their lead to 21-12...the Chargers drove as far as New England's 36 on their next drive but were forced to punt and it would be the last time the Chargers had the football...New England took the ball with 9:13 to play in the fourth quarter and killed the entire clock, overcoming a second-and-18 early in the drive...the Patriots won the game,

21-12, and advanced to Super Bowl XLII to face the New York Giants.



Score by Quarters	Q1	Q2	Q3	Q4	Total
San Diego Chargers	3	6	3	0	12
New England Patriots	0	14	0	7	21

Chargers	Τ.	Z:55
Patriots	2	13:48
Chargers	2	9:14
Patriots	2	3:51
Chargers	2	0:08
Chargers	3	8:36
Patriots	4	12:15
Attendance -	- 68.	756

N.Kaeding 26 yd. Field Goal [7-32, 2:12] L.Maroney 1 yd. run (S.Gostkowski kick) [10-65, 4:07] N.Kaeding 23 yd. Field Goal [9-65, 4:34] J.Gaffney 12 yd. pass from T.Brady (S.Gostkowski kick) [2-24, 0:45]

N.Kaeding 40 yd. Field Goal [6-43, 1:38] N.Kaeding 24 yd. Field Goal [8-43, 3:56]

W.Welker 6 vd. pass from T.Brady (S.Gostkowski kick) [8-67, 4:17]

TD

Rushina

Maroney

Kickoff Returns

Maroney Hobbs

I ona

Rushina

Team Statistics	Chargers	New England
TOTAL FIRST DOWNS	17	25
By Rushing	4	13
By Passing	12	11
By Penalty	1	1
THIRD DOWN EFFICIENCY	3-12-25%	7-13-54%
FOURTH DOWN EFFICIENCY	0-0-0%	0-0-0%
TOTAL NET YARDS	311	347
Total Offensive Plays	60	66
Average gain per offensive play	/ 5.2	5.3
NET YARDS RUSHING	104	149
Total Rushing Plays	22	31
Average gain per rushing play	4.7	4.8
Tackles for a loss-number and	vards 1-2	1-1
NET YARDS PASSING	207	198
Sacked-yards lost	1-4	2-11
Gross vards passing	211	209
ATT-COMP-INT	37-19-2	33-22-3
Avg gain per pass play	5 4	5.7
KICKOFFS-F7-TB	5-0-0	4-1-0
PUNTS Number and Average	5-38.0	4-40.0

CHAR	GERS
Δtt	Vde

Yds

Δνα

Turner Sproles Tomlinson			17 3 2	65 34 5	3.8 11.3 2.5	12 26 3	0
<b>Passing</b> P.Rivers	<b>Att.</b> 37	<b>Comp.</b> 19				<b>g. Int.</b>	<b>Rtng.</b> 46.1
Receiving Chambers Jackson Gates Sproles Turner Tomlinson			No. 7 6 2 2 1	<b>Yds.</b> 90 93 17 5 1	Avg. 12.9 15.5 8.5 2.5 5.0 1.0	20 21 9 4 5	<b>TD</b> 0 0 0 0 0 0 0 0
Interception Florence Cromartie Jammer	ns		Att.  1 1 1	<b>Yds.</b> 7 7 0	<b>Avg.</b> 7.0 7.0 0.0	<b>Long</b> 7 7 0	<b>TD</b> 0 0 0 0
<b>Punting</b> Scifres			<b>Yds.</b> 190		<b>Vet TB</b> 4.0 1		Long 49
Punt Return Sproles	ns	<b>No.</b> 3	<b>Yds.</b> 16	<b>Avg.</b> 5.3	<b>FC</b> 0	Long 13	<b>TD</b> 0
Kickoff Ret							

	Chargers	New England
Had Blocked	0	0
FGs - PATs Had Blocked	0-0	0-0
Net Punting Average	34.0	36.0
TOTAL RETURN YARDAĞE	114	99
No. and Yards Punt Returns	3-16	0-0
No. and Yards Kickoff Returns	4-84	5-92
No. and Yards Interception Returns	3-14	2-7
PENALTIES Number and Yards	1-5	2-19
FUMBLES Number and Lost	1-0	1-0
TOUCHDOWNS	0	3
Rushing	0	1 2
Passing	0	2
EXTRA POINTS Made-Attempts	0-0	3-3
Kicking Made-Attempts	0-0	3-3
FIELD GOALS Made-Attempts	4-4	0-0
RED ZONE EFFICIENCY	0-3-0%	3-4-75%
GOAL TO GO EFFICIENCY	0-2-0%	2-3-67%
SAFETIES	0	0
FINAL SCORE	12	21
TIME OF POSSESSION	26:40	33:20

## NEW ENGLAND Δtt

2hY

Moss Faulk Evans Brady			1 1 2 2	14 8 7 -2	14.0 8.0 3.5 -1.0	14 8 4 -1	0 0 0 0
<b>Passing</b> Brady	<b>Att.</b> 33	Comp 2				<b>g. Int.</b> 8 3	<b>Rtng.</b> 66.4
Receiving Faulk Welker Stallworth Moss Evans Gaffney Maroney Watson			No. 8 7 2 1 1 1 1	Yds. 82 56 11 18 13 12 9 8	Avg. 10.3 8.0 5.5 18.0 13.0 12.0 9.0 8.0	14 12 6 18 13 12t 9	TD 0 1 0 0 0 1 0
Interceptions Samuel Hobbs	i		<b>Att.</b> 1 1	<b>Yds.</b> 10 -3	<b>Avg.</b> 10.0 -3.0	<b>Long</b> 10 -3	<b>TD</b> 0 0
<b>Punting</b> Hanson		<b>No.</b> 4	<b>Yds.</b> 160		<b>Vet TB</b> 6.0 0	<b>I-20</b>	Long 48
Punt Returns Welker		<b>No.</b>	Yds.	0.0	FC 1	Long 0	<b>TD</b>

Yds.

39 195 TD

TD



# TRAINING CAMP AT CHARGERS PARK

On Dec. 16, 2004, the Chargers announced that beginning in 2005, training camp would take place at Chargers Park, the team's year-round training facility that opened in 1997.

Chargers Park is one of the newest and most state-of-the-art training facilities in the National Football League. It has three practice fields, including two 100-yard natural-grass fields and a 60-yard Field Turf synthetic turf field. Chargers President Dean Spanos invested more than \$100,000 to install the FieldTurf in April 2005.

Chargers Park is the ninth training camp site in the

45-year history of the San Diego Chargers. The team held its initial training camp in 1960 at Chapman College in Orange, California, before moving to the University of San Diego from 1961-62. In 1963, the team trained at Rough Acres Ranch in Boulevard, Calif., located in the rugged hills east of San Diego. The Chargers also trained in Escondido (1964-68), the University of California-Irvine (1969-73), United States International University (1974-75), the University of California-San Diego (1976-02) and the Home Depot Center in Carson, California (2003-04).

#### TRAINING CAMP INFORMATION

## Site

Chargers Park, 4020 Murphy Canyon Road, San Diego, CA 92123 Mailing Address: P.O. Box 609609, San Diego, CA 92160-9609 Phone: (858) 874-4500

## **Public Relations Contacts**

Scott Yoffe	Bill Johnston								
Jennifer Rojas	Scott Yoffe	Assistant Director of Public Relations							
Joel Price									
Casey Pearce	Jennifer Rojas	porate Communications Coordinator							
Dates           July         25         .Camp opens           July         25         .First practice           Aug.         23         .Camp closes           Cutdown           Aug.         26         .75 players           Aug.         30         .53 players           Sites           Chargers Park, San Diego         .2005-08           The Home Depot Center, California State University, Dominguez Hills, Carson         .2003-04           University of California-San Diego, La Jolla         .1976-02           United States International University, San Diego         .1974-75	Joel Price								
July 25 Camp opens July 25 First practice Aug. 23 Camp closes  Cutdown  Aug. 26 75 players Aug. 30 53 players  Sites  Chargers Park, San Diego 2005-08 The Home Depot Center, California State University, Dominguez Hills, Carson 2003-04 University of California-San Diego, La Jolla 1976-02 United States International University, San Diego 1974-75	Casey PearceMana	ging Editor – Web Site & Publications							
July 25 Camp opens July 25 First practice Aug. 23 Camp closes  Cutdown  Aug. 26 75 players Aug. 30 53 players  Sites  Chargers Park, San Diego 2005-08 The Home Depot Center, California State University, Dominguez Hills, Carson 2003-04 University of California-San Diego, La Jolla 1976-02 United States International University, San Diego 1974-75	Dates								
July 25 First practice Aug. 23 Camp closes  Cutdown  Aug. 26									
Aug. 23	•								
Cutdown  Aug. 26									
Aug. 26	·								
Aug. 30									
Sites Chargers Park, San Diego									
Chargers Park, San Diego	Aug. 30	53 players							
The Home Depot Center, California State University, Dominguez Hills, Carson2003-04 University of California-San Diego, La Jolla1976-02 United States International University, San Diego1974-75	Sites								
University of California-San Diego, La Jolla	Chargers Park, San Diego	2005-08							
United States International University, San Diego	The Home Depot Center, California State University, Dominguez Hills, C	arson							
	University of California-San Diego, La Jolla								
11	United States International University, San Diego	1974-75							
University of California-Irvine, Irvine	University of California-Irvine, Irvine	1969-73							
TraveLodge, Escondido	TraveLodge, Escondido	1964-68							
Rough Acres Ranch, Boulevard	Rough Acres Ranch, Boulevard								
University of San Diego	University of San Diego	1961-62							
Chapman College, Orange	Chapman College, Orange								









# **RECORDS**

Antonio Cromartie tied a team record with three interceptions off Indianapolis' Peyton Manning in a nationally-televised NBC Sunday Night Football game last November. Cromartie finished the season with 10 interceptions to set a new team record and lead the NFL.



# INDIVIDUAL RECORDS

#### **POINTS**

#### Most, Career

1,076 John Carney, 1990-00

774 LaDainian Tomlinson, 2001-07

766 Rolf Benirschke, 1977-86

#### Most, Season

186 LaDainian Tomlinson, 2006

136 Nate Kaeding, 2006

135 John Carney, 1994

#### Most. Season. Rookie

114 Nate Kaeding, 2004

106 Dennis Partee, 1968

94 Herb Travenio, 1965

#### Most, Game

30 Kellen Winslow at Oakland, Nov. 22, 1981

24 (8 times), Last: LaDainian Tomlinson vs. Oakland, Oct. 14, 2007

18 (29 times), Last: LaDainian Tomlinson vs. Denver, Dec. 10. 2006

## **TOUCHDOWNS**

## Most Seasons Leading League

3 Lance Alworth, 1966, 1965, 1964

1 LaDainian Tomlinson, 2006

#### Most, Career

129 LaDainian Tomlinson, 2001-07

83 Lance Alworth, 1962-70

58 Garv Garrison, 1966-76

#### Most, Season

31 LaDainian Tomlinson, 2006

20 LaDainian Tomlinson, 2005

19 Chuck Muncie, 1981

## Most, Game

Kellen Winslow at Oakland, Nov. 22, 1981

4 (8 times), Last: LaDainian Tomlinson vs. Oakland, Oct. 14, 2007

3 (29 times), Last: LaDainian Tomlinson vs. Denver, Dec. 10, 2006

#### Most Consecutive Games

18 LaDainian Tomlinson, 2004-05

10 LaDainian Tomlinson, 2006

9 Natrone Means, 1993-94 Lance Alworth, 1964, 1963

## POINTS AFTER TOUCHDOWN

## Most, Career

328 Rolf Benirschke, 1977-86

293 John Carney, 1990-00

207 Nate Kaeding, 2004-07

#### Most, Season

58 Nate Kaeding, 2006

55 Rolf Benirschke, 1981

54 Nate Kaeding, 2004

#### Most, Game

7 (5 times), Last: Nate Kaeding at Cincinnati, Nov. 12, 2006

6 (24 times), Last: Nate Kaeding vs. Detroit, Dec. 16, 2007

5 (38 times), Last: Nate Kaeding vs. Houston, Oct. 28, 2007

#### Most Consecutive

175 Nate Kaeding, 2004-07

87 Rolf Benirschke, 1983-86

76 John Carney, 1991-93

## Most Attempts, Career

352 Rolf Benirschke, 1977-86

298 John Carney, 1990-00

208 Nate Kaeding, 2004-07

## Most Attempts, Season

61 Rolf Benirschke, 1981

58 Nate Kaeding, 2006

55 Nate Kaeding, 2004 Bob Thomas, 1985

# Most Attempts, Game

8 Bob Thomas vs. Pittsburgh, Dec. 8, 1985 Rolf Benirschke at Oakland, Nov. 22, 1981

7 (5 times), Last: Nate Kaeding at Cincinnati, Nov. 12, 2006

6 (33 times), Last: Nate Kaeding vs. Detroit, Dec. 16. 2007

## **TWO-POINT CONVERSIONS**

#### Most. Career

3 Ronnie Harmon, 1990-95

2 Dave Kocourek, 1960-65

(14 times), Last: Vincent Jackson, 2006

#### Most, Season

3 Ronnie Harmon, 1994

(16 times), Last: Vincent Jackson, 2006

#### Most, Game

1 (19 times), Last: Vincent Jackson vs. Cleveland, Nov. 5, 2006

## **FIELD GOALS**

#### Most, Career

261 John Carney, 1990-00

146 Rolf Benirschke, 1977-86

91 Nate Kaeding, 2004-07

## Most, Season

34 John Carney, 1994

31 John Carney, 1999, 1993

29 John Carney, 1996

#### Most, Game

6 (3 times), Last: Greg Davis at Oakland, Oct. 5, 1997

5 (8 times), Last: Steve Christie vs. Seattle, Dec. 30, 2001

4 (21 times), Last: Nate Kaeding vs. Baltimore, Nov. 25, 2007

## Most, Game, No Misses

6 (3 times), Last: Greg Davis at Oakland, Oct. 5, 1997

(7 times), Last: Steve Christie vs. Seattle, Dec. 30, 2001

(14 times), Last: Nate Kaeding vs. Baltimore, Nov. 25, 2007

#### Highest Percentage, Season (min. 14 att.)

905 John Carney, 1990 (19 of 21)

.897 Nate Kaeding, 2006 (26 of 29)

.895 John Carney, 1994 (34 of 38)

## Longest

54 (4 times), Last: Nate Kaeding at Baltimore, Oct. 1, 2006

53 (6 times), Last: Nate Kaeding at Atlanta, Oct. 17, 2004

52 (3 times), Last: John Carney vs. Kansas City, Nov. 26, 2000

#### Most Consecutive

29 John Carney, 1992-93

21 John Carney, 1994

15 Nate Kaeding, 2005-06

## Most Attempts, Career

320 John Carney, 1990-00

208 Rolf Benirschke, 1977-86
 121 Dennis Partee, 1968-75



## Most Attempts, Season

- 40 John Carney, 1993
- John Carney, 1994
- John Carney, 1999, 1996 Rolf Benirschke, 1980

## Most Attempts, Game

- Dick Van Raaphorst at N.Y. Jets. Oct. 8, 1966
- (6 times), Last: Steve Christie vs. Denver, Dec. 1, 2002
- (19 times). Last: Steve Christie at Cleveland, Oct. 19, 2003.

#### **RUSHING YARDS**

## Most Seasons Leading League

- 2 LaDainian Tomlinson, 2007, 2006
- Dick Post, 1968 Paul Lowe, 1965

#### Most. Career

- 10,650 LaDainian Tomlinson, 2001-07
- 4,972 Paul Lowe, 1960-68
- 4.297 Marion Butts, 1989-93

## Most, Season

- 1,815 LaDainian Tomlinson, 2006
- 1.683 LaDainian Tomlinson, 2002
- 1.645 LaDainian Tomlinson, 2003

## Most. Game

- 243 LaDainian Tomlinson vs. Oakland. Dec. 28, 2003
- 220 LaDainian Tomlinson vs. Denver, Dec. 1, 2002
- 217 LaDainian Tomlinson vs. N.E., Sept. 29, 2002 Gary Anderson vs. Kansas City, Dec. 18, 1988

#### Longest Run

- 87t Paul Lowe at Dallas, Sept. 10, 1961
- 86t Keith Lincoln at Oakland, Sept. 30, 1962
- 85t LaDainian Tomlinson vs. Kansas City, Dec. 17, 2006

## RUSHING TOUCHDOWNS

#### Most Seasons Leading League

3 LaDainian Tomlinson, 2007, 2006, 2004

## Most. Career

- 115 LaDainian Tomlinson, 2001-07 43 Chuck Muncie, 1980-84 38 Paul Lowe, 1960-67

## Most, Season

- 28 LaDainian Tomlinson, 2006
- 19 Chuck Muncie, 1981
- 18 LaDainian Tomlinson, 2005

## Most, Game

- (5 times), Last: LaDainian Tomlinson vs. Oakland. Oct. 14, 2007
- (19 times), Last: LaDainian Tomlinson vs. Denver, Dec. 10, 2006
- 2 (96 times), Last: LaDainian Tomlinson vs. Detroit, Dec. 16, 2007

## RUSHING AVERAGE

## Highest, Career (minimum 500 att.)

- 4.9 Paul Lowe, 1960-68
- 4.7 Keith Lincoln, 1961-66, 68
- 4.5 LaDainian Tomlinson, 2001-07

## Highest. Season (minimum 100 att.)

- 6.45 Keith Lincoln, 1963
- 6.33 Paul Lowe, 1960 5.71 Paul Lowe, 1963

# Highest, Game (minimum 10 att.)

- 14.7 Michael Turner at Denver, Oct. 7. 2007
- 138 Keith Lincoln at Oakland, Sept. 30, 1962
- 12.7 Keith Lincoln at Kansas City, Oct. 20, 1963

## RUSHING ATTEMPTS

## Most Seasons Leading League

1 Paul Lowe, 1965

#### Most. Career

- 2,365 LaDainian Tomlinson, 2001-07
- 1,031 Marion Butts, 1989-93
- 1.015 Paul Lowe, 1960-68

## Most, Season

- 372 LaDainian Tomlinson, 2002
- 348 LaDainian Tomlinson, 2006
- 343 Natrone Means, 1994

## Most, Game

- LaDainian Tomlinson at Oakland, Oct. 20, 2002 Marion Butts at Kansas City, Dec. 17, 1989
- (3 times), Last: LaDainian Tomlinson at Oakland, Nov. 21, 2004
- LaDainian Tomlinson vs. Wash., Sept. 9, 2001 Gary Brown at Oakland, Oct. 5, 1997

## **PASS ATTEMPTS**

## Most, Career

- 5.604 Dan Fouts, 1973-87
- 3.640 John Hadl, 1962-72
- 2,350 Stan Humphries, 1992-97

## Most. Season

- 609 Dan Fouts, 1981
- 589 Dan Fourts, 1980
- 530 Dan Fouts, 1979

#### Most. Game

- Mark Herrmann at Kansas City, Dec. 22, 1985 58
- 56 Dan Fouts vs. Miami, Nov. 18, 1984 (OT)
- 54 John Friesz vs. Cleveland, Oct. 20, 1991

## PASS COMPLETIONS

#### Most, Career

- 3.297 Dan Fouts, 1973-1987
- 1 874 John Hadl, 1962-1972
- 1.335 Stan Humphries, 1992-97

## Most, Season

- 360 Dan Fouts 1981
- Dan Fourts, 1980
- Dan Fouts, 1979 332

#### Most. Game

- 37 Mark Herrmann at Kansas City, Dec. 22, 1985 Dan Fouts vs. Miami, Nov. 18, 1984 (OT)
  - Drew Brees vs. Miami, Dec. 11, 2005
- 34 Doug Flutie vs. Seattle, Dec. 30, 2001

## Most Consecutive

- 15 Philip Rivers at Green Bay, Sept. 23, 2007 Dan Fouts at Cleveland, Sept. 7, 1981
- Drew Brees at N.Y. Jets, Nov. 6 and vs. Buffalo, Nov 20 2005
  - Jim Harbaugh vs. Denver, Nov. 7, 1999
- 13 (4 times), Last: Philip Rivers at San Francisco, Oct. 15, 2006

## **COMPLETION PERCENTAGE**

Highest, Career (minimum 500 att.)

- .622 Drew Brees, 2001-05
- .608 Philip Rivers, 2004-07
- .588 Dan Fouts, 1973-87
- Highest, Season (minimum 140 att.) .657 Mark Herrmann. 1985
  - .655 Drew Brees, 2004



## Individual Records, continued

# **COMPLETION PERCENTAGE.** cont.

Highest, Game (minimum 20 att.)

.880 Drew Brees vs. Oakland, Oct. 31, 2004

.864 Drew Brees vs. N.Y. Giants, Sept. 25, 2005

.848 Drew Brees vs. Buffalo, Nov. 20, 2005

## PASSING YARDS

## Most Seasons Leading League

4 Dan Fouts, 1982, 1981, 1980, 1979

3 John Hadl, 1971, 1968, 1965

#### Most. Career

43,040 Dan Fouts, 1973-87

26,938 John Hadl, 1962-72 16,085 Stan Humphries, 1992-97

#### Most, Season

4,802 Dan Fouts, 1981

4,715 Dan Fouts, 1980

4,082 Dan Fouts, 1979

## Most. Game

444 Dan Fouts at San Francisco, Dec. 11, 1982 Dan Fouts vs. N.Y. Giants, Oct. 19, 1980

440 Dan Fouts vs. Seattle, Sept. 15, 1985

436 Dan Fouts vs. L.A. Raiders, Nov. 10, 1985

## Most Games 300 Yards or More, Career

51 Dan Fouts, 1973-87

16 John Hadl, 1962-72

## 7 Drew Brees, 2001-05 Most Games 300 Yards or More, Season

8 Dan Fouts, 1980

7 Dan Fouts, 1985, 1981

6 Dan Fouts, 1979

#### Most Consecutive Games, 300 Yards or More

4 Dan Fouts, 1980-81, 1979

3 Dan Fouts, 1985, 1980

John Hadl, 1967

2 (14 times), Last: John Friesz, 1991

## Most Games 400 Yards or More, Career

6 Dan Fouts, 1973-87

1 Jim Harbaugh, 1999-00

## **TOUCHDOWN PASSES**

## Most Seasons Leading League

2 John Hadl. 1971. 1968 Dan Fouts, 1982, 1981

## Most, Career

254 Dan Fouts, 1973-87

201 John Hadl, 1962-72

85 Stan Humphries, 1992-97

## Most. Season

33 Dan Fouts, 1981

30 Dan Fouts, 1980

27 (3 times), Last: Drew Brees, 2004

#### Most. Game

6 Dan Fouts at Oakland, Nov. 22, 1981

5 (4 times), Last: Drew Brees vs. Oakland, Oct. 31, 2004

4 (18 times), Last: Drew Brees vs. Buffalo, Nov. 20, 2005

## Most Consecutive Games

20 Dan Fouts, 1979-80

19 John Hadl, 1966-67

16 John Hadl, 1967-68

## INTERCEPTIONS THROWN

## Most Seasons Leading League

John Hadl. 1968

#### Most, Career

242 Dan Fouts, 1973-87 211 John Hadl, 1962-72

73 Stan Humphries, 1992-97

## Most. Season

32 John Hadl, 1968

26 John Hadl, 1972

25 John Hadl, 1971 Jack Kemp, 1960

## Most, Game

6 Ed Luther vs. Washington, Oct. 31, 1983 John Hadl vs. Kansas City, Dec. 8, 1968

5 (9 times), Last: Craig Whelihan at Seattle, Dec. 13, 1998

4 (31 times), Last: Doug Flutie at Denver, Nov. 11, 2001

## Fewest, Season (minimum 150 att.)

3 Ed Luther, 1984 (151 att.)

4 Doug Flutie, 2003 (167 att.) John Friesz, 1993 (238 att.)

6 Stan Humphries, 1997 (225 att.)

## Most Consecutive Attempts, None Intercepted

194 Drew Brees, Oct. 17-Dec. 5, 2004

168 Dan Fouts, Sept. 27-Oct. 25, 1981

159 Stan Humphries, Dec. 19, 1993-Sept. 25, 1994

## Lowest Percentage, Season (minimum 150 att.)

.017 John Friesz, 1993

.018 Drew Brees, 2004

.020 Philip Rivers, 2006

## PASSER RATING

## Highest, Career (minimum 500 att.)

86.7 Philip Rivers, 2004-07

84.9 Drew Brees, 2001-05

80.2 Dan Fouts, 1973-87 **Highest, Season** (minimum 300 att.)

104.8 Drew Brees, 2004

93.3 Dan Fouts, 1982

92.5 Dan Fouts, 1983

Highest, Game (minimum 20 att.)

157.1 Dan Fouts at Cleveland, Sept. 7, 1981

153.1 Drew Brees vs. Oakland, Oct. 31, 2004 151.4 Philip Rivers at Denver, Oct. 7, 2007

## RECEIVING YARDS

## Most Seasons Leading League

3 Lance Alworth, 1969, 1966, 1965

## Most, Career

9.584 Lance Alworth, 1962-70

9,203 Charlie Joiner, 1976-86

7.533 Gary Garrison, 1966-76

# Most. Season

1,602 Lance Alworth, 1965

1.383 Lance Alworth, 1966

1.340 John Jefferson, 1980

#### Most, Game

260 Wes Chandler vs. Cincinnati, Dec. 20, 1982

243 Wes Chandler vs. Seattle. Sept. 15, 1985

232 Lance Alworth at Kansas City, Oct. 20, 1963

## Longest Reception

99t Humphries to Martin at Seattle, Sept. 18, 1994

91t Kemp to Lincoln at Denver, Nov. 12, 1961

88t Luther to Duckworth at Chicago, Dec. 3, 1984

## Average per Catch, Career (minimum 250 rec.)

19.4 Lance Alworth, 1962-70

18.6 Gary Garrison, 1966-76

16.4 Wes Chandler, 1981-87

#### Average per Catch, Season (minimum 35 rec.)

23.2 Lance Alworth, 1965

22.9 Gary Garrison, 1970

21.2 Gary Garrison, 1971, 1968

# RECORDS 🧪

## RECEPTIONS

#### Most Seasons Leading League

- 3 Lance Alworth, 1969, 1968, 1966
- 2 Kellen Winslow, 1981, 1980

#### Most. Career

- 586 Charlie Joiner, 1976-86
- 541 Kellen Winslow, 1979-87
- 493 Lance Alworth, 1962-70

## Most, Season

- 100 LaDainian Tomlinson, 2003
- 90 Tony Martin, 1995
- 89 Antonio Gates, 2005
- Kellen Winslow, 1980

## Most, Game

- 15 Kellen Winslow at Green Bay, Oct. 7, 1984
- 14 David Boston at Jacksonville, Oct. 5, 2003 Kellen Winslow vs. Kansas City, Dec. 11, 1983
- 13 (5 times), Last: Antonio Gates vs. Miami, Dec. 11, 2005

## Most Consecutive Games With a Catch

- 96 Lance Alworth, 1962-69
- 78 Charlie Joiner, 1978-84
- 73 Kellen Winslow, 1979-85

#### RECEIVING TOUCHDOWNS

## Most Seasons Leading League

3 Lance Alworth, 1966, 1965, 1964

#### Most. Career

- 81 Lance Alworth, 1962-70
- 58 Gary Garrison, 1966-76
- 47 Charlie Joiner, 1976-86

## Most, Season

- 14 Tony Martin, 1996 Lance Alworth, 1965
- 13 (5 times), Last: Antonio Gates, 2004
- 12 Gary Garrison, 1970

#### Most. Game

- 5 Kellen Winslow at Oakland, Nov. 22, 1981
- 4 Lance Alworth at Denver, Dec. 1, 1968
- 3 (8 times), Last: Antonio Gates vs. Kansas City, Oct. 30, 2005

## **Most Consecutive Games**

- 9 Lance Alworth, 1963
- 6 John Jefferson, 1980
  - Lance Alworth, 1967, 1964
- 5 Lance Alworth, 1965-66

## INTERCEPTIONS BY

#### Most Seasons Leading League

1 Antonio Cromartie, 2007

# Most, Career

- 42 Gill Byrd, 1983-92
- 29 Dick Harris, 1960-65
- 26 Rodney Harrison, 1994-02

## Most, Season

- 10 Antonio Cromartie, 2007
- 9 Charlie McNeil, 1961
- 8 (4 times), Last: Ryan McNeil, 2001

## Most, Game

- 3 (11 times), Last: Antonio Cromartie vs. Indianapolis, Nov. 11, 2007
- 2 (77 times), Last: Antonio Cromartie at Kansas City, Dec. 2, 2007
- 1 (815 times), Last: Igor Olshansky at Oakland, Dec. 30, 2007

## **Most Consecutive Games**

- 5 Charlie McNeil, 1961
- 4 (4 times), Last: Greg Jackson, 1998
- 3 (17 times), Last: Antonio Cromartie, 2007

## INTERCEPTION RETURN YARDS

#### Most Seasons Leading League

Charlie McNeil, 1961

#### Most. Career

- 546 Gill Byrd, 1983-92
- 502 Charlie McNeil, 1960-64
- 477 Kenny Graham, 1964-69

## Most, Season

- 349 Charlie McNeil, 1961
- 224 Stanley Richard, 1994
- 166 Vencie Glenn, 1987

## Most, Game

- 177 Charlie McNeil vs. Houston, Sept. 24,1961
- 106 Woodrow Lowe vs. Pittsburgh, Nov. 18, 1979
- 103 Vencie Glenn vs. Denver, Nov. 29, 1987

#### Longest Return

- 103t Vencie Glenn vs. Denver, Nov. 29, 1987
- 102t Donald Frank at L.A. Raiders, Oct. 31, 1993
- 100t Leslie Duncan vs. Kansas City, Oct. 15, 1967

#### INTERCEPTION RETURN TOUCHDOWNS

## Most, Career

- 5 Kenny Graham, 1964-69
  - Dick Harris, 1960-65
- 4 Woodrow Lowe, 1976-86
- 3 Joe Beauchamp, 1966-75

## Most, Season

- 3 Dick Harris, 1961
- 2 (8 times), Last: Clinton Hart, 2005
- 1 (56 times), Last: Shaun Phillips, Antonio Cromartie, 2007

## Most, Game

1 (75 times), Last: Shaun Phillips vs. Detroit, Dec. 16, 2007

## SACKS

## Most Seasons Leading League

1 Shawne Merriman, 2006

## Most, Career

- 105.5 Leslie O'Neal, 1986-95
- 67.0 Gary Johnson, 1975-84
- 65.5 Lee Williams, 1984-90

## Most, Season

- 17.5 Gary Johnson, 1980
- 17.0 Shawne Merriman, 2006 Leslie O'Neal, 1992 Steve DeLong, 1969
- 15.5 Fred Dean, 1978

#### Most, Game (since 1982)

- 5 Leslie O'Neal vs. Dallas, Nov. 16, 1986
- 4 Leslie O'Neal at Phoenix, Dec. 6, 1992 Leslie O'Neal vs. Denver, Dec. 22, 1991
- 3.5 (3 times), Last: Shawne Merriman at Seattle, Dec. 24, 2006

## **PUNTS**

## Most, Career

- 771 Darren Bennett, 1995-03
- 519 Dennis Partee, 1968-75
- 292 Ralf Mojsiejenko, 1985-88

## Most, Season

- 95 Darren Bennett, 1998
- 92 Darren Bennett, 2000 89 Darren Bennett, 1999, 1997
- Most, Game
  - 11 (6 times), Last: Darren Bennett at Oakland, Oct. 11, 1998
  - 10 (7 times), Last: Mike Scifres at Seattle, Dec. 24, 2006
  - 9 (9 times), Last: Darren Bennett at Carolina, Dec. 17, 2000



#### **PUNT YARDS**

#### Most, Career

33.776 Darren Bennett, 1995-03

21.417 Dennis Partee, 1968-75

12,706 Mike Scifres, 2003-07

#### Most, Season

4,248 Darren Bennett, 2000

4,174 Darren Bennett, 1998

3,972 Darren Bennett, 1997

#### Most. Game

522 Darren Bennett at Oakland, Oct. 11, 1998

492 Dennis Partee at Kansas City, Nov. 10, 1974

486 Darren Bennett at Cincinnati, Nov. 2, 1997

Dennis Partee at Denver, Nov. 2, 1969

#### PUNTING AVERAGE

## Highest, Career (minimum 100 att.)

43.8 Mike Scifres, 2003-07

Darren Bennett, 1995-03

42.9 Ralf Mojsiejenko, 1985-88

42.7 Maury Buford, 1982-84

Highest. Season (minimum 50 att.)

46.2 Darren Bennett, 2000

46.1 Mike Scifres, 2007 45.6 Darren Bennett, 1996

Highest, Game (minimum 4 att.)

59.5 Darren Bennett at Pittsburgh, Oct. 1, 1995 57.0 Darren Bennett at Kansas City, Sept. 17, 2000

56.7 Darren Bennett at Denver, Oct. 6, 1996

## **PUNT RETURN YARDS**

## Most Seasons Leading League

1 Leslie "Speedy" Duncan, 1965

## Most. Career

2,388 Mike Fuller, 1975-80

1,651 Leslie "Speedy" Duncan, 1964-70

1,407 Darrien Gordon, 1983-96

# Most. Season

537 Darrien Gordon, 1996

489 Eric Metcalf, 1997

475 Darrien Gordon, 1994

## Most. Game

168 Eric Metcalf at Cincinnati, Nov. 2, 1997

136 Mike Fuller at Buffalo, Nov. 21, 1976

133 Andre Coleman at Philadelphia, Sept. 17, 1995

## **PUNT RETURN AVERAGE**

## Most Seasons Leading League

2 Leslie "Speedy" Duncan, 1966, 1965

# Highest, Career (minimum 50 ret.)

13.7 Darrien Gordon, 1993-96

12.0 Leslie "Speedy" Duncan, 1964-70

11.3 Mike Fuller, 1975-80

#### Highest, Season (minimum 20 ret.)

15.5 Leslie "Speedy" Duncan, 1965

14.9 Darrien Gordon, 1996

13.2 (3 times), Last: Darrien Gordon, 1994

## **PUNT RETURN TOUCHDOWNS**

#### Most, Career

4 Leslie "Speedy" Duncan, 1964-70

3 Eric Metcalf, 1997

Darrien Gordon, 1993-96

2 (3 times), Last: Lionel James, 1984-87

## Most, Season

- 3 Eric Metcalf, 1997
- 2 (3 times), Last: Darrien Gordon, 1994
- 1 (13 times), Last: Darren Sproles, 2007

#### Most. Game

2 Eric Metcalf at Cincinnati, Nov. 2, 1997

1 (20 times), Last: Darren Sproles vs. Indianapolis, Nov. 11. 2007

## **PUNT RETURNS**

## Most Seasons Leading League

1 Leslie Duncan, 1965

# Most, Career

212 Mike Fuller, 1975-80

138 Leslie "Speedy" Duncan, 1964-70

124 Lionel James, 1984-88

## Most. Season

46 Mike Fuller, 1979

45 Eric Metcalf, 1997

39 Mike Fuller, 1978

## Most, Game

8 (4 times), Last: Leon Johnson at Detroit, Dec. 7, 2003

7 (4 times), Last: Mike Fuller at Houston, Dec. 17, 1978

6 (6 times), Last: Nate Jacquet vs. Kansas City, Nov. 26, 2000

## Most Fair Catches, Season

24 Kenny Graham, 1969

19 Chris Penn, 1999

Darrien Gordon, 1994

## 18 Kitrick Taylor, 1991 Most Fair Catches, Game

6 Phil McConkey at Kansas City, Dec. 17, 1989

5 Jeff Graham at Oakland, Sept. 3, 2000 Kenny Graham vs. Cincinnati, Oct. 4, 1969

4 (9 times), Last: Eric Parker at Washington, Nov. 27, 2005

## KICKOFF RETURN YARDS

#### Most, Career

3,997 Ronney Jenkins, 2000-02

3,914 Andre Coleman, 1994-96

3,386 Leslie "Speedy" Duncan, 1964-70

# Most. Season

1,541 Ronney Jenkins, 2001

1,531 Ronney Jenkins, 2000 1.528 Darren Sproles, 2005

# Most, Game

250 Ronney Jenkins, at Oakland, Nov. 18, 2001

221 Ronney Jenkins vs. New Orleans, Sept. 10, 2000

214 Ronney Jenkins vs. New England, Oct. 14, 2001

## KICKOFF RETURN AVERAGE

Highest, Career (minimum 75 ret.)

25.4 Darren Sproles, 2005-07

25.3 Leslie "Speedy" Duncan, 1964-70

24.2 Ronney Jenkins, 2000-02

Highest, Season (minimum 10 ret.)

29.7 Antonio Cromartie, 2006 28.4 Keith Lincoln, 1962

28.0 Leslie "Speedy" Duncan, 1969

## KICKOFF RETURN TOUCHDOWNS

## Most, Career

4 Andre Coleman, 1994-96

3 Ronney Jenkins, 2000-02

2 Anthony Miller, 1988-93

## Most. Season

2 (3 times), Last: Ronney Jenkins, 2001

1 (10 times), Last: Darren Sproles, 2007

## Most. Game

1 (16 times), Last: Darren Sproles vs. Indianapolis, Nov. 11, 2007



#### KICKOFF RETURNS

#### Most, Career

- 166 Andre Coleman, 1994-96
- 165 Ronney Jenkins, 2000-02
- 134 Leslie "Speedy" Duncan, 1964-70

#### Most, Season

- 67 Ronney Jenkins, 2000
- 63 Darren Sproles, 2005
- 62 Andre Coleman, 1995

## Most, Game

- 8 (4 times), Last: Leon Johnson at Pittsburgh, Dec. 21, 2003
- 7 (12 times), Last: Tim Dwight vs. N.Y. Jets, Sept. 19, 2004
- 6 (32 times), Last: Darren Sproles at Kansas City, Nov. 12, 2006

# COMBINED KICKOFF AND PUNT RETURN YARDS

#### Most, Career

- 5,037 Leslie "Speedy" Duncan, 1964-70
- 4,240 Andre Coleman, 1994-96
- 4,046 Mike Fuller, 1975-80

#### Most. Season

- 1,737 Andre Coleman, 1995
- 1,636 Darren Sproles, 2005
- 1,335 Leon Johnson, 2003

# COMBINED KICKOFF AND PUNT RETURNS

#### Most. Career

- 289 Mike Fuller, 1975-80
- 272 Leslie "Speedy" Duncan. 1964-70
- 223 Lionel James, 1984-88

#### Most. Season

- 90 Andre Coleman, 1995
- 81 Darren Sproles, 2005
- 74 Leon Johnston, 2003

## **SERVICE**

## Most Seasons, Active Player

- 15 Dan Fouts, 1973-87
- Russ Washington, 1968-82
- 14 David Binn, 1994-07 Don Macek, 1976-89 Doug Wilkerson, 1971-84
- 13 Junior Seau, 1990-02

#### Most Games

- 223 David Binn, 1994-07
- 200 Junior Seau, 1990-02 Russ Washington, 1968-82
- 195 Doug Wilkerson, 1971-84

## **Most Consecutive Games**

- 178 Russ Washington, 1968-80
- 163 Charlie Joiner, 1976-86
- 154 Walt Sweeney, 1963-73 John Hadl, 1962-72

#### Most Consecutive Starts

- 148 Russ Washington, 1970-80
- 140 Walt Sweeney, 1964-73
- 114 Doug Wilkerson, 1971-78



Mike Scifres had a Pro Bowl-caliber season for the Chargers in 2007. His 46.1-yard average was the second-highest ever recorded in team history. Photo: Mike Nowak



# TEAM RECORDS

† indicates 9-game strike season

#### **GAMES WON**

#### Most, Season

- 14 2006
- 12 2004, 1979, 1961
- 11 2007, 1994, 1992, 1980, 1963

#### Fewest, Season

- 1 2000
- 2 1975, 1973
- 4 2003, 1997, 1991, 1986, 1972, 1962

#### Most Consecutive

- 15 Nov. 27. 1960-Dec. 3. 1961
- 11 Oct. 29, 2006-Sept. 9, 2007
- 8 (4 times), Last: Oct. 24-Dec. 19, 2004

## Most Consecutive at Home

- 10 Nov. 5, 1978-Nov. 25, 1979
- 9 Sept. 17, 2006-Sept. 9, 2007
- Nov. 27, 1960-Dec. 9, 1961 8 Oct. 4, 1992-Sept. 19, 1993

## Most Consecutive on Road

- 11 Oct. 2, 1960-Nov. 12, 1961
- 6 Nov. 4, 1979-Sept. 28, 1980
- 5 Jan. 2, 1994-Oct. 16, 1994

## Most Consecutive at Start of Season

- 11 1961
  - 1994
- 4 2002, 1980, 1966

## **GAMES LOST**

#### Most, Season

- 15 2000
- 12 2003, 1997, 1991, 1986, 1975
- 11 2001, 1998, 1973

## Fewest, Season

- 2 2006, 1965, 1961
- 3 1982+, 1963
- 4 2004, 1979 Most Consecutive
  - 11 Sept. 3, 2000-Nov. 19, 2000 Sept. 21. 1975-Nov. 30. 1975
  - 9 Dec. 8, 2002-Oct. 5, 2003
  - Nov. 4, 2001-Dec. 30, 2001
  - 8 (4 times), Last: Nov. 2, 1997-Dec. 21, 1997

## Most Consecutive at Home

- 6 Sept. 21, 1975-Nov. 16, 1975 Nov. 25, 1973-Oct. 27, 1974
- (4 times), Last: Sept. 10, 2000-Nov. 12, 2000
- 4 (3 times), Last: Dec. 8, 2002-Sept. 21, 2003

#### Most Consecutive on Road

- 11 Oct. 6, 1985-Oct. 26, 1986
- 8 (3 times), Last: Sept. 3, 2000–Dec. 17, 2000
- Nov. 10, 2002-Oct. 5, 2003 Sept. 20, 1998-Dec. 27, 1998

# Most Consecutive on Road

## Without Victory, including Ties

14 Nov. 22, 1970-Nov. 19, 1972

## **POINTS**

#### Most. Season

- 492 2006 478 1981
- 467 1985

#### Most. Game

- 58 vs. Denver, Dec. 22, 1963
- 55 at Oakland, Nov. 22, 1981
  - vs. Denver. Oct. 20, 1968
- 54 vs. Pittsburgh, Dec. 8, 1985

## Most Game, Both Teams

- 98 vs. Pittsburgh, Dec. 8, 1985
- 93 vs. N.Y. Titans, Dec. 18, 1960
- 90 at Cincinnati, Nov. 12, 2006

#### Most. Half

- 42 Nov. 12, 2006 at Cincinnati (second half)
- 41 Nov. 5, 1961 vs. New York Titans (second half)
- 38 Oct. 2, 1966 vs. Miami Dolphins (second half)
- 35 (6 times), Last: Oct. 28, 2007 vs. Houston (first half)

#### Most, Quarter

- 28 at Kansas City, Nov. 15, 1964
  - vs. N.Y. Titans, Nov. 5, 1961
- vs. Houston, Sept, 24, 1961

## Most, Quarter, Both Teams

- 38 at Kansas City, Oct. 19, 1986 (2Q)
  - at Denver, Oct. 6, 1963 (2Q)
  - at Boston, Oct. 7, 1961 (20)

## Fewest, Season

- 178 1961
- 188 1973
- 189 1975

# Fewest, Game

0 (26 times), Last: at Kansas City, Oct. 31, 1999

## Most Consecutive Games Not Shutout

- 137 Nov. 7, 1999-Dec. 30, 2007
- 121 Sept. 7, 1962-Nov. 2, 1969

## **TOUCHDOWNS**

# Most. Season

- 61 1981
- 60 1985
- 59 2006 Most, Game
  - 8 vs. Pittsburgh, Dec. 8, 1985
    - at Oakland, Nov. 22, 1981
  - 7 (7 times), Last: at Cincinnati, Nov. 12, 2006
  - 6 (32 times), Last: vs. Detroit, Dec. 16, 2007

#### Fewest. Season

- 22 1975, 1973
- 23 1998
- 25 1999, 1977

## POINTS AFTER TOUCHDOWN

## Most, Season

- 58 2006
- 55 1981
- 54 2004

## Most. Game

- 7 (6 times), Last: at Cincinnati, Nov. 12, 2006
- 6 (25 times), Last: vs. Detroit, Dec. 16, 2007
- 5 (38 times), Last: vs. Houston, Oct. 28, 2007

#### Fewest, Season

- 19 1998, 1973 20 1975
- 21 1977

# TWO-POINT CONVERSIONS

#### Most. Season

- 3 1994
- 2 2003, 1998, 1968, 1963, 1962 1 2006, 2002, 1999, 1995, 1961
- Most, Game (since 1994)

1 (10 times), Last: vs. Cleveland, Nov. 5, 2006

## Most Attempts. Season

- 7 1994
- 4 2000, 1998, 1995
- 3 2002, 2001, 1962

#### Most Attempts, Game - (since 1994)

- 3 at Denver, Sept. 4, 1994
- 2 at Seattle, Oct. 22, 1995
- vs. San Francisco, Dec. 11, 1994
- 1 (25 times), Last: vs. Cleveland, Nov. 5, 2006

## FIELD GOALS

#### Most, Season

- 34 1994
- 31 1999, 1993
- 30 2001

#### Most, Game

- 6 (3 times), Last: at Oakland, Oct. 5, 1997
- 5 (8 times), Last: vs. Seattle, Dec. 30, 2001
- 4 (20 times), Last: vs. Baltimore, Nov. 25, 2007

## Most Attempts. Season

- 43 2001
- 40 1993 38 1994

## Most Attempts, Game

- 7 at N.Y. Jets, Oct. 8, 1966
- 6 (6 times), Last: vs. Denver, Dec. 1, 2002
- 5 (20 times), Last: at Cleveland, Oct. 19, 2003

## Most, Game, Both Teams

- 9 vs. Kansas City, Sept. 29, 1996
- 8 at Indianapolis, Nov. 3, 1996
  - vs. New England, Nov. 9, 1975
- 7 (9 times), Last: vs. Cleveland, Nov. 5, 2006

## Most Attempts, Game, Both Teams

- 10 (4 times), Last: vs. Seattle, Dec. 12, 1999
  - 9 (3 times), Last: vs. Denver, Dec. 1, 2002
- 8 (17 times), Last: at Cleveland, Oct. 19, 2003

#### Fewest Made, Season

- 6 1974
- 10 1976
- 12 1975, 1973, 1970, 1964

## Fewest Attempts, Season

- 16 1974
- 19 1970
- 20 2003, 1988, 1976, 1962

#### FIRST DOWNS

#### Most, Season

- 379 1985, 1981
- 374 1984
- 372 1980

#### Most. Game

- 35 at Kansas City, Oct. 19, 1986
- 34 vs. Miami, Nov. 18, 1984 (OT)
- vs. Cincinnati. Dec. 20, 1982
- 33 vs. Oakland, Oct. 31, 2004

#### Most, Game, Both Teams

- 62 vs. Seattle, Sept. 15, 1985
  - 58 vs. Seattle, Dec. 29, 2002 (OT)
    - vs. Miami, Nov. 18, 1984 (OT)
  - 57 at San Francisco, Dec. 11, 1982

## Fewest. Season

- 198 1975, 1973
- 208 1961
- 217 1962

#### Fewest, Game

- 3 at Denver, Nov. 30, 1975
- 5 at Denver, Nov. 16, 2003
  - vs. Oakland, Oct. 5, 1970
- 6 vs. Pittsburgh Dec. 24, 2000
- at Seattle, Nov. 22, 1987

## Most by Rushing, Season

- 137 2006 131 2004
- 127 1981

## Most by Rushing, Game

- 19 vs. Oakland. Nov. 27, 1960
- 18 vs. Houston, Oct. 3, 1965
- 17 vs. Indianapolis, Nov. 29, 1993
- vs. Buffalo, Dec. 14, 1969

# Fewest by Rushing, Game

- 0 at Oakland, Nov. 14, 1999
- 1 (12 times), Last: at Philadelphia, Oct. 23, 2005

RECORDS /

2 (38 times), Last: vs. Pittsburgh, Dec. 24, 2000

## Most by Passing, Season

- 258 1985 244 1980
- 240 1984

# Most by Passing, Game

- 27 vs. Seattle, Sept. 15, 1985
- 23 vs. Cincinnati, Dec. 20, 1982
  - vs. N.Y. Giants, Oct. 19, 1980
- 22 vs. Denver, Nov. 28, 1982 vs. Oakland, Sept. 14, 1980 (OT)

## Fewest by Passing, Season

- 89 1975
- 93 1973 110 1961

# Fewest by Passing, Game

- 0 at Kansas City, Sept. 20, 1998
  - 1 at Denver, Nov. 30, 1975 (OT)
  - 2 (3 times), Last: at Denver, Nov. 16, 2003

#### Most by Penalty, Season

- 37 2004
- 32 2000
- 31 1998, 1971

## Most by Penalty, Game

- 7 vs. Baltimore, Nov. 15, 1998 vs. Denver. Nov. 30, 1997
- 6 (3 times), Last: vs. Oakland, Oct. 31, 2004
- 5 (11 times), Last: at San Francisco, Oct. 15, 2006

# Fewest by Penalty, Season

- 11 1975
- 12 1965, 1964
- 13 1968

#### **NET YARDS GAINED**

# Most, Season

- 6,744 1981
- 6.535 1985
- 6,410 1980
- Most, Game
  - 661 vs. Cincinnati. Dec. 20, 1982
  - 593 vs. L.A. Raiders, Nov. 10, 1985
  - 581 vs. Denver, Oct. 20, 1968

## Most. Game. Both Teams

- 1,102 vs. Cincinnati, Dec. 20, 1982
- 1,057 vs. Denver, Oct. 20, 1968
- 1.047 vs. L.A. Raiders, Nov. 10, 1985



# Team Records, continued

## **NET YARDS GAINED.** cont.

## Fewest. Season

3,411 1975

3,622 1973

3 953 1970

## Fewest, Game

70 at Denver, Nov. 2, 1969

93 vs. Oakland. Oct. 5, 1975

96 at Denver, Nov. 16, 2003.

#### Most Total Offensive Plays, Season 1.154 1984

1,135 1980

1.129 1981

Fewest Total Offensive Plays, Season

617 1982†

753 1963

759 1964

#### RUSHING

#### Most Attempts, Season

590 1978

525 2004

522 2006

## Most Attempts. Game

58 vs. Oakland, Nov. 20, 1977

53 (4 times), Last: vs. Detroit, Dec. 16, 2007

51 at Kansas City, Sept. 12, 1983

#### Fewest Attempts, Season

267 1982† 351 2000

361 1966

Most Yards, Season

2.578 2006 2,257 1990

2,248 1991

#### Most Yards. Game

287 vs. N.Y. Jets, Oct. 13, 1963

274 vs. Detroit, Dec. 16, 2007

272 vs. Denver, Oct. 18, 1964

## Fewest Yards, Game

2 vs. Boston, Dec. 17, 1961

3 vs. Dallas Texans, Nov. 19, 1961

11 vs. Buffalo, Nov. 20, 1960

#### Most Touchdowns, Season

32 2006

26 1981

25 1979

## Fewest Touchdowns, Season

5 1997

7 2000

9 1970, 1966

## Most Touchdowns, Game

5 (3 times), Last: vs. Denver, Nov. 23, 1969

4 (21 times), Last: vs. Detroit, Dec. 16, 2007

3 (42 times), Last: at Denver, Nov. 19, 2006

## Most Touchdowns Allowed, Game

5 vs. Atlanta, Oct. 21, 1973

at Houston, Sept. 18, 1960

4 (10 times), Last: at Minnesota, Nov. 4, 2007

3 (42 times), Last: vs. Denver, Dec. 31, 2005

#### RUSHING AVERAGE

## Highest, Season

5.6 1963

5.1 2003

4.9 2006

## Highest, Game

8.52 vs. N.Y. Jets, Dec. 24, 1967

8.44 vs. Denver, Dec. 22, 1963

8.26 vs. Cleveland, Nov. 5, 2006

## **PASSING**

## Most Attempts, Season

662 1984

635 1983

632 1985

## Most Attempts. Game

65 at Kansas City, Oct. 19, 1986

58 at Kansas City, Dec. 22, 1985

56 vs. Miami, Nov. 18, 1984, (OT)

## Fewest Attempts, Season

337 1975 338 1982†

349 1974

# Fewest Attempts, Game

6 at Cleveland, Dec. 19, 2004

10 vs. Kansas City, Dec. 18, 1988

11 (2 times), Last: vs. Houston, Oct. 28, 2007

## Most Completions, Season

401 1984

386 1985

## 369 1983 Most Completions, Game

37 (3 times), Last: at Kansas City, Oct. 19, 1986

35 vs Miami Dec 11 2005

34 vs. Seattle, Dec. 30, 2001

vs. Seattle, Sept. 15, 1985

## Fewest Completions, Game

1 at Kansas City, Sept. 20, 1998

3 vs. Oakland, Oct. 5, 1975

4 at Cleveland, Dec. 19, 2004

vs. Kansas City, Nov. 2, 1986

## Most Net Yards Gained, Season

4,870 1985 4,739 1981

4,662 1983

## Most Net Yards Gained, Game

494 vs. Seattle, Sept. 15, 1985

486 vs. Cincinnati, Dec. 20, 1982 456 vs. N.Y. Giants. Oct. 19, 1980

## Fewest Net Yards Gained, Season

1,610 1975

1.808 1973

2,244 1977

#### Fewest Net Yards Gained, Game

-22 vs. Oakland, Oct. 5, 1975

-19 at Kansas City, Sept. 20, 1998

## 7 at Washington, Sept. 16, 1973 Most Touchdowns, Season

37 1985

34 1981

30 1980

#### Fewest Touchdowns, Season

7 1975

9 1973

11 1998, 1988, 1977

## Most Touchdowns, Game

7 at Oakland, Nov. 22, 1981 5 (9 times), Last: vs. Oakland, Oct. 31, 2004

4 (20 times), Last: vs. Buffalo, Nov. 20, 2005

## Most Had Intercepted, Season

34 1998, 1962

33 1986, 1983, 1968

30 2000, 1985, 1978, 1973, 1964



## Most Had Intercepted, Game

- 7 at Seattle, Dec. 13, 1998
  - vs. Kansas City, Dec. 8, 1968
- 6 (6 times), Last: vs. Green Bay, Oct. 24, 1999
- 5 (13 times), Last: at Denver, Dec. 27, 1987

## Fewest Had Intercepted, Season

- 8 2004
- 9 2006 12 1982+
- SACKED ATTEMPTING TO PASS

## Most Times, Season

- 57 1970 53 2000
- 51 1997
- Fewest Times, Season
  - 11 1967

  - 12 1982† 18 1968

## Most Times Sacked Opponent, Season

- 62 1986
- 61 2006 60 1980

## Most Times Sacked Opponent, Game

- 11 vs. Dallas, Nov. 16, 1986
- 10 vs. Green Bay, Sept. 24, 1978
- 9 (3 times), Last: at Kansas City, Dec. 2, 2007

## **PUNTS**

#### Most. Season

- 95 1998
- 92 2000
- 90 1997

#### Most. Game

- 11 (5 times). Last: at Oakland, Oct. 11, 1998
- 10 (9 times). Last: at Seattle, Dec. 24, 2006
- 9 (9 times), Last: at Carolina, Dec. 17, 2000.

# Fewest, Season

- 23 1982†
- 45 1972
- 55 1971

#### Fewest. Game

- 0 (3 times), Last: at N.Y. Jets, Oct. 14, 1990
- 1 (23 times), Last: at S.F., Oct. 15, 2006
- 2 (62 times), Last: vs. Detroit, Dec. 16, 2007

#### Fewest, Game, Both Teams

- 2 (4 times), Last: vs. L.A. Raiders, Nov. 29, 1992
- 3 (11 times). Last: vs. New Orleans. Nov. 7, 2004
- 4 (19 times), Last: at N.Y. Jets, Nov. 6, 2005

#### **PUNT YARDS**

## Most. Season

- 4,248 2000
- 4,174 1998 3.972 1997

# Most, Game

- 522 at Oakland, Oct. 11, 1998
- 492 at Kansas City, Nov. 10, 1974
- 486 at Cincinnati, Nov. 2, 1997

# at Denver, Nov. 2, 1969

#### Fewest, Season 868 1982†

- 1.813 1972
- 2.281 1968

## Highest Average, Season

- 46.2 2000
- 456 1996
- 45.5 2007

# Lowest Average, Season

- 36.3 1978
- 36.5 1979
- 36.8 1975

## **PUNT RETURNS**

## Most, Season

- 57 1978
- 52 1979 49 2003

# Most. Game

- 8 (4 times), Last: at Detroit, Dec. 7, 2003
- (4 times), Last: at Kansas City, Sept. 25, 1977
- 6 (6 times), Last: vs. Kansas City, Nov. 26, 2000

## Fewest, Season

- 12 1982†
- 21 1966
- 22 1963

# Most Fair Catches. Season

- 32 1969
- 25 1999, 1991
- 23 2006

#### Most Fair Catches, Game

- 6 at Kansas City, Dec. 17, 1989
  - vs. Chicago, Dec. 4, 1978
- 5 at Oakland, Sept. 3, 2000
- vs. Cincinnati, Oct. 4, 1969
- 4 (8 times), Last: at Washington, Nov. 27, 2005

## Fewest Fair Catches, Season

- 0 1975, 1965, 1963, 1962, 1961, 1960
- 1 1976
- 3 1977

## PUNT RETURN YARDS

#### Most, Season

- 590 1978
- 542 1998 521 1977

# Most, Game

- 168 at Cincinnati, Nov. 2, 1997
- 151 vs. Kansas City, Sept. 20, 1965
- 139 vs. New York Titans, Nov. 5, 1961

## Fewest. Season

- 138 1982†
- 173 1970
- 185 1972

## Highest Average, Season

- 15.5 1961
- 14.7 1996 13.4 1965

## Lowest Average, Season

- 5.6 1970 5.8 1971
- 6.2 2000

#### **PUNT RETURN TOUCHDOWNS**

#### Most, Season

- 3 1997
- 2 1994, 1990, 1973, 1965
- 1 (11 times), Last: 2007

#### Most, Game

- 2 at Cincinnati, Nov. 2, 1997
- 1 (20 times), Last: vs. Indianapolis, Nov. 11, 2007



## KICKOFF RETURNS

## Most. Season

84 2003

83 2000

75 1997

## Most, Game

9 (7 times), Last: vs. N.Y. Jets, Nov. 3, 2002

8 (14 times), Last: at Pittsburgh, Dec. 21, 2003

7 (48 times), Last: at Cincinnati, Nov. 12, 2006

#### Most, Game, Both Teams

17 vs. Pittsburgh, Dec. 8, 1985

16 vs. New York Titans, Dec. 18, 1960

15 (3 times), Last: at N.Y. Giants, Oct. 2, 1983

#### KICKOFF RETURN YARDS

## Most. Season

1,804 2003

1.792 2000

1.716 2001

## Most, Game

269 at Oakland, Nov. 18, 2001

242 vs. Atlanta, Oct. 21, 1973

232 vs. Kansas City, Dec. 13, 1964

# Fewest. Season

642 1961 734 1977 812 1992

## Highest Average, Season

26.0 2001 25.5 2007

25.2 1988

Lowest Average, Season 16.5 1961

17.5 1986

18.0 1992

## KICKOFF RETURN TOUCHDOWNS

## Most, Season

2 2001, 1995, 1994, 1988

2007, 2004, 2000, 1997, 1991, 1989, 1985, 1962

## Most, Game

1 (16 times), Last: vs. Indianapolis, Nov. 11, 2007

#### **PENALTIES**

#### Most Seasons Leading League

3 1965, 1964, 1962

## Most, Season

137 1998

129 1997

128 1981

## Most, Game

19 at Kansas City, Nov. 16, 1997

16 vs. Baltimore, Nov. 15, 1998

15 at Indianapolis, Nov. 3, 1997

## Fewest, Season

63 1969

64 1982†

68 1966

## Fewest. Game

0 (4 times), Last: at Cincinnati, Dec. 21, 1975

1 (21 times), Last: vs. Arizona, Dec. 31, 2006

2 (37 times), Last: vs. Pittsburgh, Oct. 8, 2006

## Most Yards, Season

1,229 1998 1,101 1997

1,039 1988

## Most Yards. Game

148 vs. N.Y. Jets, Oct. 13, 1963

146 vs. Baltimore, Nov. 15, 1998

at Kansas City, Nov. 16, 1997

144 vs. Kansas City, Nov. 22, 1998

# FUMBLES

## Most. Season

44 1985

42 1983

40 1980, 1972

## Most, Game

9 vs. Green Bay, Sept. 24, 1978

7 vs. Cincinnati, Sept. 30, 1973

6 (5 times), Last: vs. Pittsburgh, Dec. 13, 1987

# Most by Opponent, Game

9 at Kansas City, Nov. 15, 1964

7 (3 times), Last: vs. Washington, Sept. 9, 2001

6 (6 times), Last: vs. Arizona, Dec. 9, 1995

## Most. Game. Both Teams

11 (3 times), Last: vs. Kansas City, Oct. 13, 1985

10 (5 times), Last: vs. Seattle, Nov. 25, 1990

9 (7 times), Last: vs. Washington, Sept. 9, 2001

# Fewest, Season

13 1993 16 2002, 1963

17 2007, 1982†, 1966

## Most Lost, Season

22 1983 1981 1980

21 1973

20 2000, 1987, 1978, 1972

# Most Lost. Game

6 vs. Green Bay, Sept. 24, 1978

4 (12 times), Last: at Baltimore, Dec. 10, 2000

3 (38 times), Last: vs. Green Bay, Dec. 14, 2003

## Most Own Recovered, Season

25 1985

21 1979

20 1983, 1975, 1973, 1972

#### Most Own Recovered, Game

6 at Denver, Nov. 30, 1973

5 vs. Kansas City, Nov. 12, 1995 vs. Oakland, Dec. 26, 1999

4 (6 times), Last: at Baltimore, Oct. 1, 2006

## Fewest Own Recovered, Season

4 1963

7 1989

8 2003, 2002, 1993, 1968, 1967, 1965

#### Most Opponents Recovered, Season

22 1986

18 2007, 1981, 1980, 1979, 1973

17 1984, 1983, 1963, 1961, 1960

# Fewest Opponents Recovered, Season

5 1963

6 2002, 1974, 1970

7 2003, 1993, 1992, 1982†, 1969

#### POINTS ALLOWED

# Most, Season

462 1983 441 2003

440 2000

## Most, Game

57 at St. Louis, Oct. 1, 2000

52 at Pittsburgh, Nov. 25, 1984

51 at Oakland, Oct. 29, 1967



#### Most. Ouarter

- 31 at Oakland, Dec. 8, 1963 (40)
- 30 at St. Louis, Nov. 20, 1983 (20)
- 28 (5 times), Last: at Minnesota, Nov. 28, 1999 (20)

## Fewest, Season

- 205 1977 219 1961
- 221 1982†

## Fewest, Game

- 0 (15 times), Last: at Oakland, Sept. 11, 2006
- 3 (15 times), Last: vs. Denver, Dec. 24, 2007
- 6 (16 times), Last: at Carolina, Oct. 24, 2004

#### FIRST DOWNS ALLOWED

## Most. Season

- 365 1981
  - 363 1985
- 347 1983

## Most, Game

- 34 vs. Seattle. Dec. 29. 2002
  - at Seattle, Nov. 22, 1987
- 33 vs. Cincinnati, Nov. 23, 2003
- 31 at Cincinnati, Sept. 22, 1985 vs. Denver, Nov. 29, 1984

## Fewest, Season

- 190 1965 196 1982† 224 1962

## Fewest. Game

- 5 at Tampa Bay, Sept. 19, 1976
- 6 at Oakland, Oct. 11, 1998
- at Oakland (S.F.), Oct. 22, 1961
- 7 (4 times), Last: vs. Houston, Sept. 15, 2002

# Most by Rushing, Season

- 154 1975 143 1971
- 137 1983

# Most by Rushing, Game

- 19 (3 times), Last: at Seattle, Nov. 22, 1987
- 17 vs. Houston, Sept. 23, 1962
- 16 vs. New England, Oct. 16, 1977
  - vs. Kansas City, Dec. 18, 1966

#### Fewest by Rushing, Season

- 54 1965
- 65 1982
- 71 1969

## Fewest by Rushing, Game

- 0 (4 times), Last: at Carolina, Dec. 12, 2000
- 1 (15 times), Last: vs. Detroit, Dec. 16, 2007
- 2 (32 times), Last: at Baltimore, Oct. 1, 2006

## Most by Passing, Season

- 217 1985
- 216 1981
- 205 2002

#### Most by Passing, Game

- 24 at Denver, Nov. 19, 2000
- 22 (3 times), Last: at St. Louis, Nov. 10, 2002
- 21 (3 times), Last: at Indianapolis, Dec. 26, 2004

## Fewest by Passing, Season

- 105 1977
- 114 1971
- 116 1965

## Fewest by Passing, Game

- 1 vs. Oakland. Dec. 28, 2003
- at Cincinnati, Oct. 4, 1987
- 2 (6 times), Last: at Cleveland, Dec. 19, 2004
- 3 (10 times), Last; at N.Y. Jets. Oct. 14, 1990.

## Most by Penalty, Season

- 41 2004, 2000 35 1998, 1997, 1981
- 30 2002, 1996

## Most by Penalty, Game

- 7 vs. Cleveland. Nov. 5, 2006
- (4 times), Last: at Indianapolis, Dec. 26, 2004
- 5 (12 times), Last; vs. Pittsburgh, Oct. 10, 2005

#### Fewest by Penalty, Season

- 12 1982†
- 13 1992, 1969
- 14 1976

#### **NET YARDS ALLOWED**

## Most, Season

- 6,265 1985
- 6,136 1981
- 6.034 2002

#### Most, Game

- 614 at St. Louis, Oct. 1, 2000
- 591 vs. Seattle, Dec. 29, 2002
- 545 at Cincinnati, Nov. 12, 2006

## Fewest, Season

- 3.253 1982†
- 3,276 1965
- 3,652 1977

## Fewest, Game

- 58 at Oakland (S.E.), Oct. 22, 1961
- 99 vs. Indianapolis, Nov. 1, 1992
- 106 vs. Oakland, Sept. 17, 1961

## **RUSHING ALLOWED**

#### Most Attempts, Season

- 606 1975
- 559 1973 552 1983
- Most Attempts. Game
  - 61 at Chicago, Oct. 25, 1981 (OT)
  - 60 at Denver, Nov. 30, 1975
  - 59 at Oakland, Sept. 18, 1977

# Fewest Attempts. Season

- 230 1982† 306 1965
- 355 2004

## Fewest Attempts. Game

- 9 vs. Detroit, Dec. 16, 2007
- vs. Miami, Sept. 7, 1986
- (3 times), Last: vs. Oakland, Oct. 31, 2004 12 (4 times), Last: at Oakland, Oct. 20, 2002

## Most Yards, Season

- 2.442 1975
- 2,403 1966

## 2.296 1971 Most Yards. Game

- 378 at Minnesota, Nov. 4, 2007
- 328 at Denver, Nov. 30, 1975
- 303 at Buffalo, Oct. 13, 1962

#### Fewest Yards. Season

- 1,094 1965
- 1,121 1982† 1.140 1998

## Fewest Yards, Game

- 2 at Oakland (S.F.), Oct. 22, 1961
- 11 at Carolina, Dec. 17, 2000
- 13 at Oakland, Oct. 5, 1997

## Most Touchdowns, Season

- 26 1983
- 25 1985, 1981, 1971
- 23 1984.1973 Fewest Touchdowns. Season
  - 7 1965, 1961 8 1999
  - 10 (8 times). Last: 2001

## Team Records, continued

#### PASSING ALLOWED

## Most Attempts, Season

607 2004, 2002

595 1985

577 1994

## Most Attempts. Game

61 vs. St. Louis, Sept. 20, 1987

58 (2 times), Last: vs. Tennessee, Oct. 3, 2004

57 at Cleveland, Sept. 7, 1981

## Fewest Attempts, Season

330 1977 341 1973

342 1982†

#### Fewest Attempts, Game

7 at Detroit, Nov. 6, 1977

12 (2 times), Last: at Denver, Dec. 10, 1972

13 (4 times), Last: at Cincinnati, Oct. 4, 1987

## Most Completions, Season

375 2002

372 2004

363 1994

#### Most Completions, Game

40 vs. Cincinnati, Dec. 20, 1982

39 vs. Tennessee, Oct. 3, 2004

37 Kansas City, Oct. 9, 1994

Fewest Completions, Season

170 1966

172 1977

177 1973

Fewest Completions, Game

3 at Tampa Bay, Sept. 19, 1976 5 (4 times), Last: at Cincinnati, Oct. 4, 1987

6 (6 times), Last: vs. Oakland, Dec. 28, 2003

#### Most Net Yards. Season

5,056 199

4.311 1981

4.295 2002

#### Most Net Yards. Game

453 at St. Louis, Nov. 10, 2002

451 at St. Louis, Oct. 1, 2000

443 at Denver, Nov. 19, 2000

Fewest Net Yards, Season

1,725 1977

2,155 1966 2,174 1965

## Fewest Net Yards, Game

-13 at Cincinnati, Oct. 4, 1987

0 vs. Oakland, Dec. 28, 2003

vs. Cincinnati. Dec. 6, 1970 4 at Tampa Bay, Sept. 19, 1976

Most Touchdowns, Season

36 2003

33 2000

31 1997

## Most Touchdowns, Game

6 vs. Oakland. Oct. 27, 1963

5 (6 times), Last: at Denver, Nov. 19, 2000

4 (23 times), Last: vs. Green Bay, Dec. 14, 2003

## Fewest Touchdowns, Season

10 1982†

11 1979

13 1974, 1970, 1966

#### INTERCEPTIONS BY

#### Most, Season

49 1961 (NFL Record)

31 1969

30 2007, 1964

#### Most. Game

6 (6 times), Last: vs. Indianapolis, Nov. 11, 2007

5 (8 times), Last: vs. Detroit, Dec. 16, 2007

4 (28 times), Last: vs. Houston, Oct. 28, 2007

## Most, Game, Both Teams

10 at Seattle, Dec. 13, 1998

9 at Denver, Sept. 21, 1980

at Oakland, Nov. 1, 1964

8 (11 times), Last: vs. Indianapolis, Nov. 11, 2007

## Fewest. Season

9 1970

10 2005 13 2003, 1987, 1982†, 1967

#### Most Yards Returned, Season

929 1961 (NFL Record) 562 1979 499 1984

# Most Yards Returned, Game

194 vs. Houston, Sept. 24, 1961

174 vs. Denver, Oct. 29, 1961

171 vs. Pittsburgh, Nov. 18, 1979

Fewest Yards Returned. Season

90 1970 123 1999

140 2006

## Most Touchdowns by Returns, Season

9 1961 (NFL Record)

5 1984

4 2000, 1994

## Most Touchdowns by Returns, Game

2 at Kansas City, Oct. 19, 1986

vs. Denver, Oct. 29, 1961

1 (70 times), Last: vs. Detroit, Dec. 16, 2007

## Most Consecutive Games

46 1960-63 (NFL Record)

## **PUNT RETURNS**

Most by Opponents, Season

56 1988

51 2000, 1996

48 1975, 1974

## Fewest by Opponents, Season

7 1982† 16 1968

22 1963

## Most Yards by Opponents, Season

722 2000 601 1976

558 1988

## Most Yards by Opponent, Game

151 vs. Kansas City, Sept. 26, 1965

150 at Denver, Dec. 27, 1987

142 at Oakland, Oct. 29, 1967

#### KICKOFF RETURNS

## Most by Opponent, Season

90 2006

88 1981 83 2005, 2004

## Fewest by Opponent, Season

35 1973 39 1974

40 1975

## Most by Opponent, Game

10 (4 times), Last: vs. Detroit, Dec. 16, 2007

9 (4 times), Last: vs. Buffalo, Nov. 20, 2005

8 (14 times), Last: vs. Tennessee, Sept. 18, 2006



# THE LAST TIME

#### 100 Yards Rushing

By Chargers — LaDainian Tomlinson, 107 yards vs. Denver, Dec. 24, 2007 (19 att.)
By Opponent — Laurence Maroney, 122 yards (at New England), Jan. 20, 2008 (25 att.)

#### 200 Yards Rushing

By Chargers — LaDainian Tomlinson, 243 yards vs. Oakland, Dec. 28, 2003 (31 att.)
By Opponent — Adrian Peterson, 296 yards (at Minnesota), Nov. 4, 2007 (30 att.)

#### 3 Touchdowns Rushing

By Chargers — LaDainian Tomlinson (4) vs. Oakland, Oct. 14, 2007 By Opponent — Adrian Peterson (at Minnesota), Nov. 4, 2007

#### 100 Yards Receiving

By Chargers — Chris Chambers, 121 yards vs. Tennessee, Jan. 6, 2008 (6 rec.)
Vincent Jackson, 114 yards vs. Tennessee, Jan. 6, 2008 (5 rec.)
By Opponent — Calvin Johnson, 102 yards (Detroit), Dec. 16, 2007 (5 rec.)

#### 200 Yards Receiving

By Chargers — Wes Chandler, 243 yards vs. Seattle, Sept. 15, 1985 (13 rec.)
By Opponent — Chad Johnson, 260 yards (at Cincinnati), Nov. 12, 2006 (11 rec.)

## 3 Touchdown Receiving

By Chargers — Antonio Gates vs. Kansas City, Oct. 30, 2005 By Opponent — Chad Johnson (Cincinnati), Nov. 23, 2003

#### 4 Total Touchdowns

By Chargers — LaDainian Tomlinson vs. Oakland, Oct. 14, 2007 (4 rushing)
By Opponent — Harvey Williams (Oakland), Nov. 16, 1997 (2 rushing, 2 receiving)

## 300 Yards Passing

By Chargers – Philip Rivers, 309 yards at Jacksonville, Nov. 18, 2007

By Opponent – Peyton Manning, 402 yards (at Indianapolis), Jan. 13, 2008

## 400 Yards Passing

By Chargers — Jim Harbaugh, 404 yards at Minnesota, Nov. 28, 1999 By Opponent — Peyton Manning, 402 yards (at Indianapolis), Jan. 13, 2008

#### 3 Touchdown Passes

By Chargers — Philip Rivers, (3) at Indianapolis, Jan. 13, 2008 By Opponent — Peyton Manning, (3) (at Indianapolis), Jan. 13, 2008

## 5 Touchdown Passes

By Chargers — Drew Brees, (5) vs. Oakland, Oct. 31, 2004 By Opponent — Gus Frerotte, (5) (at Denver), Nov. 19, 2000

#### **Punt Return for Touchdown**

By Chargers — Darren Sproles, 45 yards vs. Indianapolis, Nov. 11, 2007 By Opponent — Phillip Buchanon, 80 yards (Oakland), Dec. 28, 2003

#### Kickoff Return for Touchdown

By Chargers — Darren Sproles, 89 yards vs. Indianapolis, Nov. 11, 2007 By Opponent — Dominic Rhodes, 88 yards (at Indianapolis), Dec. 26, 2004

#### Fumble Returned for Touchdown

By Chargers — Jyles Tucker, 0 yards at Oakland, Dec. 30, 2007 (fumble recovery in end zone following sack & forced fumble)

By Opponent — Gary Brackett, O yards (Indianapolis), Nov. 11, 2007 (fumble recovery in end zone)

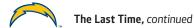
## Intercepted Pass Returned for Touchdown

By Chargers — Shaun Phillips, 18 yards vs. Detroit, Dec. 16, 2007 (Jon Kitna passer)
By Opponent — Thomas Howard, 66 yards (Oakland), Oct. 14, 2007 (Philip Rivers passer)

## Field Goal Returned for Touchdown

By Chargers — Antonio Cromartie, 109 yards at Minnesota, Nov. 4, 2007 (NFL Record)

By Opponent — Matt Ware, 65 yards, at Philadelphia, Oct. 23, 2005



## 3 Interceptions or More

By Chargers — Antonio Cromartie (3) vs. Indianapolis, Nov. 11, 2007 (Peyton Manning passer)
By Opponent — Kwamie Lassiter (4) (at Arizona), Dec. 27, 1998 (Craig Whelihan passer)

Shutout

By Chargers — San Diego 27, at Oakland 0, Sept. 11, 2006 By Opponent — at Kansas City 34, San Diego 0, Oct. 31, 1999

40 Points

By Chargers — San Diego 41, Denver 3, Oct. 7, 2007 By Opponent — San Diego 49, at Cincinnati 41, Nov. 12, 2006

50 Points

By Chargers — at San Diego 51, Detroit 14, Dec. 16, 2007 By Opponent — at St. Louis 57, San Diego 31, Oct. 1, 2000

Safety

By Chargers — Steve Foley held by Wayne Gandy in end zone vs. New Orleans, Nov. 7, 2004

By Opponent — Penalty on Philip Rivers enforced in end zone for safety at San Francisco, Oct. 15, 2006

#### 500 Yards Total Net Offense

By Chargers — 512 yards at Kansas City, Oct. 19, 1986 By Opponent — 528 yards (at Minnesota), Nov. 4, 2007

PAT Blocked

By Chargers — John Parrella vs. Kansas City, Nov. 4, 2001 By Opponent — Langston Walker (Oakland), Nov. 21, 2004

#### Field Goal Blocked

By Chargers — Adrian Dingle vs. N.Y. Jets, Nov. 3, 2002 By Opponent — Alex Brown vs. Chicago, Sept. 9, 2007

#### **Punt Blocked**

By Chargers — Carlos Polk at Arizona, Sept. 22, 2002 (Scott Player punter)
By Opponent — Tony Scheffler (at Denver), Oct. 7, 2007 (Mike Scifres punter)



Vincent Jackson's 25-yard touchdown catch late in the third quarter gave the Chargers their first lead in the AFC Wild Card Playoffs against Tennessee. Photo: Mike Nowak



# CAREER TOP TEN

RUSHING YARDS		<u> </u>		101		
1. LaDarian Tominson, 2001-07 1. Paul Lawe, 1960-68 1. Paul Lawe, 1960-69 1. Paul Lawe, 1960-69 1. Chuck Munce, 1980-99 1. Chuck Munce, 1980-89 1. Dan Fouts, 1973-80 1. LaDarian Tominson, 2001-07 1. LaDarian Tominson						
2. Paul Lowe, 1960-68 3. Marior Butts, 1999-93 4. Agror Marior, 1990-89 4. Natrone Menas, 1993-95, 1998-99 3.885 5. Chuck Muncie, 1980-84 5. Chuck Muncie, 1980-84 7. Keth Lincoin, 1961-66, 68 2. 698 8. Dick Post, 1967-70 2. 519 9. Gary Andreson, 1985-88 2. 250 8. United State Ligoroma (1980-84) 8. Dick Post, 1967-70 2. 519 9. Gary Andreson, 1985-88 2. 250 8. United State Ligoroma (1980-84) 8. Dick Post, 1967-70 2. 519 9. Gary Andreson, 1985-88 2. 250 8. United State Ligoroma (1980-84) 8. Dick Post, 1967-70 2. 519 9. Gary Andreson, 1985-88 2. 250 8. Dick Post, 1967-70 2. 151 9. Gard Andreson, 1985-98 2. 235 8. Dick Post, 1967-70 2. 151 9. Gard Andreson, 1980-84 4. State Menas, 1993-97 2. 350 8. Dick Post, 1967-70 1. 15 1. LaDainian Tomilinson, 2001-07 1. 15 1. LaDainian Tomilinson, 2001-07 2. 265 2. Marior Butts, 1989-93 1. 1. LaDainian Tomilinson, 2001-07 2. Marior Butts, 1989-93 2. Dick Post, 1967-70 2		RUSHING YARDS				
2. Paul Lowe, 1960-66 3. Marion Butts, 1989-93 4. Patrone Means, 1993-95, 1998-99 3. Reserved from the patrone Means, 1993-95, 1998-99 5. Chuck Munce, 1980-84 5. Dick Pest, 1967-70 7. Seth Lincoln, 1980-84 7. Keeth Lincoln, 1980-84 8. Dick Pest, 1967-70 8. La Dalanian Tomilison, 2001-07 8. Dick Pest, 1967-70 9. Cany Andreson, 1989-93 9. Cany Andreson, 1989-93 1. La Dalanian Tomilison, 2001-07 1. Seth Lancin, 1980-84 1. Dan Fouts, 1989-90 1. La Dalanian Tomilison, 2001-07 1. Dick Pest, 1967-70 1. Dick	1.	LaDainian Tomlinson, 2001-07	10,650			
4. Natrone Mears, 1993-95, 1998-99 5. Chuck Murcie, 1980-94 5. Chuck Murcie, 1980-94 7. Keith Lincoln, 1961-66, 68 7. Keith Lincoln, 1961-66, 68 8. Dick Past, 1967-70 8. Dick Past, 1967-70 9. Gary Anderson, 1985-88 8. Z.250 8. Mike Garrett, 1970-73 8. Dick Past, 1967-70 8. Dick Past, 1966-62 8. Dick Past, 1967-70 8. Dick Past, 1						
5. Chuck Muroice 1990-94  6. Don Woods, 1974-80  7. Reith Lincoln, 1961-66, 68  8. Dick Post, 1967-70  8. Dick Pos	3.	Marion Butts, 1989-93	4,297			
19						
National Content   Section   Secti	5.	Chuck Muncie, 1980-84	3,309			
8. Dick Post, 1967-70   2,519   PASS ATTEMPTS	6.	Don Woods, 1974-80	2,858	10.	John Friesz, 1990-93	19
9 Gary Anderson, 1985-88 2,250 10. Mike Garrett, 1970-73 2,235 11. Joan Fouts, 1973-87 5,604 12. John Hadl, 1962-72 3,640 13. Stan Humphries, 1992-97 2,350 14. LaDanian Tomilrison, 2001-07 115 5, Philip Rivers, 2000-05 1,809 15. LaDanian tomilrison, 2001-07 115 5, Philip Rivers, 2000-04 7 950 16. Cruck Murcie, 1980-94 43 6, Jack Kernp, 1960-62 815 17. John Friesz, 1990-93 74,7 18. Natrone Means, 1993-95, 1998-99 34 8. Doug Flutie, 2001-04 737 18. Marion Butts, 1989-93 31 19 10. Billy Joe Tolliver, 1989-90 636 17. Tim Spencer, 1985-90 19 10. Billy Joe Tolliver, 1989-90 595 17. Hank Bauer, 1977-82 17 17. Dick Post, 1967-70 17 18. John Friesz, 2000-05 1,125 18. LaDanian Tomilinson, 2001-07 2,365 18. Marion Butts, 1989-93 1,031 18. Paul Lowe, 1960-68 1,125 18. LaDanian Tomilinson, 2001-07 2,365 19. Marion Butts, 1989-93 1,031 19. John Friesz, 2000-05 1,125 19. LaDanian Tomilinson, 2001-07 2,365 20. Marion Butts, 1989-93 1,031 21. John Fleat, 1990-93 305 22. John Hadl, 1962-72 3,892 23. Stan Humphries, 1999-90 305 24. Martone Means, 1993-95, 1998-99 1,013 25. All All Mike Garrett, 1970-73 572 26. Don Woods, 1974-80 713 27. John Fleat, 1990-93 305 28. Mike Garrett, 1970-73 572 29. Dick Post, 1967-70 568 20. Lanca Martone, 1960-66 20. Say Anderson, 1985-88 548 21. LaDanian Tomilinson, 2001-07 14,025 22. John Hadl, 1962-72 2,111 23. Stan Humphries, 1992-97 73 24. Casy Carrison, 1966-76 24. Say Carrison, 1966-76 25. John Kern, 1960-62 26. Martone, 1976-86 27. John Hadl, 1962-77 28. Mike Garrett, 1970-95 29. School, 1988-99 20. John Fleat, 1999-90 20. Ronnie Harmon, 1990-95 20. Ronnie Harmon, 1990-96 20. Doug Flutie, 2001-04 20. John Fleat, 1988-99 20. John Fleat, 1988-99 21. Dan Fouts, 1973-87 22. John Hadl, 1962-72 23. Stan Humphries, 1992-97 24. John Hadl, 1962-76 25. See Received Anders An	7.	Keith Lincoln, 1961-66, 68	2,698			
No.   Nation   Nati	8.	Dick Post, 1967-70	2,519		PASS ATTEM	PTS
RUSHING TOUCHDOWNS	9.	Gary Anderson, 1985-88	2,250			5,604
RUSHING TOUCHDOWNS   1. LaDainian Tomlinson, 2001-07   115   5. Philip Rivers, 2004-07   950	10.	Mike Garrett, 1970-73	2,235			3,640
1. LaDainian Tomlinson, 2001-07 2. Chuck Muncle, 1980-84 3. Paul Lowe, 1960-68 4. Natrone Means, 1993-95, 1998-99 34. Natrone Means, 1993-95, 1998-99 34. Natrone Means, 1993-95, 1998-99 34. Doug Flutie, 2001-04 373 38. Doug Flutie, 2001-04 374 375 386 Demandary, 1999-00 387 388 Demandary, 1999-00 388 389-90 399 310 311 319 319 319 319 319 319 319 319 319						2,350
2. Chuck Muncle, 1980-84 3. Paul Lowe, 1960-68 3. Ray Lowe, 1960-68 3. Doug Flutie, 2001-04 3. Junim Harbaugh, 1999-00 3. LaDainain Tomlinson, 2001-07 3. Stan Humphries, 1992-97 3. LaDainain Tomlinson, 2001-07 3. Paul Lowe, 1960-68 3. Rijk Poster, 1965-70 3. Paul Lowe, 1960-68 3. Rijk Poster, 1967-70 4. Don Woods, 1974-80 7. LaDainain Tomlinson, 2001-07 7. Keith Lincoln, 1961-66, 68 7. Junim Harbaugh, 1999-00 7. LaDainain Tomlinson, 2001-07 7. Keith Lincoln, 1961-66, 68 7. Junim Harbaugh, 1999-00 7. LaDainain Tomlinson, 2001-07 7. LaDainain Tomlinson, 2001-07 7. LaDainain Tomlinson, 2001-07 7. Keith Lincoln, 1961-66, 68 7. Junim Harbaugh, 1999-00 7. LaDainain Tomlinson, 2001-07 7. Junim Harbaugh, 1999-00 7. Lance Alworth, 1962-70 7. Junim Harbaugh, 1999-00 7. Lance Alworth, 1962-70 7. Junim Harbaugh, 1999-00 7. Lance Alworth, 1962-70 7. Paul Lowe, 1960-68 7. LaDainain Tomlinson, 2001-07 7. Sellen Winslow, 1979-87 7. Paul Lowe, 1960-66 7. Soan, 1978-86 7. Dan Fouts, 1973-87 7. Anthory Miller, 1988-93 7. Soan Hardin, 1962-70 7. Doug Hutie, 2001-09 7. Bally Joe Tolliwer, 1989-90 7. Doug Hutie, 2001-09 7. Bally Joe Tolliwer, 1989-90 7. Doug Hutie, 2001-09 7. Bally Joe Tolliwer, 1989-90 7. Doug Hutie, 2001-09 7. Bally Joe Tolliwer, 1989-90 7. Soan Hadi, 1962-70 7. Soan Hadi, 1962-70 7. Soan Hadi, 1962-70 7. Soan Hadi, 1962-70		RUSHING TOUCHDOWNS				1,809
3. Paul Lowe, 1960-68 4. Natrone Means, 1993-95, 1998-99 34 5. Marione butts, 1989-93 34 6. Tim Spencer, 1985-90 19 10. Billy Joe Tolliver, 1989-90 595 11. Hank Bauer, 1977-82 17 Rod Bernstine, 1987-92 17 Rod Bernstine, 1987-92 17 Clarence Williams, 1977-81 17 17 18 17 18 17 19 19 10 10 10 11 11 11 11 11 11 11 11 11 11	1.	LaDainian Tomlinson, 2001-07	115			
Natrone Means, 1993-95, 1998-99   34   8. Doug Flutie, 2001-04   737	2.	Chuck Muncie, 1980-84	43			
5. Marion Butts, 1989-93 6. Tim Spencer, 1985-90 19 10. Billy Joe Tolliver, 1989-90 636 6. Tim Spencer, 1985-90 19 10. Billy Joe Tolliver, 1989-90 636 6. Tim Spencer, 1985-90 17 Rod Bernstine, 1987-92 17 Dick Post, 1967-70 17 Clarence Williams, 1977-81 17 17 18 19 19 10 11 10 11 11 11 11 11 12 12 13 13 14 15 15 11 15 11 15 11 15 11 15 11 15 11 15 11 16 16 17 17 17 17 18 18 18 18 18 18 18 18 18 18 18 18 18	3.	Paul Lowe, 1960-68	38			
6. Tim Spencer, 1985-90 19 7. Hank Bauer, 1977-82 17 Rod Bernstine, 1987-92 17 Dick Post, 1967-70 17 Clarence Williams, 1977-81 17 Clarence Williams, 1978-81 17 Clarence Williams, 1978-91 1,335 RUSHING ATTEMPTS LaDainian Tomlinson, 2001-07 2,365 C. Marion Butts, 1989-93 1,031 Paul Lowe, 1960-68 1,031 Paul Lowe, 1960-65 1,032 Paul Lowe, 1960-65 1,032 Charlie Joiner, 1976-86 9,191 Clare Alworth, 1962-70 14,025 Clare Alworth, 1962-70 1,725 Clare Alworth, 19	4.	Natrone Means, 1993-95, 1998-99	34			
7. Hank Bauer, 1977-82 Rod Bernstine, 1987-92 Dick Post, 1967-70 Clarence Williams, 1977-81  1. LaDainian Tomilinson, 2001-07 2,365 2. Marion Butts, 1989-93 3. Paul Lowe, 1960-68 3. Paul Lowe, 1960-68 3. Mike Garrett, 1970-73 5. Keith Lincoln, 1961-66, 68 573 B. Mike Garrett, 1970-73 5. Keith Lincoln, 1961-66, 68 573 B. Mike Garrett, 1970-73 5. Card All Markers, 1985-88 1. LaDainian Tomilinson, 2001-07 1. Dan Fouts, 1978-87 2. Lance Alworth, 1962-70 3. Chards Mursh, 1989-93 3. Chards Mursh, 1962-70 3. Chards Mursh, 1989-90 3. Chards Mursh, 1989-90 3. Chards Mursh, 1989-90 3. Chards Mursh, 1962-70 3. Chards Mursh, 1989-90 3. Chards Mursh, 1989-90 3. Chards Mursh, 1989-90 3. Chards Mursh, 1989-90 3. Chards Mursh, 1962-70 3. Chards Mursh, 1962-70 3. Chards Mursh, 1989-90 3. Chards Mursh,	5.	Marion Butts, 1989-93	31			
Rod Bernstine, 1987-92   17   Dick Post, 1967-70   17   1.	6.	Tim Spencer, 1985-90	19	10.	Billy Joe Tolliver, 1989-90	595
Dick Post, 1967-70	7.	Hank Bauer, 1977-82	17			
Clarence Williams, 1977-81   17		Rod Bernstine, 1987-92				
RUSHING ATTEMPTS		Dick Post, 1967-70				
RUSHING ATTEMPTS		Clarence Williams, 1977-81	17			
1. LaDainian Tomlinson, 2001-07						
2. Marion Butts, 1989-93 1,031 3. Paul Lowe, 1960-68 1,015 4. Natrone Means, 1993-95, 1998-99 1,013 5. Chuck Muncie, 1980-84 773 6. Don Woods, 1974-80 713 7. Keith Lincoln, 1961-66, 68 573 8. Mike Garrett, 1970-73 572 9. Dick Post, 1967-70 568 10. Gary Anderson, 1985-88 548 2. John Hadl, 1962-72 2. Lance Alworth, 1962-70 9,721 6. Explicit John Flore, 1989-90 33 3. Charlie Joiner, 1976-86 9,191 6. Was Chandler, 1981-87 6,741 7. Paul Lowe, 1960-68 8. Anthony Miller, 1988-93 5,568 9. Ronnie Harmon, 1990-95 5,578 10. Marion Butts, 1989-93 4,396 4. Drew Brees, 2001-05 12,348 5. Dan Fouts, 1973-87 43,040 6. Doug Flutie, 2001-04 4,901 8. John Flores, 1990-97 85 6. Wes Chandler, 1981-97 6,741 8. John Flores, 1990-97 4,362 8. Craig Whelihan, 1995-86 9. Ronnie Harmon, 1990-95 5,578 10. Dan Fouts, 1973-87 43,040 11. Lance Alworth, 1962-70 9,731 12. John Hadl, 1962-72 26,938 13. Charlie Joiner, 1976-86 9. Ronnie Harmon, 1990-95 5,578 14. Dan Fouts, 1973-87 43,040 15. Philip Rivers, 2004-07 6,688 16. Jack Kemp, 1960-62 3,996 17. Doug Flutie, 2001-04 4,901 18. John Fiesz, 1990-93 4,396 19. Jim Harbaugh, 1999-00 3,72 10. Billy Joe Tolliver, 1989-93 4,396 11. Lance Alworth, 1962-70 9,754 12. Gary Garrison, 1966-76 7,533 13. Gary Garrison, 1966-76 7,533 14. Charlie Joiner, 1976-86 9,203 15. Philip Rivers, 2004-07 6,688 16. Anthony Miller, 1988-93 3,560 17. Doug Flutie, 2001-04 4,901 18. John Fiesz, 1990-93 4,396 19. Jim Harbaugh, 1999-00 4,177 10. Billy Joe Tolliver, 1989-90 3,671 10. Lance Alworth, 1962-70 81 11. Lance Alworth, 1962-70 81 12. Gary Garrison, 1966-76 5,88 13. Charlie Joiner, 1976-86 47 14. Carrier, 1976-86 47 15. Lance Alworth, 1962-70 81 16. Lance Alworth, 1962-70 81 17. Lance Alworth, 1962-70 81 18. Lance Alworth, 1		RUSHING ATTEMPTS				
3. Paul Lowe, 1960-68 1,015   4. Natrone Means, 1993-95, 1998-99 1,013   5. Chuck Muncie, 1980-84   773   6. Don Woods, 1974-80   713   7. Keith Lincoln, 1961-66, 68   73   7. Keith Lincoln, 1961-66, 68   73   7. Keith Lincoln, 1961-66, 68   73   7. Dink Post, 1967-70   7. Dink Post, 1967-62   7. Dink Post, 1967-70   7. Tobin Rote, 1986-62   8. Craig Whelihan, 1995-98   7. Paul Lowe, 1966-66   8. Anthony Miller, 1988-93   9. Ronnie Harmon, 1990-95   9. Sonar Humphries, 1992-97   9. Dink Post, 1967-70   9. Salve Receiving Yards   9. Passing Yards   9. Doug Flutie, 2001-04   9. Doug Flutie, 2001-04   9. John Hadd, 1962-72   9. Doug Flutie, 2001-04   9. John Fiesz, 1990-90   9. Ronnie Harmon, 1990-95   9. Ronnie Harmon, 1990-95	1.	LaDainian Tomlinson, 2001-07	2,365			
4. Natrone Means, 1993-95, 1998-99 1,013 5. Chuck Muncie, 1980-84 773 6. Don Woods, 1974-80 773 7. Keith Lincoln, 1961-66, 68 773 8. Mike Garrett, 1970-73 7. Dick Post, 1967-70 7. Dick Post, 1967-70 7. Eagy Anderson, 1985-88 7. LaDainian Tomlinson, 2001-07 7. Lance Alworth, 1962-70 7. Lance Alworth, 1962-70 7. Keith Lincoln, 1961-66, 68 7. Solar Humphries, 1992-97 7. Paul Lowe, 1960-68 8. Anthony Miller, 1988-93 9. Jim Harbaugh, 1999-00 305 8. Jack Kemp, 1960-62 9. Jim Harbaugh, 1999-00 305  PASSES INTERCEPTED 305 8. Jack Kemp, 1960-62 1. Dan Fouts, 1973-87 242 2. John Hadl, 1962-72 2. Lance Alworth, 1962-70 9,721 3. Stan Humphries, 1992-97 7. Paul Lowe, 1960-68 8. Anthony Miller, 1988-93 9. Ronnie Harmon, 1990-95 9. Solar Kemp, 1960-62 9. PASSING YARDS 1. Dan Fouts, 1973-87 4. John Hadl, 1962-70 9,781 9. Philip Rivers, 2004-07 9,783 9. Philip Rivers, 2004-07 9,783 9. Jim Harbaugh, 1999-00 9,784 9. Philip Rivers, 2009-07 9,784 9. Philip Rivers, 2009-09 9,785 9,786 9	2.	Marion Butts, 1989-93	1,031			
5. Chuck Muncie, 1980-84 773 6. Don Woods, 1974-80 713 7. Keith Lincoln, 1961-66, 68 573 8. Mike Garrett, 1970-73 572 9. Dick Post, 1967-70 568 10. Gary Anderson, 1985-88 548 11. LaDainian Tomilinson, 2001-07 14,025 12. Lance Alworth, 1962-70 9,721 13. Charlie Joiner, 1976-86 9,191 14. Gary Garrison, 1966-76 7,562 15. Kellen Winslow, 1979-87 6,741 16. Was Chandler, 1981-87 4,704 17. Paul Lowe, 1960-68 6,197 18. Anthony Miller, 1988-93 5,660 19. Ronnie Harmon, 1990-95 5,578 10. Marion Butts, 1989-93 4,704 10. Dan Fouts, 1973-87 6,741 21. John Hadl, 1962-77 2,26,938 23. Stan Humphries, 1992-97 16,085 14. Dan Fouts, 1973-87 4,304 25. John Hadl, 1962-70 9,721 26. Ryan Leaf, 1998-90 24 27. Paul Lowe, 1960-68 6,197 28. Anthony Miller, 1988-93 5,660 29. Ronnie Harmon, 1990-95 5,578 20. John Hadl, 1962-77 2,26,938 21. Lance Alworth, 1962-70 9,584 22. John Hadl, 1962-77 16,688 23. Gary Garrison, 1966-76 7,533 24. Charlie Joiner, 1976-86 9,203 25. Kellen Winslow, 1979-87 6,741 26. Jack Kemp, 1960-62 5,996 27. Doug Flutie, 2001-04 4,901 28. John Friesz, 1990-93 4,336 29. Jim Harbaugh, 1999-00 4,177 20. Billy Joe Tolliver, 1989-90 37. John Hadl, 1962-77 38. John Hadl, 1962-77 39. Jim Harbaugh, 1999-00 4,177 30. Jim Harbaugh, 1999-00 4,364	3.	Paul Lowe, 1960-68	1,015			
10. Billy Joe Tolliver, 1989-90 305 10. Keith Lincoln, 1961-66, 68 573 11. Mike Garrett, 1970-73 572 12. Dick Post, 1967-70 568 12. John Hadl, 1962-72 13. Stan Humphries, 1992-97 14. Dan Fouts, 1973-87 15. Again Harbaugh, 1999-00 16. Billy Joe Tolliver, 1989-90 17. Ball Lowe, 1960-62 18. Dan Fouts, 1973-87 19. PASSES INTERCEPTED 19. Dan Fouts, 1973-87 242 242 242 242 242 242 242 242 242 24	4.	Natrone Means, 1993-95, 1998-99	1,013			
7. Keith Lincoln, 1961-66, 68 7. Keith Lincoln, 1961-66, 68 7. Keith Lincoln, 1961-66, 68 8. Mike Garrett, 1970-73 9. Dick Post, 1967-70 10. Gary Anderson, 1985-88 548 7 TOTAL YARDS FROM SCRIMMAGE 1. LaDainian Tomlinson, 2001-07 1. LaDainian Tomlinson, 2001-07 1. LaDainian Tomlinson, 2001-07 1. LaDainian Tomlinson, 2001-07 1. Lance Alworth, 1962-70 2. Lance Alworth, 1962-70 3. Charlie Joiner, 1976-86 9.191 7. Tobin Rote, 1963-64 32 8. Craig Whelihan, 1995-98 29 9. Palul Lowe, 1960-68 6. Anthony Miller, 1988-93 9. Ronnie Harmon, 1990-95 1. Dan Fouts, 1973-87 1. Dan Fouts, 1973-87 4, 3040 2. John Hadl, 1962-72 3. Stan Humphries, 1992-97 1. Doug Flutie, 2001-05 1. Dan Fouts, 1973-87 1. Doug Flutie, 2001-04 1. John Friesz, 1990-93 1. John Hadl, 1960-62 1. Dan Fouts, 1973-87 2. John Hadl, 1960-65 3. Stan Humphries, 1992-97 3. Charlie Joiner, 1976-86 3. Charlie Joiner, 1980-90 3. Stan Humphries, 1992-97 3	5.	Chuck Muncie, 1980-84	773			
8. Mike Garrett, 1970-73	6.	Don Woods, 1974-80	713	10.	Billy Joe Tolliver, 1989-90	305
9. Dick Post, 1967-70 9. Doug Flutie, 2001-07 9. Dick Post, 1967-86 9. Dick Post, 1967-70 9. Dick Post, 1967-87 9. Dick Post, 1967-87 9. Dick Post, 1967-80 9. Dick Post, 1967-70 9. Dick Post, 1967-70 9. Dick Post, 1967-70 9. Dick Post, 1967-80 9. Dick Post, 1967-70 9. Doug Flutie, 2001-04 9. Dick Post, 1967-86 9. Dick Post, 1967-70 9. Doug Flutie, 2001-04 9. Dick Post, 1967-86 9. Doug Flutie, 2001-04 9. Dick Post, 1967-86 9. Doug Flutie, 2001-04 9. Dick Post, 1967-86 9. Doug Flutie, 2001-04 9. Doug Flutie, 2001-04 9. Dick Post, 1967-86 9. Ronnie Harmon, 1990-93 9. Jim Harbaugh, 1999-00 9. Doug Flutie, 2001-04 9. Charlie Joiner, 1976-86 9. Ronnie Harmon, 1990-95 9. Doug Flutie, 2001-04 9. Charlie Joiner, 1976-86 9. Ronnie Harmon, 1990-95 9. Doug Flutie, 2001-04 9. Charlie Joiner, 1976-86 9. Ronnie Harmon, 1990-95 9. Doug Flutie, 2001-04 9. Charlie Joiner, 1976-86 9. Charlie Joiner, 1981-87 9. Charlie Joiner, 1976-86 9. Charlie Joiner, 1976-86 9.			573		D. CCEC INITED	
10. Gary Anderson, 1985-88 548  TOTAL YARDS FROM SCRIMMAGE  1. LaDainian Tomlinson, 2001-07 14,025 2. Lance Alworth, 1962-70 9,721 3. Charlie Joiner, 1976-86 9,191 4. Gary Garrison, 1966-76 7,562 6. Wes Chandler, 1981-87 6,741 7. Paul Lowe, 1960-68 6,017 8. Anthony Miller, 1988-93 5,660 9. Ronnie Harmon, 1990-95 5,578 10. Marion Butts, 1989-93 4,704 2. John Hadl, 1962-72 26,938 3. Stan Humphries, 1992-97 16,085 6. Jack Kemp, 1960-62 5,996 6. Drew Brees, 2001-05 12,348 6. Jack Kemp, 1960-62 5,996 7. Doug Flutie, 2001-04 4,901 8. John Friesz, 1990-93 4,396 9. Jim Harbaugh, 1999-00 4,177 10. Billy Joe Tolliver, 1989-90 3,671 11. Lance Alworth, 1962-70 8,100 Dave Kocourek, 1960-65 3,720 12. John Hadl, 1962-72 6,938 13. Charlie Joiner, 1976-86 4,304 14. Cardy Wards Yards 15. Dave Brees, 2001-05 12,348 16. Jack Kemp, 1960-62 5,996 17. Doug Flutie, 2001-04 4,901 18. John Friesz, 1990-93 4,396 19. Jim Harbaugh, 1999-00 4,177 10. Billy Joe Tolliver, 1989-90 3,671 10. Lance Alworth, 1962-70 8,100 Dave Kocourek, 1960-65 3,720 10. Cardy Andrew Passes 11. Dan Fouts, 1973-87 254 12. John Hadl, 1962-72 201 23. Stan Humphries, 1992-97 8,5 6. Wes Chandler, 1981-87 4,5 6. Wes	8.	Mike Garrett, 1970-73	572			
TOTAL YARDS FROM SCRIMMAGE  1. LaDainian Tomlinson, 2001-07 14,025 2. Lance Alworth, 1962-70 9,721 3. Charlie Joiner, 1976-86 9,191 4. Gary Garrison, 1966-76 7,562 5. Kellen Winslow, 1979-87 6,741 6. Wes Chandler, 1981-87 6,197 7. Paul Lowe, 1960-68 6,017 8. Anthony Miller, 1988-93 5,660 9. Ronnie Harmon, 1990-95 5,578 10. Marion Butts, 1989-93 4,704 11. Lance Alworth, 1962-70 9,584 12. John Hadl, 1962-72 26,938 13. Stan Humphries, 1992-97 16,085 14. Drew Brees, 2001-05 12,348 15. Philip Rivers, 2004-07 6,688 16. Jack Kemp, 1960-62 5,996 17. Doug Flutie, 2001-04 4,901 18. Jim Harbaugh, 1999-90 19. Jim Harbaugh, 1999-90 10. Dave Kocourek, 1960-65 11. Lance Alworth, 1962-70 4,362 12. Gary Garrison, 1966-76 7,533 13. Stan Humphries, 1992-97 14. Sellen Winslow, 1979-87 15. Dave Brees, 2001-05 12,348 16. Jack Kemp, 1960-62 5,996 17. Doug Flutie, 2001-04 4,901 18. Jim Harbaugh, 1999-00 4,177 10. Billy Joe Tolliver, 1989-90 10. Dave Kocourek, 1960-65 11. Lance Alworth, 1962-70 81 12. Gary Garrison, 1966-76 13. Charlie Joiner, 1976-86 14. Charlie Joiner, 1976-86 15. Jack Kemp, 1960-62 16. Wes Chandler, 1981-87 16. Wes Chandler, 1981-87 17. Tothin Rote, 1960-62 18. Craig Whelhan, 1992-97 18. Jack Kemp, 1960-	9.	Dick Post, 1967-70	568			
TOTAL YARDS FROM SCRIMMAGE  1. LaDainian Tomlinson, 2001-07 14,025 2. Lance Alworth, 1962-70 9,721 3. Charlie Joiner, 1976-86 9,191 4. Gary Garrison, 1966-76 7,562 5. Kellen Winslow, 1979-87 6,741 6. Wes Chandler, 1981-87 6,197 7. Paul Lowe, 1960-68 6,017 8. Anthony Miller, 1988-93 5,660 9. Ronnie Harmon, 1990-95 5,578 10. Marion Butts, 1989-93 4,704 7. Dan Fouts, 1973-87 43,040 8. Stan Humphries, 1992-97 16,085 6. Anthony Miller, 2001-04 4,901 8. Jim Harbaugh, 1999-00 4,177 10. Billy Joe Tolliver, 1989-90 8. Carig Whelihan, 1995-98 9. Phillip Rivers, 2004-07 25 1. Lance Alworth, 1962-70 9,584 2. Charlie Joiner, 1976-86 9,203 3. Gary Garrison, 1966-76 7,533 4. Kellen Winslow, 1979-87 6,741 6. Wes Chandler, 1981-87 6,132 6. Anthony Miller, 1988-93 5,582 7. Doug Flutie, 2001-04 4,901 8. Jim Harbaugh, 1999-00 4,177 10. Billy Joe Tolliver, 1989-90 8. TOUCHDOWN PASSES 1. Dan Fouts, 1973-87 254 2. John Hadl, 1962-72 201 3. Stan Humphries, 1992-97 85 6. Wes Chandler, 1981-87 45 6. Anthony Miller, 1988-93 5,382 7. Charlie Joiner, 1976-86 9,203 8. Craig Whelihan, 1995-98 9. Philip Rivers, 2004-07 9,264 9. Philip Rivers, 2004-07 6,688 9. Craig Whelihan, 1995-98 9. Wes Chandler, 1981-87 6,741 9. Philip Rivers, 2004-07 6,688 9. Craig Whelihan, 1995-98 9. Wes Chandler, 1981-87 6,741 9. Philip Rivers, 2004-07 6,688 9. Craig Whelihan, 1995-98 9. Wes Chandler, 1981-87 6,741 9. Philip Rivers, 2004-07 6,888 9. Jim Harbaugh, 1999-90 9. Ronnie Harmon, 1990-95 9. Ronnie Harmon, 1990-95 9. Ronnie Harmon, 1990-95 9. Ronnie Harmon, 1990-95 9. Gary Garrison, 1966-76 9. San Gary Garrison, 1966-76 9. San Gary Garrison, 1966-76 9. San Gary Garrison, 1966-76 9. Charlie Joiner, 1976-86 9. Charlie Joiner, 1981-87 9. Antonio Gates, 2003-07 9. Charlie Joiner, 1976-86 9. Charlie Joiner, 1976-86 9. Charlie Joiner, 1976-86 9. Charlie Joiner, 1981-87 9. Charlie Joiner, 1980-00 9. Charlie Joiner, 1980-00 9. Charlie Joiner, 1980-00 9. Charlie	10.	Gary Anderson, 1985-88	548			
1. LaDainian Tomlinson, 2001-07 14,025 2. Lance Alworth, 1962-70 9,721 6. Ryan Leaf, 1998-00 33 3   3. Charlie Joiner, 1976-86 9,191 7. Tobin Rote, 1963-64 32   4. Gary Garrison, 1966-76 7,562 8. Craig Whelihan, 1995-98 2.9   5. Kellen Winslow, 1979-87 6,741 9. Phillip Rivers, 2004-07 2.5   6. Wes Chandler, 1981-87 6,197 10. Jim Harbaugh, 1999-00 2.4   8. Anthony Miller, 1988-93 5,660 9. Ronnie Harmon, 1990-95 5,578   10. Marion Butts, 1989-93 4,704 10. Jim Harbaugh, 1999-00 2.4   8. Anthony Miller, 1988-93 5,660 9. Ronnie Harmon, 1990-95 5,578 10. Marion Butts, 1989-93 4,704 10. Jim Harbaugh, 1999-00 2.4   8. Albay Marion Butts, 1989-93 5,660 9. Ronnie Harmon, 1990-95 5,578 10. Jim Harbaugh, 1999-90 2.4   8. Albay Marion Butts, 1989-93 5,660 9. Ronnie Harmon, 1990-95 9,584 2. Charlie Joiner, 1976-86 9.203 3. Gary Garrison, 1966-76 7,533 3. Gary Garrison, 1966-76 7,533 3. Stan Humphries, 1992-97 16,085 6. Anthony Miller, 1988-93 5,582 4. Drew Brees, 2001-05 12,348 7. Antonio Gates, 2003-07 4,362 5. Philip Rivers, 2004-07 6,688 8. Tony Martin, 1994-97 4,184 6. Jack Kemp, 1960-62 5,996 9. Ronnie Harmon, 1990-95 3,939 7. Doug Flutie, 2001-04 4,901 8. John Friesz, 1990-93 4,396 9. Jim Harbaugh, 1999-00 4,177 10. Billy Joe Tolliver, 1989-90 3,671 1. Lance Alworth, 1962-70 81 2. Gary Garrison, 1966-76 58 7.    **TOUCHDOWN PASSES**  1. Dan Fouts, 1973-87 254 4. Kellen Winslow, 1979-87 45   2. John Hadl, 1962-72 201 5. Antonio Gates, 2003-07 43   3. Stan Humphries, 1992-97 85 6. Wes Chandler, 1981-87 41   49  1. Lance Alworth, 1962-70 81   2. Gary Garrison, 1966-76 58   3. Charlie Joiner, 1976-86 47   4. Kellen Winslow, 1979-87 45   4. Kellen Winslow, 1979-87 41   4. Kellen						
2. Lance Alworth, 1962-70 9,721 6. Ryan Leaf, 1998-00 33 3. Charlie Joiner, 1976-86 9,191 7. Tobin Rote, 1963-64 32 4. Gary Garrison, 1966-76 7,562 8. Craig Whelihan, 1995-98 29 5. Kellen Winslow, 1979-87 6,741 9. Philip Rivers, 2004-07 25 6. Wes Chandler, 1981-87 6,197 7. Paul Lowe, 1960-68 6,017 8. Anthony Miller, 1988-93 5,660 9. Ronnie Harmon, 1990-95 5,578 10. Marion Butts, 1989-93 4,704 11. Lance Alworth, 1962-70 9,584 12. John Hadl, 1962-72 26,938 5. Wes Chandler, 1981-87 6,132 13. Stan Humphries, 1992-97 16,085 14. Drew Brees, 2001-05 12,348 15. Doug Flutie, 2001-04 4,901 16. Billy Joe Tolliver, 1989-90 4,177 17. Tobin Rote, 1963-64 32 18. Craig Whelihan, 1995-98 29 19. Jim Harbaugh, 1999-00 24 10. Jim Harbaugh, 1999-00 4,177 10. Billy Joe Tolliver, 1989-90 3,671 11. Lance Alworth, 1962-70 4,362 12. Gary Garrison, 1966-76 7,533 13. Charlie Joiner, 1976-86 9,203 14. Kellen Winslow, 1979-87 6,741 15. John Fields, 1960-62 5,996 16. Ryan Leaf, 1998-00 32 10. Dai Marchall, 1995-98 29 10. Dai Marchall, 1995-98 29 10. Dave Kocourek, 1960-65 3,720 11. Lance Alworth, 1962-70 81 12. Gary Garrison, 1966-76 58 13. Charlie Joiner, 1976-86 47 14. Kellen Winslow, 1979-87 45 15. John Hadl, 1962-72 201 16. Ryan Leaf, 1998-00 33 17. Tobin Rote, 1963-64 32 18. Craig Whelihan, 1995-98 29 18. Craig Whelihan, 1995-99 19. Jim Harbaugh, 1999-00 4,177 19. Billy Joe Tolliver, 1989-90 19. Jim Harbaugh, 1999-00 4,177 20. Gary Garrison, 1966-76 58 21. Lance Alworth, 1962-70 81 22. Gary Garrison, 1966-76 58 23. Charlie Joiner, 1976-86 24. Kellen Winslow, 1979-87 25. Antonio Gates, 2003-07 26. Wes Chandler, 1981-87 27. Antonio Gates, 2003-07 28. Antonio Gates, 2003-07 29. Jim Harbaugh, 1999-09 29. Jim Harbaugh, 1999-09 29. Jim Harbaugh, 1999-09 29. Jim Harbaugh, 1999-09 20. Jim Harbaugh, 1999-09 20. Jim Harbaugh, 1999-09 21. Lance Alworth, 1962-70 22. Gary Garrison, 1966-76 23. Charlie Joiner, 1976-86 24. Kellen Winslow, 19		TOTAL YARDS FROM SCRIMMA	AGE			
3. Charlie Joiner, 1976-86 4. Gary Garrison, 1966-76 5. Kellen Winslow, 1979-87 6. Wes Chandler, 1981-87 7. Paul Lowe, 1960-68 8. Craig Whelihan, 1995-98 9. Ronnie Harmon, 1990-95 10. Marion Butts, 1989-93 11. Lance Alworth, 1962-70 12. John Hadl, 1962-72 13. John Hadl, 1962-72 14. Dar Fouts, 1973-87 15. Day Fluite, 2001-04 16. Jack Kemp, 1960-62 17. Day Fluite, 2001-04 18. John Hadl, 1962-73 19. Jim Harbaugh, 1999-95 10. Billy Joe Tolliver, 1989-90 10. Jim Harbaugh, 1999-97 11. Lance Alworth, 1962-70 12. John Hadl, 1962-72 13. Stan Humphries, 1992-97 14. John Hadl, 1962-70 15. Jack Kemp, 1960-62 17. Tobin Rote, 1963-64 18. Craig Whelihan, 1995-98 19. Jim Harbaugh, 1999-00 10. Jack Kemp, 1960-65 10. Jack Kemp, 1960-62 10. Day Flutie, 2001-04 10. Billy Joe Tolliver, 1989-90 10. Dave Kocourek, 1960-65 10. Lance Alworth, 1962-70 11. Lance Alworth, 1962-70 12. John Hadl, 1962-70 13. Stan Humphries, 1992-97 14. Lance Alworth, 1962-70 15. Lance Alworth, 1962-70 16. Wes Chandler, 1981-87 17. Tobin Rote, 1963-64 18. Craig Whelihan, 1995-98 19. Jim Harbaugh, 1999-00 19. Jim Harbaugh, 1999-00 10. Dave Kocourek, 1960-65 10. Dave Kocourek, 1960-76 10. San Fouts, 1973-87 11. Lance Alworth, 1962-70 12. John Hadl, 1962-72 13. Stan Humphries, 1992-97 15. Antonio Gates, 2003-07 16. Wes Chandler, 1981-87 16. Wes Chandler, 1981-87 17. Tobin Rote, 1963-64 18. Craig Whelihan, 1995-98 19. Jim Harbaugh, 1999-00 19. Jim Ha	1.	LaDainian Tomlinson, 2001-07	14,025			
4. Gary Garrison, 1966-76 5. Kellen Winslow, 1979-87 6. Wes Chandler, 1981-87 7. Paul Lowe, 1960-68 8. Anthony Miller, 1988-93 9. Ronnie Harmon, 1990-95 10. Marion Butts, 1989-93 10. Dan Fouts, 1973-87 11. Dan Fouts, 1973-87 12. John Hadl, 1962-72 13. Stan Humphries, 1992-97 14. John Fouts, 2004-07 15. Billy Joe Tolliver, 1989-90 16. Billy Joe Tolliver, 1989-91 17. Activity of the Wes Chandler, 1981-87 18. Craig Whelihan, 1995-98 19. Philip Rivers, 2004-07 25. Wes Chandler, 1989-90 26. Philip Rivers, 2004-07 27. Antonio Gates, 2003-07 28. John Hadl, 1960-62 29. Philip Rivers, 2004-07 29. Philip Rivers, 2004-07 29. Philip Rivers, 2004-07 20. Charlie Joiner, 1976-86 20. Charlie Joiner, 1960-70 20. Charlie Joiner, 1960-70 21. Lance Alworth, 1962-70 22. John Hadl, 1962-72 23. Stan Humphries, 1992-97 24 25 26. Wes Chandler, 1981-87 26. Anthony Miller, 1988-93 27. Doug Flutie, 2001-04 28. John Friesz, 1990-93 29. Philip Rivers, 2004-07 29. Philip Rivers, 2004-07 20. Charlie Joiner, 1980-90 20. Charlie Joiner, 1980-96 21. Lance Alworth, 1962-70 22. John Hadl, 1962-72 23. Stan Humphries, 1992-97 25 26. Wes Chandler, 1981-87 29. Philip Rivers, 2004-07 20. Charlie Joiner, 1976-86 20. Anthony Miller, 1988-90 21. Lance Alworth, 1962-70 22. John Hadl, 1962-72 23. Stan Humphries, 1992-97 24 25. Wes Chandler, 1981-87 29. Philip Rivers, 2004-07 20. Charlie Joiner, 1976-86 20. Charlie Joiner, 1976-86 20. Charlie Joiner, 1976-86 21. Lance Alworth, 1962-70 22. John Hadl, 1962-72 23. Stan Humphries, 1992-97 24 25 26. Wes Chandler, 1981-87 29. Philip Rivers, 2004-07 20. Charlie Joiner, 1976-86 20. Charlie Joiner, 1976-86 20. Charlie Joiner, 1980-90 21. Lance Alworth, 1962-70 22. John Hadl, 1962-72 23. Stan Humphries, 1992-97 24 25 26. Wes Chandler, 1981-87 29. Philip Rivers, 2004-07 20. Charlie Joiner, 1990-00 24 20. Charlie Joiner, 1980-90 21. Lance Alworth, 1962-70	2.	Lance Alworth, 1962-70	9,721			
5. Kellen Winslow, 1979-87 6. Wes Chandler, 1981-87 7. Paul Lowe, 1960-68 8. Anthony Miller, 1988-93 9. Ronnie Harmon, 1990-95 10. Marion Butts, 1989-93 11. Dan Fouts, 1973-87 12. John Hadl, 1962-72 13. Stan Humphries, 1992-97 14. John Friesz, 1990-93 15. Dan Fouts, 1973-87 16. John Friesz, 1990-93 17. Doug Flutie, 2001-04 18. John Friesz, 1990-93 19. Jim Harbaugh, 1999-00 24 10. Jim Harbaugh, 1999-00 24 25. John Hadl, 1962-70 26. Billy Joe Tolliver, 1989-90 26. Charlie Joiner, 1976-86 27. Doug Flutie, 2001-04 28. John Friesz, 1990-93 29. Jim Harbaugh, 1999-00 20. Jim Harbaugh, 1999-90 20. Jim Harbaugh, 1999-00 21. Lance Alworth, 1962-70 22. Charlie Joiner, 1976-86 23. Gary Garrison, 1966-76 24. Selen Winslow, 1979-87 25. John Hadl, 1962-72 26. John Hadl, 1962-72 27. John Hadl, 1962-72 28. John Hadl, 1962-72 28. John Hadl, 1962-72 29. John Hadl, 1962-77 201 201 202 203 203 204 204 204 205 204 206 207 208 208 208 209 209 209 209 209 209 209 209 209 209	3.	Charlie Joiner, 1976-86	9,191			
6. Wes Chandler, 1981-87 7. Paul Lowe, 1960-68 8. Anthony Miller, 1988-93 9. Ronnie Harmon, 1990-95 10. Marion Butts, 1989-93 4,704 11. Lance Alworth, 1962-70 22. Charlie Joiner, 1976-86 23. Gary Garrison, 1966-76 24. Kellen Winslow, 1979-87 43,040 45. John Hadl, 1962-72 46,938 56. Anthony Miller, 1988-93 56. Anthony Miller, 1988-93 57. Antonio Gates, 2003-07 58. Philip Rivers, 2004-07 59. Jim Harbaugh, 1999-00 24 8illy Joe Tolliver, 1989-90 25. Ves Charlie Joiner, 1976-86 26. Anthony Miller, 1988-93 57. Antonio Gates, 2003-07 58. Tony Martin, 1994-97 59. Jim Harbaugh, 1999-00 40,704 40,901 4			7,562			
7. Paul Lowe, 1960-68	5.	Kellen Winslow, 1979-87	6,741			
8. Anthony Miller, 1988-93 5,660 9. Ronnie Harmon, 1990-95 5,578 10. Marion Butts, 1989-93 4,704 1. Lance Alworth, 1962-70 9,584 2. Charlie Joiner, 1976-86 9,203 3. Gary Garrison, 1966-76 7,533 3. Gary Garrison, 1966-76 7,533 4. Kellen Winslow, 1979-87 6,741 2. John Hadl, 1962-72 26,938 5. Wes Chandler, 1981-87 6,132 3. Stan Humphries, 1992-97 16,085 6. Anthony Miller, 1988-93 5,582 4. Drew Brees, 2001-05 12,348 7. Antonio Gates, 2003-07 4,362 5. Philip Rivers, 2004-07 6,688 8. Tony Martin, 1994-97 4,184 6. Jack Kemp, 1960-62 5,996 9. Ronnie Harmon, 1990-95 3,939 7. Doug Flutie, 2001-04 4,901 10. Dave Kocourek, 1960-65 3,720 8. John Friesz, 1990-93 4,396 9. Jim Harbaugh, 1999-00 4,177 10. Billy Joe Tolliver, 1989-90 3,671 1. Lance Alworth, 1962-70 81 2. Gary Garrison, 1966-76 58 3. Charlie Joiner, 1976-86 47 4. Kellen Winslow, 1979-87 45 4. Kellen Winslow, 1979-87 45 5. Antonio Gates, 2003-07 43 5. Stan Humphries, 1992-97 85 6. Wes Chandler, 1981-87 41				10.		
9. Ronnie Harmon, 1990-95 10. Marion Butts, 1989-93 4,704 11. Lance Alworth, 1962-70 9,584 22. Charlie Joiner, 1976-86 9,203 33. Gary Garrison, 1966-76 7,533 34. Dan Fouts, 1973-87 43,040 44. Kellen Winslow, 1979-87 6,741 25. John Hadl, 1962-72 26,938 36. Anthony Miller, 1988-93 55,882 47. Drew Brees, 2001-05 12,348 48. Tony Martin, 1994-97 4,184 59. Jack Kemp, 1960-62 5,996 90. Ronnie Harmon, 1990-95 3,939 91. Jim Harbaugh, 1999-00 4,177 10. Billy Joe Tolliver, 1989-90 10. Dan Fouts, 1973-87 11. Lance Alworth, 1962-70 81. Carly Garrison, 1966-76 82. John Hadl, 1962-72 83. Stan Humphries, 1992-97 85 64. Wes Chandler, 1981-87 1976-86 47 188 1978-86 47 1978-86 47 1979-87 45 201 50. Wes Chandler, 1981-87 41					Rilly Joe Tolliver, 1989-90	24
10. Marion Butts, 1989-93  PASSING YARDS  1. Dan Fouts, 1973-87  2. John Hadl, 1962-72  3. Stan Humphries, 1992-97  4,3040  4, Kellen Winslow, 1979-87  4,3040  4, Kellen Winslow, 1979-87  5,582  4. Drew Brees, 2001-05  12,348  6. Jack Kemp, 1960-62  7. Doug Flutte, 2001-04  8. John Friesz, 1990-93  9. Jim Harbaugh, 1999-00  8. John Friesz, 1990-93  9. Jim Harbaugh, 1999-00  4,370  8. Billy Joe Tolliver, 1989-90  3,671  1. Lance Alworth, 1962-70  9,584  2. Charlie Joiner, 1976-86  9,203  3. Gary Garrison, 1966-76  7,533  5. Wes Chandler, 1981-87  6. Anthony Miller, 1988-93  5,582  7. Antonio Gates, 2003-07  4,362  8. Tony Martin, 1994-97  4,184  8. Tony Martin, 1994-97  4,184  9. Ronnie Harmon, 1990-95  3,939  10. Dave Kocourek, 1960-65  3,720  8. Touchdowns  8. Touchdowns  1. Lance Alworth, 1962-70  8. Cary Garrison, 1966-76  5. Gary Garrison, 1966-76  5. Gary Garrison, 1966-76  5. Gary Garrison, 1966-76  5. Arthonio Gates, 2003-07  4. Sellen Winslow, 1979-87  4. Kellen Winslow, 1976-86  4. Kell					DECENTAL MA	NDDC
PASSING YARDS  2. Charlie Joiner, 1976-86 9,203 3. Gary Garrison, 1966-76 7,533 4. Kellen Winslow, 1979-87 6,741 5. John Hadl, 1962-72 26,938 6. Anthony Miller, 1988-93 5,582 6. Anthony Miller, 1988-93 5,582 6. Jack Kemp, 1960-62 12,348 6. Jack Kemp, 1960-62 5,996 7. Doug Flutie, 2001-04 4,901 8. John Friesz, 1990-93 4,396 9. Jim Harbaugh, 1999-00 4,177 10. Billy Joe Tolliver, 1989-90 3,671 1. Lance Alworth, 1962-70 81 2. Gary Garrison, 1966-76 58 3. Charlie Joiner, 1976-86 9,203 3. Gary Garrison, 1966-76 58 3. Charlie Joiner, 1976-86 47 4. Kellen Winslow, 1979-87 45 4. Kellen Winslow, 1979-87 45 4. Kellen Winslow, 1979-87 45 5. Antonio Gates, 2003-07 4,362 8. Tony Martin, 1994-97 4,184 9. Jim Harbaugh, 1999-93 4,396 9. Jim Harbaugh, 1999-90 3,671 1. Lance Alworth, 1962-70 81 2. Gary Garrison, 1966-76 58 3. Charlie Joiner, 1976-86 47 45 46. Wes Chandler, 1981-87 41				_		
PASSING YARDS         1. Dan Fouts, 1973-87       43,040       4. Kellen Winslow, 1979-87       6,741         2. John Hadl, 1962-72       26,938       5. Wes Chandler, 1981-87       6,132         3. Stan Humphries, 1992-97       16,085       6. Anthony Miller, 1988-93       5,582         4. Drew Brees, 2001-05       12,348       7. Antonio Gates, 2003-07       4,362         5. Philip Rivers, 2004-07       6,688       8. Tony Martin, 1994-97       4,184         6. Jack Kemp, 1960-62       5,996       9. Ronnie Harmon, 1990-95       3,939         7. Doug Flutie, 2001-04       4,901       10. Dave Koccourek, 1960-65       3,720         8. John Friesz, 1990-93       4,396         9. Jim Harbaugh, 1999-00       4,177       RECEIVING TOUCHDOWNS         10. Billy Joe Tolliver, 1989-90       3,671       1. Lance Alworth, 1962-70       81         2. Gary Garrison, 1966-76       58         3. Charlie Joiner, 1976-86       47         4. Kellen Winslow, 1979-87       45         2. John Hadl, 1962-72       201       5. Antonio Gates, 2003-07       43         3. Stan Humphries, 1992-97       85       6. Wes Chandler, 1981-87       41	10.	Marion Butts, 1989-93	4,704			- /
1. Dan Fouts, 1973-87 43,040 4. Kellen Winslow, 1979-87 6,741 2. John Hadl, 1962-72 26,938 5. Wes Chandler, 1981-87 6.132 3. Stan Humphries, 1992-97 16,085 6. Anthony Miller, 1988-93 5,582 4. Drew Brees, 2001-05 12,348 7. Antonio Gates, 2003-07 4,362 7. Philip Rivers, 2004-07 6,688 8. Tony Martin, 1994-97 4,184 7. Doug Flutie, 2001-04 7. Doug Flutie, 2001-05 7. Doug Flutie, 2001-05 7. Doug Flutie, 2001-05 7. Doug Flutie, 2001-05 7. Doug Flutie, 2001-06 7. Doug Flutie, 2001-06 7. Doug Flutie, 2001-06 7. Doug Flutie, 2001-07 7. Doug Flutie, 2001-08 7. Doug Flutie, 2001-08 7. Doug Flutie, 2001-08 7. Doug Flutie, 2001-08 7. Doug Flutie, 2001-09 7. Do						
2. John Hadl, 1962-72 26,938 5. Wes Chandler, 1981-87 6,132   3. Stan Humphries, 1992-97 16,085 6. Anthony Miller, 1988-93 5,582 7. Antonio Gates, 2003-07 4,362 8. Tony Martin, 1994-97 4,184 6. Jack Kemp, 1960-62 5,996 9. Ronnie Harmon, 1990-95 3,939 7. Doug Flutie, 2001-04 4,901 8. John Friesz, 1990-93 4,396 9. Jim Harbaugh, 1999-00 4,177 10. Billy Joe Tolliver, 1989-90 3,671 1. Lance Alworth, 1962-70 81 2. Gary Garrison, 1966-76 58 70 1. Dan Fouts, 1973-87 254 4. Kellen Winslow, 1979-87 45 2. John Hadl, 1962-72 201 3. Stan Humphries, 1992-97 85 6. Wes Chandler, 1981-87 6,132   5. Wes C						
1. Star Humphries, 1992-97 16,085 6. Anthony Miller, 1988-93 5,582 7. Antonio Gates, 2003-07 4,362 8. Tony Martin, 1994-97 4,184 8. Tony Martin, 1994-97 4,184 9. Ronnie Harmon, 1990-95 3,939 9. Jim Harbaugh, 1999-00 4,177 10. Billy Joe Tolliver, 1989-90 3,671 1. Lance Alworth, 1962-70 81 2. Gary Garrison, 1966-76 58 3. Charlie Joine, 1973-87 254 4. Kellen Winslow, 1979-87 45 1. Stan Humphries, 1992-97 85 6. Wes Chandler, 1981-87 41						
4. Drew Brees, 2001-05 Philip Rivers, 2004-07 6.688 Jack Kemp, 1960-62 5. Philip Rivers, 2004-07 6.688 Lough Harmon, 1990-95 Lough Harmon, 1900-95 Lough Harmon, 1990-95 Lough H						
5. Philip Rivers, 2004-07         6,688         8. Tony Martin, 1994-97         4,184           6. Jack Kemp, 1960-62         5,996         9. Ronnie Harmon, 1990-95         3,939           7. Doug Flutie, 2001-04         4,901         10. Dave Kocourek, 1960-65         3,720           8. John Friesz, 1990-93         4,396         9. Jim Harbaugh, 1999-00         4,177           10. Billy Joe Tolliver, 1989-90         3,671         1. Lance Alworth, 1962-70         81           2. Gary Garrison, 1966-76         58           3. Charlie Joiner, 1976-86         47           4. Kellen Winslow, 1979-87         45           2. John Hadl, 1962-72         201         5. Antonio Gates, 2003-07         43           3. Stan Humphries, 1992-97         85         6. Wes Chandler, 1981-87         41						
6. Jack Kemp, 1960-62 5,996 9. Ronnie Harmon, 1990-95 3,939 7. Doug Flutie, 2001-04 4,901 8. John Friesz, 1990-93 4,396 9. Jim Harbaugh, 1999-00 4,177 10. Billy Joe Tolliver, 1989-90 3,671 1. Lance Alworth, 1962-70 81 2. Gary Garrison, 1966-76 58 TOUCHDOWN PASSES 1. Dan Fouts, 1973-87 254 4. Kellen Winslow, 1979-87 45 2. John Hadl, 1962-72 201 5. Antonio Gates, 2003-07 43 3. Stan Humphries, 1992-97 85 6. Wes Chandler, 1981-87 41						
7. Doug Flutie, 2001-04 4,901 8. John Friesz, 1990-93 4,396 9. Jim Harbaugh, 1999-00 4,177 10. Billy Joe Tolliver, 1989-90 3,671 1. Lance Alworth, 1962-70 81 2. Gary Garrison, 1966-76 58 3. Charlie Joiner, 1976-86 47 1. Dan Fouts, 1973-87 254 4. Kellen Winslow, 1979-87 45 2. John Hadl, 1962-72 201 5. Antonio Gates, 2003-07 43 3. Stan Humphries, 1992-97 85 6. Wes Chandler, 1981-87 41						
8. John Friesz, 1990-93 4,396 9. Jim Harbaugh, 1999-00 4,177 10. Billy Joe Tolliver, 1989-90 3,671 1. Lance Alworth, 1962-70 81 2. Gary Garrison, 1966-76 58 3. Charlie Joiner, 1976-86 47 1. Dan Fouts, 1973-87 254 4. Kellen Winslow, 1979-87 45 2. John Hadl, 1962-72 201 5. Antonio Gates, 2003-07 43 3. Stan Humphries, 1992-97 85 6. Wes Chandler, 1981-87 41				1		
9. Jim Harbaugh, 1999-00 4,177 10. Billy Joe Tolliver, 1989-90 3,671 1. Lance Alworth, 1962-70 81 2. Gary Garrison, 1966-76 58 3. Charlie Joiner, 1976-86 47 1. Dan Fouts, 1973-87 254 4. Kellen Winslow, 1979-87 45 2. John Hadl, 1962-72 201 5. Antonic Gates, 2003-07 43 3. Stan Humphries, 1992-97 85 6. Wes Chandler, 1981-87 41				10.	Dave Kocourek, 1960-65	3,/20
10. Billy Joe Tolliver, 1989-90 3,671 1. Lance Alworth, 1962-70 81  **TOUCHDOWN PASSES**  1. Dan Fouts, 1973-87 254 4. Kellen Winslow, 1979-87 45  2. John Hadl, 1962-72 201 5. Antonio Gates, 2003-07 43  3. Stan Humphries, 1992-97 85 6. Wes Chandler, 1981-87 41					DECENTING TO US	IDOMNIC
2. Gary Garrison, 1966-76 58  TOUCHDOWN PASSES 3. Charlie Joiner, 1976-86 47  1. Dan Fouts, 1973-87 254 4. Kellen Winslow, 1979-87 45  2. John Hadl, 1962-72 201 5. Antonio Gates, 2003-07 43  3. Stan Humphries, 1992-97 85 6. Wes Chandler, 1981-87 41						
TOUCHDOWN PASSES       3. Charlie Joiner, 1976-86       47         1. Dan Fouts, 1973-87       254       4. Kellen Winslow, 1979-87       45         2. John Hadl, 1962-72       201       5. Antonio Gates, 2003-07       43         3. Stan Humphries, 1992-97       85       6. Wes Chandler, 1981-87       41	10.	Billy Joe Tolliver, 1989-90	3,671			
1. Dan Fouts, 1973-87     254     4. Kellen Winslow, 1979-87     45       2. John Hadl, 1962-72     201     5. Antonio Gates, 2003-07     43       3. Stan Humphries, 1992-97     85     6. Wes Chandler, 1981-87     41		TOUGHT				
2. John Hadl, 1962-72 201 5. Antonio Gates, 2003-07 43 3. Stan Humphries. 1992-97 85 6. Wes Chandler, 1981-87 41				1		
3. Stan Humphries. 1992-97 85 6. Wes Chandler, 1981-87 41			254			
Continued next page	3.	Stan Humphries, 1992-97	85	J 6.	vves Chandler, 1981-8/	



TM.					
RECI	EIVING TOUCHDOWNS, cont.		1	TOUCHDOWNS SCORED	
	Anthony Miller, 1988-93	37	1	LaDainian Tomlinson, 2001-07	129
	John Jefferson, 1978-80	36	2.		83
	Tony Martin, 1994-97	33	3.		58
	Don Norton, 1960-66	27		Charlie Joiner, 1976-86	47
				Paul Lowe, 1960-68	46
	RECEPTIONS			Kellen Winslow, 1979-87	45
1	Charlie Joiner, 1976-86	586	0.	Chuck Muncie, 1980-84	45
	Kellen Winslow, 1979-87	541	8	Antonio Gates, 2003-07	43
	Lance Alworth, 1962-70	493		Wes Chandler, 1981-87	41
	LaDainian Tomlinson, 2001-07	458		Anthony Miller, 1988-93	40
	Gary Garrison, 1966-76	404	10.	Anthony Willer, 1900-95	10
	Ronnie Harmon, 1990-95	378		POINTS SCORED	
	Anthony Miller, 1988-93	374	1.		1,076
	Wes Chandler, 1981-87	373		LaDainian Tomlinson, 2001-07	774
	Antonio Gates, 2003-07	340		Rolf Benirschke, 1977-86	766
	Tony Martin, 1994-97	288		Lance Alworth, 1962-70	500
10.	161.9 111.01.01, 133 1 37	200		Nate Kaeding, 2004-07	480
	QUARTERBACK SACKS			Dennis Partee, 1968-75	380
1	Leslie O'Neal, 1986, 1988-95	105.5	7.	Gary Garrison, 1966-76	348
	Gary Johnson, 1975-84	67.0	1	Charlie Joiner, 1976-86	282
	Lee Williams, 1984-90	65.5		Paul Lowe, 1960-68	276
	Fred Dean, 1975-81	53.5	10.	George Blair, 1961-64	272
	Junior Seau, 1990-02	47.0	10.	George Biair, 1901 04	212
	Raylee Johnson, 1993-03	46.0		FIELD GOALS	
	Leroy Jones, 1976-83	43.5	1.	John Carney, 1990-00	261
	Shawne Merriman, 2005-07	39.5	2.		146
	Louie Kelcher, 1975-83	39.0	1	Nate Kaeding, 2004-07	91
	Chris Mims, 1992-96, 1998-99	38.0		Dennis Partee, 1968-75	71
10.	Burt Grossman, 1989-93	38.0	5.	George Blair, 1961-64	50
	bart Grossman, 1909-99	50.0	6.	Steve Christie, 2001-03	42
	INTERCEPTIONS		7.		32
1	Gill Byrd, 1983-92	42	1	Dick Van Raaphorst, 1966-67	31
	Dick Harris, 1960-65	29		Wade Richey, 2001-02	21
	Rodney Harrison, 1994-02	26	J 5.	Vince Abbott, 1987-88	21
	Kenny Graham, 1964-69	25		VIIICE ADDOLL, 1307 00	2.1
	Mike Williams, 1975-82	24		FIELD GOAL ATTEMPTS	
	Joe Beauchamp, 1966-75	23	1		220
	Woodrowe Lowe, 1976-86	21	1.	John Carney, 1990-00 Rolf Benirschke, 1977-86	320 208
/.	Bob Howard, 1967-74	21	3.	Dennis Partee, 1968-75	121
	Leslie "Speedy" Duncan, 1964-69	21	4.		105
10	Chuck Allen, 1961-68	20	5.	George Blair, 1961-64	80
10.	Chack Alich, 1901 00	20	6.	Ray Wersching, 1973-76	68
	INTERCEPTION RETURN YARDS		7.	Dick Van Raaphorst, 1966-67	61
1	Gill Byrd, 1983-92	546			57
	Charlie McNeil, 1960-64	502		Herb Travenio, 1965	35
	Kenny Graham, 1964-69	477		Vince Abbott, 1987-88	34
	Joe Beauchamp, 1966-75	433	10.	VIIICE ADDOLL, 1907 00	51
	Dick Harris, 1960-65	413		KICKOFF RETURN YARDS	
	Rodney Harrison, 1994-02	345	1	Ronney Jenkins, 2000-02	3,997
	Woodrowe Lowe, 1976-86	343		Andre Coleman, 1994-96	3,914
	Darren Carrington, 1991-94	337		Leslie "Speedy" Duncan, 1964-70	3,386
	Leslie Duncan, 1964-69	322	4.	Darren Sproles, 2005-07	2,536
	Glen Edwards, 1978-81	309	5.	James Brooks, 1981-83	2,330
10.	Gierr Edwards, 1970 O1	505	1	Kenny Bynum, 1997-00	2,303
	INTERCEPTION RETURN TOUCHDOW	/NS		Lionel James, 1984-88	2,102
	Kenny Graham, 1964-69	5		Nate Lewis, 1990-93	2,034
Δ.	Dick Harris, 1960-65	5		Artie Owens, 1976-79	1,998
3	Woodrowe Lowe, 1976-86	4		Tim Dwight, 2001-04	1,876
	Joe Beauchamp, 1966-75	3	10.	Till Dwight, 2001 04	1,070
	Clinton Hart, 2004-07	2			
٥.	Donnie Edwards, 2002-06	2			
	Rodney Harrison, 1994-02	2			
	Stanley Richard, 1991-94	2			
	Donald Frank, 1990-93	2			
	Gill Byrd, 1983-92	2			
	(5) others with 2 each	_			
	(2) 22.002 (10.12 000.1				



	KICKOTT KLTOKIN TOOCTIDOV	CNIA
1. 2. 3. 4.	Andre Coleman, 1994-96 Ronney Jenkins, 2000-02 Anthony Miller, 1988-93 Darren Sproles, 2005-07 Tim Dwight, 2001-04 Rodney Harrison, 1994-02 Nate Lewis, 1990-93 Jamie Holland, 1987-89 Gary Anderson, 1985-88 Keith Lincoln, 1960-66	4 3 2 1 1 1 1 1
	KICKOFF RETURNS	
1. 2. 3. 4. 5. 6. 7. 8. 9.	Andre Coleman, 1994-96 Ronney Jenkins, 2000-02 Leslie "Speedy" Duncan, 1964-70 Kenny Bynum, 1997-00 James Brooks, 1981-83 Darren Sproles, 2005-07 Lionel James, 1984-88 Nate Lewis, 1990-93 Artie Owens, 1976-79 Tim Dwight, 2001-04	166 165 134 107 105 100 99 92 88 80
	PUNT RETURN YARDS	
1. 2. 3. 4. 5. 6. 7. 8. 9.	Mike Fuller, 1975-80 Leslie "Speedy" Duncan, 1964-70 Darrien Gordon, 1993-94, 96 Lionel James, 1984-88 Eric Parker, 2002-06 James Brooks, 1981-83 Tim Dwight, 2001-04 Eric Metcalf, 1997 Latario Rachal, 1998 Kitrick Taylor, 1990-91	2,388 1,651 1,407 1,193 881 565 508 489 387 381
	PUNT RETURN TDS	
1. 2. 4.	Leslie "Speedy" Duncan, 1964-70 Eric Metcalf, 1997 Darrien Gordon, 1993-94, 96 Lionel James, 1984-88	4 3 3 2
т.	Mile Filler 107F 00	2

Mike Fuller, 1975-80 Ron Smith, 1973

	(2) others with 1 each	
1. 2. 3. 4. 5. 6. 7. 8. 9.	PUNT RETURNS Mike Fuller, 1975-80 Leslie "Speedy" Duncan, 1964-70 Lionel James, 1984-88 Eric Parker, 2002-06 Darrien Gordon, 1993-94, 96 James Brooks, 1981-83 Tim Dwight, 2001-04 Eric Metcalf, 1997 Darren Sproles, 2005-07 Nate Lewis, 1990-93 Kitrick Taylor, 1990-91	212 138 124 105 103 52 46 45 42 34
	MOST SEASONS	
<ol> <li>3.</li> <li>7.</li> </ol>	Dan Fouts, 1973-87 Russ Washington, 1968-82 David Binn, 1994-07 Doug Wilkerson, 1971-84 Don Macek, 1976-89 Junior Seau, 1990-02 Raylee Johnson, 1993-03 John Carney, 1990-00 Charlie Joiner, 1976-86 Woodrow Lowe, 1976-86 (4) others will 11 each	15 15 14 14 14 13 11 11 11
1. 2. 4. 5. 6. 8. 9.	MOST GAMES PLAYED David Binn, 1994-07 Junior Seau, 1990-02 Russ Washington, 1968-82 Doug Wilkerson, 1971-84 Dan Fouts, 1973-87 Charlie Joiner, 1976-86 Woodrow Lowe, 1976-86 Don Macek, 1976-89 John Carney, 1990-00 John Hadl, 1962-72 Walt Sweeney, 1963-73	223 200 200 195 181 164 162 160 154



2 2 2

In his 15th NFL season, long snapper David Binn owns the Chargers' team record for the most career games played. Known for his pinpoint accuracy on punt and field goal snaps, Binn was selected to play in the Pro Bowl following the 2006 season. Photo: Mike Nowak



# SINGLE-SEASON TOP TEN

	RUSHING YARDS		TOUCHDOWN PASSES	
	LaDainian Tomlinson, 2006	1,815	1. Dan Fouts, 1981	33
	LaDainian Tomlinson, 2002 LaDainian Tomlinson, 2003	1,683 1,645	2. Dan Fouts, 1980 3. Drew Brees, 2004	30 27
	LaDainian Tomlinson, 2007	1,474	Dan Fouts. 1985	27
	LaDainian Tomlinson, 2005	1,462	John Hadl, 1968	27
	Natrone Means, 1994	1,350	6. Drew Brees, 2005	24
	LaDainian Tomlinson, 2004	1,335	Dan Fouts, 1979	24
	LaDainian Tomlinson, 2001	1,236	Dan Fouts, 1978	24
	Marion Butts, 1990	1,225	John Hadl, 1967	24
10.	Earnest Jackson, 1984	1,179	10. John Hadl, 1966	23
	RUSHING TOUCHDOWN	_	PASS ATTEMPTS	
	LaDainian Tomlinson, 2006	28	1. Dan Fouts, 1981	609
	Chuck Muncie, 1981 LaDainian Tomlinson, 2005	19 18	2. Dan Fouts, 1980 3. Dan Fouts, 1979	589 530
	LaDainian Tomlinson, 2004	17	4. Drew Brees, 2002	526
	LaDainian Tomlinson, 2007	15	5. Doug Flutie, 2001	521
	LaDainian Tomlinson, 2002	14	6. Dan Fouts, 1984	507
	LaDainian Tomlinson, 2003	13	7. Drew Brees, 2005	500
8.	Natrone Means, 1994	12	8. John Friesz, 1991	487
	Chuck Muncie, 1983	12	9. Stan Humphries, 1995	478
	Clarence Williams, 1979	12	10. Philip Rivers, 2007 Philip Rivers, 2006	460 460
	RUSHING ATTEMPTS		Prillip Rivers, 2006	400
	LaDainian Tomlinson, 2002	372	PASS COMPLETIONS	
	LaDainian Tomlinson, 2006	348	1. Dan Fouts, 1981	360
	Natrone Means, 1994	343	2. Dan Fouts, 1980	348
4.	LaDainian Tomlinson, 2005 LaDainian Tomlinson, 2004	339 339	3. Dan Fouts, 1979 4. Drew Brees, 2005	332 323
	LaDainian Tomlinson, 2001	339	4. Drew Brees, 2005 5. Drew Brees, 2002	320
7.	LaDainian Tomlinson, 2007	315	6. Dan Fouts, 1984	317
	LaDainian Tomlinson, 2003	313	7. Doug Flutie, 2001	294
	Earnest Jackson, 1984	296	8. Philip Rivers, 2006	284
10				
10.	Mike Garrett, 1972	272	9. Stan Humphries, 1995	282
10.	TOTAL YARDS FROM SCRIM		9. Stan Humphries, 1995 10. Philip Rivers, 2007	
1.	TOTAL YARDS FROM SCRIM LaDainian Tomlinson, 2003	<b>MAGE</b> 2,370	10. Philip Rivers, 2007  PASSES INTERCEPTED	282 277
1. 2.	TOTAL YARDS FROM SCRIM LaDainian Tomlinson, 2003 LaDainian Tomlinson, 2006	<b>MAGE</b> 2,370 2,323	10. Philip Rivers, 2007  PASSES INTERCEPTED  1. John Hadl, 1968	282 277 32
1. 2. 3.	TOTAL YARDS FROM SCRIM LaDainian Tomlinson, 2003 LaDainian Tomlinson, 2006 LaDainian Tomlinson, 2002	2,370 2,323 2,172	10. Philip Rivers, 2007  PASSES INTERCEPTED  1. John Hadl, 1968 2. John Hadl, 1972	282 277 32 26
1. 2. 3. 4.	TOTAL YARDS FROM SCRIM LaDainian Tomlinson, 2003 LaDainian Tomlinson, 2006 LaDainian Tomlinson, 2002 LaDainian Tomlinson, 2007	2,370 2,323 2,172 1,949	10. Philip Rivers, 2007  PASSES INTERCEPTED  1. John Hadl, 1968 2. John Hadl, 1972 3. John Hadl, 1971	282 277 32 26 25
1. 2. 3. 4. 5.	TOTAL YARDS FROM SCRIMI LaDainian Tomlinson, 2003 LaDainian Tomlinson, 2006 LaDainian Tomlinson, 2002 LaDainian Tomlinson, 2007 LaDainian Tomlinson, 2005	2,370 2,323 2,172 1,949 1,832	10. Philip Rivers, 2007  PASSES INTERCEPTED  1. John Hadl, 1968  2. John Hadl, 1972  3. John Hadl, 1971 Jack Kemp, 1960	282 277 32 26 25 25
1. 2. 3. 4. 5.	TOTAL YARDS FROM SCRIMI LaDainian Tomlinson, 2003 LaDainian Tomlinson, 2006 LaDainian Tomlinson, 2002 LaDainian Tomlinson, 2007 LaDainian Tomlinson, 2005 LaDainian Tomlinson, 2004	2,370 2,323 2,172 1,949 1,832 1,776	10. Philip Rivers, 2007  PASSES INTERCEPTED  1. John Hadl, 1968 2. John Hadl, 1972 3. John Hadl, 1971	282 277 32 26 25
1. 2. 3. 4. 5. 6.	TOTAL YARDS FROM SCRIMI LaDainian Tomlinson, 2003 LaDainian Tomlinson, 2006 LaDainian Tomlinson, 2002 LaDainian Tomlinson, 2007 LaDainian Tomlinson, 2005	2,370 2,323 2,172 1,949 1,832	10. Philip Rivers, 2007  PASSES INTERCEPTED  1. John Hadl, 1968  2. John Hadl, 1972  3. John Hadl, 1971 Jack Kemp, 1960  5. Dan Fouts, 1980	282 277 32 26 25 25 25
1. 2. 3. 4. 5. 6. 7. 8.	TOTAL YARDS FROM SCRIM LaDainian Tomlinson, 2003 LaDainian Tomlinson, 2006 LaDainian Tomlinson, 2007 LaDainian Tomlinson, 2007 LaDainian Tomlinson, 2005 LaDainian Tomlinson, 2004 LaDainian Tomlinson, 2001 Lance Alworth, 1965 Natrone Means, 1994	2,370 2,323 2,172 1,949 1,832 1,776 1,603 1,590 1,585	10. Philip Rivers, 2007  PASSES INTERCEPTED  1. John Hadl, 1968 2. John Hadl, 1972 3. John Hadl, 1971 Jack Kemp, 1960 5. Dan Fouts, 1980 Dan Fouts, 1979 John Hadl, 1962 8. Dan Fouts, 1986	282 277 32 26 25 25 24 24 24 24
1. 2. 3. 4. 5. 6. 7. 8.	TOTAL YARDS FROM SCRIM LaDainian Tomlinson, 2003 LaDainian Tomlinson, 2006 LaDainian Tomlinson, 2002 LaDainian Tomlinson, 2007 LaDainian Tomlinson, 2005 LaDainian Tomlinson, 2004 LaDainian Tomlinson, 2001 Lance Alworth, 1965	2,370 2,323 2,172 1,949 1,832 1,776 1,603 1,590	10. Philip Rivers, 2007  PASSES INTERCEPTED  1. John Hadl, 1968 2. John Hadl, 1972 3. John Hadl, 1971 Jack Kemp, 1960 5. Dan Fouts, 1980 Dan Fouts, 1979 John Hadl, 1962 8. Dan Fouts, 1986 John Hadl, 1967	282 277 32 26 25 25 24 24 24 22 22
1. 2. 3. 4. 5. 6. 7. 8.	TOTAL YARDS FROM SCRIM LaDainian Tomlinson, 2003 LaDainian Tomlinson, 2006 LaDainian Tomlinson, 2007 LaDainian Tomlinson, 2007 LaDainian Tomlinson, 2005 LaDainian Tomlinson, 2004 LaDainian Tomlinson, 2001 Lance Alworth, 1965 Natrone Means, 1994	2,370 2,323 2,172 1,949 1,832 1,776 1,603 1,590 1,585	10. Philip Rivers, 2007  PASSES INTERCEPTED  1. John Hadl, 1968 2. John Hadl, 1972 3. John Hadl, 1971 Jack Kemp, 1960 5. Dan Fouts, 1980 Dan Fouts, 1979 John Hadl, 1962 8. Dan Fouts, 1986	282 277 32 26 25 25 24 24 24 24
1. 2. 3. 4. 5. 6. 7. 8. 9.	TOTAL YARDS FROM SCRIM LaDainian Tomlinson, 2003 LaDainian Tomlinson, 2006 LaDainian Tomlinson, 2002 LaDainian Tomlinson, 2007 LaDainian Tomlinson, 2005 LaDainian Tomlinson, 2004 LaDainian Tomlinson, 2004 LaDainian Tomlinson, 2001 Lance Alworth, 1965 Natrone Means, 1994 Lionel James, 1985	2,370 2,323 2,172 1,949 1,832 1,776 1,603 1,590 1,585	10. Philip Rivers, 2007  PASSES INTERCEPTED  1. John Hadl, 1968 2. John Hadl, 1972 3. John Hadl, 1971 Jack Kemp, 1960 5. Dan Fouts, 1980 Dan Fouts, 1979 John Hadl, 1962 8. Dan Fouts, 1986 John Hadl, 1967	282 277 32 26 25 25 24 24 24 22 22
1. 2. 3. 4. 5. 6. 7. 8. 9. 10.	TOTAL YARDS FROM SCRIM LaDainian Tomlinson, 2003 LaDainian Tomlinson, 2006 LaDainian Tomlinson, 2007 LaDainian Tomlinson, 2007 LaDainian Tomlinson, 2005 LaDainian Tomlinson, 2004 LaDainian Tomlinson, 2004 LaDainian Tomlinson, 2001 Lance Alworth, 1965 Natrone Means, 1994 Lionel James, 1985  PASSING YARDS Dan Fouts, 1981 Dan Fouts, 1980	2,370 2,323 2,172 1,949 1,832 1,776 1,603 1,590 1,585 1,543	10. Philip Rivers, 2007  PASSES INTERCEPTED  1. John Hadl, 1968 2. John Hadl, 1972 3. John Hadl, 1971 Jack Kemp, 1960 5. Dan Fouts, 1980 Dan Fouts, 1979 John Hadl, 1962 8. Dan Fouts, 1986 John Hadl, 1967 Jack Kemp, 1961  RECEIVING YARDS  1. Lance Alworth, 1965	32 26 25 25 24 24 24 22 22 22
1. 2. 3. 4. 5. 6. 7. 8. 9. 10.	TOTAL YARDS FROM SCRIM LaDainian Tomlinson, 2003 LaDainian Tomlinson, 2006 LaDainian Tomlinson, 2007 LaDainian Tomlinson, 2007 LaDainian Tomlinson, 2005 LaDainian Tomlinson, 2004 LaDainian Tomlinson, 2004 LaDainian Tomlinson, 2001 Lance Alworth, 1965 Natrone Means, 1994 Lionel James, 1985  PASSING YARDS  Dan Fouts, 1981 Dan Fouts, 1980 Dan Fouts, 1979	2,370 2,323 2,172 1,949 1,832 1,776 1,603 1,590 1,585 1,543	10. Philip Rivers, 2007  PASSES INTERCEPTED  1. John Hadl, 1968 2. John Hadl, 1972 3. John Hadl, 1971 Jack Kemp, 1960 5. Dan Fouts, 1980 Dan Fouts, 1979 John Hadl, 1962 8. Dan Fouts, 1986 John Hadl, 1967 Jack Kemp, 1961  RECEIVING YARDS  1. Lance Alworth, 1965 2. Lance Alworth, 1966	282 277 32 26 25 25 24 24 24 22 22 22 1,602 1,383
1. 2. 3. 4. 5. 6. 7. 8. 9. 10.	TOTAL YARDS FROM SCRIM LaDainian Tomlinson, 2003 LaDainian Tomlinson, 2006 LaDainian Tomlinson, 2006 LaDainian Tomlinson, 2007 LaDainian Tomlinson, 2005 LaDainian Tomlinson, 2004 LaDainian Tomlinson, 2004 LaDainian Tomlinson, 2001 Lance Alworth, 1965 Natrone Means, 1994 Lionel James, 1985  PASSING YARDS Dan Fouts, 1981 Dan Fouts, 1980 Dan Fouts, 1979 Dan Fouts, 1984	2,370 2,323 2,172 1,949 1,832 1,776 1,603 1,590 1,585 1,543 4,802 4,715 4,082 3,740	10. Philip Rivers, 2007  PASSES INTERCEPTED  1. John Hadl, 1968 2. John Hadl, 1972 3. John Hadl, 1971 Jack Kemp, 1960 5. Dan Fouts, 1980 Dan Fouts, 1979 John Hadl, 1962 8. Dan Fouts, 1986 John Hadl, 1967 Jack Kemp, 1961  RECEIVING YARDS  1. Lance Alworth, 1965 2. Lance Alworth, 1966 3. John Jefferson, 1980	282 277 32 26 25 25 24 24 24 22 22 22 1,602 1,383 1,340
1. 2. 3. 4. 5. 6. 7. 8. 9. 10.	TOTAL YARDS FROM SCRIM LaDainian Tomlinson, 2003 LaDainian Tomlinson, 2006 LaDainian Tomlinson, 2002 LaDainian Tomlinson, 2007 LaDainian Tomlinson, 2005 LaDainian Tomlinson, 2004 LaDainian Tomlinson, 2001 Lance Alworth, 1965 Natrone Means, 1994 Lionel James, 1985  PASSING YARDS Dan Fouts, 1981 Dan Fouts, 1980 Dan Fouts, 1979 Dan Fouts, 1984 Dan Fouts, 1985	2,370 2,323 2,172 1,949 1,832 1,776 1,603 1,590 1,585 1,543 4,802 4,715 4,082 3,740 3,638	10. Philip Rivers, 2007  PASSES INTERCEPTED  1. John Hadl, 1968 2. John Hadl, 1972 3. John Hadl, 1971 Jack Kemp, 1960 5. Dan Fouts, 1980 Dan Fouts, 1979 John Hadl, 1962 8. Dan Fouts, 1986 John Hadl, 1967 Jack Kemp, 1961  RECEIVING YARDS 1. Lance Alworth, 1965 2. Lance Alworth, 1966 3. John Jefferson, 1980 4. Lance Alworth, 1968	282 277 32 26 25 25 24 24 22 22 22 22 1,602 1,383 1,340 1,312
1. 2. 3. 4. 5. 6. 7. 8. 9. 10.	TOTAL YARDS FROM SCRIM LaDainian Tomlinson, 2003 LaDainian Tomlinson, 2006 LaDainian Tomlinson, 2002 LaDainian Tomlinson, 2007 LaDainian Tomlinson, 2005 LaDainian Tomlinson, 2005 LaDainian Tomlinson, 2001 LaDainian Tomlinson, 2001 Lance Alworth, 1965 Natrone Means, 1994 Lionel James, 1985  PASSING YARDS  Dan Fouts, 1981 Dan Fouts, 1980 Dan Fouts, 1979 Dan Fouts, 1984 Dan Fouts, 1985  Drew Brees, 2005	2,370 2,323 2,172 1,949 1,832 1,776 1,603 1,590 1,585 1,543 4,802 4,715 4,082 3,740 3,638 3,576	10. Philip Rivers, 2007  PASSES INTERCEPTED  1. John Hadl, 1968 2. John Hadl, 1972 3. John Hadl, 1971 Jack Kemp, 1960 5. Dan Fouts, 1980 Dan Fouts, 1979 John Hadl, 1962 8. Dan Fouts, 1986 John Hadl, 1967 Jack Kemp, 1961  RECEIVING YARDS  1. Lance Alworth, 1965 2. Lance Alworth, 1966 3. John Jefferson, 1980 4. Lance Alworth, 1968 5. Kellen Winslow, 1980	282 277 32 26 25 25 24 24 22 22 22 22 1,602 1,383 1,340 1,312 1,290
1. 2. 3. 4. 5. 6. 7. 8. 9. 10. 1. 2. 3. 4. 5. 6. 7. 7.	TOTAL YARDS FROM SCRIM LaDainian Tomlinson, 2003 LaDainian Tomlinson, 2006 LaDainian Tomlinson, 2002 LaDainian Tomlinson, 2007 LaDainian Tomlinson, 2005 LaDainian Tomlinson, 2004 LaDainian Tomlinson, 2001 Lance Alworth, 1965 Natrone Means, 1994 Lionel James, 1985  PASSING YARDS Dan Fouts, 1981 Dan Fouts, 1980 Dan Fouts, 1979 Dan Fouts, 1984 Dan Fouts, 1985	2,370 2,323 2,172 1,949 1,832 1,776 1,603 1,590 1,585 1,543 4,802 4,715 4,082 3,740 3,638	10. Philip Rivers, 2007  PASSES INTERCEPTED  1. John Hadl, 1968 2. John Hadl, 1972 3. John Hadl, 1971 Jack Kemp, 1960 5. Dan Fouts, 1980 Dan Fouts, 1979 John Hadl, 1962 8. Dan Fouts, 1986 John Hadl, 1967 Jack Kemp, 1961  RECEIVING YARDS 1. Lance Alworth, 1965 2. Lance Alworth, 1966 3. John Jefferson, 1980 4. Lance Alworth, 1968	282 277 32 26 25 25 24 24 22 22 22 22 1,602 1,383 1,340 1,312
1. 2. 3. 4. 5. 6. 7. 8. 9. 10. 1. 2. 3. 4. 5. 6. 7. 8. 9. 10.	TOTAL YARDS FROM SCRIM LaDainian Tomlinson, 2003 LaDainian Tomlinson, 2006 LaDainian Tomlinson, 2007 LaDainian Tomlinson, 2007 LaDainian Tomlinson, 2005 LaDainian Tomlinson, 2004 LaDainian Tomlinson, 2004 LaDainian Tomlinson, 2001 Lance Alworth, 1965 Natrone Means, 1994 Lionel James, 1985  PASSING YARDS  Dan Fouts, 1981 Dan Fouts, 1980 Dan Fouts, 1984 Dan Fouts, 1985 Drew Brees, 2005 John Hadl, 1968	2,370 2,323 2,172 1,949 1,832 1,776 1,603 1,590 1,585 1,543 4,802 4,715 4,082 3,740 3,638 3,576 3,473	10. Philip Rivers, 2007  PASSES INTERCEPTED  1. John Hadl, 1968 2. John Hadl, 1972 3. John Hadl, 1971 Jack Kemp, 1960 5. Dan Fouts, 1980 Dan Fouts, 1979 John Hadl, 1962 8. Dan Fouts, 1986 John Hadl, 1967 Jack Kemp, 1961  RECEIVING YARDS  1. Lance Alworth, 1965 2. Lance Alworth, 1966 3. John Jefferson, 1980 4. Lance Alworth, 1968 5. Kellen Winslow, 1980 6. Anthony Miller, 1989	282 277 32 26 25 25 24 24 24 22 22 22 22 1,383 1,340 1,312 1,290 1,252
1. 2. 3. 4. 5. 6. 7. 8. 9. 10. 1. 2. 3. 4. 5. 6. 7. 8. 9. 9. 9.	TOTAL YARDS FROM SCRIM LaDainian Tomlinson, 2003 LaDainian Tomlinson, 2006 LaDainian Tomlinson, 2007 LaDainian Tomlinson, 2007 LaDainian Tomlinson, 2007 LaDainian Tomlinson, 2005 LaDainian Tomlinson, 2004 LaDainian Tomlinson, 2001 Lance Alworth, 1965 Natrone Means, 1994 Lionel James, 1985  PASSING YARDS  Dan Fouts, 1981 Dan Fouts, 1980 Dan Fouts, 1979 Dan Fouts, 1984 Dan Fouts, 1985 Drew Brees, 2005 John Hadl, 1968 Doug Flutie, 2001	2,370 2,323 2,172 1,949 1,832 1,776 1,603 1,590 1,585 1,543 4,802 4,715 4,082 3,740 3,638 3,576 3,473 3,464	PASSES INTERCEPTED  1. John Hadl, 1968 2. John Hadl, 1972 3. John Hadl, 1971 Jack Kemp, 1960 5. Dan Fouts, 1980 Dan Fouts, 1980 Dan Fouts, 1986 John Hadl, 1962 8. Dan Fouts, 1986 John Hadl, 1967 Jack Kemp, 1961  RECEIVING YARDS 1. Lance Alworth, 1965 2. Lance Alworth, 1966 3. John Jefferson, 1980 4. Lance Alworth, 1968 5. Kellen Winslow, 1980 6. Anthony Miller, 1989 7. Lance Alworth, 1964 8. Tony Martin, 1995 9. Lance Alworth, 1995	282 277 32 26 25 25 24 24 22 22 22 22 1,602 1,312 1,290 1,252 1,252 1,224 1,205
1. 2. 3. 4. 5. 6. 7. 8. 9. 10. 1. 2. 3. 4. 5. 6. 7. 8. 9. 9. 9.	TOTAL YARDS FROM SCRIM LaDainian Tomlinson, 2003 LaDainian Tomlinson, 2006 LaDainian Tomlinson, 2002 LaDainian Tomlinson, 2007 LaDainian Tomlinson, 2005 LaDainian Tomlinson, 2004 LaDainian Tomlinson, 2001 Lance Alworth, 1965 Natrone Means, 1994 Lionel James, 1985  PASSING YARDS  Dan Fouts, 1981 Dan Fouts, 1980 Dan Fouts, 1984 Dan Fouts, 1985 Drew Brees, 2005 John Hadl, 1968 Doug Flutie, 2001 Philip Rivers, 2006	2,370 2,323 2,172 1,949 1,832 1,776 1,603 1,590 1,585 1,543 4,802 4,715 4,082 3,740 3,638 3,576 3,473 3,464 3,388	PASSES INTERCEPTED  1. John Hadl, 1968 2. John Hadl, 1972 3. John Hadl, 1971 Jack Kemp, 1960 5. Dan Fouts, 1980 Dan Fouts, 1980 Dan Fouts, 1986 John Hadl, 1962 8. Dan Fouts, 1986 John Hadl, 1967 Jack Kemp, 1961  RECEIVING YARDS  1. Lance Alworth, 1965 2. Lance Alworth, 1966 3. John Jefferson, 1980 4. Lance Alworth, 1968 5. Kellen Winslow, 1980 6. Anthony Miller, 1989 7. Lance Alworth, 1964 8. Tony Martin, 1995	282 277 32 26 25 25 24 24 24 22 22 22 1,383 1,340 1,312 1,290 1,252 1,235

				REC	ORDS 🥢
	RECEIVING TOUCHDOWNS	1		Woodrow Lowe, 1979	2
1.	Tony Martin, 1996	14		Kenny Graham, 1969	2
Δ.	Lance Alworth, 1965	14		Joe Beauchamp, 1968	2
3	Antonio Gates, 2004	13		Bob Laraba, 1961	2
٥.	John Jefferson, 1980	13		Charlie McNeil, 1961	2
	John Jefferson, 1978		0.	Shaun Phillips	1
	Lance Alworth, 1966	13		(55) others with 1 each	
	Lance Alworth, 1964	13			
8.	Gary Garrison, 1970	12		TOUCHDOWNS SCORED	
9.	Lance Alworth, 1963			LaDainian Tomlinson, 2006	31
10.	Antonio Gates, 2005			LaDainian Tomlinson, 2005	20
	(7) others with 10 each			Chuck Muncie, 1981	19
	RECEPTIONS	'	4.	LaDainian Tomlinson, 2007 LaDainian Tomlinson, 2004	18 18
1		100	6	LaDainian Tomlinson, 2003	17
	LaDainian Tomlinson, 2003 Tony Martin, 1995			LaDainian Tomlinson, 2002	15
	Antonio Gates, 2005	89		Lance Alworth, 1964	15
٥.	Kellen Winslow, 1980		9.	Tony Martin, 1996	14
5	Kellen Winslow, 1983	88		Lance Alworth, 1965	14
٥.	Kellen Winslow, 1981	88			
7.	Lionel James, 1985	86		POINTS SCORED	
8.	Tony Martin, 1996	85	1.	LaDainian Tomlinson, 2006	186
	Anthony Miller, 1993			Nate Kaeding, 2006	136
10.	John Jefferson, 1980			John Carney, 1994	135
	OUADTEDDACK CACKE / : 1003			John Carney, 1993	124
	QUARTERBACK SACKS (since 1982)			LaDainian Tomlinson, 2005 Nate Kaeding, 2007	120 118
1.	Shawne Merriman, 2006	±/	U.	John Carney, 1996	118
2	Leslie O'Neal, 1992 Lee Williams, 1986	17 15		Rolf Benirschke. 1980	118
	Lee Williams, 1989		9.	John Carney, 1999	115
	Leslie O'Neal, 1990			Nate Kaeding, 2004	114
	Marcellus Wiley, 2001	13		Chuck Muncie, 1981	114
	Shawne Merriman, 2007	12.5			
	Leslie O'Neal, 1995	12.5		FIELD GOALS	
	Leslie O'Neal, 1994			John Carney, 1994	34
	Leslie O'Neal, 1989		2.	John Carney, 1999	31
	Leslie O'Neal, 1986	12.5	/.	John Carney, 1993	31 29
	INTERCEPTIONS			John Carney, 1996 Nate Kaeding, 2006	29
1	Antonio Cromartie, 2007	10	٥.	John Carney, 1998	26
	Charlie McNeil, 1961	9		John Carney, 1992	26
	Ryan McNeil, 2001		8.	Nate Kaeding, 2007	24
٥.	Dick Harris, 1963	8		Rolf Benirschke, 1980	24
	Claude Gibson, 1962		0.	Dennis Partee, 1968	22
	Bob Zeman, 1961	8		5151 D 6041 45554DT6	
7.	Darren Carrington, 1993	7		FIELD GOAL ATTEMPTS	
	Gill Byrd, 1990			John Carney, 1993	40
	Gill Byrd, 1989			John Carney, 1994	38 36
	Gill Byrd, 1988 (6) others with 7 each	7	٥.	John Carney, 1999 John Carney, 1996	36
	(o) others with 7 each			Rolf Benirschke, 1980	36
	INTERCEPTION RETURN YARDS	(	6.	Wade Richey, 2001	32
1	Charlie McNeil, 1961	349		John Carney, 1992	32
	Stanley Richard, 1994	224		Dennis Partee, 1968	32
	Vencie Glenn, 1987	166	9.	Dick Van Raaphorst, 1966	31
	Gill Byrd, 1984	157		Herb Travenio, 1965	31
	Jeff Dale, 1986	153		KICKOFF RETURN YARDS	
	Darren Carrington, 1992	152	1		
	Bob Laraba, 1961		1.	Ronney Jenkins, 2001	1,541
	Woodrow Lowe, 1979 Antonio Cromartie, 2007		2.	Ronney Jenkins, 2000 Darren Sproles, 2005	1,531 1,528
	Dick Harris, 1961			Andre Coleman, 1995	1,411
±U.	DICK Hallis, 1901			Andre Coleman, 1994	1,293
	INTERCEPTION RETURN TOUCHDOWN	I		Tim Dwight, 2004	1,222
1.	Dick Harris, 1961			Andre Coleman, 1996	1,210
	Clinton Hart, 2005		8.	Leon Johnson, 2003	1,151
	Stanley Richard, 1994	2			
	Gill Byrd, 1984	2		Conti	nued next page
				Contin	



# Single-Season Top Ten, continued

ти		
(ICK	OFF RETURN YARDS, cont.	
9.	Darren Sproles, 2007	1,008
10.	Lionel James, 1984	959
	KICKOFF RETURN TOUCHDOWN	IS
1.	Ronney Jenkins, 2001	2
	Andre Coleman, 1995	2 2 2
	Andre Coleman, 1994	2
4.	Darren Sproles, 2007	1
	Tim Dwight, 2004	1
	Ronney Jenkins, 2000	1
	Rodney Harrison, 1997	1
	Nate Lewis, 1991	1
	Anthony Miller, 1989	1
	Jamie Holland, 1988	1
	(3) others with 1 each	
	KICKOFF RETURNS	
1.	Ronney Jenkins, 2000	67
2.	Darren Sproles, 2005	63
3.	Andre Coleman, 1995	62
4.	Ronney Jenkins, 2001	58
5.	Andre Coleman, 1996	55
6.	Tim Dwight, 2004	50
	Leon Johnson, 2003	50
8.	Andre Coleman, 1994	49
9.	Lionel James, 1984	43
10.	Ronney Jenkins, 2002	40
	James Brooks, 1981	40
	PUNT RETURN YARDS	
	Darrien Gordon, 1996	537
2.	Eric Metcalf, 1997	489
3.	Darrien Gordon, 1994	475

5. 6. 8. 9.	Leslie "Speedy" Duncan, 1965 Mike Fuller, 1979 Mike Fuller, 1978 Mike Fuller, 1976 Leslie "Speedy" Duncan, 1967 Mike Fuller, 1975 Lionel James, 1987	464 448 436 436 434 410 400
	PUNT RETURN TOUCHDOWNS  Eric Metcalf, 1997 Darrien Gordon, 1994 Ron Smith, 1973 Leslie "Speedy" Duncan, 1965 Darren Sproles, 2007 Tim Dwight, 2001 Darrien Gordon, 1996 Andre Coleman, 1995 Nate Lewis, 1990 Kitrick Taylor, 1990 (7) others with 1 each	3 2 2 2 1 1 1 1 1
2. 3. 4. 5.	PUNT RETURNS Mike Fuller, 1979 Eric Metcalf, 1997 Mike Fuller, 1978 Eric Parker, 2006 Darrien Gordon, 1996 Darrien Gordon, 1994 Mike Fuller, 1975 Leslie "Speedy" Duncan, 1967 Mike Fuller, 1976 Latario Rachal, 1998 Lionel James. 1987	46 45 39 37 36 36 36 36 33 32

Lionel James, 1987



LaDainian Tomlinson owns virtually every team rushing and scoring record, 22 in all. In 2007, he rushed for 1,474 yards to claim his second-consecutive NFL rushing title. Tomlinson owns seven of the Top-10 rushing seasons in team history. Photo: Mike Nowak



# BIG DAYS

\*AFC Championship \*\*AFC Playoff #Super Bowl @AFL Championship Game

# 300 YARDS PASSING (118 total, 112 regular season, 6 postseason)

- 444 Dan Fouts at San Francisco, Dec. 11, 1982 (33 of 48, 5 TD)
- Dan Fouts vs. N.Y. Giants, Oct. 19, 1980 (26 of 41, 3 TD) 440 — Dan Fouts vs. Seattle, Sept. 15, 1985 (29 of 43, 4 TD)
- 436 Dan Fouts vs. L.A. Raiders, Nov. 10, 1985 (26 of 41, 4 TD)
- 435 Dan Fouts vs. Cincinnati, Dec. 20, 1982 (25 of 40, 1 TD)
- 433 Dan Fouts at Miami, Jan. 2, 1982 (33 of 53, 3 TD), OT \*\* 410 - Dan Fouts vs. L.A. Raiders, Oct. 21, 1984 (24 of 45, 3 TD)
- 404 Jim Harbaugh at Minnesota, Nov. 28, 1999 (22 of 39, 1 TD)
- 389 Jim McMahon vs. Houston, Sept. 17, 1989 (27 of 45, 2 TD)
- 388 Dan Fouts at Oakland, Oct. 12, 1980 (23 of 39, 1 TD)
- 387 Dan Fouts vs. Oakland, Sept. 14, 1980 (29 of 44, 3 TD), OT
- 380 Dan Fouts vs. Miami, Nov. 18, 1984 (37 of 56, 4 TD), OT
- 378 Drew Brees at Kansas City, Nov. 28, 2004 (28 of 37, 2 TD)
- 377 Doug Flutie vs. Seattle, Dec. 30, 2001 (34 of 53, 1 TD)
- 376 Dan Fouts at Green Bay, Oct. 7, 1984 (31 of 50, 3 TD) 372 — Dan Fouts vs. Pittsburgh, Dec. 8, 1985 (21 of 33, 3 TD)
- 371 Dan Fouts at Dallas, Oct. 26, 1980 (21 of 44, 3 TD)
- 369 Dan Fouts at Houston, Dec. 17, 1978 (21 of 40, 4 TD) Tobin Rote at N.Y. Jets, Nov. 2, 1963 (21 of 29, 3 TD)
- 363 Drew Brees vs. Green Bay, Dec. 14, 2003 (28 of 48, 2 TD) Dan Fouts vs. Denver, Nov. 9, 1980 (29 of 45, 1 TD)
- 362 Mark Herrmann at Kansas City, Dec. 22, 1985 (37 of 58, 3 TD)
- 359 John Hadl vs. Oakland, Dec. 15, 1968 (21 of 52, 1 TD)
- 358 Stan Humphries vs. Baltimore, Sept. 28, 1997 (17 of 26, 3 TD) John Hadl vs. N.Y. Jets, Oct. 31, 1971 (19 of 27, 4 TD)
- 357 Dan Fouts at New England, Oct. 16, 1983 (25 of 37, 1 TD) Dan Fouts at L.A. Raiders, Nov. 22, 1982 (25 of 42, 1 TD) Jack Kemp vs. Dallas Texans, Nov. 19, 1961 (15 of 27, 2 TD)
- 355 Stan Humphries vs. Denver, Oct. 18, 1992 (20 of 27, 2 TD)
- 354 Dan Fouts vs. N.Y. Jets, Sept. 4, 1983 (20 of 36, 2 TD)
- 353 Doug Flutie at Dallas, Sept. 23, 2001 (23 of 38, 2 TD)
- 352 Dan Fouts vs. Denver, Oct. 12, 1986 (26 of 40, 1 TD) Dan Fouts vs. Cincinnati, Nov. 8, 1981 (20 of 40, 2 TD)
- 351 Dan Fouts vs. Cleveland, Sept. 25, 1983 (24 of 38, 3 TD) Dan Fouts at Tampa Bay, Dec. 13, 1981 (33 of 49, 1 TD)
- 350 Billy Joe Tolliver at Washington, Dec. 10, 1989 (24 of 39, 2 TD) Dan Fouts vs. Kansas City, Nov. 25, 1979 (27 of 43, 3 TD)
- 348 Jim Harbaugh at St. Louis, Oct. 1, 2000 (27 of 40, 2 TD)
- 345 John Hadl at Denver, Oct. 22, 1967 (15 of 34, 3 TD)
- 344 Mark Herrmann at Seattle, Oct. 6, 1985 (26 of 35, 3 TD) Dan Fouts at Cincinnati, Sept. 22, 1985 (25 of 43, 4 TD)
- 343 Dan Fouts at Houston, Nov. 24, 1985 (24 of 36, 2 TD) Dan Fouts vs. Buffalo, Dec. 1981 (28 of 42, 2 TD)
- 342 Dan Fouts vs. Philadelphia, Nov. 30, 1980 (20 of 28, 2 TD)
- 341 John Hadl at Houston, Dec. 4, 1966 (20 of 35, 4 TD)
- 340 Ed Luther vs. Dallas, Nov. 13, 1983 (26 of 43, 1 TD)
- 339 Drew Brees vs. Buffalo, Nov. 20, 2005 (28 of 33, 4 TD)
- Dan Fouts vs. Seattle, Dec. 13, 1980 (28 of 42, 1 TD)
- 338 Philip Rivers at Cincinnati, Nov. 12, 2006 (24 of 36, 3TD) Ed Luther at St. Louis, Nov. 20, 1983 (24 of 50, 1 TD) Dan Fouts at Seattle, Sept. 18, 1983 (21 of 41, 4 TD) Dan Fouts vs. Atlanta, Dec. 2, 1979 (28 of 38, 1 TD)
- 337 Stan Humphries vs. San Francisco, Dec. 11, 1994 (25 of 43, 1 TD) Dan Fouts vs. Denver, Nov. 28, 1982 (27 of 40, 3 TD) Jack Kemp at Houston, Sept. 18, 1960 (27 of 44, 4 TD)
- 336 Drew Brees vs. San Francisco, Nov. 17, 2002 (29 of 50, 2TD) Dan Fouts vs. Houston, Sept. 16, 1984 (26 of 37) Dan Fouts vs. Oakland, Jan. 11, 1981 (22 of 45, 2 TD) \*
- 334 Philip Rivers at San Francisco, Oct. 15, 2006 (29 of 39, 2TD) Dan Fouts vs. Pittsburgh, Dec. 13, 1987 (29 of 52, 1 TD)



# 300 YARDS PASSING, cont.

- 333 Ed Luther vs. Kansas City, Dec. 16, 1984 (24 of 44, 1 TD) Dan Fouts at Pittsburgh, Jan. 9, 1983 (27 of 42, 3 TD) \*\* Dan Fouts vs. Houston, Dec. 29, 1979 (25 of 47) \*\* Dan Fouts vs. Cleveland, Nov. 3, 1974 (12 of 21, 4 TD)
- 332 Drew Brees vs. Seattle, Dec. 29, 2002 (27 of 49, 3TD) Dan Fouts at Seattle, Sept. 9, 1984 (23 of 40, 2 TD) John Hadl vs. Denver, Dec. 12, 1971 (21 of 36, 4 TD)
- 331 Dan Fouts vs. Seattle, Oct. 9, 1983 (28 of 36, 1 TD) John Hadl at N.Y. Jets, Oct. 8, 1966 (22 of 41, 1 TD)
- 330 Dan Fouts at Cleveland, Sept. 7, 1981 (19 of 25, 3 TD)
- 329 Dan Fouts vs. New England, Nov. 9, 1975 (25 of 42, 1 TD)
- Dan Fouts at L.A., Oct. 21, 1979 (17 of 32, 2 TD)
   John Hadl at N.Y. Jets, Oct. 5, 1968 (17 of 37, 3 TD)
- 325 Jim Harbaugh vs. Oakland, Dec. 26, 1999 (23 of 36, 2 TD) John Hadl at Denver, Dec. 1, 1968 (21 of 35, 5 TD) John Hadl vs. Cincinnati, Sept. 6, 1968 (20 of 37, 2 TD)
- 324 Drew Brees vs. Kansas City, Oct. 30, 2005 (25 of 43, 3 TD)
- 322 Dan Fouts vs. Denver, Nov. 29, 1987 (23 of 40)
- 321 John Friesz vs. Cleveland, Oct. 20, 1991 (33 of 54, 1 TD) John Hadl at Oakland, Nov. 21, 1971 (20 of 36, 2 TD) John Hadl vs. Denver, Oct. 20, 1968 (9 of 18, 4 TD)
- 320 Mark Herrmann vs. Kansas City, Oct. 13, 1985 (26 of 36, 2 TD)
- 319 Drew Brees vs. N.Y. Jets, Jan. 8, 2005 (31 of 42, 2TD) \*\*
- Drew Brees vs. Kansas City, Oct. 13, 2002 (28 of 41, 2TD) 318 Dan Fouts vs. Seattle, Oct. 14, 1979 (28 of 35, 3 TD)
- John Hadl at Oakland, Oct. 29, 1967 (19 of 39, 1 TD) 316 — Dan Fouts vs. Detroit, Sept. 13, 1981 (18 of 25, 1 TD)
- 315 Stan Humphries at Kansas City, Oct. 9, 1995 (24 of 34, 1 TD) Dan Fouts vs. Cleveland, Nov. 1, 1987 (25 of 42, 2 TD) Dan Fouts at L.A. Raiders, Oct. 28, 1985 (23 of 50, 2 TD) John Hadl vs. Oakland, Dec. 3, 1967 (18 of 40, 2 TD) Jack Kemp at Boston, Oct. 7, 1961 (12 of 24, 3 TD)
- 314 Ed Luther vs. Washington, Oct. 31, 1983 (19 of 36, 2 TD)

  Dan Fouts vs. Buffalo, Jan. 3, 1981 (22 of 37, 2 TD) \*\*

  John Hadl at Buffalo, Oct. 10, 1965 (18 of 29, 3 TD)
- 313 Dan Fouts vs. Miami, Oct. 15, 1978 (22 of 30, 1 TD) 312 — John Hadl vs. Buffalo, Nov. 25, 1965 (18 of 37)
- 311 Ryan Leaf at Denver, Nov. 19, 2000 (13 of 27, 3 TD) Stan Humphries vs. Detroit, Nov. 11, 1996 (24 of 32, 3 TD)
- 310 Dan Fouts vs. Minnesota, Oct. 11, 1981 (20 of 38, 2 TD)
- 309 Philip Rivers at Jacksonville, Nov. 18, 2007 (22 of 40, 1 TD)
- Doug Flutie vs. Arizona, Nov. 25, 2001 (33 of 44, 2 TD)
   Billy Joe Tolliver at Denver, Dec. 16, 1990 (26 of 51, 1TD)
   Dan Fouts vs. Pittsburgh, Dec. 22, 1980 (21 of 37)
- 307 Doug Flutie at Philadelphia, Dec. 9, 2001 (20 of 44, 2 TD) John Hadl vs. Kansas City, Oct. 15, 1967 (17 of 32, 2 TD) Jack Kemp vs. Oakland, Nov. 27, 1960 (13 of 24, 2 TD)
- 306 Philip Rivers at Green Bay, Sept. 23, 2007 (27 of 36, 3 TD)
   John Friesz at. L.A. Rams, Oct. 13, 1991 (21 of 33, 2 TD)
- 305 Stan Humphries at Oakland, Sept. 3, 1995 (23 of 47, 1 TD)
   Billy Joe Tolliver vs. Denver, Dec. 24, 1989 (22 of 48)
   Dan Fouts at Denver, Oct. 7, 1979 (27 of 45)
- 304 Craig Whelihan vs. Denver, Nov. 29, 1998 (30 of 53, 1 TD)
- Dan Fouts vs. L.A. Raiders, Jan. 2, 1983 (18 of 38, 1 TD)
   Dan Fouts at Oakland, Oct. 25, 1979 (21 of 37, 2 TD)
- 302 Dan Fouts vs. Denver, Nov. 3, 1985 (23 of 34, 2 TD) Dan Fouts vs. Seattle, Oct. 4, 1981 (30 of 40, 3 TD) Jack Kemp at N.Y. Titans, Oct. 15, 1961 (15 of 38)

# **300-YARD PASSING GAMES BY PLAYER**

Dan Fouts (56 total, 51 regular season, 5 postseason), John Hadl (16), Drew Brees (8 total, 7 regular season, 1 postseason), Stan Humphries (6), Jack Kemp (5), Doug Flutie (4), Ed Luther (4), Philip Rivers (4), Jim Harbaugh (3), Mark Hermann (3), Billy Joe Tolliver (3), John Friesz (2), Ryan Leaf (1), Jim McMahon (1), Tobin Rote (1), Craiq Whelihan (1).



# 300-YARD PASSING GAMES BY SEASON

		300-YARD PASSING	GAMES I	3Y S	EASON
1960	_	Jack Kemp (2)	1985	_	Mark Hermann (3)
1961	_	Jack Kemp (3)	1986	_	Dan Fouts (1)
1963	_	Tobin Rote (1)	1987	_	Dan Fouts (3)
1965	_	John Hadl (2)	1989	_	Billy Joe Tolliver (2)
1966	_	John Hadl (2)			Jim McMahon (1)
1967	_	John Hadl (4)	1990	_	Billy Joe Tolliver (1)
1968	_	John Hadl (5)	1991	_	John Friesz (2)
1971	_	John Hadl (3)	1992	_	Stan Humphries (1)
1974	_	Dan Fouts (1)	1994	_	Stan Humphries (1)
1975	_	Dan Fouts (1)	1995	_	Stan Humphries (2)
1978	_	Dan Fouts (2)	1996	_	Stan Humphries (1)
1979	_	Dan Fouts (6 regular season)	1997	_	Stan Humphries (1)
		Dan Fouts (1 postseason)	1998	_	Craig Whelihan (1)
1980	_	Dan Fouts (8 regular season)	1999	_	Jim Harbaugh (2)
		Dan Fouts (2 postseason)	2000	_	Jim Harbaugh (1)
1981	_	Dan Fouts (7 regular season)			Ryan Leaf (1)
		Dan Fouts (1 postseason)	2001	_	Doug Flutie (4)
1982	_	Dan Fouts (5 regular season)	2002	_	Drew Brees (3)
		Dan Fouts (1 postseason)	2003	_	Drew Brees (1)
1983	_	Dan Fouts (5)	2004	_	Drew Brees (1 regular season)
		Ed Luther (3)			Drew Brees (1 postseason)
1984	_	Dan Fouts (5)	2005	_	Drew Brees (2)
		Ed Luther (1)	2006	_	Philip Rivers (2)
1985	_	Dan Fouts (7)	2007	_	Philip Rivers (2)

# 100 YARDS RUSHING (170 total, 163 regular season, 7 postseason)

- 243 LaDainian Tomlinson vs. Oakland, Dec. 28, 2003 (31 att., 2 TD)
- 220 LaDainian Tomlinson vs. Denver, Dec. 1, 2002 (37 att., 3 TD)
- 217 LaDainian Tomlinson vs. New England, Sept. 29, 2002 (27 att., 2TD) Gary Anderson vs. Kansas City, Dec. 18, 1988 (34 att., 1 TD)
- 206 Keith Lincoln vs. Boston, Jan. 5, 1964 (13 att., 1 TD) @
- 200 LaDainian Tomlinson at Cleveland, Oct. 19, 2003 (26 att., 1 TD)
- 199 LaDainian Tomlinson vs. Kansas City, Dec. 17, 2006 (25 att., 2 TD)
- 198 LaDainian Tomlinson vs. Oakland, Oct. 14, 2007 (24 att., 4 TD)
- 192 LaDainian Tomlinson vs. N.Y. Giants, Sept. 25, 2005 (21 att., 3 TD)
- 189 Brad Hubbert vs. N.Y. Jets, Dec. 24, 1967 (15 att., 2 TD)
- 187 LaDainian Tomlinson at Oakland, Sept. 28, 2003 (28 att., 1 TD)
- 184 LaDainian Tomlinson at Washington, Nov. 27, 2005 (25 att., 3 TD)
- 183 LaDainian Tomlinson vs. St. Louis, Oct. 29, 2006 (25 att., 2 TD) Jermaine Fazande at Denver, Jan. 2, 2000 (30 att., 1 TD) Paul Lowe vs. Denver, Dec. 22, 1963 (17 att., 2 TD)
- 181 Gary Brown at Oakland, Oct. 5, 1997 (36 att., 1 TD)
- 178 LaDainian Tomlinson at Buffalo, Dec. 3, 2006 (28 att., 2 TD)
- 177 LaDainian Tomlinson at Kansas City, Dec. 2, 2007 (23 att., 2 TD)
- 176 Marion Butts vs. Kansas City, Dec. 17, 1989 (39 att.)
- 172 LaDainian Tomlinson vs. Cleveland, Nov. 5, 2006 (18 att., 3 TD)
- 170 Gary Anderson vs. Pittsburgh, Dec. 11, 1988 (26 att.)
- 169 Gary Brown vs. Indianapolis, Oct. 26, 1997 (28 att., 1 TD)
- 166 Keith Lincoln at Oakland, Sept. 30, 1962 (12 att., 1 TD)
- 165 Natrone Means at Kansas City, Sept. 20, 1998 (22 att., 1 TD) Paul Lowe at Houston, Jan. 1, 1961 (21 att., 1 TD) @
- 164 LaDainian Tomlinson at Oakland, Nov. 21, 2004 (37 att., 1 TD)
- 162 LaDainian Tomlinson vs. Minnesota, Nov. 9, 2003 (16 att., 2 TD)
- 161 Chuck Muncie at Cleveland, Sept. 7, 1981 (24 att., 1 TD) Paul Lowe vs. N.Y. Jets, Oct. 13, 1963 (16 att., 1 TD)
- 159 Marion Butts vs. N.Y. Jets, Dec. 2, 1990 (26 att., 2 TD)
- 157 Clarence Williams vs. Buffalo, Sept. 16, 1979 (18 att., 4 TD) Don Woods vs. Miami, Sept. 29, 1974 (18 att., 2 TD) Paul Lowe vs. Houston, Oct. 3, 1965 (20 att.)
- 155 Earnest Jackson at L.A. Raiders, Sept. 24, 1984 (29 att., 1 TD)
- 154 Don Woods vs. Kansas City, Oct. 27, 1974 (22 att., 1 TD)
- 153 LaDainian Tomlinson at Oakland, Oct. 20, 2002 (39 att., 1 TD)
- 151 Chuck Muncie at Seattle, Nov. 16, 1981 (20 att., 2 TD) Dick Post vs. Miami, Nov. 3, 1968 (21 att.)



#### 100 YARDS RUSHING, cont.

- 150 Rod Bernstine at Indianapolis, Oct. 18, 1992 (23 att., 2 TD)
- 149 Paul Lowe vs. Oakland, Nov. 27, 1960 (26 att., 1 TD)
- 147 Michael Turner at Denver, Oct. 7, 2007 (10 att., 1 TD) LaDainian Tomlinson vs. Tennessee, Oct. 3, 2004 (17 att., 1 TD) Dick Post at Cincinnati, Sept. 21, 1969 (15 att.)
- 146 LaDainian Tomlinson at Tennessee, Dec. 9, 2007 (26 att., 1 TD)
- 145 LaDainian Tomlinson at Kansas City, Dec. 23, 2001 (27 att.) Gary Anderson at Atlanta, Nov. 13, 1988 (24 att.) Mike Garrett vs. Oakland, Dec. 3, 1972 (28 att.)
- 144 Lydell Mitchell vs. Kansas City, Nov. 12, 1978 (29 att.), OT
- 142 Don Woods at N.Y. Jets, Dec. 1, 1974 (25 att., 1 TD)
- 140 LaDainian Tomlinson at Oakland, Oct. 16, 2005 (31 att., 1 TD) Dick Post vs. Cincinnati, Sept. 6, 1968 (16 att., 1 TD)
- 139 Natrone Means vs. Miami, Jan. 8, 1995 (24 att., 1 TD)\*\*
- 138 Michael Turner vs. Tennessee, Sept. 17, 2006 (13 att.)
- 137 Paul Lowe at Boston, Oct. 28, 1960 (8 att., 2 TD)
- 134 LaDainian Tomlinson at New England, Oct. 2, 2005 (25 att., 2 TD)
- 133 Don Woods vs. Philadelphia, Oct. 6, 1974 (21 att.)
- 132 LaDainian Tomlinson vs. Kansas City, Sept. 30, 2007 (20 att., 1 TD) Mike Garrett at Baltimore, Oct. 8, 1972 (27 att., 2 TD)
- 131 LaDainian Tomlinson at Oakland, Sept. 11, 2006 (31 att., 1 TD) LaDainian Tomlinson vs. Tampa Bay, Dec. 12, 2004 (25 att., 1 TD) LaDainian Tomlinson at Kansas City, Dec. 22, 2002 (24 att.) Gary Anderson at Kansas City, Sept. 25, 1988 (23 att., 1 TD)
- 130 Natrone Means at Indianapolis, Oct. 4, 1998 (31 att., 1 TD) Mike Garrett at Cleveland, Oct. 28, 1973 (19 att.) Keith Lincoln vs. Oakland, Oct. 27, 1963 (15 att.)
- 129 Chuck Muncie vs. L.A. Raiders, Jan. 2, 1983 (26 att., 2 TD)
- 128 Marion Butts vs. Seattle, Nov. 25, 1990 (28 att.) Dick Post vs. Denver, Nov. 23, 1969 (17 att., 3 TD) Paul Lowe at Buffalo, Sept. 30, 1961 (22 att., 1 TD)
- 127 Terrell Fletcher at Arizona, Dec. 27, 1998 (23 att.) Aaron Hayden vs. Cleveland, Dec. 3, 1995 (32 att., 2 TD) Lionel James at Cincinnati, Sept. 22, 1985 (12 att., 1 TD) Keith Lincoln at Kansas City, Oct. 20, 1963 (10 att., 1 TD)
- 126 Chuck Muncie at Pittsburgh, Jan. 9, 1983 (25 att.) \*\*
   Chuck Muncie vs. Baltimore, Dec. 26, 1982 (16 att.)
   Paul Lowe vs. N.Y. Jets, Dec. 11, 1966 (14 att., 2 TD)
- Natrone Means vs. Kansas City, Oct. 9, 1994 (19 att., 1 TD)
   Paul Lowe vs. Oakland, Nov. 13, 1966 (10 att.)
- Earnest Jackson vs. Miami, Nov. 18, 1984 (28 att., 1 TD) OT Rickey Young at Kansas City, Dec. 7, 1975 (25 att., 2 TD)
- 123 LaDainian Tomlinson vs. New England, Jan. 14, 2007 (23 att., 2 TD) LaDainian Tomlinson at Seattle, Dec. 24, 2006 (22 att.) Dick Post vs. Cincinnati, Oct. 4, 1969 (19 att.)
- Darren Sproles vs. Detroit, Dec. 16, 2007 (25 att., 2 TD)
   Terrell Fletcher at Washington, Dec. 6, 1998 (34 att.)
   Natrone Means at Philadelphia, Sept. 17, 1995 (23 att.)
   Paul Lowe vs. Denver, Sept. 11, 1965 (18 att., 1 TD)
- LaDainian Tomlinson at Houston, Sept. 12, 2004 (26 att., 1 TD)
   Marion Butts at N.Y. Jets, Oct. 14, 1990 (26 att., 2 TD)
   Dick Post vs. Denver, Oct. 20, 1968 (11 att., 1 TD)
   Dick Post at Buffalo, Oct. 1, 1967 (20 att., 1 TD)
- 120 LaDainian Tomlinson at St. Louis, Nov. 10, 2002 (24 att., 1 TD) Natrone Means at New Orleans, Oct. 16, 1994 (26 att., 3 TD) Marion Butts vs. Indianapolis, Nov. 1, 1992 (27 att., 1 TD) Gary Anderson vs. Seattle, Sept. 18, 1988 (19 att., 1 TD) Chuck Muncie at Miami, Jan. 2, 1982 (24 att., 1 TD) OT \*\*
- 119 Marion Butts vs. Kansas City, Jan. 2, 1993 (15 att., 1 TD) \*\* Chuck Muncie vs. Buffalo, Dec. 6, 1981 (22 att., 1 TD)
- Natrone Means vs. Miami, Dec. 27, 1993 (18 att., 3 TD)
   Don Woods vs. Oakland, Oct, 13, 1974 (17 att., 1 TD)
- 117 Don Woods at Oakland, Nov. 17, 1974 (27 att., 1 TD)
- 116 LaDainian Tomlinson vs. Detroit, Dec, 16, 2007 (15 att., 2 TD) Gary Anderson vs. Denver, Nov. 3, 1985 (22 att., 1 TD) Dick Post vs. Kansas City, Oct. 15, 1967 (15 att., 1 TD)



- Natrone Means vs. Denver, Sept. 24, 1995 (27 att., 2 TD)
   Natrone Means vs. Seattle, Sept. 10, 1995 (26 att.)
   Chuck Muncie vs. Pittsburgh, Dec. 22, 1980 (26 att., 1 TD)
   Chuck Muncie vs. Denver, Nov. 9, 1980 (23 att.)
- 114 LaDainian Tomlinson at Cincinnati, Sept. 8, 2002 (21 att., 1 TD) Rod Bernstine vs. Denver, Dec. 30, 1990 (27 att.) Marion Butts vs. Denver, Nov. 11, 1990 (16 att.)
- 113 Michael Turner at Indianapolis, Dec. 18, 2005 (8 att., 1 TD) LaDainian Tomlinson vs. Denver, Dec. 5, 2004 (30 att., 2 TD) LaDainian Tomlinson vs. Washington, Sept. 9, 2001 (36 att., 2 TD) Dick Post at Oakland, Nov. 16, 1969 (20 att.)
- 112 Natrone Means vs. Philadelphia, Oct. 18, 1998 (21 att., 1 TD) Rod Bernstine vs. Kansas City, Sept. 29, 1991 (26 att., 1 TD) John Cappelletti at Seattle, Sept. 7, 1980 (16 att) Paul Lowe at Denver, Nov. 7, 1965 (17 att.)
- 111 LaDainian Tomlinson at Cleveland, Dec. 19, 2004 (26 att., 2 TD) Rickey Young vs. N.Y. Jets, Dec. 15, 1975 (21 att., 1 TD)
- 110 LaDainian Tomlinson at Buffalo, Dec. 15, 2002 (28 att., 1 TD) Chuck Muncie at Kansas City, Sept. 12, 1983 (27 att., 1 TD) Paul Lowe at N.Y. Titans, Oct. 23, 1965 (16 att., 2 TD) Paul Lowe vs. N.Y. Titans, Nov. 5, 1961 (9 att., 1 TD)
- LaDainian Tomlinson vs. Oakland, Nov. 26, 2006 (19 att., 2 TD)
   Mike Thomas vs. Kansas City, Nov. 16, 1980 (27 att., 2 TD)
   Fred Ford vs. N.Y. Titans, Dec. 18, 1960 (7 att., 1 TD)
- 108 Dick Post at Kansas City, Nov. 19, 1967 (18 att., 1 TD) Gerry McDougall vs. Oakland, Dec. 2, 1962 (22 att., 2 TD)
- 107 LaDainian Tomlinson vs. Denver, Dec. 24, 2007 (19 att., 1 TD) LaDainian Tomlinson at N.Y. Jets, Nov. 6, 2005 (25 att., 3 TD) LaDainian Tomlinson vs. Cincinnati, Sept. 30, 2001 (21 att., 3 TD) Natrone Means vs. Cincinnati, Sept. 11, 1994 (21 att., 1 TD)
- LaDainian Tomlinson vs. Kansas Čity, Nov. 30, 2003 (19 att., 1 TD)
   Dick Post vs. Buffalo, Dec. 14, 1969 (19 att., 2 TD)
   Russ Smith at Denver, Dec. 1, 1968 (18 att., 1 TD)
   Paul Lowe at Oakland (S.F.), Oct. 22, 1961 (11 att., 2 TD)
   Paul Lowe vs. Denver, Dec. 10, 1960 (19 att., 1 TD)
- 105 LaDainian Tomlinson at Denver, Nov. 19, 2006 (20 att., 3 TD) LaDainian Tomlinson vs. Baltimore, Sept. 21, 2003 (23 att., 1 TD) Natrone Means at Minnesota, Nov. 7, 1993 (17 att., 1 TD) James Brooks vs. Cincinnati, Dec. 20, 1982 (12 att., 3 TD) Don Woods vs. LA., Oct. 12, 1975 (24 att., 1 TD) OT Don Woods vs. Denver, Dec. 15, 1974 (24 att., 1 TD)
- LaDainian Tomlinson at Cincinnati, Nov. 12, 2006 (22 att., 4 TD)
  Natrone Means vs. Seattle, Oct. 30, 1994 (26 att., 1 TD)
  Marion Butts vs. Tampa Bay, Nov. 22, 1992 (22 att.)
  Rod Bernstine vs. Miami, Dec. 25, 1991 (13 att., 3 TD)
  Mike Garrett vs. Denver, Sept. 24, 1972 (21 att., 1 TD)
  Gene Foster at Oakland, Oct. 13, 1968 (27 att., 1 TD)
  Gene Foster at Oakland, Sept. 19, 1965 (21 att.)
- 103 LaDainian Tomlinson vs. Denver, Dec. 10, 2006 (28 att., 3 TD) Jesse Chatman vs. Jacksonville, Oct. 10, 2004 (11 att., 1 TD) Rod Bernstine at Denver, Sept. 22, 1991 (18 att.) Marion Butts vs. Cincinnati. Sept. 16. 1990 (18 att.)
- 102 LaDainian Tomlinson at Cleveland, Oct. 7, 2001 (19 att., 1 TD) Natrone Means at Atlanta, Nov. 6, 1994 (25 att.) Chuck Muncie vs. Minnesota, Oct. 11, 1981 (21 att., 2 TD) Mike Garrett vs. Houston, Nov. 26, 1972 (17 att.) Keith Lincoln vs. Houston, Dec. 1, 1963 (13 att., 1 TD) Jacque MacKinnon vs. Buffalo, Nov. 11, 1962 (17 att.)
- 101 Natrone Means at Oakland, Oct. 11, 1998 (37 att.) Lydell Mitchell vs. Cincinnati, Nov. 5, 1978 (28 att.) Keith Lincoln at Buffalo, Nov. 17, 1963 (10 att., 1 TD)
- 100 Natrone Means vs. Denver, Oct. 23, 1994 (19 att.) Gary Anderson vs. Kansas City, Nov. 2, 1986 (25 att.) Cid Edwards at Houston, Sept. 15, 1974 (16 att.) Keith Lincoln at Denver, Nov. 8, 1964 (20 att., 1 TD) Paul Lowe at Dallas Texans, Sept. 10, 1961 (13 att., 1 TD)



#### 100-YARD RUSHING GAMES BY PLAYER

LaDainian Tomlinson (45 total, 44 regular season, 1 postseason), Paul Lowe (16 total, 15 regular season, 1 postseason), Natrone Means (16 total, 15 regular season, 1 postseason), Chuck Muncie (11 total, 9 regular season, 2 post-season), Dick Post (11), Marion Butts (9 total, 8 regular season, 1 postseason), Don Woods (8), Gary Anderson (7), Keith Lincoln (7 total, 6 regular season, 1 postseason), Rod Bernstine (5), Mike Garrett (5), Michael Turner (3), Gary Brown (2), Terrell Fletcher (2), Gene Foster (2), Earnest Jackson (2), Lydell Mitchell (2), Rickey Young (2), James Brooks (1), John Cappelletti (1), Jesse Chatman (1), Cid Edwards (1), Jermaine Fazande (1), Fred Ford (1), Aaron Hayden (1), Brad Hubbert (1), Lionel James (1), Jacque MacKinnon (1), Gerry McDougall (1), Russ Smith (1), Darren Sproles (1), Mike Thomas (1), Clarence Williams (1).

		100-YARD RUSHING	<b>GAMES E</b>	SY S	EASON
1960	_	Paul Lowe (3 regular season)	1983	_	Chuck Muncie (1)
		Fred Ford (1)	1984		Earnest Jackson (2)
		Paul Lowe (1 postseason)	1985	_	Gary Anderson (1)
1961	_	Paul Lowe (4)	1505		Lionel James (1)
1962	_	Keith Lincoln (1)	1986	_	
1302		Jacque MacKinnon (1)	1988	_	
1962	_		1989	_	. 1 1
1963	_	Keith Lincoln (4 regular season)	1990	_	2 1
1303		Paul Lowe (2)	1330		Rod Bernstine (1)
		Keith Lincoln (1 postseason)	1991	_	Rod Bernstine (3)
1964	_	Keith Lincoln (1)	1992	_	Marion Butts (2 regular season)
1965		Paul Lowe (4)			Rod Bernstine (1)
		Gene Foster (1)			Marion Butts (1 postseason)
		Paul Lowe (2)	1993	_	
1967		Dick Post (3)	1994	_	Natrone Means (6 regular season)
		Brad Hubbert (1)			Natrone Means (1 postseason)
1968	_	Dick Post (3)	1995	_	Natrone Means (3)
		Gene Foster (1)			Aaron Hayden (1)
		Russ Smith (1)	1997	_	Gary Brown (2)
1969	_	Dick Post (5)	1998	_	
1972	_	Mike Garrett (4)			Terrell Fletcher (2)
1973	_	Mike Garrett (1)	1999	_	Jermaine Fazande (1)
1974	_	Don Woods (7)	2001	_	LaDainian Tomlinson (4)
		Cid Edwards (1)	2002	_	LaDainian Tomlinson (7)
1975	_	Rickey Young (2)	2003	_	LaDainian Tomlinson (6)
		Don Woods (1)	2004	_	LaDainian Tomlinson (6)
1978	_	Lydell Mitchell (2)			Jesse Chatman (1)
1979	_	Clarence Williams (1)	2005	_	LaDainian Tomlinson (5)
1980	_	Chuck Muncie (2)			Michael Turner (1)
		John Cappelletti (1)	2006	_	,
		Mike Thomas (1)			LaDainian Tomlinson (1 postseason)
1981	_	Chuck Muncie (4 regular season)			Michael Turner (1)
		Chuck Muncie (1 postseason)	2007	_	LaDainian Tomlinson (6)
1982	_	Chuck Muncie (2 regular season)			Darren Sproles (1)
		James Brooks (1)			Michael Turner (1)
		Chuck Muncie (1 postseason)			

# 100 YARDS RECEIVING (294 total, 282 regular season, 12 postseason)

260	<ul><li>Wes Chandler vs. Cincinnati, Dec. 20, 1982 (10 rec., 2 TD)</li></ul>
243	<ul> <li>Wes Chandler vs. Seattle, Sept. 15, 1985 (13 rec., 1 TD)</li> </ul>
232	<ul> <li>Lance Alworth at Kansas City, Oct. 20, 1963 (9 rec., 2 TD)</li> </ul>
213	<ul><li>Lance Alworth at Oakland, Oct. 29, 1967 (10 rec., 1 TD)</li></ul>
211	<ul> <li>Lance Alworth vs. Denver, Sept. 11, 1965 (7 rec., 1 TD)</li> </ul>
210	<ul><li>Lance Alworth at Boston, Nov. 10, 1963 (13 rec., 1 TD)</li></ul>
203	<ul><li>Lance Alworth vs. Oakland, Nov. 1, 1964 (8 rec., 2 TD)</li></ul>
194	<ul><li>Wes Chandler vs. Cincinnati, Nov. 8, 1981 (10 rec., 2 TD)</li></ul>
191	<ul> <li>Charlie Joiner at Cleveland, Sept. 7, 1981 (6 rec.)</li> </ul>
188	<ul> <li>Gary Garrison vs. N.Y. Jets, Sept. 28, 1969 (10 rec., 2 TD)</li> </ul>
185	<ul><li>Lance Alworth vs. Buffalo, Nov. 26, 1964 (4 rec., 2 TD)</li></ul>
183	<ul><li>Lance Alworth vs. Houston, Sept. 21, 1968 (8 rec., 1 TD)</li></ul>
182	<ul><li>Lance Alworth at Oakland, Oct. 13, 1968 (9 rec., 1 TD)</li></ul>
181	<ul> <li>David Boston at Jacksonville, Oct. 5, 2003 (14 rec., 2 TD)</li> </ul>
	Lance Alworth at Kansas City, Nov. 14, 1965 (6 rec., 1 TD)
180	<ul><li>Lance Alworth at N.Y. Jets, Nov. 2, 1963 (5 rec., 1 TD)</li></ul>
179	<ul> <li>Bobby Duckworth vs. Chicago, Dec. 3, 1984 (3 rec., 1 TD)</li> </ul>
177	<ul><li>Lance Alworth at Boston, Oct. 23, 1966 (6 rec., 2 TD)</li></ul>
175	<ul><li>Dave Kocourek vs. Buffalo, Dec. 10, 1961 (3 rec., 1 TD)</li></ul>



- 172 Tony Martin vs. San Francisco, Dec. 11, 1994 (9 rec., 1 TD) Jacque MacKinnon vs. Denver, Oct. 20, 1968 (6 rec., 2 TD)
- 171 Kellen Winslow vs. Pittsburgh, Dec. 22, 1980 (10 rec.) Charlie Joiner vs. N.Y. Giants, Oct. 19, 1980 (10 rec., 1 TD) Lance Alworth at Denver, Dec. 1, 1968 (9 rec., 4 TD)
- 169 Lance Alworth at Kansas City, Oct. 27, 1968 (6 rec.) Lance Alworth at Kansas City, Nov. 15, 1964 (5 rec., 1 TD) Dave Kocourek vs. Dallas Texans, Nov. 19, 1961 (7 rec., 1 TD)
- 168 Tony Martin at Indianapolis, Dec. 17, 1995 (10 rec., 2 TD) Lionel James vs. L.A. Raiders, Nov. 10, 1985 (11 rec., 1 TD) Charlie Joiner at L.A., Oct. 21, 1979 (7 rec.) Lance Alworth at Buffalo, Oct. 10, 1965 (8 rec., 2 TD)
- 166 Kellen Winslow at Miami, Jan. 2, 1982 (13 rec., 1 TD) OT \*\* Charlie Joiner vs. Detroit, Sept. 13, 1981 (7 rec.)
- 165 Gary Garrison at Chicago, Oct. 18, 1970 (8 rec., 2 TD)
- 164 John Jefferson vs. Philadelphia, Nov. 30, 1980 (8 rec.)
- Tony Martin vs. Seattle, Sept. 10, 1995 (13 rec., 1 TD)
   Gary Garrison at N.Y. Jets, Oct. 5, 1968 (6 rec., 2 TD)
- 162 Anthony Miller vs. Houston, Sept. 17, 1989 (7 rec., 2 TD) Kellen Winslow vs. Kansas City, Dec. 11, 1983 (14 rec., 3 TD) Gary Garrison vs. N.Y. Jets, Oct. 31, 1971 (6 rec., 1 TD)
- 160 John Jefferson at Dallas, Oct. 26, 1980 (8 rec., 1 TD) Lance Alworth vs. Oakland, Dec. 19, 1965 (5 rec., 1 TD) Dave Kocourek at Boston, Oct. 7, 1961 (3 rec., 1 TD)
- 157 Kellen Winslow at Green Bay, Oct. 7, 1984 (15 rec.)
- 156 Curtis Conway vs. Seattle, Dec. 30, 2001 (11 rec., 1 TD) Gary Garrison at Denver, Dec. 10, 1972 (10 rec., 1 TD) Lance Alworth vs. Kansas City, Dec. 18, 1966 (8 rec., 1 TD)
- Tony Martin vs. Baltimore, Sept. 28, 1997 (4 rec., 3 TD)
   John Jefferson vs. Chicago, Dec. 4, 1978 (7 rec., 1 TD)
- 154 Wes Chandler vs. Pittsburgh, Dec. 8, 1985 (5 rec., 2 TD)
- 153 Kellen Winslow at Cincinnati, Nov. 2, 1980 (9 rec., 1 TD)
- 152 Curtis Conway vs. San Francisco, Nov. 17, 2002 (7 rec.) Tony Martin at Seattle, Sept. 18, 1994 (5 rec., 1 TD) Anthony Miller vs. Washington, Dec. 10, 1989 (8 rec., 1 TD)
- 150 Wes Chandler at Seattle, Oct. 6, 1985 (9 rec., 2 TD)
- 149 Anthony Miller at L.A. Rams, Oct. 13, 1991 (7 rec., 1 TD) John Jefferson at Houston, Dec. 17, 1978 (6 rec., 2 TD) Jerry LeVias vs. Denver, Dec. 9, 1973 (5 rec., 1 TD) Gary Garrison vs. Kansas City, Dec. 20, 1970 (5 rec.) Lance Alworth at N.Y. Jets, Oct. 8, 1966 (10 rec.)
- LaDainian Tomlinson at Detroit, Dec. 7, 2003 (9 rec., 2 TD)
   Tony Martin at Kansas City, Nov. 24, 1996 (5 rec., 2 TD)
- 147 Lance Alworth vs. Boston, Dec. 7, 1969 (6 rec., 1 TD) Lance Alworth at Houston, Dec. 4, 1966 (4 rec., 2 TD) Lance Alworth vs. N.Y. Jets, Dec. 4, 1965 (7 rec., 2 TD)
- 146 Kellen Winslow vs. Houston, Sept. 16, 1984 (10 rec.)
- 145 Antonio Gates vs. Kansas City, Oct. 30, 2005 (10 rec., 3 TD) Charlie Joiner at San Francisco, Dec. 11, 1982 (8 rec.) Lance Alworth vs. Houston, Oct. 3, 1965 (4 rec., 2 TD)
- LaDainian Tomlinson vs. Green Bay, Dec. 14, 2003 (11 rec., 2 TD)
   Jeff Graham at Denver, Nov. 19, 2000 (4 rec., 2 TD)
   Kellen Winslow at Oakland, Nov. 22, 1981 (13 rec., 5 TD)
   Dave Kocourek vs. Oakland (at San Francisco), Dec. 4, 1960 (7 rec., 1 TD)
- 143 Curtis Conway at Buffalo, Oct. 15, 2000 (7 rec., 1 TD)
- 142 Anthony Miller at Minnesota, Nov. 7, 1993 (7 rec., 1 TD) Anthony Miller vs. Seattle, Oct. 4, 1992 (9 rec., 2 TD) Harrison Davis vs. Cleveland, Nov. 3, 1974 (4 rec., 1 TD) Lance Alworth at Denver, Oct. 22, 1967 (5 rec., 1 TD) Lance Alworth vs. N.Y. Jets, Oct. 23 1965 (7 rec., 1 TD)
- 141 Jeff Graham at Minnesota, Nov. 28, 1999 (6 rec.)
- 140 Wes Chandler at Houston, Dec. 6, 1987 (10 rec.)Dave Kocourek vs. Houston, Sept. 23, 1962 (5 rec.)
- 139 David Boston vs. Cincinnati, Nov. 23, 2003 (9 rec., 2 TD)
- Tony Martin at Oakland, Sept. 22, 1996 (10 rec., 3 TD)
   Wes Chandler vs. L.A. Raiders, Jan. 2, 1983 (6 rec., 1 TD)
- 137 Anthony Miller vs. Cincinnati, Sept. 26, 1990 (9 rec.)John Jefferson vs. Seattle, Oct. 14, 1979 (9 rec., 2 TD)



# 100 YARDS RECEIVING, cont.

- Lance Alworth at N.Y. Jets, Oct. 5, 1968 (8 rec., 1 TD)
- 135 Charlie Joiner at Oakland, Oct. 12, 1980 (8 rec.)
- Wes Chandler vs. Cleveland, Sept. 25, 1983 (6 rec., 2 TD)
   Charlie Joiner vs. St. Louis, Sept. 26, 1976 (5 rec., 1 TD)
   Gene Foster vs. Miami, Oct. 2, 1966 (6 rec., 2 TD)
- Ronnie Harmon vs. Indianapolis, Dec. 31, 1995 (10 rec.) \*\*
   Pete Holohan at Seattle, Sept. 9, 1984 (6 rec.)
- 132 Antonio Gates at N.Y. Jets, Nov. 6, 2005 (8 rec.) Tony Martin vs. Cleveland, Dec. 3, 1995 (9rec., 1 TD) Kellen Winslow vs. Oakland, Sept. 14, 1980 (9 rec., 1 TD)
- 131 Lance Alworth vs. Denver, Oct. 20, 1968 (4 rec., 1 TD)
- 130 Charlie Joiner vs. Oakland, Jan. 11, 1981 (6 rec., 2 TD) \*
   John Jefferson vs. Kansas City, Nov. 12, 1978 (7 rec., 2 TD)
- 129 Stephen Alexander vs. Seattle, Dec. 29, 2002 (8 rec., 1 TD) Curtis Conway vs. Kansas City, Oct. 13, 2002 (8 rec.) Anthony Miller vs. Denver, Oct. 25, 1992 (6 rec., 1 TD) Anthony Miller vs. Philadelphia, Nov. 5, 1989 (5 rec., 2 TD)
- 128 Bryan Śtill vs. Buffalo, Sept. 6, 1998 (6 rec., 1 TD) Tony Martin at Indianapolis, Nov. 3, 1996 (6 rec., 1 TD) Gary Garrison vs. Oakland, Dec. 15, 1968 (4 rec.)
- 127 Charlie Joiner vs. Denver, Nov. 9, 1980 (9 rec.)
   Lance Alworth vs. N.Y. Jets, Dec. 11, 1966 (7 rec.)
- Kellen Winslow vs. Buffalo, Dec. 6, 1981 (6 rec., 1 TD)
   Dave Kocourek vs. Buffalo, Nov. 11, 1962 (7 rec., 1 TD)
- 125 Wes Chandler at San Francisco, Dec. 11, 1982 (7 rec., 3 TD) Lance Alworth vs. Cincinnati, Oct. 4, 1969 (8 rec.) Lance Alworth vs. Miami, Nov. 12, 1967 (4 rec., 1 TD) Jerry Robinson vs. Denver, Nov. 4, 1962 (3 rec., 1 TD)
- Anthony Miller vs. Seattle, Nov. 10, 1991 (5 rec.)
   Wes Chandler vs. Philadelphia, Dec. 15, 1985 (5 rec.)
   Wes Chandler at Pittsburgh, Jan. 9, 1983 (9 rec.) \*\*
   Charlie Joiner at Chicago, Oct. 25, 1981 (5 rec., 1 TD)
   Lance Alworth vs. Houston, Oct. 25, 1970 (2 rec., 1 TD)
   Lance Alworth vs. Buffalo, Nov. 25, 1965 (7 rec.)
   Lance Alworth at Boston, Oct. 9, 1964 (8 rec., 2 TD)
   Ralph Anderson at Boston, Sept. 21, 1960 (6 rec., 1 TD)
- 123 Antonio Gates vs. Miami, Dec. 11, 2005 (13 rec., 1 TD) Keenan McCardell vs. Dallas, Sept. 11, 2005 (9 rec., 2 TD) Antonio Gates at Houston, Sept. 12, 2004 (8 rec.) Anthony Miller at Seattle, Oct. 3, 1993 (10 rec., 1 TD) Charlie Joiner vs. Kansas City, Nov. 25, 1979 (9 rec., 1 TD) Keith Lincoln at Buffalo, Oct. 16, 1966 (5 rec., 1 TD) Keith Lincoln vs. Boston, Jan. 5, 1964 (7 rec., 1 TD) @ Dave Kocourek vs. Houston, Dec. 24, 1961 (7 rec.) @
- 122 Gary Garrison vs. Baltimore, Sept. 20, 1970 (3 rec., 2 TD) Lance Alworth vs. Buffalo, Dec. 14, 1969 (7 rec., 1 TD)
- 121 Chris Chambers vs. Tennessee, Jan. 6, 2008 (6 rec.)\*\* Tony Martin vs. Miami, Nov. 5, 1995 (7 rec., 1 TD) Charlie Joiner vs. Denver, Nov. 28, 1982 (7 rec.) Gary Garrison at Cincinnati, Sept. 29, 1968 (5 rec., 2 TD) Lance Alworth vs. Houston, Sept. 24, 1967 (10 rec., 1 TD) Don Norton at N.Y., Oct. 15, 1961 (5 rec.)
- 120 Curtis Conway vs. Buffalo, Oct. 28, 2001 (9 rec.) Shawn Jefferson at Oakland, Sept. 3, 1995 (6 rec., 1 TD) Kellen Winslow vs. Baltimore, Dec. 26, 1982 (7 rec., 3 TD) Wes Chandler at Denver, Sept. 12, 1982 (4 rec.) Don Norton vs. Dallas, Nov. 19, 1961 (6 rec.)
- Mark Seay vs. Cincinnati, Sept. 11, 1994 (8 rec., 2 TD)
  Anthony Miller at Tampa Bay, Jan. 2, 1994 (7 rec., 1 TD)
  Nate Lewis at Denver, Sept. 12, 1993 (10 rec., 1 TD)
  Eric Sievers vs. Miami, Nov. 18, 1984 (12 rec., 2 TD)
  Charlie Joiner at Indianapolis, Nov. 4, 1984 (9 rec., 1 TD)
  Kellen Winslow at L.A. Raiders, Sept. 24, 1984 (9 rec., 1 TD)
  Don Woods vs. Cleveland, Nov. 3, 1974 (3 rec. 2 TD)
  Gary Garrison at Detroit, Oct. 22, 1972 (7 rec., 2 TD)
  Gary Garrison vs. Denver, Nov. 23, 1967 (4 rec.)
  Lance Alworth vs. Miami, Oct. 2, 1966 (6 rec., 2 TD)
  Don Norton at Oakland, Dec. 8, 1963 (6 rec., 1 TD)



- Don Norton vs. Oakland, Nov. 27, 1960 (4 rec., 1 TD)
- 118 Eric Parker vs. Tampa Bay, Dec. 12, 2004 (6 rec., 1 TD) Curtis Conway at Denver, Nov. 19, 2000 (4 rec., 1 TD) Charlie Joiner vs. Kansas City, Oct. 13, 1985 (6 rec., 1 TD) Lionel James at Cincinnati, Sept. 22, 1985 (5 rec., 1 TD) Wes Chandler vs. Baltimore, Dec. 26, 1982 (4 rec., 2 TD) Wes Chandler at L.A., Nov. 22, 1982 (7 rec.)
- 117 Antonio Gates vs. Green Bay, Dec. 14, 2003 (5 rec.) Curtis Conway at New England, Oct. 14, 2001 (4 rec.) Kellen Winslow at St. Louis, Nov. 20, 1983 (5 rec., 1 TD) Gary Garrison vs. Cincinnati, Sept. 30, 1973 (4 rec.)
- 116 Tony Martin at N.Y. Jets, Dec. 18, 1994 (3 rec., 2 TD) Ronnie Harmon at Denver, Dec. 16, 1990 (8 rec.) Anthony Miller vs. Seattle, Oct. 15, 1989 (7 rec.) Wes Chandler vs. Pittsburgh, Dec. 13, 1987 (7 rec.) Kellen Winslow vs. Cincinnati, Dec. 20, 1982 (6 rec.) Gary Garrison at Cincinnati, Sept. 22, 1974 (8 rec.)
- 115 Bob Duckworth at Minnesota, Sept. 2, 1984 ( 4 rec.) Eric Sievers at Seattle, Sept. 18, 1983 (6 rec., 2 TD) Charlie Joiner at Denver, Oct. 7, 1979 (7 rec.) Gary Garrison vs. N.Y. Jets, Dec. 24, 1967 (8 rec.)
- 114 Vincent Jackson vs. Tennessee, Jan. 6, 2008 (5 rec., 1 TD)\*\* Jeff Graham at Seattle, Dec. 12, 1999 (9 rec.) Mark Seay vs. Arizona, Dec. 9, 1995 (7 rec., 2 TD) John Jefferson at Oakland, Oct. 12, 1980 (5 rec., 1 TD) Gary Garrison at Oakland, Nov. 22, 1970 (6 rec., 2 TD) Lance Alworth at Denver, Oct. 6, 1963 (4 rec., 1 TD)
- 113 Curtis Conway vs. Houston, Sept. 15, 2002 (5 rec., 1 TD) Jeff Graham vs. Pittsburgh, Dec. 24, 2000 (4 rec.) Jeff Graham at Buffalo, Oct. 15, 2000 (9 rec., 1 TD) Antonio Gates at Denver, Oct. 7, 2007 (7 rec., 1 TD) Antonio Gates at Green Bay, Sept. 23, 2007 (11 rec.) Jeff Graham vs. Oakland, Dec. 26, 1999 (3 rec., 1 TD) Tony Martin vs. Detroit, Nov. 11, 1996 (8 rec., 1 TD) Wes Chandler at Cleveland, Dec. 21, 1986 (6 rec., 1 TD) Gary Anderson vs. LA. Raiders, Nov. 20, 1986 (7 rec.) John Jefferson at Washington Dec. 7, 1980 (8 rec., 1 TD) Dave Kocourek vs. Denver, Oct. 18, 1964 (4 rec., 1 TD)
- 112 Wes Chandler at Tampa Bay, Dec. 13, 1981 (8 rec.) John Jefferson at L.A. Rams, Oct. 21, 1979 (3 rec., 1 TD)
- 111 Curtis Conway at Denver, Nov. 11, 2001 (3 rec., 1 TD) Freddie Jones vs. Oakland, Oct. 29, 2000 (10 rec., 2 TD) Wes Chandler vs. Denver, Nov. 29, 1981 (4 rec.) Don Woods vs. New England, Oct. 16, 1977 (8 rec.) Billy Parks at Pittsburgh, Oct. 3, 1971 (8 rec., 1 TD) Lance Alworth at Denver, Nov. 27, 1966 (6 rec., 2TD)
- 110 Reche Caldwell vs. Tennessee, Oct. 3, 2004 (3 rec., 1 TD) Jeff Graham at Philadelphia, Dec. 9, 2001 (5 rec., 2 TD) Anthony Miller vs. Miami, Dec. 27, 1993 (7 rec., 2 TD) Anthony Miller at Cleveland, Nov. 15, 1992 (7 rec., 1 TD) AI Williams at Tampa Bay, Oct. 11, 1987 (5 rec.) Wes Chandler at Indianapolis, Nov. 30, 1986 (5 rec., 1 TD) Charlie Joiner vs. Pittsburgh, Dec. 8, 1985 (6 rec.) Bob Duckworth vs. N.Y. Jets, Sept. 4, 1983 (4 rec., 1 TD) Kellen Winslow at Dallas, Oct. 26, 1980 (5 rec., 2 TD) John Jefferson vs. Oakland, Sept. 14, 1980 (9 rec., 2 TD) Charlie Joiner at Detroit, Oct. 22, 1978 (5 rec., 1 TD) Don Norton at Houston, Dec. 3, 1961 (6 rec., 2 TD)
- 109 Malcom Floyd at Cincinnati, Nov. 12, 2006 (5 rec., 1 TD) Eric Metcalf vs. Atlanta, Dec. 7, 1997 (8 rec.) John Jefferson at Oakland, Oct. 25, 1979 (4 rec., 1 TD) Gary Garrison at N.Y. Jets, Dec. 1, 1974 (4 rec., 1 TD) Gary Garrison at Cincinnati, Sept. 21, 1969 (3 rec.) Lance Alworth at Boston, Oct 17, 1965 (3 rec., 1 TD) Ralph Anderson vs. Buffalo, Nov. 20, 1960 (7 rec.)
- 108 Antonio Gates at New England, Oct. 2, 2005 (6 rec.) Kellen Winslow vs. Cleveland, Sept. 25, 1983 (8 rec.) Charlie Joiner at Miami, Jan. 2, 1982 (7 rec.) \*\* Larry Dorsey vs. Cleveland, Dec. 4, 1977 (4 rec., 1 TD)



# 100 YARDS RECEIVING, cont.

- Charlie Joiner vs. Oakland, Oct. 10, 1976 (5 rec.) Gary Garrison vs. New England, Nov. 9, 1975 (7 rec., 1 TD) Gary Garrison vs. Kansas City, Oct. 15, 1967 (4 rec.)
- Antonio Gates vs. Chicago, Sept. 9, 2007 (9 rec., 1 TD)
  Jeff Graham vs. Denver, Oct. 21, 2001 (7 rec., 2 TD)
  Jeff Graham at St. Louis, Oct. 1, 2000 (7 rec.)
  Kellen Winslow at Houston, Nov. 24, 1985 (7 rec.)
  Kellen Winslow vs. L.A. Raiders, Oct. 21, 1984 (8 rec., 1 TD)
  Kellen Winslow vs. Denver, Nov. 28, 1982 (8 rec., 3 TD)
  John Jefferson vs. N.Y. Giants, Oct. 19, 1980 (5 rec., 1 TD)
  Charlie Joiner at Oakland, Oct. 25, 1979 (9 rec.)
  Don Norton at Buffalo, Oct. 10, 1965 (6 rec.)
  Don Norton at Boston, Oct. 19, 1962 (4 rec.)
- 106 Charlie Joiner vs. N.Y. Jets, Sept. 4, 1983 (5 rec., 1 TD)
  Wes Chandler at Miami, Jan. 2, 1982 (6 rec.) \*\*
  Charlie Joiner vs. Buffalo, Dec. 6, 1981 (7 rec.)
  Kellen Winslow at Seattle, Nov. 16, 1981 (7 rec.)
  Kellen Winslow at Denver, Sept. 27, 1981 (10 rec., 1 TD)
  John Jefferson vs. Pittsburgh, Nov. 18, 1979 (5 rec., 1 TD)
  Charlie Joiner vs. Houston, Oct. 17, 1976 (2 rec., 1 TD)
  Gary Garrison vs. Buffalo, Oct. 23, 1971 (4 rec.)
  Willie Frazier at Buffalo, Oct. 1, 1967 (5 rec., 1TD)
  Don Norton vs. Boston, Oct. 31, 1965 (5 rec.)
- Antonio Gates vs. Baltimore, Nov. 25, 2007 (6 rec., 2 TD)
  Anthony Miller vs. Kansas City, Oct. 17, 1993 (10 rec., 1 TD)
  Anthony Miller vs. Indianapolis, Nov. 1, 1992 (6 rec.)
  Wayne Walker at Washington, Dec. 10, 1989 (7 rec., 1 TD)
  Kellen Winslow vs. Seattle, Dec. 14, 1986 (8 rec., 1 TD)
  Wes Chandler at Pittsburgh, Nov. 25, 1984 (4 rec., 1 TD)
  Kellen Winslow at L.A. Raiders, Nov. 22, 1982 (8 rec.)
  Charlie Joiner at Denver, Oct. 3, 1976 (5 rec.)
  Gary Garrison at Denver, Oct. 17, 1971, (4 rec., 1 TD)
  Willie Frazier vs. Boston, Sept. 9, 1967, (5 rec., 2TD)
  Dave Kocourek vs. Houston, Nov. 13, 1960 (7 rec.)
- Antonio Gates vs. Denver, Dec. 10, 2006 (7 rec., 2 TD)
   Bryan Still vs. N.Y. Giants, Sept. 27, 1998 (8 rec.)
   Derrick Walker vs. Denver, Oct. 25, 1992 (4 rec., 1 TD)
   Anthony Miller at Pittsburgh, Nov. 19, 1989 (7 rec., 2 TD)
   John Jefferson at New Orleans, Dec. 9, 1979 (5 rec., 1 TD)
- Eric Parker at Indianapolis, Dec. 26, 2004 (7 rec., 1 TD)
  Anthony Miller vs. Green Bay, Dec.12, 1993 (8 rec., 1 TD)
  Wes Chandler vs. Washington, Oct. 31, 1983 (4 rec., 1 TD)
  Kellen Winslow vs. Denver, Oct. 27, 1983 (6 rec. 2 TD)
  John Jefferson at Seattle, Sept. 7, 1980 (6 rec., 2 TD)
  John Jefferson vs. Atlanta, Dec. 2, 1979 (5 rec.)
  Gary Garrison at Miami, Oct. 11, 1969 (4 rec., 2 TD)
  Jacque MacKinnon at Buffalo, Nov. 17, 1968 (3 rec., 2 TD)
  Don Norton vs. Denver, Oct. 29, 1961 (5 rec., 1 TD)
  Ralph Anderson vs. Dallas, Dec. 28, 1960 (5 rec., 1 TD)
- Kassim Osgood at Pittsburgh, Dec. 21, 2003 (4 rec., 1 TD)
   Jeff Graham at Denver, Jan. 2, 2000 (6 rec., 1 TD)
   Charlie Joiner vs. Denver, Nov. 27, 1983 (7 rec.)
   Kellen Winslow at Pittsburgh, Jan. 9, 1983 (7 rec., 2 TD) \*\*
   Dwight Scales vs. Cincinnati, Nov. 8, 1981 (3 rec.)
   John Jefferson vs. Buffalo, Jan. 3, 1981 (7 rec.) \*\*
   John Jefferson vs. Pittsburgh, Dec. 22, 1980 (7 rec)
   Kellen Winslow vs. N.Y. Giants, Oct. 19, 1980 (6 rec.)
- 101 Antonio Gates at Oakland, Nov. 21, 2004 (8 rec., 1 TD) Reggie Jones vs. Denver, Dec. 8, 2000 (7 rec.) Kellen Winslow at San Francisco, Dec. 11, 1982 (9 rec.) Gary Garrison vs. Cincinnati, Sept. 6, 1968 (5 rec.) Lance Alworth at Kansas City, Nov. 6, 1966 (6 rec., 2 TD) Lance Alworth vs. N.Y. Jets, Dec. 6, 1964 (3 rec., 1 TD)
- 100 Tony Martin vs. Seattle, Nov. 9, 1997 (5 rec., 2 TD) Anthony Miller at N.Y. Jets, Oct. 14, 1990 (5 rec., 1 TD) Lionel James at Kansas City, Sept. 13, 1987 (6 rec., 1 TD) Cid Edwards at Oakland, Oct. 1, 1972 (6 rec.) Gene Foster vs. N.Y. Jets, Nov. 24, 1968 (8 rec.) Luther Hayes vs. Boston, Dec. 17, 1961 (3 rec.)



# 100-YARD RECEIVING GAMES BY SEASON

	100-YARD RECEIVING GAMES BY SEASON						
1960	_	Ralph Anderson (3)	1983	_	Kellen Winslow (4)		
1300		Dave Kocourek (2)	1505		Wes Chandler (2)		
		Don Norton (1)			Charlie Joiner (2)		
1001							
1961	_	Don Norton (4)			Bobby Duckworth (1)		
		Dave Kocourek (3 regular season)	100/		Eric Sievers (1)		
		Luther Hayes (1)	1984	_	Kellen Winslow (4)		
3063		Dave Kocourek (1 postseason)			Bobby Duckworth (2)		
1962	_	Dave Kocourek (2)			Wes Chandler (1)		
		Don Norton (1)			Pete Holohan (1)		
		Jerry Robinson (1)			Charlie Joiner (1)		
1963	_	Lance Alworth (4)			Eric Sievers (1)		
		Keith Lincoln (1 postseason)	1985	_	Wes Chandler (4)		
		Don Norton (1)			Lionel James (2)		
1964	_	Lance Alworth (6)			Charlie Joiner (2)		
1964	_	Dave Kocourek (1)			Kellen Winslow (1)		
1965	_	Lance Alworth (9)	1986	_	Wes Chandler (2)		
		Don Norton (2)			Gary Anderson (1)		
1966	_	Lance Alworth (8)			Kellen Winslow (1)		
		Gene Foster (1)	1987	_	Wes Chandler (2)		
		Keith Lincoln (1)			Lionel James (1)		
1967	_	Lance Alworth (4)			Al Williams (1)		
		Gary Garrison (3)	1989	_	Anthony Miller (5)		
		Willie Frazier (2)			Wayne Walker (1)		
1968	_	Lance Alworth (6)	1990	_	Anthony Miller (2)		
		Gary Garrison (4)			Ronnie Harmon (1)		
		Jacque MacKinnon (2)	1991	_	Anthony Miller (2)		
		Gene Foster (1)			-		
1969	_	Lance Alworth (3)	1992	_	Anthony Miller (4)		
		Gary Garrison (3)			Derrick Walker (1)		
1970	_	Gary Garrison (4)	1993	_	Anthony Miller (6)		
		Lance Alworth (1)			Nate Lewis (1)		
1971	_	Gary Garrison (3)	1994	_	Tony Martin (3)		
		Billy Parks (1)			Mark Seay (1)		
1972	_	Gary Garrison (2)	1995	_	Tony Martin (4)		
		Cid Edwards (1)			Ronnie Harmon (1 postseason)		
1973	_	,(-,			Shawn Jefferson (1)		
		Jerry LeVias (1)			Mark Seay (1)		
1974	_	Gary Garrison (2)	1996	_	Tony Martin (4)		
		Harrison Davis (1)	1997	_	Tony Martin (2)		
3.075		Don Woods (1)	1000		Eric Metcalf (1)		
1975	_	Gary Garrison (1)	1998	_	Bryan Still (2)		
1976	_	Charlie Joiner (4)	1999	_	Jeff Graham (4)		
1977	_	Edity Doisey (1)	2000	_	Jeff Graham (4)		
1070		Don Woods (1)			Curtis Conway (2)		
1978	_	John Jefferson (3)			Freddie Jones (1)		
1070		Charlie Joiner (1)	2001		Reggie Jones (1)		
1979	_	John Jefferson (6)	2001	_	Curtis Conway (4)		
		Charlie Joiner (4)			Jeff Graham (2)		
1980	_	John Jefferson (8 regular season)	2002	_	Curtis Conway (3)		
		Kellen Winslow (5)			Stephen Alexander (1)		
		Charlie Joiner (3 regular season)	2003	_	David Boston (2)		
		John Jefferson (1 postseason)			LaDainian Tomlinson (2)		
1001		Charlie Joiner (1 postseason)			Antonio Gates (1)		
1981	_	Charlie Joiner (4 regular season)	2001		Kassim Osgood (1)		
		Kellen Winslow (4 regular season)	2004	_	Antonio Gates (2)		
		Wes Chandler (3 regular season)			Eric Parker (2)		
		Dwight Scales (1)	2005		Reche Caldwell (1)		
		Wes Chandler (1 postseason)	2005	_	Antonio Gates (4)		
		Charlie Joiner (1 postseason)	2006		Keenan McCardell (1)		
1002		Kellen Winslow (1 postseason)	2006	_	Malcom Floyd (1)		
1982	_	Wes Chandler (6 regular season)	2007		Antonio Gates (1)		
		Kellen Winslow (5 regular season) Charlie Joiner (2)	ZUU/	_	Antonio Gates (4)		
		Wes Chandler (1 postseason)			Chris Chambers (1 postseason) Vincent Jackson (1 postseason)		
		Kellen Winslow (1 postseason)			Auricent agerson (T hostseason)		
		LYCHOLL AAIL DIOAA (T. BODIDEGOOLI)					



#### 100-YARD RECEIVING GAMES BY PLAYER

Lance Alworth (41), Kellen Winslow (26 total, 24 regular season, 2 postseason), Charlie Joiner (25), Gary Garrison (23), Wes Chandler (22 total, 20 regular season, 2 postseason), Anthony Miller (19), John Jefferson (18 total, 17 regular season, 1 postseason), Tony Martin (13), Antonio Gates (12), Jeff Graham (10), Curtis Conway (9), Dave Kocourek (9 total, 8 regular season, 1 postseason), Don Norton (9), Ralph Anderson (3), Bobby Duckworth (3), Lionel James (3), David Boston (2), Gene Foster (2), Willie Frazier (2), Ronnie Harmon (2 total, 1 regular season, 1 postseason), Keith Lincoln (2 total, 1 regular season, 1 postseason), Jacque MacKinnon (2), Eric Parker (2), Mark Seay (2), Eric Sievers (2), Bryan Still (2), LaDainian Tomlinson (2), Don Woods (2), Stephen Alexander (1), Gary Anderson (1), Reche Caldwell (1), Chris Chambers (1 postseason), Harrison Davis (1), Larry Dorsey (1), Cid Edwards (1), Malcom Floyd (1), Luther Hayes (1), Pete Holohan (1), Vincent Jackson (1 postseason), Shawn Jefferson (1), Freddie Jones (1), Reggie Jones (1), Jerry LeVias (1), Nate Lewis (1), Keenan McCardell (1), Eric Metcalf (1), Kassim Osgood (1), Billy Parks (1), Jerry Robinson (1), Dwight Scales (1), Derrick Walker (1), Wayne Walker (1), Al Williams (1).

# 200 COMBINED NET YARDS (55 total, 52 regular season, 3 postseason)

- 345 Lionel James vs. L.A. Raiders, Nov. 10, 1985 (51 Ru., 168 Re., 126 KOR)
- 329 Keith Lincoln vs. Boston, Jan. 5, 1964 (206 Ru., 123 Re.) \*
- 316 Lionel James at Cincinnati, Sept. 22, 1985 (127 Ru., 118 Re., 24 PR, 47 KOR)
- 290 Lionel James vs. Seattle, Sept. 15, 1985 (41 Ru., 96 Re., 19 PR, 134 KOR)
- 284 Leslie Duncan vs. N.Y. Jets, Nov. 24, 1968 (182 KOR, 102 PR)
- 282 James Brooks at Oakland, Nov. 22, 1981 (97 Ru., 38 Re., 68 KOR, 79 PR)
- 271 LaDainian Tomlinson vs. Denver, Dec. 1, 2002 (220 Ru., 51 Re.) Paul Lowe at Houston, Jan. 1, 1961 (165 Ru., 5 Re., 101 KOR) \*
- 265 Paul Lowe vs. Oakland, Nov. 27, 1960 (149 Ru., 96 Re., 20 KOR)
- 264 Keith Lincoln at Denver, Oct. 6, 1963 (62 Ru., 73 Re., 122 KOR, 7 PR)
- 260 LaDainian Tomlinson vs. Oakland, Dec. 28, 2003 (243 ru., 17 re.) Wes Chandler vs. Cincinnati, Dec. 20, 1982 (260 Re.)
- 250 Ronney Jenkins at Oakland, Nov. 18, 2001 (250 KOR)
- James Brooks at Seattle, Nov. 16, 1981 (97 Ru., 38 Re., 68 KOR, 79 PR)
- 248 Lance Alworth at Kansas City, Oct. 20, 1963 (232 Re., 13 KOR, 3 PR)
- 245 Gary Anderson vs. Kansas City, Nov. 2, 1986 (100 Ru., 2 Re., 54 PR, 89 KOR)
- 244 Andre Coleman vs. San Francisco (at Miami), Jan. 29, 1995 (244 KOR) # 243 — Wes Chandler vs. Seattle, Sept. 15, 1985 (243 Re.)
- 242 Lionel James at Kansas City, Dec. 22, 1985 (43 Ru., 42 Re., 16 PR, 141 KOR)
- 241 Paul Lowe vs. Denver, Dec. 22, 1963 (183 Ru., 12 Re., 47 KOR)
- 240 LaDainian Tomlinson vs. St. Louis, Oct. 29, 2006 (183 Ru., 57 Re.)
- 239 Gary Anderson at Kansas City, Oct. 19, 1986 (36 Ru., 92 Re., 81 KOR, 30 PR) Keith Lincoln at Oakland, Sept. 30, 1962 (166 Ru., 29 Re., 44 KOR)
- 237 LaDainian Tomlinson vs. New England, Sept. 29, 2002 (217 Ru., 20 Re.)
- 236 LaDainian Tomlinson at Detroit, Dec. 7, 2003 (88 Ru., 148 Re.)
- 235 Kenny Bynum at Minnesota, Nov. 28, 1999 (26 Ru., 90 Re., 119 KOR)
- 228 André Coleman at Seattle, Oct. 27, 1996 (22 Re., 206 KOR)
- 222 Ronney Jenkins vs. New Orleans, Sept. 10, 2000 (1 Re., 221 KOR)
- 221 LaDainian Tomlinson at Cleveland, Oct. 19, 2003 (200 Ru., 21 Re.) James Brooks vs. Kansas City, Dec. 11, 1983 (81 Ru., 9 Re., 103 KOR, 28 PR)
- 220 LaDainian Tomlinson vs. N.Y. Giants, Sept. 25, 2005 (192 Ru., 28 Rec.)
- 217 Gary Anderson vs. Kansas City, Dec. 18, 1988 (34 att.) James Brooks at New England, Oct. 16, 1983 (72 Ru., 60 Re., 80 KOR, 5 PR) Keith Lincoln vs. Oakland, Oct. 27, 1963 (130 Ru., 11 Re., 65 KOR, 11 PR)
- 214 LaDainian Tomlinson vs. Oakland, Oct. 14, 2007 (198 Ru., 16 Re.) Ronney Jenkins at New England, Oct. 14, 2001 (214 KOR)
- 213 LaDainian Tomlinson at Washington, Nov. 27, 2005 (184 Ru., 29 Re.) Lance Alworth at Oakland, Oct. 29, 1967 (213 Re.)
- 211 LaDainian Tomlinson at Oakland, Sept. 28, 2003 (187 Ru., 24 Re.) Dick Post vs. Miami, Nov. 3, 1968 (151 Ru., 49 Re., 11 KOR) Lance Alworth vs. Denver, Sept. 11, 1965 (211 Re.)
- 210 Lance Alworth at Boston, Nov. 10, 1963 (210 Re.)
  - Keith Lincoln vs. N.Y. Titans, Sept, 16, 1962 (48 Ru., 145 KOR, 17 PR)
- 209 Tim Dwight vs. N.Y. Jets, Sept. 19, 2004 (209 KOR)
- James Brooks at Tampa Bay, Dec. 13, 1981 (50 Ru., 31 Re., 99 KOR, 29 PR) 208 — Andre Coleman at Philadelphia, Sept. 17, 1995 (133 PR, 75 KOR) Dick Post at Buffalo, Oct. 1, 1967 (121 Ru., 20 Re., 67 KOR)
- 207 LaDainian Tomlinson vs. Minnesota, Nov. 9, 2003 (162 Ru., 45 Re.) Lance Alworth vs. Buffalo, Nov. 26, 1964 (185 Re., 22 PR)
- 206 Tim Dwight at Kansas City, Dec. 22, 2002 (63 Re., 73 KOR, 70 PR)
- 204 LaDainian Tomlinson vs. Kansas City, Dec. 17, 2006 (199 Ru., 5 Re.) James Brooks vs. Baltimore, Dec. 26, 1982 (30 Ru., 3 Re., 96 KOR, 75 PR)
- 203 Darren Sproles vs. Kansas City, Sept. 30, 2007 (161 KOR, 28 PR, 14 Re.) Leslie Duncan vs. Kansas City, Oct. 15, 1967 (68 PR, 100 Int. Ret., 35 FR) Lance Alworth vs. Oakland, Nov. 1, 1964 (203 Re.)



#### 200 COMBINED NET YARD GAMES BY PLAYER

LaDainian Tomlinson (12), Lance Alworth (6), James Brooks (6), Keith Lincoln (5 total, 4 regular season, 1 postseason), Lionel James (4), Gary Anderson (3), Andre Coleman (3 total, 2 regular season, 1 postseason), Ronney Jenkins (3), Paul Lowe (3 total, 2 regular season, 1 postseason), Wes Chandler (2), Leslie Duncan (2), Tim Dwight (2), Dick Post (2), Kenny Bynum (1), Darren Sproles (1)

# 200 COMPINED MET VADD CAMEC DV CEACON

		200 COMBINED NET YA	RD GAM	F2 R	Y SEASON
1960	_	Paul Lowe (1 regular season)	I		Wes Chandler (1)
		Paul Lowe (1 postseason)	1986	_	Gary Anderson (2)
1962	_	Keith Lincoln (2)	1988	_	Gary Anderson (1)
1963	_	Lance Alworth (2)	1994	_	Andre Coleman (1 postseason)
		Keith Lincoln (2 regular season)	1995	_	Andre Coleman (1)
		Keith Lincoln (1 postseason)	1996	_	Andre Coleman (1)
		Paul Lowe (1)	1999	_	Kenny Bynum (1)
1964	_	Lance Alworth (2)	2000	_	Ronney Jenkins (1)
1965	_	Lance Alworth (1)	2001	_	Ronney Jenkins (2)
1967	_	Lance Alworth (1)	2002	_	LaDainian Tomlinson (2)
		Leslie Duncan (1)			Tim Dwight (1)
		Dick Post (1)	2003	_	LaDainian Tomlinson (5)
1968	_	Leslie Duncan (1)	2004	_	Tim Dwight (1)
		Dick Post (1)	2005	_	LaDainian Tomlinson (2)
1981	_	James Brooks (3)	2006	_	LaDainian Tomlinson (2)
1982	_	James Brooks (1)	2007	_	Darren Sproles (1)
1982	_	Wes Chandler (1)			LaDainian Tomlinson (1)
1983	_	James Brooks (2)			
1985	_	Lionel James (4)			

# CHARGERS TEN LONGEST

#### RUNS FROM SCRIMMAGE

- 87t Paul Lowe at Dallas, Sept. 10, 1961
- 86t Keith Lincoln at Oakland, Sept. 30, 1962
- 85t LaDainian Tomlinson vs. Kansas Citv. Dec. 17, 2006
- 83t Michael Turner at Indianapolis, Dec. 18, 2005
- 80t Brad Hubbert vs. N.Y. Jets, Dec. 24, 1967
- 76 LaDainian Tomlinson vs. Denver, Dec. 1, 2002
- 76t Keith Lincoln at Kansas City, Oct. 20, 1963
- 74t Michael Turner at Denver, Oct. 7, 2007
- 73t LaDainian Tomlinson vs. Minnesota, Nov. 9, 2003
  - Chuck Muncie at Seattle, Nov. 16, 1981
- 73 Michael Turner vs. Tennessee, Sept. 17, 2006

# PASS COMPLETIONS

- 99t Stan Humphries to Tony Martin at Seattle, Sept. 18, 1994
- 91t Jack Kemp to Keith Lincoln at Denver, Nov. 12, 1961
- 88t Ed Luther to Bobby Duckworth vs. Chicago, Dec. 3, 1984
- 85t John Hadl to Lance Alworth at Boston, Oct. 17, 1965 Tobin Rote to Lance Alworth at Denver, Oct. 6, 1963
- 84t John Hadl to Gary Garrison at N.Y. Jets, Oct. 5, 1968 83t — Ryan Leaf to Jeff Graham at Denver, Nov. 19, 2000
- 82t Tobin Rote to Lance Alworth vs. N.Y. Jets, Dec. 6, 1964
- 81t Dan Fouts to Charlie Joiner vs. Houston, Oct. 17, 1976 80t — Jim Harbaugh to Kenny Bynum at Minnesota, Nov. 28, 1999
  - Marty Domres to Lance Alworth vs. Houston, Oct. 25, 1970 John Hadl to Lance Alworth vs. Houston, Sept. 21, 1968

# INTERCEPTION RETURNS

- 103t Vencie Glenn vs. Denver, Nov. 29, 1987
- 102t Donald Frank at L.A. Raiders, Oct. 31, 1993
- 100t Leslie Duncan vs. Kansas City, Oct. 15, 1967
- 99t Shaun Gayle at N.Y. Giants, Dec. 23, 1995 Stanley Richard at Denver, Sept. 4, 1994
- Gill Byrd at Kansas City, Oct. 4, 1984 83t Willie Clark at Oakland, Sept. 22, 1996
- 80t Coy Bacon at Denver, Nov. 11, 1973
- 77t Woodrow Lowe vs. Pittsburgh, Nov. 18, 1979
- 76t Charlie McNeil vs. Houston, Sept. 24, 1961



#### KICKOFF RETURNS

- 103t Keith Lincoln vs. N.Y. Titans, Sept. 16, 1962
- 98t Andre Coleman vs. San Francisco, Jan. 29, 1995 (Super Bowl XXIX) Gary Anderson at Denver, Nov. 17, 1985
- 95t Nate Lewis vs. New Orleans, Nov. 17, 1991
- 94t Jamie Holland vs. Kansas City, Dec. 18, 1988
- 93t Ronney Jenkins at Oakland, Nov. 18, 2001 Ronney Jenkins vs. New Orleans, Sept. 10, 2000 Anthony Miller at L.A. Rams, Nov. 20, 1988
- 92t Andre Coleman vs. Arizona, Dec. 9, 1995
- 91t Andre Coleman at Denver, Nov. 19, 1995 Anthony Miller vs. L.A. Raiders, Nov. 12, 1989
- 91 Antonio Cromartie vs. Oakland, Nov. 26, 2006

#### **PUNT RETURNS**

- 95t Leslie Duncan vs. N.Y. Jets, Nov. 24, 1968
- 90t Darrien Gordon at L.A. Raiders, Sept. 25, 1994
- 88t Andre Coleman at Philadelphia, Sept. 17, 1995
   Mike Fuller at New Orleans, Oct. 9, 1977
- 85t Eric Metcalf at Cincinnati, Nov. 2, 1997
- 84t Tim Dwight vs. Washington, Sept. 9, 2001 Ron Smith vs. New Orleans, Nov. 18, 1973
- 83t Eric Metcalf vs. Denver, Nov. 30, 1997
- 82t Paul Lowe at Boston, Oct. 7, 1961
- 81t Darrien Gordon vs. Kansas City, Sept. 29, 1996 Lionel James vs. St. Louis, Sept. 20, 1987 Leslie Duncan vs. Buffalo, Sept. 4, 1966

#### **FUMBLE RETURNS**

- 82t Donnie Edwards at St. Louis, Nov. 10, 2002
- 81t Vencie Glenn vs. N.Y. Giants, Oct. 22, 1989
- 79t Marlon McCree vs. St. Louis, Oct. 29, 2006
- 78t Paul Bradford at San Francisco, Nov. 23, 1997
- 75t Keith Browner (25 yds.) & Sam Seale (50 yds.) at L.A. Rams, Nov. 20, 1988 (Browner lateral to Seale)
- 58t Rick Redman vs. Miami, Oct. 2, 1966
- 53 Henry Rolling at. L.A. Raiders, Oct. 6, 1991
- 49t Rommie Loudd at Oakland (S.F.), Dec. 4, 1960
- 45t Raylee Johnson at Denver, Nov. 11, 2001
- 42t Darryll Lewis at Detroit, Oct. 10, 1999

## **BLOCKED PUNT RETURNS**

- 35t Bob Zeman at Boston, Oct. 7, 1961
- 21t Derrie Nelson vs. Dallas, Nov. 13, 1983
- 19 Pete Lazetich vs. Denver, Sept. 24, 1972
  5 Gene Selawski at Oakland (S.F.), Oct. 22, 1961
  - 4 Wayne Davis at Denver, Nov. 17, 1985
  - 3 Steve Heiden at Carolina, Dec. 17, 1905
- Os Carlos Polk at Arizona, Sept. 22, 2002
- 0t Darryll Lewis vs. Indianapolis, Sept. 26, 1999

#### **BLOCKED FIELD GOAL RETURNS**

- 72t Leslie Duncan vs. Denver, Nov. 23, 1967
- 35 Tom Day vs. Kansas City, Oct. 15, 1967
- 28 Jim Tolbert vs. St. Louis, Nov. 15, 1971
- 27 Kenny Graham at Kansas City, Nov. 15, 1964
- 25 Jeff Staggs vs. Houston, Oct. 25, 1970

#### MISSED FIELD GOAL RETURNS

109t — Antonio Cromartie at Minnesota, Nov. 4, 2007 (NFL Record)

### FIELD GOALS

- 54 Nate Kaeding at Baltimore, Oct. 1, 2006 John Carney, four times, Last: at Kansas City, Sept. 17, 2000
- 53 Nate Kaeding at Atlanta, Oct. 17, 2004 Steve Christie at Buffalo, Dec. 15, 2002 John Carney (2 times), Last: vs. Seattle, Sept. 1, 1996 Chris Bahr vs. Denver, Dec. 24, 1989 Rolf Benirschke at Denver, Sept. 21, 1980
- 52 John Carney vs. Kansas City, Nov. 26, 2000 Rolf Benirschke (2 times), Last: at Denver, Sept. 27, 1981



51 — Nate Kaeding vs. Kansas City, Sept. 30, 2007 Nate Kaeding at Denver, Sept. 26, 2004 Wade Richey vs. Denver, Oct. 21, 2001 John Carney vs. Seattle, Sept. 5, 1993 Rolf Benirschke (2 times), Last: at L.A. Raiders, Sept. 24, 1984 Dennis Partee at Baltimore, Oct. 8, 1972

#### PUNTS

- 82 Paul Maquire vs. Dallas, Nov. 19, 1961
- 73 Dennis Partee at Denver, Oct. 17, 1971
- Mike Scifres at Baltimore, Oct. 1, 2006 Mike Scifres vs. Oakland, Dec. 4, 2005 Maury Buford at Denver, Sept. 12, 1982 John Hadl at Denver, Nov. 8, 1964
- 70 Mike Scifres vs. Baltimore, Nov. 25, 2007 67 — John Kidd vs. Kansas City, Oct. 17, 1993
- John Kidd vs. Kansas City, Oct. 17, 1993
   Ralf Mojsiejenko at Denver, Nov. 17, 1985
- 66 Mike Scifres at Indianapolis, Jan. 13, 2008 (AFC Divisional Playoffs) Mike Scifres vs. Cleveland, Nov. 5, 2006 Darren Bennett (8 times), Last: vs. Denver, Oct. 8, 2000 Paul Maguire vs. N.Y. Titans, Sept. 16, 1962

# OPPONENT TOP PERFORMANCES

# TEAM RUSHING YARDS (250+)

- 378 at Minnesota, Nov. 4, 2007
- 328 at Denver, Nov. 28, 1975
- 295 Kansas City, Dec. 18, 1966
- 277 at Seattle, Nov. 22, 1987
- 275 Cleveland, Sept. 29, 1985
- 273 at Detroit, Oct. 22, 1978
- 262 Kansas City, Oct. 27, 1974
- 256 New England, Oct. 16, 1977
- 255 at Pittsburgh, Oct. 31, 1976 Houston, Dec. 4, 1966
- Houston, Dec. 4, 1966 251 — New York Jets, Sept. 4, 1983

# TEAM RUSHING ATTEMPTS (50+)

- 61 at Chicago, Oct. 25, 1981
- 60 at Denver, Nov. 30, 1975
- 59 at Oakland, Sept. 18, 1977
- 56 at Seattle, Sept. 18, 1983
- at Houston, Sept. 28, 1975
- 55 at Denver, Oct. 17, 1971
- 54 at Seattle, Nov. 22, 1987
- 53 Kansas City, Nov. 12, 1978
- 52 at Pittsburgh, Oct. 31, 1976
- 51 New York Jets, Sept. 4, 1983

# TOTAL NET YARDS (500+)

- 614 at St. Louis, Oct. 1, 2000 (163 rushing & 451 passing)
- 591 Seattle, Dec. 29, 2002 (163 rushing & 428 passing)
- 545 Cincinnati, Nov. 12, 2006 (128 rushing & 417 passing)
- 537 Kansas City, Dec. 11. 1983 (131 rushing & 406 passing)
- 536 at Denver, Nov. 19, 2000 (93 rushing & 443 passing) 528 — at Minnesota, Nov. 4, 2007 (378 rushing & 150 passing)
- 526 Minnesota, Oct. 11, 1981 (93 rushing & 444 passing)
- 520 Willinesota, Oct. 11, 1301 (33 Tushing & 444 passing)
- 524 at St. Louis, Nov. 10, 2002 (71 rushing & 453 passing) 522 — Denver, Nov. 29, 1987 (175 rushing & 347 passing)
- 512 at Seattle, Oct. 6, 1986 (218 rushing & 294 passing)
- 510 New York, Nov. 24, 1968 (142 rushing & 368 passing)
- 506 at Kansas City, Oct. 14, 1984 (146 rushing & 360 passing)

## **INDIVIDUAL RUSHING YARDS (145+)**

- 296 Adrian Peterson (at Minnesota), Nov. 4, 2007
- 181 Priest Holmes (Kansas City), Nov. 4, 2001
- 178 Terrell Davis (Denver), Nov. 30, 1997
- 178 Hoyle Granger (Houston), Dec. 4, 1966
- 176 Terrell Davis (at Denver), Nov. 19, 1995

# Opponent Top Performances, continued

# **INDIVIDUAL RUSHING YARDS.** cont.

- 169-Eric Dickerson (Indianapolis), Oct. 23, 1988
  - Curt Warner (Seattle), Sept. 15, 1985
- 162 Priest Holmes (Kansas City), Nov. 30, 2003
- 161 Mike Garrett (Kansas City), Dec. 18, 1966 159 — Clinton Portis (Denver), Dec. 1, 2002
- 146 Woody Green (Kansas City), Oct. 27, 1974

# **INDIVIDUAL RUSHING ATTEMPTS (35+)**

- 36 Walter Payton (at Chicago), Oct. 25, 1981
- 35 Eric Dickerson (at Indianapolis), Nov. 8, 1987

# TEAM PASSING YARDS - GROSS (400+)

- 465 at St. Louis, Oct. 1, 2000
- 462 at Denver, Nov. 19, 2000
- 457 St. Louis, Sept. 20, 1987
- 453 at St. Louis, Nov. 10, 2002
- 449 Seattle, Dec. 29, 2002
- 444 Minnesota, Oct. 11, 1981
- 440 at Cincinnati, Nov. 12, 2006
- 424 at Los Angeles Raiders, Oct. 31, 1993
- 416 Cincinnati, Dec. 20, 1982
- 411 Kansas City, Dec. 11, 1983
- 404 Indianapolis, Sept. 26, 1999
- 402 at Indianapolis, Jan. 13, 2008

# TEAM PASS COMPLETIONS (35+)

- 40 Cincinnati, Dec. 20, 1982
- 39 Tennessee, Oct. 3, 2004
- 37 Kansas City, Oct. 9, 1994
- 36 Tampa Bay, Dec. 12, 2004 Jacksonville, Oct. 10, 2004 Seattle, Dec. 29, 2002
  - at St. Louis, Nov. 10, 2002
  - New England, Sept. 29, 2002
  - at Denver, Nov. 19, 2000 at Denver, Sept. 4, 1994
- 35 at Philadelphia, Oct. 23, 2005 at Oakland, Oct. 20, 2002

## TEAM PASSING ATTEMPTS (50+)

- 61 St. Louis, Sept. 20, 1987
- 58 Tennessee, Oct. 3, 2004 at Denver, Nov. 19, 2000
- 57 at Cleveland, Sept. 7, 1981
- 56 Indianapolis, Nov. 11, 2007
- Cincinnati, Dec. 20, 1982
- 55 Kansas City, Oct. 9, 1994
- 54 at Philadelphia, Oct. 23, 2005 Jacksonville, Oct. 10, 2004 at New England, Oct. 14, 2001
  - Indianapolis, Sept. 26, 1999 at Pittsburgh, Jan. 15, 1995
- 53 Kansas City, Jan. 2, 2005 Seattle, Dec. 29, 2002
- New England, Sept. 29, 2002 51 - at New York Giants, Oct. 2, 1983
- New York Jets, Sept. 28, 1969 50 - Tampa Bay, Dec. 12, 2004 at Buffalo, Oct. 15, 2000 (OT) at Denver, Nov. 17, 1985

# INDIVIDUAL PASSING YARDS (400+)

- 462 Gus Frerotte (at Denver), Nov. 19, 2000
- 457 Neil Lomax (St. Louis), Sept. 20, 1987
- 453 Marc Bulger (at St. Louis), Nov. 10, 2002
- 449 Matt Hasselbeck (Seattle), Dec. 29, 2002
- 444 Tommy Kramer (Minnesota), Oct. 11, 1981 440 — Carson Palmer (at Cincinnati), Nov. 12, 2006



- 424 Jeff Hostetler (at Los Angeles Raiders), Oct. 31, 1993
- 416 Ken Anderson (Cincinnati), Dec. 20, 1982
- 411 Bill Kenney (Kansas City), Dec. 11, 1983
- 404 Peyton Manning (Indianapolis), Sept. 26, 1999
- 402 Peyton Manning (at Indianapolis), Jan. 13, 2008

# **INDIVIDUAL PASSING ATTEMPTS (50+)**

- 61- Neil Lomax (St. Louis), Sept. 20, 1987
- 58 Billy Volek (Tennessee), Oct. 3, 2004 Gus Frerotte (at Denver), Nov. 19, 2000
- 57 Brian Sipe (at Cleveland), Sept. 7, 1981
- 56 Peyton Manning (Indianapolis), Nov. 11, 2007 Ken Anderson (Cincinnati), Dec. 20, 1982
- 55 Joe Montana (Kansas City), Oct. 9, 1994
- Donovan McNabb (at Philadelphia), Oct. 23, 2005
   Byron Leftwich (Jacksonville), Oct. 10, 2004
   Tom Brady (at New England), Oct. 14, 2001
   Peyton Manning (Indianapolis), Sept. 26, 1999
   Neil O'Donnell (at Pittsburgh), Jan. 15, 1995
- Trent Green (Kansas City), Jan. 2, 2005
   Matt Hasselbeck (Seattle), Dec. 29, 2002
   Tom Brady (New England), Sept. 29, 2002
- 51 Scott Brunner (at New York Giants), Oct. 2, 1983 Joe Namath (New York Jets), Sept. 28, 1969
- 50 Brian Griese (Tampa Bay), Dec. 12, 2004 John Elway (at Denver), Nov. 17, 1985

# INDIVIDUAL RECEIVING YARDS (170 YARDS+)

- 309 Stephone Paige (at Kansas City), Dec. 22, 1985
- 260 Chad Johnson (at Cincinnati), Nov. 12, 2006
- 210 Larry Brunson (at Kansas City), Nov. 10, 1974
- 197 Carlos Carson (Kansas City), Oct. 25, 1987
- 196 Marvin Harrison (Indianapolis), Sept. 26, 1999
- 187 Rod Smith (at Denver), Nov. 19, 2000 178 — Eddie Brown (Cincinnati), Sept. 16, 1990
- Steve Watson (at Denver), Sept. 27, 1981
- 176 Brian Brennan (at Cleveland), Dec. 21, 1986 174 — Art Monk (Washington), Sept. 21, 1986
- 173 Derrick Alexander (Kansas City), Nov. 22, 1998 Todd Christensen (L.A. Raiders), Nov. 20, 1986
- 171 Terrell Owens (San Francisco), Nov. 17, 2002 lerry Rice (San Francisco), Nov. 27, 1988
- 170 Eric Moulds (at Buffalo), Oct. 15, 2000 (OT)

## INDIVIDUAL TOUCHDOWNS-TOTAL (4+)

4 — Harvey Williams (Oakland), Nov. 16, 1997 Daryl Turner (Seattle), Sept. 22, 1985 Marcus Allen (at L.A. Raiders), Sept. 24, 1984 Frank Jackson (Kansas City), Dec. 13, 1964

# **INDIVIDUAL RUSHING TOUCHDOWNS (3+)**

3 — Adrian Peterson (at Minnesota), Nov. 4, 2007 Tatum Bell (Denver), Dec. 31, 2005 Bam Morris (Kansas City), Nov. 22, 1998 Gaston Green (at Denver), Sept. 22, 1991 Marcus Allen (at L.A. Raiders), Oct. 28, 1985 Booker Russell (at Oakland), Oct. 25, 1979 Chuck Foreman (at Minnesota), Nov. 23, 1975 Charlie Evans (at New York Giants), Nov. 7, 1971

# **INDIVIDUAL TOUCHDOWN PASSES (4+)**

- 6 Steve Young (at San Francisco), Jan. 29, 1995 (Super Bowl XXIX)
- Gus Frerotte (at Denver), Nov. 19, 2000
   Elvis Grbac (at Kansas City), Sept. 17, 2000
   Dave Kreig (Seattle), Sept 15, 1985
   Marc Wilson (L.A. Raiders). Oct. 12. 1984
- Brett Favre (Green Bay), Dec. 14, 2003
   Jon Kitna (Cincinnati), Nov. 23, 2003
   Daunte Culpepper (Minnesota), Nov. 9, 2003

# <sub>m</sub>

# Opponent Top Performances, continued

# INDIVIDUAL TOUCHDOWN PASSES, cont.

Marc Bulger (at St. Louis), Nov. 10, 2002
Rich Gannon (at Oakland), Nov. 18, 2001
Kurt Warner (at St. Louis), Oct. 1, 2000
Jeff George (at Minnesota), Nov. 28, 1999
Rich Gannon (at Oakland), Nov. 14, 1999
John Elway (Denver), Nov. 29, 1998
John Elway (at Denver), Dec. 21, 1997
Drew Bledsoe (at New England), Aug. 31, 1997
Dave Kreig (Seattle), Dec. 14, 1986
Mark Malone (at Pittsburgh), Nov. 24, 1984
Bill Kenney (Kansas City), Dec. 11, 1983
Tommy Kramer (Minnesota), Oct. 11, 1981
Craig Morton (at Denver), Sept. 27, 1981
Jim Zorn (at Seattle), Nov. 27, 1977
Len Dawson (Kansas City), Dec. 13, 1964

# INDIVIDUAL TOUCHDOWN RECEPTIONS (3+)

- Jerry Rice at San Francisco, Jan. 29, 1995 (Super Bowl XXIX)
   Darryl Turner (Seattle), Sept. 22, 1985
   Frank Jackson (Kansas City), Dec. 13, 1964
- 3 Chad Johnson (Cincinnati), Nov. 23, 2003 Shannon Sharpe (Denver), Nov. 16, 2003 Isaac Bruce (at St. Louis), Nov. 10, 2002 Jerry Rice (at Oakland), Nov. 18, 2001 Sylvester Morris (at Kansas City), Sept. 17, 2000 John Stallworth (at Pittsburgh), Nov. 24, 1984 Steve Largent (Seattle), Oct. 29, 1984 Todd Christensen (L.A. Raiders), Dec. 1, 1983 Gene Washington (at San Francisco), Sept. 17, 1972 Don Maynard (New York Jets), Dec. 24, 1967 Art Powell (at L.A. Raiders), Dec. 8, 1963

# **TEAM SACKS (6+)**

- 8 Green Bay, Sept. 24, 1978 at Washington, Sept. 16, 1973 Kansas Citv. Dec. 8, 1968
- Kansas City, Dec. 14, 1997
   Carolina, Sept. 14, 1997
   at L.A. Raiders, Oct. 18, 1987
   at Oakland Raiders, Oct. 12, 1980
- 6 Denver, Dec. 31, 2005 Miami, Oct. 27, 2003 Pittsburgh, Dec. 24, 2000 Kansas City, Nov. 26, 2000 at Kansas City, Sept. 17, 2000 Philadelphia, Oct. 18, 1998 at Cincinnati, Nov. 2, 1997 Dallas, Oct. 15, 1995 at Kansas City, Nov. 8, 1992 at L.A. Raiders, Oct. 28, 1985 Cleveland, Sept. 29, 1985 L.A. Raiders, Dec. 1, 1983

# INDIVIDUAL SACKS (4+)

- 4.5 Hugh Douglas (Philadelphia), Oct. 18, 1998
- Derrick Thomas (at Kansas City), Nov. 8. 1992
   Al Baker (at Detroit), Oct. 22, 1978
   Wilbur Young (Kansas City), Oct. 19, 1975
   Ron Carpenter (Cincinnati), Sept. 30, 1973
   Lionel Aldrige (Green Bay), Oct. 12, 1970

# INDIVIDUAL INTERCEPTIONS (3+)

- Kwamie Lassiter (at Arizona), Dec. 27, 1998
   Joe Lavender (at Washington), Dec. 7, 1980
   Vernon Perry (Houston), Dec. 29, 1979
   Willie Buchanon (Green Bay), Sept. 24, 1978
   Bobby Ply (at Dallas), Dec. 16, 1962
- Darryl Williams (at Seattle), Sept. 21, 1997
   Lloyd Burruss (at Kansas City), Oct. 19, 1986



Kenny Easley (Seattle), Oct. 29, 1984 Marc Murphy (Washington), Oct. 31, 1983 Steve Foley (at Denver), Sept. 27, 1981 Joe Lavender (at Washington), Dec. 7, 1980 David Grayson (Oakland Raiders), Oct. 26, 1969 David Grayson (at Oakland Raiders), Oct. 29, 1967

# **TOTAL FIRST DOWNS (30+)**

- 34 Seattle, Dec. 29, 2002 at Denver, Nov. 19, 2000 at Seattle, Nov. 22, 1987
- 33 Cincinnati, Nov. 23, 2003
- 32 at Cincinnati, Sept. 22, 1985
- 31 Denver, Nov. 29, 1987
- 30 at Indianapolis, Dec. 26, 2004 at New England, Oct. 14, 2001 at Denver, Sept. 4, 1994 Seattle, Sept. 15, 1985

# TIME OF POSSESSION (40:00)

- 48:50 at Chicago, Oct. 25, 1981 (OT)
- 44:11 at Denver, Nov. 16, 2003
- 41:52 at Dallas, Oct. 26, 1980
- 41:48 L.A. Raiders, Nov. 21, 1993
- 41:35 at Seattle, Nov. 22, 1987
- 41:19 Denver, Nov. 29, 1987
- 40:02 Kansas City, Nov. 12, 1978 (OT)

# OPPONENT TEN LONGEST

# **RUNS FROM SCRIMMAGE**

- 89t Kenny King (at Oakland Raiders), Oct. 12, 1980
- 81 Billy Sims (Detroit), Sept. 30, 1984
- 77 Napoleon Kaufman (at Oakland), Sept. 22, 1996
- 74t Jack Spikes (at Dallas Texans), Sept. 10, 1961
- 71t Corey Dillon (at Cincinnati), Nov. 2, 1997
- 69t Herman Heard (at Kansas City), Oct. 14, 1984
- 68 Henry Bell (at Denver), Oct. 16, 1960 66t — Zack Crockett (Indianapolis), Dec. 31, 1995 ^
- 64t Adrian Peterson (at Minnesota), Nov. 4, 2007
- 64 Clem Daniels (Oakland), Nov. 13, 1966
- ^ AFC Wild Card Playoff game

#### PASS COMPLETIONS

- 99t Trent Green to Marc Boerigter (at Kansas City), Dec. 22, 2002
- 98t Jack Lee to Willard Dewveall (at Houston), Nov. 25, 1962
- 96t Joe Montana to Jerry Rice (San Francisco), Nov. 27, 1988
- 93t Craig Morton to Steve Watson (at Denver), Sept. 27, 1981
- 90t Steve DeBerg to J.J. Birden (at Kansas City), Nov. 18. 1990 Cotton Davidson to Dick Dorsey (Oakland), Dec. 2, 1962
- 89t Neil O'Donnell to Dwight Stone (at Pittsburgh), Sept. 1, 1991
- 87t Joe Namath to Don Maynard (N.Y. Jets), Nov. 24, 1968
- Frank Tripacko to Al Frazier (at Denver), Nov. 12, 1961
- Mike Tomczak to Charles Johnson (Pittsburgh), Dec. 24, 1994
   Bill Kenney to Stephone Paige (at Kansas City), Dec. 22, 1985
   Joe Ferguson to Curtis Brown (Buffalo), Sept. 16, 1979
   Len Dawson to Larry Brunson (at Kansas City), Nov. 10, 1974

#### INTERCEPTION RETURNS

- 102t Louis Breeden (Cincinnati), Nov. 8, 1981
- 99t Kevin Ross (Kansas City), Sept. 6, 1992
- 96t Ray Griffin (at Cincinnati), Nov. 11, 1979
- 91t Fred Williamson (at Oakland,) Sept. 30, 1962
- 90t Leroy Butler (at Green Bay), Sept. 15, 1996

  Deion Sanders (San Francisco), Dec. 11, 1994
- 87t Mark McMillian (Kansas City), Dec. 14, 1997
- 81 Paul Krause (at Minnesota), Nov. 23, 1975 Rolland Lawrence (Atlanta), Oct. 21, 1973
- 80 John Holt (at Indianapolis), Nov. 30, 1986

Continued next page



## KICKOFF RETURNS

- 104t Ira Mathews (at Oakland), Oct. 25, 1979
- 101t Brian Mitchell (at Washington), Dec. 6, 1998
- 99t Byron Hanspard (Atlanta), Dec. 7, 1997
- 98t Will Blackwell (Pittsburgh), Dec. 24, 2000
- 97t Tim Brown (at L.A. Raiders), Sept. 4, 1988
- 96t Dante Hall (at Kansas City), Nov. 28, 2004
- 95t Paul Palmer (at Kansas City), Sept. 13, 1987 94t - Randy Montgomery (Denver), Sept. 24, 1972
- 93t Jon Vaughn (Seattle), Oct. 30, 1994
- 92t Mack Herron (at New England), Dec. 2, 1973

#### **PUNT RETURNS**

- 92t Rick Upchurch (at Denver), Oct. 3, 1976
- 86t Tamarick Vanover (at Kansas City), Oct. 9, 1995
- 82t George Atkinson (at Oakland), Oct. 13, 1968
- 82 Ray Buchanan (at Indianapolis), Nov. 3, 1996
- 81 Dennis Northcutt (Cleveland), Nov. 5, 2006
- 80t Phillip Buchanon (Oakland), Dec. 28, 2003
- 79t Lemar Parrish (Cincinnati), Dec. 6, 1970
- 78 Roger Bird (at Oakland), Oct.29, 1967
- 75 Rick Upchurch (at Denver), Sept. 17, 1978
- 74t Joey Galloway (Seattle), Oct. 25, 1998

## **BLOCKED PUNT RETURNS**

- 37t Frank Warren (New Orleans), Nov. 17, 1991
- 16 Randy McClanahan (at Oakland), Sept. 18, 1977
- 15 Walt Landers (Green Bay), Sept. 24, 1978 14 — Glen Cadrez (Kansas City), Oct. 13, 2002
- 9 Tyrone Braxton (Denver), Oct. 2, 1988
- 2t Jerry Robinson (L.A. Raiders), Nov. 20, 1986

### **BLOCKED FIELD GOAL RETURNS**

- Tommy Casanova (at Cincinnati), Sept. 22, 1974
- 65t Matt Ware (at Philadelphia), Oct. 23, 2005
- 60 Louis Wright (at Denver), Nov. 17, 1985
- 54t Doug Evans (at Carolina), Dec. 17, 2000
- 42t Ray McElroy (Indianapolis), Oct. 26, 1997
- 28 John Barmlett (Denver), Nov. 27, 1966 Charlie West (Minnesota), Dec. 5, 1971
- Mike Statton (Buffalo), Oct. 1, 1967
- 16 Fletcher Smith (Kansas City), Oct. 15, 1967

#### FIELD GOALS

- 58 Dan Miller (Baltimore Colts), Dec. 26, 1982
- Jason Elam (Denver), Nov. 7, 1999
- Gary Anderson (at Pittsburgh), Nov. 25, 1984
  - Neil Rackers (at Cincinnati), Sept. 8, 2002
    - Jason Elam (Denver) (3 times), Last: Dec. 1, 2002
    - Rian Lindell (Seattle), Dec. 30, 2001
    - Sebastian Janikowski (Oakland), Oct. 29, 2000

    - Kevin Butler (Chicago), Nov. 14, 1993
    - John Kasay (at Seattle), Nov. 10, 1991

    - Norm Johnson (at Seattle), Oct. 6, 1986 Raul Allegre (at Indianapolis), Nov. 4, 1984

#### **PUNTS**

- 81 Dustin Colquitt (at Kansas City), Dec. 2, 2007
- Greg Montgomery (Houston), Sept. 19, 1993
- 74 Bob Grupp (at Kansas City), Nov. 4, 1979
- 73 Shane Lechler (Oakland), Sept. 28, 2003
- Ryan Plackemeier (at Seattle), Dec. 24, 2006 Chris Gardocki (Indianapolis), Oct. 26, 1997 Bob Scarpitto (at Denver), Oct. 22, 1967 Jerrel Wilson (Kansas City), Sept. 29, 1963
- 71 Ray Guy (at Oakland), Oct. 25, 1979
- 70 Mike Mecer (at Oakland), Sept. 19, 1965
- 69 Ray Guy (Oakland), Sept. 10, 1978
- Todd Sauerbrun (at Kansas City), Sept. 17, 2000 Bill VanHeusen (at Denver), Dec. 1, 1968



# INDIVIDUAL POSTSEASON RECORDS

#### **SCORING**

#### Most Points, Career

- 37 Rolf Benirschke, 1977-86
- 30 John Carney, 1990-00
- 29 Nate Kaeding, 2004-07

## Most Points, Game

- 12 (6 times), Last: Nate Kaeding at New England, Jan. 20, 2008
- 11 Rolf Benirschke at Miami, Jan. 2, 1982
- 10 Ben Agaianian at Houston, Jan. 1, 1961

#### TOUCHDOWNS

#### Most, Career

- 4 Kellen Winslow, 1979-87 Charlie Joiner, 1976-86
- 3 LaDainian Tomlinson, 2001-07 Chuck Muncie, 1980-84 James Brooks, 1981-83
- 2 (5 players), Last: Vincent Jackson, 2005-07

## Most, Game

- 2 (5 times), Last: LaDainian Tomlinson vs. New England, Jan. 14, 2007
- 1 (40 times), Last: Billy Volek at Indianapolis, Jan. 13, 2008

#### POINTS AFTER TOUCHDOWN

# Most. Career

- 16 Rolf Benirschke, 1977-86
- 11 Nate Kaeding, 2004-07
- 9 John Carney, 1990-00

#### Most, Game

- 6 George Blair vs. Boston, Jan. 5, 1964
- 5 Rolf Benirschke at Miami, Jan. 2, 1982
- 4 Nate Kaeding at Indianapolis, Jan. 13, 2008 Rolf Benirschke at Pittsburgh, Jan. 9, 1983

## Most Two-Point Conversions, Game

Alfred Pupunu vs. San Francisco, Jan. 29, 1995
 Mark Seay vs. San Francisco, Jan. 29, 1995

#### FIELD GOALS

#### Most, Career

- 7 John Carney, 1990-00
- Rolf Benirschke, 1977-86 Nate Kaeding, 2004-07
- 3 Ben Agajanian, 1960-61, 1964

#### Most, Game

- 4 Nate Kaeding at New England, Jan. 20, 2008
- 3 Ben Agajanian vs. Houston, Jan. 1, 1961
- 2 (5 times), Last: John Carney vs. Indianapolis, Dec. 31, 1995

#### Longest

- 54 John Carney vs. Indianapolis, Dec. 31, 1995
- 40 Nate Kaeding at New England, Jan. 20, 2008
- 38 Ben Agajanian at Houston, Jan. 1, 1961

# **RUSHING**

# Most Attempts. Career

- 111 Chuck Muncie, 1980-84
  - 79 LaDainian Tomlinson, 2004-07
- 63 Natrone Means, 1993-95, 1998-99

# Most Attempts, Game

- 26 LaDainian Tomlinson vs. N.Y. Jets, Jan. 8, 2005
- 25 Chuck Muncie at Pittsburgh, Jan. 9, 1983
- 24 Natrone Means vs. Miami, Jan. 8, 1995 Chuck Muncie at Miami, Jan. 2, 1982 (OT)

# Most Yardage, Career

- 510 Chuck Muncie, 1980-84
- 380 Paul Lowe, 1960-68
- 278 LaDainian Tomlinson, 2004-07

# Most Yardage, Game

- 206 Keith Lincoln vs. Boston, Jan. 5, 1964
- 165 Paul Lowe at Houston, Jan. 1, 1961
- 139 Natrone Means vs. Miami, Jan. 8, 1994

#### Longest Run

- 67t Keith Lincoln vs. Boston, Jan. 5, 1964
- 58t Paul Lowe vs. Boston, Jan. 5, 1964
- 56t Keith Lincoln vs. Boston, Jan. 5, 1964

# Most Touchdowns, Career

- 3 LaDainian Tomlinson, 2004-07 Chuck Muncie. 1980-84
- Natrone Means, 1993-95, 1998-99 Paul Lowe, 1960-68
- 1 (10 players), Last: Billy Volek, 2006-07

# Most Touchdowns, Game

- 2 LaDainian Tomlinson vs. New England, Jan. 14, 2007
- 1 (18 times), Last: Billy Volek at Indianapolis, Jan. 13, 2008

## PASSING

# Most Attempts, Career

- 286 Dan Fouts, 1973-87
- 228 Stan Humphries, 1992-97
- 118 Philip Rivers, 2004-07

# Most Completions, Career

- 159 Dan Fouts, 1973-1987
- 118 Stan Humphries, 1992-97
- 66 Philip Rivers, 2004-07

# Most Attempts, Game

- 53 Dan Fouts at Miami, Jan. 2, 1982 (OT)
- 49 Stan Humphries vs. San Francisco, Jan. 29, 1995
- 47 Stan Humphries vs. Indianapolis, Dec. 31, 1995 Dan Fouts vs. Houston, Dec. 29, 1979

#### Most Completions, Game

- 33 Dan Fouts at Miami, Jan. 2, 1982 (OT)
- 31 Drew Brees vs. New York Jets, Jan. 8, 2005
- 28 Stan Humphries vs. Miami, Jan. 8, 1995

# Pass Rating, Career (minimum 40 att.)

- 101.2 Drew Brees, 2001-04
- 77.5 Philip Rivers, 2004-07
- 76.3 Tobin Rote, 1963-64

## Pass Rating, Game (minimum 10 att.)

- 145.3 Tobin Rote vs. Boston, Jan. 5, 1964
- 133.2 Philip Rivers at Indianapolis, Jan. 13, 2008
- 132.1 John Hadl vs. Boston, Jan. 5, 1964

# Completion Pct., Career (minimum 40 att.)

- .738 Drew Brees, 2001-04
- .559 Philip Rivers, 2004-07
- .556 Dan Fouts, 1973-87

# Completion Pct., Game (minimum 10 att.)

- .738 Drew Brees vs. New York Jets, Jan. 8, 2005
- .737 Philip Rivers at Indianapolis, Jan. 13, 2008
- .667 Tobin Rote vs. Boston, Jan. 5, 1964

#### Most Yardage, Career

- 2,125 Dan Fouts, 1973-87
- 1,347 Stan Humphries, 1992-97
- 997 Philip Rivers, 2004-07

# Most Yardage, Game

- 433 Dan Fouts at Miami, Jan. 2, 1982 (OT)
- 336 Dan Fouts vs. Oakland, Jan. 11, 1981
- 333 Dan Fouts at Pittsburgh, Jan. 9, 1983

# Individual Postseaon Records, continued

# PASSING, cont.

#### Longest Completion

- 58 Philip Rivers vs. New England, Jan. 14, 2007
- 56t Darren Sproles at Indianapolis, Jan. 13, 2008
- 55t Dan Fouts vs. Oakland, Jan. 11, 1981

#### Most Touchdowns, Career

- 12 Dan Fouts, 1973-87
- 6 Stan Humphries, 1992-97
- 4 Philip Rivers, 2004-07

# Most Touchdowns, Game

- 3 (3 times), Last: Philip Rivers at Indianapolis, Jan. 13, 2008
- 2 (5 times), Last: Drew Brees vs. New York Jets, Jan. 8. 2005
- 1 (7 times), Last: Philip Rivers vs. Tennessee, Jan. 6, 2008

# Most Interceptions, Career

- 16 Dan Fouts, 1973-87
- 13 Stan Humphries, 1992-97
- 6 Jack Kemp, 1960-62

# Most Interceptions, Game

- 5 Dan Fouts at Miami, Jan. 16, 1983 Dan Fouts vs. Houston, Dec. 29, 1979
- 4 (3 times), Last: Stan Humphries vs. Indianapolis, Dec. 31, 1995
- 2 (9 times), Last: Philip Rivers at New England, Jan. 20, 2008

## Lowest Pct. Interceptions, Career

- .024 Drew Brees, 2001-04
- .042 Philip Rivers, 2004-07
- .049 Tobin Rote, 1963-64

# **PASS RECEIVING**

#### Most Receptions, Career

- 39 Ronnie Harmon, 1990-95
- 30 Charlie Joiner, 1976-86
- 28 Kellen Winslow, 1979-87

# Most Receptions, Game

- 13 Kellen Winslow at Miami, Jan. 2, 1982 (OT)
- 10 Ronnie Harmon vs. Indianapolis, Dec. 31, 1995
- 9 (4 times), Last: Eric Parker vs. New York Jets, Jan. 8, 2005

# Most Yardage, Career

- 539 Charlie Joiner, 1976-86
- 470 Ronnie Harmon, 1990-95
- 380 Kellen Winslow, 1979-87

# Most Yardage, Game

- 166 Kellen Winslow at Miami, Jan. 2, 1982 (OT)
- 133 Ronnie Harmon vs. Indianapolis, Dec. 31, 1995
- 130 Charlie Joiner vs. Oakland, Jan. 11, 1981

#### Most Touchdowns, Career

- 4 Kellen Winslow, 1979-87 Charlie Joiner, 1976-86
- 2 (4 players), Last: Vincent Jackson, 2005-07
- 1 (12 players), Last: Darren Sproles, 2005-07

#### Most Touchdowns, Game

- 2 (3 times), Last: Kellen Winslow at Pittsburgh, Jan. 9, 1983
- 1 (22 times), Last: Darren Sproles at Indianapolis, Jan. 13. 2008

#### INTERCEPTIONS BY

#### Most Interceptions, Career

- 3 Drayton Florence, 2003-07 Glen Edwards, 1978-81
- 2 (4 players), Last: Antonio Cromartie, 2006-07
- 1 (17 players), Last: Quentin Jammer, 2002-07

## Most Interceptions, Game

- 2 (4 times), Last: Glen Edwards vs. Buffalo, Jan. 3, 1981
- 1 (23 times), Last: Quentin Jammer at New England, Jan. 20, 2008

# Most Yardage, Career

- 62 Glen Edwards, 1978-81
- 45 Bud Whitehead, 1961-68
- 40 Darren Carrington, 1991-94

# Most Yardage, Game

- 45 Bud Whitehead vs. Houston, Dec. 24, 1961
- 40 Darren Carrington vs. Kansas City, Jan. 12, 1993
- 35 Bruce Laird vs. Pittsburgh, Jan. 9, 1983 Glen Edwards vs. Miami, Jan. 2, 1982

# **PUNTING**

#### Most Punts, Career

- 24 Mike Scifres, 2003-07
- 13 John Kidd, 1990-94
- 11 Bryan Wagner, 1994

# Most Punts, Game

- 7 Mike Scifres vs. New England, Jan. 14, 2007 John Kidd at Miami, Jan. 10, 1993
- 6 John Kidd vs. Kansas City, Jan. 2, 1993 Paul Maguire vs. Houston, Dec. 24, 1961
- 5 (4 times), Last: Mike Scifres at New England, Jan. 20, 2008

### Most Yardage, Career

- 968 Mike Scifres, 2003-07
- 589 John Kidd, 1990-94
- 474 Bryan Wagner, 1994

## Most Yardage, Game

- 324 John Kidd at Miami, Jan. 10, 1993
- 265 John Kidd vs. Kansas City, Jan. 2, 1993
- 257 John Hadl vs. Buffalo, Dec. 26, 1965

# Average Yardage, Career (minimum 4 punts)

- 45.3 John Kidd, 1990-94
- 43.9 John Hadl, 1962-72
- 43.1 Bryan Wagner, 1994

# Average Yardage, Game (minimum 2 punts)

- 59.0 Mike Scifres at Indianapolis, Jan. 13, 2008
- 54.5 Darren Bennett vs. Indianapolis, Dec. 31, 1995
- 51.4 John Hadl vs. Buffalo, Dec. 26, 1965

#### **PUNT RETURNS**

# Most Returns, Career

- 8 Mike Fuller, 1975-80
- 7 Eric Parker, 2002-06
- 6 Darrien Gordon, 1993-96

# Most Returns, Game

- 5 Eric Parker vs. New England, Jan. 14, 2007
- 4 Nate Lewis at Miami, Jan. 10, 1993
- 3 (5 times), Last: Darren Sproles at New England, Jan. 20, 2008

# Most Yardage, Career

- 99 Mike Fuller, 1975-80
- 63 Wes Chandler, 1981-87
- 45 Eric Parker, 2002-06

# Most Yardage, Game

- 56t Wes Chandler at Miami, Jan. 2, 1982 (OT)
- 41 Mike Fuller vs. Oakland, Jan. 11, 1981
- 35 Nate Lewis vs. Kansas City, Jan. 2, 1993

#### Most Touchdowns, Career

1 Wes Chandler, 1981-87

#### KICKOFF RETURNS

#### Most Returns, Career

- 19 Andre Coleman, 1994-96
- 17 James Brooks, 1981-83
- 10 Darren Sproles, 2005-07



#### Most Returns. Game

- 8 Andre Coleman vs. San Francisco, Jan. 29, 1995
- 6 Andre Coleman vs. Indianapolis, Dec. 31, 1995
- 5 Tim Dwight vs. New York Jets, Jan. 8, 2005 James Brooks at Miami, Jan. 2, 1982

#### Most Yardage, Career

- 483 Andre Coleman, 1994-96
- 276 James Brooks, 1981-83
- 223 Darren Sproles, 2005-07

# Most Yardage, Game

- 242 Andre Coleman vs. San Francisco, Jan. 29, 1995
- 147 Leslie Duncan at Buffalo, Dec. 26, 1964
- 133 Andre Coleman vs. Indianapolis, Dec. 31, 1995

#### Most Touchdowns, Career

1 Andre Coleman, 1994-96

# TEAM POSTSEASON RECORDS

# POINTS SCORED

# Most, Quarter

- 24 at Miami, Jan. 2, 1982 (1Q)
- 21 vs. Boston, Jan. 5, 1964 (1Q)
- 14 (3 times), Last: at Indianapolis, Jan. 13, 2008 (3Q)

#### Most, Quarter, Opponent

- 21 at Miami, Jan. 10, 1993 (2Q)
  - Oakland, Jan. 11, 1981 (1Q)
- 20 at Miami, Jan. 16, 1983 (2Q)
- 17 at Miami, Jan. 2, 1982 (2Q)

# Most, Quarter, Both Teams

- 33 at Miami, Jan. 16, 1983 (2Q)
- 28 (3 times), Last: vs. Indianapolis, Dec. 31, 1995 (2Q)
- 24 at Miami, Jan. 2, 1982 (1Q)

#### Most, Game

- 51 vs. Boston, Jan. 5, 1964
- 41 at Miami, Jan. 2, 1982 (OT)
- 31 at Pittsburgh, Jan. 9, 1983

# Most, Game, Opponent

- 49 San Francisco, Jan. 29, 1995
- 38 at Miami, Jan. 2, 1982 (OT)
- 35 Indianapolis, Dec. 31, 1995

# Most, Game, Both Teams

- 79 at Miami, Jan. 2, 1982 (OT)
- 75 vs. San Francisco, Jan. 29, 1995 61 vs. Oakland. Jan. 11, 1981
  - vs. Boston, Jan. 5, 1964

#### Fewest. Game

- 0 at Miami, Jan. 10, 1993
- vs. Buffalo, Dec. 26, 1965
- 3 vs. Houston, Dec. 24, 1961
- 7 at Cincinnati, Jan. 10, 1982 at Buffalo, Dec. 26, 1964

## Fewest, Game, Opponent

- 0 Kansas City, Jan. 2, 1993
- 6 Tennessee, Jan. 6, 2008
- 10 Boston, Jan. 5, 1964
  - Houston, Dec. 24, 1961

#### Fewest, Game, Both Teams

- 13 vs. Houston, Dec. 24, 1961
- 17 vs. Kansas City, Jan. 2, 1993
- 23 Tennessee, Jan. 6, 2008
  - vs. Buffalo, Dec. 26, 1965

#### **TOUCHDOWNS**

#### Most. Game

- 7 vs. Boston, Jan. 5, 1964
- 5 at Miami, Jan. 2, 1982 (OT)
- 4 at Indianapolis, Jan. 13, 2008 at Pittsburgh, Jan. 9, 1983

# Most, Game, Opponent

- 7 San Francisco, Jan. 29, 1995
- 5 Indianapolis, Dec. 31, 1995
  - at Miami, Jan. 2, 1982 (OT)
- 4 (4 times), Last: at Miami, Jan. 10, 1993

# Most, Game, Both Teams

- 10 vs. San Francisco, Jan. 29, 1995
  - at Miami, Jan. 2, 1982 (OT)
- 8 at Pittsburgh, Jan. 9, 1983
  - vs. Boston, Jan. 5, 1964
- 7 (3 times), Last at Indianapolis, Jan. 13, 2008

# **POINTS AFTER TOUCHDOWN**

# Most. Game

- 6 vs. Boston, Jan. 5, 1964
- 5 at Miami, Jan. 2, 1982 (OT)
- 4 at Indianapolis, Jan. 13, 2008
  - at Pittsburgh, Jan. 9, 1983

# Most, Game, Opponent

- 7 San Francisco, Jan. 29, 1995
- 5 (2 times), Last: Indianapolis, Dec. 31, 1995
- 4 (4 times), Last: at Miami, Jan. 10, 1993

# Most, Game, Both Teams

- 10 vs. San Francisco, Jan. 29, 1995
  - at Miami, Jan. 2, 1982 (OT)
- 8 at Pittsburgh, Jan. 9, 1983
- 7 (4 times), Last: at Indianapolis, Jan. 13, 2008

# TWO-POINT CONVERSIONS

# Most, Game

2 vs. San Francisco, Jan. 29, 1995

# Most, Game, Opponent

New England, Jan. 14, 2007

## FIELD GOALS

#### Most. Game

- 3 at Houston, Jan. 1, 1961
- 2 (5 times), Last: vs. Indianapolis, Dec. 31, 1995
- 1 (7 times), Last: vs. N.Y. Jets, Jan. 8, 2005

# Most, Game, Opponent

- 4 at New England, Jan. 20, 2008
- 3 (2 times), Last: New England, Jan. 14, 2007
- 2 (6 times), Last: vs. N.Y. Jets, Jan. 8, 2005

# Most, Game, Both Teams

- 4 (3 times), Last: at New England, Jan. 20, 2008
- 3 (6 times), Last: vs. Tennessee, Jan. 6, 2008
- 2 (8 times), Last: vs. Indianapolis, Dec. 31, 1995

# FIRST DOWNS

# Most, Game

- 33 at Miami, Jan. 2, 1982 (OT)
- 29 at Pittsburgh, Jan. 9, 1983
- 28 vs. Miami. Jan. 8. 1995

# Most, Game, Opponents

- 29 at Miami, Jan. 16, 198328 vs. San Francisco. Jan. 29, 1995
- 26 at Pittsburgh, Jan. 9, 1983



# FIELD GOALS, cont.

#### Most, Game, Both Teams

- 58 at Miami, Jan. 2, 1982 (OT)
- 55 at Pittsburgh, Jan. 9, 1983
- 49 at Indianapolis, Jan. 13, 2008

#### Fewest, Game

- 10 at Miami, Jan. 10, 1993
- 12 vs. Buffalo, Dec. 26, 1965
- 13 at Pittsburgh, Jan. 15, 1995

# Fewest, Game, Opponents

- 14 vs. Buffalo, Dec. 26, 1965 vs. Buffalo, Jan. 5, 1964
- 15 (2 times), Last: Tennessee, Jan. 6, 2008
- 17 (4 times), Last: vs. Miami, Jan. 8, 1995

# Fewest, Game, Both Teams

- 26 Buffalo, Dec. 26, 1965
- 28 at Miami, Jan. 10, 1993
- 32 Tennessee, Jan. 6, 2008

# FIRST DOWNS, RUSHING

# Most, Game

- 12 vs. New England, Jan. 14, 2007 Miami. Jan. 8, 1995
- 11 (4 times), Last: vs. N.Y. Jets, Jan. 8, 2005
- 10 at Miami, Jan. 2, 1982 (OT)

# Most, Game, Opponent

- 15 at Miami, Jan. 16, 1983
- 13 at New England, Jan. 20, 2008
- 12 at Buffalo, Dec. 26, 1964

#### Most, Game, Both Teams

- 20 at Miami, Jan. 16, 1983
- 19 (2 times), Last: at Cincinnati, Jan. 10, 1982

# 17 (3 times), Last: at New England, Jan. 20, 2008 **Fewest, Game**

- 3 at Miami, Jan. 10, 1993
- 4 (3 times), Last: at New England, Jan. 20, 2008
- 5 (4 times), Last vs. Tennessee, Jan. 6, 2008

# Fewest, Game, Opponent

- 2 Miami, Jan. 8, 1995
- 3 (3 times), Last: New England, Jan. 14, 2007
- 4 (4 times), Last: at Indianapolis, Jan. 13, 2008

#### Fewest, Game, Both Teams

- 8 (2 times), Last: at Indianapolis, Jan. 13, 2008
- 9 Buffalo, Dec. 26, 1965
- 11 Tennessee, Jan. 6, 2008

# FIRST DOWNS, PASSING

# Most, Game

- 21 at Miami, Jan. 2, 1982 (OT)
- 20 Indianapolis, Dec. 31, 1995
- 19 at Pittsburgh, Jan. 9, 1983

## Most, Game, Opponent

- 21 at Indianapolis, Jan. 13, 2008
  - at Miami, Jan. 2, 1982 (OT)
- 19 at Pittsburgh, Jan. 9, 1983
- 17 (2 times), Last: vs. San Francisco, Jan. 29, 1995

# Most, Game, Both Teams

- 42 at Miami, Jan. 2, 1982
- 38 at Pittsburgh, Jan. 9, 1983
- 35 at Indianapolis, Jan. 13, 2008

#### Fewest, Game

- 7 (5 times), Last: at Miami, Jan. 10, 1993
- 8 (2 times), Last: at Pittsburgh, Jan. 15, 1995
- 9 (3 times), Last: vs. New England, Jan. 14, 2007

# Fewest, Game, Opponent

- 5 Houston, Dec. 29, 1979
- 8 (3 times), Last: at Buffalo, Dec. 26, 1964
- 9 (5 times), Last: vs. Tennessee, Jan. 6, 2008

#### Fewest, Game, Both Teams

- 15 at Buffalo, Dec. 26, 1964
- 16 (3 times), Last: at Miami, Jan. 10, 1993
- 17 Kansas City, Jan. 2, 1993 Boston, Jan. 5, 1964

# **TOTAL NET YARDS GAINED**

# Most, Game

- 601 Boston, Jan. 5, 1964
- 564 at Miami, Jan. 2, 1982 (OT)
- 479 at Pittsburgh, Jan. 9, 1983

## Most, Game, Opponent

- 466 at Miami, Jan. 2, 1982 (OT)
- 449 San Francisco, Jan. 29, 1995
- 446 at Indianapols, Jan. 13, 2008

# Most, Game, Both Teams

- 1,030 at Miami, Jan. 2, 1982 (OT)
- 901 at Pittsburgh, Jan. 9, 1983
- 862 Boston, Jan. 5, 1964

#### NET YARDS GAINED RUSHING

# Most, Game

- 309 Boston, Jan. 5, 1964
- 202 Miami, Jan. 8, 1995
- 192 Kansas City, Jan. 2, 1993

## Most, Game, Opponent

- 219 at Buffalo, Dec. 26, 1964
- 214 at Miami, Jan. 16, 1983
- 178 Indianapolis, Dec. 31, 1995

# Most, Game, Both Teams

- 384 Boston, Jan. 5, 1964
- 343 at Buffalo, Dec. 26, 1964
- 323 Indianapolis, Dec. 31, 1995

# **NET YARDS GAINED PASSING**

# Most, Game

- 415 at Miami, Jan. 2, 1982 (OT)
- 351 Oakland, Jan. 11, 1981
- 333 at Pittsburgh, Jan. 9, 1983

# Most, Game, Opponent

- 402 at Indianapolis, Jan. 13, 2008
- 388 at Miami, Jan. 2, 1982 (OT)
- 349 at Pittsburgh, Jan. 15, 1995

#### Most, Game, Both Teams

- 803 at Miami, Jan. 2, 1982 (OT)
- 714 at Indianapolis, Jan. 13, 2008
- 658 at Pittsburgh, Jan. 9, 1983





# YEAR-BY-YEAR STATISTICS

Billy Volek came off the bench to lead the Chargers to an improbable 28-24 win over the Indianapolis Colts in the AFC Divisional Playoffs. Subbing for an injured Philip Rivers, Volek's one-yard touchdown on a quarterback sneak late in the fourth quarter proved to be the game's deciding score.



# 2007 REGULAR SEASON STATISTICS

† Local Television Blackout Lifted

	elevision								
(11-5 Ov Home (7-	erall) Fi ·1); Aw	irst A ay (4-	FC W 4); Po	est - N stsea:	lorv Tur son (2-1	ner .)			
Date 09/09 09/16 09/23 09/30 10/07 10/14 10/28 11/04 11/11 11/18 11/25 12/02 12/09 12/16 AFC Wile 01/06	W/L W L L W W L W L W W L W W W W W W W	\$\text{Scc} 144 \\ 144 \\ 244 \\ 285 \\ 385 \\ 311 \\ 133 \\ 244 \\ 255 \\ 25 \\ 367 \\ 377 \\ 387 \	ore 4-3 4-38 4-31 5-30 1-3 3-14 5-10 7-35 3-21 4-10 3-17 (1-3-1) 1-3-17 (1-3-1) 1-3-17		Oppoc Chica @ Ne @ Gri Kansa @ De Oakla Hous @ Mi Indiar @ Jao Baltir @ Ka @ Ter Detro	onent go w Englan een Bay as City nver and ton nnesota napolis cksonville nore nsas City nnessee it er kland	d		Att. 67,837 68,756 70,733 65,175 76,879 67,523 60,439 63,043 67,726 66,732 63,337 74,874 66,505 65,477 61,706 65,640
01/13	sional F W	layo1 28	t <b>ts</b> 3-24		@ Inc	lianapolis			56,950
<b>AFC Cha</b> 01/20	mpions L		<b>ame</b> 2-21		@ Ne	w Englan	d		68,756
Team Sta	tistics	VAVAIC				Charge:	rs	Орр	onents 297
Pas Pere Ard Ard Ath TIME OF TOTAL NI Ard	hing sing sing sing sing sing sing sing s	Made Pct. Made Pct. Made Pct. SSION SSION SSION SSION SSION SSION SING SING SING SING SING SING SING SIN	e/Att			10 15 15 16 16 16 16 16 16 16 16 17 17 17 17 17 17 17 17 17 17 17 17 17	.48643000043019455805177656189928	55 66 8	89 185 23 33/2/11 39/26 30:10 5124 320.3 1013 5.1 1712 107.0 416 3412 213.3 60.9 9/42.9 9/37.4 6/665 27/18 35 10 36 36 36 36 36 36 36 36 36 36
Score by C Chargers Opponen				Q1 119 47	Q2 116 84	<b>Q3</b> <b>93</b> 69	<b>Q4</b> <b>78</b> 84	<b>OT</b> <b>6</b> 0	PTS. 412 284
Scoring Kaeding Tomlinsor Gates Chambers Sproles Cromartie V. Jacksor Davis Manumal Neal Phillips Rivers Siler Tucker Turker Turker Chargers Opponen	n S S n euna	<b>TD</b> 0 18 9 4 4 3 3 1 1 1 1 1 4 9 35	RU 0 15 0 0 0 0 0 0 0 1 0 0 1 1 9	PA 0 3 9 4 0 0 0 1 1 1 0 0 0 0 0 0 0 22 20	RT 0 0 0 0 0 0 0 0 0 0 0 0 0 0 0 0 0 0 0	PAT 46/46 0/0 0/0 0/0 0/0 0/0 0/0 0/0 0/0 0/0 0/	FG 24/27 0/0 0/0 0/0 0/0 0/0 0/0 0/0 0/0 0/0 0/	S	PTS. 118 108 54 24 18 18 6 6 6 6 6 6 412 284

2-Pt. Conversions: Chargers 0-2, Opponents 1-2

Sacks: Merriman 12.5, Phillips 8.5, Olshansky 3.5, Tucker 3.5, Castillo 2.5, Cesaire 2.5, Cooper 2, Birgham 1.5, Harris 1.5, Hart 1, Polk 1, Weddle 1, Wilhelm 1, Chargers 42, Opponents 24

Fumbles/Lost: Rivers 11/6, Chambers 1/0, Davis 1/0, Neal 1/0, Sproles 1/0, Turner 1/1. Volek 1/1

Passing	Att.	Comp.	Yds.	Comp.%	Yds./Att.
Rivers	460	277	3152	.602	6.85
Volek	10	3	6	.300	0.60
Tomlinson	1	1	17	1.000	17.00
Chargers	471	281	3175	.597	6.74
Opponents	555	338	3684	.609	6.64

Rushing Tomlinson Turner Sproles Rivers Neal Chambers Davis Pinnock Volek Chargers Opponents		No. 315 71 37 29 13 2 4 11 485 416	Yds. 1474 316 164 33 32 17 9 1 -7 2039 1712	Av. 4. 4. 4. 1. 2. 8. 3. 0 4. 4. 4.	7 5 4 1 5 5 0 3 6	Long 49 74t 34 10 10 9 6 5 0 74t 64t	TD 15 1 2 1 0 0 0 0 0 19
Receiving Gates Chambers Tomlinson V. Jackson Davis Manumaleuna Sproles Naanee Neal Floyd Turner Osgood Pinnock Chargers Opponents		No. 75 35 60 41 20 10 10 8 8 7 4 2 1 281 338	Yds. 984 555 475 623 188 86 31 69 23 97 16 23 5 3175 3684	Ave 133 155 77 155 99 88. 33 8 44 111. 55 11. 10.	1 9 9 9 9 2 4 6 1 6 9 9 0 5 0 0 5 0 3	49t 44 36 45 18 40 14 22 9 25 12 15 5 <b>49t</b>	TD 9 4 3 3 3 1 1 0 0 0 0 1 0 0 0 0 0 0 0 0 0 0
Interceptions Cromartie Hart McCree Wilhelm Phillips Cooper Florence Jammer Olshansky Weddle Chargers Opponents		No. 10 5 3 3 2 2 2 1 1 1 30 16	Yds. 144 73 20 11 36 23 4 0 0 0 0 <b>311</b> 283	Avy 14. 14. 6. 3. 18. 11. 2. 0. 0. 0. 10.	4 6 7 7 7 0 5 0 0 0 0	70t 22 19 7 18t 18 4 0 0 0 <b>70t</b> 66t	10000000000000000000000000000000000000
Punting Scifres Chargers Opponents	No. 81 <b>82</b> 69	Yds. 3735 <b>3735</b> 2961	<b>Avg.</b> 46.1 <b>45.5</b> 42.9	Net 39.6 <b>39.6</b> 37.4	<b>TB</b> 9 <b>9</b> 5	36 36 16	<b>Lg. B</b> 70 1 <b>70 1</b> 81 0
Punt Returns Sproles Davis Osgood Chargers Opponents		<b>Ret.</b> 24 6 2 <b>32</b> 29	FC 2 6 0 <b>8</b> 19	Yds. 229 52 0 <b>281</b> 311	Avg 9.5 8.7 0.0 <b>8.8</b> 10.7	7 2 7 2 8 4	5t 1 4 0 0 0 <b>5t 1</b>
Kickoff Return Sproles Turner Cromartie Manumaleuna Neal Chargers Opponents	ns	Ret. 37 6 3 1 1 48 75	Yds. 1008 139 67 6 4 <b>1224</b> 1566	23 22 6 4 <b>25</b>	.2 .2 .3 .0 .0	89t 28 26 6 4 <b>89t</b> 62	TD 1 0 0 0 0 0 1
Field Goals Kaeding Chargers Opponents		0/0 1: 0/0 1:	<b>10-29</b> 1/11 <b>1/11</b> 6/8	<b>30-39</b> 5/6 <b>5/6</b> 2/2	40 7/ 7/ 4/	8 <b>8</b>	50+ 1/2 1/2 1/2

Kaeding: (33B) () (44G) (24G,51G,38G) (26G,45G) (50N) () (36G) (33G) (23G) (27G,46G,41G,41G) (25G, 45N) (20G) (22G,22G,45G) (40G,23G,29G) (36G,31G, 24G)

Defensive Tackles (solo-ast-total-pd-ff-fr-tfl): Cooper 89-90-179-6-2-2-3, Wilhelm 78-66-144-4-0-0-4, Hart 77-32-109-90-1-4, Merriman 63-33-96-51-2-9, Pfillips 62-25-879-3-0-2, McCree 51-24-75-61-1-0. Olchansky 32-37-69-33-0-2, Jammer 56-10-66-10-0-1-1, Florence 54-12-66-10-0-1-3, Bingham 32-26-58-00-0-2, Williams 34-19-53-2-1-1-3, Cesaire 25-25-50-31-0-0, Weddle 41-7-48-6-00-3, Cornardia 33-8-4-1-80-1-0, Castillo 21-18-39-1-0-0-2, McKinney 15-20-35-1-0-0-1, Polk 14-11-25-1-1-0-0, Harris 8-11-19-0-1-0, Coordon 4-4-8-1-0-0-0, Tucker 5-2-7-0-2-1-0, Siler 2-4-6-0-0-0-1, Gregory 2-0-2-1-0-0-0

Special Teams Tackles (solo-ast-total): Sier 18-3-21, Osgood 12-2-14, Dobbins 11-1-12, Polk 11-1-12, Gregory 8-1-9, Gordon 6-2-8, Harris 6-2-8, Cromatie 6-1-7, Tucker 6-0-6, Weddie 6-0-6, Hart 3-0-3, Prnnock 2-1-3, Turner 2-1-3, McCree 2-0-2, Kaeding 1-0-1, Rayner 1-0-1, Nannee 0-1-1

TD	TD%	Int.	Int.%	Long	Sack/Lost	Rating
21	.046	15	.033	49t	22/163	82.4
0	.000	1	.100	4	2/7	0.0
1	1.000	0	.000	17t	0/0	158.3
22	.047	16	.034	49t	24/170	81.3
20	.036	30	.054	57t	42/272	70.0

# YEAR-BY-YEAR STATISTICS, 1960-2007



# 2006 FINAL STATISTICS

† Local Television Blackout Lifted

(14-2 Overall) First AFC West - Marty Schot	enheimer
Home (0-0), Augus (6-3), Bostsonson (0-1)	

Home (8-0); Away (6-2); Postseason (0-1)								
Date by ML         Score (Opponent)           09/11         W         27-0         © Oakland           09/17         W         40-7         Tennessee †           10/01         L         13-16         ® Baltimore           10/15         W         48-19         @ San Francisco           10/22         L         27-30         @ Kansas City           10/29         W         38-24         St. Louis †           11/102         W         38-25         Cleveland †           11/12         W         49-41         @ Cincinnati           11/19         W         35-27         @ Deriver           11/26         W         21-14         Oakland         †           12/10         W         24-21         @ Buffalo         12/10           12/17         W         20-9         Kansas City †         12/24           12/24         W         20-17         @ Seattle           AFC Divisional Playoffs         Arizona †         AFC Divisional Playoffs								Att. 52,578 54,344 70,743 57,7837 77,752 66,598 55,558 55,558 56,105 53,361 57,514 66,583 58,174 66,492
		1-24		New	England		(	58,810
3rd Do 4th Do 4th Do TIME OF POS TOTAL NET \ Avg. Pe Total PI Avq. Pe NET YARDS F Avg. Pe Total R NET YARDS F Avg. G S Avg. Pe Sacked Gross \ Att./Co Comple	DOWNS  I wish Made win Pet. win: Made win Pet. SSESSION Win Pet. SSESSION Win Pet. SSESSION Win Game W	e/Att	Chargers 321 321 321 321 321 321 321 321 321 321					285 87 178 20 8/213 .366 6/17 .353 28:21 4825 301.6 985 4.613 100.8 386 321.2 200.8 51/351 3563
Score by Quar Chargers Opponents	ters		<b>Q1</b> <b>85</b> 66	<b>Q2</b> <b>137</b> 74	<b>Q3</b> <b>94</b> 81	<b>Q4</b> <b>176</b> 82	<b>OT</b> <b>O</b>	<b>PTS. 492</b> 303
Scoring Tomlinson Kaeding Gates Jackson Floyd Manumaleun Turner Dobbins Harris McCree Neal Whitehurst Chargers Opponents 2-Pt Conver	2 1 1 1 1 59 33	RU 28 0 0 0 0 2 0 0 0 1 1 32 13	PA 3 0 9 6 3 3 0 0 0 0 0 0 0 0 0 0 0 0 0 0 0 0 0	RT 0 0 0 0 0 0 0 0 1 1 1 0 0 0 3 1 1	PAT 0/0 58/58 0/0 0/0 0/0 0/0 0/0 0/0 0/0 0/0 0/0 0/	FG 0/0 26/29 0/0 0/0 0/0 0/0 0/0 0/0 0/0 0/0 0/0 0/	<b>S</b> 0 0 0 0 0 0 0 0 0 0 0 0 0 0 0 0 2	PTS. 186 136 54 38 18 18 12 6 6 6 492 303

**2-Pt. Conversions**: Jackson, **Chargers 1-1**, Opponents 0-1

Sacks: Merriman 17, Phillips 11.5, Castillo 7, Cesaire 4, Godfrey 4, Harris 3, Cooper 2.5, Edwards 2.5, Polk 2, Williams 2, Bingham 1.5, Olshansky 1.5, Robinson 1.5, McCree 1, Chargers 61, Opponents 28

Special Teams Tackles (solo-ast-total): Hart 20-2-22, Polk 15-4-19, Dobbins 16-2-18, Wilhelm 12-3-15, Gregory 8-4-12, Cromartle 8-2-10, Osgood 72-9, Seading 5-0-5, Binn 4-1-5, Cooper 13-4, Camarillo 3-0-3, Turner 3-0-3, Jue 2-1-3, Florence 2-0-2, Jammer 2-0-2, Floyd 1-0-1, Harris 1-0-1, Kiel 1-0-1, Ackson 0-1-1

Passing	Att.	Comp.	Yds.	Comp.%	Yds./Att.
Rivers	460	284	3388	61.7	7.37
Tomlinson	3	2	20	66.7	6.67
Volek	2	1	4	50.0	2.00
Scifres	1	0	0	0.0	0.00
Chargers	466	287	3412	61.6	7.32
Opponents	538	307	3563	57.1	6.62

Rushing Tomlinson Turner Neal Rivers Pinnock Parker Jackson Whitehurst McCardell Manumaleuna Volek Scifres Chargers Opponents		No. 348 80 29 48 4 2 3 2 1 1 522 386	Yds. 1815 502 140 49 25 19 16 13 8 1 -3 -7 2578 1613	64 11 66 99 56 88 11 -1	.3 .8 .0 .3 .5 .3 .5 .0 .0	14	5t 33 33 34 4t 33 11 12 7	<b>TD</b> 28 2 1 0 0 0 1 0 0 32 13
Receiving Gates Tomlinson Parker McCardell Jackson Neal Floyd Manumaleuna Turner Chargers Opponents		No. 71 56 48 36 27 17 15 14 3 287 307	Yds. 924 508 659 437 453 83 210 91 47 <b>3412</b> 3563	13 12 16 4 14	.0 .1 .7 .1 .8 .9 .0 .5		7t 1t 8 8 8 5 1 5 6 1	7D 9 3 0 0 6 0 3 3 0 <b>24</b> 19
Interceptions Jammer Hart Florence Edwards Merriman Castillo McCree Chargers Opponents		No. 4 3 3 1 1 1 16 9	Yds. 57 37 24 11 10 1 0 140 105	10 10 0	.3 .0 .7 .0 .0	10	5 2 3 3 3 3 1 1	TD 0 0 0 0 0 0 0 0 1
Punting Scifres Chargers Opponents	No. 69 <b>69</b> 88	<b>Yds.</b> 2893 <b>2893</b> 3923	Avg. 41.9 41.9 44.6	<b>Net</b> 38.2 <b>38.2</b> 38.6	<b>TB</b> 2 <b>2</b> 7	1-20 35 35 23	<b>Lg</b> 7 <b>7</b> 7	1 0 1 0
Punt Returns Parker McCardell Gordon Chargers Opponents		<b>Ret.</b> 37 5 3 <b>45</b> 27	FC 15 7 1 <b>23</b> 19	Yds. 331 39 12 <b>382</b> 216	7	<b>.9</b> .8 .0 <b>.5</b>	<b>Lg.</b> 50 12 6 <b>50</b> 81	TD 0 0 0 0
Kickoff Return Turner Cromartie Neal Gordon Parker Manumaleuna Withrow Chargers Opponents	is.	<b>Ret.</b> 36 10 3 2 2 1 1 <b>55</b> 90	Yds. 954 297 11 55 19 14 0 1350	26 29 27 27 14 (	<b>/g.</b> 5.5 9.7 7.5 9.5 4.0 0.0 <b>1.5</b>	3. 1. 1.	8 1 7 2 2 4 0	TD 0 0 0 0 0 0 0
Field Goals Kaeding Chargers Opponents		0/0 <b>0/0</b> 0/0	<b>20-29</b> 7/7 <b>7/7</b> 5/5	<b>30-39</b> 11/12 <b>11/12</b> 10/11	-	<b>0-49</b> 7/9 <b>7/9</b> 5/7	50 1/1 1/1 2/3	L <b>L</b>

Kaeding; (476,29G) [286,316,356,44G) [346,546,40N) [286,336,22G) [246,44G) [396,316,47N] [31G] [29G] [] [] [] [42G,36N] [34G,35G] [30G,22G] [46G,40G) [47G,35G]

**Defensive Tackles (solo-ast-total-pd-ff-fr-tf)**: Edwards 97-73-170-82-1-2. Jammer 77-12-89-17-01-0. Williams 44-40-84-2-0-0-2. Cooper 41-41-82-21-0-1. McCree 51-29-80-5-0-1-2. Kie 47-32-79-2-1-1-4. Godfrey 45-31-76-2-2-0-4. Merriman 46-20-66-8-4-1-4. Florence 51-12-63-16-0-0-1. Phillips 48-15-63-8-4-2-6. Castillo 25-27-52-1-0-1-2. Olsharsky 23-27-50-1-0-1-2. Cesaire 27-20-47-1-1-0-2. Polik 257-32-0-0-0-1. Hart 21-6-27-8-1-1-1. Harris 15-10-25-31-2-2. Bingham 71-32-00-0-0-0. Robinson 79-16-3-0-0-0. Un 13-21-5-50-0-1. Wilhelm 6-8-14-3-0-0-1. Cromartie 9-2-11-5-0-0. Dobbins 0-4-0-0-0. McKinney 1-1-2-1-0-0-0. Gbaja-Blamila 1-0-1-0-0-0. Gordon 1-0-1-0-0-0. Gregony 0-0-0-1-0-0-0

<b>TD</b>	<b>TD%</b> 4.8	Int.	Int.%	Long 57t	Sack/Lost 27/144	Rating 92.0
2	66.7	ő	0.0	19t	0/0	125.0
0	0.0	0	0.0	4	1/6	56.3
0	0.0	0	0.0	0	0/0	39.6
24	5.2	9	1.9	57t	28/150	93.0
19	3.5	16	3.0	74t	61/351	76.6



# 2005 FINAL STATISTICS

(9-7 Overall) Third AFC West - Marty Schottenheimer Home (4-4); Away (5-3)
---

Date 09/11 09/18 09/25 10/02 10/10 10/16 10/23 11/06 11/27 12/04 12/11 12/18	<b>W/L</b> L W W L W W L W W W W W W W W W W W W	Score 24-28 17-20 45-23 41-17 22-24 27-14 17-20 28-20 31-26 48-10 23-17 OT 34-10 21-23 26-17 7-20	Opponent Dallas † © Denver New York Giants † © New England Pittsburgh † © Oakland © Philadelphia Kansas Gily † © New York Jets Buffalo † © Washington Oakland † Miami † © Indianapolis © Kansas Giry	Att. 67,679 75,310 65,373 68,756 68,537 52,666 67,747 65,750 77,662 65,602 84,930 66,436 65,026 57,389
12/24 12/31	L	7-20 7-23	@ Kansas City Denver †	75,956 65,513
Team Sta	tistics		Chargers	Opponents

TOTAL FIRST DOWNS			Cnarger 33		Орр	306
Rushing			110	5		90
Passing			19	1		189
Penalty			30	)		27
3rd Down: Made/Att			88/20			79/212
3rd Down Pct.			.42			.373
4th Down: Made/Att			11/1			10/20
4th Down Pct.			.64			.500
TIME OF POSSESSION			31:3			28:26
TOTAL NET YARDS			556			4948
Avg. Per Game			347.			309.3
Total Plays			102.			999
Avg. Per Play			5.4			5.0
NET YARDS RUSHING			207.			1349
Avg. Per Game			129.			84.3
Total Rushes			46			386
NET YARDS PASSING			349			3599 224 9
Avg. Per Game			218.4			46/289
Sacked/Yards Lost Gross Yards			373			3888
Att./Completions			526/33		E 4	57/338
Completion Pct.			64			.596
Had Intercepted			10			10
PUNTS/AVERAGE			71/43.		7	8/42.0
NET PUNTING AVG.			71/38.0			8/37.6
PENALTIES/YARDS			110/89			10/831
FUMBLES/BALL LOST			22/1	2	-	23/10
TOUCHDOWNS			5			36
Rushing			2.			14
Passing			2	7		20
Returns				2		2
Score by Quarters	Ω1	Ω2	03	04	OΤ	PTS

Passing Returns					27 2					
Score by Quarter Chargers Opponents	rs		<b>Q1</b> <b>93</b> 36	<b>Q2</b> <b>139</b> 126	<b>Q3</b> <b>74</b> 77	<b>Q4</b> <b>106</b> 73	<b>OT 6</b> 0	PTS. 418 312		
Scoring Tomlinson Kaeding Gates McCardell Parker Turner Hart Brees Caldwell Neal Peelle Chargers Opponents	TD 20 0 10 9 3 3 2 1 1 1 1 51 36	RU 18 0 0 0 0 3 0 1 0 0 0 2 2 14	PA 2 0 10 9 3 0 0 0 1 1 1 1 27 20	RT 0 0 0 0 0 0 0 0 0 0 0 0 0 0 0 0 0 0 0	PAT 0/0 49/49 0/0 0/0 0/0 0/0 0/0 0/0 0/0 0/0 0/0 0/	FG 0/0 21/24 0/0 0/0 0/0 0/0 0/0 0/0 0/0 0/0 0/0 0/	S 0 0 0 0 0 0 0 0 0 0 0 0 0 0 0 0 0 0 0	PTS. 120 112 60 54 18 18 12 66 66 66 418		

# 2-Pt. Conversions: Chargers 0-1, Opponents 0-1

Sacks: Merriman 10.0, Phillips 7.0, Foley 4.5, Scott 4.5, Castillo 3.5, Edwards 3.0, Olshansky 3.0, Leber 2.0, Cooper 1.5, Cesaire 1.0, Davis 1.0, Fletcher 1.0, Godfrey 1.0, Harris 1.0, Kiel 1.0, Wilhelm 1.0, Chargers 46.0, Opponents

Special Teams Tackles (solo-ast-total): Milligan 14-7-21, Osgood 14-5-19, Phillips 15-0-15, Wilhelm 12-3-15, Hart 8-3-11, Cooper 9-0-9, Harris 6-2-8, Jue 4-1-5, Turner 4-0-4, Kaeding 3-0-3, Prinnock 3-0-3, Wilson 3-0-3, Merriman 2-1-3, Davis 2-0-2, Jammer 2-0-2, Peelle 2-0-2, Scirres 2-0-2, Binn 1-0-1, Caldwell 1-0-1, Fletcher 1-0-1, Jackson 1-0-1, Neal 1-0-1

Rushing Tomlinson Turner Neal Parker Sproles Brees Caldwell McCardell Osgood Pinnock Rivers Chargers Opponents		No. 339 57 29 4 8 21 2 2 1 1 465 386	Yds. 1462 335 98 55 50 49 10 6 4 4 -1 2072 1349	Avg. 4.3 5.9 3.4 13.8 6.3 2.3 5.0 4.0 4.0 4.0 4.5 3.5	Long 62 83t 9 30 21 9 7 3 4 -1 83t 46	TD 18 3 0 0 0 1 0 0 0 22 14
Receiving Gates McCardell Parker Tomlinson Caldwell Neal Peelle Jackson Sproles Osgood Chargers Opponents		No. 89 70 57 51 28 24 11 3 3 2 2 338 338	Yds. 1101 917 725 370 352 145 38 59 10 21 3738 3888	Avg. 12.4 13.1 12.7 7.3 12.6 6.0 3.5 19.7 3.3 10.5 11.1	Long 38 54 49 41 43 21 11 21 6 15 54	TD 10 9 3 2 1 1 1 0 0 0 2 7 20
Interceptions Jue Edwards Hart Fletcher Jammer Wilhelm Florence Chargers Opponents		No. 3 2 1 1 1 1 1 1 10 16	Yds. 28 15 110 19 14 10 9 205 230	Avg. 9.3 7.5 110.0 19.0 14.0 10.0 9.0 <b>20.5</b> 14.4	20 14 70t 19 14 10 9 <b>70t</b>	TD 0 0 2 0 0 0 0 0 2 1
Punting Scifres Chargers Opponents	No. 71 <b>71</b> 78	Yds. 3104 <b>3104</b> 3274	<b>Avg.</b> 43.7 <b>43.7</b> 42.0	Net TI 38.0 8 38.0 8 37.6	25 3 <b>25</b>	.g. B 71 0 <b>71 0</b> 55 0
Punt Returns Parker Sproles McCardell Chargers Opponents		Ret. 18 18 3 <b>39</b> 26	FC 9 5 3 <b>17</b> 19	106 108	Avg. Lg. 5.9 15 6.0 23 10.3 14 6.3 23 9.4 52	<b>TD</b> 0 0 0 0 <b>0</b> 0
Kickoff Return Sproles Caldwell Parker Pinnock Turner Chargers Opponents	15	Ret. 63 3 1 1 69 83	Yds. 1528 99 16 24 0 <b>1667</b> 1856	Avg. 24.3 33.0 16.0 24.0 0.0 <b>24.2</b> 22.4	Long 58 60 16 24 0 60 54	TD 0 0 0 0 0 0
Field Goals Kaeding Chargers Opponents		1/1 1/1 3 0/0 8	<b>0-29</b> 3/3 <b>3/3</b> 3/9	<b>30-39</b> 9/9 <b>9/9</b> 6/7	8/11 0, 8/11 0, 5/5 1,	<b>'0</b> '8

Kaedinc; [33G] (42G] (44G) (42G,21G) (34G,32G,41G) (32G,33G) (34G,40B) ( ) (18G) (28G,38G) (42N,46N, 48G) (41G,32G) () (36G,20G,48G,49G) () ()

Defensive Tackles (solo-ast-total-pd-ff-fr-tfl): Edwards 114-40-154-Defensive Tackles (solo-ast-total-pd-ff-fr-ff) Edwards 114-40-154-11-2-0-2, Godfrey 56-22-78-3-1-1-4, Jammer 60-12-72-19-1-0-0, Led 49-10-59-61-0-0, Florence 47-7-54-11-0-0-2, Merriman 41-13-54-5-2-0-7, Williams 40-13-53-4-0-1-8, Gastillo 37-12-49-3-1-0-6, Jue 30-12-22-80-0-0, Foley 28-10-38-3-1-0-2, Hart 26-9-35-6-12-0, Cooper 20-10-30-0-0-0-1, Olshansky 18-11-29-0-0-0-3, Fletcher 20-8-28-5-0-0-1, Davis 23-3-26-3-1-0-1, Cesaire 17-8-25-0-0-0-1, Leber 18-4-22-1-0-1-4, Phillips 18-2-20-2-2-1-3, Wilhelm 13-3-16-1-0-0-0, Robinson 12-2-14-0-0-0, Scott 11-2-13-2-0-0-0, Harris 2-0-2-1-0-0-0, Robinson 1-1-2-0-0-0-0 0, Bingham 1-0-1-0-0-0, McGarrahan 1-0-1-0-0-0, Ball 0-1-1-0-0-0

Passing Brees	Att. 500	Comp. 323	<b>Yds.</b> 3576	Comp.% .646	Yds./Att.	<b>TD</b> 24	<b>TD%</b> .048	<b>Int.</b>	Int.% .030	Long 54	Sack/Lost 27/223	Rating 89.2
Rivers Tomlinson	22	12	115	.545 .750	5.23	0	.000	1	.045	22 26t	3/16 0/0	50.4 153.1
McCardell Chargers	<b>526</b>	338	3738	.643	7.11	0 <b>27</b>	.051	0 <b>16</b>	.030	54	1/4 <b>31/243</b>	89.7
Opponents	567	338	3888	.596	6.86	20	.035	10	.018	56	46/289	84.7

# YEAR-BY-YEAR STATISTICS, 1960-2007



# 2004 FINAL STATISTICS

(12-4 Over	all) First AFC	West - Mart	v Schottenheimer
Home (7-1)	); Áway (5-3)	Postseason	(0-1)

	, (,,	(/	
09/12 09/19 09/26 10/03 10/10 10/17 10/24 10/31 11/07 11/21 11/28 12/05 12/12 12/19 12/26	//L Score  V 27-20  L 28-34  L 13-23  L 13-23  L 34-21  L 20-21  N 42-14  N 43-17  N 34-31  N 20-17  N 34-31  N 21-0  L 31-34-07  N 24-17	Opponent @ Houston New York Jets @ Denwer Tennessee Jacksonville @ Atlanta @ Carolina Oakland † New Orleans @ Oakland @ Kansas City Denwer † Tampa Bay † @ Cleveland @ Indianapolis Kansas City †	Att. 70,255 57,310 74,533 54,006 52,101 70,187 73,096 66,2101 59,662 46,905 77,447 65,395 65,838 72,489 57,330 64,920
	L 17-20 OT	New York Jets	67,536
Third D Fourth Fourth TIME OF POS TOTAL NET Y Avg. Pe Total PI Avg. Pe Total RI NET YARDS P Avg. Pe Sacked Gross Y Attemp Comple	DOWNS 3 3 4 5 5 5 5 5 5 5 5 5 5 5 5 5 5 5 5 5	Chargers 328 131 160 328 131 160 160 160 160 160 160 160 160 160 16	Opponents 320 41 69/196 352 352 13/24 5542 28-30 335.0 991 5,4 1307 81,7 355 4053 29/142 4199 607/372 64/42,4 64/37.0 109/940 19/100 36 155

	3	PTS. 446 313
Scoring TD RII PA RT PAT FG	S F	
Kaeding         0         0         0         0         54/55         20/25           Tomilisson         18         17         1         0         0/0         0/0         0/0           Gates         13         0         13         0         0/0         0/0         0/0           Parker         4         0         4         0         0/0         0/0         0/0           Caldwell         3         3         0         0/0         0/0         0/0         0/0           Chatman         3         3         0         0/0 <th>0 0 0 0 0 0 0 0 0 0 0 0 0 0 0 0 0 0 0</th> <th>775. 114 108 78 24 18 18 12 12 12 12 12 6 6 6 6 6 6 6 6 6 6 6 6 6</th>	0 0 0 0 0 0 0 0 0 0 0 0 0 0 0 0 0 0 0	775. 114 108 78 24 18 18 12 12 12 12 12 6 6 6 6 6 6 6 6 6 6 6 6 6

#### 2-Pt. Conversions: Chargers 0-0, Opponents 2-2

Sacks: Foley 10.0, Phillips 4.0, Williams 4.0, Godfrey 2.0, Leber 2.0, Scott 1.5, Dingle 1.0, D. Edwards 1.0, Fisk 1.0, Kiel 1.0, Olshansky 1.0, Cesaire 0.5, Chargers 29.0, Opponents 21.0

Special Teams Tackles (solo-ast-total): Hart 13-2-15, Milligan 13-2-15, Osgood 13-0-13, Fletcher 11-0-11, Chatman 9-1-10, Cooper 7-2-9, Phillips 7-2-9, Wilhelm 5-3-8, Peelle 4-0-4, Florence 3-1-4, Moreno 3-1-4, Pipens 3-0-3, Butler 0-3-3, Dwight 2-0-2, Kaeding 2-0-2, Layne 2-0-2, Leber 2-0-2, Turner 2-0-2, Binn 1-0-1, Kiel 1-0-1, Polk 1-0-1, Scifres 1-0-1

Passing	Att.	Comp.	Yds.	Comp.%	Yds./Att.
Brees	400	262	3159	.655	7.90
Flutie	38	20	276	.526	7.26
Rivers	8	5	33	.625	4.13
Tomlinson	2	1	38	.500	19.00
McCardell	1	0	0	.000	0.00
Scifres	1	0	0	.000	0.00
Chargers	450	288	3506	.640	7.79
Opponents	607	372	4195	.613	6.91

Rushing Tomlinson Chatman Turner Brees Dwight Neal Parker Caldwell Flutie Flutie Flutie Ricardell Shaw Rivers Chargers Opponents		No. 339 65 20 53 4 16 4 5 9 1 1 4 525 355	Yds. 1335 392 104 85 54 53 45 39 26 3 1 - 5 2185	Avg. 3.9 6.00 5.2 1.6 13.5 3.3 3.3 11.3 7.8 2.9 9.3.0 1.0 -1.2 4.2 4.3 3.7	Long 42 53 30 22 48 8 8 8 20 20 11 3 1 -1 52 26	17 3 0 2 2 3 0 0 0 0 0 0 0 0 0 0 0 0 0 0 0
Receiving Gates Gates Tomlinson Parker McCardell Caldwell Osgood Neal Peelle Krause Turner Floyd Pinnock Dwight Chatman Brees Opponents		No. 81 53 47 31 188 15 13 100 5 4 3 3 2 2 2 1 288 372	Yds. 964 441 690 393 310 866 844 81 8 49 26 31 17 38 3506 4195	Avg. 11.9 8.3 14.7 12.7 17.2 20.5 5.1 8.4 16.2 2.0 16.3 8.7 15.5 8.5 38.0 12.2	Long 77 74 79 31 58 65 65 12 17 29 7 27 14 38 79 50	tt 13 tt 1 tt 13 tt 1 tt 1 tt 1 tt 1 tt
Interceptions D. Edwards Florence Wilson Kiel Foley Hart Jammer Davis Dingle Fletcher Phillips Wilhelm Chargers Opponents		No. 5 4 4 3 2 2 1 1 1 1 1 1 1 1 23 8 8	Yds. 49 54 12 31 4 13 12 4 1 0 0 180 66	Avg. 9.8 13.5 4.0 15.5 2.0 13.0 12.0 4.0 0.0 0.0 7.8 8.3	Long 30 40 12 31 12 41 10 00 40 40 40 25	Dt 1 0 0 0 0 0 0 0 0 0 0 0 0 0 0 0 0 0 0 0
Punting Scifres Chargers Opponents	No. 69 <b>69</b> 64	Yds. 2974 <b>2974</b> 2713	<b>Avg.</b> 43.1 <b>43.1</b> 42.4	Net 38.4 38.4 37.0	B I-20 8 29 8 29 5 13	<b>Lg. B</b> 60 0 <b>60 0</b> 59 0
Punt Returns Parker Dwight Florence Chargers Opponents		Ret. 27 1 29 23	FC 10 5 0 <b>15</b> 23	Yds. 237 6 0 <b>243</b> 164	<b>Avg.</b> 8.8 6.0 0.0 <b>8.4</b> 7.1	<b>Lg. TD</b> 32 0 6 0 0 0 <b>32 0</b> 38 0
Kickoff Returns Dwight Chatman Welker Butler Neal Turner D. Edwards Chargers Opponents		<b>Ret.</b> 50 4 4 2 1 0 <b>62</b> 83	Yds. 1222 89 102 35 12 18 0 <b>1478</b> 1846	Avg. 24.4 22.3 25.5 17.5 12.0 18.0 — 23.8 22.2	18	0 0 0 0 0 0 0 0
Field Goals Kaeding Chargers Opponents Kaeding (48G, 29 (40G, 27G) (42N,	IG) ( ) 19G	1/1 1/1	<b>20-29</b> 9/11 <b>9/11</b> 1/11 (31G) (210 . 25G, 43G)	<b>30-39</b> 2/2 <b>2/2 2/2</b> 6/9 5, 28G) (53 ) (23G, 23G	<b>40-49</b> 5/6 <b>5/6</b> 2/6 3G, 28G) (29 G) (51N, 40	50+ 3/5 3/5 1/1 3N, 44G) ( ) G) ( ) (50G)

Defensive Tackles (solo-ast-total-pd-ff-ff): Edwards. 105. 46-15.1-4.3-0.4, Kell 71-2.5-9-6.10-0.1-2, Codfrey 68-19-87-3-3-1-8, Wilson 52-22-75-4-10-2, Foley 48-17-6-12-5-2-4, Janmer 5-3-9-62-10-0-0.1, Leber 47-11-58-1-01-3, Ostraroky 24-15-92-40-4, Davis 32-6-81-0-0-0.0, Corpora 75-8-33-2-0-1, Tenerecz 24-32-80-0-0. William 5-7-32-4-0-0. Fisk 19-11-30-2-0-0. Fisk 19-11-30-2-0-0-0. Moreo 6-2-8-0-0-0-1. Dirigle 3-3-6-1-0-0-1. William 5-0-5-2-0-0-0. But 21-3-2-0-0-0-0. Milliam 3-1-4-1-0-0-0. But 21-3-2-0-0-0. Dirigle 3-1-4-0-0-0-0. Milliam 3-1-4-1-0-0-0. But 21-3-2-0-0-0. Dirigle 3-1-4-0-0-0-0. Milliam 3-1-4-1-0-0-0.

TD	TD%	Int.	Int.%	Long	Sack/Lost	Rating
27	.068	7	.018	79t	18/131	104.8
1	.026	0	.000	29	1/7	85.0
1	.125	0	.000	13t	1/10	110.9
0	.000	0	.000	38	1/1	95.8
0	.000	0	.000	0	0/0	39.6
0	.000	1	1.000	0	0/0	0.0
29	.064	8	.018	79t	21/149	102.0
19	.031	23	.038	50	29/142	76.6



# 2003 FINAL STATISTICS

(4-12 Overall) Fourth AFC	West - Marty Schottenheimer
Home (2-6)*. Away (2-6)	

<b>Date</b> 09/07	W/L	<b>Score</b> 14-27	Opponent @ Kansas City	Att. 78.048
09/14	Ē	13-37	Denver †	65.445
09/21	L	10-24	Baltimore †	52,028
09/28	L	31-34 OT	@ Oakland	54,078
10/05	L	21-27	@ Jacksonville	48,954
10/19	W	26-20	@ Cleveland	73,238
10/27	L	10-26	Miami †*	73,014
11/02	L	7-20	@ Chicago	61,500
11/09	W	42-28	Minnesota †	64,738
11/16	L	8-37	@ Denver	75,217
11/23	L	27-34	Cincinnati †	52,069
11/30	L	24-28	Kansas City †	57,671
12/07	W	14-7	@ Detroit	61,544
12/14	L	21-38	Green Bay †	64,978
12/21	L	24-40	@ Pittsburgh	52,527
12/28	W	21-14	Oakland †	62,222
* Oct. 27	Game I	Played at Arizo	na's Sun Devil Stadium	

Team Statistics	Charger	
TOTAL FIRST DOWNS	29	
Rushing	11	
Passing	14	
Penalty Third Down: Made/Att.	62/19	
Third Down Pct	31	
Fourth Down: Made/Att.	10/1	
Fourth Down Pct.	.52	
TOTAL NET YARDS	516	
Avg. Per Game	322.	
Total Plays	97	1 1072
Avg. Per Play	5.	3 5.2
NET YARDS RUSHING	214	5 2218
Avg. Per Game	134.	
Total Rushes	41	
NET YARDS PASSING	302	
Avg. Per Game	188.	
Sacked/Yards Lost	29/20 322	
Gross Yards Attempts/Completions	525/29	
Completion Pct.	.56	
Had Intercepted	.10	
PUNTS/AVERAGE	83/41.	
NET PUNTING AVG.	83/36.	74/36.4
PENALTIES/YARDS	126/101	
FUMBLES/BALL LOST	20/1	2 22/7
TOUCHDÓWNS	. 3	8 53
Rushing	1	
Passing	2	
Returns	27.5	1 5
TIME OF POSSESSION	27:5	2 32:08
Score by Quarters 03	1 02 03	O4 OT PTS.

TOUCHDOWN: Rushing Passing Returns TIME OF POSSI		20/12 38 16 21 1 27:52						
Score by Quarte Chargers Opponents	rs		<b>Q1</b> <b>60</b> 121	<b>Q2</b> <b>86</b> 140	<b>Q3</b> <b>50</b> 60	<b>Q4</b> <b>117</b> 117	<b>OT</b> <b>0</b> 3	PTS. 313 441
Scoring Tomilinson Christie Boston E. Parker Flutie Gates Osgood Brees Lassiter Neal Norman Peelle Aleelle Chargers Opponents	17 0 7 3 2 2 2 1 1 1 1 0 <b>38</b> 53	RU 13 0 0 0 2 0 0 0 1 0 0 16 12	9A 4 0 7 3 0 2 2 1 0 0 0 1 1 0 0 21 36	RT 0 0 0 0 0 0 0 0 0 0 0 0 0 0 0 0 0 0 0	PAT 0/0 36/36 0/0 0/0 0/0 0/0 0/0 0/0 0/0 0/0 0/0 0/	FG 0/0 15/20 0/0 0/0 0/0 0/0 0/0 0/0 0/0 0/0 0/0	1	PTS. 102 81 44 18 12 12 12 66 66 6 8 2 313 441
2 Da Canvarai	A	Loverno	dor Do	cton C	L ·	-2 Onn	onont	- 0 0

Alexander				0/0	0/0		(TUU,	200) (400,	TOD, ZIO)	1/1200,200	1) (11011)		
<b>Chargers</b> Opponents		<b>L6 21</b> L2 36		<b>36/36</b> 52/53	<b>15/20 0</b> 23/26 1	<b>313</b> 441						): Edwards 124 32-8-3-0. Leber	
2-Pt. Conversions: Alexander, Boston, Chargers 2-2, Opponents 0-0								Jammer 5	7-14-71	-13-0-1, k	Gel 52-7-5	9-4-0-0, Lassit	er 51
Sacks: Scott 6.5, Dingle 6.0, R. Johnson 4.0, Leber 3.0, Wiley 3.0, Moreno 2.0, Cooper 1.0, Fisk 1.0, Leverette 1.0, Williams 1.0, Wilson 1.0, Edwards 0.5, Chargers 30.0, Opponents 29.0								e 31-6-37 x 18-4-2	7-1-2-1, 2-2-0-0,	Williams 2 Scott 14	4-9-33-1- -4-18-1-0	0-0-1, Wiley 38 1-0, Leverette -0, Florence 1: 0. Polk 5-1-6-0	17-6 6-0-1
Special Teams Tackles (solo-ast-total): Chatman 16-0-16, Polk 14-2-16, Osgood 8-1-9, Kiel 7-2-9, Cooper 8-0-8, Binn 7-1-8, House 7-1-8, Pinnock 5-0-5, Johnson 3-2-5, Florence 4-0-4, Gates 4-0-4, Bennett 2-0-2, Mattos 2-0-2, Peelle 2-0-2, Ross 2-0-2, Wilhelm 2-0-2, Christie 1-0-1, Fox 1-0-1, Norman 1-0-1, Scifres 1-0-1, Wilson 1-0-1										0-3-4-0-0 Hand 2-0		-3-0-0-0, Cesai	ire 1-
Passing Brees Flutie Bennett Tomlinson Chargers Opponents	Att. 356 167 1 1 <b>525</b> 524	2	mp. 205 91 0 1 <b>297</b> 322	Yds. 2108 1097 0 21 <b>3226</b> 3575	Comp.% .576 .545 .000 100.0 .566 .615	Yds./Att. 5.92 6.57 0.00 21.00 <b>6.14</b> 6.82	TD 11 9 0 1 21 36	TD% .031 .054 .000 100.0 .040	Int. 15 4 0 0 19 13	.042 .024 .000 .000 .036 .025	68t 73t 0 21t <b>73t</b> 60t	Sack/Lost 21/178 8/27 0/0 0/0 <b>29/205</b> 30/200	ı
286													

Rushing Tomlinson Flutie Dwight Brees Neal Caldwell L. Johnson E. Parker Boston Chargers Opponents		No. 313 33 9 21 18 5 4 3 3 8 417 518	Yds. 1645 168 88 84 40 39 26 21 18 17 2146 2218	Avg. 5.3 5.1 9.8 4.0 2.2 7.8 6.5 7.0 6.0 2.1 5.1	Long 73t 17 20 18 7 14 18 13 13 6 73t 58	TD 13 2 0 0 1 0 0 0 1 0 0 0 0 1 1 1 1 1 1 1 1
Receiving Tomlinson Boston Boston Gates E. Parker Peelle Neal Dwight Osgood Caldwell Gilliam Norman Chatman Brees Opponents		No. 100 70 24 18 16 16 14 13 8 6 5 1 297 322	Yds. 725 880 389 244 133 62 193 278 80 95 72 54 21 3226 3575	Avg. 7.3 12.6 16.2 13.6 8.3 3.9 13.8 21.4 10.0 15.8 12.0 10.9 11.1	Long 73t 46t 48 33t 24 11 32 57t 15 37 21t 23 21t 73t 60t	7D 4 7 7 2 3 3 1 0 0 0 0 1 0 1 21 36
Interception: Jammer Davis Edwards Kiel Lassiter Cooper Wilson Chargers Opponents	S	No. 4 2 2 2 1 1 1 1 13	Yds. 6 48 27 15 38 25 -2 <b>157</b> 196	Avg. 1.5 24.0 13.5 7.5 38.0 25.0 -2.0 <b>12.1</b> 10.3	Long 6 41 15 15 38t 25 -2 41	TD 0 0 0 0 1 0 0 1
Punting Bennett Christie Chargers Opponents	No. 82 1 <b>83</b> 74	Yds. 3436 20 <b>3456</b> 3162	<b>Avg.</b> 41.9 20.0 <b>41.6</b> 42.7	36.0	B I-20 3 28 0 1 3 29 4 16	<b>Lg. B</b> 56 0 0 0 56 0 73 0
Punt Returns L Johnson E. Parker Dwight Chargers Opponents	•	<b>Ret.</b> 24 23 2 <b>49</b> 38	FC 5 2 2 <b>9</b> 20	Yds. 184 207 0 <b>391</b> 409	0.0 <b>8.0</b> 4	1 0 9 0 2 0
Kickoff Retu L. Johnson Dwight Florence Chatman Pinnock Carson TM Neal Peelle Scott Chargers	rns	Ret. 50 22 4 2 2 1 1 1 84	Yds. 1151 488 47 31 50 13 1 14 9	Avg. 23.0 22.2 11.8 15.5 25.0 13.0 1.0 14.0 9.0 21.5	Long 60 32 24 23 41 13 1 14 9	TD 0 0 0 0 0 0 0 0 0 0 0 0 0 0 0 0 0 0 0

Field cools 1-19 20-29 30-39 40-49 50+ Christie 1/1 6/6 3/3 3/7 2/3 Chargers 1/1 6/6 3/3 3/7 2/3 Opponents 0/0 5/6 5/6 12/13 1/1 Christie (1)195, 25G 1245, 50G 13/16(1)1445, 50G 43N 42G, 32G |51G |46N|(1)| 48G, 26G |408, 48B, 21G |(1)20G, 26G |31G |(1)

20-29

1437

21.4

30-39

85t

Rating 67.5 82.8 39.6 158.3 **73.1** 

40-49 50+

**84** 67

1-19

Opponents

Field Goals

8-162-9-1-4-11-75-1-51-8-59-1-3-51-4-2-1, 7-6-23-0-0-0-16-2-0-0, 0-0, Salave'a 1-2-3-0-0-

372 38 Yds.

1683

Avg.

4.5

Long



### 2002 FINAL STATISTICS

Rushing

Brees

Tomlinson

(8-8 Over Home (5-				est - I	Marty S	ichotten	heimer			
Date 09/08 09/15 09/22 09/29 10/06 10/13 11/10 11/17 11/24 12/01 12/08 12/15 12/22 12/29	<b>W/L</b>	3 2 2 2 3 2 1 2 2 3	ore 4-6 4-3 3-15 1-14 9-26 5-34 7-21 8-44 4-28 0-17 8-30 0-27 7-27 3-20 2-24 8-31	OT OT	@ Ĉii Hous @ Ar New @ De Kans @ Oa New @ St San I @ Mi Denv Oakla	as City † akland York Jets Louis Trancisco ami er † and † affalo nsas City	t	53,705 56,098 28,980 66,463 75,065 58,995 60,974 59,772 66,093 67,161 73,138 66,357 67,968 61,838 77,899 52,159		
						Charge	rs 3	Орр	onents 326	
Team Statistics TOTAL FIRST DOWNS Rushing Passing Passing Penality Third Down Pct. Fourth Down: Made/Att. Third Down Pct. Fourth Down: Made/Att. Fourth Down Pct. TOTAL NET YARDS Avg. Per Game Total Plays Avg. Per Game Total Plays Avg. Per Game Total Rushes NET YARDS RUSHING Avg. Per Game Total Rushes NET YARDS PASSING Avg. Per Game Sacked/Yards Lost Gross Yards Attempts/Completions Completion Pct. Had Intercepted PUNTS/AVERAGE NET PUNTING AVG. PENALITES/YARDS FUNDILES/FARDS TOUCHDOWNS Rushing Passing Restums						313 117 166 360 78/210 371 4/12 3333 5325 332.8 1028 52 2137 133.6 466 3188 199.3 3368 199.3 3368 538/324 602 16 89/39.8 89/34.3 100/805 16/8				
Score by C Chargers	•	s		Q1 61	Q2 109	Q3 63	Q4 88	OT 12	PTS. 333	
Opponent Scoring		ŢD	ŖŲ	103 <b>PA</b>	86 <b>RT</b>	65 <b>PAT</b>	110 <b>FG</b>	3 <b>S</b>	367 PTS.	
Tomlinsor Christie Conway Caldwell Dwight McCrary Edwards Alexandel Brees Fletcher Johnson McNeil Norman E. Parker Chargers Opponen		15 0 7 3 3 3 2 1 1 1 1 1 40 43	14 0 2 0 1 0 0 0 1 1 0 0 0 0 1 1 0 0 0 0 0	1 0 5 3 2 3 0 1 0 0 0 0 1 1 <b>1</b> <b>7</b>	0 0 0 0 0 0 0 0 0 0 0 0 0 0 0 0 0 0 0	0/0 35/36 0/0 0/0 0/0 0/0 0/0 0/0 0/0 0/0 0/0 0/	0/0 18/26 0/0 0/0 0/0 0/0 0/0 0/0 0/0 0/0 0/0 0/	0 0 0 0 0 0 0 0 0 0 0 0	90 89 42 20 18 18 12 6 6 6 6 6 6 6 8 333 367	

2-Pt. Conversions: Caldwell, Chargers 1-3, Opponents 1-1

Sacks: Johnson 6.5, Wiley 6.0, Leber 5.0, Dingle 4.0, Carson 3.5, Fisk 3.0, J. Williams 2.5, Harrison 2.0, Molden 2.0, Scott 2.0, Seau 1.5, Polk 1.0, Chargers 39.0, Opponents 24.0

Special Teams Tackles (solo-ast-total): Polk 13-0-13, Goodspeed 11-1-12, Moreno 8-3-11, Ruff 10-0-10, Peelle 7-0-7, Beckett 5-0-5, Chatman 4-0-4, Lyle 3-1-4, Cody 3-0-3, Leber 3-0-3, Sanchez 3-0-3, Jammer 2-1-3, Bennett 2-0-2, Caldwell 2-0-2, Christie 2-0-2, Fletcher 2-0-2, Jerkins 2-0-2, MCCray 2-0-2, Birn 1-1-2, Norman 1-1-2, Fox 1-0-1, Richey 1-0-1

Defensive Tac	kles (s	olo-ast-to	tal-pd-ff	-fr): Ed	wards	100-29	-129-11-
Field Goals Christie Chargers Opponents Christie (28G, 2 (38G, 42N) (4: 49G, 24G) (260	0 0 27G) (36 2N, 200 G, 29G)	0/0 8 0 <b>/0 8</b> 0/0 9 6G) (50N) ( 6, 40G, 49	N, 38B, 2	27G) ( )	(410 (39G,	, 44N, 53	3G) (30G,
Kickoff Retur Jenkins Vanover Caldwell Dwight Carson Fletcher Chargers Opponents	ns	<b>Ret.</b> 40 14 9 8 1 <b>73</b> 53	Yds. 925 323 220 166 14 22 <b>1670</b> 1059	2: 2: 2( 14 2: 22	/g. 3.1 3.1 4.4 0.8 4.0 2.0 2.0	Long 56 39 39 26 14 22 56 65	TD
Punt Returns Dwight Vanover Caldwell Chargers Opponents		Ret. 19 16 2 <b>37</b> 36	FC 11 4 0 <b>15</b> 28	Yds. 231 86 -2 <b>315</b> 369	-1	2.2 5.4 0	.g. TD 37 0 16 0 0 0 <b>37 0</b> 52t 1
Punting Bennett Chargers Opponents	No. 87 <b>89</b> 83	Yds. 3540 <b>3540</b> 3332	<b>Avg.</b> 40.7 <b>39.8</b> 40.1	Net 34.3 <b>34.3</b> 33.2	<b>TB</b> 6 <b>6</b> 13	31 31 16	<b>Lg. B</b> 63 2 <b>63 2</b> 61 1
Interceptions Edwards Molden Lyle Harrison Wiley Fox Seau McNeil McNeil Morgers Opponents		No. 5 3 2 2 1 1 1 1 1 17 16	<b>Yds.</b> 95 9 26 2 40 25 25 16 8 <b>246</b> 204	13 40 25 25 16	.0 .0 .0 .0 .0 .0 .0	46 8 26 2 40 25 25 16 8 <b>46</b> 45	TD 0 0 0 0 0 0 0 0 0 1
Receiving Tomlinson Conway Dwight Alexander Caldwell McCrary E. Parker Norman Fletcher Chatman Peelle Chargers Opponents		No. 79 57 50 45 22 22 17 16 10 3 3 324 375	Yds. 489 852 623 510 208 96 268 201 62 44 15 3368 4526	14 12 11 9 4 15 12 6	.2 .9 .5 .3 .5 .4 .8 .6 .2	25 10 52t 99t	2 1 3 3 1 1 0 0 0
Brees Fletcher Dwight Conway Chatman Caldwell Flutie McCrary Chargers Opponents		38 26 12 7 6 2 1 2 <b>466</b> 410	130 128 108 53 19 9 6 1 <b>2137</b> 1739	4 9 7 3 4 6 0 <b>4</b>	1.4 1.9 1.0 1.6 1.2 1.5 1.0 1.5	15 15 20 22 11 6 6 2 <b>76</b> 61t	1 1 2 0 0 0 0 0 19

Defensive Tackles (solo-ast-total-pd-ff-fr). Edwards 100-29-129-11-0-1, Harrison 69-19-88-8-2-0, Seau 60-24-94-7-1-0, McNeil 72-7-79-12-0-4, Molden 68-11-79-9-2-2, Jammer 56-8-64-10-0-0, Leber 40-9-49-1-3-0, Johnson 31-9-40-1-0-1, Fisk 28-10-38-0-0-0, Wiley 31-5-36-5-1-0, Beckett 32-2-34-2-1-0, Moreno 28-4-32-1-0-0, Carson 22-9-31-3-0-1, Lyle 23-4-72-2-1-0, Dingle 24-1-25-0-1, Williams 20-4-24-2-1-0, Fox 17-6-23-3-0-0, Scott 8-0-82-21-0, Ruff 4-0-4-0-0-0, Sanchez 4-0-4-0-0-0, Cody 3-1-4-0-0-0, Polk 3-1-4-0-0-0, Wilson 3-0-3-0-0-0, Binn 0-1-1-0-0-0

Passing	Att.	Comp.	Yds.	Comp.%	Yds./Att.
Brees	526	320	3284	.608	6.24
Flutie	11	3	64	.273	5.82
Caldwell	1	1	20	1.000	20.00
Chargers	538	324	3368	.602	6.26
Opponents	607	375	4526	.618	7.46

TD	TD%	Int.	Int.%	Long	Sack/Lost	Rating
17	.032	16	.030	52t	24/180	76.9
0	.000	0	.000	47	0/0	51.3
0	.000	0	.000	20	0/0	118.8
17	.032	16	.030	52t	24/180	76.5
26	.043	17	.028	99t	39/231	87.2



(5-11 Overall Home (4-4); <i>I</i>			Vest -	Mike I	Riley				
Date         W/           09/09         W           09/23         W           09/30         W           10/07         L           10/14         L           10/21         W           10/28         W           11/11         L           11/11         L           11/15         L           12/09         L           12/09         L           12/15         L           12/23         L           12/30         L	30 33 28 20 20 20 20 20 10 11	5re 0-3 3-21 3-14 5-20 6-29 7-10 7-24 0-25 6-26 4-34 7-20 0-13 (4-24 6-13 7-20 2-25		Wasi @ Da Cinci @ Cl @ Ne Den Buff Kans @ De @ Oa Arizo @ Se @ Pr Oakl	nnati † eveland ew Englan ver † alo † ias City † enver akland ona † eattle niladelphia and † ensas City		Att. 60,629 63,430 56,048 73,018 60,292 67,521 63,698 58,789 74,951 61,960 49,398 55,466 65,438 67,349 76,131 51,412		
Team Statisti		-			Charger 29		Орро	nents 290	
Rushing Passing Passin	wwn: Matwin Pet. Jowen: Molown: Molown	de/At lade// it. ost letion	Att.		17 2 79/222 35 37 37 75 520 325 520 325 101 5. 169 105 43 3350 21/9. 27/18 368 548/30 178/422 36. 97/77 26/11 3 1 1	11 1174 1000 1595 1059 148 1971 153 66	4 53 9	99 166 25 4/224 375 7/12 583 4904 306.5 1025 4.8 1504 94.0 4449 31.25 1/218 3618 5/317 36.8 9/632 33/12 35 10 24 1 29:45	
Score by Quart Chargers Opponents	ers		<b>Q1</b> <b>81</b> 60	<b>Q2</b> <b>51</b> 109	<b>Q3</b> <b>81</b> 46	Q4 119 100	<b>OT</b> <b>0</b> 6	PTS. 332 321	
Scoring Richey Tomlinson Conway Christie TM J. Graham F. Jones Dwight Jenkins Flutie Harris Heiden Johnson Perry Chargers Opponents	TD 0 10 7 0 5 4 2 2 1 1 1 1 1 35 35 35	RU 0 10 0 0 0 0 1 0 0 0 0 1 0 0 0 1	PA 0 0 6 0 5 4 0 0 0 1 0 0 16 24	RT 0 0 0 0 0 0 0 0 1 2 0 0 1 1 6 6 1	PAT 26/26 0/0 0/0 6/6 0/0 0/0 0/0 0/0 0/0 0/0 0/	FG 21/32 0/0 0/0 9/11 0/0 0/0 0/0 0/0 0/0 0/0 0/0 0/0 0/0	<b>S</b> 0 0 0 0 0 0 0 0 0 0 0 0 0 0 0 0 0 0 0	PTS. 89 60 42 33 30 24 12 12 6 6 6 6 6 832 321	

**2-Pt. Conversions: Chargers 0-3**, Opponents 1-2

**Sacks**: Wiley 13.0, Johnson 9.5, R. Harrison 3.5, Carson 3.0, Dixon 2.0, Parrella 2.0, Dingle 1.0, Fontenot 1.0, L. Harrison 1.0, Moreno 1.0, Rogers 1.0, Ruff 1.0, Seau 1.0, Tanuvasa 1.0, **Chargers 41.0**, Opponents 27.0

Special Teams Tackles (solo-ast-total): Humphrey 9-5-14, Harris 10-2-12, Carswell 10-0-10, Jenkins 10-0-10, Moreno 9-1-10, Beckett 6-0-6, Sanchez 5-0-5, McCrary 4-1-5, Rogers 4-1-5, Cody 4-0-4, Holecek 4-0-4, Polk 4-0-4, Pery 1-3-4, Binn 3-0-3, Ruff 3-0-3, Richey 2-1-3, L. Harrison 2-0-2, Heiden 2-0-2, Fletcher 1-0-1

Opponents 535 317 3618 .593 6.76	Passing Flutie Brees Chargers Opponents	Att. 521 27 <b>548</b> 535	294 15 <b>309</b> 317	Yds. 3464 221 <b>3685</b> 3618	Comp.% .564 .556 <b>.564</b> .593	Yds./Att. 6.65 8.19 <b>6.72</b> 6.76
----------------------------------	---	--	--------------------------------	--	---	--

Rushing Tomlinson Flutie Conway Fletcher Dwight Brees McCrary Jensins Chargers Opponents		No. 339 53 7 29 2 2 2 1 435 449	Yds. 1236 192 116 107 24 18 3 -1 1695 1504	Avg. 3.6 3.6 16.6 3.7 12.0 9.0 1.5 -1.0 3.9 3.3	54 16 67t 16 16t 13 2 -1 <b>67t</b> 26	TD 10 1 1 0 0 1 0 0 1 1 0 0 1 1 0 1 1 0 1 1 0 0 1 1 1 0 0 0 1 1 1 1 0 0 0 0 1 1 1 1 0 0 0 0 1 1 1 1 0 0 0 0 0 1 1 1 1 0 0 0 0 0 0 1
Receiving Conway Tomlinson J. Graham F. Jones Dwight Fletcher Gaylor McCrary Heiden R. Jones TM Batteaux Harris Chargers Opponents		No. 71 59 52 35 25 23 14 13 8 5 3 1 1 309 317	Yds. 1125 367 811 388 406 184 217 71 55 29 25 7 3685 3618	Avg. 15.8 6.2 15.6 11.1 16.2 8.0 15.5 5.5 6.9 5.8 8.3 7.0 11.9	72t 27 61t 34 78 27 31 12 16 11 17 7	<b>TD</b> 6 0 5 4 0 0 0 1 0 0 16 24
Interceptions McNeil R. Harrison Perry Cody Beckett Dixon Seau Fontenot Molden Chargers Opponents		No. 8 2 2 2 1 1 1 1 1 1 1 1 1 1 1 1 1 1 1 1	Yds. 55 51 37 3 8 6 2 0 0 162	Avg. 6.9 25.5 18.5 1.5 8.0 6.0 2.0 0.0 0.0 8.5 7.5	Long 33 22 37t 3 8 6 2 0 0 37t 41	TD 0 0 0 1 0 0 0 0 0 0 0 0 0 0 0 0 0 0 0
Punting Bennett Chargers Opponents	<b>No.</b> 78 <b>78</b> 90	Yds. 3308 <b>3308</b> 3789	Avg. 42.4 <b>42.4</b> 42.1	Net TE 36.9 4 36.9 4 36.8	25 <b>25</b>	<b>Lg. B</b> 62 0 <b>62 0</b> 63 0
Punt Returns Dwight Milburn TM R. Jones TM Chargers Opponents	30	Ret. 24 17 3 44	FC 12 4 0 16	Yds. 271 139 5	Avg. Lg 11.3 8 <sup>2</sup> 8.2 19 1.7 9 9.4 84 10.8 40	. TD et 1 0 0 5 0
Kickoff Return Jenkins R. Jones TM Carson Fletcher Harris Whitman Chargers Opponents	ns	Ret. 58 4 1 1 1 1 66 64	Yds. 1541 126 10 11 19 9 <b>1716</b>	Avg. 26.6 31.5 10.0 11.0 19.0 9.0 26.0 26.1	93t 74 10 11 19 9 <b>93t</b> 70	TD 2 0 0 0 0 0 0 2 0 0
Field Goals Richey Christie TM Chargers Opponents Richey (21G, 4 38G) (29G) (26 Christie ()()() 25G, 40G, 41G	8G, 32 N, 27G, G) (251	0/0 1 0/0 <b>0/0 1</b>	20-29 3/15 4/4 7/19 1/11 24G, 23G G, 51G) (3 N) (53N) (	<b>30-39</b> 4/7 3/5 <b>7/12</b> 6/6 6, 41N, 430 7G, 25G, 36 ) () (46N) ( •N, 37N) (29	3/7 1 2/2 0 <b>5/9 1</b>	50+ 1/3 1/0 1/3 1/1 G, 21G, N, 48G,

Defensive Tackles (solo-ast-total-pd-ff-ff): R. Harrison 91-17-108-13-2-1, Seau 84-12-96-6-2-1, Beckett 72-21-93-5-1-1, McNeil 65-12-77-16-1-0, Ruff 59-15-74-4-0-1, Parrella 61-6-67-1-0-1, Dixon 48-14-62-3-0-0, Cody 53-6-59-5-0-0, Wiley 38-9-472-5-0, Johnson 28-10-38-1-2-2, Carson 24-9-33-3-0-2, Perry 20-4-24-5-1-1, Molden 18-1-19-5-0-0, L. Harrison 15-2-17-10-0, Sanchez 14-0-14-1-0-0, Dingle 10-1-11-1-0-0, Holecek 8-1-9-0-0, Moreno 5-1-6-0-1-0, Rogers 3-1-4-0-0-0, Williams 2-0-2-0-0-1, Turne 1-1-2-0-0, Harris 1-0-1-0-1, Tanuvasa 1-0-1-0-0-0, Richey 0-1-1-0-0-0

TD	TD%	Int.	Int.%	Long	Sack/Lost	Rating
15	.029	18	.035	78	25/168	72.Ō
1	.037	0	.000	40	2/12	94.8
16	.029	18	.033	78	27/180	73.1
24	.045	19	.036	80t	41/218	79.8

## 2000 FINAL STATISTICS

(1-15 Ov Home (1				lest -	Mike F	Riley					
<b>Date</b> 09/03 09/10	W/L	27	5-9 7-28		@ O New	onent akland Orleans		<b>Att.</b> 56,373 51,300			
09/17	L L	12	2-20		Seat				77,604		
10/01 10/08	L	2.	L-57 7-21 4-27 (	)T	Den	t. Louis ver † uffalo			56,010 56,079 72,351 56,659		
10/15 10/29 11/05	Ĺ	13	3-15 5-17	J1	Ōakl	and †			56,659 59,884		
11/12	Ĺ	3	7-17 7-38		Miar				56 806		
11/12 11/19 11/26 12/03 12/10	W	17	7-16 7-45		Kans	as City † Francisco	t		75,218 47,228 57,255 68,805		
12/1/	L	22	3-24 2-30		@ C	altimore arolina			/ Z,159		
12/24 Team St	L atistics	2.	L-34		Pitts	burgh † Charge	rs		50,809 onents		
	shing	WNS					53		312 76		
Pei	ssing nalty						56 32		195 41		
Thi	ird Dowi	n Pct.				72/2:	29	9	.376		
Foi Foi TOTAL N	urth Dov	vn Pc	ade/ <i>P</i> t.	ITT.		3/: .2: 430	14		5/9 .556 4959		
Av	g. Per Ga tal Plays					268			309.9 1061		
Av NET YAR	g. Per Pla	ay HING					.4		4.7		
Av	g. Per Ga tal Rush	ame				66	i.4		88.9 470		
NET YAR	DS PAS: g. Per Ga cked/Yai	SING				32. 202	38 4		3537 221.1		
Gro	oss Yard	S				53/30 354	40		3786 3786		
Co	mpletion	n Pct.	letion	S		578/3. .5	11 39 30	55	.591		
PUNTS// NET PUN		É .				92/46 36	.2	9	16 1/41.5 36.4		
PENALTI FUMBLE	ES/YARI S/RALL	va. DS LOST				121/10	36	10	06/851 17/6		
TOUCHE	OWNS shing	2001				30,	31 7		50 10		
Pa: Re	ssing turns						19 5		33 7		
TIME OF Score by	Quarters		l	Q1	Q2	28:0 <b>Q3</b>	Q4	ОТ	31:52 <b>PTS.</b>		
Charger Opponer				<b>58</b> 77	<b>99</b> 128	<b>60</b> 110	<b>52</b> 122	<b>0</b> 3	<b>269</b> 440		
Scoring Carney		TD O	<b>RU</b>	<b>PA</b>	RT O	<b>PAT</b> 27/27	FG 18/25	<b>S</b>	PTS 81		
Conway F. Jones		5	0	5	0	0/0	0/0	0	30 30		
Fletcher J. Grahar Chancey	n	4	0	1 4 0	0 0 0	0/0 0/0 0/0	0/0 0/0 0/0	0	24 24		
Fazande McCrary		4 2 2 2 1	2 2 0	0 2	0	0/0 0/0	0/0 0/0	0	12 12 12		
Dixon Dumas		l 1	0	0	l l	0/0 0/0	0/0 0/0	0	6		
Gaylor Harrison		1	0	1	0	0/0 0/0	0/0 0/0	0	6 6		
Heiden R. Jenkin	S	1	0	1	0 0/0 0/0 0 0 1 0/0 0/0 0						
Turner		0	0	0 0 <b>19</b>	0	0/0 0/0	0/0	0	6 2 <b>269</b>		
Opponer		<b>31</b> 50	<b>7</b> 10	33	<b>5</b> 7	<b>27/27</b> 46/46	<b>18/25</b> 30/34	1	440		

2-Pt. Conversions: Chargers 0-4, Opponents 1-4

Sacks: Parrella 7.0, Harrison 6.0, Mickell 6.0, Dixon 5.0, Fontenot 4.0, Seau 3.5, Dingle 2.5, Beckett 1.0, Dumas 1.0, Lewis 1.0, Rusk 1.0, Williams 1.0, Chargers 39.0, Opponents 53.0

Special Teams Tackles (solo-ast-total): Tovar 11-1-12, McCrary 11-0-11, Becket 10-0-10, Immer 9-0-9, Taylor 8-1-9, Rusk 8-0-8, Heiden 7-0-7. Humphrye 6-1-7, Bynum 5-0-5, Darden 5-0-5, Davs 4-0-4, Reeves 3-1-4, Binn 3-0-3, Fletcher 3-0-3, R. Jenkins 3-0-3, Ruff 3-0-3, Denton 2-1-3, Bennet 1-0-1, Brown 1-0-1, Hatcher 1-0-1, Jackson 1-0-1

Rushing Fletcher Fazande Chancey Leaf Conway Bynum Harbaugh Moreno McCrary R. Jenkins Chargers Opponents		No. 116 119 42 28 3 7 16 5 7 8 8 351 470	Yds. 384 368 141 54 31 26 24 20 8 6 1062 1422	3. 3. 3. 1. 10. 3. 1. 4. 1. 0. <b>3.</b> 3. 3. 3. 3. 3. 3. 3. 3. 3. 3. 3. 3. 3.	3 2 1 2 4 1 9 1 3 1 7 7 5 5 5 5 6 1 8 <b>0 2</b>	11 3 2 2 4 4 2 2 4 4 0 0 7 3 3 0 0 4 4 0 0 4 4 0 0 10 10 10 10 10 10 10 10 10 10 10 10
Receiving F. Jones J. Graham Conway Fletcher R. Jones McGrary Fazarnde Gaylor Heiden Ricks TM Bynum Jacquet Davis Chancey R. Jenkins		No. 71 555 53 48 22 18 16 13 6 3 2 1 1	Yds. 766 907 712 355 253 141 104 182 32 35 13 141 25 8 6 6 1	Avg 1. 16. 13. 7. 11. 6. 14. 5. 11. 6. 25. 8. 6.	8 4 8 8 8 8 8 8 8 8 8 8 8 8 8 8 8 8 8 8	74 5 73 4 74 5 75 6 76 1 77 0 77 0 77 0 77 0 77 0 77 0 77 0 77 0 77 0 78 0
Chargers Opponents Interceptions Harrison Seau Turner Dumas Dixon Ruff D. Jenkins Beckett Lewis Brown Chargers Opponents		311 326 No. 6 2 1 1 1 1 1 1 1 1 1 1 1 1 1 1 1 1 1 1	<b>3540</b> 3786 <b>Yds.</b> 97 2 75 56 36 18 16 7 6 0 <b>313</b> 515	11. Avg 16. 1. 75. 56. 36. 18. 16. 7. 6. 0. 19.	6 6 6 6 6 6 6 6 6 6 6 6 6 6 6 6 6 6 6	38t 19 38t 33 19 103t 1 105t 1 106t 1 10
Bennett Chargers	92	Yds. 4248 4248 3780 Ret. 30 9 3 1 1 44	Avg. 46.2 46.2 41.5 FC 8 3 6 0 0 17 10	Net 36.2 36.2 36.4 Yds. 211 53 7 1 0 272 722	TB I-20 10 23 10 32 10 32 Avg. 7.0 5.9 2.3 1.0 0.0 6.2 14.2	Lg. B 66 0 68 0 68 1 Lg. TD 35 0 17 0 7 0 1 0 0 0 35 0 64t 1
Kickoff Returns R. Jenkins Bynum D. Graham Jacox R. Jones Chargers Opponents Field Goals Carney Chargers Opponents Carney () (42G, 436G) (40B) (51N (47G) (37B)	1- 1/ 1/ 1/ 9G) (5	Ret. 67 13 1 1 83 61 19 2	Yds. 1531 242 0 8 11 1792 1471 0-29 8/3	Av. 22 18 0 8 11 21 24 30-39 5/7 5/7	9. Lor 9. 9 6. 3 0. 0 0. 0 1. 6 40-49 7/10	ng TD 133t 1 199 0 0 0 8 0 1 0 13t 1 18t 1 50+ 2/4 7/4

**Defensive Tackles** (solo-ast-total-pd-ff-fr)Harirson 101-26-127-17-10, Seau 103-19-122-11-1-0, Dumas 64-11-75-6-0-0, Rdf 54-14-68-5-0-1, Parrella 54-11-65-6-1-0, Dixon 53-9-62-6-0-1, D. Jenkins 50-5-55-5-0-0, Williams 46-7-53-11-0, Beckett 28-11-39-2-0-0, Brown 28-7-35-10-0-0, Mickell 34-1-35-1-2-0, Lewis 28-2-30-41-1, Fontenot 21-4-25-11-0-0, Dirigh 15-1-16-2-0-0, Darden 13-21-50-0-0. Mohring 9-21-10-0-0, Jackson 9-0-9-0-0-0, Turner 8-0-8-1-0-0, Toxon 5-2-7-0-0-0, Smith 5-1-6-1-0-0, Rusk 5-0-5-0-00, Denton 3-0-3-1-0-0, Hatcher 3-0-3-0-0-0, Tagly 3-3-3-0-0-0, Carson 2-0-2-0-0-0, Simpson 2-0-2-0-0-1, Harvey 1-0-1-0-0-0, Humphrey 1-0-1-0-0-0

Passing	Att.	Comp.	Yds.	Comp.%	Yds./Att.	TD	TD%	Int.	Int.%	Long	Sack/Lost	Rating
Leaf	322	161	1883	.500	5.85	11	.034	18	.056	83t	31/155	56.2
Harbaugh	202	123	1416	.609	7.01	8	.040	10	.050	62t	14/96	74.6
Moreno	53	27	241	.509	4.55	0	.000	2	.038	26	8/51	47.8
Chancev	1	0	0	.000	0.00	0	.000	0	.000	0	0/0	39.6
Chargers	578	311	3540	.538	6.12	19	.033	30	.052	83t	53/302	61.8
Opponents	552	326	3786	.591	6.86	33	.060	16	.029	68t	39/249	87.7



(8-8 Overa	all) Thi 4): Awa	rd A	FC W	est - I	∕like Ri	ley				
Date 09/19 09/26 10/03 10/10 10/17 10/24 10/31 11/07 11/14 11/21 11/28 12/05 12/12 12/19 12/26 01/02	W/L W W W W L L L L L W W W	19 20 1 1 20 20 21 21 21	5re 4-7 3-27 1-14 3-10 3-31 3-34 7-33 3-28 3-28 3-23 3-10 3-16 3-12 3-20 2-6	DΤ	@ Ci India Kans @ Di Seat Gree @ Ka Den @ O Chic @ M Clevi @ Se @ M Oakl	en Bay † ensas City ver † ekland ago † innesota eland † eattle		Att. 47,660 56,942 58,099 61,481 59,432 68,274 78,473 61,204 43,353 56,055 64,232 53,147 66,318 73,765 63,846 69,278		
Team Stat	tistics	A/NIC				Charge 26		Орр	onents 279	
Rush Pass Pens Pens Four Total NE Avg. Total Avg. NET YARD Avg. Total NET YARD Avg. Sack	: Ma i Pct. in: Mc in: Pct. in: Pct. is s s s s s s s s s s s s lNG me ds Lc s comp Pct. s pted is comp Pct. s los los los los los los los los los l	de/At ade/ <i>E</i> t.	Att.	69 171 18 18 171 18 18 171 18 18 171 18 18 171 18 18 171 18 18 171 18 17						
Score by Q Chargers	uarters			Q1 40	Q2 112	Q3 46	Q4 71	0T 0	PTS. 269	
Opponent Scoring Carney Means Stephens Bynum Fazande J. Graham F. Jones Lewis Davis Dixon C. Jones McCrary Penn Ricks Opponent		TD 0 5 4 3 2 2 2 1 1 1 1 0 0 25 3 4	RU 0 4 3 1 2 0 0 0 0 0 0 0 0 0 0 0 0 0 0 0 0 0 0	91 PA 0 1 2 0 2 2 0 1 0 1 1 1 0 1 2 2 2 4	80 RT 0 0 0 0 0 0 0 0 0 0 0 0 0	93 PAT 22/23 0/0 0/0 0/0 0/0 0/0 0/0 0/0 0/0 0/0 0/	49 FG 31/36 0/0 0/0 0/0 0/0 0/0 0/0 0/0 0/0 0/0 0/	3 <b>S</b> 0 0 0 0 0 0 0 0 0 0 0 0 0 0 0 0 0 0 0	316  PTS. 115 30 24 18 12 12 12 6 6 6 6 6 2 269 316	

**2-Pt. Conversions**: Ricks, **Chargers 1-2**, Opponents 0-0

Sacks: Johnson 10.5, Parrella 5.5, Fontenot 5.0, Dixon 4.0, Hand 4.0, Seau 3.5, Dumas 2.0, Mohring 2.0, Bush 1.0, Harrison 1.0, Simien 1.0, Williams 1.0, Harden 0.5, Chargers 41.0, Opponents 46.0

Special Teams Tackles (solo-ast-total) McCray 15-0-15, Rusk 13-0-13, Ruff 11-1-12, Hamilton 8-2-10, Turner 9-0-9, Davis 6-3-9, Bynum 7-0-7, Reeves 5-1-6, Dixon 4-0-4, Stephers 4-0-4, Shaw 3-1-4, Parry 3-0-3, Birm 2-0-2, Camey 2-0-2, Fletcher 2-0-2, Heiden 7-0-2, Reed 2-0-2, Lackson 1-1-2, Bennett 1-0-1, Brown 1-0-1, Harrison 1-0-1, Penn 1-0-1, Simien 1-0-1, Spencer 1-0-1

Rushing Fazande Bynum Means Fletcher Harbaugh Stephens Ricks Kramer Bennett C. Jones Chargers Opponents		No. 91 92 112 48 34 24 2 5 1 1 410 432	Yds. 365 287 277 126 126 61 11 0 -8 1246 1321	Avg. 4.0 3.1 2.5 2.6 3.7 2.5 5.5 0.2 0.0 -8.0 3.0	Long 54 25 15 16 16 9 7 7 3 0 -8 54	<b>TD</b> 2 1 4 0 0 0 3 0 0 0 <b>10</b> 8
Receiving J. Graham F. Jones Fletcher Ricks McCrary Stephens Penn Bynum Davis C. Jones Means Still TM Pupunu Seau Reed Chargers Opponents		No. 57 56 45 40 37 18 17 16 12 10 9 8 4 2 1 332 315	Yds. 968 670 360 429 201 133 257 209 137 90 51 96 17 8 1 3627 3847	Avg. 17.0 12.0 8.0 10.7 5.4 7.4 15.1 13.1 11.4 9.0 5.7 12.0 1.0 1.0 1.0 1.0 1.0 1.0	Long 54 36 25 50 38 222 43 80t 46 44 12t 28 11 6 1 80t 80t 80t	2 2 0 0 1 1 1 1 2 1 1 0 0 0
Interceptions Lewis Spencer Dumas Dimry Seau Simien Harrison Chargers Opponents		No. 4 4 2 2 1 1 1 5 24	Yds. 9 1 92 1 16 4 0 123 196	Avg. 2.3 0.3 46.0 0.5 16.0 4.0 0.0 <b>8.2</b> 8.2	Long 5 1 68 1 16 4 0 68 38	TD 0 0 0 0 0 0 0 0 0 0 0 1
Punting Bennett Chargers Opponents	No. 89 <b>89</b> 85	Yds. 3910 <b>3910</b> 3439	Avg. 43.9 <b>43.9</b> 40.5	38.7	B I-20 6 32 6 32 8 22	<b>Lg. B</b> 60 0 <b>60</b> 0 64 2
Punt Returns Penn C. Jones Reed Turner Chargers Opponents		Ret. 21 9 3 1 34 41	FC 19 6 0 0 <b>25</b> 21	Yds. 148 93 49 0 <b>290</b> 343	7.0 1 10.3 3 16.3 2 0.0 <b>8.5 3</b>	g. TD  .8 0  .3 0  .1 0  .0 0  .3 0  .3 0
Kickoff Return Bynum Stephens Fletcher Reed McCrary Still Chargers Opponents	ns	Ret. 37 18 7 5 1 69 67	Yds. 781 335 112 72 4 0 1312 1550	Avg. 21.1 18.6 16.0 14.4 4.0 0.0 <b>19.0</b> 23.1	Long 37 28 22 21 4 0 <b>37</b> 49	TD 0 0 0 0 0 0 0 0 0 0 0 0 0 0 0 0 0 0 0
Field Goals Carney Chargers Opponents Carney (27G, 2 (28G) () (46G) 42G, 28G, 41G		2/2 1 <b>2/2 1</b>	20-29 3/13 3/13 7/7 50G) ( ) (3: , 28G) (40 i, 36N) (48	<b>30-39</b> 6/8 <b>6/8</b> 9/13 3G, 24G, 4 (G, 40G) (4 (G, 19G, 37	<b>40-49</b> 9/12 <b>9/12</b> 7/12 7N) (42N, 2 4G, 19G, 30 'G) (25G, 28	50+ 1/1 1/1 3/6 8G, 41G) 0G) (33G, G, 46N)

42G, 28G, 41G) (23G, 22G, 31G, 36N) (48G, 19G, 37G) (25G, 28G, 46N)

**Defensive Tackles (solo-ast-total-pd-ff-fr):** Seau 75-24-99-9-1-1, Dumas 60-21-81-7-0-0, Hand 41-14-55-3-0-0, Parrella 44-9-53-0-3-0, Jackson 42-9-51-5-0-1, Spencer 40-8-48-16-0-0, Bush 40-4-44-2-0-1, Jackson 42:9-51:5-0-1, Spericer 90:8-48-16-0-0, Bush 40:4-42-0-1, Lewis 36:5-41-12-0-2, Johnson 33-8-41-0-5-1, Harrison 30-11-41-8-1-0, Hill 26:13:39:0-1-0, Fontenot 26:8-34:0-0-1, Dimy 32-1-33-7-0-0, Dixon 25:8-33-3-1-1, Brown 29-2-31-2-1-0, Perry 21-5-26:0-0-1, Williams 22-4-26:2-0, 5-40:0, 1-30:0, 2-7-1-0-0, Mims 5-1-6-0-0-0, Rusk 4-1-5-1-0-0, Harden 0-1-1-0-0-0

Passing	Att.	Comp.	Yds.	Comp.%	Yds./Att.	TD	TD%	Int.	Int.%	Long	Sack/Lost	Rating
Harbaugh	434	249	2761	.574	6.36	10	.023	14	.032	8Ōt	37/208	70.6
Kramer	141	78	788	.553	5.59	2	.014	10	.071	41	7/62	46.6
Moreno	7	5	78	.714	11.14	0	.000	0	.000	45	1/3	108.0
Ricks	1	0	0	.000	0.00	0	.000	0	.000	0	0/0	39.6
Reed	0	0	0	.000	0.00	0	.000	0	.000	0	1/11	0.0
Chargers	583	332	3627	.569	6.22	12	.021	24	.041	80t	46/284	65.2
Opponents	549	315	3847	.574	7.01	24	.044	15	.027	81t	41/263	82.3



## 1998 FINAL STATISTICS

(5-11 Ov Home (4						Gilbride ( ones (3-7					
Date 09/06 09/13 09/20 09/27 10/04 10/11 10/18 10/25 11/08 11/15 11/22 11/29 12/06 12/13 12/27	W/L W L L W L W W L L L	10 11 10 10 10 10 10 10 10 10 10 11 10 11 10 11 11	5-14 3-7 7-23 5-34 2-17 5-7 3-10 0-27 0-27 4-13 3-37 5-31 0-24 7-38 0-17 3-16		Buff @ To @ K Nev @ Ir @ D Balt Kan Den @ S Oak	onent Falo † ennessee ansas City v York Gia dianapoli bakland adelphia † ttle † enver imore † sas City † ver † vashingto eattle land † rizona	Att. 64,037 41,089 73,730 55,672 51,988 42,467 56,967 58,512 74,925 54,388 59,894 66,532 65,713 62,690 60,716 71,670				
Team St. TOTAL F	IRST DO		5				72	Oppo	256 72		
Pas Per Per Thin Thi Foo. Foo. TOTAL N Ave. Tot Ave. NET YAR Ave. Saic Grr. Coi HUNTS// NET PUN PENALTII FUMBLE TOUCHE Ru: Pas Reie	Rushing Passing Passing Passing Penalty Third Down: Made/Att. 7: Third Down: Made/Att. 7: Third Down Pct. Fourth Down Pct. Fourth Down Pct. TOTAL NET YARDS Avg. Per Game Total Plays Avg. Per Game Total Plays Avg. Per Game Total Rushes NET YARDS RUSHING Avg. Per Game Total Rushes NET YARDS PASSING Avg. Per Game Sacked/Yards Lost Gross Yards Attempts/Completions 56: Completion Pct. Had Intercepted PUNTS/AVERAGE 95: NET PUNTING AVG. PENALTIES/YARDS 137.						51 34 1.9 5.8	3 53 10	72 149 35; 300 6/13 4208 4208 422 3300 991 42 1140 991 422 3314 400/271 511 200 3/44.1 33144.1 33144.1 52 21/7 38 21/7 38 28 28 34 34 34 34 34 34 34 34 34 34 34 34 34		
Score by Chargers Opponer	5	s		<b>Q1</b> <b>39</b> 94	<b>Q2</b> <b>66</b> 101	<b>Q3</b> <b>58</b> 71	<b>Q4</b> <b>78</b> 76	<b>OT</b> <b>O</b>	PTS. 241 342		
Scoring Carney Fletcher Means F. Jones C. Jones Ricks Still Stephens Thelwell J. William Whelihar Chargers Opponer	5 15 1	TD 0 5 5 3 3 2 2 1 1 1 0 <b>23</b> 38	RU 0 5 5 0 0 0 0 1 0 0 0 1 1	PA 0 0 0 0 3 3 2 2 0 0 1 0 0 0 11 21	RT 0 0 0 0 0 0 0 0 0 0 0 1 0 1 5	PAT 19/19 0/0 0/0 0/0 0/0 0/0 0/0 0/0 0/0 0/0 0/	FG 26/30 0/0 0/0 0/0 0/0 0/0 0/0 0/0 0/0 0/0	\$ 0 0 0 0 0 0 0 0 0 0 0 0 0 0 0 0 0 0 0	PTS. 97 30 30 20 18 12 12 6 6 6 2 241 342		

2-Pt. Conversions: F. Jones, Whelihan, Chargers 2-4, Opponents 1-1

Sacks: Hand 6.0, Johnson 5.5, Harrison 4.0, Coleman 3.5, Seau 3.5, Fuller 3.0, Dixon 2.5, Mims 2.0, Parrella 1.5, Bush 1.0, Dumas 1.0, Mohring 1.0, Tovar 1.0, Turner 1.0, Gouveia 0.5, **Chargers 39.0**, Opponents 37.0

Special Teams Tackles [solo-ast-total]: Tovar 10-1-11, Turner 10-0-10, Dixon 7-0-7, Hamilton 7-0-7, Spencer 7-0-7, Burgess 5-2-7, Fletcher 6-0-6, Lee 5-1-6, Shaw 5-0-5, Stephens 5-0-5, Dodg 4-1-5, Bennett 4-0-4, Clark 4-0-4, G. Williams 4-0-4, Binn 3-0-3, Harrison 2-1-3, Mohring 2-1-3, Jackson 2-0-2, Bachal 2-0-2, Bynum 1-0-1, Carney 1-0-1, Davis 1-0-1, Gaiter 1-0-1, Haskins 1-0-1, Makhasi 1-0-1, Carney 1-0-1, Davis 1-0-1, Gaiter 1-0-1, Haskins 1-0-1, Makhasi 1-0-1, Carney 0-1, Mohring 1-0-1

Passing	Att.	Comp.	Yds.	Comp.%	Yds./Att.
Whelihan	320	149	1803	.466	5.63
Leaf	245	111	1289	.453	5.26
Fletcher	1	1	23	100.0	23.00
Chargers	566	261	3115	.461	5.50
Opponents	530	271	3314	.511	6.25

Rushing Means Fletcher Stephens Leaf C. Jones Whelihan Bynum Chargers Opponents		No. 212 153 35 27 4 18 11 460 422	Yds. 883 543 122 80 39 38 23 1728 1140	Avg 4 3 3 9 2 3 2 2	2 5 5 0 8 1 1	72t 21 12 20 14 13 14 <b>72t</b> 25	TD 5 5 1 0 0 0 0 0 11 12
Receiving F. Jones C. Jones Still Ricks Fletcher Thelwell Means Slaughter Bynum W. Davis Burke Hartley Stephens Chargers Opponents		No. 57 49 43 30 16 16 8 4 4 3 2 2 261 271	Yds. 602 699 605 450 188 268 91 93 27 23 32 28 9 3115	Avg 10.1 15.1 14. 15.1 6. 16. 5. 11. 6. 5. 10. 14. 11.	6 2 1 0 3 8 7 6 8 8 7	28 56 67 39t 22 55 22 31 12 8 17 7 5 67 81t	33 32 22 00 11 00 00 00 00 00 01 11 21
Interceptions G. Jackson Harrison Dimry Hand Shaw J. Williams Harper Spencer Turner Chargers Opponents		No. 6 3 3 2 2 1 1 1 20 34	Yds. 50 42 38 47 0 14 12 0 0 203 512	Avg 8. 14.1 12. 23. 0. 14.1 12.1 0. 0.1 10.1	3 0 7 5 0 0 0 0	Long 25 21 30 30 0 14t 12 0 0 30 43t	TD 0 0 0 0 0 1 0 0 0 1 2
Punting Bennett Chargers Opponents	No. 95 <b>95</b> 103	<b>Yds.</b> 4174 <b>4174</b> 4546	Avg. 43.9 <b>43.9</b> 44.1	Net 36.8 <b>36.8</b> 36.0	<b>TB</b> 8 <b>8</b> 15	27 27 27 24	<b>Lg. B</b> 65 0 <b>65 0</b> 63 0
Punt Returns Rachal Gaiter TM Chargers Opponents		Ret. 32 13 <b>45</b> 49	FC 8 6 <b>14</b> 18	Yds. 387 155 <b>542</b> 515	12 11 12 10	2.1 5 9 4 2. <b>0</b> 5	<b>g. TD</b> 56 0 49 0 <b>66 0</b> 74t 1
Kickoff Return Bynum Gaiter TM Stephens Rachal Fletcher C. Jones Burke Hartley Jacox Chargers Opponents	าร	Ret. 19 16 16 11 3 2 1 1 70 54	Yds. 345 295 349 192 71 25 5 11 0 1293	Ave 18. 21. 17. 23. 12. 5. 11. 0. 18.	2 4 8 5 7 5 0 0	Long 30 33 36 25 36 17 5 11 0 <b>36</b> 101t	TD 0 0 0 0 0 0 0 0 0 0
Field Goals Carney Chargers Opponents Carney (48G, 47 (39G, 48G) (23) 25G) (21G) (46)		1-19 2	0-29	30-39	4	0-49	50+

Defensive Tackles (solo-ast-total-pd-ff-fr): Seau 92-23-115-7-1-2, Defensive Tackles (solo-ast-total-pd-ff-ff): Seau 92:23-115-7-1-2, Harrison 89:25-114-10-10. Dimmy 59-4-63-20-0-0, Jackson 50-9-59-90-0, Coleman 46:5-51-0-0-2, Hand 42-7-49-8-1-0, Gouveia 32-12-44-2-0-0, Shaw 35-5-40-10-0-0, Parrella 30-7-37-3-0-1, Dixon 26:8-34-1-0-0, Spencer 290-029-80-0, Towar 22-6-28-0-0-0, Johnson 21-6-27-1-1-0, Fuller 18-4-22-4-0-0, Bush 12-6-18-2-1-0, Dumas 8-3-11-10-0, G. Williams 7-1-8-0-0-1, Harper 5-3-8-2-0-0, Turner 7-0-7-1-1-0, Mims 3-3-6-1-0-0, U Williams 51-6-1-0-0, Mohring 2-1-3-0-0-0, Burgess 1-1-2-0-0-0, Clark 1-0-1-0-0-0, Hamilton 1-0-1-0-0-0, Stephens 1-0-1-0-0-0

TD	TD%	Int.	Int.%	Long	Sack/Lost	Rating
8	.025	19	.059	55	15/111	48.0
2	.008	15	.061	67	22/140	39.0
1	100.0	0	.000	23t	0/0	158.3
11	.019	34	.060	67	37/251	44.9
21	.040	20	.038	81t	39/246	68.2



(4-12 Ov Home (2-				Vest -	Kevin	Gilbride			
Date 08/31 09/07 09/14 09/21 09/28 10/05 10/16 10/26 11/09 11/16 11/23 11/30 12/07 12/14 12/21	<b>W/L</b> W L W W L U U L L L L L L L L	2( 2) 2! 3! 3. 3. 1. 10 28	7-41 0-6 7-26 2-26 1-17 5-10 3-31 5-19 1-38 1-37 3-38 0-17 3-38 3-14 7-29 3-38		@ N @ N Carco @ So Balto @ O & So Den Atla Kan:	lew Englar lew Orlear lew Orlear lew Orlear lew Orlear lew Orlear lear lear lear lear lear lear lear	ns /		Att. 50.190 55,760 55,760 51,110 54,094 43,648 43,648 63,177 63,754 64,616 61,195 64,245 46,317 46,317 61,195 64,245 64,594 69,632
Team Sta	RST DO	WN2	5			Charge 25	51	Орро	onents 308
Pas Per Thii Thii Fou Fou TOTAL N Avg Tot Avg NET YARI Avg Tot NET YARI Avg Sac Gro Att Cor PUNTS/AN NET PUN PENALTIE FUMBLES TOUCHD Rus Pas	d Downrid Downrid Downrid Downrid Downrith Dowerth Dower YARIA . Per Gal. Per Gal. Plant Gal. Per Gal. Plant G	n Pct. n Pct. yvn: M yvn Pc S me  y HING me es sliNG me ly Pct. i Pct. i Pct. S LOST	lade//	Att.		16 78/2: 3.3 8/, 3.3 45( 281 102 141 88 4( 4 308 193 51/38 34; 565/22 90/44 37 129/11( 30/2)	29 21 31 35 55 66 25 44 45 59 39 41 51 51 51 51 51 51 51 51 51 51 51 51 51	2 56 8	92 181 351 55/221 57/18 385 7/18 389 5166 322.9 1048 4.9 1698 106.1 453 3468 47/164 3632 155/43.6 115 5/43.6 117/84 121/11 121/11 131 131 131 131 131 131 131 131 131
Score by C Chargers Opponen				<b>Q1</b> <b>61</b> 64	<b>Q2</b> <b>71</b> 170	<b>Q3</b> <b>71</b> 98	<b>Q4</b> <b>63</b> 93	<b>OT</b> <b>O</b>	<b>PTS. 266</b> 425
Scoring G. Davis T Martin Metcalf Carney Brown Harrison Bradford Jackson F. Jones Hartley C. Jones Pegram T Chargers Opponen 2-Pt. Cor	TM	TD 0 6 5 0 4 3 2 2 2 1 1 1 27 50 ms: C	RU 0 0 0 0 4 0 0 0 0 1 5 12 harge	PA 0 6 2 0 0 0 0 0 0 0 1 1 0 0 1 2 3 1 crs 0-0	RT 0 0 0 3 0 0 0 0 0 0 0 0 0 0 0 0 0 7 0 0 0 0	PAT 21/22 0/0 0/0 0/0 5/5 0/0 0/0 0/0 0/0 0/0 0/0	FG 19/24 0/0 0/0 7/7 0/0 0/0 0/0 0/0 0/0 0/0 0/0	<b>S</b> 0 0 0 0 0 0 0 0 0 0 0 0 0 0 0 0 1	PTS. 78 36 30 26 24 18 12 12 12 6 6 6 425

2-Pt. Conversions: Chargers 0-0, Opponents 1	-4	
--	----	--

**Sacks**: Seau 7.0, Harrison 4.0, Parrella 3.5, Fuller 3.0, Lee 3.0, Johnson 2.5, Coleman 2.0, Dumas 1.0, Hand 1.0, **Chargers 27.0**, Opponents 51.0

Special Teams Tackles (solo-ast-total). Rachal 14-0-14, Burgess 9-0-9, Craver 8-1-9, Jackson 8-0-8, Bradford 6-1-7, Sapp 6-1-7, Fletcher 6-0-6, Montreuil 4-0-4, Jones 3-1-4, Swiff 3-1-4, Williams 2-1-3, Binn 2-0-2, Carney 2-0-2, Davis 2-0-2, Dumas 2-0-2, Hamilton 2-0-2, James 2-0-2, Brew 1-0-1, Bush 1-0-1, Bynum 1-0-1, Chancey 1-0-1, Harrison 1-0-1, Hendrix 1-0-1, Pegram 1-0-1, Seau 1-0-1, Bennett 0-1-1

Rushing Brown Fletcher Bynum Craver C. Jones Whellham Humphries Pegram TM Gardner Everett Philcox Metcalf Chargers Opponents Receiving Martin F. Jones Metcalf Fletcher C. Jones Still Brown Hartley Craver Gardner Pegram TM Bynum Mitchell Pupnun TM Chargers Opponents Interceptions Harrison Ha		No. 253 51 300 200 44 13 13 97 7 51 33 409 453 No. 22 22 11	Yds. 9455 161 161 97 71 42 299 244 233 246 256 576 423 324 4137 74 1147 74 417 75 56 43 75 56 43 37 37 37 56 43 37	3 3 3 3 3 3 3 3 3 3 3 3 3 3 3 3 3 3 3	.7.2.2.6.5.2.8.6.9.2.0.7. <b>5</b> .7. <b>9.</b> 3.3.4.5.2.5.5.9.5.0.5.0.0.0 <b>.9</b> .2. <b>9.</b> 5.0.5.	Long 32 13 13 19 22 17 77 11 6t 5 6 3 2 2 32 71t Long 72t 62 25 20 8 4 4 7 7 72t 7 72t 7 72t 56t 43 36t 44 3 36t 43 36t 44 3 36t 44	TD 4 4 0 0 0 0 0 0 0 0 0 0 0 0 0 0 0 0 0
Seau Shaw Coleman Dumas Fuller Gouveia <b>Chargers</b>		1 1 1 1 <b>15</b>	33 11 2 0 0 0 2 <b>57</b>	16 11 2 0 0 0 17	.5 .0 .0 .0 .0 .0	26 11 2 0 0 0 <b>75t</b>	0 0 0 0 0
Opponents  Punting Bennett Chargers	No. 89 <b>90</b> 85	21 <b>Yds.</b> 3972 <b>3972</b> 3702	387 <b>Avg.</b> 44.6 <b>44.1</b> 43.6	Net 37.7 <b>37.7</b> 35.4		87t <b>I-20</b> 26 <b>26</b> 27	3 <b>Lg. B</b> 66 1 <b>66 1</b> 72 0
Punt Returns Metcalf Harrison Jackson Chargers Opponents	6.0	Ret. 45 1 1 47 39	FC 8 0 0 8 20	Yds. 489 0 0 <b>489</b> 416	Avg 10.9 0.0 0.0 <b>10.4</b>	. <b>Lg</b> 9 85 9 (	. TD 5t 3 0 0 0 0 5t 3
Kickoff Return Bynum Metcalf Rachal Craver Bordelon Harrison Chargers Opponents	ns	Ret. 38 16 15 3 2 1 75 63	Yds. 814 355 336 68 0 40 <b>1613</b> 1517	4( <b>21</b>	L.4	57 63 30 27 0 40t <b>63</b> 99t	TD 0 0 0 0 0 1 1
Field Goals G. Davis TM Carney Chargers Opponents G. Davis () () () ( 31.6, 45.6, 40.8)		L-19 2 0/0 0/0 0/0	<b>0-29</b> 4/5 3/3 <b>7/8</b>	30-39 10/10 2/2 12/12	40 5/ 2/ 7/	- <b>49 !</b> 9 (2 11 (11 (1	50+ 0/0 0/0

Carriey (1370, 340) (1220, 270, 200, 410, 4120) (101) (101) (101) (101) (1220, 270, 200, 410, 4120) (101) (1

Passing	Att.	Comp.	Yds.	Comp.%	Yds./Att.	TD	TD%	Int.	Int.%	Long	Sack/Lost	Rating
Whelihan	237	118	1357	.498	5.73	6	.025	10	.042	6Ît	21/168	58.3
Humphries	225	121	1488	.538	6.61	5	.022	6	.027	72t	18/144	70.8
Everett	75	36	457	.480	6.09	1	.013	4	.053	62	4/30	49.7
Philcox	28	16	173	.571	6.18	0	.000	1	.036	29	8/44	60.6
Chargers	565	291	3475	.515	6.15	12	.021	21	.037	72t	51/386	62.2
Opponents	568	297	3632	.523	6.39	31	.055	15	.026	70t	27/164	79.5



#### 1996 FINAL STATISTICS

(8-8 Ove				est - I	Bobby	Ross				
Date 09/01 09/08 09/15 09/29 09/29 10/06 10/21 10/27 11/03 11/11 11/17 11/24 12/01 12/08 12/14 12/22	W/L W W L W W L L L L W W W U U U W W W U U W W W U U W W W W U U W	Sc 2: 2: 1: 4: 4: 4: 4: 1: 1: 1: 2: 2: 1: 1: 2: 1: 1:	ore 9-7 7-14 0-42 0-34 2-19 7-28 4-23 3-32 6-19 7-21 7-25 8-14 7-45 3-16 4-27 6-10		Seattle † 58,780 Cincinnati † 55,880 @ Green Bay 60,584 @ Oakland 49,097 Kansas City † 59,384 @ Denver 75,058 Oakland † 62,350 @ Seattle 38,143 @ Indianapolis 58,494 Detroit † 60,425 Tampa Bay † 57,526 @ Kansas City 69,472 New England † 59,209 @ Pittsburgh 56,368 @ Chicago 49,763 Denver † 46,801  Chargers Opponents 272 3212					
Team St TOTAL F		NA/NI	5					Opp		
Ru: Pas: Per Thi Fin For For For For Avv Toi NET YAR Avx Toi NET YAR Avx Saa Grr Att Co Ha PUNTS// NET PUM BLE TOUCHE Ru: Rei Time Of	shing sising rally year laborate sising analty and Down rid Roman rid Ro	n: Main Pct Normal Norm	lade/Atia	Att.		8 16 16 16 16 16 16 16 16 16 16 16 16 16	63 7 11	92 199 30 30,2/243 042 9/19 474 49 1755 109,7 431 3866 229,1 3867 6/369 580 580 22 1/44,3 34,2 5/991 29/14 43 31,201 31,2		
Score by Chargers Opponer	s	5		Q1 113 71	<b>Q2</b> <b>79</b> 125	<b>Q3</b> <b>45</b> 71	<b>Q4</b> <b>73</b> 109	<b>OT</b> <b>O</b>	<b>PTS.</b> <b>310</b> 376	
Scoring Carney Martin Russell Jones A. Colem Fletcher Clark Da. Gord Pupunu Charger:	an on	TD 0 14 7 4 2 2 1 1 1 1 32	RU 0 0 7 0 0 0 0 0 0 0 0 0 0 0 0 0 0 0 0	PA 0 14 0 4 2 2 0 0 1 23 23 23	RT 0 0 0 0 0 0 0 0 1 1 0 0 2 2	PAT 31/31 0/0 0/0 0/0 0/0 0/0 0/0 0/0 0/0 0/0 31/31	FG 29/36 0/0 0/0 0/0 0/0 0/0 0/0 0/0 0/0 0/0 0/	<b>S</b> 0 0 0 0 0 0 0 0 0 0 0 0 0 0 0 0 0 0 0	PTS. 118 84 42 24 12 12 6 6 6 6 8 310	

43 10 28 2-Pt. Conversions: Chargers 0-1, Opponents 0-3

Opponents

Sacks: Seau 7.0, Mims 6.0, M. Coleman 4.0, R. Davis 3.0, Johnson 3.0, Da. Gordon 2.0, Parrella 2.0, Bush 1.0, Edwards 1.0, Gouveia 1.0, Harrison 1.0, Lee 1.0, Chargers 33.0, Opponents 33.0

5 40/40 26/33 0

Special Teams Tackles (solo-ast-total): Montreuil 14-2-16, Castle 9-2-11, Fletcher 8-2-10, Hendrix 8-1-9, Clark 7-2-9, Da. Gordon 8-0-8, Sapp 7-1-8, Bush 7-0-7, Young 6-1-7, Dw. Gordon 4-2-6, Ale 4-0-4, Ross 4-0-4, Shaw 4-0-4, Carey, 2-0-2, Cummings 2-0-2, Roche 1-1-2, Benard 1-0-1, Bradley 1-0-1, Coleman 1-0-1, Edwards 1-0-1, May 1-0-1, Harrison 0-1-1

Att.	Comp.	Yds.	Comp.%	Yds./Att.
416	232	2670	.558	6.42
161	82	984	.509	6.11
577	314	3654	.544	6.33
636	369	3867	.580	6.08
	416 161 <b>577</b>	416 232 161 82 <b>577 314</b>	416 232 2670 161 82 984 <b>577 314 3654</b>	416 232 2670 .558 161 82 984 .509 <b>577 314 3654 .544</b>

Rushing Russell Fletcher Hayden Bradley Humphries Salisbury A. Coleman Chargers Opponents		No. 219 77 55 32 21 6 2 412 431	Yds. 713 282 166 109 28 14 0 1312	Avg 3.3 3.7 3.0 3.4 1.3 2.3 0.0 <b>3.2</b> 4.1	3 2 7 1 0 1 1 1 3 3 3 1	7 7 9 0 0 0 0 0 0 0 0 0 0 0 0 0 0 0 0 0
Receiving Martin Fletcher Jones A. Coleman Pupunu May Russell Roche Mitchell Still Ellison Bradley Hayden Reeves Chargers		No. 85 61 41 36 24 19 13 13 10 6 3 1 1 1 314	Yds. 1171 476 524 486 271 188 180 111 57 142 15 20 10 3 3654	Avg 13.8 7.8 12.8 13.9 13.8 8.9 5.7 23.7 5.0 20.0 10.0 3.0	5	14 11 20 131 10 20 21 11 19 9 9 9 9 9 9 9 9 9 9 9 9 9 9 9
Opponents Interceptions Harrison Shaw Gouveia Clark Da. Gordon Seau Ross Ross Larper Lee G. Young Chargers Opponents		369 No. 5 3 3 2 2 2 1 1 1 22 21	3867  Yds. 56 78 41 83 55 18 7 0 -1 -1 336 320	10.5 <b>Avg</b> 11.2 26.0 13.7 41.9 27.9 9.0 0.0 -1.0 <b>15.3</b>	Lor 23 3 3 3 3 3 3 3 3 3 3 3 3 3 3 3 3 3 3	30 28 39 TD 0.66 0 0.61 0 0.63 1 0 0.77 0 0 0 0.61 0 0.63 1 1 0.63 1 1 0.63 1 1 0.65 2 0 0 0 0 0 0 0 0 0 0 0 0 0 0 0 0 0 0
Punting Bennett Chargers Opponents	No. 87 <b>87</b> 71	Yds. 3967 <b>3967</b> 3145	<b>Avg.</b> 45.6 <b>45.6</b> 44.3	Net 37.2 <b>37.2</b> 34.2	TB I-20 6 23 6 23 8 23	<b>Lg. B</b> 66 0 63 0
Punt Returns Da. Gordon Jones Still Chargers Opponents		Ret. 36 1 1 <b>38</b> 51	FC 13 1 0 14 15	Yds. 537 21 1 559 612	Avg. 14.9 21.0 1.0 <b>14.7</b> 12.0	<b>Lg. TD</b> 81t 1 21 0 1 0 <b>81t 1</b> 82 1
Kickoff Return A. Coleman Still Edwards Harrison Pupunu Russell Chargers Opponents	ns	Ret. 55 4 1 1 63 59	Yds. 1210 113 0 10 15 10 <b>1358</b> 1497	Avg 22 28 0.0 10.0 15.0 21.0 25.4	3 5 3 3 0 1 0 1 0 1 6 5	ng TD 77 0 87 0 0 0 0 0 0.0 0 0.5 0 0.0 0 0.5 0 0.0 0
Field Goals Carney Chargers Opponents Carney (35G, 5 47N) (33G, 380 22G) (29G, 200	36.2	0/0 1 <b>0/0 1</b> 1/1 26 506 3	1 <b>0-29</b> 1/13 1 <b>/13</b> 7/8 31G) (470 ) (27G) (44 B) () (25G	<b>30-39</b> 8/8 <b>8/8</b> 9/10 5, 23G) (4 4N) (41G,	<b>40-49</b> 7/12 <b>7/12</b> 8/11 43G, 46N) 43G) (280 5N) (50G, 2	50+ 3/3 3/3 1/3 (28G, 39G i, 30G, 47G 21G, 22G)

Defensive Tackles (solo-ast-total-pd-ff-fr): Seau 110-28-138-7-1-3, Harrison 105-20-125-14-1-1, Shaw 72-13-85-15-0-0, Gouveia 65-14-79-7-1-0, Ross 68-10-78-7-2-1, Bush 48-16-64-1-0-2, Da. Gordon 41-6-47-7-0-0, Clark 38-5-43-6-0-2, Coleman 34-8-42-0-1-0, Parrella 30-7-37-1-0-0, Davis 24-6-30-2-0-1, Mims 19-9-28-0-2-2, Harper 17-2-19-3-0-0, Johnson 16-2-18-2-0-0, Lee 12-5-17-1-0-0, Young 7-5-12-2-0-0, Castle 7-4-11-2-0-0, Montreuil 6-0-6-0-0-0, Sapp 6-0-6-0-0-0, Dw. Gordon 5-1-6-0-0-0, Edwards 5-0-5-0-1-0, Hendrix 4-1-5-0-0-0

Rating TD% Int. Int.% Sack/Lost Long .043 20/187 13/109 76.7 59.6 18 13 63 56 8 23 .040 21 .036 71.9 63t 33/296

760



(9-7 Ove Home (5									
09/03 09/10 09/17 09/24 10/01 10/09 10/12 11/12 11/12 11/12 11/27 12/03 12/09 12/17 12/23 AFC Wil	W/L W W L L L W W W W W W W W W W W W W	1: 2: 1: 2: 3: 1: 2: 2: 2: 2: 2: 2: 2: 2: 2: 2: 2: 2: 2:	ore 7-17 4-10 7-21 7-6 6-31 3-29 9-23 5-25 4-24 7-22 7-30 2-6 1-13 8-25 7-24 7-17 offs	DΤ	@ C Sea @ P Der @ R Dall @ S Mia Kan @ C Oak Clev @ Ir	eattle	5		Att. 50,323 54,420 63,081 58,987 57,012 79,288 62,664 45,821 61,996 59,285 74,681 60,607 56,358 55,258 55,318 50,243
12/31	L		0-35		Indi	anapolis			61,182
Pate Peter P	IRST DC Shing shing shing shing shing shing shing shing shing halty ird Dow urth Dow urth Dow Let Yake Shing a Per G. Shing turns POSSE.	n: Ma n Pct. wn: M pc n Pc n Pc n Pc n Pct. s Comp n Pct. S Comp n Pct. LOST	de/At lade// it. ost ost	Att.	03	Chargege 3 3 3 3 3 3 3 3 3 3 3 3 3 3 3 3 3 3	61,182  Opponents 313 3112 178 23 90/214 421 6/11 545 5074 317.1 1020 1691 105.7 441 3383 211.4 36(722 3605 543/321 17 73/43.4 36.0 117/951 24/10 35 16 16 4		
Charger Opponer	s	•		<b>49</b> 86	<b>Q2</b> <b>102</b> 107	<b>69</b> 58	<b>Q4</b> <b>101</b> 66	<b>OT</b> <b>0</b> 6	PTS. 321 323
Scoring Carney Harmon Martin Means Seay Coleman Culver Hayden Gayle Jefferson Fletcher Humphri Mitchell Seau R. Davis Charger Opphero	n Tes	TD 0 6 6 5 3 3 3 2 2 1 1 1 1 0 <b>37</b> 35	RU 0 1 0 5 0 0 0 0 1 1 1 0 0 0 0 0 14 15	PA 0 5 6 0 0 0 0 0 0 0 0 0 0 0 0 0 0 0 0 0	RT 0 0 0 0 0 0 0 0 0 0 0 0 0 0 0 0 0 0 0	PAT 32/33 0/0 0/0 0/0 0/0 0/0 0/0 0/0 0/0 0/0	FG 21/26 0/0 0/0 0/0 0/0 0/0 0/0 0/0 0/0 0/0 0/	\$ 0 0 0 0 0 0 0 0 0 0 0 0 0 1 <b>1</b> 0 0	PTS. 95 36 36 30 20 18 18 12 12 6 6 6 6 2 321 323

**2-Pt. Conversions: Chargers 1-4**, Opponents 2-5

**Sacks**: O'Neal 12.5, Lee 8.0, R. Davis 3.5, R. Johnson 3.0, Mims 2.0, Parrella 2.0, Seau 2.0, Brandon 1.0, Dw. Gordon 1.0, G. Young 1.0, **Chargers 36.0**, Opponents 32.0

Passing	Att.	Comp.	Yds.	Comp.%	Yds./Att.
Humphries	478	282	3381	.590	7.07
Gilbert	61	36	325	.590	5.33
Martin	1	0	0	.000	0.00
Chargers	540	318	3706	.589	6.86
Opponents	543	321	3605	.591	6.64

Rushing Means Hayden Harmon Culver Fletcher Humphries Gilbert Jefferson Chargers Opponents		No. 186 128 51 47 26 33 6 2 479 441	Yds. 730 470 187 155 140 53 11 1 1747	3 3 5 1 1 0	19. 1.9 1.7 1.3 1.4 1.6 1.8	Long 36 20 481 17 46 18 8 11 481	3 1 1 0 0
Receiving Martin Harmon Jefferson Seay Pupunu D. Young Means Hayden Culver Coleman Mitchell Fletcher Ellison Humphries Chargers Opponents		No. 90 63 48 45 35 9 7 5 5 3 3 1 1 1 318 321	Yds. 1224 673 621 537 315 90 46 53 21 67 31 26 6 -4 3706 3605	10 6 10 4 22 10 8 6 -4	6 1.7 1.9 1.0 1.0 1.6 1.3 1.3 1.7 1.0 1.0	Long 51:44 45 38:126 22 14 16 12 41 24 15 6 -4 51:50	2 2 3 3 0 0 0 0 0 0 0 0 0 0 0 0 0 0 0 0
Interceptions Harrison Harper Gayle Clark Seau Shaw Bush Orlando Chargers Opponents		No. 5 4 2 2 2 1 1 0 17 18	Yds. 22 12 99 14 5 31 0 37 220 164	49 7 2 31 0 37 <b>12</b>	1.4 1.0 1.5 1.0 1.5 1.0 1.0	Long 17 15 991 13 3 31 0 37 <b>99</b> 1 631	0 0 0 0 0
Punting Bennett Chargers Opponents	No. 72 <b>72</b> 73	Yds. 3221 <b>3221</b> 3168	<b>Avg.</b> 44.7 <b>44.7</b> 43.4	Net 36.6 <b>36.6</b> 36.0	<b>TB</b> 8 <b>8</b> 10	1-20 28 28 24	<b>Lg. E</b> 66 ( <b>66</b> ( <b>63</b> ( <b>64</b> ( <b>63</b> ( <b>64</b>
Punt Returns Coleman Fletcher Chargers Opponents		<b>Ret.</b> 28 3 <b>31</b> 35	FC 14 1 15 13	Yds. 326 12 <b>338</b> 429	11 4 <b>10</b> 12	.6 .0 <b>.9</b>	.g. TD 88t 1 11 0 88t 1 86t 1
Kickoff Return Coleman Fletcher Harmon Engel Chargers Opponents	ns	<b>Ret.</b> 62 4 0 <b>70</b> 63	Yds. 1411 65 25 1 <b>1502</b> 1496	21 16 (	/g. 2.8 5.3 5.3 1.0 <b>1.5</b> 3.7	921 30 9 1 <b>92</b> 1 86	0 0 0
Field Goals Carney Chargers Opponents Carney (42N) (39G) (45N) (29 33G, 43G) (300	) (35G (35G, 320	D/O D/O D/O , 21G) (45 G) (39G, 24	<b>8/8</b> 8/8 G) (28G)	<b>30-39</b> 10/11 <b>10/11</b> 10/12 (28G, 30 28G, 38	3 7 6G, 29	<b>0-49</b> 8/5 6 <b>/5</b> 7/10 9G) ()(2 1G) ()(5	50+ 0/2 0/2 2/2 5G) (330 1N, 39N

Defensive Tackles (solo-ast-total-pd-ff-fr): Seau 111-18-129-8-3-1, Orlando 72-15-87-6-1-0, Gayle 73-12-85-4-0-1, Harper 61-15-76-14-0-1, Gibson 55-14-69-0-0-0, Bush 46-10-56-1-2-1, Shaw 51-5-56-9-00, Davis 38-10-48-0-0-0, Ofwel 36-10-46-5-4-0, Lea 31-11-42-2-0-1, Mirms 28-4-32-2-1-1, Clark 27-4-31-9-1-0, Young 23-3-26-0-0-0, Harrison 21-3-24-5-0-0, Gordon 18-2-20-0-0-0, Johnson 14-1-15-1-1-0, Parrella 9-3-12-1-0-0, Brandon 5-1-6-10-0, Barrie 2-0-2-0-0-0, Castle 2-0-2-1-0-0, Montreuil 0-0-0-1-0-0

Special Teams Tackles (solo-ast-total): Orlando 15-1-16, Fletcher 11-0-11, Young 11-0-11, Montreuil 10-1-11, Harrison 8-1-9, Gordon 7-0-7, Castle 6-0-6, Hendrix 6-0-6, Culver 5-0-5, Gibson 4-0-4, Shaw 4-0-4, Clark 2-2-4, Brandon 3-0-3, Binn 1-1-2, Bennett 1-0-1, Bush 1-0-1, Carney 1-0-1, May 1-0-1

TD	TD%	Int.	Int.%	Long	Sack/Lost	Rating
17	.036	14	.029	5Īt	23/197	80.4
0	.000	4	.066	41	9/43	46.1
0	.000	0	.000	0	0/0	39.6
17	.031	18	.033	51t	32/240	76.4
16	.029	17	.031	50	36/222	75.8



## 1994 FINAL STATISTICS

(11-5 Overall) First AFC West - Bobby Ross Home (5-3); Away (6-2); Postseason (2-1)											
Date 09/04 09/11 09/18 09/25 10/09 10/16 10/23 10/30 11/06 11/12 11/27 12/05 12/11 12/18 12/24 AFC Div	W/L W W W W U L W L W L W L W L W L W L W	3: 2: 2: 2: 3: 1: 3: 1: 3: 1: 1: 2:	7-34 7-10 4-10 6-24 0-6 6-22 5-20 5-15 9-10 4-13 7-23 1-17 7-24 5-38 1-6 7-34		@ D Cinc @ S @ L. Kan: @ N Den Seat @ K @ N L.A. San @ N	enver innati eattle A. Raiders sas City † ew Orlear ver † ttle † tlanta ansas City ew Englar Rams † Raiders † Francisco ew York J sburgh †	nd †	Att. 74,032 53,217 65,536 55,385 62,923 50,565 51,626 59,001 59,217 76,997 59,690 63,012 62,105 48,213 58,379			
01/08 <b>AFC Cha</b> 01/15	W mpions	∠. hip C	2-21 Same		Miar				53,381		
Super B	wi XXI	X (M	7-13 I <b>iami,</b> 5-49	Fla.)		ttsburgh			51,545 74,107		
01/29 Team St		21	5-49		San	Francisco Charge	rs		onents		
TOTAL F Ru Pa: Per Per Th Th For TOTAL N To' Awn NET YAR Avn Sai Grr Att Co Holl PENALTI FUMBLE TOUCHE TOUCHE TOUCHE Ru Par	IRST DO; sking sking alty ord Dowr ord Dowr orth Dow LIT YARI J. Per Ga J. Per Ja J. Per J. Per J. J. Per J. Per J. Per J. Per J. Per J. Per J. J. Per J.	n: Ma n Pct. vn: M vn Pc SS ime ds Lc Sing ime comp i Pct Comp i Pct Comp i Pct Comp i Pct Comp i Pct Comp i Pct Comp i Comp i C	de/At lade/A tt.	Att.		311 308 102 89 181 191 28 28 88/223 77/210 3.995 .367 10/17 13/25 5.88 5.20 5.20 5.62 32.63 316.4 1033 1005 5.1 5.0 1852 1404 115.8 87.8 482 385 3368 3658 210.5 228.6 29/251 43/253 3619 3911 522/305 577/363 3619 3911 522/305 577/363 360 96/875 109/989 19/9 29/15 40 34 13 11 20 20 7 3					
Score by Charger	5			Q1 52	Q2 134	Q3 95	Q4 100	OT 0	PTS. 381		
Opponer Scoring Carney Means Martin Seay Harmon Jefferson Coleman Gordon Pupunu Richard Vanhorse D. Young Charger Opponer 2-Pt. Co	n e i <b>s</b> nts	TD 0 12 7 6 2 3 2 2 2 1 1 40 34 ms: C	RU 0 12 0 0 0 0 0 0 0 0 0 0 0 0 0 0 0 0 0	PA 0 0 7 6 1 3 0 0 2 0 1 20 20 20 20 25 27 20 20 20 20 20 20 20 20 20 20	RT 0 0 0 0 0 0 2 2 0 0 2 1 0 7 3	946 PAT 33/33 0/0 0/0 0/0 0/0 0/0 0/0 0/0 0/0 0	105 FG 34/38 0/0 0/0 0/0 0/0 0/0 0/0 0/0 0/0 0/0 0/	S 0 0 0 0 0 0 0 0 0 0 0 0 0 0 0 0 0 0 0	306 PTS. 135 72 42 36 18 18 12 12 12 6 381 306		

Coleman Gordon Pupunu	2 2 2	0 0 0 0 0 2	2 0/0 2 0/0 0 0/0	0/0 0 0/0 0 0/0 0	12 12 12	1-0-0	, Johnson	4-2-6-	0-0-0, Wh	ite 4-1-5-	8-2-10-2-0-0, P 0-1-0, Hendrick Winter 1-0-1-1-	son 2-0-2-0
Richard Vanhorse D. Young <b>Chargers</b> Opponents		0 0 0 0 0 1 <b>13 20</b> 11 20	2 0/0 1 0/0 0 0/0 <b>7 33/33</b> 3 30/30	0/0 0 0/0 0 0/0 0 <b>34/38 0</b> 22/27 0	6 6 <b>381</b>	2-15, Vanho 3-0-3	Bush 11 orse 8-0- , Clark 1-	-1-12, ( 8, Binn 6 2-3, Car	astle 11-0 5-1-7, Hen ney 2-0-2,	0-11, Mille Idrickson 5 . Griggs 2-I	arrison 17-3-20 r 11-0-11, Cole -1-6, Bieniemy 0-2, Carrington 0-1, Mitchell 0-:	man 8-2-10 3-1-4, Youn 1-0-1, Culve
2-Pt. Convers	ions: Cha	rgers 3-7,	Opponents 3-	4		1-0-1	, IVIdy 1-U	J-1, U IN	2dl 1-U-1,	wagner 1-	J-1, MILCHEII U	r-1
	Young			, White 2.0, Joh ller 0.5, <b>Charg</b>								
Passing Humphries Gilbert Martin Means Chargers Opponents	<b>Att.</b> 453 67 1 1 <b>522</b> 577	Comp. 264 41 0 0 305 363	3209 410 0 0 3 <b>619</b>	Comp.% .583 .612 .000 .000 .584 .629	Yds./Att. 7.08 6.12 0.00 0.00 <b>6.93</b> 6.78	<b>TD</b> 17 3 0 0 <b>20</b> 20	TD% .038 .045 .000 .000 .038 .035	12 1 1 0 14 17	.026 .015 100.0 .000 . <b>027</b>	99t 26 0 0 <b>99t</b> 28t	Sack/Lost 25/223 4/28 0/0 0/0 29/251 43/253	Rating 81.6 87.3 0.0 39.6 <b>81.3</b> 82.0

Rushing Means Bieniemy Harmon Culver Jefferson Humphries Hendrickson Gilbert Martin Chargers Opponents		No. 343 73 25 8 3 19 1 8 2 482 385	Yds. 1350 295 94 63 40 19 3 -3 -9 1852 1404	Avg 3.9 4.0 3.8 7.9 13.1 1.0 3.0 -4.1 3.1 3.0	9 0 8 9 3 0 0 4 5 <b>8</b>	25 36 15t 22 22 8 3 5 4 <b>36</b> 24	TD 12 0 1 0 0 0 0 0 0 1 1 3 1
Receiving Seay Harmon Martin Jefferson Means Pupunu D. Young Mitchell Bieniemy May Barnes Chargers Opponents		No. 58 58 50 43 39 21 17 11 5 2 1 305 363	Yds. 645 615 885 627 235 214 217 105 48 22 6 3619 3911	Avg 11 10.0 17 14.6 6.0 10 12.9 9.0 11.0 6.0 11.1	1 6 7 6 0 2 8 5 6 0 0 0 9	49t 35 99t 52t 22 25 31 36 25 18 6 99t 84t	TD 6 1 7 7 3 0 0 2 1 0 0 0 0 0 0 20 20
Interceptions Richard Gordon Carrington Harper Vanhorse Griggs Chargers Opponents		No. 4 4 3 3 2 1 17 14	Yds. 224 32 51 28 56 11 402 233	Avg 56.0 8.0 17.0 9.1 28.0 11.0 23.0	0 0 0 3 0 6	99t 23 32 15 50t 11 <b>99t</b> 90t	7D 2 0 0 0 1 0 <b>3</b> 2
Punting Wagner Kidd TM Chargers Opponents	<b>No.</b> 65 7 <b>72</b> 76	Yds. 2705 246 <b>2951</b> 3290	Avg. 41.6 35.1 <b>41.0</b> 43.3	Net 35.3 32.3 <b>35.0</b> 36.0	<b>TB</b> 3 1 <b>4</b> 4	20 1 21 21	<b>Lg. B</b> 59 0 53 0 <b>59 0</b> 62 0
Punt Returns Gordon Chargers Opponents		<b>Ret.</b> 36 <b>36</b> 38	FC 19 19 14	Yds. 475 <b>475</b> 348	13. 13. 9.	2 9 <b>2 9</b>	Ot 2 Ot 2
Kickoff Return Coleman Harmon Martin Mitchell Parker Chargers Opponents	15	<b>Ret.</b> 49 9 8 1 1 <b>68</b> 79	Yds. 1293 157 167 18 1 1636 1740	Avg 26. 17. 20. 18. 1. <b>24.</b> 22.	4 9 0 <b>1</b>	90t 25 29 18 1 <b>90t</b> 93t	TD 2 0 0 0 0 2 1
Field Goals Carney Chargers Opponents Carney (27G) (3 (49G, 31G, 29G) 33G, 49G, 47N 40G, 32G)	37G, 2 5, 29G	0/0 1: <b>0/0 1:</b> 1/1 10 20G) (36G, , 28G) (220	<b>2/12</b> 0/10 48N) (38 5, 39G, 37	G, 26G,	5, <b>5</b> , 3, 27G, 44G)	/9 <b>/9</b> /6 33G) (23 (25G, 39	G) (50G



(8-8 Over Home (4-				Nest -	Bobb	y Ross				
Date 09/05 09/12 09/12 09/19 10/03 10/10 10/17 11/14 11/21 11/25 12/12 12/19 01/02	W/L W L L L W W L L L W W U L U W W W U U W W W W	18 12 14 30 30 11 11 12 49	5-12 7-34 3-17 4-31 3-16 4-17 0-23 0-17 3-16 7-12 1-0 3-10 3-20 4-28 5-20 2-17		Seat @ D Hou @ Si @ Pi Kans @ L. @ M Chic L.A. @ In Den Gree @ K Miar	enver ston eattle ittsburgh sas City † A. Raiders linnesota ago † Raiders † dianapolis ver † en Bay † ansas City	5	Att. 58.039 75.074 58.519 54,778 55,264 60,729 45,122 55,527 58,459 60,615 54,110 60,233 57,930 74,778 60,311 35,587		
		WNI				Charge	rs 13	Орро		
Team Statistics         Chargers         Opponents           TOTAL FIRST DOWNS         313         299           Rushing         120         86           Passing         171         192           Penalty         22         21           Third Down: Made/Att.         89/224         83/210           Fourth Down Pct.         397         395           Fourth Down Pct.         400         500           TOTAL NET YARDS         4967         5066           Avg. Per Game         310.4         316.6           Total Plays         1050         1002           Avg. Per Game         114.0         82.1           Avg. Per Game         114.0         82.1           Total Rushes         455         414           NET YARDS PASSING         3143         3752           Avg. Per Game         196.4         234.5           Sacked/Yards Lost         32/240         32/206           Gross Yards         3383         3958           Attempts/Completions         563/301         556/329           LHad Intercepted         74/4.2         72/42.1           PUNTS/AVERAGE         74/42.3         72/42.1           NET PUNTI									86 192 21 33/210 53/210 5500 5066 316.6 316.6 316.6 316.6 316.6 316.6 3958 66/329 234.5 592 224/21 35.5 22/42.1 35.5 22/42.1 35.5 3958 3958 3958 3958 3958 3958 3958 395	
Score by C Chargers			V	Q1 66	Q2 76	29:5 <b>Q3</b> <b>67</b>	Q4 113	ОТ	30:08 PTS. 322	
Opponent	IS.			50	102	83	55	0	290	
Scoring Carney Means Means A Miller Butts Lewis Harmon Jefferson Young Bieniemy Frank Kidd Walker Chargers Opponent 2-Pt. Con		TD 0 8 7 4 4 2 2 2 1 1 1 1 33 3 30 ons C	8 0 4 0 0 0 1 0 1 0 1 1 0 1 1 0 1 1 0 1 1 0 1 1 0 1 1 0 1 1 0 1 1 0 1	PA 0 0 7 0 4 2 2 2 0 0 0 1 18 17	RT 0 0 0 0 0 0 0 0 0 0 0 0 1 0 0 0 1 3 3 1 0 0 0 0	PAT 31/33 0/0 0/0 0/0 0/0 0/0 0/0 0/0 0/0 0/0	FG 31/40 0/0 0/0 0/0 0/0 0/0 0/0 0/0 0/0 0/0	<b>S</b> 0 0 0 0 0 0 0 0 0 0 0 0 1	PTS. 124 48 42 24 12 12 12 6 6 6 6 322 290	

**Sacks**: O'Neal 12.0, Mims 7.0, Grossman 4.5, Lee 3.0, Richard 2.0, B. Winter 2.0, Carrington 1.0, Pope 0.5, **Chargers 32.0**, Opponents 32.0

Special Teams Tackles (solo-ast-total): Bush 12-1-13, Hendrickson 7-3-10, Fields 7-0-7, Vanhorse 7-0-7, Pope 6-1-7, Carrington 6-0-6, Filller 6-0-6, Plummer 6-0-6, Richard 6-0-6, Gordon 5-0-9, Anno 4-1-5, Crews 3-0-3, May 3-0-3, Castle 2-1-3, Miller 2-1-3, Pupunu 2-1-3, Frank 2-0-2, Whitley 2-0-2, Brady 1-0-1, Carney 1-0-1, Dyal 1-0-1, Harmon 1-0-1, Johnson 1-0-1

Passing Humphries Friesz Means Chargers	Att. 324 238 1 563	Comp. 173 128 0 <b>301</b>	Yds. 1981 1402 0 <b>3383</b>	Comp.% .534 .538 .000	Yds./Att. 6.11 5.89 0.00 <b>6.01</b>
Opponents	556	329	3958	.592	7.12

Rushing		No.	Yds.	Av		Long	TD
Butts Means Harmon Bieniemy Jefferson		185 160 46 33 3	746 645 216 135 53	4	.0 .7 .1	27 65t 19 12 33	4 8 0 1 0
Humphries Friesz Lewis		8 10 3	37 3 2	4 0 0	.6 .3 .7	27 2 7	0
Hendrickson A. Miller Kidd <b>Chargers</b>		1 1 3 <b>455</b>	0 0 -13 <b>1824</b>	0 -4	1.0 1.0 1.3	0 0 2t <b>65t</b>	0 0 1 <b>14</b>
Opponents		414	1314	3	.2	19	10
Receiving A. Miller Harmon Lewis Jefferson Walker Butts Pupunu Barnes Means		No. 84 73 38 30 21 15 13 10	Yds. 1162 671 463 391 212 105 142 137 59	12 13 10 7 10 13	.8 .2 .0 .1 .0	66t 37 47 39t 25t 23 28 21	70 7 2 4 2 1 0 0 0 0 0 0
Young Bieniemy Chargers		6 1 <b>301</b>	41 0 <b>3383</b>	6	.8	12t 0 <b>66t</b>	2 0 <b>18</b>
Opponents		329	3958	12		71t	17
Interceptions Carrington Frank Seau Pope Plummer Vanhorse Hendrickson Gordon Davis Richard Chargers Opponents		No. 7 3 2 2 2 1 1 1 2 2 14	Yds. 104 119 58 14 7 0 16 3 0 -2 319 271	3 0 16 3 0	.9 .7 .0 .5 .0 .0 .0 .0	28 102t 42 12 6 0 16 3 0 -2 <b>102t</b> 68	TD 0 1 0 0 0 0 0 0 0 0 0 0 1 2
Punting Kidd Sullivan TM Carney Chargers Opponents	No. 57 13 4 <b>74</b> 72	Yds. 2431 541 155 <b>3127</b> 3031	<b>Avg.</b> 42.6 41.6 38.8 <b>42.3</b> 42.1	Net 35.9 39.1 34.8 <b>36.4</b> 35.5	<b>TB</b> 7 0 0 <b>7</b> 3	1-20 16 3 1 20 23	<b>Lg. B</b> 67 0 50 0 46 0 <b>67 0</b> 77 0
Punt Returns Gordon Lewis Chargers		Ret. 31 34	FC 15 2 <b>17</b>	Yds. 395 17 412	Av 12 5 <b>12</b>	.7 54 .7 <b>.1 5</b> 4	4 0 7 0 <b>4 0</b>
Opponents		36 <b>D</b> at	21	292		.1 30	0 C
Kickoff Retur Lewis Bieniemy Hendrickson Means A. Miller Harmon Chargers Opponents	ns	Ret. 33 7 2 2 2 1 47 64	Yds. 684 110 25 22 42 18 <b>901</b> 1063	20 19 12 11 21 18	/g. 0.7 5.7 2.5 1.0 1.0 3.0 <b>0.2</b>	60 18 13 14 29 18 <b>60</b> 48	0 0 0 0 0 0
Field Goals Carney Chargers Opponents Carney (26G, 4 27G) (48N) (33 40N) (1)(36G)		1/1 <b>1/1</b> 1/0 1	n/1n	<b>30-39</b> 14/17 <b>14/17</b> 11/13 30G) (34	7	/12 / <b>12</b>	<b>50+</b> 2/3 <b>2/3</b> 4/7 7G, 36G
7 (0) (40M) (33	U) (40) (56N) /	J, JIDJ (45 JNI 27G	3/16) [/17/	2 (3C)	1, 2, 1\ (3,8G)	17 (200, 31 1326 /191	ער ארן (ער 10 און (ער 10 און איני

Cámey (26G, 44G, 51G, 32G, 51G, 19G) (30G) (34G, 34G, 27G, 27G, 36G, 27G) (48N) (33G) (46B, 31B) (45G, 36G, 38G) (36G, 37N) (28G, 30B, 26G, 40N) ( ) (36G) (56N, 47N, 27G, 34G) (47G, 43G) (38G) (32G, 49N) (48G, 38G, 43G, 45G)

Defensive Tackles (solo-ast-total-pd-ff-ff) Seau 108-21-129-11-1-1, Plummer 78-15-93-1-2-0, Carrington 67-12-79-14-0-1, Richard 69-8-77-5-1-0, Frank 65-8-73-12-0-0, O'Neal 49-7-56-6-2-1, Lee 36-9-45-0-1. Vanhores 36-6-42-2-0-0, Gordon 40-1-41-5-0-1, Pope 32-6-38-4-1-0, Milms 28-4-32-0-2-2, Winter 25-7-32-0-0-1, Hendrickson 23-5-28-0-0-1, Grossman 16-7-23-4-0-1, Williams 14-41-8-0-0, Fuller 8-0-8-3-0-0, Davis 4-0-4-1-0-0, Fields 2-1-3-0-0-0, Bush 1-1-2-0-0-0, Castle 0-1-1-0-0-0, Johnson 0-1-1-0-0-0

<b>TD</b> 12 6 0	<b>TD%</b> .037 .025 .000	Int. 10 4 0	.031 .017 .000	<b>Long</b> 48t 66t 0	Sack/Lost 18/142 14/98 0/0	<b>Rating</b> 71.5 72.8 39.6
<b>18</b>		<b>14</b> 22	<b>.025</b>	<b>66t</b> 71t	<b>32/240</b> 32/206	<b>72.0</b> 74.8



## 1992 FINAL STATISTICS

(11-5 Ov Home (6									
Date 09/06 09/13 09/20 09/27 10/04 10/18 10/25 11/01 11/05 11/22 11/22 11/29 12/06 12/13 12/27 AFC Wil	W/L L L W W W W W W W W W W W W W W W W	1: 34 26 26 14 14 29 21 21 21 31 31 31 31 31 31 31 31 31 31 31 31 31	0-24 3-21 5-23 0-27 7-6 4-14 4-21 5-0 4-16 4-13 9-14 7-3 7-21 7-10 5-14 1-14		Kans @ Do Pitts @ H Seat @ In India @ Ka @ CI Tamp L.A. @ Pr Cinci @ L.	dianapoli:			Att. 45,024 74,367 46,127 57,491 36,783 48,552 53,576 40,324 47,826 58,396 43,197 59,894 40,152 49,324
01/02 <b>AFC Div</b> i	W	1	7-0			as City			60,681
01/10	L	(	0-31		@ M				71,224
Pas Perer Thi Thi Foo. Foo. Foo. TOTAL N Ave. Tot Ave. Tot Ave. Sac Gree Att PUNTS// NET PUNBLE TOUCHD Rus Pass	RST DC shing ally ally ally ally ally ally ally all	n: Ma n Pct. Mwn: M wwn Pc DS ay HIMG es sSING ame erds L s Compn Pct. eptec E WG. DS	de/At lade/A t. ost ost	Att.		16 87/22 33 6/. 44 52 326 100 5 187 117 48 333 209 33/26 366 496/22 68/42 36 91/8. 26/.	102 188 161 161 161 161 161 161 161 161 161		onents 250 250 250 250 250 250 250 250 250 250
Score by Chargers Opponer	5	5		<b>Q1</b> <b>69</b> 62	<b>Q2</b> <b>92</b> 46	<b>Q3</b> <b>12</b> 59	<b>Q4</b> <b>102</b> 74	<b>OT</b> <b>O</b>	PTS. 335 241
Scoring Carney Miller Bernstine Butts Harmon Humphri Lewis Bieniemy Jeffersor Walker Carringto Grossmal Mims Chargers Opponer	es n n n	TD 0 8 4 4 4 4 4 4 4 3 2 2 1 0 0 366 29 ms: C	RU 0 0 4 4 3 4 0 3 3 0 0 0 0 0 0 18 10 harge	PA 0 7 0 0 1 0 4 0 2 2 0 0 0 0 1	RT 0 1 0 0 0 0 0 0 0 0 0 0 0 0 0 0 0 0 0	PAT 35/35 0/0 0/0 0/0 0/0 0/0 0/0 0/0 0/0 0/0 0/	FG 26/32 0/0 0/0 0/0 0/0 0/0 0/0 0/0 0/0 0/0 0/	\$ 0 0 0 0 0 0 0 0 0 0 0 0 0 0 0 0 0 0 0	PTS. 113 48 24 24 24 24 18 12 12 6 4 2 335 241

#### **2-Pt. Conversions**: **Chargers 0-0**, Opponents 0-0

Sacks: O'Neal 17.0, Mims 10.0, Grossman 8.0, B. Winter 6.0, Seau 4.5, Thornton 2.0, D. Hall 1.0, Rolling 1.0, White 1.0, Lee 0.5, **Chargers 51.0**, Opponents 33.0

Passing	Att.	Comp.	Yds.	Comp.%	Yds./Att.
Humphries	454	263	3356	.579	7.39
Gagliano	42	19	258	.452	6.14
Chargers	496	282	3614	.569	7.29
Opponents	491	271	3188	552	6 49

Rushing Butts Bernstine Bieniemy Harmon Humphries Lewis Miller Gagliano Kidd Chargers Opponents		No. 218 106 74 55 28 2 1 3 2 489 365	Yds. 809 499 264 235 79 7 -1 -4 -13 1875 1395	2 2 3 -1 -1 -6	9. 3.7 4.7 3.6 4.3 2.8 3.5 5.5 5.5 4.8 3.8	22 29 21 33 25 2 2 (0 (0	4 4 4 3 3 3 3 4 4 0 0 0 0 0 0 0 0 0 0 0
Receiving Harmon Miller Lewis Walker Jefferson Brennan TM Bernstine Buttine Buttine Uain Voung Uain Voung Claiborne Chargers Opponents		No. 79 72 34 34 29 3 12 9 5 4 1 282 271	Yds. 914 1060 580 393 377 22 86 73 49 45 15 3614 3188	14 17 11 13 7 7 8 9 11 15	6 4.7 7.1 6 8.0 7.3 7.2 8.1 9.8 3	Long 55 67 62 59 51 12 16 22 29 14 15 67 83	1 7 7 4 4 2 2 2 0 0 0 0 0 0 0 0 0 0 0 0 0 0 0
Interceptions Carrington Byrd Frank Richard Seau Plummer Blaylock Vanhorse Fields Chargers Opponents		No. 6 4 4 3 2 2 1 1 25 21	Yds. 152 88 37 26 51 40 0 11 0 405 241	25 25 20 11	5.3 2.0 9.3 3.7 5.5 5.0 0.0 1.0 1.0	Long 69 44 33 20 29 38 ( 11 ( 69	1 0 0 0 0 0 0 0 0 0 0 0 0 0 0 0 0 0 0 0
Punting Kidd Chargers Opponents	No. 68 <b>68</b> 80	Yds. 2899 <b>2899</b> 3565	<b>Avg.</b> 42.6 <b>42.6</b> 44.6	Net 36.4 <b>36.4</b> 38.1	<b>TB</b> 9 <b>9</b> 8	I-20 22 22 18	<b>Lg. B</b> 65 0 <b>65 0</b> 62 0
Punt Returns Bieniemy Lewis Brennan TM Chargers Opponents		Ret. 30 13 1 <b>44</b> 24	FC 3 5 1 <b>12</b> 19	Yds. 229 127 3 <b>359</b> 244	9	.6 .8 .0	Lg. TD 21 0 25 0 3 0 <b>25 0</b> 46t 1
Kickoff Return Lewis Bieniemy Harmon Hendrickson Brennan TM Miller Chargers Opponents	ns	Ret. 19 15 7 2 1 1 45	Yds. 402 257 96 14 10 33 <b>812</b> 962	2 1 1 1 3 1	<b>/g.</b> 1.2 7.1 3.7 7.0 0.0 3.0 <b>3.0</b> 7.8	Long 62 30 30 8 10 33 <b>62</b> 52	0 0 0 0 0 0 0 0 0 0 0 0 0 0 0 0 0 0 0
Field Goals Carney Chargers Opponents Carney (45G) (3 27G) (52N, 370 48G) (42G, 230		0/0 1 <b>0/0</b> 1	<b>20-29</b> 13/14 1 <b>3/14</b> 4/5 [24G, 43G, ] (28G, 31	<b>30-39</b> 5/7 <b>5/7</b> 4/5 , 25N) ( G) (27G,	1	7/8 :	<b>50+</b> 1/3 <b>1/3</b> 0/0 51N) (23G 43G) (21G

48G) (42G, 23G, 25G, 28G, 23G) (31G, 38G, 47G)

Defensive Tackles (solo-ast-total-pd-ff-fr): Seau 79-23-102-10-1-1, 1-2-0-0-0, Savage 1-0-1-0-0-0, White 1-0-1-0-0-0

Special Teams Tackles (solo-ast-total): Hendrickson 10-2-12, Marve 7-2-9, Frank 7-1-8, May 5-3-8, Richard 7-0-7, Carrington 6-0-6, Plummer 3-2-5, Vanhorse 3-2-5, Hall 3-1-4, Murphy 3-1-4, Jefferson 3-0-3, Pope 2-1-3, Brennan 2-0-2, Fields 2-0-2, Anno 2-0-2, Bieniemy 1-0-1, Carney 1-0-1, Harmon 1-0-1, Kidd 1-0-1

<b>TD</b> 16	<b>TD%</b>	Int. 18	Int.%	Long 67t	Sack/Lost 28/218	Rating 76.4
0 16	.000	3 <b>21</b>	.071	55 <b>67t</b>	5/50 <b>33/268</b>	35.6 <b>72.9</b>
17	.035	25	.051	83t	51/356	65.5



(4-12 Ov Home (3				Vest -	Dan F	lenning			
Date 09/01 09/08 09/15 09/22 09/29 10/06 10/13 10/27 11/10 11/17 11/24 12/01 12/08 12/15 12/22	<b>W/L</b> L L L W L L W U L U W U U U U U U U U U	14 10 13 21 24 24 38	ore 		@ P @ S Atla @ D Kan @ L Clev @ S Sea Nev @ N L.A.	lenver sas City .A. Raiders .A. Rams eland eattle ttle v Orleans lew York J Raiders † ansas City mi	ets		Att. 55,848 60,753 44,804 44,804 473,258 44,907 42,787 42,787 44,743 48,440 58,025 43,420 59,025 56,780 77,3330 47,731 51,449
Team Sta	atistics	\\/\IC				Charge	<b>rs</b> 35	Орр	onents 292
Rus Pass Perr Thi Fou Fou TOTAL N Ave Tot Ave Tot NET YAR Ave Sac Gre Att Cor PUNTS// NET PUNS PENALTII FUMBLE TOUCHE Rus Pass	shing sainty and be sainty and bown and the sainty and Down urth Dow urth Dow urth Dow Lift Down and D	n: Main Pct. In Pct. I	de/At ade/# t.	Att.		11 15 76/21 33 13/, 49 312 100 46 22/2 140 46 27/7 171 35/2: 298 511/2: 53 77/39 34 96/73 24/3 30:6	14 155 167 170 170 170 170 170 170 170 170 170 17	2 50 7	94 181 17 58/189 360 6/8 .750 5111 319.4 961 5.3 1666 104.1 215.3 3628 3628 33/300 5.96 6/40.3 35.2 37/718 22/9 22 29:59
Chargers Opponer	5	•		<b>Q1</b> <b>41</b> 63	<b>Q2</b> <b>95</b> 97	<b>Q3</b> <b>37</b> 73	<b>Q4</b> <b>101</b> 100	<b>OT</b> <b>0</b> 9	PTS. 274 342
Scoring Carney Bernstine Butts Lewis McEwen Miller Harmon Hendrick Frank Jeffersor Chargers Opponer	eson n s	TD 0 8 7 4 3 3 2 2 1 1 31 39 ns C	RU 0 8 6 0 0 0 1 1 0 0 <b>16</b> 15	PA 0 0 1 3 3 3 1 1 0 1 1 3 2 2	RT 0 0 0 0 1 0 0 0 1 0 2 2	PAT 31/31 0/0 0/0 0/0 0/0 0/0 0/0 0/0 0/0 0/0 0/	FG 19/29 0/0 0/0 0/0 0/0 0/0 0/0 0/0 0/0 0/0 19/29 23/29	<b>S</b> 0 0 0 0 0 0 0 0 0 0 0 0 1	PTS. 88 48 42 24 18 18 12 12 6 6 274 342

2-Pt. Conversions: Chargers 0-0, Opponer	nts 0-0
--	---------

Sacks: O'Neal 9.0, Seau 7.0, Grossman 5.5, Benson 1.0, Elder 1.0, Phillips 1.0, Plummer 1.0, Rolling 1.0, Shelton 1.0, Hinkle 0.5, Chargers 28.0, Opponents 35.0

Special Teams Tackles (solo-ast-total): Carrington 16-3-19, Clark 12-1-13, Hendrickson 9-3-12, Frank 9-0-9, Elder 8-1-9, Butts 6-0-6, Thaxton 5-1-6, Harmon 4-1-5, Bayless 3-0-3, Kirk 3-0-3, Plummer 2-0-2, Bieniemy 1-0-1, Mack 1-0-1, Rodenhauser 1-0-1, Fields 0-1-1

Rushing Butts Bernstine Harmon Jefferson Gagliano Friesz Bieniemy Lewis Samuels Hendrickson Chargers Opponents		No. 193 159 89 1 3 10 3 2 1 464 430	Yds. 834 766 544 27 19 18 17 10 10 3 2248 1666	Ave 4: 4: 4: 6: 277. 6: 5: 33. 4: 4: 3: 3	3 8 1 0 3 8 7 3 0 0 0 <b>8</b>	Long 444 63 333 27 16 11 15 9 63 63	6 6 8 1 0 0 0 0 0 0 0 0 0 0 0 0 0 0 0 0 0 0
Receiving Harmon Miller Lewis McEwen Taylor Walker Jefferson Bernstine Butts Cox TM Hendrickson Samuels Young Chargers Opponents		No. 59 44 42 37 24 20 12 11 10 5 4 2 2 272 300	Yds. 555 649 554 399 218 134 125 124 91 53 366 33 12 2983 3628	Avy 99. 144. 133. 100. 9. 66. 100. 111. 9. 166. 6. 11.	4 8 2 8 1 7 4 3 1 6 0 5 0	Long 36 58 49 30 27 14 29 25 46 19 20 29 6 58	1 3 3 3 1 3 3 1 3 1 3 1 3 1 3 1 3 1 3 1
Interceptions Byrd Carrington Rolling Richard Smith Frank Shelton Bayless Elder Chargers Opponents		No. 6 3 2 2 1 1 1 1 19 16	Yds. 48 30 54 5 0 71 19 0 0 227 183	8. 10. 277. 2. 0. 71. 19. 0. 0. 11. 11.	0 0 0 5 0 0 0 0	22 19 47 3 0 71 19 0 0 <b>71</b>	0 0 0 0 0 0 0 0 0 0 0 0 0 0 0 0 0 0 0
Punting Kidd Chargers Opponents	<b>No.</b> 76 <b>77</b> 76	Yds. 3064 <b>3064</b> 3064	<b>Avg.</b> 40.3 <b>39.8</b> 40.3	Net 34.8 <b>34.8</b> 35.2	<b>TB</b> 6 6 3	1-20 22 22 18	<b>Lg. B</b> 60 1 <b>60 1</b> 60 0
Punt Returns Taylor Lewis Byrd Chargers Opponents		28 5 0 <b>33</b> 32	FC 18 5 2 <b>25</b> 25	Yds. 269 59 0 <b>328</b> 267	11 0 <b>9</b>	.6	<b>Lg. TD</b> 48 0 26 0 0 0 <b>48 0</b> 32 0
Kickoff Return Elder Lewis Harmon Benson Bernstine Butts Carrington Chargers Opponents	ns	Ret. 27 23 2 1 1 0 55 52	Yds. 535 578 25 2 7 0 24 1171 1034	7	.8 .1 .5 .0 .0	Long 42 95 14 2 7 0 24 <b>95</b> 76	0 t 1 0 0 0 0 0 0 0 0 0 0 0 0 0 0 0 0 0
Field Goals Carney Chargers Opponents Carney (36N, 4 (36N, 26G, 37) (53G, 46N) (44)	8G, 35	1/1 1 <b>/1</b> 2/2 5G) ( ) (53N 27G) (27G.	47N, 39 48N) (29	30-39 6/8 6/8 11/13 9G, 47N) G, 24G,	4 4 1 (410	<b>0-49</b> +/10 + <b>/10</b> -/4 	50+ 2/4 2/4 3/4 43G, 36G) 54G) (19G)

Defensive Tackles (solo-ast-total-pd-ff-fr): Seau 111-18-129-2-0-0, Pummer 88-23-111-0-1-1, O'Neal 63-5-68-1-2-0, Rolling 52-11-63-5-0-1, Richard 50-9-59-3-1-0, Grossman 47-10-57-0-1-1, Bayless 46-11-57-6-2-1, Seale 47-5-52-8-1-0, Frank 40-1-41-6-0-0, Byrd 33-6-39-16-1-0, Phillips 32-4-36-2-2-1, Hinkle 28-4-32-0-2-1, Shelton 23-3-26-1-0-0, Smith 17-6-23-3-2-1, Elder 20-2-22-3-0-0, Thornton 16-2-18-1-0-0, Carrington 17-0-17-7-0-0, Thaxton 4-0-4-0-0-0, Benson 3-1-4-0-0-0, Mack 3-1-4-1-0-0, McClendon 1-0-1-0-0-0

Passing	Att.	Comp.	Yds.	Comp.%	Yds./Att.	TD	TD%	Int.	Int.%	Long	Sack/Lost	Rating
Friesz	487	262	2896	.538	5.95	12	.025	15	.031	58	32/214	67.1
Gagliano	23	9	76	.391	3.30	0	.000	1	.043	17	3/22	30.3
Bernstine	1	1	11	100.0	11.00	1	100.0	0	.000	11t	0/0	152.1
Chargers	511	272	2983	.532	5.84	13	.025	16	.031	58	35/236	66.2
Opponents	503	300	3628	.596	7.21	22	.044	19	.038	89t	28/183	80.7



### 1990 FINAL STATISTICS

(6-10 Overall) Fourth AFC West - Dan Henning Home (3-5): Away (3-5)	
Home (3-5): Away (3-5)	

Date	W/L	Score	Opponent	Att.
09/09	Ĺ	14-17	@ Dallas	48,063
09/16	L	16-21	Cincinnati	48,098
09/23	W	24-14	@ Cleveland	77,429
09/30	L	7-17	Houston	48,762
10/07	L	14-36	@ Pittsburgh	53,486
10/14	W	39-3	@ New York Jets	63,311
10/21	L	9-24	L.A. Raiders †	60,569
10/28	W	41-10	Tampa Bay	40,653
11/04	W	31-14	@ Seattle	59,646
11/11	W	19-7	Denver	59,557
11/18	L	10-27	@ Kansas City	63,717
11/25	L	10-13 OT	Seattle	50,097
12/02	W	38-17	New York Jets	40,877
12/16	L	10-20	@ Denver	64,919
12/23	L	21-24	Kansas City	45,135
12/30	L	12-17	@ L.A. Raiders	62,593
Team Sta		MAINIC	Chargers	Opponents

Team Statistics		Charger	s	Opp	onents
TOTAL FIRST DOWNS		27.	2		268
Rushing		117			92
Passing		142			152
Penalty		18			24
Third Down: Made/Att.		101/22			86/203
Third Down Pct.		.45			.424
Fourth Down: Made/Att.		6/20			6/14
Fourth Down Pct.		.300			.429
TOTAL NET YARDS		4940			4425
Avg. Per Game		308.8			276.6
Total Plays		976			931
Avg. Per Play		5	1		4.8
NET YARDS RUSHING		225	7		1515
Avg. Per Game		141.			94.7
Total Rushes		484			424
NET YARDS PASSING		268	3		2910
Avg. Per Game		167.			181.9
Sacked/Yards Lost		20/15	7		45/345
Gross Yards		2840			3255
Attempts/Completions		472/246	5	4	62/254
Completion Pct.		.52			.550
Had Intercepted		19			19
PUNTS/AVERAGE		62/39.4			70/41.2
NET PUNTING AVG.		36.0			35.0
PENALTIES/YARDS		103/886			87/720
FUMBLES/BALL LOST		24/1:			26/11
TOUCHDOWNS		36			33
Rushing		14			10
Passing		18			22
Returns			+		1
TIME OF POSSESSION		30:19	9		29:41
Score by Quarters 01	02	03	04	OT	PTS.

	.02 75 69 0 315 .11 27 86 3 281
Scoring	0 27/28 19/21 0 84 0 0/0 0/0 0/0 0 48 0 0/0 0/0 0/0 0 42 1 0/0 0/0 0/0 0 18 1 0/0 0/0 0/0 0 18 1 0/0 0/0 0/0 0 18 0 0/0 0/0 0 18 0 0/0 0/0 0 12 0 0/0 0/0 0 12 0 0/0 0/0 0 12 0 0/0 0/0 0 12 0 0/0 0/0 0 6 0 0/0 0/0 0 12

#### 2-Pt. Conversions: Chargers 0-0, Opponents 0-0

Sacks: O'Neal 13.5, Grossman 10.0, Williams 7.5, Rolling 3.5, Bayless 3.0, Robinson 2.0, L Miller 1.0, Seau 1.0, Smith 1.0, Elder 0.5, Hinkle 0.5, Phillips 0.5, Chargers 45.0, Opponents 20.0

Special Teams Tackles (solo-ast-total): Elder 10-0-10, Hendrickson 6-4-10, Plummer 8-1-9, Frank 7-0-7, Orr 5-0-5, Harmon 4-0-4, Shelton 4-0-4, Seau 2-1-3, Lewis 2-0-2, Rodenhauser 2-0-2, Rolling 2-0-2, Bayless 1-1-2, Butts 1-0-1, McEwen 1-0-1, Grossman 0-1-1, Smith 0-1-1

Rushing Butts Bernstine Harmon Lewis Tolliver Nelson A. Miller Friesz Plummer Vlasic Wilson Chargers Opponents		No. 265 124 66 4 14 3 3 1 1 2 1 1 1 484 424	Yds. 1225 589 363 25 22 14 13 3 0 0 2257 1515	4.6 4.8 5.5 6.3 1.6 4.7 4.3 3.0 1.5 0.0 0.0 4.7	52 40t 41 10t 14 5 10 3 2 0 0 5 2 2 7	TD 8 4 0 1 0 0 0 0 1 0 0 0 1 4 10 TD
Receiving A. Miller Harmon McEwen Walker Butts Early Lewis Cox Wilson Bernstine Nelson Caravello Hendrickson Plummer Chargers Opponents		No. 63 446 29 23 166 15 14 10 8 4 2 1 1 246 254	Yds933 511 325 240 117 238 192 93 87 40 29 21 12 2 2 2840 3255	14.8 11.0 11.2 10.4 15.9 13.7 6.6 8.7 5.0 7.3 10.5 12.0 2.0 11.5 12.8	23 26 45t 40 12 20 11 10 17t 12 2t 45t 90t	7 2 3 1 0 0 1 1 1 0 0 0 0 1 1 1 18 22
Interceptions Byrd Seale Seale Smith Frank Rolling Lyles Fuller Bayless Elder Glenn Chargers Opponents Punting	No.	No. 7 2 2 2 1 1 1 1 1 1 1 1 Yds.	Yds. 63 14 12 8 67 19 5 0 0 188 310  Avg.	Avg. 9.0 7.0 6.0 4.0 67.0 19.0 5.0 0.0 0.0 9.9 16.3 Net TB	Long 24 14 12 4 67 19 5 0 0 67 64t	TD 0 0 0 0 0 0 0 0 0 0 0 1 La. B
Kidd Chargers Opponents Punt Returns Schwedes TM Lewis Mays Taylor Nelson Lyles Chargers Opponents Kickoff Return	61 <b>62</b> 70	2442 2442 2886 Ret. 5 13 7 6 3 1 35 28 Ret.	40.0 <b>39.4</b> 41.2 <b>FC</b> 1 8 4 3 0 0 <b>16</b> 15 <b>Yds.</b> 571	33 117 30 112 1 44 1 0 <b>336</b> 131	15 Lg. 6.6 12 9.0 63 4.3 17 8.7 55 4.7 33 0.0 0 9.6 63 4.7 18 Long	t 1 0 0
Elder Lewis Frank Nelson A. Miller Orr Chargers Opponents Field Goals Carney TM Reveiz TM Chargers Opponents Carney (1)(1)(1)(1)(1)(1)(1)(1)(1)(1)(1)(1)(1)(	) () (34 , 32G) (19G.	2/2 1/1 <b>3/3</b>	383 172 36 13 13 1188 1048 0-29 8/8 0/1 8/9	23.8 22.5 21.5 9.0 13.0 13.0 21.6 16.9 30-39 6/7 0/1 6/8 6/9 7G, 37G) (28 G)() (19G, 45)	3/3 0 1/4 0 <b>4/7 0</b>	0 0 0 0 0 0 0 0+ /1 /0 /1

Defensive Tackles (solo-ast-total-pd-ff-ff) Plummer 86-25-111-2-1-0, Seau 64-21-85-1-0-0, O'Neal 64-17-81-7-2-1, Bayless 60-16-72-0-1, Grossman 55-12-67-2-2-0, U'illiams 54-9-63-5-1-0, Byrd 49-11-60-7-1-0, Rolling 48-10-58-4-1-0, Glenn 45-9-54-5-0-0, Seale 36-2-38-8-0-1, Smith 28-36-2-1, O'llifer 25-5-26-0-0-3, Frank 52-27-27-3-1-0, Lyles 17-2-19-2-0-0, Hinkle 14-4-18-1-0-0, Shelton 11-3-14-3-0-0, Elder 13-3-16-1-0-1, Rolismos Ro-2-10-0-1-1, Pmilips 6-3-9-0-0-0, Figaro 5-3-8-0-0-0, Brown 4-1-5-0-0-1, Hendrickson 1-1-2-0-0-0, Lilly 1-0-1-0-0-0

Passing	Att.	Comp.	Yds.	Comp.%	Yds./Att.	TD	TD%	Int.	Int.%	Long	Sack/Lost	Rating
Tolliver	410	216	2574	.527	6.28	16	.039	16	.039	45t	19/150	68.9
Vlasic	40	19	168	.475	4.20	1	.025	2	.050	27	0/0	46.7
Friesz	22	11	98	.500	4.45	1	.045	1	.045	17	1/7	58.5
Chargers	472	246	2840	.521	6.02	18	.038	19	.040	45t	20/157	66.5
Opponents	462	254	3255	.550	7.05	22	.048	19	.041	90t	45/345	76.0



Rushing

Butts

(6-10 Ove Home (4-				est - [	Oan He	nning			
09/10 09/10 09/17 09/24 10/01 10/08 10/15 10/29 11/05 11/12 11/19 11/26 12/03 12/17 12/17	W/L L W W L L L W W L L W W W U U W W W W	Scc 14 27 21 24 10 16 17 17 17 17 17 17 17 17 17 17 17 17 17			@ L. Hou Kans @ Pi @ D Seat New @ Se Phila L.A. @ Pi @ In New @ W	sas City noenix enver tle York Giar eattle idelphia Raiders † ttsburgh dianapolis York Jets /ashingtor			Att. 40,237 42,013 40,128 44,201 75,222 50,079 48,566 59,691 47,019 59,151 44,203 58,822 38,8954 47,693 40,623 50,524
Team Star TOTAL FIR	<b>tistics</b> RST DO	WNS				Charge 26	<b>rs</b> 57	Орр	onents 295
Thin Four Four Four Four Four Four Four Four	ising alty alty alty d Down d Down th Dov th Dov th Dov Thy Per Ga al Plays Per Pla S RUSI Per Ga al Rush Per Ga Il Rush S PASS Per Ga Il Rush Thero Il Interco Il Interco Il Rush J ARIS J ARI	n Pct. wn: May wn Pct of the North May wn Pct of the North May wn Pct of the North May wn Pct. peter of the North May wn Pct. of the North May wn Pct. of the North May wn Pct. of the North May wn Ma	ade/Ar	tt.		14 81/2: .33 .6/: .33: .49 .306 .98 .5 .18. .300 .189 .39/2: .52: .52: .53: .84/39 .32: .24/:	53 8 8 8 9 9 9 9 9 9 9 9 9 9 9 9 9 9 9 9	2 51	102 172 21 31/227 8/13 357 8/13 615 2978 46 1813 479 2951 1184,4 8/360 3311 1184,7 295 33(283) 33(283) 5552 25 9/38.6 32.9 9/38.6 32.9 13 15 15 11 31.05
Score by Q Chargers Opponent				<b>Q1</b> <b>52</b> 42	<b>Q2</b> <b>43</b> 92	<b>Q3</b> <b>67</b> 67	<b>Q4</b> <b>104</b> 89	OT 0 0	PTS. 266 290
Scoring Bahr A. Miller Butts Spencer Bernstine Cox Glenn Parker B. Smith Walker Chargers Opponent		TD 0 11 9 3 2 2 1 1 1 1 1 1 1 29	RU 0 0 9 3 1 0 0 0 0 0 13 13	PA 0 10 0 0 1 2 0 1 1 5 15	RT 0 1 0 0 0 0 1 0 1 0 3 1	PAT 29/30 0/0 0/0 0/0 0/0 0/0 0/0 0/0 0/0 0/0	FG 17/25 0/0 0/0 0/0 0/0 0/0 0/0 0/0 0/0 0/0 17/25 29/41	\$ 0 0 0 0 0 0 0 0 0 0 0 0 1	80 66 54 18 12 12 6 6 6 6 <b>266</b> 290

2-Pt. Conversions: Chargers 0-0, Opponents 0-0

Sacks: Williams 14.0, O'Neal 12.5, Grossman 10.0, Hinkle 2.5, L. Miller 2.5, B. Smith 2.5, Bayless 1.0, Glenn 1.0, Lyles 1.0, Phillips 1.0, Chargers 48.0, Opponents 39.0

Defensive Tackles (solo-ast-total-pd-ff-fr) Plummer 111-35-146-1-0-1, O'Neal 78-18-96-2-2-2, Smith 59-16-75-41-2, Williams 62-6-68-5-1-0, Glenn 55-13-68-90-01, Figaro 54-10-64-1-0-1, Byrd 55-8-63-10-2-0, Grossman 47-16-63-1-0-0, Bayless 949-15-13-0-1, Seale 49-3-52-12-0-0, Phillips 29-8-37-0-0-0, Lyles 25-8-33-0-1-1, Patterson 26-3-29-4-0-0, Collins 20-6-26-1-0-0, Bennett 21-1-22-1-0-0, Miller 15-3-18-0-0-1, Hinkle 13-3-16-00-0

Special Teams Tackles (solo-ast-total): Woodard 12-2-14, Patterson 11-0-11, Figaro 9-1-10, Brandon 8-1-9, Bennett 6-0-6, Plummer 6-0-6, Butts 5-0-5, Igales 5-0-5, Bayless 4-0-4, Hinkla 3-0-3, Spencer 3-0-3, Illesic 2-1-3, Parker 2-0-2, Bahr 1-0-1, Campbell 1-0-1, Holland 1-0-1, Smith 1-0-1

Spencer Nelson TM McMahon Bernstine Brinson Holland A. Miller Early Floyd Archer Walker Plummer Caravello Tolliver Chargers Opponents		134 36 29 15 17 6 4 1 8 2 1 1 1 7 7	521 197 141 137 64 46 21 19 15 14 9 6 0 0	3.8 4.9 9.1 3.8 7.7 5.3 19.0 0.0 0.0 4.3		15 28 15 32t 9 24 24 19 5 14 9 6 0 3 <b>50t</b>	0 0 0 0 0 0 0 0 0 0 0 0 0 0 0 0 0 0 0
Receiving A. Miller Nelson TM Holland Walker Cox Bernstine Spencer Brinson Early Caravello McEwen Butts Allen TM Parker Floyd McMahon Chargers Opponents		No. 75 31 26 24 22 21 18 12 11 10 7 7 2 2 1 1 270 283	Yds. 1252 328 336 395 200 222 112 71 126 95 99 21 19 5 6 4 33291 3311	Avg 16.7 10.6 12.9 16.5 9.1 10.6 6.2 5.9 14.1 3.0 9.5 2.5 6.0 4.0		69t 49 37 49 24 36 23 11 21 37 29 8 11 4 6 4 <b>69t</b>	TD 10 0 0 1 2 1 0 0 0 0 0 0 0 0 0 0 0 0 0
Interceptions Byrd Glenn Seale Bennett Patterson Lyles B. Smith Figaro Bayless Chargers Opponents		No. 7 4 4 3 2 2 1 1 25 19	Yds. 38 52 47 4 44 28 9 2 0 224 179	Avg 5.4 13.0 11.8 22.0 14.0 9.0 2.0 9.0 9.0	) ) ) ) )	22 31 25 4 34 28 9 2 0 <b>34</b> 40	TD
Punting Ilesic Colbert Chargers Opponents	<b>No.</b> 76 8 <b>84</b> 79	Yds. 3049 266 <b>3315</b> 3050	<b>Avg.</b> 40.1 33.3 <b>39.5</b> 38.6	Net 32.9 27.9 <b>32.4</b> 32.9	<b>TB</b> 7 0 <b>7</b> 9	11 0 11 21	<b>Lg. B</b> 64 0 46 0 <b>64 0</b> 63 1
Punt Returns McConkey TM Brinson Walker Usher TM Allen TM Figaro Lyles Byrd Chargers Opponents		Ret. 14 11 6 3 2 1 0 38 43	FC 15 0 4 0 0 0 0 0 1 20 10	Yds. 111 112 31 15 3 0 0 272 451	7.9 10.2 5.2 5.0 1.9 0.0 0.0 - 7.2	2 5 1 1 1 1 1 1 1 1 1 1 1 1 1 1 1 1 1 1	00 0 02 0 03 0 01 0 03 0 00 0
Kickoff Return Holland A. Miller Usher TM Floyd Figaro Chargers Opponents	S	Ret. 29 21 10 3 1 <b>64</b> 57	Yds. 510 533 159 12 21 <b>1235</b> 1249	Avg 17.0 25.4 15.0 4.0 21.0 19.1 21.0	5 4 9 0 0	34 91t 26 12 21 <b>91t</b> 84t	TD 0 1 0 0 0 1
Field Goals Bahr Chargers Opponents Bahr () () () () (37 (27G, 38N) (33C) 52N, 45G)		0/0 <b>0/0</b> 1/1 1	<b>20-29</b> 6/6 <b>6/6</b> 1/12	<b>30-39</b> 6/9 <b>6/9</b>	40 4/ <b>4/</b> 4/	<b>6</b> 11	50+ 1/4 1/4 1/4 1/4 1, 49G) () 1G, 53G,

Yds.

683

170

Avg. 4.0 Long 50t

Passing	Att.	Comp.	Yds.	Comp.%	Yds./Att.	TD	TD%	Int.	Int.%	Long	Sack/Lost	Rating
McMahon	318	176	2132	.553	6.70	10	.031	10	.031	69t	28/167	73.5
Tolliver	185	89	1097	.481	5.93	5	.027	8	.043	49	9/75	57.9
Archer	12	5	62	.417	5.17	0	.000	1	.083	17	2/12	23.6
Chargers	515	270	3291	.524	6.39	15	.029	19	.037	69t	39/254	66.7
Opponents	513	283	3311	.552	6.45	15	.029	25	.049	59t	48/360	64.4



## 1988 FINAL STATISTICS

(6-10 Ov Home (3				West	- AI S	aunders					
Date 09/04 09/11 09/18 09/25 10/02 10/02 10/16 10/23 10/30 11/06 11/13 11/20 11/27 12/04	W/L	1 24 ( 1 28 ( 1 1 33 10 20	ore 3-24 3-34 7-6 4-23 0-12 7-23 8-31 0-16 4-17 3-13 0-7 8-24 0-48 0-27 0-14 4-13		@ L. @ D Seat @ K Den New @ N India @ S L.A @ A @ L. San @ C	ansas City		39,029 75,359 44,449 45,498 55,763 42,693 58,972 37,722 59,641 55,134 26,329 45,462 51,484 56,866 33,816 26,339			
Team St			5			Charge 25	rs 5	Орро	onents 335		
Rus	shing ssina	J * * 1 * 2	,			11	15		135 173		
Thi	naltý rd Dow			t.		70/20		g	27 97/221		
Fou	rd Dow Irth Do	wn: N	lade/A	۸tt.		.34 7/1	19		.439 6/11 .545		
TOTAL N	irth Do ET YAF a. Per G	RDS	I.			.36 442 276	29		.545 5418 338.6		
Tot	al Plays p. Per P	5				93			338.6 1072 5.1		
NET YAR Avo	DS RUS g. Per G	HING ame	i			204 127		2133 133.3			
NET YAR	al Rush DS PAS a. Per G	SING				43 238 149	38		521 3285 205.3		
Sac	ked/Ya ss Yard	ards Lo	ost			31/24	+0	3	3525 3525		
Att	empts/ npletio	Comp.	letion	IS		468/24 .5:	+1 L5	517/274 .530			
Ha PUNTS/A NET PUN	d Interd	ΒÉ				86/43 34	20 .5	7	16 1/39.3 32.9		
PENALTII FUMBLE	ES/YAR	:DS	Г			118/10: 26/2	39	7	4/619 25/10		
TOUCHE Rus	ÓWN9 shing					-	27 11		38 15		
	sing turns POSSE	SSIO	N.			28:2	5		22 1 31:38		
Score by Chargers	Quarter		•	Q1 72	Q2 57	Q3 37	Q4 65	OT 0	PTS. 231		
Opponer				69	105	57	101	0	332		
Abbott DeLine		<b>TD</b> 0	<b>RU</b> 0	<b>PA</b> 0	<b>RT</b> 0 0	PAT 15/15 12/12	<b>FG</b> 8/12 6/8	<b>S</b> 0	<b>PTS.</b> 39 30		
Early Malone		4	0	4	0	0/0	0/0	0	24 24		
A. Miller Andersor	n	4	0	3	0	0/0	0/0	0	24 18		
Redden Flutie Holland		3 2 2	3 0 0	0 2 1	0 0 1	0/0 0/0 0/0	0/0 0/0 0/0	0 0 0	18 12 12		
Adams Bennett		1	1	0	0	0/0 0/0	0/0 0/0	0	6		
Browner James		1	0	0	0	0/0	0/0	0	6		
Seale Chargers Opponer		1 <b>27</b> 38	0 11 15	0 <b>11</b> 22	1 <b>5</b> 1	0/0 <b>27/27</b> 36/37	0/0 <b>14/20</b> 22/36	0 1	231 332		
		_									

#### 2-Pt. Conversions: Chargers 0-0, Opponents 0-0

Sacks: Williams 11.0, O'Neal 4.0, Campbell 3.0, Hinkle 3.0, Keys 3.0, Browner 2.5, Phillips 2.0, Bayless 1.0, Glenn 1.0, P. Miller 1.0, Patterson 1.0, Smith 1.0, Wilson 0.5, Chargers 34.0, Opponents 31.0

Rushing Anderson Spencer Malone Adams Laufenberg James Early A Miller Redden Holland Bernstine Vlasic Chargers Opponents		No. 225 444 37 38 31 23 7 7 19 3 2 2 438 521	Yds. 1119 215 169 149 120 105 63 45 30 19 7 0 2041 2133	Avg. 5.0 4.9 4.6 3.9 4.6 9.0 6.4 1.6 6.3 3.5 0.0 4.7 4.1	Long 36 24 36t 14 23 37 20 5t 10 5 37 37t	300410000000000000000000000000000000000
Receiving Holland A. Miller James Anderson Early Bernstine Flutie Cox Jones TM Spencer Redden Sievers TM Chargers Opponents		No. 39 36 36 36 22 29 18 18 12 1 1 241 274	Yds. 536 526 279 182 375 340 208 144 11 14 22 2628 3525	Avg. 13.7 14.6 7.8 5.7 12.9 11.7 11.6 8.0 11.0 14.0 11.0 2.0 10.9	Long 45 49 31 20 38t 59 28 20 11 14 11 2 59 96t	13 10 4 0 2 0 0 0 0 0 0 11 22
Interceptions Byrd Browner Coleman Bennett Smith Faucette Glenn Patterson Chargers Opponents Punting Mojsiejenko	<b>No.</b> 85	No. 7 2 2 1 1 1 1 1 6 20  Yds. 3745	Yds. 82 65 0 21 9 2 0 0 179 307  Avg. 44.1	34.5 1	Long 42 55t 0 21 9 2 0 0 55t 44	TD 0 1 0 0 0 0 0 1 0 0 1 0 0 Lg. B 62 1
Chargers Opponents Punt Returns James Flutie Chargers Opponents Kickoff Return Holland A. Miller Adams Flutie Jones TM Spencer Chargers Opponents	<b>86</b> 71	3745 2792 Ret. 28 7 35 56 Ret. 31 255 1 1 1 60 47	<b>43.5</b> 39.3 <b>FC</b> 11 5 <b>16</b> 5 <b>Yds.</b> 810 648 13 10 135 16 <b>1510</b> 1055		.1 22 7 16 Avg. Lg 9.9 2. 5.1 10 9.0 2 10.0 3 Long 94t 93t 13 10 13	62 1 65 1 9. TD 4 0 0 0 4 0
Field Goals Abbott DeLine Chargers Opponents Abbott (23G, 3 (23G, 43N) () () DeLine ()()()() 45N)	3G) (2	0/0 0/0 <b>0/0</b> 0/0 0/0 (0G) (48G, ) )()()()()()	J00) (2J0	30-39 2/4 1/1 3/5 7/10 G) (34B) (3 G) (26G, 4:	3/5 2/4 <b>5/9</b> 5/14 5G) ()() (49	u) (+50,

Defensive Tackles (solo-ast-total-pd-ff-fr): Plummer 97-21-118-4-1-Defensive Tackles (solo-ast-total-pd-ff-fr), Plummer 97-21-118-4-1-0, Glenn 73-17-90-8-1-2, Byrd 55-17-72-15-1-0, Williams 61-10-71-10-2-1, Faucette 43-19-62-3-0-1, Browner 47-12-59-5-0-1, Smith 39-11-50-1-1-0, Patterson 41-3-44-9-1-1, Phillips 33-8-41-1-0-0, Charles 34-6-40-0-1-1, Bennett 35-2-37-9-0-0, Seale 31-5-36-7-1-2, Figaro 24-11-35-1-0-0, Coleman 24-8-32-2-1-1, Bayless 28-3-31-1-1-0, O'Neal 22-6-28-2-1-0, Keys 22-4-26-1-0-1, Miller 19-2-21-3-0-0, Wilson 11-6-17-1-0-0, Campbell 14-1-15-0-0-0, Hinkle 10-0-10-0-0-0, Jackson 6-4-10-0-0-0, Miller 6-2-8-0-0-0, Brandon 4-2-6-1-0-1, Kirk 1-0-1-0-0-1 0-1-0-0-1

Passing	Att.	Comp.	Yds.	Comp.%	Yds./Att.	TD	TD%	Int.	Int.%	Long	Sack/Lost	Rating
Malone	272	147	1580	.540	5.81	6	.022	13	.048	59	9/45	58.8
Laufenberg	144	69	778	.479	5.40	4	.028	5	.035	47t	18/155	59.3
Vlasic	52	25	270	.481	5.19	1	.019	2	.038	57	3/32	54.2
James	0	0	0	_	_	0	_	0	_	0	1/8	_
Chargers	468	241	2628	.515	5.62	11	.024	20	.043	59	31/240	58.4
Opponents	517	274	3525	.530	6.82	22	.043	16	.031	96t	34/240	75.9



(8-7 Overall) Third AFC West - Al Saunders	
Home (4-3): Away (4-4)	

Date 09/13 L 09/13 L 01/04 W 10/11 W 10/15 W 11/08 W 11/05 W 11/08 W 11/15 W 11/16 U 11/29 L 11/29 L 12/13 L 12/20 L 12/27 L 12/27 L	28 10 17 23 42 27 16 16 3 17 18	7-20 3-24 3-24 3-27 3-17 3-17 3-21 3-24 3-34 3-34 3-33 3-20 3-20 3-24	Т	@ Ka St. Lc @ Cir @ Tar @ LA Kansi Cleve @ Inc LA. F @ Se Denv @ Ho Pittsl	ncinnati mpa Bay A. Raiders as City Iland Ilanapolis Raiders † attle er † ouston ourgh napolis		Att. 56,940 47,988 26,209 23,873 23,541 47,972 55,381 60,459 60,639 62,444 61,880 31,714 51,605 46,211 21,189		
Team Statistics TOTAL FIRST DO' Rushing Pensity Pensity Third Down Third Down Fourth Dov TOTAL NET YARE ANG. Per Ge Total Plays NET YARDS PASS. ANG. Per Ge Total Rush NET YARDS PASS. ANG. Per Ge Sacked/Yar Gross Yard Attempts/ Completion Had Intern PUNTIS/AWED FUNTIS/AWED FUNTIS/AW			1; 58/13,33 5/; 3.3; 458 3055 99 4 130,87 33,33 36(516/33),36(516/33),38/; 84/42,33 38/; 38/; 38/;	54 58 75 75 11 13 13 13 15 15 15 16 16 16 16 16 16 16 16 16 16 16 16 16	44	onents 280 120 136 24 75/215 349 6/10 .600 4953 330.2 11008 4.9 2171 144.7 522 2782 185.5 45/298 3080 41/227 -515 33.6 607/869 26/15 37 14 19 31.5 31.5			
Score by Quarters Chargers Opponents			Q1 79 68	<b>Q2</b> <b>55</b> 104	<b>Q3</b> <b>25</b> 68	Q4 91 77	<b>OT</b> <b>3</b> 0	PTS. 253 317	
Scoring Abbott Abbott James G. Anderson Winslow Gaffney Chandler Fouts Neuheisel Adams Bernstine Brandon Gienn Middleton L. Miller Moffett Patterson TM Sartin A. Williams L. Williams Chargers Opponents	TD 0 6 5 3 0 0 2 2 1 1 1 1 1 1 1 1 1 1 0 0 29 37	RU 0 2 3 0 0 0 0 0 0 1 1 0 0 0 0 1 1 1 1 1 1 4	PA 0 3 2 3 0 0 0 0 0 0 1 0 0 0 1 1 0 0 1 3 1 1 9	RT 0 1 0 0 0 0 0 0 0 0 1 1 0 0 0 0 5 4	PAT 22/23 0/00 0/0 0/0 0/0 0/0 0/0 0/0 0/0 0/0 0	FG 13/22 0/0 0/0 0/0 3/6 0/0 0/0 0/0 0/0 0/0 0/0 0/0 0/0 0/0 0	S 0 0 0 0 0 0 0 0 0 0 0 0 0 0 0 0 0 0 0	PTS. 61 36 30 18 13 12 12 7 6 6 6 6 6 6 6 6 2 253 317	

#### $\textbf{2-Pt. Conversions: Chargers 0-0}, Opponents \ 0\text{-}0$

Sacks: L. Williams 8.0, Philips 5.0, B. Winter 4.0, Ehin 3.5, Banks 3.0, L. Miller 3.0, Smith 3.0, Bayless 2.5, Uhrein 2.5, K. Simmons 1.5, Benson 1.0, Charles 1.0, Hunter 1.0, Jackson 1.0, Krik 1.0, T. Simmons 1.0, Snipes TM 1.0, K. Wilson 1.0, Anderson 0.5, Glenn 0.5, Chargers 4.5.0, Opponents 3.90

Defensive Tackles (solo-ast-total-pd-ff-ff): Plummer 76-12-88-2-3-2, Banks 61-10-71-5-2-2, Glenn 57-9-66-6-1-1, Bayless 44-22-66-1-1-1, Plummer 48-14-62-1-1-0, Patterson 55-3-58-31-3-0, Byrd 49-8-57-9-0-1, Plumips 43-10-53-20-0, Ehin 36-8-44-3-0-1, Charles 35-9-44-1-1-0, Williams 31-8-39-5-2-0, Jackson 33-5-38-0-1-1, Benson 31-7-38-0-1), Miller 21-0-1-1-1-2, Willster 14-620-1-0-0, Hunter 15-4-19-0-0-0, Kirk 11-4-15-0-0-0, Holohan 11-0-11-0-0-0, Wilson 62-8-0-0-0, Jaylor 8-3-11-1-0-0, Unrein 6-4-10-0-0-0, Bernstine 6-3-90-0-0, Wilson 62-8-0-0-0, Siewers 7-0-7-0-0-0,

Rushing Adams G. Anderson Ti. Spencer James Jenkins Middleton Sartin Neuheisel Redden To. Spencer Holland Redden To. Spencer Holland Redden Steels A. Williams Alliams Hermann Chargers Opponents Receiving Winslow G. Anderson James Chandler Hollohan Ti. Spencer Hollohan Ti. Spencer A. Williams Bernstine Steels Receiving Winslow G. Anderson James Chandler Hollohan Ti. Spencer A. Williams Bernstine Bernstine Middleton		No. 900 800 733 277 222 118 119 6 111 1 1 1 1 1 1 1 1 1 1 1 1 1 1 1	Yds. 343 260 344 102 8 108 74 14 16 24 17 11 1308 2171 1308 2171 245 5103 5103 517 617 766 433	2 2 2 2 2 2 2 2 2 2 2 2 2 2 2 2 2 2 2	8.8 8.3 3 3 3 3 3 3 3 3 3 3 3 3 3 3 3 3	Long 24 24 25 16 15t 9 21 100 18 17 7 5 5 17 100 11 1 9 3 3 3 1 2 0 0 25 5 3 3 8 Long 46 27 7 18 18 57 7 7	TD 1 3 3 0 0 0 0 0 0 0 0 0 0 0 0 0 0 0 0 0
Jenkins Holt Redden Holland Rome Sartin Moffett Adams Muhammad To. Spencer Ware Steels Chargers Opponents Interceptions		8 7 7 6 6 6 5 4 2 2 2 1 <b>303</b> 227 <b>No.</b>	40 56 46 138 49 19 80 38 87 47 38 4 <b>3602</b> 3080 <b>Yds.</b>	8 8 8 8 8 8 8 8 8 8 8 8 8 8 8 8 8 8 8	9.0 4.0 1. <b>9</b> 3.6	17 13 45 13 8 25 21 67 45 23 4 <b>67</b> 63t	0 0 0 0 0 0 1 0 0 0 0 0 0 0 0 0 0 0 0 0
Smith Glenn Patterson TM Banks Plummer Brazley Chargers Opponents Punting	No.	5 4 1 1 1 1 <b>13</b> 23 <b>Yds.</b>	28 166 75 20 2 0 <b>291</b> 266	41 79 20 2 0 <b>22</b>	5.6 1.5 5.0 1.0 2.0 1.0 1.4	12 103t 75t 20 2 0 <b>103t</b> 58	0 1 1 0 0 0 <b>2</b> 1
Mojsiejenko Prokop <b>Chargers</b> Opponents	67 17 <b>84</b> 89	2875 654 <b>3529</b> 3694	Avg. 42.9 38.5 <b>42.0</b> 41.5	33.5 35.1 <b>33.8</b> 33.6	12 1 <b>13</b>	15 1 <b>16</b>	<b>Lg. B</b> 57 0 50 0 <b>57 0</b> 61 1
Punt Returns James A. Williams Rome Chargers Opponents		Ret. 32 10 3 45 43	FC 7 1 1 9 9	Yds. 400 96 12 <b>508</b> 429	Avg. 12.5 9.6 4.0 <b>11.3</b> 10.0	. <b>Lg</b> 8. 2.	ı. TD lt l
Kickoff Returns G. Anderson Holland Sartin Adams Kirk James Jenkins Rome Bernstine Hunter Zachary Chargers Opponents		Ret. 22 19 5 4 3 2 2 1 1 1 62	Yds. 433 410 117 32 15 41 46 28 13 0 2 1137 985	21 2 1 1 1 1 1 1 1 1 1 1 1 1 1 1 1 1 1	<b>vg.</b> 9.7 1.6 3.4 8.0 5.0 0.5 3.0 4.0 3.0 0.0 2.0 <b>8.3</b> 9.7	28 11 10 21 25 17 13 0 2 46 95t	TD 0 0 0 0 0 0 0 0 0 0 0 0 0 0 0 0 1
Field Goals Abbott Gaffney Chargers Opponents Abbott (32G, 44N, 39G, 53N) (33G) (3		0/0 0/0 <b>0/0</b>	20-29 2/3 3/3 5/6 6/7 2N, 32N, 20	30-39 9/10 0/3 9/13 6/9 OG, 33G)	40 2/ 0/ <b>2/</b> 2/ 7/: (42G, 37	- <b>49</b> 5 0 6 12 G, 39G) (3	<b>50+</b> 0/3 0/0 <b>0/3</b> 0/1 88G, 47G,

ABDOIL (254, 444), 3591/[11](11/(1524), 2547), 2547, 267, 263, 251/(1524), 376, 396) [360, 476, 396, 381/(366)] [361/(276, 388)] [368, 216](1)(1)(1)(1)(1)(1)(1)

Defensive Tackles, cont'd. Brandon 4-04-0-0-1, Baldwin 3-0-3-0-0-0, Mojsiejenko 2-0-2-0-0-0, Hardison 0-1-1-0-0-0

Passing	Att.	Comp.	Yds.	Comp.%	Yds./Att.	TD	TD%	Int.	Int.%	Long	Sack/Lost	Rating
Fouts	364	206	2517	.566	6.91	10	.027	15	.041	46	24/176	70.0
Neuheisel	59	40	367	.678	6.22	1	.017	1	.017	32	10/89	83.1
Herrmann	57	37	405	.649	7.11	1	.018	5	.088	34	3/37	55.1
Kelley	29	17	305	.586	10.52	1	.034	0	.000	67	1/7	106.3
Vlasić	6	3	8	.500	1.33	0	.000	1	.167	7	1/13	16.7
Smith	1	0	0	.000	0.00	0	.000	1	100.0	0	0/0	0.0
Chargers	516	303	3602	.587	6.98	13	.025	23	.045	67	39/322	69.9
Opponents	441	227	3080	.515	6.98	19	.043	13	.029	63t	45/298	76.2



## 1986 FINAL STATISTICS

(4-12 Ov Home (2-						oryell (1- inders (3-						
Date 09/07 09/14 09/21 09/28 10/06 10/19 10/26 11/02 11/09 11/16 11/20 11/20 12/07 12/14 12/21	<b>W/L</b> W L L L L L W L L W L L	2 1 4 2 2 3 1 2 2 2	ore 0-28 7-20 7-30 3-17 7-33 4-31 1-42 7-23 3-24 9-3 1-24 1-37 (7-3 7-3 7-0 4-34	DΤ	Miar @ N Was @ L. @ So Den' @ Kans @ Do Dalla L.A. @ In Hou Seat	ew York C hington A. Raiders eattle ver † ansas City niladelphi. sas City enver as † Raiders † dianapoli: ston tle eveland	57,726 74,921 57,853 63,153 63,207 55,662 55,767 41,469 48,518 75,012 55,622 56,031 47,950 40,103 47,096 68,505					
Team Sta TOTAL FII		\\	-			Charge	rs 34	Opp	onents			
	RST DC hing	VVIV.	)				34 98	308 104				
Pas:	sing					2	12		182			
Pen Thir	alty d Dowi	n-Ma	do/Δt	t		98/2	24	(	22 95/221			
Thir	d Dow	n Pct.				.42	24		.430			
	rth Dov rth Dov			Att.		6/1 .46	13		1/5 .200			
TOTAL N	ET YARI	DS	.L.			535			5366			
Avg	. Per Ga	ame				334			335.4			
	al Plays . Per Pla	av				110	.8		1046 5.1			
NET YARD	OS RUS	HING				157	76		1678			
	. Per Ga al Rush					98 47			104.9 475			
NET YARD	OS PAS	SING				378	30		3688			
Avg	. Per Ga ked/Yai	ame	oct.			236 32/26	i.3	,	230.5 52/440			
Gro	ss Yard	S				404	55 45		4128			
Atte	empts/0	Comp	letion	IS		604/3	39	50	09/288			
	npletior I Intero		1			.56	33 31		.566 15			
PUNTS/A	VERAG	É				79/40	14	8	1/40.8			
NET PUN PENALTIE	TING A	VG. NS				32 119/9	1.9 77	10	34.9 08/918			
FUMBLES	5/BALL	LOS.	Γ			29/.	L6	10	42/22			
TOUCHD	OWNS hing						+1 19		47 14			
Pas:	sing						21		27			
TIME OF	urns POSSE	SSIO	V			30:3	1		6 29:28			
Score by C		;		Q1	Q2	Q3	Q4	OT	PTS.			
Chargers Opponen				<b>73</b>	<b>125</b> 98	<b>48</b> 101	<b>89</b> 127	<b>0</b> 6	<b>335</b> 396			
Scoring		TD	RU	PA	RT	PAT	FG	S	PTS.			
Benirschk Anderson		0	0	0	0	39/41 0/0	16/25 0/0	0	87 54			
McGee		9 7	7	ô	0	0/0	0/0	0	42			
Spencer		6	6	Ō	0	0/0	0/0	0	36			
Winslow Adams		5 4	0	5	0	0/0 0/0	0/0 0/0	0	30 24			
Chandler		4	Ō	4	0	0/0	0/0	0	24			
Joiner Flick		2	0	2	0	0/0	0/0 0/0	0	12 6			
Holohan		1	0	1	0	0/0	0/0	0	6			
Johnson O'Neal		1	0	1	0	0/0 0/0	0/0	0	6 6			
Chargers		41	19	21	1	39/41	16/25	1	335			
Opponen	ts .	47	14	27	6	45/46	23/31	0	396			

**2-Pt. Conversions: Chargers 0-0**, Opponents 0-0

**Sacks**: Lee Williams 15.0, O'Neal 12.5, Smith 11.0, Hardison 6.5, Wilson 5.5, Benson 5.0, Ehin 2.5, Plummer 2.5, Robinson TM 1.0, Unrein 0.5, **Chargers 62.0**, Opponents 32.0

Anderson Adams Spencer James McGee Herrmann Flick Mathison Fouts Chargers Opponents		No. 127 118 99 51 63 2 6 1 4 471 475	<b>Yds.</b> 442 366 350 224 187 6 5 -1 -3 <b>1576</b> 1678	3 4 3 0 -1 -0 <b>3</b>	3.5 3.1 3.5 4.4 3.0 3.0 3.8	Long 17 22 23 24 20 6 7 -1 0 <b>24</b> 28t	TD  1 4 6 0 7 0 1 0 0 19 14
Receiving Anderson Winslow Chandler Joiner Johnson Holohan James McGee Spencer Adams Sievers Ware Chargers Opponents		No. 80 64 56 34 30 29 23 10 6 4 2 1 339 288	Yds. 871 728 874 440 399 356 173 105 48 26 14 11 4045 4128	10 8 6	1.9 1.4 1.6 1.9 1.3 1.5 1.5 1.5 1.5 1.0 1.0	65t 28t 40 33 30 34 18 15 10 9 11 65t 72t	8 5 4 2 1 1 0 0 0 0 0 0 0 0 0 21 27
Interceptions Byrd Dale Glenn TM O'Neal Brown TM Taylor Chargers Opponents		No. 5 4 2 2 1 1 15 33	Yds. 45 153 31 22 23 0 274 421	38 15 11 23 0 <b>18</b>	9.0 8.3 6.5 0 8.0 9.0 9.8	Long 18 50 31 17 23 0 <b>50</b> 80	TD 0 0 0 1 0 0 1 2
Punting Mojsiejenko Chandler Chargers Opponents	<b>No.</b> 72 5 <b>79</b> 81	Yds. 3026 167 <b>3193</b> 3304	<b>Avg.</b> 42.0 33.4 <b>40.4</b> 40.8	Net 32.9 33.0 <b>32.9</b> 34.9	<b>TB</b> 11 0 <b>11</b> 7	15 0 <b>15</b> 15	<b>Lg. B</b> 62 2 38 0 <b>62 2</b> 59 0
Punt Returns Anderson James Chandler Chargers Opponents		<b>Ret.</b> 25 9 3 <b>37</b> 43	FC 10 6 0 <b>16</b> 5	Yds. 227 94 13 334 370	10 4 <b>9</b>	.4 2 .3 1 . <b>0 3</b>	g. TD 30 0 21 0 .0 0 80 0 88 1
Kickoff Return Anderson James Adams Spencer Wyatt Johnson Winslow Chandler McGee Plummer Chargers Opponents	ns	Ret. 24 18 5 5 3 2 1 1 65	Yds. 482 315 100 81 74 48 11 11 15 0 1137	20 17 20 16 14 16 11 15	<b>/g.</b> 0.1 7.5 0.0 6.2 4.8 6.0 5.5 1.0 7.5 0.0 7.5	Long 35 31 25 21 23 21 8 11 15 0 35 46	TD
Field Goals Benirschke Chargers Opponents Benirschke (26 (31B) (25G, 480 (23G) (40G, 231	G, 360 G, 26N	1/1 <b>1/1</b> 1/1 1	2 <b>0-29</b> 6/9 <b>6/9</b> 1/13 50G, 31G N, 44N) (4	<b>30-39</b> 5/8 <b>5/8</b> 8/9 ( ) (30N 7G) (190	3	<b>0-49</b> 8/5 8 <b>/5</b> ./6 0G, 35N , 43N) (2	<b>50+</b> 1/2 <b>1/2</b> 2/2 , 21G) () 0G, 35G)

Defensive Tackles (solo-ast-total-pd-ff-fr): Smith 83-27-110-6-4-1, Dale 85-16-101-6-2-0, Plummer 78-20-98-3-1-3, Benson 65-25-90-5-3-1, O'Neal 61-2-18-6-3-1, Williams 57-16-73-6-0-1, Byrd 50-9-59-5-1-0, Lowe 43-12-55-0-1-2, Ehin 30-16-46-0-0-1, Brown 41-2-43-5-1-2, Taylor 33-6-39-12-0-1, Glenn 29-4-33-5-0-2, Davis 27-5-32-8-0-0, Allert 20-12-32-0-0-0, Polisson 20-9-29-3-2-1, Wilson 19-2-21-1-1-0, Unrein 15-9-24-0-0-0, Hardison 17-6-23-0-1-1, Wilson 19-2-21-1-1-0, Hunter 17-4-21-5-0-0, Sullivan 16-5-21-1-0-0, Nelson 6-2-8-0-0-1, Wilter 5-1-6-0-0-0

Passing	Att.	Comp.	Yds.	Comp.%	Yds./Att.	TD	TD%	Int.	Int.%	Long	Sack/Lost	Rating
Fouts	430	252	3031	.586	7.05	16	.037	22	.051	65t	21/173	71.4
Herrmann	97	51	627	.526	6.46	2	.021	3	.031	28	5/43	66.8
Flick	73	33	361	.452	4.95	2	.027	8	.110	26	6/49	29.9
Holohan	2	1	21	.500	10.50	0	.000	0	.000	21	0/0	87.5
Anderson	1	1	4	100.0	4.00	1	100.0	0	.000	4t	0/0	122.9
McGee	1	1	1	100.0	1.00	0	.000	0	.000	1	0/0	79.2
Chargers	604	339	4045	.561	6.70	21	.035	33	.055	65t	32/265	65.6
Opponents	509	288	4128	.566	8.11	27	.053	15	.029	72t	62/440	88.4



(8-8 Over Home (6-				Nest -	Don (	Coryell				
Date 09/08 09/15 09/25 09/29 10/06 10/13 10/20 10/28 11/03 11/10 11/24 12/01 12/05 12/25	<b>W/L</b> W L W L W W L W W U U W W U U W W U U W W U U W W U U W W U U W W U U W W U U W W W U U W W W U U W W W U U W W W U U W W W U U W W W U U W W W W U U W W W W U U W W W W U U W W W W U U W W W W U U W W W W U U W W W W U U W W W W U U W W W W U U W W W W U U W W W W U U W W W W W U U W W W W U U W W W W W W U U W W W W W W W U W	3! 42 3: 1: 2: 30 40 24 3! 40 54	6-49 6-49 6-49 6-41 7-21 1-26 1-20 7-21 1-34 0-10 0-34 6-30 6-37 0-7 6-44 0-14 6-38		@ B Seat @ C Clev @ S Kan: @ N @ L.A. @ D @ H Buft Pitts Phila	incinnati eland eattle sas City finnesota A. Raiders ver † Raiders † enver ouston			Att. 57,597 54,420 52,270 52,270 52,107 51,670 59,297 57,312 68,437 68,4	
Team Sta						Charge		Орро	onents	
Pass Pener Thir Thir Fou TOTAL NI Avg Tota Avg Tota Avg Tota Avg Sac Gro Attt Con PUNTS/A NET YARI RET PUN PENALTIE FUMBLES TOUCHD Rus Pass	hing gisland hing	n: Ma n Pct. Nwn: M wn Pc DS ame ay HING ame es SSING omp n Pct. eptec VG. DS LOS	de/At lade/# it. ost ost letion	Att.		86/20 86/20 6/-66-65-65-65-65-65-10-4-4-8-30-43-39-33-51-632/33-51-632/33-51-632/33-6-68/42-35-68/48-58/42-35-68/42-35-68/42-35-68/42-35-68/40-58/4	13 00 00 35 4.4 11 5.5 5.1 40 70 70 80 80 80 80 80 80 80 80 80 80 80 80 80	Opponents		
Score by C Chargers		5		Q1 86	134	96	<b>Q4</b> <b>145</b> 109	0T 6	PTS. 467	
Opponen Scoring Thomas Chandler Spencer James Anderson Joiner Sievers Holohan McGee Bendross Adams Dale Hendy Johnson Benirsch Chargers Opponen	i se	TD 0 10 10 8 7 7 6 3 3 2 1 1 1 1 0 0 60 55	<b>RU</b> 0 0 10 2 4 0 0 0 3 0 1 0 0 2 <b>20</b> 25	82 PA 0 10 0 6 2 7 6 3 0 2 0 0 0 1 0 0 3 7 6 3 0 0 0 0 0 0 0 0 0 0 0 0 0	RT 0 0 0 0 0 1 0 0 0 0 0 0 0 0 0 0 0 0 0	PAT 51/55 0/0 0/0 0/0 0/0 0/0 0/0 0/0 0/0 0/0	FG 18/28 0/0 0/0 0/0 0/0 0/0 0/0 0/0 0/0 0/0 0/	6 <b>S</b> 000000000000000000000000000000000000	435 PTS. 105 60 60 48 42 42 36 18 12 6 6 6 6 2 467 435	
2-Pt. Cor	iversio	ns: C	harge	rs 0-0	, Оррс	nents 0-0	) _			

Sacks: Williams 9.0, Robinson 7.0, L. King 6.0, Lowe 5.5, Wilson 3.0, Bradley 2.0, Garnett TM 1.0, B. Smith 2.0, Ehin 1.5, Davis 1.0, Ferguson TM 1.0, Green 1.0, Chargers 40.0, Opponents 39.0

Rushing James Spencer Anderson McGee Adams Steels TM Chandler Mojsiejenko Fouts Herrmann Chargers Opponents		No. 105 124 116 42 16 6 1 11 18 440 470	Yds. 516 478 429 181 49 12 9 0 -1 -8 1665	4. 3.3 3. 4. 3. 2.0 0.0 -000. 4.	9 7 3 1 0 0 0 1 4 <b>8</b>	56t 24 27 44 14 5 9 0 7 11 <b>56t</b>	<b>TD</b> 2 10 4 3 1 0 0 0 0 <b>20</b> 25
Receiving James Chandler Joiner Holohan Sievers Anderson Winslow Bendross Spencer Johnson McGee Adams Faulkner Chargers Opponents		No. 86 67 59 42 41 35 25 11 11 4 3 1 1 386 357	Yds. 1027 1199 932 458 438 422 318 156 135 51 15 12 12 15175 4597	Avg 11: 17: 15: 10: 10: 12: 14: 12: 12: 12: 12: 12: 12: 12: 13:	9 9 8 9 7 1 7 2 3 8 0 0 0	67t 75t 39t 23 30t 52t 26 54t 43 20t 7 12 12 <b>75t</b> 84t	TD 6 10 7 3 6 2 0 1 0 0 0 37 28
Interceptions Walters Hendy Lowe Dale Bradley Davis Green L. King McPherson Byrd Williams B. Smith Chargers Opponents		No. 5 4 3 2 2 2 2 2 1 1 1 1 26 30	Yds. 71 139 6 83 36 29 17 8 30 25 17 0 461 268	Avg 14. 34. 2. 41. 18. 14. 8. 4. 30. 25. 17. 0. 0.	1. 22 88 00 55 55 50 00 00 00	30 75t 4 47t 18 28 12 5 30 25 17 0 <b>75t</b>	TD 0 1 0 1 0 0 0 0 0 0 0 0 0 0 0 0 0 0 0
Punting Mojsiejenko Chargers Opponents	<b>No.</b> 68 <b>68</b> 70	Yds. 2881 <b>2881</b> 2717	Avg. 42.4 <b>42.4</b> 38.8	Net 35.7 <b>35.7</b> 33.5		20 15 <b>15</b> 21	<b>Lg. B</b> 67 0 <b>67 0</b> 61 1
Punt Returns James McPherson Steels TM Chargers Opponents		<b>Ret.</b> 25 0 0 <b>25</b> 36	FC 8 2 1 11 1	Yds. 213 0 0 <b>213</b> 274	<b>Avg.</b> 8.5 — — <b>8.5</b> 7.6	<b>Lg</b> 24 - - <b>2</b> 4 21	- 0 - 0 <b>4 0</b>
Kickoff Return James Anderson Steels TM McGee Adams Bendross Holohan Sievers Chargers Opponents	ns	<b>Ret.</b> 36 13 10 7 2 1 1 1 68	Yds. 779 302 223 135 50 2 0 3 1494	Av. 21. 23. 22. 19. 25. 2. 0. 3. 21. 20.	.6 .2 .3 .3 .0 .0 .0	46 98t 54 33 26 2 0 3 <b>98t</b> 51	TD 0 1 0 0 0 0 0 0 0 1
Field Goals Thomas Chargers Opponents Thomas () (210 35G, 18G) (34G (45G, 46G) (24G		1/1	<b>20-29</b> 8/8 <b>8/8</b> 5/6 N, 34G) (3 ) (40B, 47B	<b>30-39</b> 6/10 <b>6/10</b> 6/10 6/10 81N) () (3	<b>40-</b> 4 3/7 <b>3/7</b> 5/9 (0G) (42 (47)	, (	<b>50+</b> 0/2 <b>0/2</b> 2/5 N) (36G, i, 28G) ()

Defensive Tackles (solo-ast-total-pd-ff-fr): Smith 99-32-131-7-2-3, Green 79-25-104-62-2, Byrd 84-16-100-4-2-1, King 68-16-84-3-6-0, Dale 67-10-77-8-1-0, Lowe 50-12-62-1-1-0, Hendy 44-13-57-4-0-1, Walters 51-5-56-9-0-1, Ehin 39-14-53-3-0-1, Williams 40-9-49-6-1-1, Bradley 32-3-35-7-0-2, Nelson 26-8-34-0-1-0, Wilson 23-7-30-2-1-1, Robinson 19-1-20-4-0-1, O'Bard 12-8-20-2-0-0, Osby 8-3-11-1-0-0

Passing	Att.	Comp.	Yds.	Comp.%	Yds./Att.	TD	TD%	Int.	Int.%	Long	Sack/Lost	Rating
Fouts	430	254	3638	.591	8.46	27	.063	20	.047	75t	18/135	88.1
Herrmann	201	132	1537	.657	7.65	10	.050	10	.050	59	19/157	84.5
Holohan	1	0	0	.000	0.00	0	.000	0	.000	0	1/8	39.6
Anderson	0	0	0	_	_	0	_	0	_	0	1/5	_
Chargers	632	386	5175	.611	8.19	37	.059	30	.047	75t	39/305	86.8
Opponents	595	357	4597	600	7 7 3	28	.047	26	044	84t	40/304	81.8



(7-9 Overall) Fifth AFC West - Don Coryell Home (4-4); Away (3-5)										
09/02 09/09 09/16 09/16 09/24 09/30 10/07 10/14 10/21 10/29 11/04 11/11 11/18 11/25 12/03	L 11 N 33 L 30 N 22 N 34 L 11 L 3 L (1 N 34 L 12 L 12 L 24 L 24	ore 2-13 7-31 1-14 0-33 7-24 4-28 3-31 7-44 0-24 3-16 4-52 0-7 3-16 1-42	DΤ	@ M @ Se Hou @ L. Detr @ G L.A. Seat @ In Den Miar @ Pi Chic @ D	reen Bay ansas City Raiders † tle † dianapoli: ver †	57,276 61,314 52,266 76,131 53,509 54,045 62,233 57,442 53,974 60,143 53,162 53,162 53,041 74,867 74,867				
Team Statis					Charge	rs 74	Орр	onents 322		
Rushin Passini Penalbi Third I Fourth TOTAL NET' Avg. Pr Total IP Avg. Pr Total R NET YARDS I Avg. Pr Sackec Gross' Attemy Comple	g  y  y  y  y  y  y  y  y  y  y  y  y  y	de/At lade// i i ost ost d	Att.		3.1(1) 22/2/2/2/2/2/2/2/2/2/2/2/2/2/2/2/2/2/2	3 53 7	322 109 189 24 33/197 421 900 5936 371.0 1021 15.7 457 4085 325 33/1/323 31/323 31/323 31/323 34/37 51/323 34/37 51/323 34/37 51/323 34/37 51/323 34/37 51/323 34/37 51/323 34/37 51/323 34/37 51/323 51/32 51/32 51/32 51/32 51/32 51/32 51/32 51/32 51/32 51			
Score by Qua Chargers	rters		Q1 96	Q2 100	Q3 62	Q4 130	OT 6	PTS. 394		
Opponents Scoring	TD	RU	60 <b>PA</b>	127 <b>RT</b>	135 <b>PAT</b>	91 <b>FG</b>	0 <b>S</b>	413 PTS.		
Benirschke Jackson Chandler Joiner McGee Duckworth P. Johnson TN Sievers Ricardo Byrd Thomas Winslow Holohan James Lowe Morris L. Williams Chargers Opponents	0 9 6 6 6 4 4 3 3 0 2 2 2 1 1 1 1 1 1 1 1 1 1 1 1 1 1 1 1	0 8 0 0 4 0 3 0 0 0 2 0 0 0 1 0 <b>1</b> 0 <b>1</b> <b>1</b> 0 1 0 1 0 1 0 1 0 1 0 1 0 1 0 1 0 1 0	0 1 6 6 2 4 0 3 0 0 0 2 1 0 0 0 0 2 <b>2</b> 5 0 0 0 0 0 0 0 0 0 0 0 0 0 0 0 0 0 0	0 0 0 0 0 0 0 0 0 0 0 0 0 1 1	41/41 0/0 0/0 0/0 0/0 0/0 0/0 0/0 0/0 0/0 0/	17/26 0/0 0/0 0/0 0/0 0/0 0/0 0/0 0/0 0/0 0/	000000000000000000000000000000000000000	92 54 36 36 24 18 12 12 6 6 6 6 6 394 413		

#### 2-Pt. Conversions: Chargers 0-0, Opponents 0-0

Sacks: Ferguson 8.0, Robinson 4.5, King 4.0, Lowe 3.0, B. Smith 3.0, Ehin 2.0, Elko 1.5, Ackerman TM 1.0, Fox 1.0, Green 1.0, Greene 1.0, L. Williams 1.0, Young 1.0, Chargers 33.0, Opponents 36.0

Rushing Jackson McGee James Muncie P. Johnson TM Thomas Morris Luther Fouts Chargers Opponents Receiving Joiner Holohan Winslow Chandler Sievers Jackson Duckworth James Bendross Egloff McGee Morris Muncie P. Johnson TM Gissinger Fouts Chargers Opponents Interceptions Byrd Lowe B. Smith King Turner Young		No. 296 67 25 144 19 14 456 457 No. 616 555 241 329 54 401 323 No. 44 3 3 3 2 2 2 2	Yds. 1179 226 43 115 51 46 43 12 11 1-29 1654 1851 Yds. 734 488 222 715 206 20 38 27 20 38 49 49 49 49 49 40 40 49 41 51 51 61 41 52 43 31	Avg., 39.3, 39.3, 39.3, 26.0, 21.5, 51.5, 51.5, 5	300 200 200 200 200 200 200 200 200 200	t 8 8 4 0 0 0 0 3 2 1 0 0 0 0 0 0 1 1 2 2 1 1 1 1 1 1 1 1
L. Williams Fox Gregor Chargers Opponents		1 1 1 <b>19</b> 21	66 36 12 <b>499</b> 180	66.0 36.0 12.0 <b>26.3</b> 8.6	66 36 12 <b>99</b>	t 1 0 0 t 4
Punting Buford Chargers Opponents Punt Returns James Bird TM Henderson L. Smith TM Chandler Chargers Opponents	<b>No.</b> 66 <b>66</b> 73	Yds. 2773 2773 2890 Ret. 30 1 1 0 0 333 43	Avg. 42.0 42.0 39.6 FC 9 0 2 0 1 12		<b>TB I-20</b> 3 11 <b>3 11</b> 7 25	Lg. B 60 0 60 0 63 0 Lg. TD 58t 1 4 0 0 0 0 0 - 0 58t 1 27 0
Kickoff Return James McGee Bird TM Egloff Gofourth Jackson Chargers Opponents	ns	Ret. 43 14 2 2 1 1 1 63 72	Yds. 959 315 15 20 0 10 <b>1319</b> 1437	Avg 22.5 7.5 10.0 0.0 10.0 20.9	Long 3 55 5 35 6 15 0 11 0 0 10 0 55	TD 0 0 0 0 0 0 0 0 0 0 0 0 0 0 0 0 0 0 0
Field Goals Benirschke Ricardo Chargers Opponents Benirschke (281 39G) () () () (23 41G, 53N) (39N Ricardo () () ()	3) (430 G) (490	1-19 2 1/1 0/0 1/1 0/0 0/0 5) (23G) (52 G, 46N, 43	<b>20-29</b> 4/6 1/1 <b>5/7</b> 2/2 LG, 33G, 44 G) (46N) (2	30-39 3/4 1/1 4/5 5/9 8G) (18G, 9G, 49N)	<b>40-49</b> 8/11 1/1 <b>9/12</b> 8/9 41G) (31G, (48G, 27G, 9)	50+ 1/4 0/0 1/4 4/5 25N. 58N.

Defensive Tackles (solo-ast-total-pd-ff-ff) Green 106-29-135-44-1-1, Smith 88-27-115-3-0-3, King 75-17-92-9-0-1, Byrd 47-7-54-13-0-0, Lowe 39-15-54-3-1-0, Ferguson 40-10-50-2-2-1, Fox 40-6-46-6-0-1, Greene 33-10-43-1-0-2, Elio 32-11-43-2-0-0, Eniz 91-34-20-0-1, Vung 30-9-39-8-1-1, Turner 30-6-36-40-1, Thrift 28-3-31-0-0-0, Henderson 24-3-27-1-0-0, Smith 23-32-66-0-0, Ostyp 20-22-20-0-0, Gregor 16-5-21-0-0-0, McPherson 12-7-19-4-0-1, Walters 13-4-17-3-0-0, Robinson 12-5-17-1-0-2, Preson 11-6-17-0-1-1, Williams 11-3-14-0-0-1, Bradley 9-5-14-2-0-0, Ackeman 7-3-10-0-0-0

Passing	Att.	Comp.	Yds.	Comp.%	Yds./Att.	TD	TD%	Int.	Int.%	Long	Sack/Lost	Rating
Fouts	507	317	3740	.625	7.38	19	.037	17	.034	6lt	29/228	83.4
Luther	151	83	1163	.550	7.70	5	.033	3	.030	88t	7/57	82.7
Holohan	2	1	25	.500	12.50	1	.500	0	.000	25t	0/0	135.4
James	2	0	0	.000	0.00	0	.000	1	.500	0	0/0	0.0
Chargers	662	401	4928	.606	1.44	25	.038	21	.032	88t	36/285	82.9
Opponents	531	323	4303	.608	8.10	27	.051	19	.036	75t	33/218	88.6



(6-10 Overall) Fourth AFC West - Don Coryell
Home (4-4); Away (2-6)

09/12         W         17-14         @ Kansas Gity         62,150           09/18         L         31-34         @ Seattle         61,714           09/25         L         24-30 0T         Cleveland †         49,482           10/02         W         41-34         @ New York Giants         73,892           10/16         L         21-37         @ New England         59,016           10/23         L         6-14         @ Derwer         74,581           10/31         L         24-27         Washington †         46,114           11/16         L         3-26         @ Pittsburgh         58,191           11/120         L         14-44         @ St. Louis         40,644           11/27         W         31-7         Denver †         43,650           12/01         L         10-42         LA. Raiders †         47,760           12/11         W         41-38         Kansas Gity †         35,510           12/11         L         14-30         @ LA. Raiders         57,325	4 2 2 2 2 6 1 4 1 2 4 0 0

Score by Quarte Chargers Opponents	rs		<b>Q1</b> <b>92</b> 83	<b>Q2</b> <b>92</b> 137	<b>Q3</b> <b>75</b> 95	<b>Q4</b> <b>99</b> 141	<b>OT 0</b> 6	<b>PTS. 358</b> 462
Scoring Benirschke Muncie Winslow Chandler Duckworth Brooks Joiner Sievers Holohan Fouts Nelson Young Chargers Opponents	TD 0 13 8 5 5 3 3 2 1 1 1 45 5 7	RU 0 12 0 0 0 0 0 0 0 1 0 0 0 1 0 0 0 0 1 2	PA 0 1 8 5 5 0 3 3 2 0 0 0 27 28	RT 0 0 0 0 0 0 0 0 0 0 0 0 0 1 1 2 2 3	PAT 43/45 0/0 0/0 0/0 0/0 0/0 0/0 0/0 0/0 0/0 0/	FG 15/24 0/0 0/0 0/0 0/0 0/0 0/0 0/0 0/0 0/0 0/	S	PTS.  88  78  48  30  30  18  18  12  6  6  6  358  462

#### **2-Pt. Conversions: Chargers 0-0**, Opponents 0-0

Rushing Muncie Brooks S. Smith Jackson Chandler Cappelletti Mathison Fouts Sievers Luther Chargers Opponents		No. 235 127 24 11 2 1 12 1 9 423 552	<b>Yds.</b> 886 516 91 39 25 5 0 -5 -7 -14 <b>1536</b> 2173	4 3 12 5 0 -0 -7 -1 <b>3</b>	.8 .5 .5 .0 !.4	34t 61 20 6 23 5 0 3 -7 8 <b>61</b> 49t	12 3 0 0 0 0 0 1 0 0 1 0 0
Receiving Winslow Joiner Chandler Muncie Sievers Brooks Holohan Duckworth 5. Smith Jackson Carr Scales Chargers Opponents		No. 88 65 58 42 33 25 23 20 6 5 2 2 2 369 330	Yds. 1172 960 845 396 452 215 272 422 51 42 36 28 4891 4051	13 8 11 21 8	.3 .8 .6 .4 .7 .6 .8 .1 .5 .4 .0	46 33t 44t 27 28 36 35 59t 21 10 23 14 <b>59t</b> 71t	<b>TD</b> 8 3 5 1 3 0 2 5 0 0 0 <b>27</b> 28
Interceptions Walters Young Fox King Preston Green Byrd McPherson Chargers Opponents		No. 7 2 2 1 1 1 1 1 33	Yds. 55 49 14 19 13 3 0 0 153 377	24 7 19 13 3 0 0	.9 .0 .0 .0 .0	Long 33 40t 14 19 13 3 0 0 40t 39	TD 0 1 0 0 0 0 0 0 0 1 1 2
Punting Buford Chargers Opponents	<b>No.</b> 63 <b>63</b> 70	Yds. 2763 <b>2763</b> 2780	<b>Avg.</b> 43.9 <b>43.9</b> 39.7	Net 36.6 <b>36.6</b> 36.1	<b>TB</b> 8 <b>8</b> 2	1-20 13 13 27	<b>Lg. B</b> 60 0 <b>60</b> 55 1
Punt Returns Brooks Chandler Fortune Scales Laird Chargers Opponents		Ret. 18 8 4 2 1 33 35	<b>FC</b> 4 6 0 0 <b>10</b> 5	Yds. 137 26 16 34 0 <b>213</b> 299	7. 3. 4. 17. 0. <b>6.</b>	6 3 3 1 0 3 0 3 0 <b>3</b>	g. TD 0 0 1 0 9 0 0 0 0 0 0 0
Kickoff Return Brooks Laird Jackson McPherson Jodat Young S. Smith Scales Sievers B. Smith Chargers Opponents	ns	Ret. 32 15 11 5 3 2 1 1 1 74 70	Yds. 607 342 201 777 45 41 32 16 6 10 <b>1377</b>	22 18 15 16 16 16 10	9.0 2.8 3.3 5.4 5.0	34 41 32 19 18 19 21 16 6 10 <b>41</b> 64	TD
Field Goals Benirschke Chargers Opponents Benirschke (230 37G) () () (29G, 28G) ()	5, 46N 30G, 5	1-19 2 0/0 0/0 0/0 0/0 ) (51G, 46N (3N) (43G)	2 <b>0-29</b> 7/7 <b>7/7</b> 5/5 V) (26G, 4 (39G, 52N	<b>30-39</b> 5/7 <b>5/7</b> 11/13 6N) (37G) (	40 2 <b>2</b> 6 5, 34N ) (34N	<b>)-49</b> /7 <b>/7</b> /8 , 41N, 49 , 20G) (24	50+ 1/3 1/3 0/3 8N) (40G, 4G) (27G,

Sacks: King 8.0, Ferguson 5.0, Lowe 4.5, Johnson 3.0, B. Smith 3.0,	
Ackerman 1.5, Green 1.0, Henderson 1.0, McPherson 1.0, Young 1.0,	
Bradley 0.5, Elko 0.5, Chargers 31.0, Opponents 28.0	

Passing	Att.	Comp.	Yds.	Comp.%	Yds./Att.	TD	TD%	Int.	Int.%	Long	Sack/Lost	Rating
Fouts	340	215	2975	.632	8.75	20	.059	15	.044	59t	14/107	92.5
Luther	287	151	1875	.526	6.53	7	.024	17	.059	46	13/120	56.6
Mathison	5	3	41	.600	8.20	0	.000	1	.200	25	0/0	46.7
Buford	1	0	0	.000	0.00	0	.000	0	.000	0	0/0	39.6
Holohan	1	0	0	.000	0.00	0	.000	0	.000	0	0/0	39.6
S. Smith	1	0	0	.000	0.00	0	.000	0	.000	0	0/0	39.6
Chandler	0	0	0	_	_	0	_	0	_	0	1/3	_
Chargers	635	369	4891	.581	7.70	27	.043	33	.052	59t	28/230	75.1
Onnonents	544	330	4051	607	7 45	28	051	16	029	71t	31/269	88.6

No.

267

230

Yds.

1121

Avg.

4.9

6.4

0.9

2.3 3.0



TD

15

Long

48t 6 0 0

9

-13

48t

### 1982 FINAL STATISTICS

Rushing

Muncie

Cappelletti Chandler

Brooks

Fouts

Jodat

R. Bell

Luther

Chargers

Opponents

(6-3	Overall) Sec	cond AFC W	est - Don Coryell
Hom	ne (3-1): Awa	av (3-2): Pos	tseason (1-1)

12/26 W 01/02 L AFC Wild Card F 01/09 W AFC Divisional F	31-28 Playoffs	Opponent  © Denver  © Kansas City  © LA. Raiders Denver 1  © Cleveland  © San Francisco Cincinnati †  Baltimore †  LA. Raiders †	Att. 73,564 60,514 42,162 47,629 54,064 55,988 51,296 49,711 51,612
01/16 L	13-34	@ Miami	71,383
Third Down Fourth Dov Fourth Dov Fourth Maye. Per Ga Total Plays Avg. Per Pla NET YARDS RUSI Avg. Per Ga Total Rush NET YARDS PASS Avg. Per Ga Sacked/Yar Gross Yards	n: Made/Att. n Pct. nr: Made/Att. vn: Made/Att. vn: Made/Att. vn: Pct. ps we	Chargers 233 72 145 166 53/102 520 0/1 000 4048 449.8 617 66 1121 124.6 267 2927 325.2 12/94 3021 338/208 615 12 23/37.7 31.4 64/530 17/8	Opponents 196 65 119 39/103 379 7/11 636 3253 361.4 591 5.5 961 106.8 230 2292 254.7 19/145 681 13 27/44,9 34.6 70/612

Score by Quarte			<b>Q1</b>		<b>Q3</b>	<b>Q4</b>	<b>OT</b>	PTS.	
Chargers			<b>51</b>		<b>83</b>	<b>64</b>	<b>O</b>	288	
Opponents			30		71	57	0	221	
Scoring	TD	RU	PA	RT	PAT	FG	S	PTS.	

Scoring	ıυ	ΚU	PA	ΚI	PAI	FG	>	PIS.	
Benirschke	0	0	0	0	32/34	16/22	0	80	
Chandler	9	0	9	0	0/0	0/0	0	54	
Muncie	9	8	1	0	0/0	0/0	0	54	
Brooks	6	6	0	0	0/0	0/0	0	36	
Winslow	6	0	6	0	0/0	0/0	0	36	
Fitzkee	1	0	1	0	0/0	0/0	0	6	
Fouts	1	1	0	0	0/0	0/0	0	6	
Scales	1	0	1	0	0/0	0/0	0	6	
Sievers	1	0	1	0	0/0	0/0	0	6	
Johnson	0	0	0	0	0/0	0/0	1	2	
Chargers	34	15	19	0	32/34	16/22	2	288	
Opponents	25	10	10	5	23/24	16/19	0	221	

#### 2-Pt. Conv

Att.

330

3

338

TOUCHDO

TIME OF P

Passing

Fouts

Luther

Muncie Winslow

Chargers

Opponents

Sacks: Ferd Jones 1.5, King 1.0, W. Young 1.0, **Chargers 19.0**, Opponents 12.0

Yds.

2883 55 83

3021

Comp.%

.618 .500 .667 .000

.615

.681

Yds./Att.

8.74 13.75

27.67

TD%

.052

.667

.029

0 2 0

19 .056 Int.%

.033 .250 .000 .000

0

12 .036 Long

66t 0

66t

49

Sack/Lost

12/94 0/0

0/0

12/94

Comp.

204

208

26 W 02 L <b>: Wild Car</b> 09 W <b>: Divisiona</b> 16 L	d Playo 3 al Playo	1-28		L.A.	more † Raiders † burgh			49,711 51,612 53,546 71,383	Receiving Winslow Chandler Joiner Muncie		<b>No.</b> 54 49 36 25	<b>Yds.</b> 721 1032 545 207	13 21 15	<b>/g.</b> 3.4 1.1 5.1 3.3	Long 40 66t 43 39	<b>TD</b> 6 9 0
m Statistic AL FIRST E Rushing Passing Penalty Third Do Third Do Fourth D Fourth D	cs DOWN: wn: Ma wn Pct lown: N	S ade/At  Made//		(U IVI	Charge 25 14 14 53/10	33 72 45 16 02 20 /1	Орр	onents 196 65 119 12 39/103 .379 7/11 .636	Brooks Sievers Cappelletti Scales Fitzkee Duckworth Jodat Chargers Opponents		23 13 12 7 6 3 2 1 <b>208</b> 233	207 66 173 48 105 47 77 0 <b>3021</b> 2437	14 6 17 19 38 0	5.1 4.4 5.9 7.5 5.7 3.5 0.0	12 26 22 29t 18t 55 0 <b>66t</b> 49	0 1 0 1 1 0 0
AL NET YA Avg. Per i Total Play Avg. Per i YARDS RU Avg. Per i Total Rus YARDS PA Avg. Per i Sacked/Y Gross Yai Attempts	ARDS Game ys Play JSHING Game shes ASSING Game Yards L rds	ost	15		404 449 61	48 1.8 1.7 1.6 21 1.6 57 27 1.2 94		.033 3253 361.4 591 5.5 961 106.8 230 2292 254.7 19/145 2437 42/233	Interceptions Fox Thrift Williams A. Young Gregor Lowe Allen Chargers Opponents  Punting	No.	No. 4 2 2 2 1 1 1 13 12 Yds.	Yds. 103 16 12 9 6 2 0 148 262 Avg.	25 8 6 2 2 0 11	/g. 5.8 3.0 5.0 4.5 5.0 2.0 0.0 1.4 1.8	Long 35 9 6 9 6 2 0 <b>35</b> 62t	TD 0 0 0 0 0 0 0 0 0 0 0 0 0 0 0 0 0 0 0
Completi Had Inter ITS/AVERA PUNTING IALTIES/YA IBLES/BAL JCHDOWN Rushing Passing	ion Pct rcepter AGE AVG. ARDS LL LOS	d d	13		.61 23/37 31 64/53 17,	15 12 1.7 4 30 /8 34 15	2	.681 13 27/44.9 34.6 70/612 19/12 25 10	Buford Chargers Opponents  Punt Returns Brooks Chandler Chargers Opponents	21 23 27	868 868 1213 <b>Ret.</b> 12 0 <b>12</b> 7	41.3 37.7 44.9 FC 4 1 5	31.4 31.4 34.6 Yds. 138 0 138 86	3 7 <b>Av</b> :	9. L	71 2 71 2 60 0 g. TD 29 0 - 0 29 0
Returns E OF POSS re by Quarte orgers oonents		N	<b>Q1</b> <b>51</b> 30	<b>Q2</b> <b>90</b> 63	29:1 <b>Q3</b> <b>83</b> 71	0 18 <b>Q4</b> <b>64</b> 57	<b>OT 0</b> 0	30:42 PTS. 288 221	Kickoff Returi Brooks A. Young Jodat Bauer	ns	<b>Ret.</b> 33 4 3 2	<b>Yds.</b> 749 45 45 24	2: 1: 1:	<b>vg.</b> 2.7 1.3 5.0 2.0	47 16 16 15	<b>TD</b> 0 0 0 0
ring irschke ndler ncie oks islow kee ts ies ers nson irgers	TD 0 9 9 6 6 1 1 1 1 0 34 25	RU 0 0 8 6 0 0 1 0 0 0 15 10	PA 0 9 1 0 6 1 0 1 1 0 1 1 0 1 0 1 0 1 0 1 0 1	RT 0 0 0 0 0 0 0 0 0 0 0 0 5 5	PAT 32/34 0/0 0/0 0/0 0/0 0/0 0/0 0/0 0/0 0/0 0/	FG 16/22 0/0 0/0 0/0 0/0 0/0 0/0 0/0 0/0 0/0	\$ 0 0 0 0 0 0 0 0 0 1 <b>2</b> 0 0	PTS. 80 54 54 36 36 6 6 6 2 288 221	R. Bell Gissinger Sievers Chargers Opponents Field Goals Benirschke Chargers Opponents Benirschke (514 (24G) (25G, 50f	G, 24G	2/2 2 <b>/2</b> 2/2 , 40G, 50N		30-39 0/1 0/1 4/6 9G) (190	7 <b>7</b> 5 3, 33N		0 0 0 0 0 0 50+ 1/5 1/5 1/1 8G, 42G)
t. Convers		_														
<b>ks</b> : Ferguso es 1.5, King																

Rating

93.3 56.3

1493 39.6

94.6



(10-6 Overall) First AFC West - Don Coryell Home (5-3); Away (5-3); Postseason (1-1)											
Date 09/07 09/13 09/20 09/27 10/04 10/11 10/18 10/25 11/01 11/22 11/29 11/29 12/06 12/13 AFC Divi	W/L W W L W L W L W L W	Scc 44 22 4 22 2 33 44 11 22 55 33 22 24 22	6re 4-14 8-23 2-31 4-42 4-10 1-33 3-14 7-20 2-20 7-40 3-44 5-21 4-17 7-28 4-23 3-10		Opp @ C Detr @ K @ D Seat Minn @ B G C Kan: Cinc @ So Den Buff @ Ta	leveland oit † ansas City enver title † nesota † altimore hicago sasa City † innati † eattle akland ver † ialo † ampa Bay land †		Att. 78.904 51.264 63.866 74.822 51.463 50.708 41.921 52.906 51.307 51.259 58.628 50.199 51.533 51.488 67.388 52,279			
01/02 AFC Cha	W	4	1-38 (	TC	@ N				73,735		
01/10	L	-	7-27		@ C	incinnati			46,302		
Pas Perer Thin Thin Fou Fou TOTAL N Ave Tot Ave Tot NETYARI Ave Sac Gre Att Cor PUNTS/A NET PUNB PENALTIE TUMBLE TOUCHD Rus Pass	RST DC issing lalty d Down issing lalty d Down ith Dos	n: Ma n Pct. n Pct. on	de/At ade/# t. ost eletion	Att.		1.08/2: 44.00 0.00 0.00 0.00 0.00 0.00 0.00 0.0	79 27 24 28 21 39 30 30 30 30 31 31 32 33 34 35 36 36 37 38 38 38 38 38 38 38 38 38 38	Opponents 365 114 216 35 93/220 423 0/0 000 6136 6136 1109 5.5 1825 1144 491 4311 2694 47/384 4695 571/313 .548 72/403 33.1 188/877 38/18			
Score by C Chargers Opponen	i	5		Q1 101 83	<b>Q2</b> <b>157</b> 124	<b>Q3</b> <b>95</b> 100	<b>Q4</b> <b>125</b> 80	<b>OT</b> <b>0</b> 3	<b>PTS.</b> <b>478</b> 390		
Scoring Muncie Benirschl Winslow Joiner J. Brooks Chandler Cappellet Sievers Smith TN Bauer Johnson Scales C. William Chargers Opponen	TM ti	19 0 10 7 6 5 5 3 2 1 1 1 1 48	RU 19 0 0 0 3 0 4 0 0 0 0 0 0 0 0 26 25	PA 0 0 10 7 7 3 5 1 3 2 1 0 1 1 3 4 2 2 2 2 2 2 2 2 2 2 2 2 2 2 2 2 2 2	RT 0 0 0 0 0 0 0 0 0 0 0 0 1 0 0 0 1 1 0 0 0 0 1 1 0 0 0 0 1 1 1 1 0	PAT 0/0 55/61 0/0 0/0 0/0 0/0 0/0 0/0 0/0 0/0 0/0 0/	FG 0/0 19/26 0/0 0/0 0/0 0/0 0/0 0/0 0/0 0/0 0/0 0/	<b>S</b>	PTS. 114 112 60 42 36 30 18 12 6 6 6 6 6 478 390		
2-Pt. COI	iversio	115: Cl	arge	15 U-U	, uppoi	nents 0-0					

Sacks: Chargers 47.0, Opponents 19.0

Rushing Muncie J. Brooks Cappelletti Fouts C. Williams Bauer Roberts Chandler TM Luther Chargers Opponents		No. 251 109 68 22 20 2 1 5 3 481 491	Yds. 1144 525 254 56 26 7 2 -1 -8 2005 1825	2 2 2 -( -2 4	<b>79.</b> +.6 +.8 3.7 2.5 1.3 3.5 2.0 0.2 2.7 <b>2</b>	Long 73t 28t 30 13 6 4 2 9 -1 73t 28	TD 19 3 4 0 0 0 0 0 26 25
Receiving Winslow Joiner Chandler TM J. Brooks Muncie Sievers Scales C. Williams Cappelletti Smith TM B. Brooks TM Holohan Bauer Chargers Opponents		No. 88 70 52 46 43 22 19 12 10 3 1 1 1 368 313	Yds. 1075 1188 857 329 362 276 429 108 126 84 21 14 4 4 4873 4695	16 8 12 22 28 21 28 21 4	2.2 7.0 5.5 7.2 3.4 2.6 2.6 2.6 2.6 3.0 4.0	67t 57 51t 29t 32 32 60t 15 25 39t 21 14 4t 67t 93t	TD 10 7 5 3 0 3 1 1 1 2 0 0 1 34 22
Interceptions Buchanon P. Shaw Lowe M. Williams Edwards Gregor Johnson King Horn Jones Duncan Chargers Opponents		No. 5 3 3 2 2 1 1 1 23 18	Yds. 31 50 0 0 45 11 41 28 12 6 0 224 377	16 0 22 5 41 28 12	5.2 5.7 5.0 5.5 5.5 5.0 2.0 5.0 5.0	Long 18 23 0 0 39 11 36 28 12 6 0 39 102t	TD 0 0 0 0 0 0 0 0 0 0 0 0 0 0 0 0 0 0 0
Punting Roberts Chargers Opponents	No. 62 <b>63</b> 72	<b>Yds.</b> 2540 <b>2540</b> 2900	<b>Avg.</b> 41.0 <b>40.3</b> 40.3	Net 35.4 <b>35.4</b> 33.1	<b>TB</b> 7 <b>7</b> 7	1-20 16 16 20	<b>Lg. B</b> 61 1 <b>61 1</b> 56 0
Punt Returns J. Brooks Chandler TM Bauer Edwards Phillips P. Shaw M. Williams Chargers Opponents		Ret. 22 5 1 1 0 31	FC 6 3 0 0 0 0 1 10 7	Yds. 290 79 7 1 0 1 0 <b>378</b> 168	1 0 1	.2 4 .8 3 .0 .0 .0 .0 .0 .0	g. TD 2 0 0 0 7 0 1 0 0 0 1 0 - 0 2 0 1 0
Kickoff Return J. Brooks Chandler TM P. Shaw C. Williams Gregor Sievers Smith TM Thompson TM Bauer Beaudoin Henderson Chargers Opponents	ns	Ret. 40 8 6 4 3 2 2 1 1 70 88	Yds. 949 125 103 47 47 47 44 14 126 1422 1528	2 1 1 1 1 2 1 3 2 2	<b>vg.</b> 3.7 5.6 7.2 1.8 5.7 2.0 6.0 2.0 4.0 1.0 6.0 <b>0.3</b>	47 30 24 23 20 4 20 25 14 31 26 47	TD 0 0 0 0 0 0 0 0 0 0 0 0 0 0 0 0 0 0 0
Field Goals Benirschke Chargers Opponents Benirschke (50) (52N, 18G) (296		2/2	2 <b>0-29</b> 7/7 <b>7/7</b>	<b>30-39</b> 5/8 <b>5/8</b>	2	0-49 8/4 8/4	<b>50+</b> 2/5 <b>2/5</b>

Yds./Att.
7.89
4.53
0.00
0.00
3.00
7.75
8.22 Passing Att. 609 15 2 2 **Comp.** 360 7 **Yds.** 4802 Comp.% .591 .467 .000 .000 100.0 .585 Fouts Luther 68 0 0 Chandler TM Winslow 0 Muncie **368** 313 **4873** 4695 Chargers Opponents **629** 571

	TD	TD%	Int.	Int.%	Long	Sack/Lost	Rating
)	33	.054	17	.028	67t	19/134	90.6
3	0	.000	1	.067	25	0/0	32.1
)	0	.000	0	.000	0	0/0	39.6
)	0	.000	0	.000	0	0/0	39.6
)	1	100.0	0	.000	3t	0/0	118.8
5	34	.054	18	.029	67t	19/134	89.2
2	22	.039	23	.040	93t	47/384	78.1



## 1980 FINAL STATISTICS

(11-5 Ov Home (6										
Date 09/07 09/14 09/21 09/28 10/05 10/19 10/26 11/09 11/16 11/20 11/30 12/07 12/13 AFC Div	W/L W W W L L W L W U W W U W W W W U W W W W	30 24 31 31 20 21 21 21 21 22	4-13 0-24 ( 0-13 4-7 4-26 4-38 4-7 1-14 3-20 0-7 7-24 ( 2-21 7-40 1-14 5-17		@ Se Oakl @ De @ Ka Buff @ Oa Wew @ Ci Denv Kans @ M Phila @ W Seat	akland York Giar allas ncinnati ver † ias City † iami delphia † 'ashingtor	nts †	Att. 62.04.2 51.943 74.970 45.161 51.982 44.826 50.397 60.639 46.406 51.435 50.248 63.013 51,567 48.556 49.980 51,785		
01/03 <b>AFC Cha</b> 01/11	W	ا2 hip G	0-14		Buff Oakl				52,028 52,428	
			7-24		Udki		rs		onents	
TOTAL F  Par Per Per Per Thin Foo TOTAL N Ave Tot Ave Tot Ave Saic Gri Att Con PUNTS// NET PUN FUNDE TOUGHE TOUGHE RUE PLAT RE	Team Statistics TOTAL FIRST DOWNS Rushing Passing Penalty Third Down: Made/Att. Third Down Pct. Fourth Down Made/Att. Fourth Down Made/Att. Fourth Down Pct. TOTAL NET YARDS Avg. Per Game Total Plays Avg. Per Game Total Plays Avg. Per Flay NET YARDS RUSHING Avg. Per Game Total Rushes NET YARDS PASSING Avg. Per Game Sacked/Yards Lost Gross Yards Attempts/Completion Pct. Had Intercepted PUNTS/AVERAGE NET PUNTING AVG. PENALTIES/YARDS FUMBLES/BALL LOST TOUCHDOWNS Rushing Passing					2/ 97/22 .44 .00 .00 .64: 400 .11: .5 .18: .11: .7 .5( .45: .283 .32/2: .47: .594/3: .51: .61/38 .31 .109/99 .40/.	06 44 44 22 00 00 00 00 00 00 00 00 00	£ 53	284 101 156 27 75/248 .000 4691 1057 4.4 115.1 178.1 1	
Score by Chargers Opponer	5			<b>Q1</b> <b>69</b> 54	<b>Q2</b> <b>190</b> 76	<b>Q3</b> <b>72</b> 85	<b>Q4</b> <b>78</b> 112	<b>OT 9</b>	PTS. 418 327	
Scoring Benirschi Jeffersor Winslow Cappellie Muncie 1 Joiner C. William Thomas Fouts McCrary Bauer Edwards Floyd Lowe Chargers Opponer	n Etti "M ns	TD 0 13 9 5 4 4 4 3 2 2 1 1 1 1 50 40	RU 0 0 0 5 4 0 3 3 2 0 0 0 0 1 0 0 0 1 0 0 1 0 0 1 0 0 0 0	PA 0 13 9 0 0 4 1 0 0 2 0 0 1 0 0 30 18	RT 0 0 0 0 0 0 0 0 0 0 0 0 1 0 1 2 4	PAT 46/48 0/0 0/0 0/0 0/0 0/0 0/0 0/0 0/0 0/0 0/	FG 24/36 0/0 0/0 0/0 0/0 0/0 0/0 0/0 0/0 0/0 0/	S	PTS. 118 78 54 30 24 24 24 112 6 6 6 6 418 327	

2-Pt. Conversions: Chargers 0-0,	Opponents 0-0
----------------------------------	---------------

Sacks: Chargers 60.0, Opponents 32.0

Passing	Att.	Comp.	Yds.	Comp.%	Yds./Att.
Fouts	589	348	4715	.591	8.01
Luther	3	2	26	.667	8.67
Thomas	2	0	0	.000	0.00
Chargers	594	350	4741	.589	7.98
Opponents	519	300	3324	.578	6.40

Rushing Muncie TM Thomas Cappelletti C. Williams Russell Bauer Jefferson Fouts D. Woods TM Luther Fuller Partridge Harrington Chargers Opponents		No. 135 118 101 97 8 10 1 23 4 3 2 3 4 509 478	Yds. 659 484 364 258 41 34 16 15 10 5 0 0 -7 1879 1842	4.4.4.3.2.5.3.16.0.2.1.0.0.3.3.3.3.3.3.3.3.3.3.3.3.3.3.3.3.3	9 1 6 7 1 4 0 7 5 7 7 7	Long 53 18 46 13 10 7 16 9 5 9 0 -1 53 89t	TD 44 33 55 33 00 11 00 22 00 00 00 00 <b>188</b> 18
Receiving Winslow Jefferson Joiner Thomas C. Williams Muncie TM Cappelletti McCrary Smith Floyd Chargers Opponents		No. 89 82 71 29 26 24 13 11 4 1 <b>350</b> 300	Yds. 1290 1340 1132 218 230 234 112 106 48 31 4741 3324	Avg 14. 16. 15. 7. 8. 9. 8. 9. 12. 31.	5 3 9 5 8 8 6 6 0 0 <b>5</b>	Long 65 58t 51 27 26 19 12 28t 24 31t <b>65</b> 61	TD 9 133 4 0 0 1 0 0 2 0 1 30 18
Interceptions Edwards P. Shaw Lowe Buchanon Laslavic Kelcher Stringert Thrift M. Williams Chargers Opponents	No	No. 5 4 3 2 2 1 1 1 20 26	Yds. 122 50 72 13 11 2 0 0 270 419	24. 12. 24. 6. 5. 2. 0. 0. 13.	4 5 0 5 5 0 0 0 0 0 <b>5</b>	Long 68t 25 28 7 11 2 0 0 68t 51t	TD 1 0 0 0 0 0 0 0 2 1
Punting Partridge Chargers Opponents	<b>No.</b> 60 <b>61</b> 86	Yds. 2347 <b>2347</b> 3471	<b>Avg.</b> 39.1 <b>38.5</b> 40.4	Net 31.6 <b>31.6</b> 34.8	<b>TB</b> 3 <b>3</b> 7	10 10 10 21	<b>Lg. B</b> 55 1 <b>55 1</b> 62 3
Punt Returns Fuller P. Shaw Edwards Floyd Horn Chargers Opponents		Ret. 30 5 4 1 1 <b>41</b> 43	FC 12 0 1 0 0 0 <b>13</b> 5	Yds. 298 20 17 0 0 <b>335</b> 359	Av. 9 4 4 0 0 8 8 8	.9 3. .0 .0 .0 .0	6 0 8 0 0 0 0 0 <b>1 0</b>
Kickoff Return Muncie TM Fuller Smith Jackson TM Duncan Bauer Laslavic Cappelletti Jefferson Ruser Chargers Opponents	ns	Ret. 16 15 10 9 5 2 2 1 1 62 75	Yds. 344 289 186 149 85 37 26 0 19 1135		.5 .6 .6 .0 .5 .0 .0	Long 444 30 27 32 22 23 21 0 0 19 44 53	TD 0 0 0 0 0 0 0 0 0 0 0 0 0 0 0 0 0 0 0
Field Goals Benirschke Chargers Opponents Benirschke (410 (43N, 25G) (500 44N) (37G, 28G	( (6, 29G) (45N)	0/0 <b>0/0</b> 0/0 0/0 (52N, 520 J, 45G) (40	)G) (52N, 3	38N, 30G	6 9 (37N 34G	/10 <b>/10</b> /14 , 32G) (30 ) (50B, 39	5N, 43N,

<b>TD</b> 30	TD% .051	<b>Int.</b> 24	Int.% .041	Long 65	Sack/Lost 32/210	Rating 84.7
0	.000	1	.333	13	0/0	54.2
0	.000	1	.500	0	0/0	0.0
30	.051	26	.044	65	32/210	83.0
18	.035	20	.039	61	60/475	72.4



ome (7-: ate	W/L	Sc	ore		Орр	onent			Att.
9/02 9/09	W	3	3-16 0-10		Oakl	eattle land †			62,887 50,255
9/16	W	2	7-19		Buff				50,709
9/23 9/30	L W	3	1-27 1-9			ew Englai Francisco			60,916 50,893
1/N7	Ĺ		0-7		@ D	enver			74,997
0/14 0/21 0/25	W	4	0-10 0-16		Seat @ Lo	tie T os Angele	s		50,077 64,245
0/25	L W	2	2-45 0-14		@0	akland ansas City			53 709
1/04 1/11	W	2	6-24		@ Ci	ncinnati			59,353 40,782
1/18 1/25	W		5-7 8-7		Pitts	burgh † sas City †			51,910 50,078
2/02	Ĺ	2	6-28		Atlaı	nta †			50,198
2/09 2/17	W	3	5-0 7-7		@ N Den	ew Orlear ver †	15		61,059 51,906
FC Divis 2/29	ional I	Playo	offs 4-17		Hou				51,192
eam Sta	tistics					Charge	ers		onents
OTAL FIF Rush		WN9	5			3.	30 14		268 117
Pass	ina					1	92		132
Pena Third	alty d Dowr	n: Ma	de/At	t.		87/2	24 05		19 73/208
Third	d Dowi	n Pct.				.4.	24		.351
Four	th Dov th Dov	vn Po		ALL.		.0.	/0 00		0/0 .000
AVA	T YARI Per Ga	DS ama				55 348	83 8 9		4456 278.5
lota	I Plays					10	53		989
Avg. ET YARD	Per Pla S RI ISI	ay HING				16	5.3 68		4.5 1907
Avg.	Per Ga	ame				104	+.3		119.2
ET YARD	I Rushe S PASS	SING				39	81 15		475 2549
Avg.	Per Ga ed/Yar	ime	n et			244 31/2	÷ 7		159.3 +2/332
Gros	s Yard:	S				41	38		2881
Atte	mpts/( pletior	Comp Pct	letion	IS		541/3	25	47	72/261
Had	Interce	epted	1				25		28
JNTS/A\ ET PUNT	ING A	VG.					.4		3/40.7 33.2
ENALTIE: JMBLES	S/YARI	DS LOST	г			108/9 31/	08	10	00/812 30/18
OUCHDO	DWNS	LOJ					52		32
Rush Pass							25 24		19 11
Retu ME OF F	irns	CIO	.I			31:	3		2 28:25
core by Q			4	Q1	Q2	Q3	Q4	ОТ	PTS.
<b>hargers</b> pponent	S			<b>80</b> 82	<b>135</b> 42	<b>93</b> 48	<b>103</b> 74	0	<b>411</b> 246
coring lood TM		<b>TD</b>	RU O	<b>PA</b>	<b>RT</b>	<b>PAT</b> 28/31	FG 11/14	<b>S</b>	PTS. 61
Williams	5	12	12	0	0	0/0 0/0	0/0	0	72
fferson auer		10 8	0	10 0	0	0/0	0/0	0	60 48
ein enirschke	,	5	0	5	0	0/0	0/0 4/4	0	30 24
enirschke iner	=	4	0	4	0	12/13 0/0 0/0	0/0	0	24
outs		2	2	0	0	0/0 0/0	0/0 0/0	0	12 12
wens		2	1	1	0	0/0	0/0	0	12
/inslow		2	0	2	0	n/n	0/0 1/7	0	12
erela oung		1	0	0	0	6/7 0/0	0/0	0	9
oyd latthews		1	0	1	0	0/0	0/0 0/0	0	6
litchell		1	0	1	0	0/0 0/0 0/0	0/0	0	6
nomas		1	1	0	0	0/0 0/0	0/0 0/0	0	6
cCran.				0	0	1/1 <b>47/52</b>	0/0 0/1 <b>16/26</b> 8/12	U T	1
lcCrary lander		0	0	U	U	1/1	U/I	U	1

Rushing C. Williams Thomas Mitchell Owens Matthews Fouts Bauer Harris Fuller West Joiner Chargers Opponents Receiving	No. 200 91 63 40 30 26 22 6 1 1 481 475 No. 72	Yds. 752 353 211 151 112 49 28 26 0 -2 -12 1668 1907 Yds.	Avg. 3.8 3.1 3.3 3.8 3.7 1.9 1.3 4.3 0.0 -2.0 3.5 4.0 Avg. 140	Long 55t 21 15 23 22 26 6 18 0 -2 -12 55t 33 Long	TD 12 1 0 1 1 2 8 0 0 0 0 25 19 TD 4
Joiner Jefferson C. Williams Klein Thomas Winslow Mitchell Owens Floyd Matthews McCrary Burton Chargers Opponents	72 61 51 37 32 25 19 15 10 7 7 5 4 338 261	1008 1090 352 424 388 255 159 176 152 40 32 <b>4138</b> 2881	14.0 17.9 6.9 11.5 12.1 10.2 8.4 11.7 15.2 5.7 6.4 15.5 <b>12.2</b>	65t 14 54t 32 30 24 32t 40 13 19 23 <b>65t</b> 84t	10 0 5 0 2 1 1 1 0 0 0 <b>24</b>
Interceptions Lowe Preston Edwards M. Williams Fuller P. Shaw Horn Goode Chargers Opponents Punting No.	5 5 4 4 4 3 2 1 <b>28</b> 25 <b>Yds.</b>	Yds. 150 121 99 55 39 54 44 0 <b>562</b> 279	Avg. 30.0 24.2 24.8 13.8 9.8 18.0 22.0 0.0 20.1 11.2		2 0 0 0 0 0 0 0 2 1
West 75 Chargers 75 Opponents 83 Punt Returns Fuller M. Williams P. Shaw Goode Chargers	2736 2736 3380 Ret. 46 3 2 1	36.5 36.5 40.7 FC 7 0 2 0 9	448 19 21 0 <b>488</b>	23 12 Avg. Lg. 9.7 27 6.3 10 10.5 11 0.0 0 9.4 27	0 0 0 0 0 0 0 0 0 0 0 0 0 0 0 0 0 0 0 0
Opponents Kickoff Returns Owens Fuller Bauer Matthews Mitchell Perretta Thrift C. Williams D. Woods Chargers Opponents	34  Ret. 35 6 4 1 1 1 0 50 72	Yds. 791 115 92 4 15 9 11 19 10 1066	204  Avg. 22.6 19.2 23.0 4.0 15.0 9.0 11.0 19.0 - 21.3 21.3	6.0 32  Long 40 41 31 4 15 9 11 19 10 41 104t	TD 0 0 0 0 0 0 0 0 0 0 0 0 1
Field Goals Wood TM Gerela Benirschke Olander Chargers Opponents Wood (1)(1)(1)(1)(32G, 53N) Gerela(1)(1)(1)(1)(48N) Diametric (1)(1)(1)(48N)	0/0 4 0/0 1 0/0 2 0/0 0	0-29 4/4 1/2 2/2 5/0 7/8 1/1 (50N, 28 5) 4N, 20N)()()()()()()()	30-39 6/6 0/2 1/1 0/0 7/9 6/6 G) (31G, 26 38N, 40N) (	1/1 0 0/3 0 1/1 0 0/1 0	6 <b>0+</b> /3 /0 /0 /0 //3 //0 G, 34G,

Passing	Att.	Comp.	Yds.	Comp.%	Yds./Att.	TD	TD%	Int.	Int.%	Long	Sack/Lost	Rating
Fouts	530	332	4082	.626	7.70	24	.045	24	.045	65t	28/195	82.6
Harris	9	5	38	.556	4.22	0	.000	1	.111	10	2/15	26.4
Fuller	1	0	0	.000	0.00	0	.000	0	.000	0	0/0	39.6
Thomas	1	1	18	100.0	18.00	0	.000	0	.000	18	0/0	118.8
Bauer	0	0	0	_	_	0	_	0	_	_	1/13	_
Chargers	541	338	4138	.625	7.65	24	.044	25	.046	65t	31/223	81.6
Opponents	472	261	2881	.553	6.10	11	.023	28	.059	84t	42/332	56.6



## 1978 FINAL STATISTICS

9-7 Overall  Fourth AFC West Home   5-3 ; Away   4-4	Tommy Prothro (1-3); Don Coryell (8-4)  Opponent  © Seattle Oaldand † © Denver Green Bay © New England Denver † Miami © Detroit © Oaldand Cincinnati Kansas City © Minnesota © Kansas City Chicago † Seattle © Houston	Att. 55,778 51,653 74,983 42,755 60,781 50,077 50,637 54,031 52,612 43,639 41,395 38,859 26,248 48,492 49,975 49,554	Rushing Mitchell D. Woods Bauer Matthews C. Williams Fouts McCrary TM Anderson Barnes TM Harris Jefferson Rodgers West Olander Chargers Opponents Receiving Mitchell	No. 214 151 85 71 27 20 2 3 3 10 1 1 1 590 No. 57	Yds. 820 514 304 286 643 18 11 8 7 7 5 0 -3 2096 2208 Yds. 500	Avg. 3.8 3.4 4.0 2.8 2.2 9.0 3.7 2.7 7.0 5.0 0.0 -3.6 4.3 Avg. 8.8	Long TD 25 3 3 27 3 8 28 0 12 0 22 2 2 16 0 6 4 0 9 0 7 7 0 0 0 0 37t 16 58 12 Long TD 55t 12 46t 1 2 5 12 12 16 12 16 16 16 16 16 16 16 16 16 16 16 16 16
Team Statistics TOTAL FIRST DOWNS Rushing Passing Passing Penalty Third Down: Made/Att. Third Down Pct. Third Down Pct. TOTAL NET YARDS Avg. Per Game Total Plays Avg. Per Play NET YARDS RUSHING Avg. Per Game Total Rushes NET YARDS PASSING	Chargers 315 116 171 28 96/233 .412 0/0 .000 5471 341.9 1099 5.0 2096 131.0 590 3375	Opponents 273 114 141 18 81/218 .372 0/0 .000 4559 284.9 1005 45 2208 138.0 510 2351	Jefferson Klein D. Woods Joiner Matthews Bauer Owens Curran Burton Rodgers McDonald Barnes TM McCrary TM C. Williams Anderson Chargers Opponents	56 34 33 11 10 9 9 5 5 3 2 1 1 1 271 237	1001 413 295 607 78 188 92 127 47 84 13 29 17 -3 <b>3566</b> 2825	17.9 12.4 8.7 18.4 7.1 7.8 20.9 10.2 25.4 9.4 28.0 6.5 29.0 17.0 -3.0 13.2	24 2 29 0 10 46 1 13 0 14t 1 41 0 20 2 55t 2 37t 1 7 0 29t 1 17 0 -3 0 55t 26 64t 23
Avg. Per Game Sacked/Yards Lost Gross Yards Attempts/Completions Completion Pct. Had Intercepted PUNTS/AVERAGE NET PUNTING AVG. PENALTIES/YARDS FUMBLES/BALL LOST TOUCHDOWNS Rushing Passing Returns TIME OF POSSESSION Score by Quarters Chargers 64	210.9 32/191 3566 477/271 568 30 75/36.3 29.4 98/748 37/20 44 16 26 2 31:38  Q2 Q3 Q4 111 87 87	146.9 54/4.74 2825 441/237 22 99/38.5 31.5 99/862 32/16 40 12 23 5 28.22  OT PTS. 6 355	Interceptions Fuller Edwards M. Williams Stringert P. Shaw Johnson Lowe Dove King Middleton Goode Hom Kelcher Chargers Opponents Punting No.	No. 4 3 2 2 1 1 1 1 2 2 30  Yds.	Yds. 44 43 23 4 0 52 16 4 3 2 0 0 191 470  Avg.	Avg. 11.0 114.3 7.7 2.0 0.0 52.0 16.0 4.0 3.0 2.0 0.0 0.0 0.0 8.7 15.7	Long 23 1 1 24 0 23 0 0 0 0 0 0 0 0 0 0 0 0 0 0 0 0 0
Scoring	112 47 92  RT PAT FG 0 37/43 18/22 0 0/0 0/0 0 0/0 0/0 0 0/0 0/0 0 0/0 0/0	\$\begin{array}{cccccccccccccccccccccccccccccccccccc	West 73 Chargers 75 Opponents 99 Punt Returns Fuller Rodgers P. Shaw Goode Owens M. Williams Chargers Opponents	2720 2720 3808 <b>Ret.</b> 39 11 4 1 1 57	37.3 36.3 38.5 FC 10 5 3 0 0 1 19 9	29.4 8 29.4 8 31.5 5  Yds. Avg 436 11. 88 8. 46 11. 0 0. 20 20. 0 0. 590 10.	22 59 2 22 59 2 15 69 2 1.5 69 0 2 34 0 0 15 0 5 16 0 0 0 0 0 0 0 0 0 0 4 34 0
Benirschke 2/2 9	1 0/0 0/0 0 0/0 0/0 0 0/0 0/0 0 0/0 0/0 2 37/43 18/22 5 36/39 11/22 0, Opponents 0-0 0-29 30-39 40-45 1/10 4/6 3/4 1/5 5/5 3/11 11G, 38N) (28G, 20G, 24G) (1)() (32G, 44G) (37G, 26G, 2	0 6 0 6 0 6 0 355 0 309 9 50+ 0/0 0/0 0/1 (1)(31N)(27G,	Kickoff Returns Owens Owens Rodgers Anderson C. Williams Fuller Horn D. Woods Klein Macek Middleton Preston Slater Chargers Opponents	Ret. 20 11 66 5 2 1 1 1 58 69	Yds. 524 287 83 143 109 27 37 13 6 5 15 15 1252	Avg. 26.2 26.1 13.8 23.8 21.8 13.5 18.5 13.0 6.0 5.0 15.0 3.0 0.0	TD
Passing         Att. Fourts         Common Passing           Fouts         381         22           Harris         88         4           Olander         8         4           Chargers         477         27           Opponents         441         23	.58 2 518 .47 5 49 .62 <b>1 3566 .56</b>	7.87 77 5.89 25 6.13 68 7.48	TD TD% Int 24 .063 20 2 .023 9 0 .000 1 26 .055 30 23 .052 22	. Int.% 0 .052 0 .102 1 .125 0 .063	Long 55 34 22 <b>55</b> 22	Sack/Los t 22/130 t 8/43 2/18	st Rating 0 83.0 34.4 40.1 1 72.5



(7-7 Ove Home (3				est - 1	「ommy	Prothro				
Date 09/18 09/25 10/02 10/09 10/16 10/23 10/30 11/06 11/13 11/27 12/04 12/11 12/18	<b>W/L</b>	2: 24 20 16 14 (12 30 31	5re 0-24 3-7 4-3 4-0 0-24 5-21 4-13 0-20 4-17 2-7 0-28 7-14 9-10		@ C @ K Cinc @ N New Kan: @ D Den Oak @ S Clev @ D		าร	\$\frac{\text{Att.}}{51,022}\$ 56,146 40,352 53,942 50,327 33,010 40,670 72,559 45,211 50,887 58,994 37,312 74,905 50,727		
Thi FoL FOL TOTAL N Avc Tot Avc NET YAR Avc Tot NET YAR Avc Gor Cot	n: Ma n Pct. vn: M vn Pc OS ame es es Somp n Pct. oS VG. OS LOS	de/At lade// it. ost ost letion	Att.		77/1: 77/1: 3: 0. 0. 400 286 88 4 17/ 125 44 22- 16c 24/1: 24- 369/2: 73/37 31 97/88 29/:	353 331 311 211 311 311 311 311 311 311 31	Opponents  228 102 105 105 105 21 75/193 389 0/0 .000 36552 260.9 260.9 41 1927 137.6 508 1725 123.2 44/363 2088 330/172 521 76/40.6 32.4 87/831 28/10 26 11 14			
Score by Chargers	5	;		<b>Q1</b> <b>70</b> 37	<b>Q2</b> <b>65</b> 34	<b>Q3</b> <b>29</b> 52	<b>Q4</b> <b>58</b> 82	OT 0 0	<b>PTS. 222</b> 205	
Scoring Benirschil Joiner Young Dean Dorsey Fuller Harris C. Willian D. Wood Bauer Jones Klein Chargers Opponer	ns s	TD 0 6 4 2 2 2 2 2 1 1 1 2 5 2 6 ms: C	RU 0 0 4 0 0 1 2 2 1 0 0 0 0 1 0 1 1 harge	PA 0 6 0 0 0 0 0 1 1 0 1 1 1 1 1 1 1 4 ers 0-0	RT 0 0 0 0 2 0 1 0 0 0 1 0 4 1 1 0, Oppos	PAT 21/24 0/0 0/0 0/0 0/0 0/0 0/0 0/0 0/0 0/0 0/	FG 17/23 0/0 0/0 0/0 0/0 0/0 0/0 0/0 0/0 0/0 0/	<b>S</b>	PTS. 72 36 24 12 12 12 12 12 205	
					24.0					

Sacks: Chargers 44.0, Opponents 24.0

Rushing		No.	<b>Yds.</b> 543	Av	g.	Long 15	<b>TD</b>
Young D. Woods J. Washington C. Williams Matthews Barnes Rodgers Olander		157 118 62 50 43 24 3 7	405 217 215 193 70 44 30	3 4 4 2 14	.5 .4 .5 .3 .5 .9 .7	29t 19 46 22 7 33 17	
Fouts Harris Fuller Bauer Owens Curran Munson		6 10 1 4 1 1	13 13 7 4 3 2 2	1 7 1 3 2	.3 .2 .3 .0 .0 .0	11 12 7t 3 3 2 2	0
<b>Chargers</b> Opponents		<b>488</b> 508	<b>1761</b> 1927		. <b>6</b> .8	<b>46</b> 35	<b>10</b> 11
Receiving Young Joiner J. Washington Klein D. Woods McDonald Rodgers Dorsey Curran Matthews C. Williams Bauer Barnes West		No. 48 35 31 20 18 13 12 10 10 10 3 3 1	Yds. 423 542 244 244 218 174 187 198 123 41 20 15 10 3	15 7 12 12 13 15 19 12 13 6 15	.8 .5 .9 .2 .1 .4 .6 .8 .3 .7 .7	28 32t 29 41 78 22 43 67t 20 23 9 15t	0 1 1 0 0 0 2 0 0 0 0
Chargers Opponents		<b>206</b> 172	<b>2442</b> 2088	<b>11</b>	.9	<b>78</b> 74t	11
Interceptions Fuller Stringert Duren M. Williams Dove Lowe Dean Jones Horn Chargers Opponents		No. 5 4 4 3 1 1 1 21 20	Yds. 61 64 45 36 32 28 22 17 12 317	Av 12 16 11 12 32 28 22 17 12 <b>15</b>	.2 .0 .3 .0 .0 .0 .0	29 25 36 32 28 22t 17t 12 <b>37</b>	TD 0 0 0 0 0 0 1 1 0 2 0 0
Punting West Chargers Opponents	<b>No.</b> 72 <b>73</b> 76	Yds. 2707 <b>2707</b> 3084	<b>Avg.</b> 37.6 <b>37.1</b> 40.6	Net 31.1 <b>31.1</b> 32.4	<b>TB</b> 3 <b>3</b> 5	10 10 10	<b>Lg. B</b> 59 1 <b>59 1</b> 65 0
Punt Returns Fuller Rodgers Dove C. Williams M. Williams P. Shaw Chargers Opponents		Ret. 28 15 1 1 0 46 40	FC 2 0 0 0 0 1 3 6	Yds. 360 158 3 0 0 0 521 378	11	1.5 1.0 1.0 1.0 1.0	g. TD 388t 1 52 0 3 0 0 0 0 0 - 0 38t 1 37 0
Kickoff Return C. Williams Owens Rodgers Joiner Middleton D. Woods Chargers Opponents	ns	Ret. 24 8 4 1 1 39 47	Yds. 481 132 66 8 20 27 734 952	20 16 16 8 20	rg. 0.0 5.5 5.5 8.0 0.0 7.0	Long 32 19 33 8 20 27 33 40	TD 0 0 0 0 0 0 0 0 0 0 0 0 0 0 0 0 0 0 0
Field Goals Benirschke Chargers Opponents Benirschke () (3 51N) (22G, 460		0/0 !	<b>0-29</b> 5/5	<b>30-39</b> 6/9	4	<b>0-49</b> 5/8 5/8 L/4 ) (46B) (4 32G, 270	50+ 0/1 0/1 0/1 7N) (31B, G) (38G)

Passing	Att.	Comp.	Yds.	Comp.%	Yds./Att.	TD	TD%	Int.	Int.%	Long	Sack/Lost	Rating
Harris	211	109	1240	.517	5.88	5	.024	11	.052	78	12/106	55.8
Fouts	109	69	869	.633	7.97	4	.037	6	.055	67t	10/77	77.4
Munson	31	20	225	.645	7.26	1	.032	1	.032	28	1/11	83.4
Olander	16	7	76	.438	4.75	0	.000	2	.125	15	1/4	18.8
J. Washington	1	1	32	100.0	32.00	1	100.0	0	.000	32t	0/0	158.3
D. Woods	1	0	0	.000	0.00	0	.000	0	.000	0	0/0	39.6
Chargers	369	206	2442	.558	6.62	11	.030	20	.054	78	24/198	63.5
Opponents	330	172	2088	.521	6.33	14	.042	21	.064	74t	44/363	59.5



## 1976 FINAL STATISTICS

(6-8 Ove Home (3				est -	Готту	Prothro			
Date 09/12 09/19 09/26 10/03 10/10 10/17 10/24 10/31 11/07 11/14 11/21 11/28 12/05 12/12	<b>W/L</b> W W L L W L U W L L U U L U U L U U L U U L	3( 2) 4) ( 1) 3( 1) ( 2) ( 3)	0-16 3-0 3-24 0-26 7-27 7-21 0-23 1-37 0-17 4-13 0-23 3-7 0 0-24	Т	@ Ka @ Ta St. L @ Di Oakl Hou @ Cl @ Pi Balti Den @ Bi Kans San	enver land † ston eveland ttsburgh more ver uffalo sas City Francisco			Att. 53,133 39,558 40,212 63,369 50,523 31,565 60,018 42,827 32,017 36,539 29,272 33,539 50,102
TOTAL F Ru: Par Per Per Thin Thin Four Four Four Total N Ave NET YAR Ave Toi NET YAR Ave Gr Gr Attl Co PUNTS/N NET PUN PENALTI FUMBLE TOUCHE Ru	March   Marc							38	00ents 259 113 132 144 14676 1
Score by Chargers Opponer	s			<b>Q1</b> <b>43</b> 67	<b>Q2</b> <b>84</b> 71	<b>Q3</b> <b>40</b> 43	<b>Q4</b> <b>75</b> 104	<b>OT 6</b> 0	<b>PTS. 248</b> 285
Scoring Joiner Young Fritsch Werschir Matthew McDona D. Wood Scarber Curran Garrison Hayes Owens Fuller Charger Opponer	is ld s	7 5 0 0 4 4 4 2 1 1 1 0 32 34	RU 0 4 0 0 3 0 3 1 0 0 0 0 0 0 13 10	PA 7 1 0 0 0 4 1 1 1 1 0 0 1 7 21	RT 0 0 0 0 0 1 0 0 0 0 1 0 0 0 2 3	PAT 0/0 0/0 0/0 11/14 14/16 0/0 0/0 0/0 0/0 0/0 0/0 0/0 0/0 0/0 0/	FG 0/0 0/0 6/12 4/8 0/0 0/0 0/0 0/0 0/0 0/0 0/0 0/0 0/0 10/20 17/34	S ( ) ( ) ( ) ( ) ( ) ( ) ( ) ( ) ( ) (	PTS. 42 30 29 26 24 24 12 6 6 6 1 248 285

2 Dt Commondone	Chausaus O O	Onnonente O O
2-Pt. Conversions:	Chargers U-U.	Upponents u-u

Sacks: Chargers 23.0, Opponents 46.0

Rushing Young D. Woods Morris Scarber Matthews Fouts Longley Curran Hoopes TM Jeffrey West Dorsey Chargers Opponents	No. 162 126 50 61 46 18 4 1 2 1 1 1 1 1 1 1 1 1 1 1 1 1 1 1 1 1	Yds. 802 450 256 236 199 65 22 10 0 -12 2040 2048	Avg. 5.0 3.6 5.1 3.9 4.3 3.6 5.5 12.0 0.0 0.0 -12.0 4.3 4.0	Long 46t 24 30 14 42t 13 9 12 10 0 0 -12 46t 46	TD 4 3 2 1 3 0 0 0 0 0 0 13 10
Receiving Joiner Young D. Woods Curran Scarber Matthews McDonald Dorsey Morris Owens Garrison Bradley Chargers Opponents	No. 50 47 34 33 14 12 11 8 8 3 2 1 223 219	Yds. 1056 441 224 349 96 81 161 108 52 54 58 7 <b>2687</b> 2822	Avg. 21.1 9.4 6.6 10.6 6.9 6.8 14.6 13.5 6.5 18.0 29.0 7.0 12.9	Rate 33 34 29 13 15 44t 19 20 28t 36 7 81t 74t	77 1 1 1 0 4 0 0 0 1 1 0 0 17 21
Interceptions Goode Williams Graham Hayes Stringert Jones Lowe Horn Fuller Chargers Opponents	No. 6 4 3 2 1 1 1 20 18	Yds. 82 76 55 37 24 11 8 6 0 299 185	Avg. 13.7 19.0 18.3 18.5 24.0 11.0 8.0 6.0 0.0 <b>15.0</b> 10.3	Long 27 35 25 37t 24 11 8 6 0 <b>37t</b> 46t	TD 0 0 0 0 1 0 0 0 0 0 0 0 0 0 1 1 1
Punting No Hoopes TM 4 West 3 Chargers 8 Opponents 6	2 1628 8 1548 <b>2 3176</b>	<b>Avg.</b> 38.8 40.7 <b>38.7</b> 41.2	Net TB 25.2 7 32.2 5 <b>28.5 12</b> 31.4 8	8 9 <b>17</b>	.g. B 57 2 57 0 <b>57 2</b> 62 0
Punt Returns Fuller Bell Williams Chargers Opponents	<b>Ret.</b> 33 7 5 <b>45</b> 45	FC 0 0 1 <b>1</b> 3	436 1 31 23 <b>490</b> 1	vg. Lg. 3.2 43 4.4 10 4.6 15 0.9 43 3.4 92	TD 0 0 0 0 0
Kickoff Returns Owens Fuller Perretta Bell Horn Matthews Middleton Preston Chargers Opponents	Ret. 25 20 2 1 1 1 1 1 52 49	Yds. 551 420 24 18 7 19 21 16 1076	Avg. 22.0 21.0 12.0 18.0 7.0 19.0 21.0 16.0 20.7 21.9	Long 40 47 20 18 7 19 21 16 47 43	TD 0 0 0 0 0 0 0 0 0 0 0 0 0 0 0 0 0 0 0
Field Goals Fritsch Wersching Chargers Opponents Fritsch (32B, 37G) (1)(1)(1)(1)(1)(1)(1)(1)(1)(1)(1)(1)(1)(	0/0 0/0 <b>0/0</b> 0/0 0/0 48G, 48G, 47		2/4 2/3 <b>4/7</b> 6/12 N, 22G) (390	3/6 0, 1/3 0, <b>4/9 0,</b> 5/14 0, 5, 46N) (38N	/1 ) (45G)

Passing	Att.	Comp.	Yds.	Comp.%	Yds./Att.	TD	TD%	Int.	Int.%	Long	Sack/Lost	Rating
Fouts	359	208	2535	.579	7.06	14	.039	15	.042	8Īt	39/220	75.4
Longley	24	12	130	.500	5.42	2	.083	2	.125	28t	7/51	54.5
Jeffrey	2	2	11	100.0	5.50	0	.000	0	.000	7	0/0	89.6
D. Woods	2	1	11	.500	5.50	1	.500	0	.000	11t	0/0	106.3
Joiner	1	0	0	.000	0.00	0	.000	0	.000	0	0/0	39.6
Chargers	388	223	2687	.4575	6.93	17	.044	18	.046	81t	46/271	74.1
Opponents	386	219	2822	.567	7.31	21	.054	20	.052	74t	23/194	76.4



	verall) Fo 1-6); Awa		West - Tommy Prothro
Date	W/L	Score	Opponent

Date 09/21 09/28 10/05 10/12 10/19 10/26 11/01 11/09 11/16 11/23 11/30 12/07 12/15 12/21	<b>W/L</b> L L L L L W W L	Score 0-37 17-33 0-6 10-13 OT 10-12 0-25 24-35 19-33 17-27 13-28 10-13 OT 28-20 24-16 17-47	Opponent Pittsburgh @ Houston Oakland Los Angeles Kansas City @ Oakland @ New York Giants New England Denver @ Minnesota @ Denver @ Kansas City New York Jets @ Cincinnati	35,853 33,765 31,095 37,382 26,469 42,796 52,032 24,349 26,048 43,737 44,982 46,888 49,706 46,674
Team St	atistics		Chargers	Opponents

TOTAL FIRST DOWNS	198	312
Rushing	98	154
Passing	89	139
Penalty	ĩĩ	19
Third Down: Made/Att.	54/188	110/217
Third Down Pct.	.287	.507
Fourth Down: Made/Att.	0/1	0/1
Fourth Down Pct.	.000	.000
TOTAL NET YARDS	3411	4952
Avg. Per Game	243.6	353.7
Total Plays	821	1022
Avg. Per Play	4.2	4.8
NET YARDS RUSHING	1801	2442
Avg. Per Game	128.6	174.4
Total Rushes	434	606
NET YARDS PASSING	1610	2510
Avg. Per Game	115.0	179.3
Sacked/Yards Lost	50/388	26/209
Gross Yards	1998	2719
Attempts/Completions	337/165	390/237
Completion Pct.	.490	.608
Had Intercepted	17	20
PUNTS/AVERAGE	79/36.8	56/39.8
NET PUNTING AVG.	31.1	30.4
PENALTIES/YARDS	84/705	81/686
FUMBLES/BALL LOST	32/12	34/14
TOUCHDOWNS	22	40
Rushina	14	21
Passing	7	16
Returns	i	-3
TIME OF POSSESSION	34:24	25:36

Score by Quarte Chargers Opponents	rs		<b>Q1</b> <b>37</b> 90	<b>Q2</b> <b>54</b> 102	<b>Q3</b> <b>55</b> 69	<b>Q4</b> <b>43</b> 78	<b>OT</b> <b>0</b> 6	<b>PTS. 189</b> 345
Scoring Wersching Young Matthews McDonald Fouts Garrison Scarber D. Woods T. Baker Fuller Curran Chargers Opponents	<b>TD</b> 0 6 3 3 2 2 2 1 1 0 <b>22</b> 40	RU 0 5 3 0 2 0 1 2 1 0 0 0 <b>14</b> 21	PA 0 1 0 3 0 2 1 0 0 0 0 7 16	RT 0 0 0 0 0 0 0 0 0 0 0 0 0 0 1 0 0 1 3 3	PAT 20/21 0/0 0/0 0/0 0/0 0/0 0/0 0/0 0/0 0/0 0/	FG 12/24 0/0 0/0 0/0 0/0 0/0 0/0 0/0 0/0 0/0 12/24 22/34	<b>S</b> 0 0 0 0 0 0 0 0 0 0 0 0 0 0 2	PTS. 56 36 18 18 12 12 12 12 11 189 345

2-Pt. Conv

Sacks: Cha

<b>Rushing</b> Young		<b>No.</b> 138	<b>Yds.</b> 577	<b>Avg.</b> 4.2	Long 48	j TD
D. Woods Matthews Fouts T. Baker Bonner Douglass TM		87 71 23 42 28 10	317 254 170 131 120 42	3.6 3.6 7.4 3.1 4.3 4.2	17 24 32 18 12	7 2 + 3 2 2 3 1 2 0
Scarber Freitas Garrison Curran Carter TM		15 11 3 3 2	68 56 30 21 11	4.5 5.1 10.0 7.0 5.5	18 17 20 12	3 1 7 0 0 0 0 0
Atkins <b>Chargers</b> Opponents		1 <b>434</b> 606	1 <b>801</b> 2442	4.0 <b>4.1</b> 4.0	48	3t 14
<b>Receiving</b> Curran Garrison		<b>No.</b> 45 27	<b>Yds.</b> 619 438	<b>Avg.</b> 13.8 16.2	<b>Long</b> 39 40	0 2
Young McDonald D. Woods Scarber		21 19 13 12	166 298 101 68	7.9 15.7 7.8 5.7	57 22 12	7 3 2 0 2 1
Matthews Sweet T. Baker Briscoe TM Bonner		9 8 6 2 2	59 147 27 25 8	6.6 18.4 4.5 12.5 4.0	52 7 14	2 0 7 0 + 0
Bradley  Chargers  Opponents		1 <b>165</b> 237	42 <b>1998</b> 2719	42.0 <b>12.1</b> 11.5	42 <b>57</b>	7
Interceptions Fletcher M. Williams Colbert Graham Goode Mahalic Fuller		No. 6 4 2 2 1 1	Yds. 100 67 10 5 37 3	Avg. 16.7 16.8 5.0 2.5 37.0 3.0	10 4 37 3	0 0 0 0 0 0 0 0 7 0 0 0 0 0
Beauchamp TM Rice S. Williams <b>Chargers</b> Opponents		1 1 <b>20</b> 17	0 0 0 <b>223</b> 371	0.0 0.0 0.0 <b>11.2</b> 21.8	() () <b>45</b>	0 0
Punting Partee Chargers Opponents	No. 79 <b>79</b> 56	Yds. 2910 <b>2910</b> 2227	Avg. 36.8 36.8 39.8	Net 31.1 31.1 30.4	TB I-20 4 0 4 0 4 0	<b>Lg. B</b> 56 1 <b>56 1</b> 64 0
Punt Returns Fuller Colbert Chargers Opponents		<b>Ret.</b> 36 2 <b>38</b> 48	FC 0 0 <b>0</b> 9	Yds. 410 32 442 373	Avg. 11.4 16.0 <b>11.6</b> 7.8	<b>Lg. TD</b> 52 1 23 0 <b>52 1</b> 32 0
Kickoff Return Fuller Young Smith Andrews Colbert Curran Markovich Chargers	S	Ret. 31 15 8 6 5 3 1	Yds. 725 323 222 93 91 28 0	27.8 15.9 18.2 9.3 0.0	34 34 34 35 27 22 26 31 31	0 + 0 1 0 7 0 5 0
Opponents	,	40	1101 20-29	27.5	64 40-49	FO+

ILS	40	21	Tρ	3	35/39	22/34	 345	Field Goals	1-19	20-29	30-39	40-49	50+	
								Wersching	0/0	4/4	5/9	3/9	0/2	
nversi	ions: C	harge	ers 0-0	, Орр	onents 0-0	)		Chargers	0/0	4/4	5/9	3/9	0/2	
		-						Opponents	2/2	12/14	6/6	2/11	0/1	
harge	rs 26.0	), Opp	onent	s 50.0				Wersching () (53N	v, 29Ġ) ()(	38N, 42N, 3	36G) (36N,	49N, 36G) I	(34N) (260	i)
-								(41G, 49N, 30G, 2	25G, 37G) (	22G) (47N)	(34G) (30N)	(46N, 49N,	45G) (52N	V,
								43G)						

Att.	Comp.	Yas.	Comp.%	Yds./Att.	טו	10%	Int.	Int.%	Long	Sack/Lost	Rating
195	106	1396	.544	7.16	2	.020	10	.051	57	25/197	59.3
110	49	525	.445	4.77	5	.045	5	.045	42	20/138	55.3
27	7	53	.259	1.96	0	.000	1		22	4/43	24.2
5	3	24	.600	4.80	0		1		11	1/10	32.5
337	165	1998	.490	5.93	7	.021	17	.050	57	50/388	53.5
390	237	2719	.608	6.97	16	.041	20	.051	60t	26/209	74.1
	195 110 27 5	195 106 110 49 27 7 5 3 <b>337 165</b>	195 106 1396 110 49 525 27 7 53 5 3 24 337 165 1998	195     106     1396     .544       110     49     525     .445       27     7     53     .259       5     3     24     .600       337     165     1998     .490	195     106     1396     544     7.16       110     49     525     .445     4.77       27     7     53     .259     1.96       5     3     24     .600     4.80       337     165     1998     4.90     5.93	195     106     1396     .544     7.16     2       110     49     525     .445     4.77     5       27     7     53     .259     1.96     0       5     3     24     .600     4.80     0       337     165     1998     .490     5.93     7	195     106     1396     544     7.16     2     0.20       110     49     525     .445     4.77     5     0.45       27     7     53     259     1.96     0     .000       5     3     24     .600     4.80     0     .000       337     165     1998     .490     5.93     7     .021	195     106     1396     544     7.16     2     0.20     10       110     49     525     .445     4.77     5     .045     5       27     7     53     .259     1.96     0     .000     1       5     3     24     600     4.80     0     .000     1       337     165     1998     .490     5.93     7     .021     17	195         106         1396         544         7.16         2         0.20         10         051           110         49         525         .445         4.77         5         .045         5         .045           27         7         53         .259         1.96         0         .000         1         .037           5         3         24         600         4.80         0         .000         1         .200           337         165         1998         .490         5.93         7         .021         17         .050	195         106         1396         544         7.16         2         0.20         10         05.1         57           110         49         525         .445         4.77         5         .045         5         .045         42           27         7         53         .259         1.96         0         .000         1         .037         22           5         3         24         .600         4.80         0         .000         1         .200         11           337         165         1998         .490         5.93         7         .021         17         .050         57	195     106     1396     544     7.16     2     0.20     10     0.51     57     25/197       110     49     525     445     4.77     5     0.45     5     0.45     42     20/138       27     7     53     259     1.96     0     0.00     1     0.37     22     4/43       5     3     24     600     4.80     0     0.00     1     2.00     11     1/10       337     165     1998     490     5.93     7     0.21     17     0.50     57     50/388

## YEAR-BY-YEAR STATISTICS, 1960–2007 🔑



## 1974 FINAL STATISTICS

(5-9 Ove Home (3				Nest ·	Tomn	ny Prothro	0		
Date 09/15 09/22 09/29 10/06 10/13 10/20 11/10 11/17 11/24 12/01 12/08 12/15	<b>W/L</b>	14 20 2 10 14 30 14 10 (14 28	ore 4-21 0-17 1-28 7-13 0-14 7-27 4-24 6-35 4-7 0-17 0-34 4-27 8-21 7-0		@ H @ C Mia Phili Oak @ D Kan Clev @ K @ O @ G	adelphia dand denver sas City deland dansas City dakland dreen Bay dew York Je tago	ets		Att. 25,317 51,178 44,706 36,124 40,539 50,928 34,371 35,683 48,551 50,178 56,267 44,888 33,662 36,571
Pas Per Per Thi Thi Foo. Foo Ave Total N Ave Tot Ave Tot Ave Tot Ave Tot Ave Ave Tot Ave Ave Ave Tot Ave	IRST DC shing alty rd Down rth Dow rth Dow pt Dos Pass 1, Per Pi, 1, Per Pi,	n: Ma n Pct. wn: M wn Pc DS ame ay HING ame es S Comp n Pct. s Pct. S Comp n Pct. LOS	de/At dade// dade// id date:	Att.		71/17 .41 .00 .00 .441 .3155 .88 .5 .211 .150 .23( .247 .47 .47 .47 .47 .47 .47 .47	.5.3.7.5.2.3.000.5.4.00.0.1.8.884.6.5.9.5.3.2.0.9.99.1.8.5.2.1	1 3 3 6 6	272 128 277 128 127 127 131/149 409 0/3 409 0/3 4830 5,4 2160 154-3 508 2670 190.7 8/145 2815 6/40.6 56/40.6 190.7
Score by Chargers Opponer	5	5		<b>Q1</b> <b>21</b> 68	<b>Q2</b> <b>61</b> 76	<b>Q3</b> <b>54</b> 62	<b>Q4</b> <b>76</b> 79	<b>OT</b> <b>O</b>	<b>PTS. 212</b> 285
Scoring D. Wood Garrison Partee Bonner Matthew Werschir Davis Fouts Gay Stewart Chargers Opponer	rs ng	TD 10 5 0 6 4 0 2 1 1 28 37	<b>RU</b> 7 0 0 3 4 0 0 1 0 0 <b>15</b> 21	PA 3 5 0 1 0 0 2 0 0 1 1 1 1 1 1 1 1 1 1 1 1 1	RT 0 0 0 0 0 0 0 0 1 0 1 3	PAT 0/0 0/0 0/0 26/28 0/0 0/0 0/0 0/0 0/0 0/0 0/0 0/0 26/28 36/37	FG 0/0 0/0 1/5 0/0 0/0 5/11 0/0 0/0 0/0 6/16 9/20	S	PTS. 60 30 29 24 24 15 12 6 6 6 212 285

**2-Pt. Conversions**: **Chargers 0-0**, Opponents 0-0

Sacks: Chargers 18.0, Opponents 23.0

Rushing D. Woods Matthews Edwards Bonner Fouts Thomas D. Gordon Freitas Thompson Davis Chargers Opponents		No. 227 95 65 66 19 21 1 6 2 508 508	Yds. 1162 328 261 199 63 56 25 16 8 -7 2111 2160	Avg. 5.1 3.5 4.0 3.0 3.3 2.7 25.0 2.7 1.3 -3.5 4.2 4.3		56t 16 30 12 16 12 25 9 8 2 <b>56t</b> 43	77 44 00 33 11 00 00 00 00 <b>15</b> 21
Receiving Garrison D. Woods Stewart Davis Edwards Matthews Bonner LeVias Beirne Grannell Parris D. Gordon Thomas Chargers Opponents		No. 41 26 19 18 13 12 11 9 7 3 3 2 1 165 222	Yds. 785 349 283 432 102 90 101 105 121 36 15 9 2479 2815	Avg. 19.1 13.4 14.9 24.0 7.8 7.5 9.2 11.7 17.3 17.0 12.0 7.5 9.0 15.0		71t 75t 29 70t 16 23 22 18 26 22 17 17 9 <b>75t</b> 84t	TD 5 3 1 2 0 0 0 0 0 0 0 0 0 0 0 0 12 13
Interceptions Fletcher Howard Rice Beauchamp Williams Anthony Hoey Gersbach Chargers Opponents		No. 4 3 3 1 1 1 1 1 2 22	Yds. 74 52 444 35 25 23 20 0 273 311	Avg. 18.5 17.3 14.7 35.0 25.0 23.0 20.0 0.0 <b>18.2</b> 14.1		31 23 15 35 25 23 20 0 <b>35</b> 38t	TD 0 0 0 0 0 0 0 0 0 0 0 1
Punting Partee Chargers Opponents	No. 76 <b>76</b> 66	Yds. 3042 <b>3042</b> 2679	Avg. 40.0 <b>40.0</b> 40.6	Net 32.9 <b>32.9</b> 35.0	7	0 (	.g. B 65 0 <b>65 0</b>
Punt Returns Colbert D. Gordon LeVias Davis Hoey Beirne Chargers Opponents		<b>Ret.</b> 15 8 5 4 4 1 <b>37</b> 48	FC 1 3 0 0 0 0 0 4 2	Yds. 128 39 41 34 38 7 287 401	8.5 4.9 8.2 8.5 9.5 7.0 7.8 8.4	<b>Lg.</b> 28 12 22 16 15 7 <b>28</b> 34	TD 0 0 0 0 0 0 0 0 0 0 0 0 0 0 0 0 0 0 0
Kickoff Return D. Gordon Thompson Colbert LeVias Hoey Parris D. Woods Thomas Dunlap Stewart Chargers Opponents	15	Ret. 14 12 10 6 3 3 2 1 1 555	Yds. 354 242 215 116 73 29 61 322 19 1 1142	Avg 25.3 20.2 21.5 19.3 24.3 9.7 20.3 16.0 19.0 20.8 24.6	3 2 3 3 3 7 7 3 9 9 9	39 35 26 27 27 13 29 18 19 1 39	TD 0 0 0 0 0 0 0 0 0 0 0 0 0 0 0 0 0 0 0

Passing	Att.	Comp.	Yds.	Comp.%	Yds./Att.	TD	TD%	Int.	Int.%	Long	Sack/Lost	Rating
Fouts	237	115	1732	.485	7.31	8	.034	13	.055	75t	12/99	61.4
Freitas	109	49	719	.450	6.60	3	.028	8	.073	72t	11/76	45.6
D. Woods	3	1	28	.333	9.33	1	.333	1	.333	28t	0/0	68.8
Chargers	349	165	2479	.473	7.10	12	.034	22	.063	75t	23/175	56.3
Opponents	367	222	2815	.605	7.67	13	.035	15	.041	84t	18/145	79.2



Jonent         Att.           Vashington         53,589           falo         47,588           cinnati         46,733           fittsburgh         48,795           dand         50,672			
ınta 41,527 leveland 68,244 sas City 50,234 leriver 51,034 V Orleans 34,848 lakland 40,195 lew England 58,150 wer 44,954 ansas City 43,755	53,589 47,588 46,733 48,795 50,672 41,527 68,244 50,234 51,034 34,848 40,195 58,150		
Chargers         Opponents           188         267           88         125           93         124           63/184         84/184           .342         .457           000         1000           3622         4518           258.7         322.7           831         926           4.4         4.9           1814         2264           129.6         161.7           431         559           1808         2254           129.1         161.0           37/321         26/219           21.29         26/39           363/161         341/177           .444         519           21.29         2473           363/161         341/177           .444         519           .35.8         35.3           74/628         68/579           4/121         31/18           22         46           9         23           9         23           4         5           23:34         36:26			
<b>Q3 Q4 OT PTS. 34 64 0 188</b> 93 96 0 386			
PAT FG S PTS.  13/15 11/25 0 46  0/0 0/0 0/0 0 42  0/0 0/0 0/0 0 18  0/0 0/0 0/0 0 12  0/0 0/0 0/0 0 12  0/0 0/0 0/0 0 66  0/0 0/0 0/0 0 6  0/0 0/0 0/0 0 6  0/0 0/0 0/0 0 6  0/0 0/0 0/0 0 6  0/0 0/0 0/0 0 6  0/0 0/0 0/0 0 6  0/0 0/0 0/0 0 6  0/0 0/0 0/0 0 6  0/0 0/0 0/0 0 6  0/0 0/0 0/0 0 1  19/21 12/27 0 188  42/45 22/38 1 386			
	httsburgh         48.795           sland         50.672           inta         48.795           leveland         68.244           41.527         leveland           leveland         68.244           vorieans         34.848           sakdand         40.195           lew England         58.150           wer         44.954           ansas City         43.755           Chargers         Opponents           198         125           88         125           93         124           17         18           63/184         84/184           342         457           0/2         3/3           000         1000           3622         4518           258.7         322.7           831         926           44.1         4.9           1814         2264           129.6         161.7           431         559           1808         2254           129.1         161.0           444         4.9           1808         2254           129.1		

2-Pt. Conversions: Charger	r <b>s 0-0</b> , Opponents 0-0
----------------------------	--------------------------------

Sacks: Chargers 26.0, Opponents 37.0

Passing	Att.	Comp.	Yds.	Comp.%	Yds./Att.
Fouts	194	87	1126	.448	5.80
Clark	90	40	532	.444	5.91
Unitas	76	34	471	.447	6.20
Holliday	2	0	0	.000	0.00
Garrett	1	0	0	.000	0.00
Chargers	363	161	2129	.444	5.87
Opponents	341	177	2473	.519	7.25

Rushing Edwards Garrett Holmes C. Jones Clark Holliday Thomas LeVias Fouts Nouts Othergers Opponents		No. 133 114 78 55 13 6 22 2 7 1 431 559	Yds. 609 467 289 170 86 70 488 33 32 10 1814 2264	Avg 4.6 4.1 3.7 3.1 6.6 11.7 2.2 16.5 4.6 10.0 4.2		ng TD 50 1 58 0 24 7 38 1 66 0 22 0 60 0 60 0 60 0 60 9 647 23
Receiving Levias Edwards Holmes Garrett Garrison Holliday Norman C Jones Thaxton Williams TM Thomas McGee Chargers Opponents		No. 30 25 19 15 14 14 13 7 7 7 3 <b>161</b> 177	Yds. 536 164 151 124 292 182 200 125 119 118 51 67 2129 2473	Avg. 17.9 6.6 7.9 8.3 20.9 13.0 15.4 17.9 17.0 16.9 7.3 22.3 13.2		59t 3 28 0 30 0 30 1 51 2 36 0 24 0 37 0 31 2 30 0 37 1 50 0 978t 18
Interceptions Howard Stratton Bacon Salter Gersbach Rossovich Rice TM Smith Rogers Redman Chargers Opponents		No. 5 3 1 1 1 1 1 1 1 1 1 1 1 1 1 1 1 1 1 1	Yds. 25 46 80 20 9 9 8 4 3 1 205 532	Avg. 5.0 15.3 80.0 20.0 9.0 9.0 4.0 3.0 1.0 12.8		ng TD 25 0 23 0 330t 1 200 0 9 0 9 0 8 0 4 0 3 1 0 80t 1
Punting Partee Chargers Opponents	<b>No.</b> 72 <b>72</b> 60	Yds. 2958 <b>2958</b> 2586	Avg. 41.1 <b>41.1</b> 43.1	Net 35.8 35.8 35.3	FB I-20 6 0 6 0 3 0	62 3 <b>62 3</b>
Punt Returns Smith McGee Chargers Opponents		<b>Ret.</b> 27 6 <b>33</b> 35	FC 5 4 9	Yds. 352 56 <b>408</b> 257	Avg. 13.0 9.3 <b>12.4</b> 7.3	<b>Lg. TD</b> 84t 2 28 0 <b>84t 2</b> 29 0
Kickoff Return Smith McGee C. Jones Douglas East Rogers Wenzel Holliday Chargers Opponents	ns	Ret. 36 20 10 1 1 1 70 35	Yds. 947 423 217 0 8 4 0 -2 1597 862	Avg 26.2 21.2 21.7 0.0 8.0 4.0 0.0 22.8 24.6	3	ng TD 70 0 50 0 40 0 0 0 8 0 4 0 0 0 -2 0 70 0
Field Goals Wersching Partee Chargers Opponents Wersching () (42N, 48B, 110		4/4 1/1 5/5	20-29 5/6 0/1 <b>5/7</b> 4/6 39G, 13G N, 26G, 3	<b>30-39</b> 2/5 0/0 <b>2/5</b> 7/10 6) (45N) (5)	<b>40-49</b> 0/8 0/0 <b>0/8</b> 4/15 50N, 27G 35N, 28	50+ 0/2 0/0 0/2 0/0 0/0 (38B, 52N) G) ()(47B)()

Welsching ( | Hay, 25N) (49N, 390, 130) (45N) (50N, 27G) (38B, 52N) (42N, 48B, 11G, 8G, 16G) ()(35N, 26G, 38G) (46N, 35N, 28G) ()(47B)() (45N, 22G, 26G)
Partee ()()()()()()()()()()()(23N, 14G)()()()

TD	TD%	Int.	Int.%	Long	Sack/Lost	Rating
6	.031	13	.067	69t	14/129	46.0
0	.000	9	.100	54	9/96	24.2
3	.039	7	.092	51	14/96	40.0
0	.000	1	.500	0	0/0	0.0
0	.000	0	.000	0	0/0	39.6
9	.025	30	.083	69t	37/321	37.3
18	.053	16	.047	78t	26/219	73.6



## 1972 FINAL STATISTICS

(4-9-1 Ov Home (2-		ourth AFC West y (2-4-1)	- Harland Svare
Date	W/L	Score	Opponent

Date	VV/L	Score	Opponent	Att.
09/17	L	3-34	@ San Francisco	59,438
09/24	W	37-14	Denver	49,048
10/01	T	17-17	@ Oakland	53,455
10/08	W	23-20	@ Baltimore	55,459
10/15	L	10-24	@ Miami	80,010
10/22	L	20-34	@ Detroit	54,371
10/29	L	14-26	Kansas City	54,533
11/05	L	28-34	Dallas	54,476
11/13	L	17-21	Cleveland	54,205
11/19	W	27-17	@ Kansas City	79,011
11/26	W	34-20	Houston	46,289
12/03	L	19-21	Oakland	54,611
12/10 12/17	L	13-38	@ Denver	51,478
12/1/	L	2-24	Pittsburgh	52,873
Team St	atistics		Chargers	Opponents
TOTAL F	IRST DO	WNS	262	244
Ru	shing		123	99
	ssing		116	124
	nalty		. 23	. 21
		n: Made/Att.	79/166	58/135
	ird Dowr		.476	.430
		vn: Made/Att.	2/4	2/2
	urth Dov		.500	100.0
TOTAL N	JET YARI	JS	4299	3881

Third Ďown: Made/Att.	79/166	58/135
Third Down Pct.	.476	.430
Fourth Down: Made/Att.	2/4	2/2
Fourth Down Pct.	.500	100.0
TOTAL NET YARDS	4299	3881
Avg. Per Game	307.1	277.2
Total Plays	904	819
Avg. Per Play	4.8	4.7
NET YARDS RUSHING	1995	1673
Avg. Per Game	142.5	119.5
Total Rushes	504	435
NET YARDS PASSING	2304	2208
Avg. Per Game	164.6	157.7
Sacked/Yards Lost	23/212	26/233
Gross Yards	2516	2441
Attempts/Completions	377/192	358/201
Completion Pct.	.509	.561
Had Intercepted	. 28	. 24
PUNTS/AVERAGE	45/40.3	56/38.4
NET PUNTING AVG.	34.6	34.1
PENALTIES/YARDS	87/789	75/679
FUMBLES/BALL LOST	40/20	26/10
TOUCHDOWNS	30	41
Rushing	12	18

Score by Quart Chargers Opponents	ters		<b>Q1</b> <b>51</b> 75	<b>Q2</b> <b>81</b> 96	<b>Q3</b> <b>33</b> 85	<b>Q4</b> <b>99</b> 88	<b>OT</b> <b>0</b> 0	PTS. 264 344
Scoring	TD	RU	PA	RT	<b>PAT</b>	<b>FG</b>	S	PTS.

34:17

Partee	U	U	U	U	26/28	15/25	U	/ 1
Edwards	7	5	2	0	0/0	0/0	0	42
Garrett	7	6	1	0	0/0	0/0	0	42
Garrison	7	0	7	0	0/0	0/0	0	42
Williams	3	0	3	0	0/0	0/0	0	18
Dicus	2	0	2	0	0/0	0/0	0	12
McClard	0	0	0	0	2/2	3/6	0	11
Beauchamp	1	0	0	1	0/0	0/0	0	6
Hadl	1	1	0	0	0/0	0/0	0	6
Mauck	1	0	0	1	0/0	0/0	0	6
Taylor	1	0	0	1	0/0	0/0	0	6
Costa	0	0	0	0	0/0	0/0	1	2
Chargers	30	12	15	3	28/30	18/31	1	264
Opponents	41	18	18	5	41/41	19/28	0	344

2-Pt. Conversions: Chargers 0-0, Opponents 0-0

Sacks: Chargers 26.0, Opponents 23.0

Passing Returns TIME OF POSSESSION

Rushing Garrett Edwards Hadl L White Taylor Dragon Carter Williams Norman Garrison Clark Dicus Chargers Opponents		No. 272 157 22 23 13 9 1 1 2 2 1 504	Yds. 1031 679 99 75 58 30 25 14 9 -6 -8 -11 1995	Avg 3. 4. 4. 3. 25. 14. 9. -3. -4. -11.	8 3 5 3 5 3 0 0 0 0 0	41t 31t 17 12 17 7 25 14 9 0 -3 -11 41t 63	TD 6 5 1 0 0 0 0 0 0 0 0 0 0 12 18
Receiving Garrison Edwards Garrett Norman Dicus Williams Mackey L. White Carter LeVias Hadl Chargers Opponents		No. 52 40 31 19 18 14 11 3 2 1 19 201	Yds. 744 557 245 262 227 315 110 20 24 8 4 2516 2441	Avg 14. 13. 7. 13. 12. 22. 10. 6. 12. 8. 4.	3 9 9 8 6 5 0 7 0 0 0	52t 61 27t 30 46t 62 21 8 14 8 4 <b>62</b>	77 22 11 00 22 33 00 00 00 00 15 18
Interceptions Salter Beauchamp Dunlap Babich Redman Barnes Caffey Rossovich Chargers Opponents Punting	No.	No. 7 6 5 2 1 1 24 28 Yds.	Yds. 111 96 67 9 14 9 4 0 310 229	Avg 15. 16. 13. 4. 14. 9. 4. 0. 12. 8.	9 0 4 0 0 0 0 0 9	31 47t 25 9 14 9 4 0 <b>47t</b> 34	TD 0 1 0 0 0 0 0 0 1
Partee Chargers Opponents	45 <b>45</b> 56	1813 <b>1813</b> 2153	40.3 <b>40.3</b> 38.4	34.6 <b>34.6</b> 34.1	5 5 3	0 <b>0</b> 0	<b>Lg. B</b> 65 0 <b>65 0</b> 60 2
Punt Returns Dunlap Garrett LeVias Taylor Detwiler Chargers Opponents		Ret. 19 2 1 1 0 <b>23</b> 17	FC 11 1 0 0 5 17	Yds. 179 10 -4 0 0 <b>185</b> 157	9.4 5.0 -4.0 0.0 - <b>8.0</b> 9.2	Lg. 21 10 -4 0 — 21 65	0 0 0 <b>0</b>
Kickoff Return Taylor Dunlap Berry Detwiler R. Jones Sykes Beauchamp Williams Chargers Opponents	is	Ret. 31 12 7 4 3 2 1 0 <b>60</b> 53	Yds. 676 271 138 94 41 44 0 9	21 22 3 19 4 23 13 22 0 0	.8 .6 .7 .5 .7 .0 .0	26 26 17 24 0 9 41	TD 0 0 0 0 0 0 0 0 0 0 0 0 0 1
Field Goals Partee McClard Chargers Opponents Partee (30G) ()(39N, 47N, 39 33N, 15G, 18G) McClard () (47G)	(45G, N) (50	5/5 0/0 <b>5/5</b> 2/2 . 11G) ( )B) (26G) (4	20-29 3/3 1/1 4/4 7/8 41G) (5: 40N, 46G,	30-39 2/6 0/0 2/6 4/8 1G, 40G 24G) (48N	<b>40-4</b> 4/8 2/4 <b>6/1</b> 5/9 i, 28G) N, 31G, 1	1 0 2 1 1 (12G,	<b>0+</b> /3 /1 <b>/4</b> /1 40N N, 51N

Int. 26 2 0 **Rating** 56.7 36.8 Passing Yds. Yds./Att. TD TD% Sack/Lost Att. Comp. Comp.% Int.% Long Hadl 2449 67 .514 .333 .000 6.62 11.17 0.00 15 0 0 .041 .070 .333 .000 61 62 0 19/187 2/9 2/16 Clark 6 Garrett 0 000 396 377 **2516** 2441 **28** 24 **62** 45t **15** .074 Chargers 192 .509 **6.67** 6.82 .040 23/212 **54.6** 66.1 Opponents

18

21:26



(6-8 Ove Home (6-						man (4-6 d Svare (2				<b>Rush</b> Garre	ett		<b>No.</b> 140	<b>Yds.</b> 591	<b>Av</b>	.2	Long 36	<b>TD</b> 4
Date	W/L	Sc	ore		Opp	onent			Att.	Quee	n gomery		95 60	318 226		.3 .8	41 26	4
09/19	W	2	1-14		Kans	sas City			54,061	Burns	5		61	223	3	.7	25	1
09/26	L		0-34		Oak				54,084	Parks Hadl			5	77	15		54 37	0
10/03 10/10	L		7-21 0-31			ttsburgh ansas City			44,339 50,514	LeVia	ıs		18 4	75 73	18	.2	38	1
10/17	L	1	6-20		@ D	enver			51,200	Ray			2	15	7	.5	8	0
10/23	W		0-3 9-21		Buff		-		49,261	Parte			1	7		.0	7 1	0
10/31 11/07	VV I		7-35			York Jets ew York (			44,786 52.905	Norm			1	0		.0	0	0
11/15	W	2	0-17		Št. L	ouis	3101113		46,486	Garris			1	Õ	Ö	.0	Õ	Õ
11/21 11/28	L	3	3-34 0-31			akland ncinnati			54,681 59,580	Dicus Chan			1 <b>390</b>	-2 <b>1604</b>	-2	.0 .1	-2 <b>54</b>	0 <b>11</b>
12/05	W		0-31			nesota			54,505		nents		493	2296	4		37	25
12/12	W		5-17		Den				44,347									
12/19	L	3	3-49		@ H	ouston			35,959	Rece Garris			<b>No.</b> 42	<b>Yds.</b> 889	<b>Av</b> 21	g.	Long 77t	<b>TD</b>
Team Sta			_			Charge	rs	Орр	onents	Parks			41	609	14	.9	56t	4
TOTAL FI	RST DC hing	JWN:	S			26	54 36		272 143	Garre	ett gomery		41 28	283 361	6 12	.9	40 39t	3
Pas						1			114	Norm			27	358	13		30	2 1 3
Pen	alty		. /.				31		15	Quee	n		23	270	11	.7	54	
	d Dow d Dow			t.		74/1		,	'3/170 .429	LeVia Gillet			21 10	265 147	12 14		37t 25t	1 2
	rth Do			Δtt.			/1		1/1	Dicus			6	89	14		29	1
	rth Do		ct.			100			100.0 4558	Burns			3	22		.3	10	0
TOTAL NI	. Per G					338			325.6	Stroz Tann			1	6		.0	6 6	0
Tota	al Plays	5				8!			859	Char	gers		244	3305	13		77t	23
Avg NET YARI	. Per Pl	lay Hinic	-			160	1.5		5.3 2296	Oppo	nents		193	2439	12	.6	62t	15
	. Per G		,			114			164.0	Inter	ceptions		No.	Yds.	Av	q.	Long	TD
	al Rush					39			493	Salte			6	48	8	.0	44	0
NET YARI	. Per G					313 223	19		2262 161.6	How	champ ard		4	95 47	23 11		52 29	0
Sac	ked/Ya	ırds L	ost			19/1	71	]	.9/177	Fletc	her		3	63	21	.0	36t	1
	ss Yard empts/		alation	nc		330 450/2		3/	2439 7/193	Barne Hill	25		2	57 7	28	.5 .5	36t 7	1
	npletio			15		.54		٦.	.556	Redn	nan		1	ó		.0	ó	Ö
	Interc		d			55/13	28	_	22	Char			22	317	14		52	2
PUNTS/A NET PUN	VERAC TING A	ıE NG.				55/43 40	1.6	ь	7/43.7 39.0	Uppo	nents		28	339	12	.1	35t	4
PENALTIE	S/YAR	DS.	т			81/89	95	8	34/887	Punt		<b>No.</b> 55	<b>Yds.</b> 2392	Avg.	<b>Net</b> 40.6	TB	I-20	Lg. B
FUMBLES TOUCHD			1			30/	15 37		27/10	Parte Char	-	55	2392 2392	43.5 <b>43.5</b>	40.6	6 <b>6</b>	0 <b>0</b>	73 0 <b>73 0</b>
Rus	hing						11		25		nents	67	2931	43.7	39.0	5	Ō	62 0
	sing urns					4	23 3		15 4	Punt	Returns		Ret.	FC	Yds.	Av	g. Lg	ı. TD
TIME OF		SSIO	N			30:0			25:43	LeVia	is .		22	8	145	6	.6 1	9 0
Score by C	Juanton	_		01	02	03	04	ОТ	PTS.	Fletc			12	5 0	68	5 0		8 0 4 0
Chargers		5		40	94	Q3 73	104	0	311	Char			37	13	215	5.		
Opponen				62	95	94	90	0	341		nents		20	17	40	2		
Scoring		TD	RU	PA	RT	PAT	FG	S	PTS.		off Retur	ns	Ret.	Yds	. Av	g.	Long	TD
Partee		0 7	0	0	0	36/37 0/0	17/29 0/0	0	87 42	LeVia Fletc			24 11	559 217	9 23	3.3	7Ī 25	0
Garrett Queen		7	4	3	0	0/0	0/0	0	42 42	Salte			8	172	2 21	5	29	0
Garrison		6	0	6	0	0/0	0/0	0	36	Burns	5		2	19	9 9	9.5	15	0
Parks Montgon	2007	4	0	4	0	0/0 0/0	0/0 0/0	0	24 18	Roge Swee			1	20 13		).O 3.O	20 13	0
Gillette	iciy	2	0	2	Ö	0/0	0/0	Ő	12	Thon			1	1.		0.0	0	0
Babich Barnes		l l	0	0	1	0/0 0/0	0/0 0/0	0	6	Wilke			1 <b>49</b>	1000		0.0	0 <b>71</b>	0 <b>0</b>
Burns		1	1	0	0	0/0	0/0	0	6 6	Char	gers inents		<b>49</b> 55	1245		2.6	63	0
Dicus		1	0	1	0	0/0	0/0	0	6									
Fletcher Hadl		1	0	0	1	0/0 0/0	0/0 0/0	0	6 6	Field Parte	Goals			2 <b>0-29</b> 6/6	<b>30-39</b> 1/3			<b>50+</b> 1/3
LeVias		1	Ô	1	Ö	0/0	0/0	Ő	6	Char			5/5	6/6	1/3		/12	1/3
Norman		1	0	1	0	0/0 0/0	0/0 0/0	0	6	Oppo	nents	2011/25	3/3 201 F101 /-0	1/5	3/6	4 2NI 7.1	/9	0/1
White Chargers		<b>37</b>	0 11	0 <b>23</b>	0 <b>3</b>	<b>36/37</b>	17/29	1 1	<b>311</b>				'N, 51N, 48 25G, 45G)					
Opponen		44	25	15	4	43/43	11/24	0	341		9G) (42B)							
2-Pt. Cor	iversio	ons: C	harge	ers 0-0	, Орра	nents 0-0	)											
Sacks: Cl	nargers	s 19 ſ	<b>)</b> ()nr	onent	s 19 N													
Juens. CI	9		-, UPF	. J. ICI IL														

Passing	Att.	Comp.	Yds.	Comp.%	Yds./Att.	TD	TD%	Int.	Int.%	Long	Sack/Lost	Rating
Hadl	431	233	3075	.541	7.13	21	.049	25	.058	77t	16/145	68.9
Domres	12	7	97	.583	8.08	1	.083	3	.250	25t	3/26	72.6
Montgomery	6	3	80	.555	13.33	1	.167	0	.000	33	0/0	135.4
Garrett	1	1	53	100.0	53.00	0	.000	0	.000	53	0/0	118.8
Chargers	450	244	3305	.542	7.34	23	.051	28	.062	77t	19/171	69.0
Opponents	347	193	2439	.556	7.03	15	.043	22	.063	62t	19/177	65.7



## 1970 FINAL STATISTICS

(5-6-3 Ov Home (2-					- Charl	ie Waller	r				
Date 09/20 09/27 10/04 10/12 10/18 11/05 11/01 11/08 11/15 11/29 12/06 12/13 12/20	<b>W/L</b> T  L  W  T  W  W  W  L  L  T  W	27 10 20 20 31 27 16 17 14	bre +-16 7-27 )-37 )-22 )-7 1-31 7-10 +-21 5-14 7-20 +-26 +-17 7-17 1-13		Balti Oakl @ Lo Gree @ Cl Hou @ Bo @ O @ Ka Cinc @ D	os Angele en Bay nicago ston eveland		Att. 47,782 42,109 69,564 53,064 45,278 41,427 80,047 48,327 30,597 54,594 50,315 41,461 50,959 41,379			
Pas Perer Thir Thir Fou Fou TOTAL NI Avg Tota Avg Tota Avg Sac Avg Sac Gro Attt Cor Had Inter PUNTS/A RET PANE FUMBLES TOUCHD Rus Pas	RST DO hing sing d Down d Down rth Dov rth Dov rth Dov rth Dov for l Per Ga l Per Sa	n: Ma n Pct. vn: M vn Pc OS ame ay HING ame es Somp n Pct. E	de/At lade/# t. ost ost	Att.		67/1 67/1 33 4 44 399 282 83 4 144 103 33 255 178 57/4 299 387/13 74/42 37 79/88 19	31 33.9 29.7 38.7 9.4 4.5 3.3 3.8 3.3 3.6 3.5 3.6 3.6 3.6 3.6 5.5 3.6 3.6 3.6 3.6 3.6 3.6 3.6 3.6 3.6 3.6	2 3 3 6	245 259179 3.885 3/5 6.000 4182 298.7 872 482 1967 140.5 215 125 215 133 39.5 36.000 4182 39.5 19.6 19.6 19.6 19.6 19.6 19.6 19.6 19.6		
Score by C Chargers Opponen				<b>Q1</b> <b>30</b> 36	<b>Q2</b> <b>96</b> 111	<b>Q3</b> <b>65</b> 68	<b>Q4</b> <b>91</b> 63	<b>OT</b> <b>O</b>	<b>PTS. 282</b> 278		
Scoring Garrison Mercer Frazier Alworth Garrett TI Queen Detwiler Hadle Hubbert Post J. Owens Chargers Opponen	M	12 0 8 4 3 2 2 1 1 1 0 0 <b>35</b> 30	RU 0 0 1 0 3 1 1 0 1 1 0 <b>9</b>	PA 12 0 6 4 0 1 1 0 0 0 0 0 <b>24</b> 13	RT 0 0 1 0 0 0 0 0 0 0 0 0 0 0 0 0 0 0 0	PAT 0/0 34/35 0/0 0/0 0/0 0/0 0/0 0/0 0/0 0/0 0/0 0/	FG 0/0 12/19 0/0 0/0 0/0 0/0 0/0 0/0 0/0 0/0 0/0 0/	\$ 0 0 0 0 0 0 0 0 0 0 0 0 0 1 1 0 0 0 0	PTS. 72 70 48 24 18 12 12 6 6 6 2 282 278		

#### **2-Pt. Conversions: Chargers 0-0**, Opponents 0-0

Sacks: Chargers 27.0, Opponents 57.0

Passing	Att.	Comp.	Yds.	Comp.%	Yds./Att.	TD	TD%	Int.	Int.%	Long	Sack/Lost	Rating
Hadl	327	162	2388	.495	7.30	22	.067	15	.046	67	42/327	77.1
Domres	55	28	491	.509	8.93	2	.036	4	.073	80t	13/93	63.5
Foster	3	1	9	.333	3.00	0	.000	0	.000	9	1/8	42.4
Clark	2	1	48	.500	24.00	0	.000	0	.000	48	0/0	95.8
Garrett TM	0	0	0	_	_	0	_	0	_	_	1/5	_
Chargers Opponents	<b>387</b> 365	<b>192</b> 207	<b>2936</b> 2422	<b>.496</b> .567	<b>7.59</b> 6.64	<b>24</b>	.062 .036	19	<b>.049</b> .025	<b>80t</b> 61t	<b>57/433</b> 27/207	<b>75.3</b> 78.6
Obbougura	202	207	4144	.507	0.04	LJ	.000	,	.02.0	OTI	21/201	70.0

Rushing Queen Post Garrett TM Hadl Hubbert R. Smith Frazier Foster D. Smith Domres Garrison Chargers Opponents		No. 77 74 46 28 49 52 5 32 14 4 4 395 480	Yds. 261 225 146 188 175 163 120 84 42 39 7 1450	3 6 3 24 2 3 2 1 <b>3</b>	.4 .0 .2 .7 .6	19 18 22 34 11 21 70 15 15 7 10 <b>70</b>	TD 1 1 1 1 1 0 0 0 9 15
Receiving Garrison Frazier Alworth Queen Garrett TM Post Foster Hubbert R. Smith D. Smith Eber Strozier Gillette Chargers Opponents		No. 44 38 35 20 10 13 10 7 5 4 2 2 2 192 207	Yds. 1006 497 608 236 127 113 92 44 44 65 43 40 21 2936 2422	9	.9 .1 .4 .8 .7 .7 .2 .3 .8 .8 .3 .5 .0 .5	67 51 80t 65t 44t 30 48 11 11 42 31 28 80t 61t	TD 122 6 4 1 1 0 0 0 0 0 0 0 24
Interceptions Barnes Howard Tolbert Beauchamp DeLong Chargers Opponents		No. 3 2 2 1 1 9 19	Yds. 22 19 19 25 5 <b>90</b> 235	9 9 25	.3 .5 .5 .0 .0	15 19 19 25 5 <b>25</b> 25	TD 0 0 0 0 0 0
Punting Partee Mercer Hadl Chargers Opponents	<b>No.</b> 65 8 1 <b>74</b> 64	Yds. 2852 283 30 <b>3165</b> 2822	<b>Avg.</b> 43.9 35.4 30.0 <b>42.8</b> 44.1	Net 38.7 28.6 30.0 <b>37.5</b> 39.5	<b>TB</b> 4 0 0 <b>4</b> 6	-20 0 0 0 0	<b>Lg. B</b> 62 1 42 0 30 0 <b>62 1</b> 61 0
Punt Returns Fletcher R. Smith Duncan Detwiler Chargers Opponents		Ret. 16 9 5 1 <b>31</b> 34	FC 2 8 4 1 15 20	Yds. 137 31 10 -5 173 312	8.6 3.4 2.0 -5.0 <b>5.6</b> 9.2	1	7 0 3 0 8 0 5 0
Kickoff Retur Duncan Fletcher Beauchamp Hill Moss TM T. Owens Queen R. Smith Chargers Opponents	ns	Ret. 19 17 1 1 1 1 42 52	Yds. 410 382 0 0 0 12 9 813 1153	) 21 22 ) ( ) ( ) ( ) ( ) ( ) 12	1.6 2.5 3.0 3.0 3.0 3.0 2.0	41 30 0 0 0 0 12 9 41 52	TD 0 0 0 0 0 0 0 0 0 0 0 0 0 0 0 0 0 0 0
Field Goals Mercer Chargers Opponents Mercer (46B) (4 (38G) (45N, 23)		3/3 <b>3/3</b>	<b>!0-29</b> 1/3 <b>1/3</b> 6/8 47N, 160 7N) (42G)	<b>30-39</b> 5/5 <b>5/5</b> 4/6 i, 39G) ( 1(27G)	40- 3/3 3/3 1/2 ) (45G) (	8 <b>8</b> 12	<b>50+</b> 0/0 <b>0/0</b> 2/2 7G, 12G



8-6 Ove Home (5						man (4-5 Waller (4				Rushing Post		No. 182	<b>Yd</b> 87
							•			Hubbert		94	33
Date	W/L		ore			onent			Att.	Foster		64	23
09/14 09/21	L		9-27 0-34			sas City incinnati			47,988 26,243	Smith Domres		51 19	21 14
09/28	W		4-27			/ York (AF	1)		54,042	Hadl		26	10
0/04	W		1-14			innati	L)		2,748	Savers		14	
0/11	W		1-14			liami			34,585	Alworth		5	2
0/19	W		3-10			oston			L8,346	Chargers		455	198
/26	L		2-24		Oak				4,008	Opponents		366	144
/02 /09	L		0-13 3-27			enver ansas City	,		+5,511 51.104	Receiving		No.	Yd
/16	Ĺ		5-21			akland			54.372	Alworth		64	100
/16	W	4	5-24		Den				34,664	Garrison		40	80
./ //	W		1-17			ouston			+0,065	Post		24	2
/07	W		8-18		Bost				33,146	Frazier		17 14	20
/14	W	4	5-6		Buff	alo			+7,582	Foster Hubbert		14	8
m Sta	atistics					Charge	ers	Oppo	onents	Queen		10	1
	RST DO	WNS	5			2	75	- PP	232	Smith		10	14
Rus	shing					1.	19		71	Eber		9	14
	sing						31		148	MacKinnon		7	8
	nalty rd Dowr	. N.4-	do/A-				25 /0		13 0/0	Trapp		2 208	292
	rd Dowr rd Dowr			LL.		.0			.000	Chargers Opponents		2 <b>08</b> 241	307
	irth Dow			Att.			/0		0/0	орронения		~ IT	ال
Fou	ırth Dov	ın Po				.0	00		.000	Interceptions		No.	Yd
	ET YARD					46			4237	Hill		7	
Avo	g. Per Ga	me				329	9.4 32		302.6 824	Duncan		6	11
	al Plays a. Per Pla	10.7					52 ⊧.9		5.1	Howard Barnes		6 5	6
	DS RUSI					19			1442	Graham		4	1
Avc	g. Per Ga	me				141	8		103.0	Bruggers		1	-
	al Rushe					4			366	Redman		1	
	DS PASS					26.			2795	Campbell		1	
Sac	g. Per Ga :ked/Yar	me ds Lo	ost			187 33/3		3	199.6 5/280	Chargers Opponents		<b>31</b> 21	<b>44</b> 26
	ss Yards		Janes.			29		,-	3075		NI-	V-1-	
	empts/0 npletion			15		444/21		42	3/241 .570	Punting Partee	No. 71	<b>Yds.</b> 3169	<b>Avg</b> .
	d Interce						21		.570	Chargers	71	3169	44.6
S/A	AVERAGI ITING AV	Ė	-			71/44	⊦.6	7	6/40.3 36.0	Opponents	76	3059	40.3
VALTIE	ES/YARD	)S				63/7	31	7	1/791	Punt Returns		Ret.	FC
	S/BALL	LOS	Γ			27/			13/6	Duncan		27	7
	OWNS						35 18		34 11	Graham		3	24 0
	shing ssing						18		22	Smith Trapp		0	1
	urns						4		1	Chargers		31	32
	POSSES	SIOI	V			30:			30:00	Opponents		30	7
e by (	Quarters			Q1 57	Q2 92	Q3 71	Q4 68	OT 0	PTS. 288	Kickoff Return Duncan	s	<b>Ret.</b> 21	Y
onen				45	84	75	72	Ō	276	Smith Post		6	ĺ
ring		TD	RU	PA	RT	PAT	FG	S	PTS.	Fetherston			
tee -		0	0	0	0	33/33	15/28	0	78	Sayers		3 2 1	
rison		7	0 6	7 0	0	0/0 0/0	0/0 0/0	0	42 36	Briggs Foster		1	
vorth		4	0	4	0	0/0	0/0	0	36 24	Huey		1	
mres		4	4	Ó	Ö	0/0	0/0	Ö	24	Chargers		39	8
ubbert		4	4	Õ	Õ	0/0	0/0	Õ	24	Opponents		53	12
aham		2	0	0	2	0/0	0/0	0	12				
adl		2	2	0	0	0/0	0/0	0	12 12	Field Goals			20-29
nith		1	0	0	0	0/0 0/0	0/0 0/0	0	6	Partee Chargers		+/4 + <b>/4</b>	5/8 <b>5/8</b>
		i	Ö	0	i	0/0	0/0	Ö	6	Opponents	2	2/3	3/4
		ī	Ö	ĭ	Ō	0/0	0/0	0	6	Darton (50G) (//0	VI 33V	i 20G 1/	G1 (37)
ican													
can er		1	0	1	0	0/0	0/0	0	6	(28N, 12G, 28G)	(35N,	25G, 46G	i) () (39
ggs incan er ster a <b>rgers</b> iponen				1 13 22	0 <b>4</b> 1	0/0 <b>33/33</b> 31/33	0/0 <b>15/28</b> 13/25	0 <b>0</b> 0		(28N, 12G, 28G) (25B) () (48N, 33	(35N, 3G)	25G, 46G	i) () (39

2-Pt. Conversions:	Chargers 0-0,	Opponents 1-1
--------------------	---------------	---------------

Sacks: Chargers 35.0, Opponents 33.0

Passing	Att.	Comp.	Yds.	Comp.%	Yds./Att.
Hadl	324	158	2253	.488	6.95
Domres	112	47	631	.420	5.63
Foster	5	2	39	.400	7.80
Post	2	1	4	.500	2.00
Hubbert	1	0	0	.000	0.00
Mikolajewski	0	0	0	_	_
Chargers	444	208	2927	.468	6.59
Opponents	423	241	3075	.570	7.27

Rushing Post Hubbert Foster Smith Domres Hadel Sayers Alworth Chargers Opponents		No. 182 94 64 51 19 26 14 5 455 366	Yds. 873 333 236 211 145 109 53 25 1985 1442	2 2 4	**.8 8.5 8.7 **.1 **.6 **.2 8.8 8.0 **.4	Long 60 24 24 16 22 17 8 16 <b>60</b> 49	<b>TD</b> 6 4 0 2 4 2 0 0 <b>18</b> 11
Receiving Alworth Garrison Post Frazier Froster Hubbert Queen Smith Eber MacKinnon Trapp Chargers Opponents		No. 644 40 244 177 144 111 100 100 97 7 2208 241	Yds. 1003 804 235 205 83 43 148 144 141 82 39 2927 3075	12 14 14 19 11	5.7 9.8 9.1 5.9 8.9 8.8 8.7 6.7 9.5	76t 50 46 50 28 18 42 55 43 23 24 <b>76t</b> 80t	TD 4 7 0 0 1 0 0 1 0 0 1 0 1 2 2 2
Interceptions Hill Duncan Howard Barnes Graham Bruggers Redman Campbell Chargers Opponents		No. 7 6 6 6 1 1 1 2 1 21	Yds. 92 118 50 64 112 5 3 0 444 265	12 28 0 14	3.1 9.7 3.3 2.8 3.0 5.0 3.0	27 72t 19 25 65t 5 3 0 <b>72t</b> 43	TD 0 1 0 2 0 0 0 0 3
<b>Punting</b> Partee <b>Chargers</b> Opponents	No. 71 <b>71</b> 76	Yds. 3169 <b>3169</b> 3059	<b>Avg.</b> 44.6 <b>44.6</b> 40.3	<b>Net</b> 38.3 <b>38.3</b> 36.0	<b>TB</b> 8 <b>8</b> 1	1-20 0 0	<b>Lg. B</b> 62 0 <b>62 0</b> 62 0
Punt Returns Duncan Graham Smith Trapp Chargers Opponents		<b>Ret.</b> 27 3 3 0 <b>31</b> 30	FC 7 24 0 1 <b>32</b> 7	Yds. 280 15 5 0 <b>300</b> 291	9	i.0 i.0 i.0 7 3	g. TD 88 0 9 0 5 0 — 0 88 0
Kickoff Return Duncan Smith Post Fetherston Sayers Briggs Foster Huey Chargers Opponents	ns	Ret. 21 6 4 3 2 1 1 1 39 53	Yds. 587 138 74 0 42 0 1 0 842 1238	2 2 2 2 2 2 2 2 2 2 2 2 2 2 2 2 2 2 2	vg. 8.0 3.0 8.5 0.0 1.0 0.0 1.0 0.0 1.6	Long 52 27 27 0 21 0 1 0 52 38	TD 0 0 0 0 0 0 0 0 0 0 0 0 0 0 0 0 0 0 0
Field Goals Partee Chargers Opponents Partee (50G) (4 (28N, 12G, 28G (25B) () (48N, 3		1-19 2 4/4 <b>4/4</b>	2 <b>0-29</b> 5/8 <b>5/8</b>	<b>30-39</b> 3/9 <b>3/9</b>		2/6	50+ 1/1 1/1 0/3 3B) (41B) 4G) (33G)



## 1968 FINAL STATISTICS

(9-5 Ove Home (4			- Sid Gillman	
Date 09/06 09/21 09/29 10/05 10/13 10/20 10/27 11/03 11/10 11/17 11/24 12/01 12/08 12/15	W/L W W L W W L W W L W	Score 29-13 30-14 31-10 20-23 23-14 55-24 20-27 34-28 27-17 21-6 15-37 47-23 3-40 27-34	Opponent Cincinnati Houston © Cincinnati © New York (AFL) © Oakland Denver © Kansas City Miami © Boston © Buffalo New York (AFL) © Denver Kansas City Oakland	Att. 33,687 46,217 28,642 63,786 53,257 42,953 50,344 37,284 19,278 27,993 51,175 35,312 51,174 40,698
Pa:			Chargers 270 93 164 13	Opponents 225 90 118 17

Penalty Third Down: Made// Third Down Pct. Fourth Down Pct. Fourth Down Pct. Fourth Down Pct. TOTAL NET YARDS Avg. Per Game Total Plays Avg. Per Play NET YARDS RUSHING Avg. Per Game Total Rushes NET YARDS PASSING Avg. Per Game Sacked/Yards Lost Gross Yards Attempts/Completic Completion Pct. Had Intercepted PUNTS/AVERAGE. NET PUNTING AVG. PENALTIES/YARDS FUMBLES/BALL LOST TOUCHDOWNS Rushing Passing Returns	/Att.		0,00 0,00 538 384 91 5 126 42 362 258 18/19 381 472/22 47 72/65 20/1	00 00 08 9.9 9.9 9.5 1.1 8.3 9.0 3.5 7.7 7.4 4.2 2.9 9.0 3.7 7.7 7.4 4.2 9.9	43	17 0/00 000 0/00 000 4333 309.5 893 4.9 1641 117.2 439 2692 192.3 224/204 2896 30/217 .505 37.0 53/692 26/15 313 20
Returns TIME OF POSSESSION  Score by Quarters Chargers	Q1 74	Q2 136	21:2 Q3 58	4 26 <b>Q4</b> 114	OT 0	3 38:34 PTS. 382
Opponents	59	106	78	67	0	310

Opponents			59	106	78	67	0	310
Scoring Partee Alworth Garrison MacKinnon Smith Frazier Post Beauchamp Hadl Hubbert Duncan Dyer Foster Chargers Opponents	TD 0 10 10 6 4 3 3 2 2 2 1 1 1 45 36	RU 0 0 0 4 0 3 0 2 2 0 0 1 12	PA 0 10 10 6 0 0 0 0 0 0 0 0 0 0 29 20	RT 0 0 0 0 0 0 0 0 0 0 0 0 0 0 0 0 0 0 0	PAT 40/43 0/0 0/0 0/0 0/0 0/0 0/0 0/0 0/0 0/0 0/	FG 22/32 0/0 0/0 0/0 0/0 0/0 0/0 0/0 0/0 0/0 0/	\$ 0 0 0 0 0 0 0 0 0 0 0 0 0 0 1 1 1	PTS. 106 62 60 38 24 18 12 12 12 6 6 6 382 310

Duncan Dyer Foster Chargers Opponents 2-Pt. Conversi						0/0 0/0 0/0 0/0 <b>22/32</b> 19/31 rs <b>2-2</b> , Oppo	0 0 0 <b>1</b> 1 onen	6 6 6 <b>382</b> 310 ts 0-1	Charg Oppo Partee 24G,	gers inents e (46N, 39 27G, 27G	) (37B, 18	4 8 <b>4 8</b> 5 8 (35G, 23G	/10 6 <b>/10 6</b> /9 5 i, 48G) (36N 19G, 36G) (	3/10 4/7 3 <b>/10 4/7</b> 3/10 1/7 3/10	0/1 <b>0/1</b> 0/0 IN) (47N, 39N
Passing Hadl Brittenum Foster Post Smith Allison Chargers Opponents	<b>Att</b> 440	t. 0 7 7 7 4 3 1	Comp 208 208 208 208 217	3 3 5 1 1 1	Yds. 3473 125 169 23 0 23 3813 2896	Comp.% .473 .529 .857 .250 .000 100.0 .477 .505		Yds./Att. 7.89 7.35 24.14 5.75 0.00 23.00 8.08 6.73	<b>TD</b> 27 1 0 0 0 1 <b>29</b> 20	TD% .061 .059 .000 .000 .000 .000 100.0 .061	Int. 322 1 0 0 0 0 333 20	Int.% .073 .059 .000 .000 .000 .000 .000	<b>Long</b> 84t 22 50 23 0 23t <b>84t</b> 87t	Sack/Lost 10/110 7/63 0/0 1/17 0/0 0/0 18/190 24/204	Rating 64.5 71.9 118.8 51.0 39.6 158.3 <b>66.8</b> 68.3

Rushing Post Smith Foster Hubbert Allison Alworth Hadl Lowe TM Brittenum Chargers Opponents		No. 151 88 109 28 23 3 23 1 2 428 439	Yds. 758 426 394 119 31 18 14 9 -4 1765	2 2 2 3 6 0 0	/g. 5.0 4.8 3.6 4.3 1.3 5.0 0.6 9.0 2.0	62t 37t 22 21 6 10 9 9 0 <b>62t</b> 37	TD 3 4 1 2 0 0 2 0 12 13
Receiving Alworth Garrison MacKinnon Foster Post Frazier Frazier Smith Hubbert Allison Dyer Chargers Opponents		No. 68 52 33 23 18 16 7 5 2 1 225	Yds. 1312 1103 646 224 165 237 71 11 22 22 3813 2896	21 19 20 12 10 22 11 22	9.3 1.2 9.6 9.7 9.2 4.8 9.1 2.2 1.0	80t 84t 62t 48 23 48t 24 10 12 22 84t 87t	TD 10 10 6 0 0 0 3 0 0 0 0 29 20
Interceptions Beauchamp Graham Tolbert Erlandson Staggs Allen Duncan Fetherston Howard Chargers Opponents		No. 5 5 2 2 2 1 1 1 20 333	Yds. 114 87 42 22 2 4 4 0 0 275 534	17 21 11 2 2 0 0	/g. 2.8 7.4 1.0 1.0 1.0 4.0 4.0 0.0 0.0 0.0	35t 42 22 16 2 4 4 0 0 <b>42</b> 75t	TD 2 0 0 0 0 0 0 0 0 0 0 2 2
Punting Partee Chargers Opponents	<b>No.</b> 56 <b>56</b> 74	Yds. 2281 <b>2281</b> 3132	<b>Avg.</b> 40.7 <b>40.7</b> 42.3	Net 34.7 <b>34.7</b> 37.0	<b>TB</b> 6 <b>6</b> 5	1-20 0 0	<b>Lg. B</b> 60 0 <b>60 0</b> 68 0
Punt Returns Duncan Graham Smith Allison Chargers Opponents		Ret. 18 13 8 0 <b>39</b> 21	5 10 3 1 <b>19</b> 10	Yds. 206 61 25 0 <b>292</b> 220	3	.4 9 .7 2 .1	5t 1
Kickoff Retur Duncan Post Allison Baccaqlio TM Lincoln TM Whitehead Latzke Smith Speights Chargers Opponents	ns	Ret. 25 10 7 2 2 2 1 1 1 51	Yds. 586 199 121 0 37 81 0 20 21 1065	2 1 1 1 1 1 1 1 1 1 1 1 1 1 1 1 1 1 1 1	<b>vg.</b> 3.4 9.9 7.3 0.0 8.5 0.5 0.0 1.0 <b>0.9</b>	53 38 23 0 27 63 0 20 21 <b>63</b> 35	TD
Field Goals Partee Chargers Opponents Partee (46N, 39 24G, 27G, 27G () (19G) (28G) (	N, 420	4/4 <b>4/4</b> 5/5 5) (35G, 23 18G, 27G)	(19G, 360	<b>30-39</b> 6/10 <b>6/10</b> 5/10 5/10 86N, 28N G) (23N,	<b>4</b> 1 216	1/7 1 <b>/7</b> 1/50N) (//	<b>50+</b> 0/1 <b>0/1</b> 0/0 0/0 7N, 39N, i, 33G) ()



(8-5-1 O Home (5				West	- Sid G	illman			
Date 09/09 09/24 10/01 10/08 10/15 10/22 10/29 11/12 11/19 11/23 12/03 12/10 12/16 12/24	<b>W/L</b> W W T W W L W W L L L L	1: 3: 4: 3: 1: 2: 2: 2: 2:	8-14 3-3 7-17 1-31 5-31 8-21 0-51 4-0 7-16 4-20 1-41 4-41 7-24		Bost Hou @ Bi Bost Kans @ Di @ O Miar @ Kans Oakl @ M	ston uffalo on sas City enver akland ni ansas City err anna	Att. 39,337 36,032 39,310 23,620 45,355 34,465 44,781 46,738 34,586 52,661 23,007 19,870 34,580		
TOTAL FI Russ Pass Pass Per Pass Per Thini Thin Fou TOTAL N TOTAL N TOTAL N Avg NET YARI Avg Sac Gro Attt Cor Har PUNTS/A NET PUNTS/A TOUCHD TOUCHD TOUCHD Rus Pass	12/24 L 31-42  Team Statistics  TOTAL FIRST DOWNS  Rushing Passing Penalty Third Down Pct. Fourth Down: Made/Att. Third Down Pct. Fourth Down: Made/Att. Fourth Down Pct. TOTAL NET YARDS Avg. Per Game Total Plays Avg. Per Game Total Plays Avg. Per Game Total Rushes NET YARDS PASSING Avg. Per Game Sacked/Yards Lost Gross Yards Attempts/Completions Completion Pct. Had Intercepted PUNTS/AVERAGE NET PUNTING AVG. PENALTIES/YARDS FUMBLES/BALL LOST TOUCHDOWNS Rushing Passing Returns					Charge 2: 2: 2: 2: 2: 2: 2: 2: 2: 2: 2: 2: 2: 2	Opponents 251 88 148 148 15 0/0 0/0 0/0 0/0 0/0 4705 336.1 936 5.0 1553 110.9 441 3152 225.1 31/303 3/455 464/230 43 72/45.2 36.8 61/666 22/10 44 17 26		
Score by C Chargers Opponen		5		<b>Q1</b> <b>76</b> 87	<b>Q2</b> <b>116</b> 99	<b>Q3</b> <b>58</b> 93	<b>Q4</b> 110 73	OT 0 0	PTS. 360 352
Scoring Van Raapir Frazier Alworth Post Hubbert Duncan Hadl Garrison MacKinno Appleton Graham Lowe Smith Chargers Opponen	on	TD 0 10 9 8 4 3 3 2 2 1 1 1 1 45 44	RU 0 0 7 2 0 3 0 0 0 0 1 1 1 17	PA 0 10 9 1 2 0 0 0 2 2 0 0 0 0 0 26 26	RT 0 0 0 0 0 0 3 0 0 0 0 1 1 0 0 0 5 1	PAT 45/45 0/0 0/0 0/0 0/0 0/0 0/0 0/0 0/0 0/0 0/	FG 15/30 0/0 0/0 0/0 0/0 0/0 0/0 0/0 0/0 0/0	<b>S</b> 0 0 0 0 0 0 0 0 0 0 0 0 0 0 1	PTS. 90 60 54 48 24 18 12 12 6 6 6 360 352

2-Pt. Conversions:	Chargore 0-0	Oppopants 0-0
2-Pt. Conversions:	Chargers U-U.	Obbonents u-u

Sacks: Chargers 31.0, Opponents 11.0

<b>Passing</b> Hadl	<b>Att.</b> 427	<b>Comp.</b> 217	<b>Yds.</b> 3365	Comp.% .508	<b>Yds./Att.</b> 7.88
Stephenson	26	11	117	.423	4.50
Post	6	1	9	.167	1.50
Alworth	1	0	0	.000	0.00
Foster	1	0	0	.000	0.00
Lowe	1	1	26	100.0	26.00
Whitehead	1	0	0	.000	0.00
Chargers Opponents	<b>463</b> 464	<b>230</b> 230	<b>3517</b> 3455	. <b>497</b> .496	<b>7.60</b> 7.45

Rushing Post Hubbert Smith Hadl Foster Lowe Allison Stephenson Alworth Garrison Redman Chargers Opponents		No. 161 116 222 37 28 28 10 2 1 1 417 441	Yds. 663 643 115 107 78 71 34 11 5 1 1715 1553	5 2 2 2 3 5 9 1 -13	1.1 5.5 5.2 2.9 2.1 2.5 3.4 5.5 5.0	Long 67t 80t 16 26 13 21 26 7 5 1 -13 <b>80t</b> 52	TD 6 2 1 3 0 0 0 0 0 0 0 14 17
Receiving Frazier Alworth Garrison Post Hubbert Foster MacKinnon Newell Lowe Smith Chargers Opponents		No. 57 52 444 32 19 9 7 7 2 1 <b>230</b> 230	Yds. 922 1010 772 278 214 466 176 68 25 6 3517 3455	11 25 29 12	5.2 9.4 7.5 3.7 1.3 5.1 5.1 9.7 7.5 5.0	72t 71t 62 66t 49 11 71 14 13 6 <b>72t</b> 75t	10 9 2 1 2 0 2 0 2 0 2 6
Interceptions Beauchamp Duncan Graham Redman Allen Erickson Tolbert Chargers Opponents		No. 3 2 2 2 2 1 1 13 24	Yds. 44 100 76 26 2 17 9 274 329	38 13 1 17	1.7 0.0 3.0 3.0 1.0 7.0 9.0	28 100t 68t 23 2 17 9 <b>100t</b> 40t	TD 0 1 1 0 0 0 0 2 1
Punting Redman Cordill Hadl Chargers Opponents	No. 58 3 2 63 72	Yds. 2147 145 70 <b>2362</b> 3252	<b>Avg.</b> 37.0 48.3 35.0 <b>37.5</b> 45.2	Net 32.9 46.0 35.0 <b>33.6</b> 36.8	<b>TB</b> 1 0 0 1 6	0 0 0 0 0	<b>Lg. B</b> 56 0 52 0 46 0 <b>56 0</b> 72 0
Punt Returns Duncan Graham Smith Chargers Opponents		Ret. 36 3 0 <b>39</b> 21	FC 6 4 2 <b>12</b> 19	Yds. 434 46 0 480 224	Avg 12.15.15.1 12.110.1	1 5 3 4 	0 0 2 0 - 0 <b>0 0</b>
Kickoff Return Tolbert Post Duncan Lowe Smith Erickson Chargers Opponents	ns	Ret. 18 15 9 8 3 1 54 63	Yds 441 371 231 145 51 0 <b>1239</b>	24 25 18 18 10 10	<b>vg.</b> 4.5 4.7 5.7 8.1 7.0 0.0 <b>2.9</b> 3.9	45 50 60 29 19 0 <b>60</b> 82	TD 0 0 0 0 0 0
Field Goals Van Raaphorst Chargers Opponents Van Raaphorst ( 49N) (15G, 43B, 45N, 22B) () (23	42N, 5 17B, 1	5/8 <b>5/8</b> 5/7 ON, 45N) (1 3B) (41N, 3	2 <b>0-29</b> 3/5 <b>3/5</b> 4/6 14G, 42G, 10G) (49N,	<b>30-39</b> 4/5 <b>4/5</b> 3/8 38N) (32 29N, 40	3/ 3/ 2/	11 <b>11</b> 4	<b>50+</b> 0/1 <b>0/1</b> 0/2 6G) (32G 2G) (24G

<b>TD</b> 24	TD% .056	Int. 22	Int.% .052	Long 72t	Sack/Lost	Rating 74.5
2	.077	2	.077	21	1/7	49.7
0	.000	0	.000	9	1/9	39.6
0	.000	0	.000	0	0/0	39.6
0	.000	0	.000	0	0/0	39.6
0	.000	0	.000	26	0/0	118.8
0	.000	0	.000	0	0/0	39.6
26	.056	24	.052	72t	11/107	72.3
26	056	13	028	75t	31/303	81.4

## YEAR-BY-YEAR STATISTICS, 1960-2007



#### 1966 FINAL STATISTICS

(7-6-1	Overall) T	hird AFL	West - Si	id Gillman
Home	(5-2): Awa	ıv (2-4-1	)	

Date 09/04 09/10 09/10 09/25 10/02 10/08 10/16 10/23 10/30 11/06 11/13 11/27 12/04 12/11 12/18	<b>W/L</b> W W W L T L W L L W L L	Score 24-7 24-0 29-20 44-10 16-17 17-17 17-35 24-17 14-24 19-41 17-20 28-22 42-27 17-27	Opponent Buffalo Boston @ Oakland Miami @ New York (AFL) @ Buffalo @ Boston Denver @ Kansas Gity Oakland @ Denver @ Houston New York (AFL) Kansas City	Att. 27,572 29,539 37,183 26,444 63,497 45,169 32,371 25,819 40,986 26,230 24,860 17,569 25,712 28,548
Pa: Pe Th Th For TOTAL N Av: To: Av: NET YAR Av: To:	IRST DC shing ssing nalty ird Dowi urth Dov urth Dov IET YARI g. Per Ga tal Plays g. Per Ri iDS RUS g. Per Ga tal Rush	n: Made/Att. n Pct. n Pct. vn Pct. OS sime ay HING sime ss	Chargers 230 777 137 16 0/0 000 0/0 000 4553 3252 827 5.5 1537 109.8 361	Opponents 260 127 116 17 0/0 .000 0/0 .000 4558 325.6 905 5.0 2403 171.6 497
	IDS PAS: g. Per Ga cked/Yai	ime	3016 215.4 32/331	2155 153.9 26/231

Sacked/Yards Lost	32/331	26/231
Gross Yards	3347	2386
Attempts/Completions	434/224	382/170
Completion Pct.	.516	.445
Had Intercepted	15	27
PUNTS/AVERAGE	66/37.0	52/43.0
NET PUNTING AVG.	34.5	35.3
PENALTIES/YARDS	68/667	60/527
FUMBLES/BALL LOST	17/7	17/8
TOUCHDOWNS	41	33
Rushing	9	19
Passing	29	13
Returns	3	1
TIME OF POSSESSION	30:00	30:00

Score by Quarters Chargers Opponents			<b>Q1</b> <b>57</b> 60	<b>Q2</b> <b>97</b> 91	<b>Q3</b> <b>64</b> 50	<b>Q4</b> 117 83	<b>OT</b> <b>O</b>	PTS. 335 284
Scoring TD Van Raaphorst 0		<b>RU</b>	<b>PA</b>	<b>RT</b>	<b>PAT</b> 39/40	<b>FG</b> 16/31	<b>S</b>	PTS. 87

C	hargers	41	9	29	3	39/40	16/31	1	335
	Redman	1	0	0	1	0/0	0/0	0	6
	Graham	1	0	0	1	0/0	0/0	0	6
	)uncan	1	0	0	1	0/0	0/0	0	6
	Hadl	2	2	0	0	0/0	0/0	0	12
	razier	2	0	2	0	0/0	0/0	0	12
	Allison	2	2	0	0	0/0	0/0	0	12
	.owe	3	3	0	0	0/0	0/0	0	18
	incoln	3	1	2	0	0/0	0/0	0	18
	oster	3	1	2	0	0/0	0/0	0	18
	arrison	4	0	4	0	0/0	0/0	0	24
	/lacKinnon	6	0	6	0	0/0	0/0	0	36
	Alworth	13	0	13	0	0/0	0/0	0	78

Foster Lincoln Lowe Allison	3 1 3 2 2 2	1 2 1 2 3 0	0 0 0 0	0/0 0/0 0/0 0/0 0/0	0/0 0/0 0/0 0/0 0/0	0 0 0	18 18 18 12	Grune Whitn <b>Charg</b> Oppor	nyer J <b>ers</b>		1 1 <b>55</b> 66	0 10 <b>1282</b> 1387	0.0 10.0 <b>23.3</b> 21.0	10 <b>54</b> 53	0 0
Frazier Hadl Duncan Graham Redman Chargers Opponents	2 2 2 1 0 1 0 1 0 0 0 1 0 0 0 1 0 0 0 1 0 0 0 1 0 0 0 1 0 0 0 1 0 0 0 0 1 0 0 0 0 0 1 0	0 0 0 29	0 1 1 2 3	0/0 0/0 0/0 0/0 0/0 3 <b>9/40</b> 31/32	0/0 0/0 0/0 0/0 0/0 1 <b>6/31</b> 17/31	0 0 0 0 0 <b>1</b> 1	12 12 6 6 6 8 <b>335</b> 284	Van R Charg Oppor Van Ra 40N, 3	nents Baphorst ( BON, 21N	(31G, 42	8 3 8 3 6) (10G, 4 2N) (25N,	43G) (31)	<b>30-39</b> 4/7 <b>4/7</b> 5/7 20G) (9G) ( N, 26G) () (		
	2-Pt. Conversions: Chargers 0-0, Opponents 1-1 (21N, 10G, 22N) (33N) (45N) (26G, 26N)														
Sacks: Charge	ers 26.0, Op	pponents	32.0				I								
Passing Hadl Tensi Lincoln Lowe Chargers Opponents	<b>Att.</b> 375 52 4 3 <b>434</b> 382	200 21 2 2 2 2 224 170	) . L 2	Yds. 2846 405 71 25 <b>3347</b> 2386	.53 .40 .50 .33 .51	3 4 0 3 <b>6</b>	Yds./Att. 7.59 7.79 17.75 8.33 7.71 6.25	<b>TD</b> 23 5 1 0 <b>29</b> 13	<b>TD%</b> .061 .096 .250 .000 <b>.067</b> .034	14 1 0 0 15 27	.037 .019 .000 .000 .000 .035	Long 78t 63t 36t 25 <b>78</b> t 68	0/ 0/ 0/	0 0 0 0 <b>331</b>	Rating 83.0 92.2 135.4 64.6 <b>85.1</b> 47.1

Rushing Lowe Foster Lincoln Allison Hadl Redman Alworth Tensi Garrison Chargers Opponents		No. 146 81 58 31 38 2 3 1 1 361 497	Yds. 643 352 214 213 95 14 10 -1 -3 1537 2403	6. 2. 7.	.4 .7 .9 .5 .0 .3 .0	57 37 23 61t 21 32 4 -1 -3 <b>61t</b>	2 0 0 0
Receiving Alworth Garrison MacKinnon Foster Lincoln Allison Lowe Frazier Norton Hadl Chargers Opponents		No. 73 46 26 26 14 12 12 9 4 2 224	Yds. 1383 642 477 260 264 99 41 144 50 -13 3347 2386	Av. 18 14 18 10 18 8 3 16 12 -6. 14 14	9 0 3 0 9 3 4 0 5 5 <b>9</b>	78t 36 46 63t 67t 20 11 30t 18 4 78t 68	4 6 2 2 0 0 2 0
Interceptions Duncan Graham Farr Matsos TM Whitehead Beauchamp Redman Milks Allen Degen Kindig Tolbert Chargers Opponents		No. 7 5 3 1 2 2 2 1 1 1 1 27 15	Yds. 67 70 68 68 9 24 7 13 8 7 0 0 0 359 278	13.	.6 0.7 0.5 0.0 0.0 0.0	31 32t 35 6 61 21 7 13 8 7 0 0 61 41	TD 0 1 0 0 0 0 0 0 0 0 0 0 0 0 0 0 0 0 0
Punting Redman Chargers Opponents	<b>No.</b> 66 <b>66</b> 52	Yds. 2442 <b>2442</b> 2235	<b>Avg.</b> 37.0 <b>37.0</b> 43.0	Net 34.5 <b>34.5</b> 35.3	<b>TB</b> 4 <b>4</b> 7	0 0 0	<b>Lg. B</b> 55 0 <b>55 0</b> 60 0
Punt Returns Duncan Graham Plump Chargers Opponents		Ret.  18 2 1 21 16	FC 4 0 8 16	Yds. 238 15 4 <b>257</b> 84	12	8.2 8 7.5 1 4.0 9. <b>2 8</b>	g. TD 31t 1 12 0 4 0 31t 1 33 0
Kickoff Return Duncan Plump Lowe Beauchamp Farr Gruneisen Whitmyer Chargers Opponents	ns	Ret. 25 15 7 4 2 1 1 55 66	Yds. 642 345 167 64 54 0 10 1282	25 23 23 16 27 0 10 <b>23</b> 21	.7 .0 .9 .0 .0	Long 50 35 54 25 35 0 10 54 53	TD
Field Goals Van Raaphorst Chargers Opponents Van Raaphorst 40N, 30N, 21N (21N, 10G, 22N		7/8 <b>7/8</b>	. <b>0-29</b> 3/8 <b>3/8</b> 5/8 5/8 40N) (13G I, 43G) (31 G, 26N)	<b>30-39</b> 4/7 <b>4/7</b> 5/7 , 20G) (9 N, 26G)		. <b>0-49</b> 2/7 <b>2/7</b> 2/10 4G, 17G, <sup>4</sup> 4G, 45N, 3	<b>50+</b> 0/1 <b>0/1</b> <b>0/1</b> 2/3 42G, 50N, 89G, 19B)



## 1965 FINAL STATISTICS

(9-2-3 Overall) First AFL West - Sid Gillman Home (4-1-2); Away (5-1-1); Postseason (0-1)													
Date W/ 09/11 W 09/19 W 09/26 T 10/03 W 10/10 W 10/10 W 11/07 W 11/14 L 11/07 W 11/14 L 11/25 W 12/19 W AFL Champio 12/26 L	3 1 1 3 3 1 3 3 2 3 2 nship (	ore 4-31 7-6 0-10 1-14 4-3 3-13 4-9 6-22 5-21 7-31 0-20 8-7 7-26 4-14 Game 0-23		Den @ O Kans Hou @ Bo @ No Bost @ Do Buff New	akland sas City ston uffalo sston ew York ( on enver ansas City alo ' York (AF ouston and	Att. 27,022 21,406 28,126 28,126 28,126 20,924 45,260 60,679 33,366 33,073 21,968 27,473 32,169 24,120 26,056							
Team Statist TOTAL FIRST I Rushing Passing Passing Penalty Third Do Fourth D TOTAL NET 7½ Avg. Per Total Pla Avg. Per Total Pla Avg. Per Total Rus NET YARDS RA Avg. Per Total Rus NET YARDS PA Avg. Per Total Rus NET YARDS PA Avg. Per Total Rus NET YARDS PA FINET PLINTING FINET PUNTING FINET PUNTI	wn: Ma wn: Ma wn Pct own: M RDS Game ys Play JSHING Game sissing Gards Li rds s/Comp on Pct on on Pct on Dct on Dc	dde/At dade/At dade/At dade/At dade/At dade/At dade/At	Att.	витт	Charge  20 21 21 20 20 20 20 20 20 21 27/21 27/22 33 401/22 70/40 35 84/92	30,361  Opponents  188 187 117 0/0 0000 0/0 0000 3268 233.4 815 4.0 1094 78.1 306 2174 155.3 38/312 2486 471/207 439 28 80/43.2 36.9 62/665 18/10							
Rushing Passing Returns TIME OF POSS		N			]	+1 L2 23 6 00		25 7 17 1 30:00					
Score by Quart Chargers Opponents	ers		<b>Q1</b> <b>20</b> 55	<b>Q2</b> <b>136</b> 57	<b>Q3</b> <b>76</b> 44	<b>Q4</b> 108 71	<b>OT</b> <b>0</b> 0	<b>PTS. 340</b> 227					
Scoring Travenio Alworth Lowe Lincoln Duncan Foster Kocourek Norton Faison Graham Hadl Whitehead Chargers Opponents	TD 0 14 8 7 2 2 2 1 1 1 1 1 41 25	RU 0 0 6 3 0 2 0 0 0 0 1 0 1 7	PA 0 14 1 4 0 0 2 2 0 0 0 0 2 2 3 17	RT 0 0 1 0 2 0 0 0 0 1 1 0 0 1 0 0 1 0 0 1 0 0 1 0 0 1 0 0 0 1 0 0 0 1 0 0 0 0 1 0	PAT 40/40 0/0 0/0 0/0 0/0 0/0 0/0 0/0 0/0 0	FG 18/31 0/0 0/0 0/0 0/0 0/0 0/0 0/0 0/0 0/0 0/	<b>S</b> 0 0 0 0 0 0 0 0 0 0 0 0 0 0 0 0 0 2	94 84 48 42 12 12 12 12 6 6 6 6 6 340 227					
2-Pt. Convers	ions: C	2-Pt. Conversions: Chargers 0-1, Opponents 0-0											

Z-Pt. Conversions:	Chargers 0-1,	Opponents u-u

Sacks: Chargers 38.0, Opponents 27.0

Passing	Att.	Comp.	Yds.	Comp.%	Yds./Att.
Hadl	348	174	2798	.500	8.04
Breaux	43	22	404	.512	9.40
Lowe	4	3	81	.750	20.10
Foster	3	2	31	.667	10.33
Lincoln	3	2	65	.667	21.67
Chargers	401	203	3379	.506	8.43
Opponents	471	207	2486	.439	5.28

Rushing Lowe Foster Lincoln Allison Hadl MacKinr Sweene Breaux Norton Shea Alworth Charger Oppone	non y		No. 222 121 74 28 28 3 0 1 1 3 482 306	Yds. 1121 469 302 98 91 17 8 -1 -5 -12 2083 1094	4. 3. 5. -1. -5. -4. <b>4.</b>	.0 9 11 5 3 .7 - 0 0 0	Long 59t 22 24 17 23 9 8 -1 -5 -5 -5 9	<b>TD</b> 6 2 3 0 1 0 0 0 0 <b>12</b> 7
Receiving Alworth Norton Kocoure Lincoln Lowe Foster Allison MacKing Taylor Charges	non rs		No. 69 34 28 23 17 17 8 6 1 <b>203</b> 207	Yds. 1602 485 363 376 126 199 109 106 13 3379 2472	23 14 13 16 7 11 13 17 13 16	.2 .3 .0 .3 .4 .7 .6 .7	85t 61 29 66t 45t 23 44 38 13 85t 73t	14 2 2 4 1 0 0 0 0 2 2 4 1 7
Interce Whitehe Graham Warren Duncan Degen Westmo Faison Redman Allen D. Harris Charges Oppone	ead oreland		No. 7 5 5 4 2 1 1 1 28 26	Yds. 127 108 43 30 6 28 24 11 0 0 377 451	Ave 188 21. 8. 7. 3. 28. 24. 11. 0. 0. 13. 17.	.1 .6 .5 .0 .0 .0 .0	Long 35t 51t 26 26 6 28 24t 11 0 0 51t 65t	TD 1 1 0 0 0 0 0 0 0 0 0 0 0 0 0 0 0 0 0
Punting Hadl Redman Allison Whitehe Charger Oppone	ead rs	No. 38 29 2 1 <b>70</b> 80	Yds. 1544 1145 72 40 <b>2801</b> 3452	<b>Avg.</b> 40.6 39.5 36.0 40.0 <b>40.0</b> 43.2	Net 33.9 37.9 36.0 40.0 <b>35.7</b> 36.9	<b>TB</b> 3 0 0 0 0 <b>3</b> 0	0 0 0 0 0 0	<b>Lg. B</b> 65 0 59 0 39 0 40 0 <b>65 0</b> 70 1
Punt Re Duncan Graham D. Harris Charges Oppone	s 's		<b>Ret.</b> 30 5 3 <b>38</b> 27	FC 0 0 0 0	Yds. 464 36 8 <b>508</b> 242	Avg. 15.5 7.2 2.7 <b>13.4</b> 9.0	12	t 2 0 7 0 6t 2
Kickoff Duncan Farr TM Foster Allison Carson Lincoln D. Harris Kirner MacKinr Charger Oppone	ΓM S non	5	Ret. 26 7 5 4 3 2 1 1 50 64	Yds. 612 123 108 80 44 46 15 0 0 <b>1028</b> 1418	20 14 23 15 0 0	1.6 1.0 1.0 1.0 1.0 1.0 1.0	24 36 24 36 24 21 27 15 0 0 <b>39</b> 69	TD 0 0 0 0 0 0 0 0 0 0 0 0 0 0 0 0 0 0 0
Field Go Travenic Charger Oppone Travenio	r <b>s</b> nts	10	0/12 1 <b>/12</b>	<b>20-29</b> 4/6 <b>4/6</b> 5/6 9G) (41N,	<b>30-39</b> 3/5 <b>3/5</b> 5/10 19G)(130	40- 1/ 1/ 3/- 3, 27N)	- <b>49 !</b> 7 ( <b>7 (</b> 4 ( (22B, 19	5 <b>0+</b> 0/1 <b>0/1</b> 0/7 6G, 19G

Opponents 3/7 5/6 5/10 3/4 0/7 Travenio (326, 256, 43N) (0N, 29G) (41N, 19G)(13G, 27N) (22B, 15G, 19G) (40G, 42N, 10G, 41N)(20G, 41N, 19G) (49N, 42N) (37B) ( )37N, 9G, 14G) (26G) (32G, 12G, 32G) (50N, 15G)

TD	TD%	Int.	Int.%	Long	Sack/Lost	Rating
20	.057	21	.060	85t	0/0	71.3
2	.047	4	.093	66t	0/0	60.6
0	.000	0	.000	42	0/0	116.7
0	.000	0	.000	21	0/0	100.7
1	.333	1	.333	34t	0/0	109.7
23	.057	26	.065	85t	27/276	71.5
17	.036	28	.059	73t	38/312	48.0

#### YEAR-BY-YEAR STATISTICS, 1960-2007



#### 1964 FINAL STATISTICS

(8-5-1 Overall) First AFL West - Sid Gillman
Home (4-3): Away (4-2-1): Postseason (0-1)

Date	W/L	Score	Opponent	Att.
09/12	W	27-21	Houston	22.632
09/20	L	28-33	Boston	20,568
09/26	L	3-30	@ Buffalo	40.167
10/03	T	17-17	@ New York (AFL)	47,746
10/09	W	26-17	@ Boston	35,095
10/18	W	42-14	Denver	23,332
10/25	W	20-17	@ Houston	21,671
11/01	W	31-17	Oakland	25,557
11/08	W	31-20	@ Denver	19,670
11/15	W	28-14		19,792
11/26	L	24-27	Buffalo	31,860
12/06	W	38-3	New York (AFL)	25,753
12/13	L	6-49	Kansas City	26,562
12/20	L	20-21	@ Oakland	20,124
	mpions	hip Game		
12/26	. L	7-20	@ Buffalo	40,242

Team Statistics TOTAL FIRST DOWNS Rushing Passing Passing Penalty Third Down: Made/Att. Third Down Pct. Fourth Down Pct. Fourth Down Pct. TOTAL NET YARDS Awy Per Game Total Plays Awy Per Game Total Plays Awy Per Game Total Plays Awy Per Game Total Rushes NET YARDS PASSING Awy Per Game Sacked/Yards Lost Gross Yards Attempts/Completions Completion Pct. Had Intercepted PUNTS/AVERAGE NET PUNTING AVG. PENALTIES/YARDS FUMBLES/SPALL LOST TOUCHDOWNS Rushing Passing Returns TIME OF POSSESSION		Charger 255 8 8 155 125 125 125 125 125 125 125 125 125	0 5532000006617755477022411334300311955444882	:: 48	2044 78 244 20 0/0 0/0 0/0 0/0 0/0 0/0 0/0 0/0 0/0
	1 Q2	Q3	Q4	OT	PTS.
	1 116	81	83	0	341

Opponents			48	98	52	102	0	300
Scoring Alworth Lincoln Norton Kocourek Lowe Travenio Agajanian Blair McDougall MacKinnon Faison Hadl Schmidt Chargers Opponents	TD 15 6 6 5 5 0 0 0 2 2 1 1 1 44 36	RU 2 4 0 0 3 0 0 0 2 2 0 1 0 1	PA 13 2 6 5 2 0 0 0 0 0 0 0 0 28 22	RT 0 0 0 0 0 0 0 0 0 0 1 0 1 2 4	PAT 0/0 16/17 0/0 0/0 0/0 10/12 8/8 5/6 0/0 0/0 0/0 0/0 0/0 0/0 39/43 32/33	FG 0/0 5/12 0/0 0/0 0/0 0/0 2/5 2/4 3/5 0/0 0/0 0/0 0/0 0/0 12/26 14/31	<b>S</b> 0 0 0 0 0 0 0 0 0 0 0 0 0 0 2	90 67 36 30 16 14 14 12 6 6 6 <b>341</b> 300

2-Pt. Conversions: McDougall, Chargers 1-1, Opponents 3-3

Sacks: Chargers 38.0, Opponents 22.0

Rushing Lincoln Lowe MacKinnon Kinderman McDougall Hadl Alworth Robinson Rote Chargers Opponents		No. 155 130 24 24 23 20 3 1 10 390 399	Yds. 632 496 124 111 73 70 60 10 -12 1564	Avg. 4.1 3.8 5.2 4.6 3.2 3.5 20.0 10.0 -1.2 4.0 3.8	Long 25 50 48 22 24 20 35 10 50 50	t 4
Receiving Alworth Norton Lincoln Koccurek Lowe MacKinnon Robinson McDougall Kinderman Whitehead Rote Chargers Opponents		No. 61 49 34 33 14 10 10 8 3 1 1 224 240	Yds. 1235 669 302 593 182 177 93 106 21 -4 -11 3363 2926	Avg. 20.2 13.7 8.9 18.0 17.7 9.3 13.3 7.0 -4.0 11.0 15.0	Long 82 58 37 49 41 37 21 24 18 -4 -11 82 68	tt 13 6 2 2 5 5 5 5 6 6 0 0 0 6 6 0 0 0 6 6 0 0 0 6 6 0 0 0 6 6 0 0 0 6 6 0 0 0 6 6 0 0 0 6 6 0 0 0 6 6 0 0 0 6 6 0 0 0 6 6 0 0 0 6 6 0 0 0 6 6 0 0 0 6 6 0 0 0 0 6 6 0 0 0 0 6 6 0
Interceptions Westmoreland Allen Graham D. Harris Whitehead McNeil Warren Schmidt Faison R. Carpenter Buncom Petrich Duncan Chargers Opponents		No. 6 4 4 4 3 3 2 2 1 1 1 1 1 1 30 30 30	Yds. 51 75 24 82 43 30 28 58 42 29 11 11 3 487 378	8.5 18.8 6.0 27.3 14.3 15.0 14.0 58.0 42.0 29.0 11.0 3.0 <b>16.2</b>	Long 38 33 44 33 17 28 42 29 11 11 3	0 0 0 0 0 0 0 0 0 0 0 0 0 0 0 0 0 0 0
Punting Hadl Whithead Chargers Opponents	No. 62 1 <b>63</b> 62	Yds. 2447 30 <b>2477</b> 2663	Avg. 39.5 30.0 <b>39.3</b> 43.0		TB I-20 5 0 0 5 0 4 0	Lg. B 71 0 30 0 71 0 61 0
Punt Returns Alworth Robinson Duncan Graham Westmoreland Warren Chargers Opponents		Ret.  18 7 4 2 2 1 34 32	FC 0 0 0 0 0 0 0 0 8 10	Yds. 189 41 19 24 10 0 <b>283</b> 416	Avg. 10.5 5.9 4.8 12.0 5.0 0.0 <b>8.3</b> 13.0	Lg. TD 43 0 24 0 9 0 17 0 6 0 0 0 43 0 58 1
Kickoff Return Westmoreland Warren Duncan Graham Robinson R. Carpenter Norton Wright Chargers Opponents	ıs	Ret. 18 13 9 7 3 1 1 1 53 66	Yds. 360 353 318 172 70 15 0 0 1288	Avg. 20.0 27.2 35.3 24.6 23.3 15.0 0.0 24.3 23.7	43 54 91 34 26 1 15	0 0 0 0 0 0 0 0 0 0 0 0 0 0 0 0 0 0 0 0
Field Goals Lincoln Blair Travenio Agajanian Chargers Opponents Lincoln ()()()(4 40N, 17G, 33G)	7G, 2	2/4 2/2 2/2 1/1 <b>7/9</b>	20-29 1/3 0/1 0/1 0/0 1/5 2/9 ()(43B)()(	30-39 1/3 1/2 0/0 1/1 3/4 8/10 )(16B) (27	<b>40-49</b> 1/4 0/0 0/1 0/2 <b>1/7</b> 3/9 (G)(19G, 16	50+ 0/0 0/0 0/1 0/0 <b>0/1</b> 0/2 N) ()(24N,

Passing	Att.	Comp.	Yds.	Comp.%	Yds./Att.	TD	TD%	Int.	Int.%	Long	Sack/Lost	Rating
Hadl	274	147	2157	.536	7.87	18	.066	15	.055	76t	11/124	78.7
Rote	163	74	1156	.454	7.09	9	.055	15	.092	82t	11/97	49.5
Lincoln	4	2	61	.500	15.25	1	.250	0	.000	53t	0/0	135.4
Lowe	2	0	0	.000	0.00	0	.000	0	.000	0	0/0	39.6
Alworth	1	1	-11	100.0	-11.00	0	.000	0	.000	-11	0/0	79.2
Kinderman	1	0	0	.000	0.00	0	.000	0	.000	0	0/0	39.6
Chargers	445	224	3363	.503	7.56	28	.063	30	.067	82t	22/221	68.4
Opponents	484	240	2926	.496	6.05	22	.045	30	.062	68t	38/408	57.9



## 1963 FINAL STATISTICS

•											
(11-3 Overall) First AFL West - Sid Gillman Home (6-1); Away (5-2); Postseason (1-0)											
Date	14 24 34 24 38 33 53 22 25 20 58	4-10 7-13 4-10 4-50 4-20 3-17 3-34 3-7 7-6 3-13 7-0 7-41 0-14 3-20 iame 1-10		Buff Bost Kans @ D New @ K Oakl @ N @ B Hou @ O	ton sas City enver			Att. 22,344 26,097 22,654 18,428 27,189 30,107 30,182 18,336 28,402 38,592 31,713 20,249 18,540 31,312 30,127			
Team Statistics					Charge	rs		onents			
TOTAL FIRST DC Rushing Penalty Third Down Third Down Third Down Third Down ToTAL NET YAR Avg. Per G. Total Plays Avg. Per Pl. NET YARDS PASS. Avg. Per Pl. NET YARDS PASS. Avg. Per G. Total Rushing Gross Yard Attempts/I Completion Had Interc PUNTS/AVERAG PASS. Avg. Per G. Sacked/ Ya Gross Yard Attempts/I Completion Had Interc PUNTS/AVERAG NET PUNTININ A PENALTIES/YARE PUMBLES/BALL TOUCH DOWNIS Rushing Passing Returns TIME OF POSSE	n: Ma n Pct. wn: M wn Pc DS ame ay HING ame erds Lc s c Comp n Pct. eptec E LOS	de/At lade// it. ost ost	Att.		0, 00 0, 00 51! 3688 77, 6 22(2) 157 329 210 20/18 31: 357/22 60/38 35 77/77 16/1	1.2 24 26 6 70 00 70 6 6 6 7 7 7 3 3 3 4 9 6 6 6 6 7 7 7 8 8 8 8 8 9 1 2 7 7 8 8 8 8 8 8 8 9 8 9 9 9 9 9 9 9 9 9	47 5	241 85 135 21 0/0 .000 .000 .000 .000 .000 .000 .000			
Score by Quarters Chargers			Q1 81	Q2 128	Q3 85	Q4 105	OT 0	PTS. 399			
Opponents  Scoring Blair Alworth Lowe Lincoln Kocourek B. Jackson MacKinnon Robinson Rote McDougall Morton Faison Chargers Opponents	TD 0 11 10 8 5 4 4 2 2 1 1 1 0 0 50 28	RU 0 0 8 5 0 4 0 0 0 1 0 0 0 2 0 10	37 PA 0 11 2 3 5 0 4 2 0 0 0 0 0 1 0 0 28 17	68  RT 0 0 0 0 0 0 0 0 1 1 0 0 2 1	PAT 44/47 0/0 0/0 0/0 0/0 0/0 0/0 0/0 0/0 0/0 0/	106  FG 17/28 0/0 0/0 0/0 0/0 0/0 0/0 0/0 0/0 0/0 0/	S O O O O O O O O O O O O O O O O O O O	255  PTS. 95 66 60 48 32 24 12 12 6 6 6 6 2 399 255			
<b>2-Pt.</b> Conve	rsion	IS:	Faiso	n,	Kocourek	, Cha	rgers	2-2,			

Rushing Lowe Lincoln McDougall B. Jackson Rote Hadl Alworth Chargers Opponents		No. 177 128 39 18 24 8 2 396 378	Yds. 1010 826 201 64 62 26 14 <b>2203</b> 1468	Avg. 5.7 6.5 5.2 3.6 2.6 3.3 7.0 <b>5.6</b> 3.9	Long 666 766 22 144 15 33 21 <b>76</b> 1 41	5 1 4 2 0 0
Receiving Alworth Lowe Lincoln Kocourek Norton Robinson MacKinnon McDougall B. Jackson Chargers Opponents		No. 61 26 24 23 21 18 11 10 8 202 231	Yds. 1205 191 325 359 281 315 262 115 85 3138 2976	Avg. 19.8 7.3 13.5 15.6 13.4 17.5 23.8 11.5 10.6 <b>15.5</b>	Long 851 311 391 351 36 711 691 26 26 <b>85</b> 1	2 3 5 1 2 4 0 0 0 t 28
Interceptions D. Harris Allen Maguire McNeil Mitinger Karas Blair Glick Whitehead Chargers Opponents		No.  8 5 4 4 3 2 1 1 29 24	Yds. 83 37 47 23 26 30 40 13 0 299 357	Avg. 10.4 7.4 11.8 5.8 8.7 15.0 40.0 13.0 0.0 <b>10.3</b>	Long 22' 26 38 21 18 30 40 13 0 <b>40</b>	TD 1 0 0 0 0 0 0 0 0 0 0 0 0 0 0 0 0 0 0
Punting Maguire Hadl Chargers Opponents	No. 58 2 <b>60</b> 50	Yds. 2241 75 <b>2316</b> 2185	<b>Avg.</b> 38.6 37.5 <b>38.6</b> 43.7	35.6 37.5 <b>35.2</b>	B I-20 0 0 0 0 0 0 0 0	<b>Lg. B</b> 60 0 38 0 <b>60 0</b> 72 1
Punt Returns Alworth Lincoln D. Harris Chargers Opponents		Ret. 11 7 4 22 22	FC 0 0 0 0	Yds. 120 98 43 <b>261</b> 204	10.9 14.0 10.8 <b>11.9</b>	.g. TD 61 0 47 0 23 0 <b>61 0</b> 28 0
Kickoff Returns Lincoln Alworth Westmoreland Lowe McDougall D. Harris Robinson B. Jackson Maguire Sweeney Chargers Opponents		Ret. 17 10 10 5 3 2 2 1 1 1 52 76	Yds. 439 216 204 132 77 34 27 16 5 18 1168	Avg. 25.8 21.6 20.4 26.4 25.7 17.0 13.5 16.0 5.0 18.0 22.5	Long 44 34 26 41 26 27 20 16 5 18 44	TD 0 0 0 0 0 0 0 0 0 0 0 0 0 0 0 0 0 0 0
Field Goals Blair Chargers Opponents Blair (ON, ON) (30 (18G) (12N, 48N) (17G, 28G, 13G)		5/15 5/15 5/19	<b>0-29</b> 6/6 <b>6/6</b> 4/4 38G)()(28 5, 41G)(4:	<b>30-39</b> 4/4 <b>4/4</b> 9/11 3G, 26N)(2 2G, 20G)(4	<b>40-49</b> 2/3 <b>2/3</b> 2/3 2/3 (9G, 39N) (2 (5N) (22G, 4	50+ 0/0 0/0 0/0 0/0 23G, 36G) ±3N, 10G)

Sacks: Chargers 31.0, Opponents 20.0

Passing	Att.	Comp.	Yds.	Comp.%	Yds./Att.	TD	TD%	Int.	Int.%	Long	Sack/Lost	Rating
Rote	286	170	2510	.594	8.78	20	.070	17	.059	85t	0/0	86.7
Hadl	64	28	502	.438	7.84	6	.094	6	.094	69t	0/0	63.4
Lowe	4	2	100	.500	25.00	1	.250	1	.250	71t	0/0	95.8
Lincoln	1	0	0	.000	0.00	0	.000	0	.000	0	0/0	39.6
McDougall	1	1	11	100.0	11.00	1	100.0	0	.000	11t	0/0	152.1
Norton	1	1	15	100.0	15.00	0	.000	0	.000	15	0/0	118.8
Chargers	357	202	3138	.566	8.79	28	.078	24	.067	85t	20/188	84.0
Opponents	472	231	2976	.489	6.31	17	036	29	061	73t	31/283	55.5

#### YEAR-BY-YEAR STATISTICS, 1960-2007



#### 1962 FINAL STATISTICS

(4-10 Ov Home (3				Vest -	Sid Gi	llman			
09/07 09/16 09/23 09/30 09/30 10/07 10/13 10/19 10/28 11/04 11/11 11/25 12/02 12/09 12/16	<b>W/L</b>	4( 1) 4; 38 1( 2) 2( 2) 2; 3;	1-30 0-14 7-42 2-33 8-28 0-35 0-24 3-23 0-23 0-40 7-33 1-21 4-20		@ D New Hou @ O Dalli @ B @ N Den Buff @ H Oak Bost	alo ouston land ton	AFL)		Att. 28,000 22,003 28,061 13,000 23,092 20,074 20,888 21,467 22,204 28,235 17,874 19,887 18,384
Rus Pas Per Thi Fo.L Fo.L TOTAL N Avc Tot Avc Tot Avc Tot Avc Tot Avc Tot NETYAR Avc Sac Grc Att Cor Hal PUNTS// NET PUNB FUMBLE TOUCHD Rus Pass	IRST DC shing shing alty rd Dow urth Dow urth Dow ET YAR J. Per G. J. Per G. J. Per G. J. Per G. J. Red/Mar J. Red/Mar Mar J. Per G. J. Red/Mar J. Red/Mar Mar J. Per G. J. Red/Mar J. Red/Mar Mar J. Red/Mar Mar J. Red/Mar Mar J. Red/Mar Mar J. Red/Mar J. Red/	L 17-26 @ Dallas (AFL)  stics Charger  TODWNS 21  ng g 11  gy 11  Down: Made/Att. 0/  Down Pct. 0.00  Down Pct. 0.00  Down Pct. 0.00  Down Pct. 0.00  Page 10  Down Pct. 0.00  Page 11  Page 12  Down Pct. 0.00  Page 12  Down Pct. 0.00  Down					1.7 232 232 232 24 200 200 200 200 200 200 200 200 200	4 4C 6	248 249 2105 2105 2105 2105 2105 2105 2105 2105
Score by C Chargers Opponer	5	S		<b>Q1</b> <b>75</b> 75	<b>Q2</b> <b>102</b> 128	<b>Q3</b> <b>66</b> 81	<b>Q4</b> <b>71</b> 108	<b>OT</b> <b>O</b>	<b>PTS. 314</b> 392
Scoring Blair B. Jackso Nortone Konder Lincoln Alworth McDouge Robinsor MacKinn Braxton Carolan Gibson Hadl Kemp TM Chargers Opponer	all n on	77 7 4 4 3 3 3 2 1 1 1 1 1 1 1 1 1 1 1 1 1 1 1 1	RU 0 5 0 0 2 0 3 0 0 1 0 0 1 1 1 1 16	PA 0 2 7 4 1 3 0 0 3 2 0 0 0 0 0 2 7	RT 0 0 0 0 0 0 0 0 0 0 0 0 0 0 0 0 0 0 0	PAT 31/34 0/0 0/0 0/0 0/0 0/0 0/0 0/0 0/0 0/0 0/	FG 17/20 0/0 0/0 0/0 0/0 0/0 0/0 0/0 0/0 0/0	<b>S</b> 0 0 0 0 0 0 0 0 0 0 0 0 0 0 0 0 0 0 0	PTS. 82 42 42 42 26 24 18 18 18 18 6 6 6 6 314 392

2-Pt. Conversions: Braxton, Kocourek, Chargers 2-3, Opponents 4-4

Sacks: Chargers 41.0, Opponents 28.0

Passing Hadl Wood TM	Att. 260 97	Comp. 107 41	<b>Yds.</b> 1632 655	Comp.% .412 423	Yds./Att. 6.28 6.75
Kemp TM Keckin Lincoln	45 9	13	292 64 43	.289 .556	6.49 7.11
Chargers Opponents	<b>416</b> 402	<b>168</b> 196	<b>1686</b> 2926	.400 <b>.404</b> .488	8.60 <b>6.46</b> 7.28

TD TD%

15 .058 4 .041 2 .044 0 .000

2 23 29

.400

**.055** 

Int.%

.092

.044

0 .000

**34 .082** 29 .072

23t **72t** 98t

Rushing Lincoln B. Jackson MacKinnon McDougall Hadl Braxton Kemp TM Alworth Coan Robinson Gillett Keckin Wood TM Chargers Opponents		No. 117 106 55 43 40 17 8 11 12 2 2 1 1 409 437	Yds. 574 411 224 197 139 35 28 17 10 10 8 3 0 1672	3 4 4 3 2 3 17 0 5 4 3 0 <b>4</b>	.9 .1 .6 .5 .1 .5 .0 .8 .0	Long 86t 19 24 24t 18 15 19 17 8 7 5 3 0 <b>86t</b> 52	5 0 3 1 1 1 0 0 0 0
Receiving Norton Kocourek Robinson Lincoln B. Jackson Alworth MacKinnon McDougall Braxton Carolan Coan Chargers Opponents		No. 48 39 21 16 13 10 9 4 4 1 168 196	Yds. 771 688 391 214 136 226 125 27 17 39 52 2686 2926		.1 .6 .6 .4 .5 .6 .9 .8 .3 .0	Long 47 45 72t 29 33 67t 32t 10 10 18 52 <b>72t</b> 98t	1 2 3 2 0 0 1 0
Interceptions Gibson D. Harris Buncom Bethune Blair Karas McNeil Faison Whitehead Maguire Allen Chargers Opponents		No.  8 5 4 3 2 1 1 1 29 34	Yds. 85 52 49 6 36 86 80 18 13 7 340 508	18	.6 .4 .3 .0 .0 .0 .0 .0 .0	Long 37t 366 266 44 19 8 366 30 18 13 7 37t 91t	0 0 0 0 0 0 0 0
Punting Maguire Chargers Opponents	<b>No.</b> 79 <b>79</b> 68	Yds. 3289 <b>3289</b> 2768	<b>Avg.</b> 41.6 <b>41.6</b> 40.7	<b>Net</b> 38.7 <b>38.7</b> 36.6	<b>TB</b> 0 <b>0</b> 0	0 0 0	<b>Lg. B</b> 66 0 <b>66 0</b> 64 0
Punt Returns Lincoln Gibson D. Harris Braxton Chargers Opponents		Ret. 11 10 7 1 <b>29</b> 26	FC 0 0 0 0 0	<b>Yds.</b> 94 89 95 0 <b>278</b> 229	13 ( <b>9</b>	3.5 3.9 3.6 3.0 3.6	.g. TD 17 0 27 0 34 0 0 0 <b>34 0</b> 73t 1
Kickoff Return Robinson Lincoln Bethune McDougall Coan Gibson B. Jackson Klotz TM Chargers Opponents	is	Ret. 322 14 122 3 2 2 1 1 67 56	Yds. 748 398 251 71 31 55 16 15 1585	23 28 20 23 15 27 16 15 23	8.4 9.9 8.7 6.5 6.0	57 103t 27 28 28 39 16 15 <b>103t</b> 87t	0 0 0 0 0 0
Field Goals Blair Chargers Opponents Blair (42B) (440 (27G, 15G) () (1		5/7 <b>5/7</b>	<b>20-29</b> 5/5 <b>5/5</b> 2/4 (10G, 270 2G) (42G,	<b>30-39</b> 2/2 <b>2/2</b> 4/5 (27G)(35		5 <b>/6</b> 5 <b>/6</b> 5 <b>/6</b> 2/4 27G) (43	50+ 0/0 0/0 1/2 3N, 43G)

**Rating** 43.3 49.1

50.4

110.8

**47.0** 67.0

Sack/Lost

0/0

28/252



### 1961 FINAL STATISTICS

e W/L Sc	ore	03130	oson (0 Opp	onent			Att.
10 W 2	6-10 4-0		@ Dakl	allas (AFL)	)		24,500 20,216
24 W 3	4-24		Hou	ston		29,210	
30 W 19 07 W 38	9-11 8-27			uffalo oston		-	20,742 17,748
15 W 2:	5-10		@ N	ew York (	AFL)		25,136
	1-10 7-0		@ O. Den	akland			12,014 32,584
05 W 48	8-13			York (AF	L)		33,391 7,859
12 W 1	9-16 4-14		@ D	enver as (AFL)			7,859 33,788
03 L 1	3-33		@ H	ouston			37,845
	8-10 0-41		Buff Bost				24,486 21,339
Championship (	Game						
m Statistics	3-10		Hou	ston <b>Charge</b>	rc		29,556 onents
AL FIRST DOWNS	5			20	38	Орр	224
Rushing Passing				11	31 10		79 124
Penalty				]	17		21
Third Down: Ma Third Down Pct		t.		.00	/0 nn		.000
Fourth Down: N	1ade/A	Att.		0,	/0		0/0
Fourth Down Po AL NET YARDS	ct.			.00 432	00		.000 3726
Avg. Per Game				309	).1		266.1
Total Plays Avg. Per Play				84	41 .1		927
YARDS RUSHING	ā			148	31		4.0
Avg. Per Game				105	i.8 90		97.4 400
Total Rushes YARDS PASSING				284			2363
Avg. Per Game				203	1.4	,	168.8
Sacked/Yards Lo Gross Yards	ost			28/27 312	71	4	2/373 2736
Attempts/Comp	oletion	IS		423/19	90	48	35/224
Completion Pct. Had Intercepted				.44	25		.462 49
ITS/AVERAGE				62/42	1.3	7	0/40.1
PUNTING AVG. IALTIES/YARDS				62/42 62/39 88/68	1.5 33	5	34.1 34/501
ABLES/BALL LOS	T			32/1	19		33/17
JCHDOWNS Rushing					52 24		27 7
Passing					17 11		16
Returns E OF POSSESSIOI	N			30:0			30:00
re by Quarters rgers		Q1 80	Q2 150	Q3 80	Q4 86	OT 0	PTS. 396
onents		64	56	51	48	Ō	219
ring TD	<b>RU</b>	<b>PA</b> 0	RT ()	<b>PAT</b> 42/47	FG 13/25	<b>S</b>	PTS. 81
re 9	9	0	Õ	0/0	0/0	0	54
np 6 ton 6	6	0 6	0	0/0	0/0 0/0	0	36 36
ourek 4	0	4	0	0/0	0/0	0	24
	1	0	2	1/2 0/0	0/1 0/0	0	19 18
nba 3 vers 3	ő	0	3	0/0	0/0	0	18
vers 3		3	0	0/0 0/0	0/0 0/0	0	18 18
vers 3	0			0/0	0/0	0	18
vers 3	0	0	0				
vers 3	0 3 2	0	0	0/0	0/0	0	12
vers 3 Harris 3 es 3 oln 3 erson 3 : 2 Neil 2 poitto 2	0	0 0 0 2		0/0 0/0 0/0	0/0 0/0 0/0		12 12 12
vers 3 Harris 3 es 3 oln 3 erson 3 erson 2 Neil 2 rpitto 2 n 1	0 3 2 0 0	0 0 0 2 0	0 2 0 1	0/0 0/0 0/0 0/0	0/0 0/0 0/0 0/0	0 0 0	12 12 6
vers 3 larris 3 es 3 oln 3 erson 3 veil 2 rpitto 2 n 1 lson 1 lan 1	0 3 2 0 0 0 0	0 0 0 2 0 0	0 2 0 1 1	0/0 0/0 0/0 0/0 0/0 0/0 0/0	0/0 0/0 0/0 0/0 0/0 0/0	0 0 0 0 0 0	12 12 6 6
vers 3 alarris 3 es 3 oln 3 oln 3 erson 3 i 2 deil 2 rpitto 2 rn 1 dson 1	0 3 2 0 0 0	0 0 0 2 0	0 2 0 1	0/0 0/0 0/0 0/0 0/0	0/0 0/0 0/0 0/0 0/0	0 0 0 0 0	12 12 6 6

Passing	Att.	Comp.	Yds.	Comp.%	Yds./Att.
Kemp	364	165	2686	.453	7.38
Enis	55	23	365	.418	6.64
Lowe	4	2	70	.500	17.50
Chargers	423	190	3121	.449	7.38
Opponents	485	224	2736	.462	5.64

Rushing Lowe Roberson Flowers Lincoln Kemp Enis Laraba Maguire Chargers Opponents		No. 175 58 51 41 43 16 5 1 <b>390</b> 400	Yds. 767 275 177 150 105 13 5 -11 1481 1363	Avg 4. 4. 3. 3. 2. 0. 1. -11. 3.	4 7 5 7 4 8 0 0 8	87t 59t 11 17 23 9 3 -11 87t 74t	<b>TD</b> 9 3 3 0 6 2 1 0 <b>24</b> 7
Receiving Kocourek Norton Lowe Flowers Hayes Lincoln Clark Scarpitto Roberson MacKinnon Chargers Opponents		No. 55 47 17 16 14 12 11 9 6 3 190 224	Yds. 1055 816 103 175 280 208 182 163 81 58 3121 2736	Avg 19. 17. 6. 10. 20. 17. 16. 18. 13. 19.	2 4 1 9 0 3 5 1 5 3 <b>4</b>	76t 52 32 31 39 91t 33 53t 24 45 <b>91t</b> 87t	4 6 0 0 3 2 0 2 0 0 17 16
Interceptions McNeil D. Harris Zeman Laraba Allen Gibson Karas Falson Blair Hudson Maguire Whitehead Chargers Opponents		No. 9 7 8 5 5 5 5 3 2 2 1 1 49 25	Yds. 349 140 89 151 111 43 21 14 4 5 2 0 929 272	Avg 38. 20. 11. 30. 22. 8. 7. 7. 2. 5. 2. 0. 19. 10.	8 0 1 2 2 6 0 0 0 0 0	76t 56t 21 60t 59t 23 11 8 4 5t 2 0 76t 33	2 3 0 2 1 0 0 0 0 0 0 9
Punting Maguire Chargers Opponents	<b>No.</b> 62 <b>62</b> 70	Yds. 2621 <b>2621</b> 2805	<b>Avg.</b> 42.3 <b>42.3</b> 40.1	<b>Net</b> 39.5 <b>39.5</b> 34.1	TB I- 0 0 0	-20   	<b>Lg. B</b> 82 1 <b>82 1</b> 64 2
Punt Returns Gibson Lincoln Scarpitto Lowe Zeman Chargers Opponents		Ret. 14 7 4 1 1 27 22	FC 0 0 0 0 0 0 0 0 0 0 0 0 0 0 0 0 0 0 0	Yds. 209 150 47 0 12 418 172	Avg. 14.9 21.4 11.8 0.0 12.0 <b>15.5</b> 7.8	<b>Lg.</b> 39 57 28 0 12 <b>57</b> 22	0 t 1 0 0 0
Kickoff Return Roberson Lowe Lincoln Gibson	ns	Ret. 11 10 4 3	Yds. 189 240 98 17	17 24 24	.0	32 35 31 9	<b>TD</b> 0 0 0 0 0
Scarpitto Kemp Blair Ferrante Karas Mix Schmidt Selawski Chargers Opponents		3 2 1 1 1 1 39 65	50 18 2 0 5 0 22 1 <b>642</b> 1521	16. 9 2. 0. 5. 0. 22. 1. 16.	.7 .0 .0 .0 .0 .0 .0	22 14 2 0 5 0 22 1 <b>35</b> 76	0

TD TD% Int. Int.% Long Sack/Lost Rating

#### YEAR-BY-YEAR STATISTICS, 1960-2007



#### 1960 FINAL STATISTICS

(10-4 Overall) Fifth AFL West - Sid Gillman Home (5-2); Away (5-2); Postseason (0-1)								
<b>Date</b> 09/10	W/L	<b>Score</b> 21-20	Opponent Dallas (AFL)					
09/18	í	28-38	@ Houston					

Date 09/10 09/18 09/25 10/02 10/08 10/16 10/28 11/04 11/13 11/27 11/27 12/04 12/10	W/L W L W W W W W W W W W W W W W W W W	21-20 28-38 0-17 24-10 0-35 23-19 45-16 21-7 24-21 3-32 52-28 41-17 41-33 50-43	Opponent Dallas (AFL) @ Houston @ Dallas (AFL) @ Buffalo Boston @ Denver @ Boston @ New York (AFL) Houston Buffalo Oakland @ Oakland Denver New York (AFL)	Att. 17,724 20,156 42,000 15,821 18,226 19,141 13,988 19,402 21,805 16,161 15,075 12,061 9,928 11,457
<b>AFL Cha</b> 01/01	mpions	hip Game 16-24	@ Houston	32,183

Team Statistics TOTAL FIRST DOWNS Rushing Passing Penalty Third Down Made/Att. Third Down Pct. Fourth Down Pct. TOTAL NET YARDS Avg Per Game Total Plays Avg Per Flay NET YARDS RUSHING Avg Per Game Total Rushes Total Rushes Total Rushes Avg Per Game Total Rushes Total Rushes Total Rushes Avg Per Game Sacked/Yards Lost Gross Yards Attempts/Completions Completion Pct. Had Intercepted PUNTS/AVERAGE NET PUNTING AVG. PENALITES/YARDS FUMBLES/BALL LOST TOUCHDOWNS Rushing Passing Returns	Chargers 273 106 141 26 0/0 .000 .000 .000 4713 336.6 878 5,4 1900 135,7 397 2813 200.9 40/364 31,77 41/229 29 58/39,7 36.3 70/648 30/16 48 23 21	Opponents 259 97 138 24 0/0 .000 .000 0/0 .000 4258 304.1 915 4.7 1705 5121.8 412 2553 182.4 36/298 2851 467/227 486 288 33.8 62/386 33.8 59/569 39/17 42 20 21
Returns TIME OF POSSESSION	30:00	30:00

Agajanian	0	0	0	0	46/47	13/23	0	85
Lowe	10	8	2	0	0/0	0/0	0	60
Kemp	8	8	0	0	0/0	0/0	0	48
Ferguson	6	4	2	0	0/0	0/0	0	36
R. Änderson	5	0	5	0	0/0	0/0	0	30
Norton	5	0	5	0	0/0	0/0	0	30
Womble	4	0	4	0	0/0	0/0	0	24
Flowers	2	1	1	0	0/0	0/0	0	12
Ford TM	2	2	0	0	0/0	0/0	0	12
D. Harris	1	0	0	1	0/0	0/0	0	6
Kocourek	1	0	1	0	0/0	0/0	0	6 6
Loudd	1	0	0	1	0/0	0/0	0	6
Maguire	1	0	0	1	0/0	0/0	0	6
Martin TM	1	0	1	0	0/0	0/0	0	6
Nix	1	0	0	1	0/0	0/0	0	6
Chargers	48	23	21	4	46/47	13/23	0	373
Opponents	42	20	21	1	34/38	14/28	1	336

RT PAT PTS. 373 336

PTS.

FG

2-Pt. Conversions: Chargers 0-0, Opponents 3-4

TD RU PA

Sacks: Chargers 36.0, Opponents 40.0

Score by Quarters Chargers Opponents

Scoring

Passing	Att.	Comp.	Yds.	Comp.%	Yds./Att.
Kemp -	406	211	3018	.520	7.43
Clatterbuck	23	15	112	.652	4.87
Laraba	7	2	23	.286	3.29
Lowe	3	1	24	.333	8.00
Ford TM	1	0	0	.000	0.00
Waller	1	0	0	.000	0.00
<b>Chargers</b> Opponents	<b>441</b> 467	<b>229</b> 227	<b>3177</b> 2851	<b>.519</b> .486	<b>7.20</b> 6.10

Rushing Lowe Ferguson Kemp Ford TM Flowers Martin TM Laraba Clatterbuck Waller Norton Chargers Opponents		No. 136 126 45 20 39 6 3 3 9 1 397 412	Yds. 855 438 238 154 161 23 13 11 5 2 1900 1705	4 4 0 2 4	9. 5.3 3.5 4.4 7.7 4.1 8.8 4.3 3.7 9.6 9.0 9.8 4.1	8 12 8 0 0 0 0 0 0 0 12 20	<b>TD</b> 8 4 8 2 1 0 0 0 2 3 20
Receiving R. Anderson Kocourek Womble Clark Norton Lowe Ferguson Flowers Martin TM Waller Chargers Opponents		No. 444 40 32 27 25 23 21 12 2 3 229 227	Yds. 614 662 316 431 414 377 168 153 18 24 3177 2851	16 16 16 12	i.0 i.6 i.9 i.0 i.6 i.4 i.8 i.8 i.8	Long 46t 12 26 36 0 6 4t 55t 0 3 55t 21	TD 5 1 2 0 5 5 2 2 1 1 0 0 19 21
Interceptions D. Harris Nix McNeil Maguire Loudd Sears Zeman Botchan Garner Laraba Schleicher Chargers Opponents		No. 5 4 3 3 2 2 2 2 1 1 28 29	Yds. 56 30 47 37 17 73 25 8 2 17 5 317 284	15 12 36 12 4 1 17	2 7.5 5.7 5.7 5.5 5.5 4.0 4.0	42t 17t 39 37 12 26 25 8 2 17 5 <b>42t</b> 33	TD 1 1 0 0 0 0 0 0 0 0 0 2 1
Punting Maguire Laraba Chargers Opponents	No. 43 15 <b>58</b> 62	Yds. 1743 558 <b>2301</b> 2393	<b>Avg.</b> 40.5 37.2 <b>39.7</b> 38.6	Net 37.3 33.3 <b>36.3</b> 33.8	<b>TB</b> 0 0 <b>0 0</b> 0	1-20 0 0 0	<b>Lg. B</b> 61 0 0 0 <b>61 0</b> 66 1
Punt Returns D. Harris Sears Garner Ford TM Lowe Chargers Opponents		Ret.  13 9 6 2 1 31 17	FC 0 0 0 0 0 0	Yds. 105 101 85 6 0 <b>297</b> 197	11 14 3 0	.1 1 .2 1 .2 3 .0 .0	g. TD 4 0 4 0 36 0 3 0 0 0 66 0
Kickoff Returns Lowe Ford TM Norton Sears DeLuca Chargers Opponents	S	<b>Ret.</b> 28 13 8 1 <b>58</b> 70	Yds. 611 294 153 155 0 <b>1213</b> 1481	2 2 1 1 1 1	<b>vg.</b> 1.8 2.6 9.1 9.4 0.0 <b>1.9</b>	31 0 13 24 0 <b>31</b> 33	TD 0 0 0 0 0 0
Field Goals Agajanian Chargers Opponents Agajanian (36B) ( (33N, 43N) (27N	45N)	3/12 3 <b>/12</b> 5/17 (45N, 32N)	<b>0-29</b> 5/5 5 <b>/5</b> 3/3 (16G)()( 5)(46N)(2	<b>30-39</b> 2/3 <b>2/3</b> 3/3 [11G, 26	G, 470	2/5 5) (35N, 4	<b>50+</b> 0/0 <b>0/0</b> 0/0 0/0 1N, 18G) 7G)

Т	D	TD%	Int.	Int.%	Long	Sack/Lost	Rating
2	0	.049	25	.062	55t	0/0	67.Ī
	1	.043	1	.043	0	0/0	73.1
	0	.000	2	.286	0	0/0	1.2
	0	.000	0	.000	24	0/0	63.2
	0	.000	0	.000	0	0/0	39.6
	0	.000	1	100.0	0	0/0	0.0
2	1	.048	29	.066	55t	40/364	63.8
2	1	.045	28	.060	21	36/298	58.0



## SAN DIEGO CHARGERS QUALCOMM STADIUM JACK MURI



# CHARGERS. 2008 TICKET PRICES

CLUB LEVEL	PRICES VARY, CON	TACT A SALES REPRESENTATIVE
FIELD, PLAZA, LOGE, PRESS LEVEL (Rows 1-8 on Field Level are obstructed seats.)	\$900	\$98
VIEW LEVEL	\$730	\$79
■ ENDZONE VIEW	\$630	\$74
UPPER VIEW	\$480	\$54
FAMILY SECTION - VIEW 58	\$480	\$54
WHEELCHAIR AND COMPANION SEMI-AMBULANT SEATING AVAILABLE - ASK TICKET	\$630, \$480 OFFICE FOR DETAILS	\$74,\$54
SCHEDULES AND DRICES ARE SUBJECT TO CHANGE WITHOUT NOTICE		

**SEASON TICKET** 

Chargers Ticket Office • Gate C Qualcomm Stadium

For Accessible Seating Information call 1-888-263-0006. For the hearing impaired call 619-641-3171 TTY.




MasterCard is the official credit card of the San Diego Chargers. Personal checks, money orders, cash, Visa and American Express are also accepted.

SINGLE GAME

get tickets at ticketmaster.com 619.220.8497

All Ticketmaster Outlets including Robinsons-May, Tower Records, Wherehouse Music and Ritmo Latino. ticketmaster





In July, Chargers President-CEO Dean Spanos announced that Fred Dean had been chosen as the 34th member of the Chargers' Hall of Fame. He will formally be inducted into the team's Hall of Fame at halftime of the Bolts' Oct. 12 game against New England. Dean is also being inducted into the Pro Football Hall of Fame in 2008. A second-round draft choice by the Chargers in 1975, Dean helped the Chargers win back-to-back AFC West championships in 1979 and 1980.



## SERIES RESULTS

Charge	rs 8, Arizona 3 (.727)		Carolin	na 2, Chargers 1 (.333)	
1971	at San Diego	20-17	1997	at San DiegoL	7-26
1976	at San Diego	43-24	2000	at Carolina L	22-30
1983	at St. Louis L	14-44	2004	at Carolina	17-6
1987	at San Diego	28-24			
1989	at Phoenix	24-13	Charge	ers 5, Chicago 5 (.500)	
1992	at Phoenix	27-21	1970	at Chicago	20-7
1995	at San Diego	28-25	1974	at San Diego	28-21
1998	at Arizona L	13-16	1978	at San Diego	40-7
2001	at San DiegoL	17-20	1981	at Chicago L	17-20, OT
2002	at Arizona	23-15	1984	at San Diego	20-7
2006	ArizonaW	27-20	1993	at San Diego L	13-16
			1996	at ChicagoL	14-27
Atlanta	a 6, Chargers 1 (.143)		1999	at San Diego L	20-23, OT
1973	at San DiegoL	0-41	2003	at ChicagoL	7-20
1979	at San DiegoL	26-28	2007	at San Diego	14-3
1988	at AtlantaW	10-7			
1991	at San DiegoL	10-13		ers 18, Cincinnati 11 (.621)	
1994	at Atlanta L	9-10	1968	at San Diego	29-13
1997	at San DiegoL	3-14		at Cincinnati	31-10
2004	at Atlanta L	20-21	1969	at CincinnatiL	20-34
				at San Diego	21-14
	rs 3, Baltimore 3 (.500)		1970	at San Diego L	14-17
1997	at San Diego	21-17	1971	at CincinnatiL	0-31
1998	at San Diego	14-13	1973	at San Diego L	13-20
2000	at Baltimore L	3-24	1974	at Cincinnati	20-17
2003	at San DiegoL	10-24	1975	at CincinnatiL	17-47
2006	at Baltimore L	13-16	1977	at San Diego	24-3
2007	at San Diego	32-14	1978	at San Diego	22-13
			1979	at Cincinnati	26-24
	rs 21, Buffalo 11, 2 Ties (.647)		1980	at CincinnatiW	31-14
1960	at BuffaloW	24-10	1981	at San DiegoL	17-40
	at Los AngelesL	3-32		at Cincinnati**L	7-27
1961	at BuffaloW	19-11	1982	at San Diego	50-34
	at San DiegoW	28-10	1985	at CincinnatiW	44-41
1962	at Buffalo L	10-35	1987	at CincinnatiW	10-9
	at San DiegoL	20-40	1988	at Cincinnati L	10-27
1963	at San Diego	14-10	1990	at San DiegoL	16-21
	at BuffaloW	23-13	1992	at San Diego	27-10
1964	at Buffalo L	3-30	1994	at San Diego	27-10
	at San DiegoL	24-27	1996	at San Diego	27-14
1065	at Buffalo* L	7-20	1997	at CincinnatiL	31-38
1965	at BuffaloW	34-3	1999	at Cincinnati	34-7
	at San Diego	20-20	2001	at San Diego	28-14
1066	at San Diego*L	0-23	2002	at Cincinnati	34-6
1966	at San Diego	27-7	2003	at San DiegoL	27-34
1067	at Buffalo	17-17	2006	at Cincinnati	49-41
1967	at Buffalo	37-17	nn AFC	Championship Game	
1968	at Buffalo	21-6	Channa	13 Clausland 7 1 Tis ( C/3)	
1969 1971	at San Diego	45-6		ers 13, Cleveland 7, 1 Tie (.643)	27-10
	at San Diego	20-3 34-7	1970	at Cleveland	17-21
1973 1976	at San Diego	34-7 34-13	1972 1973	at San Diego L	
				at Cleveland	16-16
1979 1980	at San Diego	27-19	1974	at San Diego	36-35 17-21
1980	at San Diego	24-26	1976	at Cleveland L	37-14
1001		20-14 27-28	1977	at San Diego	37-14 44-14
1981 1985	at San Diego	27-28 14-9	1981 1982	at Cleveland	30-13
1900			1983	at Cleveldiluvv	
1000	at San Diego	40-7		at San DiegoL	24-30, OT
1998 2000	at San Diego	16-14	1985	at San Diego L	7-21 17-47
2000	at Buffalo L at San Diego	24-27, OT 27-24	1986 1987	at Cleveland	27-24, OT
2001	at Buffalo L	13-20	1990	at ClevelandW	24-14
2002	at San Diego	48-10	1990	at San Diego L	24-14 24-30, OT
2005	at BuffaloW	24-21	1991	at ClevelandW	14-13
	Thampionship Game	74 7T	1995	at San Diego	31-13
	Divisional Playoffs		1999	at San Diego	23-10
AI C	Divisional Flayons		2001	at Cleveland L	16-20
			2003	at ClevelandW	26-20
			. 2000	at dictioning	20 20

#### HISTORY /

				••	,,,,,,,,,,,,,,,,,,,,,,,,,,,,,,,,,,,,,,,
2004	at ClevelandW	21-0	l 1989	at Denver L	10-16
2004	at San Diego	32-25	1,000	at San Diego	19-16
2000	at San Diego	32-23	1990		19-7
D. II.	S. Sharran 2 ( 250)		1990	at San Diego	
	6, Chargers 2 (.250)	20.27	1001	at DenverL	10-20
1972	at San DiegoL	28-34	1991	at DenverL	19-27
1980	at DallasL	31-42		at San DiegoL	14-17
1983	at San Diego	24-23	1992	at DenverL	13-21
1986	at San DiegoL	21-24		at San Diego	24-21
1990	at Dallas L	14-17	1993	at Denver	17-34
1995	at San DiegoL	9-23		at San Diego	13-10
2001	at Dallas	32-21	1994	at Denver	37-34
2005	at San DiegoL	24-28		at San DiegoL	15-20
			1995	at San Diego	17-6
Denver	52, Chargers 43, 1 Tie (.453)		1333	at Denver L	27-30
1960	at Denver	23-19	1996	at DenverL	17-28
1300	at Los Angeles	41-33	1,750	at San Diego	16-10
1061		37-0	1007		
1961	at San Diego		1997	at San DiegoL	28-38
1067	at DenverW	19-16	1000	at Denver L	3-38
1962	at DenverL	21-30	1998	at DenverL	10-27
	at San DiegoL	20-23		at San DiegoL	16-31
1963	at Denver L	34-50	1999	at San DiegoL	17-33
	at San Diego	58-20		at DenverW	12-6
1964	at San Diego	42-14	2000	at San DiegoL	7-21
	at Denver	31-20		at DenverL	37-38
1965	at San Diego	34-31	2001	at San Diego	27-10
	at DenverW	33-21		at DenverL	16-26
1966	at San Diego	24-17	2002	at DenverL	9-26
1300	at Denver L	17-20	2002	at San Diego	30-27, OT
1967	at DenverW	38-21	2003	at San DiegoL	13-37
1307	at San Diego	24-20	2005	at DenverL	8-37
1968	at San Diego	55-24	2004	at Denver L	13-23
1500	at Denver	47-23	2004		
1000			2005	at San Diego	20-17
1969	at DenverL	0-13	2005	at DenverL	17-20
1070	at San Diego	45-24	2006	at San Diego L	7-23
1970	at San Diego	24-21	2006	at DenverW	35-27
	at DenverT	17-17		at San Diego	48-20
1971	at Denver L	16-20	2007	at DenverW	41-3
	at San Diego	45-17		at San Diego	23-3
1972	at San Diego	37-14			
	at Denver L	13-38		ers 6, Detroit 3 (.667)	
1973	at DenverL	19-30	1972	at DetroitL	20-34
	at San DiegoL	28-42	1977	at Detroit L	0-20
1974	at DenverL	7-27	1978	at DetroitL	14-31
	at San Diego	17-0	1981	at San Diego	28-23
1975	at San DiegoL	17-27	1984	at San Diego	27-24
	at DenverL	10-13, OT	1996	at San Diego	27-21
1976	at Denver L	0-26	1999	at DetroitW	20-10
13,0	at San DiegoL	0-17	2003	at DetroitW	14-7
1977	at San DiegoL	14-17	2007	at San Diego	51-14
13//	at Denver L	9-17	2007	at San Biegovv	J1 11
1978	at Denver L	14-27	Graan	Bay 8, Chargers 1 (.111)	
1970					כר חר
1070	at San Diego	23-0 0-7	1970	at San DiegoL	20-22
1979	at DenverL		1974	at Green BayL	0-34
1000	at San Diego	17-7	1978	at San DiegoL	3-24
1980	at DenverW	30-13	1984	at Green BayW	34-28
	at San DiegoL	13-20	1993	at San DiegoL	13-20
1981	at DenverL	24-42	1996	at Green BayL	10-42
	at San Diego	34-17	1999	at San DiegoL	3-31
1982	at DenverW	23-3	2003	at San DiegoL	21-38
	at San Diego	30-20	2007	at Green BayL	24-31
1983	at Denver L	6-14			
	at San Diego	31-7	Charge	ers 3, Houston 0 (1.000)	
1984	at San Diego L	13-16	2002	at San Diego	24-3
	at Denver L	13-16	2004	at Houston	27-20
1985	at San Diego W	30-10	2007	at San Diego	35-10
	at Denver L	24-30, OT	1	,	
1986	at San DiegoL	14-31	Charge	ers 15, Indianapolis 9 (.625)	
	at DenverW	9-3	1970	at San DiegoL	14-16
1987	at San DiegoL	17-31	1972	at BaltimoreW	23-20
	at Denver L	0-24	1976	at San DiegoL	21-37
1988	at Denver L	3-34	1981	at BaltimoreW	43-14
1500	at San DiegoL	0-12	1982	at San Diego	44-26
		0 12	, 1502		20



#### Series Results, continued

1984	at Indianapolis M	38-10	1982 at Kansas City	0
	at Indianapolis			
1986	at IndianapolisW	17-3	1983 at Kansas City	.4
1987	at Indianapolis	16-13	at San Diego	8
	at San Diego L	7-20	1984 at Kansas City L 13-3	
1000				
1988	at San DiegoL	0-16	at San Diego L 21-4	
1989	at Indianapolis L	6-10	1985 at San Diego	0
1992		34-14	at Kansas City L 34-3	
1992	at Indianapolis			-
	at San DiegoW	26-0	1986 at Kansas City	-2
1993	at IndianapolisW	31-0	at San Diego L 23-2	4
1995	at IndianapolisW	27-24		
	at San Diego* L	20-35	at San Diego	1
1996	at Indianapolis	26-19	1988 at Kansas Čity	3
1997	at San Diego	35-19	at San DiegoW 24-1	
1998	at Indianapolis L	12-17	1989 at San Diego	)
1999	at San DiegoL	19-27	at Kansas City	3
				-
2004	at Indianapolis L	31-34, OT	1990 at Kansas City	
2005	at Indianapolis	26-17	at San Diego L 21-2	4
2007	at San Diego	23-21	1991 at San Diego	/1
2007	at Jair Diegovv		1 3	
	at Indianapolis** W	28-24		0, OT
* AFC \	Wild Card Playoffs		1992 at San Diego	4
	Divisional Playoffs		at Kansas City L 14-1	
AIC	. Divisional mayorrs			
			at San Diego*	)
Jackso	onville 2, Chargers 1 (.333)		1993 at San Diego	.7
2003	at Jacksonville L	21-27	at Kansas City L 24-2	
			1	
2004	at San Diego	34-21	1994 at San Diego	)
2007	at Jacksonville L	17-24	at Kansas City	3
2007	dt 3dd1301111110	1, 2,		-
				9, OT
Kansas	s City 50, Chargers 45, 1 Tie (.474)		at San DiegoL 7-2	.2
1960	at Los AngelesW	21-20	1996 at San Diego	9
1300		0-17	at Kansas City	
	at Dallas L		1	
1961	at Dallas	26-10	1997 at Kansas City	1
	at San DiegoW	24-14	at San DiegoL 7-2	9
1962		32-28		
1902	at San Diego			
	at Dallas L	17-26	at San Diego	/
1963	at San Diego	24-10	1999 at San Diego	4
	at Kansas City	38-17	at Kansas CityL 0-3	
3061				
1964	at Kansas CityW	28-14	2000 at Kansas City	-2
	at San Diego L	6-49	at San Diego	6
1965		10-10	1	
1900	at San DiegoT			
	at Kansas City L	7-31	at Kansas City	.0
1966	at Kansas City L	14-24	2002 at San Diego	4
1300		17-27		
	at San Diego L			
1967	at San Diego	45-31	2003 at Kansas City	.7
	at Kansas CityW	17-16	at San Diego L 24-2	8
1000				
1968	at Kansas CityL	20-27	2004 at Kansas City	
	at San Diego L	3-40	at San Diego	.7
1969	at San DiegoL	9-27	2005 at San Diego	n
1505		3-27		
	at Kansas City L		1	
1970	at Kansas City L	14-26	2006 at Kansas City	0
	at San DiegoW	31-13	at San Diego	)
1971		21-14		
T 7 / T	at San Diego			
	at Kansas City L	10-31	at Kansas City	.U
1972		17. 20	* AFC Wild Card Playoffs	
		14-26	ALC MIIU CAIU FIAVOLIS	
	at San Diego L		Al C Wild Cald Flayoris	
1077	at San Diego	27-17		
1973	at San Diego L		Miami 13, Chargers 12 (.480)	
1973	at San DiegoL at Kansas CityW at San DiegoL	27-17 0-19	Miami 13, Chargers 12 (.480)	0
	at San Diego L at Kansas City W at San Diego L at Kansas City L	27-17 0-19 6-33	<b>Miami 13, Chargers 12 (.480)</b> 1966 at San Diego	
1973 1974	at San Diego L at Kansas City W at San Diego L at Kansas City L at San Diego L	27-17 0-19 6-33 14-24	Miami 13, Chargers 12 (.480)         1966 at San Diego	)
1974	at San Diego L. at Kansas City W at San Diego L. at Kansas City L. at San Diego L. at San Diego L. at Kansas City W	27-17 0-19 6-33 14-24 14-7	Miami 13, Chargers 12 (.480)       1966 at San Diego     W     44-1       1967 at San Diego     W     24-0       at Miami     L     24-4	1
	at San Diego L. at Kansas City W at San Diego L. at Kansas City L. at San Diego L. at San Diego L. at Kansas City W	27-17 0-19 6-33 14-24	Miami 13, Chargers 12 (.480)       1966 at San Diego     W     44-1       1967 at San Diego     W     24-0       at Miami     L     24-4	1
1974	at San Diego L. at Kansas City W at San Diego L. at Kansas City L. at Kansas City L. at San Diego L. at Kansas City W at San Diego L.	27-17 0-19 6-33 14-24 14-7 10-12	Miami 13, Chargers 12 (.480)       1966     at San Diego     W     44-1       1967     at San Diego     W     24-0       at Miami     L     24-4       1968     at San Diego     W     34-2	1 18
1974 1975	at San Diego L at Kansas City W at San Diego L at Kansas City L at San Diego L at Kansas City L at San Diego L at Kansas City W at San Diego L at Kansas City W	27-17 0-19 6-33 14-24 14-7 10-12 28-20	Miami 13, Chargers 12 (.480)       1966     at San Diego     W     44-1       1967     at San Diego     W     24-0       at Miami     L     24-4       1968     at San Diego     W     34-2       1969     at Miami     W     21-1	1 18 4
1974	at San Diego L. at Kansas City W at San Diego L. at Kansas City L. at Kansas City L. at San Diego L. at Kansas City W at San Diego L.	27-17 0-19 6-33 14-24 14-7 10-12 28-20 30-16	Miami 13, Chargers 12 (.480)       1966     at San Diego     W     44-1       1967     at San Diego     W     24-0       at Miami     L     24-4       1968     at San Diego     W     34-2       1969     at Miami     W     21-1       1972     at Miami     L     10-2	1 8 4 4
1974 1975	at San Diego L at Kansas City W at San Diego L at Kansas City L at San Diego L at Kansas City W at San Diego L at Kansas City W at San Diego L at Kansas City W at San Diego W at San Siego W at San Siego W	27-17 0-19 6-33 14-24 14-7 10-12 28-20	Miami 13, Chargers 12 (.480)       1966     at San Diego     W     44-1       1967     at San Diego     W     24-0       at Miami     L     24-4       1968     at San Diego     W     34-2       1969     at Miami     W     21-1       1972     at Miami     L     10-2	1 8 4 4
1974 1975 1976	at San Diego L. at Kansas City W at San Diego L. at Kansas City L. at San Diego L. at Kansas City W at San Diego L.	27-17 0-19 6-33 14-24 14-7 10-12 28-20 30-16 20-23	Miami 13, Chargers 12 (.480)       1966     at San Diego     W     44-1       1967     at San Diego     W     24-0       at Miami     L     24-4       1968     at San Diego     W     34-2       1969     at Miami     W     21-1       1972     at Miami     L     10-2       1974     at San Diego     L     21-2	18 4 4 4
1974 1975	at San Diego L at Kansas City W at San Diego L at Kansas City L at San Diego L at Kansas City W at San Diego L	27-17 0-19 6-33 14-24 14-7 10-12 28-20 30-16 20-23 23-7	Miami 13, Chargers 12 (.480)           1966         at San Diego         W         44-1           1967         at San Diego         W         24-0           at Miami         L         24-4           1968         at San Diego         W         34-2           1969         at Miami         W         21-1           1972         at Miami         L         10-2           1974         at San Diego         L         21-2           1977         at Miami         W         14-1	18 8 4 4 8 8 3
1974 1975 1976	at San Diego L. at Kansas City W at San Diego L. at Kansas City L. at San Diego L. at Kansas City W at San Diego L.	27-17 0-19 6-33 14-24 14-7 10-12 28-20 30-16 20-23	Miami 13, Chargers 12 (.480)       1966     at San Diego     W     44-1       1967     at San Diego     W     24-0       at Miami     L     24-4       1968     at San Diego     W     34-2       1969     at Miami     W     21-1       1972     at Miami     L     10-2       1974     at San Diego     L     21-2	18 8 4 4 8 8 3
1974 1975 1976 1977	at San Diego L at Kansas City W at San Diego L at Kansas City L at San Diego L at Kansas City L at San Diego L at Kansas City W at San Diego L at Kansas City W at San Siego L at Kansas City W at San Diego L at Kansas City W at San Diego L	27-17 0-19 6-33 14-24 14-7 10-12 28-20 30-16 20-23 23-7 16-21	Miami 13, Chargers 12 (.480)       1966     at San Diego     W     44-1       1967     at San Diego     W     24-0       at Miami     L     24-4       1968     at San Diego     W     34-2       1969     at Miami     W     21-1       1972     at Miami     L     10-2       1974     at San Diego     L     21-2       1978     at San Diego     L     21-2       1978     at San Diego     L     21-2	1 18 18 14 18 18 18
1974 1975 1976	at San Diego L at Kansas City W at San Diego L at Kansas City L at San Diego L at Kansas City W at San Diego L at San Diego L at San Diego L	27-17 0-19 6-33 14-24 14-7 10-12 28-20 30-16 20-23 23-7 16-21 29-23, OT	Miami 13, Chargers 12 (.480)           1966         at San Diego         W         44-1           1967         at San Diego         W         24-0           at Miami         L         24-4           1968         at San Diego         W         34-2           1969         at Miami         L         10-2           1972         at Miami         L         10-2           1974         at San Diego         L         21-2           1977         at Miami         W         14-1           1978         at San Diego         L         21-2           1980         at Miami         W         27-2	1 8 8 4 4 8 3 8 4, OT
1974 1975 1976 1977 1978	at San Diego L. at Kansas City W at San Diego L. at Kansas City L. at San Diego L. at Kansas City W at San Diego L. at San Diego L. at San Diego L.	27-17 0-19 6-33 14-24 14-7 10-12 28-20 30-16 20-23 23-7 16-21 29-23, OT 0-23	Miami 13, Chargers 12 (.480)       1966     at San Diego     W     44-1       1967     at San Diego     W     24-0       at Miami     L     24-4       1968     at San Diego     W     34-2       1969     at Miami     W     21-1       1972     at Miami     L     10-2       1974     at San Diego     L     21-2       1978     at San Diego     L     21-2       1980     at Miami     W     27-2       1981     at Miami*     W     41-3	18 4 4 8 8 8 8 8 8 8 4, OT 8, OT
1974 1975 1976 1977	at San Diego L at Kansas City W at San Diego L at Kansas City L at San Diego L at Kansas City W at San Diego L at San Diego L at San Diego L	27-17 0-19 6-33 14-24 14-7 10-12 28-20 30-16 20-23 23-7 16-21 29-23, OT	Miami 13, Chargers 12 (.480)       1966     at San Diego     W     44-1       1967     at San Diego     W     24-0       at Miami     L     24-4       1968     at San Diego     W     34-2       1969     at Miami     W     21-1       1972     at Miami     L     10-2       1974     at San Diego     L     21-2       1978     at San Diego     L     21-2       1980     at Miami     W     27-2       1981     at Miami*     W     41-3       1982     at Miami*     L     13-3       1982     at Miami*     L     13-3	18 4 4 8 8 8 8 8 8 8 4, OT 8, OT
1974 1975 1976 1977 1978	at San Diego L at Kansas City W at San Diego L at Kansas City L at San Diego L at Kansas City L at San Diego L at Kansas City W at San Diego L at San Diego L at San Diego L at San Diego L at San Sity W at San Diego L	27-17 0-19 6-33 14-24 14-7 10-12 28-20 30-16 20-23 23-7 16-21 29-23, OT 0-23 20-14	Miami 13, Chargers 12 (.480)       1966     at San Diego     W     44-1       1967     at San Diego     W     24-0       at Miami     L     24-4       1968     at San Diego     W     34-2       1969     at Miami     W     21-1       1972     at Miami     L     10-2       1974     at San Diego     L     21-2       1978     at San Diego     L     21-2       1980     at Miami     W     27-2       1981     at Miami*     W     41-3       1982     at Miami*     L     13-3       1982     at Miami*     L     13-3	1 1 1 1 8 4 4 4 8 8 3 8 8 4, OT 8, OT
1974 1975 1976 1977 1978 1979	at San Diego L at Kansas City W at San Diego L at Kansas City L at San Diego L at Kansas City L at San Diego L at Kansas City W at San Diego L at San Diego L at San Diego W at Kansas City W at San Diego W at Kansas City W at San Diego W	27-17 0-19 6-33 14-24 14-7 10-12 28-20 30-16 20-23 23-7 16-21 29-23, OT 0-23 20-14 28-7	Miami 13, Chargers 12 (.480)       1966     at San Diego     W     44-1       1967     at San Diego     W     24-0       at Miami     L     24-4       1968     at San Diego     W     34-2       1969     at Miami     W     21-1       1972     at Miami     L     10-2       1974     at San Diego     L     21-2       1978     at San Diego     L     21-2       1980     at Miami     W     27-2       1981     at Miami*     W     41-3       1982     at Miami*     L     13-3       1984     at San Diego     W     34-2	11 18 18 14 14 18 18 18 18 19 19 19 19 19 19 19 19 19 19 19 19 19
1974 1975 1976 1977 1978	at San Diego L at Kansas City W at San Diego L at Kansas City L at San Diego L at Kansas City W at San Diego L at San Diego W at San Diego W at Kansas City L at San Diego W at Kansas City W at San Diego W at Kansas City W at San Diego W	27-17 0-19 6-33 14-24 14-7 10-12 28-20 30-16 20-23 23-7 16-21 29-23, OT 0-23 20-14 28-7 24-7	Miami 13, Chargers 12 (.480)           1966         at San Diego         W         44-1           1967         at San Diego         W         24-0           at Miami         L         24-4           1968         at San Diego         W         34-2           1969         at Miami         W         21-1           1972         at Miami         L         10-2           1974         at San Diego         L         21-2           1977         at Miami         W         14-1           1978         at San Diego         L         21-2           1980         at Miami         W         27-2           1981         at Miami*         W         41-3           1982         at Miami*         L         13-3           1984         at San Diego         W         34-2           1986         at San Diego         W         50-2	1 1 1 1 1 1 1 1 1 1 1 1 1 1 1 1 1 1 1
1974 1975 1976 1977 1978 1979	at San Diego L at Kansas City W at San Diego L at Kansas City L at San Diego L at Kansas City L at San Diego L at Kansas City W at San Diego L at San Diego L at San Diego W at Kansas City W at San Diego W at Kansas City W at San Diego W	27-17 0-19 6-33 14-24 14-7 10-12 28-20 30-16 20-23 23-7 16-21 29-23, OT 0-23 20-14 28-7	Miami 13, Chargers 12 (.480)           1966         at San Diego         W         44-1           1967         at San Diego         W         24-C           at Miami         L         24-A           1968         at San Diego         W         34-Z           1969         at Miami         W         21-1           1972         at Miami         L         10-Z           1974         at San Diego         L         21-Z           1978         at San Diego         L         21-Z           1980         at Miami         W         27-Z           1981         at Miami*         W         41-3           1982         at Miami*         L         13-3           1984         at San Diego         W         34-Z           1986         at San Diego         W         36-Z           1988         at San Diego         W         36-Z           1988         at Miami*         L         28-3           1988         at Miami         L         28-3	1 1 1 1 1 1 1 1 1 1 1 1 1 1 1 1 1 1 1
1974 1975 1976 1977 1978 1979	at San Diego L at Kansas City W at San Diego L at Kansas City L at San Diego L at Kansas City L at San Diego L at Kansas City W at San Diego L at San Diego L at San Diego W at San Diego W at Kansas City W at San Diego W at San Diego W	27-17 0-19 6-33 14-24 14-7 10-12 28-20 30-16 20-23 23-7 16-21 29-23, OT 0-23 20-14 28-7 24-7	Miami 13, Chargers 12 (.480)           1966         at San Diego         W         44-1           1967         at San Diego         W         24-C           at Miami         L         24-A           1968         at San Diego         W         34-Z           1969         at Miami         W         21-1           1972         at Miami         L         10-Z           1974         at San Diego         L         21-Z           1978         at San Diego         L         21-Z           1980         at Miami         W         27-Z           1981         at Miami*         W         41-3           1982         at Miami*         L         13-3           1984         at San Diego         W         34-Z           1986         at San Diego         W         36-Z           1988         at San Diego         W         36-Z           1988         at Miami*         L         28-3           1988         at Miami         L         28-3	1 1 1 1 1 1 1 1 1 1 1 1 1 1 1 1 1 1 1
1974 1975 1976 1977 1978 1979	at San Diego L at Kansas City W at San Diego L at Kansas City L at San Diego L at Kansas City L at San Diego L at Kansas City W at San Diego L at San Diego L at San Diego L at San Diego L at San Diego W at San Diego W at Kansas City W	27-17 0-19 6-33 14-24 14-7 10-12 28-20 30-16 20-23 23-7 16-21 29-23, OT 0-23 20-14 28-7 24-7 20-7	Miami 13, Chargers 12 (.480)       1966     at San Diego     W     44-1       1967     at San Diego     W     24-0       at Miami     L     24-4       1968     at San Diego     W     34-2       1969     at Miami     W     21-1       1972     at Miami     L     10-2       1974     at San Diego     L     21-2       1978     at San Diego     L     21-2       1980     at Miami     W     27-2       1981     at Miami*     W     41-3       1982     at Miami*     L     13-3       1984     at San Diego     W     34-2       1986     at San Diego     W     50-2       1988     at Miami     L     28-3       1991     at San Diego     W     38-3       1991     at San Diego     W     38-3	1
1974 1975 1976 1977 1978 1979	at San Diego L at Kansas City W at San Diego L at Kansas City L at San Diego L at Kansas City L at San Diego L at Kansas City W at San Diego L at San Diego L at San Diego W at San Diego W at Kansas City W at San Diego W at San Diego W	27-17 0-19 6-33 14-24 14-7 10-12 28-20 30-16 20-23 23-7 16-21 29-23, OT 0-23 20-14 28-7 24-7	Miami 13, Chargers 12 (.480)           1966         at San Diego         W         44-1           1967         at San Diego         W         24-C           at Miami         L         24-A           1968         at San Diego         W         34-Z           1969         at Miami         W         21-1           1972         at Miami         L         10-Z           1974         at San Diego         L         21-Z           1978         at San Diego         L         21-Z           1980         at Miami         W         27-Z           1981         at Miami*         W         41-3           1982         at Miami*         L         13-3           1984         at San Diego         W         34-Z           1986         at San Diego         W         36-Z           1988         at San Diego         W         36-Z           1988         at Miami*         L         28-3           1988         at Miami         L         28-3	1



1993	at San Diego	45-20	2000 at :	San DiegoL	27-28
1994	at San Diego*W	22-21	2004 at 1	San Diego	43-17
1995	at San Diego L	14-24			
1999	at Miami L	9-12	N V Giante	5, Chargers 4 (.444)	
					17.25
2000	at San DiegoL	7-17	1971 at	New York L	17-35
2002	at Miami L	3-30	1975 at	New York L	24-35
2003	at San Diego*** L	10-26		San Diego	44-7
2005	at San Diego L	21-23	1983 at	New YorkW	41-34
* ΔFC Γ	Divisional Playoffs		1986 at	New York L	7-20
		Property and the second			
~~~ Ga	me moved to Arizona's Sun Devil Stac	lium due to		San DiegoL	13-20
San Die	ego wildfires		1995 at	New York	27-17
	.3			San DiegoL	16-34
Charge	ers 5, Minnesota 5 (.500)		2005 at 1	San Diego	45-23
1971	at San Diego	30-14			
			- 10		
1975	at Minnesota L	13-28	Chargers 18	, N.Y. Jets 12, 1 Tie (.597)	
1978	at MinnesotaW	13-7	1960 at	New YorkW	21-7
1981	at San Diego L	31-33		Los Angeles W	50-43
1984	at MinnesotaW	42-13	1961 at	New YorkW	25-10
1985	at Minnesota L	17-21		San DiegoW	48-13
1993	at MinnesotaW	30-17	1962 at 1	San Diego	40-14
1999	at Minnesota L	27-35	at	New YorkL	3-23
2003	at San Diego	42-28		San Diego	24-20
2007	at Minnesota L	17-35	l at	New York	53-7
					17-17
				New York	
New E	ngland 20, Chargers 14, 2 Ties (.417	<sup>7</sup> )	l at	San DiegoW	38-3
1960	at Los AngelesL	0-35		New YorkW	34-9
1000					
	at Boston	45-16	at	San DiegoW	38-7
1961	at BostonW	38-27	1966 at	New York L	16-17
1301					
	at San Diego L	0-41		San DiegoW	42-27
1962	at Boston L	20-24	1967 at:	San DiegoL	31-42
		14-20			20-23
	at San Diego L			New York L	
1963	at San Diego	17-13	at	San Diego L	15-37
	at Boston	7-6	1969 at:	San Diego	34-27
	at San Diego*W	51-10		San Diego	49-21
1964	at San Diego L	28-33	1974 at	New York L	14-27
		26-17			24-16
	at Boston			San Diego	
1965	at Boston	13-13	1983 at:	San DiegoL	29-41
	at San Diego L	6-22		San DiegoL	17-20
3066					
1966	at San Diego	24-0	1990 at	New YorkW	39-3
	at Boston L	17-35	l at	San DiegoW	38-17
1967		28-14			3-24
1907	at San Diego			New York L	
	at San Diego	31-31	1994 at	New YorkW	21-6
1968	at Boston	27-17		San DiegoL	13-44
1969	at BostonW	13-10	2004 at	San DiegoL	28-34
	at San DiegoW	28-18	l at	San Diego* L	17-20, OT
1970	at BostonW	16-14		New YorkW	31-26
					21-20
1973	at New EnglandL	14-30	* AFC Wild (	Card Playoffs	
1975	at San DiegoL	19-33			
1977		20-24	0-144 FF	Change (0 2 Time ( / 22)	
	at San DiegoL			, Chargers 40, 2 Ties (.423)	
1978	at New EnglandL	23-28	1960 at	Los Angeles	52-27
1979	at New EnglandL	21-27		Oakland (S.F.) W	41-17
1983	at New EnglandL	21-37		San Diego	44-0
1994	at New EnglandL	17-23	I at	Oakland (S.F.) W	41-10
1996	at San DiegoL	7-45		OaklandW	42-33
1997	at New EnglandL	7-41	at	San DiegoW	31-21
2001	at New EnglandL	26-29, OT		San DiegoL	33-34
2002	at San Diego	21-14		Oakland L	27-41
2005	at New England	41-17	1964 at	Oakland	31-17
2006		21-24			20-21
	at San Diego** L		I dl	San Diego L	ZU-ZI
2007	at New EnglandL at New England***L	38-14			
2007	at New England***	12-21	Oakland 55	, Chargers 40, 2 Ties (.423), cor	t
		12 21			
	hampionship Game			Oakland	17-6
** AFC	Divisional Playoffs		at	San DiegoW	24-14
***				OaklandW	29-20
	7 N O I 7 /				
Charge	ers 7, New Orleans 2 (.778)			San Diego L	19-41
1973	at San Diego	17-14		OaklandL	10-51
1977	at New OrleansW	14-0		San Diego L	21-41
1979	at New Orleans	35-0	1968 at	Oakland	23-14
1988	at San Diego L	17-23		San Diego L	27-34
1991	at San Diego	24-21		San DiegoL	12-14
1994	at New OrleansW	36-22	at	Oakland L	16-21
	at New OrleansW	20-6	1		
1997	at INEW OHEAHSW	ZU-0	T.		



1970	at San DiegoT	27-27	2006 at Oakland
1971	at Oakland L at San Diego L	17-20 0-34	at San Diego
	at Oakland L	33-34	at Oakland
1972	at OaklandT	17-17	* AFC Championship Game
1973	at San Diego L at San Diego L	19-21 17-27	Chargers 5, Philadelphia 4 (.556)
19/3	at Oakland L	3-31	1974 at San Diego
1974	at San DiegoL	10-14	1980 at San Diego
1371	at Oakland L	10-17	1985 at San Diego
1975	at San DiegoL	0-6	1986 at PhiladelphiaL 7-23
	at Oakland L	0-25	1989 at San Diego
1976	at San DiegoL	17-27	1995 at Philadelphia
1077	at Oakland L	0-24	1998 at San Diego
1977	at Oakland L	0-24	2001 at PhiladelphiaL 14-24
1978	at San Diego	12-7 20-21	2005 at Philadelphia
1970	at OaklandW	27-23	Pittsburgh 19, Chargers 8 (.296)
1979	at San Diego	30-10	1971 at Pittsburgh
1373	at Oakland L	22-45	1972 at San Diego L 2-24
1980	at San Diego	30-24, OT	1973 at Pittsburgh L 21-38
	at Oakland L	24-38	1975 at San Diego L 0-37
	at San Diego* L	27-34	1976 at Pittsburgh L 0-23
1981	at OaklandW	55-21	1977 at San DiegoL 9-10
1007	at San DiegoW	23-10	1979 at San Diego
1982	at Los AngelesL	24-28	1980 at San Diego
1983	at San Diego L	34-41 10-42	1982 at Pittsburgh*
1900	at San DiegoL at Los AngelesL	14-30	1984 at Pittsburgh L 24-52
1984	at Los Angeles L	30-33	1985 at San Diego
150.	at San Diego L	37-44	1987 at San Diego L 16-20
1985	at Los AngelesL	21-34	1988 at San Diego
	at San Diego	40-34, OT	1989 at Pittsburgh
1986	at Los Angeles L	13-17	1990 at Pittsburgh
1007	at San DiegoL	31-37, OT	1991 at Pittsburgh L 20-26
1987	at Los Angeles	23-17 16-14	1992       at San Diego       L       6-23         1993       at Pittsburgh       L       3-16
1988	at San Diego	13-24	1994 at San Diego
1500	at San Diego L	3-13	at Pittsburgh**
1989	at Los Angeles L	14-40	1995 at Pittsburgh L 16-31
	at San DiegoW	14-12	1996 at Pittsburgh L 3-16
1990	at San DiegoL	9-24	2000 at San Diego
1001	at Los AngelesL	12-17	2003 at PittsburghL 24-40
1991	at Los Angeles	21-13	2005 at San Diego L 22-24 2006 at San Diego
1992	at San Diego	7-9 27-3	2006 at San Diego
1332	at Los Angeles	36-14	** AFC Championship Game
1993	at Los Angeles	30-23	7 ii e champioriship danie
	at San Diego L	7-12	St. Louis 5, Chargers 4 (.444)
1994	at Los AngelesW	26-24	1970 at Los Angeles
	at San Diego L	17-24	1975 at San DiegoL 10-13, OT
1995	at Oakland L	7-17	1979 at Los Angeles
1996	at San Diego	12-6 40-34	1988 at Los Angeles
1990	at San Diego	14-23	1991   at Los Angeles L   24-30   1994   at San Diego
1997	at OaklandW	25-10	2000 at St. Louis
1337	at San DiegoL	13-38	2002 at St. Louis L 24-28
1998	at Oakland L	6-7	2006 at San Diego
	at San DiegoL	10-17	
1999	at Oakland L	9-28	San Francisco 7, Chargers 5 (.417)
2000	at San Diego	23-20	1972 at San Francisco
2000	at OaklandL at San DiegoL	6-9 13-15	1976 at San Diego
2001	at OaklandL	24-34	1982 at San Francisco
2001	at San DiegoL	6-13	1988 at San Diego
2002	at Oakland	27-21, OT	1991 at San Francisco L 14-34
-	at San DiegoL	7-27	1994 at San Diego
2003	at OaklandL	31-34, OT	at Miami^
2007	at San Diego	21-14	1997 at San Francisco
2004	at San Diego	42-14	2000 at San Diego
2005	at Oakland	23-17 27-14	2002 at San Diego
2003	at San Diego	34-10	^ Super Bowl XXIX
	2. 2.3 D.ego	3.10	1

#### HISTORY /

Seattle 25, Chargers 23 (479)   1996   at San Diego   1   17-25						IISTURT	
1978   at Seattle	Contal	3E Chargors 33 ( 470)		I 1006	at Can Diogo	17 25	
1978   at Seattle   W   24-20   at San Diego   W   37-10   1979   at Seattle   W   33-16   1980   at San Diego   W   20-10   at San Diego   W   21-14   1961   at San Diego   W   24-10   at Houston   L   13-33   at Seattle   L   23-44   at San Diego   L   17-42   at San Diego   L   27-33   at Seattle   L   21-26   at Houston   L   27-33   at Seattle   L   21-26   at Houston   W   27-0   at San Diego   L   24-34   at San Diego   W   27-10   at San Diego   L   24-34   at San Diego   W   27-21   at Seattle   L   21-26   at Houston   W   20-14   at San Diego   W   27-21   at Seattle   L   21-26   at Houston   W   20-14   at San Diego   W   27-21   at Seattle   L   21-26   at Houston   W   20-14   at San Diego   W   27-21   at Seattle   L   21-26   at Houston   W   20-14   at San Diego   W   27-21   at Seattle   L   21-34   at San Diego   W   27-21   at Seattle   L   21-26   at Houston   W   27-21   at Seattle   L   21-36   at San Diego   W   27-21   at Seattle   L   21-26   at Houston   W   20-14   at San Diego   W   27-21   at Seattle   L   21-26   at Houston   W   27-21   at Seattle   L   21-26   at San Diego   W   23-22   at San Diego   W   23-22   at San Diego   W   23-23   at San Diego   W   23-24   at Houston   W   23-24   at San Diego   W   23-24   at Houston			20. 20				
ar San Diego W 37-10  1979 at Seattle W 33-16  at Sant Diego W 20-10  at Seattle W 34-13  at Seattle W 34-13  at Sant Diego W 21-14  1981 at San Diego W 21-14  1981 at San Diego W 21-14  1981 at San Diego W 24-10  at Seattle L 31-34  at Seattle L 131-34  at Seattle L 131-34  at Seattle L 17-31  1983 at Seattle L 17-31  1984 at Seattle L 17-31  1985 at Seattle L 17-31  1985 at Seattle L 17-31  1986 at Seattle L 17-31  1986 at Seattle L 17-33  1987 at Seattle L 17-33  1986 at Seattle L 17-33  1987 at Seattle L 17-33  1986 at Seattle L 17-33  1986 at Seattle L 17-33  1987 at Seattle L 17-33  1986 at Seattle L 17-34  1987 at Seattle L 17-34  1987 at Seattle L 17-34  1989 at Seattle L 17-34  1989 at Seattle L 17-34  1989 at Seattle L 17-35  1989 at Seattle L 17-10  1990 at Seattle L 17-10  1990 at Seattle L 19-20  1991 at Seattle L 19-20  1992 at Seattle L 19-20  1992 at Seattle L 19-20  1992 at Seattle L 19-20  1993 at Seattle L 19-20  1993 at Seattle L 19-20  1994 at Seattle L 19-20  1994 at Seattle L 19-20  1995 at Seattle L 19-20  1995 at Seattle L 19-30  1991 at Seattle L 19-30  1993 at Seattle L 19-30  1994 at Seattle L 19-30  1994 at Seatle L 19-30  1995 at Seatle L 19-30  1996 at Seatle R 19-30  1997 at Seatle L 19-30  1998 at Seatle L 19-30  1999 at Seatle L 19-30  1999 at Seatle R 19-30  1990 at Seatle R 19-3				2004	at sail blego	31-24	
at San Diego	19/0			Charac	ors 22 Tonnesses 16 1 Tig/ E00	١	
at San Diego W 20-10 at Los Angeles W 24-21 at San Diego W 21-14 at San Diego L 31-33 at Seattle L 31-34 at Seattle L 31-34 at Seattle L 31-34 at San Diego L 31-32 at San Diego W 28-21 at Houston L 27-33 at San Diego W 27-0 at San Diego L 35-49 at San Diego L 35-49 at San Diego W 27-01 at San Diego L 35-49 at San Diego W 27-21 at Houston W 20-14 at San Diego W 27-21 at San Diego W 27-22 at San Diego W 28-22 at San Diego W 31-14 at San Diego W 31-	1070						
1980   at Seattle	19/9			1900			
at San Diego	1000						
1981 at San Diego	1900			1061			
at Seattle	1001			1901			
1983   at Seattle	1301						
at San Diego	1007			1002	at Sall Diego+		
1984   at Seattle	1303			1902			
at San Diego	100/			1002			
1985	1984			1903			
at Seattle	1005			100%			
1986	1985			1964			
at San Diego	1000			1000			
1987   at Seattle	1986			1905			
1988	1007			1000			
at Seattle							
1989	1988			1967			
at Seattle	1000			1000			
1990	1989						
at San Diego	1000						
1991   at Seattle	1990						
at San Diego W 17-14 1974 at Houston L 14-21 1992 at San Diego W 17-6 1975 at Houston L 17-33 at Seattle W 31-14 1976 at San Diego W 30-27 1993 at San Diego W 18-12 1978 at Houston W 45-24 at Seattle L 14-31 1979 at San Diego W 31-14 1994 at Seattle W 24-10 1984 at San Diego W 31-14 at San Diego W 35-15 1985 at Houston L 35-37 1995 at San Diego W 14-10 1986 at San Diego W 27-0 at Seattle W 35-25 1987 at Houston L 18-33 1996 at San Diego W 29-7 1989 at San Diego L 27-34 at Seattle L 13-32 1990 at San Diego L 7-17 1997 at Seattle L 22-26 1992 at Houston L 0-27 at San Diego L 31-37 1993 at San Diego W 18-17 1998 at San Diego L 31-37 1993 at San Diego W 38-17 1999 at San Diego L 31-38 2004 at San Diego W 38-17 1999 at San Diego L 17-38 2004 at San Diego W 38-17 1999 at San Diego L 12-20 at San Diego W 38-17 2000 at San Diego L 12-20 at San Diego W 38-17 2001 at Seattle L 15-17 + AFL Championship Game  *AFC Wild Card Playoffs  **AFC Wild Card Playoffs  **AFC Wild Card Playoffs  **AFC Divisional Playoffs  **AFC	1001						
1992       at San Diego       W       17-6       1975       at Houston       L       17-33         1993       at Seattle       W       31-14       1976       at San Diego       W       30-27         1993       at San Diego       W       18-12       1978       at Houston       W       45-24         4 at Seattle       L       14-31       1979       at San Diego       W       31-14         1994       at Seattle       W       24-10       1984       at San Diego       W       31-14         at San Diego       W       35-15       1985       at Houston       L       35-37         1995       at San Diego       W       27-0       at San Diego       W       27-0         at Seattle       W       35-25       1987       at Houston       L       18-33         1996       at San Diego       W       29-7       1989       at San Diego       L       27-34         at Seattle       L       22-26       1992       at Houston       L       0-27         at San Diego       L       22-26       1992       at Houston       L       7-17         1997       at San Diego       L	1991						
at Seattle W 31-14 1976 at San Diego W 30-27 1993 at San Diego W 18-12 1978 at Houston W 45-24 at Seattle L 14-31 1979 at San Diego** L 14-17 1994 at Seattle W 24-10 1984 at San Diego W 31-14 at San Diego W 35-15 1985 at Houston L 35-37 1995 at San Diego W 14-10 1986 at San Diego W 27-0 at Seattle W 35-25 1987 at Houston L 18-33 1996 at San Diego W 29-7 1989 at San Diego L 27-34 at Seattle L 13-32 1990 at San Diego L 27-34 at Seattle L 22-26 1992 at Houston L 0-27 at Seattle L 22-26 1992 at Houston L 0-27 at San Diego L 31-37 1993 at San Diego W 18-17 1998 at San Diego L 31-37 1993 at San Diego W 38-17 1999 at San Diego W 13-10 2006 at San Diego W 38-17 1999 at San Diego W 13-10 2006 at San Diego W 40-7 at Seattle L 10-13, OT at Seattle W 20-17  2000 at Seattle W 20-17  Chargers 7, Tampa Bay 1 (.875) 1987 at Tampa Bay W 24-23 1986 at San Diego L 27-30 1988 at Tampa Bay W 17-13 1989 at Washington L 20-24 1990 at San Diego W 41-10 1998 at Washington L 20-26 1990 at San Diego W 41-10 1998 at Washington L 20-27 1981 at Tampa Bay W 17-13 1989 at Washington L 20-24 1992 at San Diego W 41-10 1998 at Washington L 20-26 1990 at San Diego W 41-10 1998 at Washington L 20-26 1990 at San Diego W 41-10 1998 at Washington L 20-26 1990 at San Diego W 41-10 1998 at Washington L 20-26 1990 at San Diego W 41-10 1998 at Washington L 20-24 1992 at San Diego W 29-14 2001 at San Diego W 30-3	1007						
1993         at Seattle         L         14-31         1978         at Houston         W         45-24           1994         at Seattle         L         14-31         1979         at San Diego**         L         14-17           1994         at Seattle         W         24-10         1984         at San Diego         W         31-14           at Seattle         W         24-10         1984         at San Diego         W         31-14           1995         at San Diego         W         35-15         1985         at Houston         L         35-37           1995         at San Diego         W         29-7         1986         at San Diego         L         27-0         at Seattle         L         18-33           1996         at San Diego         W         29-7         1989         at San Diego         L         27-34         at Seattle         L         27-34         at Seattle         L         27-34         at San Diego         L         7-17         1997         at San Diego         L         27-17         1998         at San Diego         L         27-17         1998         at San Diego         L         27-17         1998         at San Diego         W	1992						
at Seattle	1007						
1994   at Seattle	1993						
at San Diego W 35-15 1985 at Houston L 35-37 1995 at San Diego W 14-10 1986 at San Diego W 27-0 at Seattle W 35-25 1987 at Houston L 18-33 1996 at San Diego W 29-7 1989 at San Diego L 27-34 at Seattle L 13-32 1990 at San Diego L 7-17 1997 at Seattle L 22-26 1992 at Houston L 0-27 at San Diego L 31-37 1993 at San Diego W 18-17 1998 at San Diego L 31-37 1993 at San Diego W 18-17 1999 at San Diego L 20-27 1998 at Tennessee W 13-7 at Seattle L 17-38 2004 at San Diego W 38-17 1999 at San Diego W 13-10 2006 at San Diego W 40-7 at Seattle W 19-16 2007 at Tennessee W 23-17 OT at Seattle L 15-17 + AFL Championship Game 2001 at Seattle L 10-13, OT * AFC Wild Card Playoffs at San Diego L 22-25 ** AFC Divisional Playoffs 2002 at San Diego L 28-31, OT 2006 at Seattle W 20-17 **  **Chargers 7, Tampa Bay 1 (.875)* 1980 at Washington L 0-38 1980 at Washington L 17-40 1991 at Tampa Bay W 24-23 1986 at San Diego L 24-27 1981 at Tampa Bay W 17-13 1989 at Washington L 20-24 1992 at San Diego W 29-14 2001 at San Diego W 30-3	100/				at San Diego^^L		
1995         at San Diego         W         14-10         1986         at San Diego         W         27-0           at Seattle         W         35-25         1987         at Houston         L         18-33           1996         at San Diego         W         29-7         1989         at San Diego         L         27-34           at Seattle         L         13-32         1990         at San Diego         L         7-17           1997         at Seattle         L         22-26         1992         at Houston         L         0-27           at San Diego         L         20-27         1998         at San Diego         W         18-17           1998         at San Diego         L         20-27         1998         at Tennessee         W         13-7           1999         at San Diego         W         13-10         2006         at San Diego         W         38-17           1999         at San Diego         W         13-10         2006         at San Diego         W         23-17         OT           2000         at San Diego         L         12-20         at San Diego         W         23-17         OT           2001	1994						
at Seattle W 35-25 1987 at Houston L 18-33 1996 at San Diego W 29-7 1989 at San Diego L 27-34 at Seattle L 13-32 1990 at San Diego L 7-17 1997 at Seattle L 22-26 1992 at Houston L 0-27 at San Diego L 31-37 1993 at San Diego W 18-17 1998 at San Diego L 20-27 1998 at Tennessee W 13-7 at Seattle L 17-38 2004 at San Diego W 38-17 1999 at San Diego W 13-10 2006 at San Diego W 40-7 at Seattle W 19-16 2007 at Tennessee W 23-17 OT 2000 at San Diego L 12-20 at San Diego L 15-17 + AFL Championship Game 2001 at Seattle L 15-17 + AFL Championship Game 2002 at San Diego L 22-25 ** AFC Divisional Playoffs  **AFC Wild Card Playoffs  **AFC Wild Card Playoffs  **AFC Wild Card Playoffs  **AFC Divisional P	1005						
1996         at San Diego         W         29-7         1989         at San Diego         L         27-34           at Seattle         L         13-32         1990         at San Diego         L         7-17           1997         at Seattle         L         22-26         1992         at Houston         L         0-27           at San Diego         L         31-37         1993         at San Diego         W         18-17           1998         at San Diego         L         20-27         1998         at Tennessee         W         13-7           at Seattle         L         17-38         2004         at San Diego         W         38-17           1999         at San Diego         W         13-10         2006         at San Diego         W         40-7           at Seattle         W         19-16         2007         at San Diego         W         23-17         OT           2001         at Seattle         L         15-17         + AFC L'Championship Game         * AFC Wild Card Playoffs         * * AFC Divisional Playoffs         * * AFC Divisional Playoffs         * * AFC Divisional Playoffs         * AFC Wild Card Playoffs         * AFC Wild Card Playoffs         * AFC Wild Card Playoffs         * AFC Wild C	1995						
at Seattle	1000						
1997   at Seattle	1996						
at San Diego	1007						
1998         at San Diego         L         20-27         1998         at Tennessee         W         13-7           1999         at Seattle         L         17-38         2004         at San Diego         W         38-17           1999         at San Diego         W         13-10         2006         at San Diego         W         40-7           2000         at Seattle         W         19-16         2007         at Tennessee         W         23-17         OT           2001         at Seattle         L         15-17         + AFL Championship Game         + AFC Clivisional Playoffs         * * AFC Divisional Playoffs         * AFC Divisional Playoffs         * AFC Divisional	1997						
at Seattle	1000						
1999   at San Diego	1998						
at Seattle W 19-16 2007 at Tennessee W 23-17 OT at San Diego L 12-20 at San Diego L 15-17 + AFL Championship Game  2001 at Seattle L 10-13, OT at San Diego L 22-25 ** AFC Divisional Playoffs ** AFC Divisional P	1000						
2000       at San Diego       L       12-20       at San Diego*       W       17-6         at Seattle       L       15-17       + AFL Championship Game         2001       at Seattle       L       10-13, OT       * AFC Wild Card Playoffs         at San Diego       L       22-25       ** AFC Divisional Playoffs         2002       at San Diego       L       28-31, OT         2006       at Seattle       W       20-17         Washington 6, Chargers 2 (.250)       1973       at Washington       L       0-38         1976       San Diego       W       23-0       1983       at San Diego       L       24-27         1981       at Tampa Bay       W       24-23       1986       at San Diego       L       27-30         1987       at Tampa Bay       W       17-13       1989       at Washington       L       21-26         1990       at San Diego       W       41-10       1998       at Washington       L       20-24         1992       at San Diego       W       29-14       2001       at San Diego       W       30-3	1999						ОТ
at Seattle	2000			2007			ΟI
2001 at Seattle L 10-13, OT at San Diego L 22-25	2000					17-6	
at San Diego L 22-25	2001						
2002     at San Diego     L     28-31, OT       2006     at Seattle     W     20-17     Washington 6, Chargers 2 (.250)       1973     at Washington     L     0-38       1976     San Diego     W     23-0     1980     at Vashington     L     17-40       1981     at Tampa Bay     W     24-23     1986     at San Diego     L     24-27       1987     at Tampa Bay     W     17-13     1989     at Washington     L     21-26       1990     at San Diego     W     41-10     1998     at Washington     L     20-24       1992     at San Diego     W     29-14     2001     at San Diego     W     30-3	2001						
2006   at Seattle   W   20-17   Washington 6, Chargers 2 (.250)   1973   at Washington   L   0-38   1976   San Diego   W   23-0   1980   at San Diego   L   24-27   1981   at Tampa Bay   W   24-23   1986   at San Diego   L   27-30   1987   at Tampa Bay   W   17-13   1989   at Washington   L   21-26   1990   at San Diego   W   41-10   1998   at Washington   L   20-24   1992   at San Diego   W   29-14   2001   at San Diego   W   30-3	2002			** AFC	. Divisional Playoffs		
1973   at Washington   L   0-38							
Chargers 7, Tampa Bay 1 (.875)     1980 at Washington     L     17-40       1976     San Diego     W     23-0     1983 at San Diego     L     24-27       1981     at Tampa Bay     W     24-23     1986 at San Diego     L     27-30       1987     at Tampa Bay     W     17-13     1989 at Washington     L     21-26       1990     at San Diego     W     41-10     1998 at Washington     L     20-24       1992     at San Diego     W     29-14     2001 at San Diego     W     30-3	2006	at SeattleW	20-17			0.70	
1976         San Diego         W         23-0         1983         at San Diego         L         24-27           1981         at Tampa Bay         W         24-23         1986         at San Diego         L         27-30           1987         at Tampa Bay         W         17-13         1989         at Washington         L         21-26           1990         at San Diego         W         41-10         1998         at Washington         L         20-24           1992         at San Diego         W         29-14         2001         at San Diego         W         30-3		()					
1981     at Tampa Bay     W     24-23     1986     at San Diego     L     27-30       1987     at Tampa Bay     W     17-13     1989     at Washington     L     21-26       1990     at San Diego     W     41-10     1998     at Washington     L     20-24       1992     at San Diego     W     29-14     2001     at San Diego     W     30-3			22.0				
1987       at Tampa Bay       W       17-13       1989       at Washington       L       21-26         1990       at San Diego       W       41-10       1998       at Washington       L       20-24         1992       at San Diego       W       29-14       2001       at San Diego       W       30-3							
1990       at San Diego       W       41-10       1998       at Washington       L       20-24         1992       at San Diego       W       29-14       2001       at San Diego       W       30-3							
1992 at San Diego							
at lampa Bay							
	1993	at Tampa BayW	32-1/	1 2005	at Washington	23-17,	UI

#### PRESEASON SCORES

#### Preseason Record - 115-98-4 ( .539)

2007vs. Seattle.Lat St. Louis.Wat Arizona.WSan Francisco.W	30-13 33-31
2006 (2-2)         vs. Green Bay       .W         at Chicago       .L         vs. Seattle       .W         at San Francisco       .L	3-24 31-20

## **2005 (2-2)** at Green Bay . . . . . . L 7-10

vs. St. Louis W at Minnesota L vs. San Francisco W	16-19
2004 (2-2) vs. Indianapolis	38-13 20-26 31-15

Continued next page



Preseason Scores, continued	
2003 (2-2)         at Seattle       L         vs. Arizona Cardinals       L         at Houston       W         vs. San Francisco       W	7-20 10-16 19-17 24-3
2002 (2-2)vs. Arizona CardinalsLvs. SeattleWat St. Louis RamsWat San FranciscoL	17-24 24-14 31-10 3-27
2001 (3-1)vs. San Francisco.Wat MiamiWvs. St. Louis RamsWat Arizona CardinalsL	25-24 23-20 (OT) 13-10 (OT) 3-16
2000 (4-0)         at San Francisco       W         vs. Minnesota       W         at Atlanta       W         vs. Arizona Cardinals       W	23-20 31-7 28-14 24-20
1999 (0-5)         vs. Denver in Sydney, Australia.       L         at San Francisco.       L         vs. Miami.       L         at St. Louis Rams.       L         vs. Kansas City.       L	17-20 24-31 10-13 21-24 27-34
1998 (3-1) vs. San Francisco. W vs. St. Louis Rams. W at Indianapolis Colts. W at Minnesota L	27-21 41-27 33-3 28-42
1997 (3-1)         vs. San Francisco.       W         vs. Indianapolis Colts.       W         at Tennessee Titans.       W         at Minnesota.       L	20-13 23-17 21-7 22-28
1996 (2-3)       vs. Pittsburgh in Tokyo, Japan     W       at Minnesota     L       at San Francisco     L       vs. Arizona Cardinals     W       at St. Louis Rams     L	20-10 20-23 (OT) 13-16 (OT) 32-10 34-37
1995 (1-2)         vs. Minnesota       L         vs. San Francisco       L         at Houston Oilers       Cat         vs. St. Louis Rams       W	19-23 6-17 ncelled 17-9
1994 (1-4)         vs. Atlanta in Canton, Ohio       L         vs. Houston Oilers in San Antonio       L         vs. N.Y. Giants in Berlin, Germany       L         vs. San Francisco       L         vs. L.A. Rams       W	17-21 3-31 20-28 24-30 24-6
1993 (3-1) vs. New England Patriots W at L.A. Rams. W vs. Phoenix Cardinals W at San Francisco. L	13-7 23-17 10-3 14-30

1992 (2-2)at Phoenix CardinalsLat New England PatriotsWvs. San FranciscoLvs. L.A. RamsW	14-35 20-10 14-20 30-19
1991 (1-3)         vs. Houston Oilers       W         at L.A. Rams       L         at San Francisco       L         vs. L.A. Raiders       L	31-29 3-24 13-24 7-17
1990 (3-1)         vs. Dallas Cowboys       W         at L.A. Rams       W         vs. San Francisco       W         at L.A. Raiders       L	28-16 30-27 29-28 7-34
1989 (2-2)           vs. Dallas Cowboys         L           at Chicago         W           at San Francisco         L           vs. Phoenix Cardinals         W	3-20 24-7 14-17 21-20
1988 (1-3)         vs. Dallas Cowboys       W         at L.A. Rams       L         vs. San Francisco       L         vs. L.A. Rams       L	24-21 6-27 27-34 24-31
1987 (2-2)         vs. Dallas Cowboys       W         vs. L.A. Rams       L         at San Francisco       L         vs. N.Y. Jets       W	29-0 21-23 3-17 30-6
1986 (3-1) vs. Dallas Cowboys. W vs. Philadelphia W at L.A. Rams L vs. St. Louis Cardinals. W	20-0 45-38 17-20 24-17
1985 (2-2)           vs. Cleveland Browns         W           vs. Dallas Cowboys         L           at San Francisco         L           vs. New Orleans         W	12-7 24-27 10-25 21-20
1984 (2-2)         vs. LA. Rams       W         vs. Dallas Cowboys       L         vs. San Francisco       W         at L.A. Rams       L	17-10 13-24 35-15 14-47
1983 (2-2)         at L.A. Rams       L         vs. Philadelphia       L         vs. San Francisco       W         vs. L.A. Rams       W	20-34 20-21 24-7 27-17
1982 (2-2)         vs. Chicago.       W         vs. Dallas Cowboys       L         vs. San Francisco.       W         at L.A. Rams       L	28-27 16-26 23-9 14-20
<b>1981 (2-2)</b> vs. St. Louis Cardinals	10-12

#### HISTORY

at San Francisco	31-28
vs. L.A. Rams	33-29 24-30
1980 (1-3-1)         vs. Green Bay in Canton, Ohio       T         at Minnesota       L         vs. San Francisco       L         vs. Atlanta       W         at L.A. Rams       L         * Game stopped due to severe weather condite         left to play.	0-0* 17-27 14-17 17-9 17-34 tions with 9:17
1979 (2-2)         at San Francisco       L         vs. Minnesota       W         at N.Y. Giants       W         at L.A. Rams       L	10-13 19-0 7-3 7-23
1978 (2-2)         at Seattle.       L         at L.A. Rams.       W         vs. N.Y. Jets       L         at N.Y. Giants.       W	9-17 17-0 10-23 17-6
1977 (4-2)         at Dallas Cowboys       L         vs. San Francisco       W         vs. N.Y. Giants       W         at Oakland       L         at L.A. Rams       W         vs. Seattle       W	14-34 32-13 29-17 7-35 26-25 38-20
1976 (3-3) vs. Philadelphia W vs. N.E. Patriots in Norman, Okla W vs. St. Louis Cardinals in Tokyo, Japan L vs. San Francisco in Honolulu L at Seattle L vs. N.Y. Giants W	20-7 26-17 10-20 16-17 16-17 14-13
1975 (1-4-1)         vs. Chicago       L         vs. N.Y. Giants       L         vs. San Francisco       W         at St. Louis Cardinals       L         at New England Patriots       L         vs. Minnesota       T	0-22 7-17 20-7 9-14 24-31 14-14 (OT)
1974 (2-4)         vs. San Francisco.       W         vs. NY. Jets       W         vs. St. Louis Cardinals in Seattle.       L         vs. New England Patriots.       L         vs. LA. Rams.       L         at Minnesota       L	20-6 20-14 14-48 14-23 16-30 0-42
1973 (1-5)         vs. N.Y. Giants       L         vs. St. Louis Cardinals       L         at San Francisco       L         vs. Philadelphia       W         at L.A. Rams       L         vs. Minnesota       L	3-28 13-17 7-19 24-17 17-30 16-24
<b>1972 (4-1-1)</b> vs. Atlanta	30-7 13-24

11131	OKI
vs. San Francisco	17-16 16-14 14-13 20-20
1971 (4-2)         vs. Washington       W         vs. Minnesota       L         at San Francisco       L         vs. New Orleans       W         at LA. Rams       W         vs. Atlanta       W	19-10 7-34 17-28 22-7 20-14 21-14
1970 (3-3) vs. Dallas Cowboys L vs. N.Y. Giants W vs. Chicago W vs. L.A. Rams L vs St. Louis Cardinals in Cleveland. W at New Orleans L	10-20 30-27 14-9 14-16 38-27 14-20
1969 (2-2-1)         vs. Baltimore Colts.       L         vs. New Orleans       W         vs. Oakland       W         vs. Cleveland Browns       T         vs. L.A. Rams       L	6-26 10-7 10-7 19-19 14-24
1968 (3-2)         vs. San Francisco       W         at Oakland       L         vs. Pittsburgh       L         vs. L.A. Rams       W         vs. Denver in San Antonio       W	30-18 7-31 33-36 35-13 6-3
1967 (1-4)         at Oakland       L         at Miami       W         vs. Detroit       L         vs. L.A. Rams       L         vs. Pittsburgh       L	23-24 20-19 17-38 7-50 7-16
1966 (2-2)           vs. Miami.         W           vs. Oakland         L           vs. Kansas City in Anaheim         L           vs. Boston Patriots         W	38-10 7-14 21-31 31-13
1965 (3-2)       vs. Oakland     L       at Kansas City     W       at Denver     W       vs. Oakland in Portland, Oregon     W       vs. Houston Oilers in Little Rock, Ark     L	3-10 31-10 21-6 46-17 10-13
1964 (4-1) vs. Denver	34-20 44-38 26-14 6-34 24-10
1963 (4-1)         vs. Kansas City.       W         vs. Boston Patriots       W         at Denver.       L         at Houston Oilers.       W         vs. Oakland.       W	26-14 50-17 25-31 21-3 13-3



1962 (4-0)		Cleveland Browns	1-0-1
vs. Dallas Texans	17-0	Dallas Cowboys	4-6
vs. Denver	31-24	Detroit	0-1
at Oakland	33-27	Denver	5-2
vs. N.Y. Jets	14-9	Green Bay	1-1-1
1961 (4-0)		Houston Texans	1-0
vs. Houston Oilers W	27-14	Indianapolis Colts / Baltimore	2-2
vs. Houston Oilers in Honolulu W	46-28	Kansas City Chiefs / Dallas Texans	5-2
vs. Oakland	35-7	St. Louis Rams / Los Angeles	18-17
vs. Dallas Texans	31-10	Oakland Raiders	7-7
		Miami	3-1
1960 (4-0)		Minnesota	. 2-10-1
vs. N.Y. Jets in Los Angeles	27-7	New England Patriots / Boston	5-2
vs. Houston Oilers in Los Angeles W	22-13	New Orleans	4-1
vs. Oakland in San Francisco W	24-17	New York Giants	5-3
vs. Denver in Los Angeles W	36-30	New York Jets	4-2-1
		Philadelphia	3-1
Chargers Preseason Record vs.		Pittsburgh	1-2
Arizona Cardinals / Phoenix / St. Louis	8-9	San Francisco	18-18
Atlanta	4-1	Seattle	3-5
Buffalo	0-1	Tennessee Titans / Houston Oilers	7-2
Chicago	3-2	Washington	1-0

#### QUARTERBACKS RECORDS AS STARTERS

Drew Brees         30-28           Postseason         .0-1           Virgil Carter         .0-1           Wayne Clark         .1-3           Bobby Clatterbuck         .1-1           Marty Domres         .4-2           Jim Everett         .1-0           Tom Flick         .1-2           Doug Flutie         .8-14           Dan Fouts         .85-84-1           Postseason         .3-4           Jesse Freitas         .2-5	(.517) (.000) (.000) (.250) (.500) (.666) (1.000) (.333) (.364) (.503) (.428) (.285)	John Hadl   .59-57-9	(.508) (.000) (.353) (.454) (.143) (.618) (.500) (1.000) (.786) (.000) (.500) (.333)	Mark Malone         2-6           Jim McMahon         4-7           Moses Moreno         0-2           Rick Neuheisel         2-0           Cliff Olander         1-0           Philip Rivers         25-7           Postseason         2-2           Tobin Rote         13-5-1           Postseason         1-1           Sean Salisbury         1-2           Billy Joe Tolliver         8-11           Johnny Unitas         1-3	(.250) (.363) (.000) (1.000) (1.000) (.781) (.500) (.710) (.500) (.333) (.421) (.250)
Jesse Freitas .2-5	(.285)	Babe Laufenberg       .2-4         Ryan Leaf       .4-14         Clint Longley       .1-0         Ed Luther       .2-7	(.333)	Johnny Unitas1-3	(.250)
John Friesz .6-17	(.261)		(.222)	Mark Vlasic2-1	(.666)
Bob Gagliano .0-1	(.000)		(1.000)	Craig Whelihan2-12	(.143)
Gale Gilbert .0-2	(.000)		(.222)	Dick Wood2-0	(1.000)

## STARTING QUARTERBACKS BY YEAR

2007 (	11-5)		I	AFC CI	nampi	onship Game		AFC D	ivisio	nal Playoffs	
Date	W-L	Орр.	Starter	1/20	L	at N.E.	Rivers	1/14	L	N.E.	Rivers
9/9	W	Chi	Rivers	Rivers	(11-5	, 2-1)		Rivers	(14-2	, 0-1)	
9/16	L	at N.E.	Rivers								
9/23	L	at G.B.	Rivers	2006 (	14-2)			2005 (	9-7)		
9/30	L	K.C.	Rivers	Date	W-L	Орр.	Starter	Date	W-L	Орр.	Starter
10/7	W	at Den	Rivers	9/11	W	at Oak	Rivers	9/11	L	Dal	Brees
10/14	W	Oak	Rivers	9/17	W	Ten	Rivers	9/18	L	at Den	Brees
10/28	W	Hou	Rivers	10/1	L	at Bal	Rivers	9/25	W	NYG	Brees
11/4	L	Min	Rivers	10/8	W	Pit	Rivers	10/2	W	at N.E.	Brees
11/11	W	Ind	Rivers	10/15	W	at S.F.	Rivers	10/10	L	Pit	Brees
11/18	L	at Jax	Rivers	10/22	L	at K.C.	Rivers	10/16	W	at Oak	Brees
11/25	W	Bal	Rivers	10/29	W	St. L.	Rivers	10/23	L	at Phi	Brees
12/2	W	at K.C.	Rivers	11/5	W	Cle	Rivers	10/30	W	K.C.	Brees
12/9	W	at Ten	Rivers	11/12	W	at Cin	Rivers	11/6	W	at NYJ	Brees
12/16	W	Det	Rivers	11/19	W	at Den	Rivers	11/20	W	Buf	Brees
12/24	W	Den	Rivers	11/26	W	Oak	Rivers	11/27	W	at Was	Brees
12/30	W	at Oak	Rivers	12/3	W	at Buf	Rivers	12/4	W	Oak	Brees
AFC V	/ild Ca	ırd Playoffs		12/10	W	Den	Rivers	12/11	L	Mia	Brees
1/6	W	Ten	Rivers	12/17	W	K.C.	Rivers	12/18	W	at Ind	Brees
AFC D	ivisio	nal Playoffs		12/24	W	at Sea	Rivers	12/24	L	at K.C.	Brees
1/13	W	at Ind	Rivers	12/31	W	Ariz	Rivers	12/31	L	Den	Brees
			l					Brees	(9-7)		



		HISTORY
2004 (12-4)	10/14 L at N.E. Flutie	12/20 L Oak Whelihan
Date W-L Opp. Starter	10/21 W Den Flutie	12/27 L at Ariz Whelihan
9/12 W at Hou Brees	10/28 W Buf Flutie	Leaf (3-6), Whelihan (2-5)
9/19 L NYJ Brees	11/4 L K.C. Flutie	
9/26 L at Den Brees	11/11 L at Den Flutie	<b>1997 (4-12)</b> 8/31
10/3 W Ten Brees	11/18 L at Oak Flutie	L at N.E. Humphries
10/10 W Jax Brees	11/25 L Ariz Flutie	9/7 W at N.O. Everett
10/17 L at Atl Brees	12/2 L at Sea Flutie	9/14 L Car Humphries
10/24 W at Car Brees	12/9 L at Phi Flutie	9/21 L at Sea Humphries
10/31 W Oak Brees 11/7 W N.O. Brees	12/15 L Oak Flutie 12/23 L at K.C. Flutie	9/28 W Bal Humphries 10/5 W at Oak Humphries
11/21 W at Oak Brees	12/30 L Sea Flutie	10/16 L at K.C. Humphries
11/28 W at K.C. Brees	Flutie (5-11)	10/26 W Ind Humphries
12/5 W Den Brees	1 12112 (5 22)	11/2 L at Cin Humphries
12/12 W T.B. Brees	2000 (1-15)	11/9 L Sea Whelihan
12/19 W at Cle Brees	9/3 L at Oak Leaf	11/16 L Oak Whelihan
12/26 L at Ind Brees	9/10 L N.O. Leaf	11/23 L at S.F. Whelihan
1/2 W K.C. Flutie	9/17 L at K.C. Moreno	11/30 L Den Whelihan
AFC Wild Card Playoffs	9/24 L Sea Leaf	12/7 L Atl Whelihan
1/8 L NYJ Brees	10/1 L at St. L. Harbaugh	12/14 L K.C. Whelihan
Brees (11-4, 0-1), Flutie (1-0)	10/8 L Den Harbaugh 10/15 L at Buf Harbaugh	12/21 L at Den Whelihan Humphries (3-5), Everett (1-0),
2003 (4-12)	10/29 L Oak Harbaugh	Whelihan (0-7)
Date W-L Opp. Starter	11/5 L at Sea Harbaugh	77
9/7 L at K.C. Brees	11/12 L Mia Moreno	1996 (8-8)
9/14 L Den Brees	11/19 L at Den Leaf	9/1 W Sea Humphries
9/21 L Bal Brees	11/26 W K.C. Leaf	9/8 W Cin Humphries
9/28 L at Oak Brees	12/3 L S.F. Leaf	9/15 L at G.B. Humphries
10/5 L at Jax Brees	12/10 L at Bal Leaf	9/22 W at Oak Humphries
10/19 W at Cle Brees 10/27 L Mia* Brees	12/17 L at Car Leaf 12/24 L Pit Leaf	9/29 W K.C. Humphries 10/6 L at Den Humphries
11/2 L Chi Brees	Leaf (1-8), Harbaugh (0-5),	10/21 L Oak Humphries
11/9 W Min Flutie	Moreno (1-2)	10/27 L at Sea Salisbury
11/16 L at Den Flutie		11/3 W at Ind Salisbury
11/23 L Cin Flutie	1999 (8-8)	11/11 W Det Humphries
11/30 L K.C. Flutie	9/19 W at Cin Harbaugh	11/17 L T.B. Humphries
12/7 W at Det Flutie	9/26 L Ind Harbaugh	11/24 W at K.C. Humphries
12/14 L G.B. Brees	10/3 W K.C. Harbaugh	12/1 L N.E. Humphries
12/21 L at Pit Brees	10/10 W at Det Kramer	12/8 L at Pit Salisbury
12/28 W Oak Brees *Game played at Arizona's Sun Devil	10/17 W Sea Kramer 10/24 L G.B. Kramer	12/14 L at Chi Humphries 12/22 W Den Humphries
Stadium due to San Diego wildfires	10/31 L at K.C. Kramer	Humphries (7-6),
Brees (2-9), Flutie (2-3)	11/7 L Den Harbaugh	Salisbury (1-2)
	11/14 L at Oak Harbaugh	,
2002 (8-8)	11/21 L Chi Harbaugh	1995 (9-7)
9/8 W at Cin Brees	11/28 L at Min Harbaugh	9/3 L at Oak Humphries
9/15 W Hou Brees	12/5 W Cle Harbaugh	9/10 W Sea Humphries
9/22 W at Ariz Brees	12/12 W at Sea Harbaugh	9/17 W at Phi Humphries
9/29 W N.E. Brees 10/6 L at Den Brees	12/19 L at Mia Harbaugh   12/26 W Oak Harbaugh	9/24 W Den Humphries 10/1 L at Pit Humphries
10/13 W K.C. Brees	1/2 W at Den Harbaugh	10/9 L at K.C. Humphries
10/20 W Oak Brees	Harbaugh (6-6), Kramer (2-2)	10/15 L Dal Gilbert
11/3 L NYJ Brees		10/22 W at Sea Humphries
11/10 L at St. L. Brees	1998 (5-11)	11/5 L Mia Humphries
11/17 W S.F. Brees	9/6 W Buf Leaf	11/12 L K.C. Humphries
11/24 L at Mia Brees	9/13 W at Ten Leaf	11/19 L at Den Humphries
12/1 W Den Brees 12/8 L Oak Brees	9/20 L at K.C. Leaf 9/27 L NYG Leaf	11/27 W Oak Humphries 12/3 W Cle Humphries
12/8 L Oak Brees 12/15 L at Buf Brees	9/27 L NYG Leaf 10/4 L at Ind Leaf	12/3 W Cle Humphries 12/9 W Ariz Humphries
12/13 L at But Brees	10/11 L at Oak Leaf	12/17 W at Ind Humphries
12/29 L Sea Brees	10/18 W Phi Leaf	12/23 W at NYG Humphries
Brees (8-8)	10/25 L Sea Leaf	AFC Wild Card Playoffs
	11/8 L at Den Leaf	12/31 L Ind Humphries
2001 (5-11)	11/15 W Bal Whelihan	Humphries (9-6, 0-1),
9/9 W Was Flutie	11/22 W K.C. Whelihan	Gilbert (0-1)
9/23 W at Dal Flutie 9/30 W Cin Flutie	11/29 L Den Whelihan 12/6 L at Was Whelihan	
JJJJ VV CIII TIULIE		I.
10/7 L at Cle Flutie	12/13 L at Sea Whelihan	



#### Starting Quarterbacks by Year, continued

1994 (11-5)								
	1.3	1991 (4-12)		1	11/6	L	LA Rai	Malone
		9/1 L	at Pit	Friesz	11/13	W	at Atl	Vlasic
		9/8 L	at S.F.	Friesz	11/20	W	at LA Ram	Vlasic
		9/15 L	Atl	Freisz	11/27	L	S.F.	Malone
**		9/22 L	at Den	Friesz	12/4	Ĺ	at Cin	Malone
•		9/29 L	K.C.		12/11		Pit	
		· .		Friesz				Malone
		10/6 W	at LA Rai	Friesz		W	K.C.	Malone
		10/13 L	at LA Ram	Friesz			(2-4), Malone (	(2-6),
		10/20 L	Cle	Friesz	Vlasic (	2-0)		
11/6 L at Atl		10/27 L	at Sea	Friesz				
11/13 W at K.C. Hu	umphries .	11/10 W	Sea	Friesz	1987 (8	1-7)		
11/20 L at N.E. Hu	umphries .	11/17 W	N.O.	Friesz	9/13	L	at K.C.	Fouts
11/27 W LA Ram Hu	umphries	11/24 L	at NYJ	Friesz	9/20	W	StL	Fouts
		12/1 L	LA Rai	Friesz	10/4	W	at Cin	Neuheisel
		12/8 L	at K.C.	Friesz	10/11	W	at T.B.	Kellev
,		12/15 W	Mia	Friesz	10/18	W	at LA Rai	Neuheisel
		12/22 L	Den	Friesz	10/25	W	K.C.	Fouts
AFC Divisional Playoffs		Friesz (4-12)	Dell	TTICSZ	10/23	W	Cle	Fouts
		FI1632 (4-12)			· .	W	at Ind	Fouts
•	umphries	1000/6 10			11/8			
AFC Championship Game	<b> </b>	1990 (6-10)	. Б. І		11/15	W	LA Rai	Fouts
		9/9 L	at Dal	Vlasic	11/22	L	at Sea	Hermann
Super Bowl XXIX	<b> </b>	9/16 L	Cin	Tolliver	11/29	L	Den	Fouts
		9/23 W	at Cle	Tolliver	12/6	L	at Hou	Fouts
Humphries (11-4, 2-1),	1 '	9/30 L	Hou	Tolliver	12/13	L	Pit	Fouts
Gilbert (0-1)		9/7 L	at Pit	Tolliver	12/20	L	Ind	Fouts
		9/14 W	at NYJ	Tolliver	12/27	L	at Den	Hermann
1993 (8-8)		10/21 L	LA Rai	Tolliver	Fouts (	5-5),	Neuheisel (2-0	0),
9/5 W Sea Hu	umphries .	10/28 W	T.B.	Tolliver	Kelley (	1-0),	Hermann (0-2	2)
		11/4 W	at Sea	Tolliver	•		•	•
•		11/11 W	Den	Tolliver	1986 (4	-12)		
		11/18 L	at K.C.	Tolliver	9/7	W.	Mia	Fouts
10/10 L at Pit		11/25 L	Sea	Tolliver	9/14	Ĺ	at NYG	Fouts
10/17 L K.C.		12/2 W	NYJ	Tolliver	9/21	Ĺ	Was	Fouts
-7.		12/2 VV 12/16 L	at Den	Tolliver	9/28	L	at LA Rai	Fouts
				II.				
11/7 W at Min	<b> </b>	12/23 L	K.C.	Tolliver	10/6	L	at Sea	Fouts
11/14 L Chi		12/30 L	at LA Rai	Friesz	10/12	L	Den	Fouts
11/21 L LA Rai		Tolliver (6-8),	Vlasic (0-1),		10/19	L	at K.C.	Fouts
		Friesz (0-1)			10/26	L	at Phi	Hermann
12/5 W Den Hu	umphries							
12/12 1 CD 11					11/2	L	K.C.	Flick
12/12 L G.B. Hu	umphries :	1989 (6-10)			11/2 11/9	L W	K.C. at Den	Flick Flick
		<b>1989 (6-10)</b> 9/10 L	at LA Rai	McMahon				
12/19 L at K.C. Hu	umphries		at LA Rai Hou	McMahon McMahon	11/9	W	at Den	Flick
12/19 L at K.C. Hu 12/27 W Mia Hu	umphries umphries	9/10 L		II.	11/9 11/16	W L	at Den Dal	Flick Fouts
12/19 L at K.C. Hu 12/27 W Mia Hu 1/2/94 W at T.B. Hu	umphries umphries umphries	9/10 L 9/17 L 9/24 W	Hou	McMahon	11/9 11/16 11/20 11/30	W L L	at Den Dal LA Rai	Flick Fouts Flick
12/19 L at K.C. Hu 12/27 W Mia Hu	umphries umphries umphries	9/10 L 9/17 L 9/24 W 10/1 W	Hou K.C. at Phx	McMahon McMahon McMahon	11/9 11/16 11/20 11/30 12/7	W L L W	at Den Dal LA Rai at Ind Hou	Flick Fouts Flick Fouts Fouts
12/19 L at K.C. Hu 12/27 W Mia Hu 1/2/94 W at T.B. Hu <b>Humphries (6-4), Friesz (2-4)</b>	umphries umphries umphries	9/10 L 9/17 L 9/24 W 10/1 W 10/8 L	Hou K.C. at Phx at Den	McMahon McMahon McMahon McMahon	11/9 11/16 11/20 11/30 12/7 12/14	W L L W W L	at Den Dal LA Rai at Ind Hou Sea	Flick Fouts Flick Fouts Fouts Fouts
12/19 L at K.C. Hu 12/27 W Mia Hu 1/2/94 W at T.B. Hu Humphries (6-4), Friesz (2-4)	umphries umphries umphries	9/10 L 9/17 L 9/24 W 10/1 W 10/8 L 10/15 L	Hou K.C. at Phx at Den Sea	McMahon McMahon McMahon McMahon McMahon	11/9 11/16 11/20 11/30 12/7 12/14 12/21	W L W W L L	at Den Dal LA Rai at Ind Hou Sea at Cle	Flick Fouts Flick Fouts Fouts Fouts Fouts
12/19 L at K.C. Hu 12/27 W Mia Hu 1/2/94 W at T.B. Hu Humphries (6-4), Friesz (2-4) 1992 (11-5) 9/6 L K.C.	umphries umphries umphries ) Gagliano	9/10 L 9/17 L 9/24 W 10/1 W 10/8 L 10/15 L 10/22 L	Hou K.C. at Phx at Den Sea NYG	McMahon McMahon McMahon McMahon McMahon McMahon	11/9 11/16 11/20 11/30 12/7 12/14 12/21	W L W W L L	at Den Dal LA Rai at Ind Hou Sea	Flick Fouts Flick Fouts Fouts Fouts Fouts
12/19 L at K.C. Hu 12/27 W Mia Hu 1/2/94 W at T.B. Ht Humphries (6-4), Friesz (2-4)  1992 (11-5) 9/6 L K.C. 9/13 L at Den Hu	umphries umphries umphries ) Gagliano umphries	9/10 L 9/17 L 9/24 W 10/1 W 10/8 L 10/15 L 10/22 L 10/29 L	Hou K.C. at Phx at Den Sea NYG at Sea	McMahon McMahon McMahon McMahon McMahon McMahon Tolliver	11/9 11/16 11/20 11/30 12/7 12/14 12/21 Fouts (3	W L W W L L B-9), H	at Den Dal LA Rai at Ind Hou Sea at Cle	Flick Fouts Flick Fouts Fouts Fouts Fouts
12/19 L at K.C. Hu 12/27 W Mia Ht 1/2/94 W at T.B. Hu Humphries (6-4), Friesz (2-4)  1992 (11-5) 9/6 L K.C. 9/13 L at Den Hu 9/20 L Pit Hu	umphries umphries umphries ) Gagliano umphries umphries	9/10 L 9/17 L 9/24 W 10/1 W 10/8 L 10/15 L 10/22 L 10/29 L 11/5 W	Hou K.C. at Phx at Den Sea NYG at Sea Phi	McMahon McMahon McMahon McMahon McMahon McMahon Tolliver McMahon	11/9 11/16 11/20 11/30 12/7 12/14 12/21 Fouts (3	W L W W L L B-9), H	at Den Dal LA Rai at Ind Hou Sea at Cle <b>Hermann (0-1)</b> ,	Flick Fouts Flick Fouts Fouts Fouts Fouts Flick (1-2)
12/19 L at K.C. Hu 12/27 W Mia Ht 1/2/94 W at T.B. Hu Humphries (6-4), Friesz (2-4)  1992 (11-5) 9/6 L K.C. 9/13 L at Den Hu 9/20 L Pit Hu 9/27 L at Hou Hu	umphries umphries umphries ) Gagliano umphries umphries umphries	9/10 L 9/17 L 9/24 W 10/1 W 10/8 L 10/15 L 10/22 L 10/29 L 11/5 W 11/12 W	Hou K.C. at Phx at Den Sea NYG at Sea Phi LA Rai	McMahon McMahon McMahon McMahon McMahon Tolliver McMahon McMahon McMahon	11/9 11/16 11/20 11/30 12/7 12/14 12/21 Fouts (3 1985 (8 9/8	W L W W L L B-9), H	at Den Dal LA Rai at Ind Hou Sea at Cle <b>Hermann (0-1)</b> ,	Flick Fouts Flick Fouts Fouts Fouts Fouts Flick (1-2)
12/19 L at K.C. Hu 12/27 W Mia Ht 1/2/94 W at T.B. Hu Humphries (6-4), Friesz (2-4)  1992 (11-5) 9/6 L K.C. 9/13 L at Den Hu 9/20 L Pit Hu 9/27 L at Hou Hu 10/4 W Sea Hu	umphries umphries umphries ) Gagliano umphries umphries umphries umphries	9/10 L 9/17 L 9/17 L 9/24 W 10/1 W 10/8 L 10/15 L 10/22 L 10/29 L 11/5 W 11/12 W	Hou K.C. at Phx at Den Sea NYG at Sea Phi LA Rai at Pit	McMahon McMahon McMahon McMahon McMahon McMahon Tolliver McMahon McMahon McMahon	11/9 11/16 11/20 11/30 12/7 12/14 12/21 Fouts (3 1985 (8 9/8 9/15	W L W W L L B-9), I	at Den Dal LA Rai at Ind Hou Sea at Cle Hermann (0-1), at Buf Sea	Flick Fouts Flick Fouts Fouts Fouts Fouts Fouts Fouts Flick (1-2)  Fouts Fouts
12/19 L at K.C. Hu 12/27 W Mia Hu 1/2/94 W at T.B. Hu Humphries (6-4), Friesz (2-4)  1992 (11-5) 9/6 L K.C. 9/13 L at Den Hu 9/20 L Pit Hu 9/27 L at Hou Hu 10/4 W Sea Hu 10/18 W at Ind Hu	umphries ump	9/10 L 9/17 L 9/24 W 10/1 W 10/8 L 10/15 L 10/22 L 11/5 W 11/12 W 11/19 L 11/26 L	Hou K.C. at Phx at Den Sea NYG at Sea Phi LA Rai at Pit at Ind	McMahon McMahon McMahon McMahon McMahon McMahon Tolliver McMahon McMahon McMahon McMahon	11/9 11/16 11/20 11/30 12/7 12/14 12/21 Fouts (3 1985 (8 9/8 9/15 9/22	W L W W L L B-9), H	at Den Dal LA Rai at Ind Hou Sea at Cle Hermann (0-1), at Buf Sea at Cin	Flick Fouts Flick Fouts Fouts Fouts Fouts Fouts Fouts Flick (1-2)  Fouts Fouts Fouts
12/19 L at K.C. Hu 12/27 W Mia Hu 1/2/94 W at T.B. Hu Humphries (6-4), Friesz (2-4)  1992 (11-5) 9/6 L K.C. 9/13 L at Den Hu 9/20 L Pit Hu 9/27 L at Hou Hu 10/4 W Sea Hu 10/18 W at Ind Hu 10/25 W Den Hu	umphries ump	9/10 L 9/17 L 9/17 L 9/24 W 10/1 W 10/1 W 10/15 L 10/22 L 10/29 L 11/5 W 11/12 W 11/12 W 11/13 L 11/26 L 12/3 L	Hou K.C. at Phx at Den Sea NYG at Sea Phi LA Rai at Pit at Ind NYJ	McMahon McMahon McMahon McMahon McMahon McMahon Tolliver McMahon McMahon McMahon McMahon Tolliver	11/9 11/16 11/20 11/30 12/7 12/14 12/21 Fouts (3 1985 (8 9/8 9/15 9/22 9/29	W L W W L L B-9), H B-8)	at Den Dal LA Rai at Ind Hou Sea at Cle Hermann (0-1), at Buf Sea at Cin Cle	Flick Fouts Flick Fouts Fouts Fouts Fouts Fouts Flick (1-2)  Fouts Fouts Fouts Fouts Fouts Fouts
12/19 L at K.C. Hu 12/27 W Mia Ht 1/2/94 W at T.B. Hu Humphries (6-4), Friesz (2-4)  1992 (11-5) 9/6 L K.C. 9/13 L at Den Hu 9/20 L Pit Hu 9/27 L at Hou Hu 10/4 W Sea Ht 10/18 W at Ind Hu 10/25 W Den Hu 11/1 W Ind Hu	umphries	9/10 L 9/17 L 9/17 L 9/24 W 10/1 W 10/8 L 10/15 L 10/25 L 10/29 L 11/5 W 11/12 W 11/19 L 11/26 L 11/26 L 11/27 L	Hou K.C. at Phx at Den Sea NYG at Sea Phi LA Rai at Pit at Ind NYJ at Was	McMahon McMahon McMahon McMahon McMahon McMahon McMahon McMahon McMahon McMahon McMahon McMahon McMahon Tolliver	11/9 11/16 11/20 11/30 12/7 12/14 12/21 Fouts (3 1985 (8 9/15 9/22 9/29 10/6	W L W W S-9), I S-8) W L W L L	at Den Dal LA Rai at Ind Hou Sea at Cle Hermann (0-1), at Buf Sea at Cin Cle at Sea	Flick Fouts Flick Fouts Fouts Fouts Fouts Fouts Flick (1-2)  Fouts Fouts Fouts Fouts Fouts Fouts Fouts Fouts Fouts
12/19 L at K.C. Hu 12/27 W Mia Ht 1/2/94 W at T.B. Hu Humphries (6-4), Friesz (2-4)  1992 (11-5) 9/6 L K.C. 9/13 L at Den Hu 9/20 L Pit Hu 10/4 W Sea Hu 10/18 W at Ind Hu 10/25 W Den Hu 11/1 W Ind Hu 11/8 L at K.C. Hu	umphries	9/10 L 9/17 L 9/17 L 9/24 W 10/1 W 10/15 L 10/22 L 10/29 L 11/5 W 11/12 W 11/12 W 11/19 L 11/26 L 12/3 L 12/10 L 12/17 W	Hou K.C. at Phx at Den Sea NYG at Sea Phi LA Rai at Pit at Ind NYJ at Was at K.C.	McMahon McMahon McMahon McMahon McMahon McMahon McMahon McMahon McMahon McMahon McMahon Tolliver Tolliver	11/9 11/16 11/20 11/30 12/7 12/14 12/21 Fouts (3 1985 (8 9/15 9/22 9/29 10/6 10/13	W L L W W H-81 W L L W W L L W W L L W W W L L W W L L W W M M M M	at Den Dal LA Rai at Ind Hou Sea at Cle Hermann (0-1), at Buf Sea at Cin Cle at Sea K.C.	Flick Fouts Flick Fouts
12/19 L at K.C. Hu 12/27 W Mia Ht 1/2/94 W at T.B. Hu Humphries (6-4), Friesz (2-4)  1992 (11-5) 9/6 L K.C. 9/13 L at Den Hu 9/20 L Pit Hu 9/27 L at Hou Hu 10/4 W Sea Hu 10/18 W at Ind Hu 10/25 W Den Hu 11/1 W Ind Hu 11/18 L at K.C. Hu 11/15 W at Cle	umphries	9/10 L 9/17 L 9/17 L 9/24 W 10/1 W 10/15 L 10/22 L 10/29 L 11/5 W 11/12 W 11/19 L 11/26 L 12/3 L 12/17 W 12/14 W	Hou K.C. at Phx at Den Sea NYG at Sea Phi LA Rai at Pit at Ind NYJ at Was at K.C. Den	McMahon McMahon McMahon McMahon McMahon McMahon McMahon McMahon McMahon McMahon McMahon Tolliver Tolliver Tolliver	11/9 11/16 11/20 11/30 12/7 12/14 12/21 Fouts (3 1985 (8 9/15 9/29 10/6 10/13 10/20	W L L W W L L W W L L W W L L W W L L W L L W L L W L L W L L W L L W L L W L L W L L W L L W L W L W L W M L W M L W M L W M L W M L W M L W M L W M L W M L W M L W M L W M L W M L W M L W M L W M L W M L W M L W M L W M L W M L W M L W M L W M L W M L W M L W M L W M L W M L W M L W M L W M L W M L W M L W M L W M L W M L W M L W M L W M L W M L W M L W M L W M L W M L W M L W M L W M L W M L W M L W M L W M L W M L W M L W M L W M L W M L W M L W M L W M L W M L W M L W M L W M L W M L W M L W M L W M L W M L W M L W M L W M L W M L W M L W M L W M L W M L W M L W M L W M L W M L W M L W M L W M L W M L W M L W M L W M L W M L W M L W M L W M L W M L W M L W M L W M L W M L W M L W M L W M L W M L W M L W M L W M L W M L W M L W M L W M L W M L W M L W M L W M L W M L W M L W M L W M L W M L W M L W M L W M L W M L W M L W M L W M L W M L W M L W M L W M L W M L W M L W M L W M L W M L W M L W M L W M L W M L W M L W M L W M L W M L W M L W M L W M L W M L W M L W M L W M L W M L W M L W M L W M L W M L W M L W M L W M L W M L W M L W M L W M L W M L W M L W M L W M L W M L W M L W M L W M L W M L W M L W M L W M L W M L W M L W M L W M L W M L W M L W M L W M L W M L W M L W M L W M L W M L W M L W M L W M L W M L W M L W M L W M L W M L W M L W M L W M L W M L W M L W M L W M L W M L W M L W M L W M L W M L W M L W M L W M L W M L W M L W M L W M L W M L W M L W M L W M L W M L W M L W M L W M L W M L W M L W M L W M L W M L W M L W M L W M L W M L W M L W M L W M L W M L W M L W M L W M L W M L W M L W M L W M L W M L W M L W M L W M L W M L W M L W M L W M L W M L W M L W M L W M L W M L W M L W M L W M L W M L W M L W M L W M L W M L W M L W M L W M L W M L W M L W M L W M L W M L W M L W M L W M L W M L W M L W M L W M L W M L W M L W M L W M L W M L W M L W M L W M L W M L W M L W M L W M L W M L W M L W M L W M L W M L W M L W M L W M L W M L W M L W M L W M L W M L W M L W M L W M L W M L W M L W M L W M L W M L W M L W M L W M L W M L W M L W M L W M L W M L W M L W M L W M L W M L W M L W M L W M	at Den Dal LA Rai at Ind Hou Sea at Cle Hermann (0-1), at Buf Sea at Cin Cle at Sea K.C. at Min	Flick Fouts Flick Fouts Hermann Hermann
12/19 L at K.C. Hu 12/27 W Mia Hu 1/2/94 W at T.B. Hu Humphries (6-4), Friesz (2-4)  1992 (11-5) 9/6 L K.C. 9/13 L at Den Hu 9/20 L Pit Hu 9/20 L Pit Hu 10/4 W Sea Hu 10/18 W at Ind Hu 10/25 W Den Hu 11/1 W Ind Hu 11/18 L at K.C. Hu 11/15 W at Cle Hu 11/15 W at Cle Hu 11/122 W T.B.	umphries	9/10 L 9/17 L 9/17 L 9/24 W 10/1 W 10/15 L 10/22 L 10/29 L 11/5 W 11/12 W 11/19 L 11/26 L 12/3 L 12/17 W 12/14 W	Hou K.C. at Phx at Den Sea NYG at Sea Phi LA Rai at Pit at Ind NYJ at Was at K.C.	McMahon McMahon McMahon McMahon McMahon McMahon McMahon McMahon McMahon McMahon McMahon Tolliver Tolliver Tolliver	11/9 11/16 11/20 11/30 12/7 12/14 12/21 Fouts (3 1985 (8 9/15 9/22 9/29 10/6 10/13 10/20 10/28	W L L W W L L W W L L W W L L L W L L L L W L L L W L L L W L L L W L L L W L L L W M L L L W M L L L W M L L L W M L L L W M L L L W M L L L W M L L L W M L L L W M L L L W M L L L W M L L L W M L L L W M L L L W M L L L W M L L L W M L L L W M L L L W M L L L W M L L L W M L L L W M L L L W M L L L W M L L M M M M	at Den Dal LA Rai at Ind Hou Sea at Cle Hermann (0-1), at Buf Sea at Cin Cle at Sea K.C. at Min at LA Rai	Flick Fouts Flick Fouts Fouts Fouts Fouts Flick (1-2)  Fouts
12/19 L at K.C. Hu 12/27 W Mia Ht 1/2/94 W at T.B. Hu Humphries (6-4), Friesz (2-4)  1992 (11-5)  9/6 L K.C. 9/13 L at Den Hu 9/27 L at Hou Hu 10/4 W Sea Ht 10/18 W at Ind Hu 10/25 W Den Ht 11/1 W Ind Hu 11/8 L at K.C. Ht 11/15 W at Cle Hu 11/12 W T.B. Ht 11/29 W LA Rai	umphries	9/10 L 9/17 L 9/17 L 9/24 W 10/15 L 10/15 L 10/25 L 10/29 L 11/5 W 11/12 W 11/19 L 11/26 L 12/17 L 12/17 W McMahon (4	Hou K.C. at Phx at Den Sea NYG at Sea Phi LA Rai at Pit at Ind NYJ at Was at K.C. Den	McMahon McMahon McMahon McMahon McMahon McMahon McMahon McMahon McMahon McMahon McMahon Tolliver Tolliver Tolliver	11/9 11/16 11/20 11/30 12/7 12/14 12/21 Fouts (3 1985 (8 9/15 9/22 9/29 10/6 10/13 10/20 10/28 11/3	W L L W W L L W W L L W L L W L L W L L W L L W L L W M L L W M L L W M L L W M M M M	at Den Dal LA Rai at Ind Hou Sea at Cle Hermann (0-1), at Buf Sea at Cin Cle at Sea K.C. at Min at LA Rai Den	Flick Fouts Flick Fouts
12/19 L at K.C. Hu 12/27 W Mia Ht 1/2/94 W at T.B. Hu Humphries (6-4), Friesz (2-4)  1992 (11-5) 9/6 L K.C. 9/13 L at Den Hu 9/20 L Pit Ht 9/27 L at Hou Hu 10/4 W Sea Ht 10/18 W at Ind Hu 10/25 W Den Hu 11/1 W Ind Ht 11/8 L at K.C. Hu 11/15 W at Cle Ht 11/15 W at Cle Ht 11/122 W T.B. Hu 11/26 W at Phx	umphries	9/10 L 9/17 L 9/17 L 9/24 W 10/1 W 10/8 L 10/15 L 10/22 L 11/5 W 11/12 W 11/19 L 11/26 L 12/17 L 12/17 W 12/14 W McMahon (4	Hou K.C. at Phx at Den Sea NYG at Sea Phi LA Rai at Pit at Ind NYJ at Was at K.C. Den -7), Tolliver (2)	McMahon McMahon McMahon McMahon McMahon McMahon McMahon McMahon McMahon McMahon McMahon Tolliver Tolliver Tolliver Tolliver	11/9 11/16 11/20 11/30 12/7 12/14 12/21 Fouts (3 1985 (8 9/15 9/25 9/29 10/6 10/13 10/20 10/23 11/3 11/10	W L L W W L L W W L L W W W W W W W W W	at Den Dal LA Rai at Ind Hou Sea at Cle Hermann (0-1), at Buf Sea at Cin Cle at Sea K.C. at Min at LA Rai Den LA Rai	Flick Fouts Flick Fouts
12/19 L at K.C. Hu 12/27 W Mia Ht 1/2/94 W at T.B. Hu Humphries (6-4), Friesz (2-4)  1992 (11-5) 9/6 L K.C. 9/13 L at Den Hu 9/20 L Pit Ht 9/27 L at Hou Hu 10/4 W Sea Hu 10/18 W at Ind Ht 10/25 W Den Hu 11/1 W Ind Ht 11/8 L at K.C. Hu 11/15 W at Cle Hu 11/12 W T.B. Hu 11/29 W LA Rai Hu 12/6 W at Phx Hu 12/13 W Cin Hu	umphries	9/10 L 9/17 L 9/17 L 9/24 W 10/1 W 10/8 L 10/15 L 10/22 L 11/5 W 11/12 W 11/19 L 11/26 L 12/3 L 12/10 L 12/17 W 12/24 W McMahon (4 1988 (6-10) 9/4 L	Hou K.C. at Phx at Den Sea NYG at Sea Phi LA Rai at Pit at Ind NYJ at Was at K.C. Den -7), Tolliver (:	McMahon McMahon McMahon McMahon McMahon McMahon McMahon McMahon McMahon McMahon McMahon Tolliver Tolliver Tolliver Tolliver Tolliver	11/9 11/16 11/20 11/30 12/7 12/14 12/21 Fouts (3 1985 (8 9/15 9/22 9/29 9/29 10/6 10/13 10/20 10/28 11/3 11/10 11/17	W L L W W L L W W L L W W L L W W L L W W L L W W L L W W L L W W L L W W L L W W L L W W L L W W M L L W W M L L W W M L L W W M L L W W M L L W W M L L W W M L M M M M	at Den Dal LA Rai at Ind Hou Sea at Cle Hermann (0-1), at Buf Sea at Cin Cle at Sea K.C. at Min at LA Rai Den LA Rai at Den	Flick Fouts Flick Fouts Hermann Hermann Fouts
12/19 L at K.C. Hu 12/27 W Mia Ht 1/2/94 W at T.B. Hu Humphries (6-4), Friesz (2-4)  1992 (11-5) 9/6 L K.C. 9/13 L at Den Hu 9/20 L Pit Hu 9/27 L at Hou Hu 10/4 W Sea Hu 10/18 W at Ind Hu 10/25 W Den Hu 11/1 W Ind Hu 11/18 L at K.C. Hu 11/15 W at Cle Hu 11/15 W at Cle Hu 11/22 W T.B. Hu 11/29 W LA Rai Hu 12/13 W Cin Hu 12/13 W Cin Hu 12/20 W at LA Rai Hu	Gagliano umphries	9/10 L 9/17 L 9/17 L 9/24 W 10/1 W 10/15 L 10/22 L 10/29 L 11/5 W 11/12 W 11/19 L 11/26 L 12/3 L 12/10 L 12/17 W 12/14 W McMahon (4  1988 (6-10) 9/4 L 9/11 L	Hou K.C. at Phx at Den Sea NYG at Sea Phi LA Rai at Pit at Ind NYJ at Was at K.C. Den -7), Tolliver (:	McMahon McMahon McMahon McMahon McMahon McMahon McMahon McMahon McMahon McMahon McMahon Tolliver Tolliver Tolliver Tolliver	11/9 11/16 11/20 11/30 12/7 12/14 12/21 <b>1985 (8</b> 9/8 9/15 9/22 9/29 10/6 10/13 10/20 10/28 11/3 11/10 11/17	W L L W W L L W W L L W W W W W W W W W	at Den Dal LA Rai at Ind Hou Sea at Cle Hermann (0-1), at Buf Sea at Cin Cle at Sea K.C. at Min at LA Rai Den LA Rai	Flick Fouts Flick Fouts
12/19 L at K.C. Hu 12/27 W Mia Ht 1/2/94 W at T.B. Hu Humphries (6-4), Friesz (2-4)  1992 (11-5) 9/6 L K.C. 9/13 L at Den Hu 9/20 L Pit Hu 9/27 L at Hou Hu 10/4 W Sea Hu 10/18 W at Ind Hu 10/25 W Den Hu 11/1 W Ind Hu 11/18 L at K.C. Hu 11/15 W at Cle Hu 11/15 W at Cle Hu 11/22 W T.B. Hu 11/29 W LA Rai Hu 12/13 W Cin Hu 12/13 W Cin Hu 12/20 W at LA Rai Hu	Gagliano umphries	9/10 L 9/17 L 9/17 L 9/24 W 10/1 W 10/8 L 10/15 L 10/22 L 11/5 W 11/12 W 11/19 L 11/26 L 12/3 L 12/10 L 12/17 W 12/24 W McMahon (4 1988 (6-10) 9/4 L	Hou K.C. at Phx at Den Sea NYG at Sea Phi LA Rai at Pit at Ind NYJ at Was at K.C. Den -7), Tolliver (:	McMahon McMahon McMahon McMahon McMahon McMahon McMahon McMahon McMahon McMahon McMahon Tolliver Tolliver Tolliver Tolliver Tolliver	11/9 11/16 11/20 11/30 12/7 12/14 12/21 Fouts (3 1985 (8 9/15 9/22 9/29 9/29 10/6 10/13 10/20 10/28 11/3 11/10 11/17	W L L W W L L W W L L W W L L W W L L W W L L W W L L W W L L W W L L W W L L W W L L W W L L W W M L L W W M L L W W M L L W W M L L W W M L L W W M L L W W M L M M M M	at Den Dal LA Rai at Ind Hou Sea at Cle Hermann (0-1), at Buf Sea at Cin Cle at Sea K.C. at Min at LA Rai Den LA Rai at Den	Flick Fouts Flick Fouts Hermann Hermann Fouts
12/19 L at K.C. Hu 12/27 W Mia Ht 1/2/94 W at T.B. Hu Humphries (6-4), Friesz (2-4)  1992 (11-5) 9/6 L K.C. 9/13 L at Den Hu 9/20 L Pit Hu 9/27 L at Hou Hu 10/4 W Sea Hu 10/18 W at Ind Hu 10/25 W Den Hu 11/1 W Ind Hu 11/18 L at K.C. Hu 11/15 W at Cle Hu 11/15 W at Cle Hu 11/22 W T.B. Hu 11/29 W LA Rai Hu 12/13 W Cin Hu 12/13 W Cin Hu 12/20 W at LA Rai Hu	Gagliano umphries	9/10 L 9/17 L 9/17 L 9/24 W 10/1 W 10/15 L 10/22 L 10/29 L 11/5 W 11/12 W 11/19 L 11/26 L 12/3 L 12/10 L 12/17 W 12/14 W McMahon (4  1988 (6-10) 9/4 L 9/11 L	Hou K.C. at Phx at Den Sea NYG at Sea Phi LA Rai at Pit at Ind NYJ at Was at K.C. Den7), Tolliver (2)	McMahon McMahon McMahon McMahon McMahon McMahon McMahon McMahon McMahon McMahon McMahon Tolliver Tolliver Tolliver 2-3]	11/9 11/16 11/20 11/30 12/7 12/14 12/21 <b>1985 (8</b> 9/8 9/15 9/22 9/29 10/6 10/13 10/20 10/28 11/3 11/10 11/17	W L L W W L L W W L L W W L L L W W L L L W W L L L W W L L L W W M L L L W W M L L L W W M L L L W W M L L L W W M L L L W W M M M M	at Den Dal LA Rai at Ind Hou Sea at Cle Hermann (0-1), at Buf Sea at Cin Cle at Sea At Cin Cle at Sea At Cin LA Rai Den LA Rai at Den at Hou	Flick Fouts Flick Fouts
12/19 L at K.C. Hu 12/27 W Mia Ht 1/2/94 W at T.B. Hu Humphries (6-4), Friesz (2-4)  1992 (11-5) 9/6 L K.C. 9/13 L at Den Hu 9/20 L Pit Hu 9/27 L at Hou Hu 10/4 W Sea Ht 10/18 W at Ind Hu 10/25 W Den Hu 11/1 W Ind Hu 11/8 L at K.C. Hu 11/15 W at Cle Hu 11/22 W T.B. Hu 11/29 W LA Rai Hu 12/6 W at Phx Hu 12/13 W Cin Hu 12/20 W at LA Rai Hu	Gagliano umphries	9/10 L 9/17 L 9/17 L 9/17 L 10/15 L 10/15 L 10/15 L 10/22 L 11/5 W 11/12 W 11/19 L 11/26 L 12/17 W 12/10 L 12/17 W McMahon (4 1988 (6-10) 9/14 L 9/18 W	Hou K.C. at Phx at Phx at Den Sea NYG at Sea Phi LA Rai at Pit at Ind NYJ at Was at K.C. Den -7), Tolliver (2)	McMahon McMahon McMahon McMahon McMahon McMahon McMahon McMahon McMahon McMahon McMahon McMahon McMahon McMahon McMahon McMahon McMahon McMahon McMahon McMahon McMahon McMahon McMahon McMahon McMahon McMahon McMahon McMahon McMahon McMahon McMahon McMahon McMahon McMahon McMahon McMahon McMahon McMahon McMahon McMahon McMahon McMahon McMahon McMahon McMahon McMahon McMahon McMahon McMahon McMahon McMahon McMahon McMahon McMahon McMahon McMahon McMahon McMahon McMahon McMahon McMahon McMahon McMahon McMahon McMahon McMahon McMahon McMahon McMahon McMahon McMahon McMahon McMahon McMahon McMahon McMahon McMahon McMahon McMahon McMahon McMahon McMahon McMahon McMahon McMahon McMahon McMahon McMahon McMahon McMahon McMahon McMahon McMahon McMahon McMahon McMahon McMahon McMahon McMahon McMahon McMahon McMahon McMahon McMahon McMahon McMahon McMahon McMahon McMahon McMahon McMahon McMahon McMahon McMahon McMahon McMahon McMahon McMahon McMahon McMahon McMahon McMahon McMahon McMahon McMahon McMahon McMahon McMahon McMahon McMahon McMahon McMahon McMahon McMahon McMahon McMahon McMahon McMahon McMahon McMahon McMahon McMahon McMahon McMahon McMahon McMahon McMahon McMahon McMahon McMahon McMahon McMahon McMahon McMahon McMahon McMahon McMahon McMahon McMahon McMahon McMahon McMahon McMahon McMahon McMahon McMahon McMahon McMahon McMahon McMahon McMahon McMahon McMahon McMahon McMahon McMahon McMahon McMahon McMahon McMahon McMahon McMahon McMahon McMahon McMahon McMahon McMahon McMahon McMahon McMahon McMahon McMahon McMahon McMahon McMahon McMahon McMahon McMahon McMahon McMahon McMahon McMahon McMahon McMahon McMahon McMahon McMahon McMahon McMahon McMahon McMahon McMahon McMahon McMahon McMahon McMahon McMahon McMahon McMahon McMahon McMahon McMahon McMahon McMahon McMahon McMahon McMahon McMahon McMahon McMahon McMahon McMahon McMahon McMahon McMahon McMahon McMahon McMahon McMahon McMahon McMahon McMahon McMahon McMahon McMahon McMahon McMahon McMahon McMahon McMahon McMahon McMahon McMahon McMahon McMahon McMaho	11/9 11/16 11/20 11/30 12/7 12/14 12/21 Fouts (3 1985 (8 9/15 9/22 9/29 10/6 10/13 10/20 10/28 11/3 11/10 11/17 11/24 12/1	W L L W W L L W W L L W W L L W W L L W W W L L W W W L L W W W M M M M	at Den Dal LA Rai at Ind Hou Sea at Cle Hermann (0-1), at Buf Sea at Cin Cle at Sea K.C. at Min at LA Rai Den LA Rai at Den at Hou Buf	Flick Fouts Flick Fouts Fouts Fouts Fouts Flick (1-2)  Fouts
12/19 L at K.C. Hu 12/27 W Mia Ht 1/2/94 W at T.B. Hu Humphries (6-4), Friesz (2-4)  1992 (11-5) 9/6 L K.C. 9/13 L at Den Hu 9/20 L Pit Hu 9/27 L at Hou Hu 10/4 W Sea Ht 10/18 W at Ind Hu 10/25 W Den Hu 11/1 W Ind Hu 11/8 L at K.C. Hu 11/15 W at Cle Hu 11/22 W T.B. Hu 11/29 W LA Rai Hu 12/6 W at Phx Hu 12/13 W Cin Hu 12/20 W at LA Rai Hu	Gagliano umphries	9/10 L 9/17 L 9/17 L 9/24 W 10/15 L 10/15 L 10/22 L 10/29 L 11/5 W 11/12 W 11/19 L 11/26 L 12/10 L 12/17 W 12/24 W McMahon (4  1988 (6-10) 9/4 L 9/11 L 9/11 L 9/18 W 9/25 W	Hou K.C. at Phx at Den Sea NYG at Sea Phi LA Rai at Pit at Ind NYJ at Was at K.C. Den -7), Tolliver (: at LA Rai at Den Sea at K.C. Den Sea at K.C. Den Sea at K.C. Den	McMahon McMahon McMahon McMahon McMahon McMahon McMahon McMahon McMahon McMahon McMahon McMahon Tolliver Tolliver Tolliver Tolliver 2-3)	11/9 11/16 11/20 11/30 11/30 12/7 12/14 12/21 Fouts (3 1985 (8 9/15 9/29 10/6 10/13 10/20 10/28 11/3 11/10 11/17 11/24 12/1	W L L W W L L W W L L W W L L W W W L L W W W W W W W W W W W W W W W W W W W W	at Den Dal LA Rai at Ind Hou Sea at Cle Hermann (0-1), at Buf Sea at Cin Cle at Sea K.C. at Min at LA Rai Den LA Rai at Hou Buf Pit	Flick Fouts Flick Fouts
12/19 L at K.C. Hu 12/27 W Mia Ht 1/2/94 W at T.B. Hu Humphries (6-4), Friesz (2-4)  1992 (11-5) 9/6 L K.C. 9/13 L at Den Hu 9/20 L Pit Hu 9/27 L at Hou Hu 10/4 W Sea Hu 10/18 W at Ind Hu 10/25 W Den Hu 11/1 W Ind Hu 11/8 L at K.C. Hu 11/15 W at Cle Hu 11/12 W T.B. Hu 11/29 W LA Rai Hu 12/6 W at Phx Hu 12/13 W Cin Hu 12/14 W AFC Wild Card Playoffs 1/2 W K.C. AFC Divisional Playoffs	umphries	9/10 L 9/17 L 9/17 L 9/24 W 10/15 L 10/15 L 10/22 L 11/5 W 11/12 W 11/19 L 11/26 L 12/3 L 12/10 L 12/17 W 12/24 W McMahon (4 1988 (6-10) 9/4 L 9/11 L 9/18 W 9/18 W 9/25 W 10/2 L	Hou K.C. at Phx at Den Sea NYG at Sea Phi LA Rai at Pit at Ind NYJ at Was at K.C. Den -7), Tolliver (: at LA Rai at Den Sea at K.C. Den Sea at K.C. Den Sea at K.C. Den	McMahon McMaho	11/9 11/16 11/20 11/30 12/7 12/14 12/21  1985 (8 9/8 9/8 9/22 9/29 10/6 10/13 10/20 10/28 11/3 11/10 11/17 11/24 12/1 12/8 12/15 12/22	W L L W W L L W W L L W W L L W W L L W W L L W W L L L W W L L W W L L L W W W L L L W W W L L L W W W L L L W W W L L L W W W L L L W W W M L L W W W M L L W W W M L L W W W M L L W W W M L L W W W M L L W W W M L L W W W M L L W W W M L L W W W M L L W W W M L L W W W M L L W W W M L L W W W M L L W W W M L L W W W M L L W W W M L L W W W M L L W W W M L L W W W M L L W W W M L L W W W M L L W W W M L L W W W M L L W W W M L L W W W M L W M M M M	at Den Dal LA Rai at Ind Hou Sea at Cle Hermann (0-1), at Buf Sea at Cin Cle at Sea At Cin Cle at Sea At Min at LA Rai Den LA Rai at Den at Hou Buf Pit Phi at K.C.	Flick Fouts Flick Fouts Hermann Hermann Hermann Fouts
12/19 L at K.C. Hu 12/27 W Mia Ht 1/2/94 W at T.B. Hu Humphries (6-4), Friesz (2-4)  1992 (11-5) 9/6 L K.C. 9/13 L at Den Hu 9/27 L at Hou Hu 10/4 W Sea Hu 10/18 W at Ind Hu 10/25 W Den Hu 11/1 W Ind Hu 11/8 L at K.C. Hu 11/15 W at Cle Hu 11/15 W at Cle Hu 11/22 W T.B. Hu 11/29 W LA Rai Hu 12/6 W at Phx Hu 12/13 W Cin Hu 12/20 W at LA Rai Hu 12/13 W Cin Hu 12/27 W at Sea Hu AFC Wild Card Playoffs 1/2 W K.C. Hu AFC Divisional Playoffs 1/10 L at Mia Hu	umphries	9/10 L 9/17 L 9/17 L 9/17 L 10/15 L 10/15 L 10/15 L 10/22 L 11/5 W 11/12 W 11/19 L 11/26 L 12/17 W 12/10 L 12/17 W McMahon (4 1988 (6-10) 9/4 L 9/18 W 9/25 W 10/26 L 10/9 L	Hou K.C. at Phx at Den Sea NYG at Sea Phi LA Rai at Pit at Ind NYJ at Was at K.C. Den -7), Tolliver (3) at LA Rai at Den Sea at K.C. Den Sea at K.C. Den N.O.	McMahon Tolliver Tolliver Tolliver Tolliver Tolliver Laufenberg	11/9 11/16 11/20 11/30 12/7 12/14 12/21  1985 (8 9/8 9/8 9/22 9/29 10/6 10/13 10/20 10/28 11/3 11/10 11/17 11/24 12/1 12/8 12/15 12/22	W L L W W L L W W L L W W L L W W L L W W L L W W L L L W W L L W W L L L W W W L L L W W W L L L W W W L L L W W W L L L W W W L L L W W W M L L W W W M L L W W W M L L W W W M L L W W W M L L W W W M L L W W W M L L W W W M L L W W W M L L W W W M L L W W W M L L W W W M L L W W W M L L W W W M L L W W W M L L W W W M L L W W W M L L W W W M L L W W W M L L W W W M L L W W W M L L W W W M L L W W W M L L W W W M L L W W W M L L W W W M L W M M M M	at Den Dal LA Rai at Ind Hou Sea at Cle Hermann (0-1), at Buf Sea at Cin Cle at Sea K.C. at Min at LA Rai Den LA Rai at Den at Hou Buf Pit Phi	Flick Fouts Flick Fouts Hermann Hermann Hermann Fouts
12/19 L at K.C. Hu 12/27 W Mia Ht 1/2/94 W at T.B. Hu Humphries (6-4), Friesz (2-4)  1992 (11-5) 9/6 L K.C. 9/13 L at Den Hu 9/20 L Pit Hu 9/27 L at Hou Hu 10/4 W Sea Hu 10/18 W at Ind Hu 10/25 W Den Hu 11/1 W Ind Hu 11/8 L at K.C. Hu 11/15 W at Cle Hu 11/12 W T.B. Hu 11/29 W LA Rai Hu 12/6 W at Phx Hu 12/13 W Cin Hu 12/14 W AFC Wild Card Playoffs 1/2 W K.C. AFC Divisional Playoffs	umphries	9/10 L 9/17 L 9/17 L 9/17 L 10/15 L 10/15 L 10/15 L 10/22 L 11/5 W 11/12 W 11/19 L 11/26 L 12/17 W 12/10 L 12/17 W McMahon (4 1988 (6-10) 9/4 L 9/18 W 9/25 W 10/26 L 10/9 L	Hou K.C. at Phx at Den Sea NYG at Sea Phi LA Rai at Pit at Ind NYJ at Was at K.C. Den -7), Tolliver (3) at LA Rai at Den Sea at K.C. Den N.O. at Mia	McMahon McMaho	11/9 11/16 11/20 11/30 12/7 12/14 12/21  1985 (8 9/8 9/8 9/22 9/29 10/6 10/13 10/20 10/28 11/3 11/10 11/17 11/24 12/1 12/8 12/15 12/22	W L L W W L L W W L L W W L L W W L L W W L L W W L L L W W L L W W L L L W W W L L L W W W L L L W W W L L L W W W L L L W W W L L L W W W M L L W W W M L L W W W M L L W W W M L L W W W M L L W W W M L L W W W M L L W W W M L L W W W M L L W W W M L L W W W M L L W W W M L L W W W M L L W W W M L L W W W M L L W W W M L L W W W M L L W W W M L L W W W M L L W W W M L L W W W M L L W W W M L L W W W M L L W W W M L L W W W M L L W W W M L W M M M M	at Den Dal LA Rai at Ind Hou Sea at Cle Hermann (0-1), at Buf Sea at Cin Cle at Sea At Cin Cle at Sea At Min at LA Rai Den LA Rai at Den at Hou Buf Pit Phi at K.C.	Flick Fouts Flick Fouts Hermann Hermann Hermann Fouts



1984 (7-9)		12/6 L Buf	Fouts	12/10 W Sea	Fouts
9/2 W at Min	Fouts	12/13 W at T.B.	Fouts	12/17 W at Hou	Fouts
9/9 L at Sea	Fouts	12/21 W Oak	Fouts	Fouts (8-6), Harris (1-1)	
9/16 W Hou	Fouts	AFC Divisional Playoffs	10013		
9/24 L at LA Rai	Fouts	1/2 W at Mia	Fouts	1977 (7-7)	
			10013		Harrie
	Fouts	AFC Championship Game	F		Harris
10/7 W at G.B.	Fouts	1/10 L at Cin	Fouts	9/25 W at K.C.	Harris
10/14 L at K.C.	Fouts	Fouts (10-6, 1-1)		10/2 W Cin	Harris
10/21 L LA Rai	Fouts			10/9 W at N.O.	Harris
10/29 L Sea	Fouts	1980 (11-5)		10/16 L N.E.	Harris
11/4 W at Ind	Fouts	9/7 W at Sea	Fouts	10/23 L K.C.	Harris
11/11 L Den	Fouts	9/14 W Oak	Fouts	10/30 W at Mia	Harris
11/18 W Mia	Fouts	9/21 W at Den	Fouts	11/6 L at Det	Harris
11/25 L at Pit	Fouts	9/28 W at K.C.	Fouts	11/13 L Den	Harris
12/3 W Chi	Luther	10/5 L Buf	Fouts	11/20 W Oak	Olander
12/9 L at Den	Luther	10/12 L at Oak	Fouts	11/27 W at Sea	Fouts
12/16 L K.C.	Luther	10/12 L at Oak 10/19 W NYG	Fouts	12/4 W Cle	Fouts
	Lutriei				
Fouts (6-7), Luther (1-2)		10/26 L at Dal	Fouts	12/11 L at Den	Fouts
()		11/2 W at Cin	Fouts	12/18 L Pit	Fouts
1983 (6-10)		11/9 L Den	Fouts	Harris (4-5), Fouts (2-2),	
9/4 L NYJ	Fouts	11/16 W K.C.	Fouts	Olander (1-0)	
9/12 W at K.C.	Fouts	11/20 W at Mia	Fouts		
9/18 L at Sea	Fouts	11/30 W Phi	Fouts	1976 (6-8)	
9/25 L Cle	Fouts	12/7 L at Was	Fouts	9/12 W at K.C.	Fouts
10/2 W at NYG	Fouts	12/13 W Sea	Fouts	9/19 W at T.B.	Fouts
10/9 W Sea	Fouts	12/22 W Pit	Fouts	9/26 W St. L.	Fouts
10/16 L at N.E.	Fouts	AFC Divisional Playoffs		10/3 L at Den	Fouts
10/23 L at Den	Luther	1/3 W Buf	Fouts	10/10 L Oak	Fouts
10/31 L Was	Luther	AFC Championship Game	10013	10/10 L Oak 10/17 W Hou	Fouts
			Faute		
,	Luther	1/11 L Oak	Fouts		Fouts
11/13 W Dal	Luther	Fouts (11-5, 1-1)		10/31 L at Pit	Fouts
11/20 L at St. L.	Luther			11/7 L Bal	Fouts
11/27 W Den	Fouts	1979 (12-4)		11/14 L Den	Fouts
12/1 L LA Rai	Fouts	9/2 W at Sea	Fouts	11/21 W at Buf	Fouts
IZ/I L LA NOI	10013	7/2 W araca	10013	11/21 W at Dui	
12/11 W K.C.	Fouts	9/9 W Oak	Fouts	11/28 L K.C.	Fouts
12/11 W K.C.		9/9 W Oak	Fouts	l '.	Fouts
12/11 W K.C. 12/18 L at LA Rai	Fouts	9/9 W Oak 9/16 W Buf	Fouts Fouts	11/28 L K.C. 12/5 W S.F.	Fouts Longley
12/11 W K.C.	Fouts	9/9 W Oak 9/16 W Buf 9/23 L at N.E.	Fouts Fouts Fouts	11/28 L K.C. 12/5 W S.F. 12/12 L at Oak	Fouts
12/11 W K.C. 12/18 L at LA Rai Fouts (5-5), Luther (1-5)	Fouts	9/9 W Oak 9/16 W Buf 9/23 L at N.E. 9/30 W S.F.	Fouts Fouts Fouts Fouts	11/28 L K.C. 12/5 W S.F.	Fouts Longley
12/11 W K.C. 12/18 L at LA Rai Fouts (5-5), Luther (1-5) 1982 (6-3)	Fouts Luther	9/9 W Oak 9/16 W Buf 9/23 L at N.E. 9/30 W S.F. 10/7 L at Den	Fouts Fouts Fouts Fouts Fouts	11,728 L K.C. 12/5 W S.F. 12/12 L at Oak Fouts (5-8), Longley (1-0)	Fouts Longley
12/11 W K.C. 12/18 L at LA Rai Fouts (5-5), Luther (1-5) 1982 (6-3) 9/12 W at Den	Fouts Luther Fouts	9/9 W Oak 9/16 W Buf 9/23 L at N.E. 9/30 W S.F. 10/7 L at Den 10/14 W Sea	Fouts Fouts Fouts Fouts Fouts Fouts	11/28 L K.C. 12/5 W S.F. 12/12 L at Oak Fouts (5-8), Longley (1-0) 1975 (2-12)	Fouts Longley Fouts
12/11 W K.C. 12/18 L at LA Rai Fouts (5-5), Luther (1-5) 1982 (6-3) 9/12 W at Den 9/19 L at K.C.	Fouts Luther Fouts Fouts	9/9 W Oak 9/16 W Buf 9/23 L at N.E. 9/30 W S.F. 10/7 L at Den 10/14 W Sea 10/21 W at LA Ram	Fouts Fouts Fouts Fouts Fouts Fouts Fouts Fouts	11/28 L K.C. 12/5 W S.F. 12/12 L at Oak Fouts (5-8), Longley (1-0) 1975 (2-12) 9/21 L Pit	Fouts Longley Fouts Carter
12/11 W K.C. 12/18 L at LA Rai Fouts (5-5), Luther (1-5) 1982 (6-3) 9/12 W at Den 9/19 L at K.C. 11/22 L at LA Rai	Fouts Luther Fouts Fouts Fouts	9/9 W Oak 9/16 W Buf 9/23 L at N.E. 9/30 W S.F. 10/7 L at Den 10/14 W Sea 10/21 W at LA Ram 10/25 L at Oak	Fouts Fouts Fouts Fouts Fouts Fouts Fouts Fouts Fouts	11/28 L K.C. 12/5 W S.F. 12/12 L at Oak Fouts (5-8), Longley (1-0) 1975 (2-12) 9/21 L Pit 9/28 L at Hou	Fouts Longley Fouts  Carter Fouts
12/11 W K.C. 12/18 L at LA Rai Fouts (5-5), Luther (1-5) 1982 (6-3) 9/12 W at Den 9/19 L at K.C. 11/22 L at LA Rai 11/28 W Den	Fouts Luther Fouts Fouts Fouts Fouts	9/9 W Oak 9/16 W Buf 9/23 L at N.E. 9/30 W S.F. 10/7 L at Den 10/14 W Sea 10/21 W at LA Ram 10/25 L at Oak 11/4 W at K.C.	Fouts	11/28 L K.C. 12/5 W S.F. 12/12 L at Oak Fouts (5-8), Longley (1-0) 1975 (2-12) 9/21 L Pit 9/28 L at Hou 10/5 L Oak	Fouts Longley Fouts  Carter Fouts Fouts
12/11 W K.C. 12/18 L at LA Rai Fouts (5-5), Luther (1-5)  1982 (6-3) 9/12 W at Den 9/19 L at K.C. 11/22 L at LA Rai 11/28 W Den 12/5 W at Cle	Fouts Fouts Fouts Fouts Fouts Fouts Fouts Fouts Fouts	9/9 W Oak 9/16 W Buf 9/23 L at N.E. 9/30 W S.F. 10/7 L at Den 10/14 W Sea 10/21 W at LA Ram 10/25 L at Oak 11/4 W at K.C. 11/11 W at Cin	Fouts	11/28 L K.C. 12/5 W S.F. 12/12 L at Oak Fouts (5-8), Longley (1-0) 1975 (2-12) 9/21 L Pit 9/28 L at Hou 10/5 L Oak 10/12 L LA Ram	Fouts Longley Fouts  Carter Fouts Fouts Fouts
12/11 W K.C. 12/18 L at LA Rai Fouts (5-5), Luther (1-5)  1982 (6-3) 9/12 W at Den 9/19 L at K.C. 11/22 L at LA Rai 11/28 W Den 12/5 W at Cle 12/11 W at S.F.	Fouts Luther Fouts Fouts Fouts Fouts Fouts Fouts	9/9 W Oak 9/16 W Buf 9/23 L at N.E. 9/30 W S.F. 10/7 L at Den 10/14 W Sea 10/21 W at LA Ram 10/25 L at Oak 11/4 W at K.C. 11/11 W at Cin 11/18 W Pit	Fouts	11/28 L K.C. 12/5 W S.F. 12/12 L at Oak Fouts (5-8), Longley (1-0) 1975 (2-12) 9/21 L Pit 9/28 L at Hou 10/5 L Oak 10/12 L LA Ram 10/19 L K.C.	Fouts Longley Fouts  Carter Fouts Fouts Fouts Fouts Fouts
12/11 W K.C. 12/18 L at LA Rai Fouts (5-5), Luther (1-5)  1982 (6-3) 9/12 W at Den 9/19 L at K.C. 11/22 L at LA Rai 11/28 W Den 12/5 W at Cle 12/11 W at S.F. 12/20 W Cin	Fouts	9/9 W Oak 9/16 W Buf 9/23 L at N.E. 9/30 W S.F. 10/7 L at Den 10/14 W Sea 10/21 W at LA Ram 10/25 L at Oak 11/4 W at K.C. 11/11 W at Cin 11/18 W Pit 11/25 W K.C.	Fouts	11/28 L K.C. 12/5 W S.F. 12/12 L at Oak Fouts (5-8), Longley (1-0) 1975 (2-12) 9/21 L Pit 9/28 L at Hou 10/15 L Oak 10/12 L LA Ram 10/19 L K.C. 10/26 L at Oak	Fouts Longley Fouts  Carter Fouts Fouts Fouts Fouts Fouts Fouts Freitas
12/11 W K.C. 12/18 L at LA Rai Fouts (5-5), Luther (1-5)  1982 (6-3) 9/12 W at Den 9/19 L at K.C. 11/22 L at LA Rai 11/28 W Den 12/5 W at Cle 12/11 W at S.F.	Fouts Luther Fouts Fouts Fouts Fouts Fouts Fouts	9/9 W Oak 9/16 W Buf 9/23 L at N.E. 9/30 W S.F. 10/7 L at Den 10/14 W Sea 10/21 W at LA Ram 10/25 L at Oak 11/4 W at K.C. 11/11 W at Cin 11/18 W Pit	Fouts	11/28 L K.C. 12/5 W S.F. 12/12 L at Oak Fouts (5-8), Longley (1-0) 1975 (2-12) 9/21 L Pit 9/28 L at Hou 10/5 L Oak 10/12 L LA Ram 10/19 L K.C.	Fouts Longley Fouts  Carter Fouts Fouts Fouts Fouts Fouts
12/11 W K.C. 12/18 L at LA Rai Fouts (5-5), Luther (1-5)  1982 (6-3) 9/12 W at Den 9/19 L at K.C. 11/22 L at LA Rai 11/28 W Den 12/5 W at Cle 12/11 W at S.F. 12/20 W Cin	Fouts	9/9 W Oak 9/16 W Buf 9/23 L at N.E. 9/30 W S.F. 10/7 L at Den 10/14 W Sea 10/21 W at LA Ram 10/25 L at Oak 11/4 W at K.C. 11/11 W at Cin 11/18 W Pit 11/25 W K.C.	Fouts	11/28 L K.C. 12/5 W S.F. 12/12 L at Oak Fouts (5-8), Longley (1-0) 1975 (2-12) 9/21 L Pit 9/28 L at Hou 10/15 L Oak 10/12 L LA Ram 10/19 L K.C. 10/26 L at Oak	Fouts Longley Fouts  Carter Fouts Fouts Fouts Fouts Fouts Fouts Freitas
12/11 W K.C. 12/18 L at LA Rai Fouts (5-5), Luther (1-5)  1982 (6-3) 9/12 W at Den 9/19 L at K.C. 11/22 L at LA Rai 11/28 W Den 12/5 W at Cle 12/11 W at S.F. 12/20 W Cin 12/26 W Bal	Fouts Luther Fouts Fouts Fouts Fouts Fouts Fouts Fouts	9/9 W Oak 9/16 W Buf 9/23 L at N.E. 9/30 W S.F. 10/7 L at Den 10/14 W Sea 10/21 W at LA Ram 10/25 L at Oak 11/4 W at K.C. 11/11 W at Cin 11/18 W Pit 11/25 W K.C. 12/2 L Atl	Fouts	11/28 L K.C. 12/5 W S.F. 12/12 L at Oak Fouts (5-8), Longley (1-0) 1975 (2-12) 9/21 L Pit 9/28 L at Hou 10/5 L Oak 10/12 L LA Ram 10/19 L K.C. 10/26 L at Oak 11/1 L at NYG	Fouts Longley Fouts  Carter Fouts Fouts Fouts Fouts Fouts Fouts Fouts Fouts Fouts
12/11 W K.C. 12/18 L at LA Rai Fouts (5-5), Luther (1-5)  1982 (6-3) 9/12 W at Den 9/19 L at K.C. 11/22 L at LA Rai 11/28 W Den 12/5 W at Cle 12/11 W at S.F. 12/20 W Cin 12/26 W Bal 1/2/83 L LA Rai	Fouts Luther Fouts Fouts Fouts Fouts Fouts Fouts Fouts	9/9 W Oak 9/16 W Buf 9/23 L at N.E. 9/30 W S.F. 10/7 L at Den 10/14 W Sea 10/21 W at LA Ram 10/25 L at Oak 11/4 W at K.C. 11/11 W at Cin 11/18 W Pit 11/25 W K.C. 12/9 L At! 12/9 W at N.O.	Fouts	11/28 L K.C. 12/5 W S.F. 12/12 L at Oak Fouts (5-8), Longley (1-0)  1975 (2-12) 9/21 L Pit 9/28 L at Hou 10/5 L Oak 10/12 L LA Ram 10/19 L K.C. 10/26 L at Oak 11/1 L at NYG 11/9 L N.E.	Fouts Longley Fouts  Carter Fouts Fouts Fouts Fouts Fouts Fouts Freitas Fouts Fouts Fouts
12/11 W K.C. 12/18 L at LA Rai Fouts (5-5), Luther (1-5)  1982 (6-3) 9/12 W at Den 9/19 L at K.C. 11/22 L at LA Rai 11/28 W Den 12/5 W at Cle 12/11 W at S.F. 12/20 W Cin 12/26 W Bal 1/2/83 L LA Rai AFC Wild Card Playoffs 1/9 W at Pit	Fouts Luther  Fouts Fouts Fouts Fouts Fouts Fouts Fouts Fouts	9/9 W Oak 9/16 W Buf 9/23 L at N.E. 9/30 W S.F. 10/7 L at Den 10/14 W Sea 10/21 W at LA Ram 10/25 L at Oak 11/4 W at K.C. 11/11 W at Cin 11/18 W Pit 11/25 W K.C. 12/2 L Atl 12/9 W at N.O. 12/17 W Den  AFC Divisional Playoffs	Fouts	11/28 L K.C. 12/5 W S.F. 12/12 L at Oak Fouts (5-8), Longley (1-0)  1975 (2-12) 9/21 L Pit 9/28 L at Hou 10/5 L Oak 10/12 L LA Ram 10/19 L K.C. 10/26 L at Oak 11/1 L at NYG 11/9 L N.E. 11/16 L Den 11/23 L at Min	Fouts Longley Fouts  Carter Fouts
12/11 W K.C. 12/18 L at LA Rai Fouts (5-5), Luther (1-5)  1982 (6-3) 9/12 W at Den 9/19 L at K.C. 11/22 L at LA Rai 11/28 W Den 12/5 W at Cle 12/11 W at S.F. 12/20 W Cin 12/26 W Bal 1/2/83 L LA Rai AFC Wild Card Playoffs 1/9 W at Pit AFC Divisional Playoffs	Fouts Luther  Fouts Fouts Fouts Fouts Fouts Fouts Fouts Fouts Fouts	9/9 W Oak 9/16 W Buf 9/23 L at N.E. 9/30 W S.F. 10/7 L at Den 10/14 W Sea 10/21 W at LA Ram 10/25 L at Oak 11/4 W at K.C. 11/11 W at Cin 11/18 W Pit 11/25 W K.C. 12/2 L Atl 12/9 W at N.O. 12/17 W Den  AFC Divisional Playoffs 12/29 L Hou	Fouts	11/28 L K.C. 12/5 W S.F. 12/12 L at Oak Fouts (5-8), Longley (1-0)  1975 (2-12) 9/21 L Pit 9/28 L at Hou 10/5 L Oak 10/12 L LA Ram 10/19 L K.C. 10/26 L at Oak 11/1 L at NYG 11/9 L N.E. 11/16 L Den 11/23 L at Min 11/30 L at Den	Fouts Longley Fouts  Carter Fouts
12/11 W K.C. 12/18 L at LA Rai Fouts (5-5), Luther (1-5)  1982 (6-3) 9/12 W at Den 9/19 L at K.C. 11/22 L at LA Rai 11/28 W Den 12/5 W at Cle 12/11 W at S.F. 12/20 W Cin 12/26 W Bal 1/2/83 L LA Rai AFC Wild Card Playoffs 1/9 W at Pit AFC Divisional Playoffs 1/16 L at Mia	Fouts Luther  Fouts Fouts Fouts Fouts Fouts Fouts Fouts Fouts	9/9 W Oak 9/16 W Buf 9/23 L at N.E. 9/30 W S.F. 10/7 L at Den 10/14 W Sea 10/21 W at LA Ram 10/25 L at Oak 11/4 W at K.C. 11/11 W at Cin 11/18 W Pit 11/25 W K.C. 12/2 L Atl 12/9 W at N.O. 12/17 W Den  AFC Divisional Playoffs	Fouts	11/28 L K.C. 12/5 W S.F. 12/12 L at Oak Fouts (5-8), Longley (1-0)  1975 (2-12) 9/21 L Pit 9/28 L at Hou 10/5 L Oak 10/12 L LA Ram 10/19 L K.C. 10/26 L at Oak 11/1 L at NYG 11/9 L N.E. 11/16 L Den 11/23 L at Min 11/30 L at Den 12/7 W at K.C.	Fouts Longley Fouts  Carter Fouts Fouts Fouts Fouts Freitas Fouts
12/11 W K.C. 12/18 L at LA Rai Fouts (5-5), Luther (1-5)  1982 (6-3) 9/12 W at Den 9/19 L at K.C. 11/22 L at LA Rai 11/28 W Den 12/5 W at Cle 12/11 W at S.F. 12/20 W Cin 12/26 W Bal 1/2/83 L LA Rai AFC Wild Card Playoffs 1/9 W at Pit AFC Divisional Playoffs	Fouts Luther  Fouts Fouts Fouts Fouts Fouts Fouts Fouts Fouts Fouts	9/9 W Oak 9/16 W Buf 9/23 L at N.E. 9/30 W S.F. 10/7 L at Den 10/14 W Sea 10/21 W at LA Ram 10/25 L at Oak 11/4 W at K.C. 11/11 W at Cin 11/18 W Pit 11/25 W K.C. 12/2 L Atl 12/9 W at N.O. 12/17 W Den  AFC Divisional Playoffs 12/29 L Hou Fouts (12-4, 0-1)	Fouts	11/28 L K.C. 12/5 W S.F. 12/12 L at Oak Fouts (5-8), Longley (1-0)  1975 (2-12) 9/21 L Pit 9/28 L at Hou 10/5 L Oak 10/12 L LA Ram 10/19 L K.C. 10/26 L at Oak 11/1 L at NYG 11/9 L N.E. 11/16 L Den 11/23 L at Min 11/30 L at Den 12/7 W at K.C. 12/15 W NYJ	Fouts Longley Fouts  Carter Fouts
12/11 W K.C. 12/18 L at LA Rai Fouts (5-5), Luther (1-5)  1982 (6-3) 9/12 W at Den 9/19 L at K.C. 11/22 L at LA Rai 11/28 W Den 12/5 W at Cle 12/11 W at S.F. 12/20 W Cin 12/26 W Bal 1/2/83 L LA Rai AFC Wild Card Playoffs 1/9 W at Pit AFC Divisional Playoffs 1/16 L at Mia Fouts (6-3, 1-1)	Fouts Luther  Fouts Fouts Fouts Fouts Fouts Fouts Fouts Fouts Fouts	9/9 W Oak 9/16 W Buf 9/23 L at N.E. 9/30 W S.F. 10/7 L at Den 10/14 W Sea 10/21 W at LA Ram 10/25 L at Oak 11/4 W at K.C. 11/11 W at Cin 11/18 W Pit 11/25 W K.C. 12/2 L Atl 12/9 W at N.O. 12/17 W Den  AFC Divisional Playoffs 12/29 L Hou Fouts (12-4, 0-1)  1978 (9-7)	Fouts	11/28 L K.C. 12/5 W S.F. 12/12 L at Oak Fouts (5-8), Longley (1-0)  1975 (2-12) 9/21 L Pit 9/28 L at Hou 10/5 L Oak 10/12 L LA Ram 10/19 L K.C. 10/26 L at Oak 11/1 L at NYG 11/9 L N.E. 11/16 L Den 11/23 L at Min 11/30 L at Den 12/7 W at K.C. 12/15 W NYJ 12/21 L at Cin	Fouts Longley Fouts  Carter Fouts Fouts Fouts Fouts Freitas Fouts
12/11 W K.C. 12/18 L at LA Rai Fouts (5-5), Luther (1-5)  1982 (6-3) 9/12 W at Den 9/19 L at K.C. 11/22 L at LA Rai 11/28 W Den 12/5 W at Cle 12/11 W at S.F. 12/20 W Cin 12/26 W Bal 1/2/83 L LA Rai AFC Wild Card Playoffs 1/9 W at Pit AFC Divisional Playoffs 1/16 L at Mia Fouts (6-3, 1-1)  1981 (10-6)	Fouts Luther  Fouts	9/9 W Oak 9/16 W Buf 9/23 L at N.E. 9/30 W S.F. 10/7 L at Den 10/14 W Sea 10/21 W at LA Ram 10/25 L at Oak 11/4 W at K.C. 11/11 W at Cin 11/18 W Pit 11/25 W K.C. 12/2 L Atl 12/9 L Atl 12/9 L Atl 12/17 W Den AFC Divisional Playoffs 12/29 L Hou Fouts (12-4, 0-1) 1978 (9-7) 9/3 W at Sea	Fouts	11/28 L K.C. 12/5 W S.F. 12/12 L at Oak Fouts (5-8), Longley (1-0)  1975 (2-12) 9/21 L Pit 9/28 L at Hou 10/5 L Oak 10/12 L LA Ram 10/19 L K.C. 10/26 L at Oak 11/1 L at NYG 11/9 L N.E. 11/16 L Den 11/23 L at Min 11/30 L at Den 12/7 W at K.C. 12/15 W NYJ 12/21 L at Cin Fouts (2-7), Freitas (0-4),	Fouts Longley Fouts  Carter Fouts
12/11 W K.C. 12/18 L at LA Rai Fouts (5-5), Luther (1-5)  1982 (6-3) 9/12 W at Den 9/19 L at K.C. 11/22 L at LA Rai 11/28 W Den 12/5 W at Cle 12/11 W at S.F. 12/20 W Cin 12/26 W Bal 1/2/83 L LA Rai AFC Wild Card Playoffs 1/9 W at Pit AFC Divisional Playoffs 1/16 L at Mia Fouts (6-3, 1-1)  1981 (10-6) 9/7 W at Cle	Fouts	9/9 W Oak 9/16 W Buf 9/23 L at N.E. 9/30 W S.F. 10/7 L at Den 10/14 W Sea 10/21 W at LA Ram 10/25 L at Oak 11/4 W at K.C. 11/11 W at Cin 11/18 W Pit 11/25 W K.C. 12/2 L Atl 12/9 W at N.O. 12/17 W Den AFC Divisional Playoffs 12/29 L Hou Fouts (12-4, 0-1)  1978 (9-7) 9/3 W at Sea 9/10 L Oak	Fouts	11/28 L K.C. 12/5 W S.F. 12/12 L at Oak Fouts (5-8), Longley (1-0)  1975 (2-12) 9/21 L Pit 9/28 L at Hou 10/5 L Oak 10/12 L LA Ram 10/19 L K.C. 10/26 L at Oak 11/1 L at NYG 11/9 L N.E. 11/16 L Den 11/23 L at Min 11/30 L at Den 12/7 W at K.C. 12/15 W NYJ 12/21 L at Cin	Fouts Longley Fouts  Carter Fouts
12/11 W K.C. 12/18 L at LA Rai Fouts (5-5), Luther (1-5)  1982 (6-3) 9/12 W at Den 9/19 L at K.C. 11/22 L at LA Rai 11/28 W Den 12/5 W at Cle 12/11 W at S.F. 12/20 W Cin 12/26 W Bal 1/2/83 L LA Rai AFC Wild Card Playoffs 1/9 W at Pit AFC Divisional Playoffs 1/16 L at Mia Fouts (6-3, 1-1)  1981 (10-6) 9/7 W at Cle 9/13 W Det	Fouts Luther  Fouts	9/9 W Oak 9/16 W Buf 9/23 L at N.E. 9/30 W S.F. 10/7 L at Den 10/14 W Sea 10/21 W at LA Ram 10/25 L at Oak 11/4 W at K.C. 11/11 W at Cin 11/18 W Pit 11/25 W K.C. 12/2 L Atl 12/9 W at N.O. 12/17 W Den AFC Divisional Playoffs 12/29 L Hou Fouts (12-4, 0-1) 1978 (9-7) 9/3 W at Sea 9/10 L Oak 9/17 L at Den	Fouts	11/28 L K.C. 12/5 W S.F. 12/12 L at Oak Fouts (5-8), Longley (1-0)  1975 (2-12) 9/21 L Pit 9/28 L at Hou 10/5 L Oak 10/12 L LA Ram 10/19 L K.C. 10/26 L at Oak 11/1 L at NYG 11/9 L N.E. 11/16 L Den 11/23 L at Min 11/30 L at Den 11/27 W at K.C. 12/15 W NYJ 12/21 L at Cin Fouts (2-7), Freitas (0-4), Carter (0-1)	Fouts Longley Fouts  Carter Fouts
12/11 W K.C. 12/18 L at LA Rai Fouts (5-5), Luther (1-5)  1982 (6-3) 9/12 W at Den 9/19 L at K.C. 11/22 L at LA Rai 11/28 W Den 12/5 W at Cle 12/11 W at S.F. 12/20 W Cin 12/26 W Bal 1/2/83 L LA Rai AFC Wild Card Playoffs 1/9 W at Pit AFC Divisional Playoffs 1/16 L at Mia Fouts (6-3, 1-1)  1981 (10-6) 9/13 W Det 9/20 W at K.C.	Fouts Luther  Fouts	9/9 W Oak 9/16 W Buf 9/23 L at N.E. 9/30 W S.F. 10/7 L at Den 10/14 W Sea 10/21 W at LA Ram 10/25 L at Oak 11/4 W at K.C. 11/11 W at Cin 11/18 W Pit 11/25 W K.C. 12/2 L Atl 12/9 W at N.O. 12/17 W Den AFC Divisional Playoffs 12/29 L Hou Fouts (12-4, 0-1)  1978 (9-7) 9/3 W at Sea 9/10 L Oak 9/17 L at Den 9/24 L G.B.	Fouts	11/28 L K.C. 12/5 W S.F. 12/12 L at Oak Fouts (5-8), Longley (1-0)  1975 (2-12) 9/21 L Pit 9/28 L at Hou 10/5 L Oak 10/12 L LA Ram 10/19 L K.C. 10/26 L at Oak 11/1 L at NYG 11/9 L N.E. 11/16 L Den 11/23 L at Min 11/30 L at Den 11/27 W at K.C. 12/15 W NYJ 12/21 L at Cin Fouts (2-7), Freitas (0-4), Carter (0-1)	Fouts Longley Fouts  Carter Fouts Freitas Freitas Fouts Fouts Freitas Freitas Fouts Fouts Freitas
12/11 W K.C. 12/18 L at LA Rai Fouts (5-5), Luther (1-5)  1982 (6-3) 9/12 W at Den 9/19 L at K.C. 11/22 L at LA Rai 11/28 W Den 12/5 W at Cle 12/11 W at S.F. 12/20 W Cin 12/26 W Bal 1/2/83 L LA Rai AFC Wild Card Playoffs 1/9 W at Pit AFC Divisional Playoffs 1/16 L at Mia Fouts (6-3, 1-1)  1981 (10-6) 9/7 W at Cle 9/13 W Det 9/20 W at K.C. 9/27 L at Den	Fouts Luther  Fouts	9/9 W Oak 9/16 W Buf 9/23 L at N.E. 9/30 W S.F. 10/7 L at Den 10/14 W Sea 10/21 W at LA Ram 10/25 L at Oak 11/14 W at K.C 11/11 W at Cin 11/18 W Pit 11/25 W K.C. 12/2 L Atl 12/9 W at N.O. 12/17 W Den AFC Divisional Playoffs 12/29 L Hou Fouts (12-4, 0-1)  1978 (9-7) 9/3 W at Sea 9/10 L Oak 9/17 L at Den 9/24 L G.B. 10/1 L at N.E.	Fouts	11/28 L K.C. 12/5 W S.F. 12/12 L at Oak Fouts (5-8), Longley (1-0)  1975 (2-12) 9/21 L Pit 9/28 L at Hou 10/5 L Oak 10/12 L LA Ram 10/19 L K.C. 10/26 L at Oak 11/1 L at NYG 11/9 L N.E. 11/16 L Den 11/23 L at Min 11/30 L at Den 11/7 W at K.C. 12/15 W NYJ 12/21 L at Cin Fouts (2-7), Freitas (0-4), Carter (0-1)  1974 (5-9) 9/15 L at Hou	Fouts Longley Fouts  Carter Fouts Freitas Freitas Freitas Freitas Freitas Freitas Fouts Fouts Fouts Fouts Fouts Fouts Fouts Fouts Fouts Freitas
12/11 W K.C. 12/18 L at LA Rai Fouts (5-5), Luther (1-5)  1982 (6-3) 9/12 W at Den 9/19 L at K.C. 11/22 L at LA Rai 11/28 W Den 12/5 W at Cle 12/11 W at S.F. 12/20 W Cin 12/26 W Bal 1/2/83 L LA Rai AFC Wild Card Playoffs 1/9 W at Pit AFC Divisional Playoffs 1/16 L at Mia Fouts (6-3, 1-1)  1981 (10-6) 9/7 W at Cle 9/13 W Det 9/20 W at K.C. 9/27 L at Den 10/4 W Sea	Fouts	9/9 W Oak 9/16 W Buf 9/23 L at N.E. 9/30 W S.F. 10/7 L at Den 10/14 W Sea 10/21 W at LA Ram 10/25 L at Oak 11/4 W at K.C. 11/11 W at Cin 11/18 W Pit 11/25 W K.C. 12/2 L Atl 12/9 W at N.O. 12/17 W Den AFC Divisional Playoffs 12/29 L Hou Fouts (12-4, 0-1)  1978 (9-7) 9/3 W at Sea 9/10 L Oak 9/17 L at Den 9/24 L G.B. 10/1 L at N.E. 10/8 W Den	Fouts	11/28 L K.C. 12/5 W S.F. 12/12 L at Oak Fouts (5-8), Longley (1-0)  1975 (2-12) 9/21 L Pit 9/28 L at Hou 10/5 L Oak 10/12 L LA Ram 10/19 L K.C. 10/26 L at Oak 11/1 L at NYG 11/9 L N.E. 11/16 L Den 11/23 L at Min 11/30 L at Den 11/23 L at Cin Fouts (2-7), Freitas (0-4), Carter (0-1)  1974 (5-9) 9/15 L at Hou 9/22 W at Cin	Fouts Longley Fouts  Carter Fouts Freitas Freitas Freitas Fouts
12/11 W K.C. 12/18 L at LA Rai Fouts (5-5), Luther (1-5)  1982 (6-3) 9/12 W at Den 9/19 L at K.C. 11/22 L at LA Rai 11/28 W Den 12/5 W at Cle 12/11 W at S.F. 12/20 W Cin 12/26 W Bal 1/2/83 L LA Rai AFC Wild Card Playoffs 1/9 W at Pit AFC Divisional Playoffs 1/16 L at Mia Fouts (6-3, 1-1)  1981 (10-6) 9/7 W at Cle 9/13 W Det 9/20 W at K.C. 9/27 L at Den 10/4 W Sea 10/11 L Min	Fouts	9/9 W Oak 9/16 W Buf 9/23 L at N.E. 9/30 W S.F. 10/7 L at Den 10/14 W Sea 10/21 W at LA Ram 10/25 L at Oak 11/4 W at K.C. 11/11 W at Cin 11/18 W Pit 11/25 W K.C. 12/17 W Den AFC Divisional Playoffs 12/29 L Hou Fouts (12-4, 0-1) 1978 (9-7) 9/3 W at Sea 9/10 L Oak 9/17 L at Den 9/24 L G.B. 10/18 W Den 10/15 L Mia	Fouts	11/28 L K.C. 12/5 W S.F. 12/12 L at Oak Fouts (5-8), Longley (1-0)  1975 (2-12) 9/21 L Pit 9/28 L at Hou 10/5 L Oak 10/12 L LA Ram 10/19 L K.C. 10/26 L at Oak 11/1 L at NYG 11/9 L N.E. 11/16 L Den 11/23 L at Min 11/30 L at Den 11/23 L at K.C. 12/15 W NYJ 12/21 L at Cin Fouts (2-7), Freitas (0-4), Carter (0-1)  1974 (5-9) 9/15 L at Hou 9/22 W at Cin 9/29 L Mia	Fouts Longley Fouts  Carter Fouts Freitas Freitas Freitas Fouts
12/11 W K.C. 12/18 L at LA Rai Fouts (5-5), Luther (1-5)  1982 (6-3) 9/12 W at Den 9/19 L at K.C. 11/22 L at LA Rai 11/28 W Den 12/5 W at Cle 12/11 W at S.F. 12/20 W Cin 12/26 W Bal 1/2/83 L LA Rai AFC Wild Card Playoffs 1/9 W at Pit AFC Divisional Playoffs 1/16 L at Mia Fouts (6-3, 1-1)  1981 (10-6) 9/7 W at Cle 9/13 W Det 9/20 W at K.C. 9/27 L at Den 10/14 W Sea 10/11 L Min 10/18 W at Bal	Fouts Luther  Fouts	9/9 W Oak 9/16 W Buf 9/23 L at N.E. 9/30 W S.F. 10/7 L at Den 10/14 W Sea 10/21 W at LA Ram 10/25 L at Oak 11/4 W at K.C. 11/11 W at Cin 11/18 W Pit 11/25 W K.C. 12/2 L Atl 12/9 W at N.O. 12/17 W Den AFC Divisional Playoffs 12/29 L Hou Fouts (12-4, 0-1) 1978 (9-7) 9/3 W at Sea 9/10 L Oak 9/17 L at Den 9/24 L G.B. 10/1 L at N.E. 10/8 W Den 10/15 L Mia 10/22 L Mia at Den	Fouts	11/28 L K.C. 12/5 W S.F. 12/12 L at Oak Fouts (5-8), Longley (1-0)  1975 (2-12) 9/21 L Pit 9/28 L at Hou 10/5 L Oak 10/12 L LA Ram 10/19 L K.C. 10/26 L at Oak 11/1 L at NYG 11/9 L N.E. 11/16 L Den 11/23 L at Min 11/30 L at Den 11/23 L at K.C. 12/15 W NYJ 12/21 L at Cin Fouts (2-7), Freitas (0-4), Carter (0-1)  1974 (5-9) 9/15 L at Hou 9/22 W at Cin 9/22 W at Cin 9/29 L Mia 10/6 L Phi	Fouts Longley Fouts  Carter Fouts Freitas Freitas Fouts
12/11 W K.C. 12/18 L at LA Rai Fouts (5-5), Luther (1-5)  1982 (6-3) 9/12 W at Den 9/19 L at K.C. 11/22 L at LA Rai 11/28 W Den 12/5 W at Cle 12/11 W at S.F. 12/20 W Cin 12/26 W Bal 1/2/83 L LA Rai AFC Wild Card Playoffs 1/9 W at Pit AFC Divisional Playoffs 1/19 W at Mia Fouts (6-3, 1-1)  1981 (10-6) 9/7 W at Cle 9/13 W Det 9/20 W at K.C. 9/27 L at Den 10/14 W Sea 10/11 L Min 10/18 W at Bal 10/15 L at Chi	Fouts Luther  Fouts	9/9 W Oak 9/16 W Buf 9/23 L at N.E. 9/30 W S.F. 10/7 L at Den 10/14 W Sea 10/21 W at LA Ram 10/25 L at Oak 11/4 W at K.C. 11/11 W at Cin 11/18 W Pit 11/25 W K.C. 12/2 L Atl 12/9 W at N.O. 12/17 W Den AFC Divisional Playoffs 12/29 L Hou Fouts (12-4, 0-1)  1978 (9-7) 9/3 W at Sea 9/10 L Oak 9/17 L at Den 9/24 L G.B. 10/1 L at N.E. 10/8 W Den 10/15 L Mia 10/22 L at Det 10/29 W at Oak	Fouts	11/28 L K.C. 12/5 W S.F. 12/12 L at Oak Fouts (5-8), Longley (1-0)  1975 (2-12) 9/21 L Pit 9/28 L at Hou 10/5 L Oak 10/12 L LA Ram 10/19 L K.C. 10/26 L at Oak 11/1 L at NYG 11/1 L at NYG 11/16 L Den 11/23 L at Min 11/30 L at Den 11/23 L at Min 11/30 L at Den 12/7 W at K.C. 12/15 W NYJ 12/21 L at Cin Fouts (2-7), Freitas (0-4), Carter (0-1)  1974 (5-9) 9/15 L at Hou 9/22 W at Cin 9/29 L Mia 10/6 L Phi 10/13 L Oak	Fouts Longley Fouts  Carter Fouts Fouts Fouts Fouts Fouts Fouts Fouts Fouts Freitas Freitas Freitas Fouts
12/11 W K.C. 12/18 L at LA Rai Fouts (5-5), Luther (1-5)  1982 (6-3) 9/12 W at Den 9/19 L at K.C. 11/22 L at LA Rai 11/28 W Den 12/5 W at Cle 12/11 W at S.F. 12/20 W Cin 12/26 W Bal 1/2/83 L LA Rai AFC Wild Card Playoffs 1/9 W at Pit AFC Divisional Playoffs 1/16 L at Mia Fouts (6-3, 1-1)  1981 (10-6) 9/7 W at Cle 9/13 W Det 9/20 W at K.C. 9/27 L at Den 10/14 W Sea 10/11 L Min 10/18 W at Bal	Fouts Luther  Fouts	9/9 W Oak 9/16 W Buf 9/23 L at N.E. 9/30 W S.F. 10/7 L at Den 10/14 W Sea 10/21 W at LA Ram 10/25 L at Oak 11/4 W at K.C. 11/11 W at Cin 11/18 W Pit 11/25 W K.C. 12/2 L Atl 12/9 W at N.O. 12/17 W Den AFC Divisional Playoffs 12/29 L Hou Fouts (12-4, 0-1) 1978 (9-7) 9/3 W at Sea 9/10 L Oak 9/17 L at Den 9/24 L G.B. 10/1 L at N.E. 10/8 W Den 10/15 L Mia 10/22 L Mia at Den	Fouts	11/28 L K.C. 12/5 W S.F. 12/12 L at Oak Fouts (5-8), Longley (1-0)  1975 (2-12) 9/21 L Pit 9/28 L at Hou 10/5 L Oak 10/12 L LA Ram 10/19 L K.C. 10/26 L at Oak 11/1 L at NYG 11/9 L N.E. 11/16 L Den 11/23 L at Min 11/30 L at Den 11/23 L at K.C. 12/15 W NYJ 12/21 L at Cin Fouts (2-7), Freitas (0-4), Carter (0-1)  1974 (5-9) 9/15 L at Hou 9/22 W at Cin 9/22 W at Cin 9/29 L Mia 10/6 L Phi	Fouts Longley Fouts  Carter Fouts Freitas Freitas Fouts
12/11 W K.C. 12/18 L at LA Rai Fouts (5-5), Luther (1-5)  1982 (6-3) 9/12 W at Den 9/19 L at K.C. 11/22 L at LA Rai 11/28 W Den 12/5 W at Cle 12/11 W at S.F. 12/20 W Cin 12/26 W Bal 1/2/83 L LA Rai AFC Wild Card Playoffs 1/9 W at Pit AFC Divisional Playoffs 1/19 W at Mia Fouts (6-3, 1-1)  1981 (10-6) 9/7 W at Cle 9/13 W Det 9/20 W at K.C. 9/27 L at Den 10/14 W Sea 10/11 L Min 10/18 W at Bal 10/15 L at Chi	Fouts Luther  Fouts	9/9 W Oak 9/16 W Buf 9/23 L at N.E. 9/30 W S.F. 10/7 L at Den 10/14 W Sea 10/21 W at LA Ram 10/25 L at Oak 11/4 W at K.C. 11/11 W at Cin 11/18 W Pit 11/25 W K.C. 12/2 L Atl 12/9 W at N.O. 12/17 W Den AFC Divisional Playoffs 12/29 L Hou Fouts (12-4, 0-1)  1978 (9-7) 9/3 W at Sea 9/10 L Oak 9/17 L at Den 9/24 L G.B. 10/1 L at N.E. 10/8 W Den 10/15 L Mia 10/22 L at Det 10/29 W at Oak	Fouts	11/28 L K.C. 12/5 W S.F. 12/12 L at Oak Fouts (5-8), Longley (1-0)  1975 (2-12) 9/21 L Pit 9/28 L at Hou 10/5 L Oak 10/12 L LA Ram 10/19 L K.C. 10/26 L at Oak 11/1 L at NYG 11/1 L at NYG 11/16 L Den 11/23 L at Min 11/30 L at Den 11/23 L at Min 11/30 L at Den 12/7 W at K.C. 12/15 W NYJ 12/21 L at Cin Fouts (2-7), Freitas (0-4), Carter (0-1)  1974 (5-9) 9/15 L at Hou 9/22 W at Cin 9/29 L Mia 10/6 L Phi 10/13 L Oak	Fouts Longley Fouts  Carter Fouts Fouts Fouts Fouts Fouts Fouts Fouts Fouts Freitas Freitas Freitas Fouts
12/11 W K.C. 12/18 L at LA Rai Fouts (5-5), Luther (1-5)  1982 (6-3) 9/12 W at Den 9/19 L at K.C. 11/22 L at LA Rai 11/28 W Den 12/5 W at Cle 12/11 W at S.F. 12/20 W Cin 12/26 W Bal 1/2/83 L LA Rai AFC Wild Card Playoffs 1/9 W at Pit AFC Divisional Playoffs 1/16 L at Mia Fouts (6-3, 1-1)  1981 (10-6) 9/7 W at Cle 9/13 W Det 9/20 W at K.C. 9/27 L at Den 10/4 W Sea 10/11 L Min 10/18 W at Bal 10/15 L at Chi 11/1 W K.C. 11/8 L Cin	Fouts	9/9 W Oak 9/16 W Buf 9/23 L at N.E. 9/30 W S.F. 10/7 L at Den 10/14 W Sea 10/21 W at LA Ram 10/25 L at Oak 11/4 W at K.C. 11/11 W at Cin 11/18 W Pit 11/25 W K.C. 12/2 L AtI 12/9 W at N.O. 12/17 W Den AFC Divisional Playoffs 12/29 L Hou Fouts (12-4, 0-1)  1978 (9-7) 9/3 W at Sea 9/10 L Oak 9/17 L at Den 9/24 L G.B. 10/1 L at N.E. 10/8 W Den 10/15 L Mia 10/22 L at Det 10/29 W at Oak 11/5 W Cin 11/12 W K.C.	Fouts	11/28 L K.C. 12/5 W S.F. 12/12 L at Oak Fouts (5-8), Longley (1-0)  1975 (2-12) 9/21 L Pit 9/28 L at Hou 10/5 L Oak 10/12 L LA Ram 10/19 L K.C. 10/26 L at Oak 11/1 L at NYG 11/9 L N.E. 11/16 L Den 11/23 L at Min 11/30 L at Den 11/23 L at K.C. 12/15 W NYJ 12/21 L at Cin Fouts (2-7), Freitas (0-4), Carter (0-1)  1974 (5-9) 9/15 L at Hou 9/22 W at Cin 9/29 L Mia 10/6 L Phi 10/13 L Oak 10/6 L Phi 10/13 L Oak 10/20 L at Den	Fouts Longley Fouts  Carter Fouts
12/11 W K.C. 12/18 L at LA Rai Fouts (5-5), Luther (1-5)  1982 (6-3) 9/12 W at Den 9/19 L at K.C. 11/22 L at LA Rai 11/28 W Den 12/5 W at Cle 12/11 W at S.F. 12/20 W Cin 12/26 W Bal 1/2/83 L LA Rai AFC Wild Card Playoffs 1/9 W at Pit AFC Divisional Playoffs 1/16 L at Mia Fouts (6-3, 1-1)  1981 (10-6) 9/7 W at Cle 9/13 W Det 9/20 W at K.C. 9/27 L at Den 10/14 W Sea 10/15 L at Chi 11/16 L at Chi 11/17 W K.C. 11/8 L Cin 11/16 L at Sea	Fouts Luther  Fouts	9/9 W Oak 9/16 W Buf 9/23 L at N.E. 9/30 W S.F. 10/7 L at Den 10/14 W Sea 10/21 W at LA Ram 10/25 L at Oak 11/4 W at K.C. 11/11 W at Cin 11/18 W Pit 11/25 W K.C. 12/2 L Atl 12/9 W at N.O. 12/17 W Den AFC Divisional Playoffs 12/29 L HOU Fouts (12-4, 0-1) 1978 (9-7) 9/3 W at Sea 9/10 L Oak 9/17 L at Den 9/24 L G.B. 10/1 L at N.E. 10/8 W Den 10/15 L Mia 10/22 L at Det 10/29 W at Oak 11/5 W Cin 11/12 W K.C. 11/19 W at Min	Fouts	11/28 L K.C. 12/5 W S.F. 12/12 L at Oak  Fouts (5-8), Longley (1-0)  1975 (2-12) 9/21 L Pit 9/28 L at Hou 10/5 L Oak 10/12 L LA Ram 10/19 L K.C. 10/26 L at Oak 11/1 L at NYG 11/9 L N.E. 11/16 L Den 11/23 L at Min 11/30 L at Den 11/27 W at K.C. 12/15 W NYJ 12/21 L at Cin Fouts (2-7), Freitas (0-4), Carter (0-1)  1974 (5-9) 9/15 L at Hou 9/22 W at Cin 9/29 L Mia 10/6 L Phi 10/13 L Oak 10/20 L at Den 10/27 L K.C. 11/3 W Cle	Fouts Longley Fouts  Carter Fouts
12/11 W K.C. 12/18 L at LA Rai Fouts (5-5), Luther (1-5)  1982 (6-3) 9/12 W at Den 9/19 L at K.C. 11/22 L at LA Rai 11/28 W Den 12/5 W at Cle 12/11 W at S.F. 12/20 W Cin 12/26 W Bal 1/2/83 L LA Rai AFC Wild Card Playoffs 1/9 W at Pit AFC Divisional Playoffs 1/16 L at Mia Fouts (6-3, 1-1)  1981 (10-6) 9/7 W at Cle 9/13 W Det 9/20 W at K.C. 9/27 L at Den 10/4 W Sea 10/11 L Min 10/18 W at Bal 10/15 L at Chi 11/1 W K.C. 11/8 L Cin	Fouts	9/9 W Oak 9/16 W Buf 9/23 L at N.E. 9/30 W S.F. 10/7 L at Den 10/14 W Sea 10/21 W at LA Ram 10/25 L at Oak 11/4 W at K.C. 11/11 W at Cin 11/18 W Pit 11/25 W K.C. 12/2 L AtI 12/9 W at N.O. 12/17 W Den AFC Divisional Playoffs 12/29 L Hou Fouts (12-4, 0-1)  1978 (9-7) 9/3 W at Sea 9/10 L Oak 9/17 L at Den 9/24 L G.B. 10/1 L at N.E. 10/8 W Den 10/15 L Mia 10/22 L at Det 10/29 W at Oak 11/5 W Cin 11/12 W K.C.	Fouts	11/28 L K.C. 12/5 W S.F. 12/12 L at Oak Fouts (5-8), Longley (1-0)  1975 (2-12) 9/21 L Pit 9/28 L at Hou 10/5 L Oak 10/12 L LA Ram 10/19 L K.C. 10/26 L at Oak 11/1 L at NYG 11/9 L N.E. 11/16 L Den 11/23 L at Min 11/30 L at Den 11/23 L at K.C. 12/15 W NYJ 12/21 L at Cin Fouts (2-7), Freitas (0-4), Carter (0-1)  1974 (5-9) 9/15 L at Hou 9/22 W at Cin 9/29 L Mia 10/6 L Phi 10/13 L Oak 10/6 L Phi 10/13 L Oak 10/20 L at Den	Fouts Longley Fouts  Carter Fouts



## Starting Quarterbacks by Year, continued

11/24 L at G.B. 12/1 L at NYJ 12/8 W Chi 12/15 W Den Fouts (3-8), Freitas (2-1) 1973 (2-11-1)	Fouts Freitas Freitas Freitas	11/22 L at Oak 11/29 L at K.C. 12/6 L Cin 12/13 T at Den 12/20 W K.C. Hadl (4-5-3), Domres (1-1)	Hadl Hadl Domres Hadl Hadl	11/13 L Oak 11/27 L at Den 12/4 W at Hou 12/11 W NYJ 12/18 L K.C. Hadl (7-6-1)	Hadl Hadl Hadl Hadl Hadl
9/16 L at Was 9/23 W Buf 9/30 L Cin 10/7 L at Pit 10/14 L vs. Oak 10/21 L AtI 10/28 T at Cle 11/14 L K.C. 11/11 L at Den 11/18 W N.O. 11/25 L at Oak 12/2 L at N.E. 12/9 L Den 12/16 L at K.C. Unitas (1-3), Fouts (0-5-1), Clark (1-3)	Unitas Unitas Unitas Fouts Fouts Fouts Clark Clark Clark Clark Fouts Fouts	1969 (8-6) 9/14 L K.C. 9/21 L at Cin 9/28 W NYJ 10/4 W Cin 10/11 W at Mia 10/19 W at Bos 10/26 L Oak 11/2 L at Den 11/9 L at K.C. 11/16 L at Oak 11/27 W at Hou 12/7 W Bos 12/14 W Buf Hadl (5-5), Domres (3-1)	Hadl Hadl Hadl Hadl Hadl Hadl Hadl Hadl	1965 (9-2-3) 9/11 W Den 9/19 W at Oak 9/26 T K.C. 10/3 W Hou 10/10 W at Buf 10/17 T at Bos 10/23 W at NYJ 10/31 L Bos 11/7 W at Den 11/14 L at K.C. 11/25 T Buf 12/4 W NYJ 12/12 W at Hou 12/19 W Oak AFL Championship Game	Hadl Hadl Hadl Hadl Hadl Hadl Hadl Hadl
1972 (4-9-1) 9/17 L at S.F. 9/24 W Den 10/1 T at Oak 10/8 W at Bal 10/15 L at Mia 10/22 L at Det 10/29 L K.C. 11/5 L Dal 11/13 L Cle 11/19 W at K.C. 11/26 W Hou 12/3 L Oak 12/10 L at Den 12/17 L Pit Hadl (4-9-1)	Hadl Hadl Hadl Hadl Hadl Hadl Hadl Hadl	1968 (9-5) 9/6 W Cin 9/21 W Hou 9/29 W at Cin 10/5 L at NYJ 10/13 W at Oak 10/20 W Den 10/27 L at K.C. 11/3 W Mia 11/10 W at Bos 11/17 W at Buf 11/24 L NYJ 12/1 W at Den 12/8 L K.C. 12/15 L Oak Hadl (9-5)	Hadl Hadl Hadl Hadl Hadl Hadl Hadl Hadl	Hadl (9-2-3, 0-1)  1964 (8-5-1)  9/12 W Hou  9/20 L Bos  9/26 L at Buf  10/3 T at NYJ  10/9 W at Bos  10/18 W Den  10/25 W at Hou  11/1 W Oak  11/8 W at Den  11/15 W at K.C.  11/26 L Buf  12/6 W NYJ  12/13 L K.C.  12/20 L at Oak	Rote Rote Rote Rote Hadl Hadl Hadl Hadl Hadl Hadl Hadl Hadl
1971 (6-8) 9/19 W K.C. 9/26 L Oak 10/3 L at Pit 10/10 L at K.C. 10/17 L at Den 10/23 W Buf 10/31 W NYJ 11/7 L at NYG 11/15 W St. L. 11/21 L at Oak 11/28 L at Cin 12/5 W Min 12/12 W Den 12/19 L at Hou Hadl (6-8)	Hadl Hadl Hadl Hadl Hadl Hadl Hadl Hadl	1967 (8-5-1) 9/9 W Bos 9/24 W Hou 10/1 W at Buf 10/8 T Bos 10/15 W K.C. 10/22 W at Den 10/29 L at Oak 11/12 W Mia 11/19 W at K.C. 11/23 W Den 12/3 L Oak 12/10 L at Mia 12/16 L at Hou 12/24 L NYJ Hadl (8-5-1)	Hadl Hadl Hadl Hadl Hadl Hadl Hadl Hadl	AFL Championship Game 12/27 L at Buf Rote (2-2-1, 0-1), Hadl (6-3)  1963 (11-3) 9/8 W Buf 9/14 W Bos 9/29 W K.C. 10/6 L at Den 10/13 W NYJ 10/20 W at K.C. 10/27 L Oak 11/2 W at NYJ 11/10 W at Bos 11/17 W at Buf 12/1 W Hou 12/8 L at Oak	Rote Rote Rote Rote Rote Rote Rote Rote
1970 (5-6-3) 9/20 L Bal 9/27 T Oak 10/4 L at LA Ram 10/12 L G.B. 10/18 W at Chi 10/25 T Hou 11/1 W at Cle 11/8 W Den 11/15 W at Bos	Hadl Hadl Hadl Domres Hadl Hadl Hadl	1966 (7-6-1) 9/4 W Buf 9/10 W Bos 9/25 W at Oak 10/2 W Mia 10/8 L at NYJ 10/16 T at Buf 10/23 L at Bos 10/30 W Den 11/6 L at K.C.	Hadl Hadl Hadl Hadl Hadl Hadl Hadl Hadl	12/15 W at Hou 12/22 W Den  AFL Championship Game 1/5 W Bos Rote (11-3, 1-0)  1962 (4-10) 9/7 L at Den 9/16 W NYT 9/23 L Hou	Rote Rote Rote Kemp Kemp Hadl



9/30	W	at Oak	Wood I	9/30	W	at Buf	Kemp	9/25 L	at Dal	Kemp
10/7	W	Dal	Wood	10/7	W	at Bos	Kemp	10/2 W	at Buf	Clatterbuck
- /	VV			- ,			- 1	-,		
10/13	L	at Buf	Hadl	10/15	W	at NYT	Kemp	10/8 L	Bos	Clatterbuck
10/19	L	at Bos	Hadl	10/22	W	at Oak	Kemp	10/16 W	at Den	Kemp
10/28	L	at NYT	Hadl	10/29	W	Den	Kemp	10/28 W	at Bos	Kemp
11/4	L	Den	Hadl	11/5	W	NYT	Kemp	11/4 W	at NYT	Kemp
11/11	L	Buf	Hadl	11/12	W	at Den	Kemp	11/13 W	Hou	Kemp
11/25	L	at Hou	Hadl	11/19	W	Dal	Kemp	11/20 L	Buf	Kemp
12/2	W	Oak	Hadl	12/3	L	at Hou	Kemp	11/27 W	Oak	Kemp
12/9	L	Bos	Hadl	12/9	W	Buf	Kemp	12/4 W	at Oak	Kemp
12/16	L	at Dal	Hadl	12/17	L	Bos	Kemp	12/10 W	Den	Kemp
Hadl (1	-9), ۱	Wood (2-0),		AFL Ch	ampi	ionship Game		12/18 W	NYT	Kemp
Kemp (	1-1)			12/24	L	Hou	Kemp	AFL Champ	ionship Gan	ne
				Kemp (	12-2,	, 0-1)		1/1 L	at Hou	Kemp
1961 (1	L2-2)							Kemp (9-3,	0-1),	
9/10	W	at Dal	Kemp	1960 (1	0-4)			Clatterbuck	(1-1)	
9/17	W	Oak	Kemp	9/10	W	Dal	Kemp			
9/24	W	Hou	Kemp	9/18	L	at Hou	Kemp			

#### POSTSEASON HISTORY



Photo: Mike Nowak

				Postseason Results (9-14, .39)	1)	
Date				Opponent	W-L	Score
Sun.	Jan.	1,	1961+	at Houston	L	16-24
Sun.	Dec.	24,	1961+	Houston	L	3-10
Sun.	Jan.	5,	1964+	Boston	W	51-10
Sun.	Dec.	27,	1964+	at Buffalo	L	7-20
Sun.	Dec.	26,	1965+	Buffalo	L	0-23
Sat.	Dec.	29,	1979*	Houston	L	14-17
Sat.	Jan.	3,	1981**	Buffalo	W	20-14
Sun.	Jan.	11,	1981***	Oakland	L	27-34
Sat.	Jan.	2,	1982**	at Miami	W (OT)	41-38
Sun.	Jan.	10,	1982***	at Cincinnati	L	7-27
Sun.	Jan.	9,	1983*	at Pittsburgh	W	31-28
Sun.	Jan.	16,	1983**	at Miami	L	13-34
Sat.	Jan.	2,	1993*	Kansas City	W	17-0
Sun.	Jan.	10,	1993**	at Miami	L	0-31
Sun.	Jan.	8,	1995**	Miami	W	22-21
Sun.	Jan.	15,	1995***	at Pittsburgh	W	17-13
Sun.	Jan.	29,	1995++	San Francisco	L	26-49
Sun.	Dec.	31,	1995*	Indianapolis	L	20-35
Sat.	Jan.	8,	2005*	New York Jets	L (OT)	17-20
Sun.	Jan.	14,	2007**	New England	L	21-24
Sun.	Jan.	6,	2008*	Tennessee	W	17-6
Sun.	Jan.	13,	2008**	at Indianapolis	W	28-24
Sun.	Jan.	20,	2008***	at New England	L	12-21

<sup>+</sup> AFL Championship Game \* AFC Wild Card Playoffs \*\* AFC Divisional Playoffs \*\*\*AFC Championship Game ++Super Bowl

Score by Quarters San Diego Chargers New England Patriots

PUNTS Number and Average

Chargers



#### 2007 AFC Championship Game New England Patriots 21, San Diego Chargers 12 Sunday, January 20, 2008 - Gillette Stadium (Foxborough, MA)

The Chargers magical run through the postseason came to an abrupt end following a 21-12 loss to the New England Patriots in the AFC Championship Game at Foxborough, Massachusetts...despite playing with a torn ACL in his right knee, Philip Rivers started and played the entire game...the contest was played in subfreezing weather with a kickoff temperature of 23 degrees and a wind-chill factor of nine degrees...the Chargers were doomed by their inability to score touchdowns inside the red zone, instead settling for four Nate Kaeding field goals...NFL rushing champion LaDainian Tomlinson, who was suffering from a strained MCL in his left knee, tried to go, but was unable to complete the game...the teams traded possessions early in the contest and the Chargers struck first with a 26-yard Kaeding field goal following a Tom Brady interception...the Patriots answered right back though with a touchdown run by Laurence Maroney, but another Kaeding field goal trimmed the lead to 7-6...the Chargers were also hurt by turnovers as a secondquarter interception thrown by Rivers resulted in another TD and a 14-6 lead for the Pats...the Chargers added a late second-quarter field goal by Kaeding and trailed

N.Kaeding 26 yd. Field Goal [7-32, 2:12]

14-9 at the half...the Chargers made another run at the Patriots in the third guarter, intercepting Brady on the opening drive of the third...it would lead to one of the game's most critical plays...after the turnover, the Chargers drove all the way down to New England's four-yard line, but facing a third-and-one, Michael Turner was tackled for a two-yard loss back to the six by former Bolt Junior Seau and the Chargers had to settle for another field goal...unable to take the lead, New England made the Chargers pay three series later as Wes Welker caught a six-yard pass from Brady and the Patriots extended their lead to 21-12...the Chargers drove as far as New England's 36 on their next drive but were forced to punt and it would be the last time the Chargers had the football... New England took the ball with 9:13 to play in the fourth quarter and killed the entire clock, overcoming a second-and-18 early in the drive...the Patriots won the game,

II IX lwr

21-12,	and	adva	anced	to	Super	Во
to face	the	New	York	Gia	nts.	



Chargers         1         2.55           Patriots         2         1348           Chargers         2         9:14           Patriots         2         3:51           Chargers         2         0:08           Chargers         3         8:36           Patriots         4         12:15           Attendance         68,756	iss 2 13:48 L.Maroney 1 yd. run (S.Gostkowski kirch) [10-65] pters 2 9:14 N.Kaeding 23 yd. Field Goal (9-65, 43:4) pters 2 0:08 N.Kaeding 24 yd. Field Goal (6-43, 1:38) pters 3 8:36 N.Kaeding 24 yd. Field Goal (6-43, 1:38) pts 4 12:15 W.Welker 6 yd. pass from T.Brady (S.Gostkows)							
Team Statistics	Chargers	New England	Team Statistics					
TOTAL FIRST DOWNS By Rushing	17	25 13	Had Block FGs - PATs					
By Passing	12	ii	Net Puntir					
By Penalty	1	ī	TOTAL RETURN					
THIRD DOWN EFFICIENCY	3-12-25%	7-13-54%	No. and Ya					
FOURTH DOWN EFFICIENCY	0-0-0%	0-0-0%	No. and Ya					
TOTAL NET YARDS	311	347	No. and Ya					
Total Offensive Plays Average gain per offensive play	60 5.2	66 5.3	PENALTIES Num FUMBLES Numb					
NET YARDS RUSHING	104	149	TOUCHDOWNS					
Total Rushing Plays	22	31	Rushing					
Average gain per rushing play	4.7	4.8	Passing					
Tackles for a loss-number and y		1-1	EXTRA POINTS N					
NET YARDS PASSING	207	198	Kicking Ma					
Sacked-yards lost	1-4 211	2-11 209	FIELD GOALS MA					
Gross yards passing ATT-COMP-INT	37-19-2	33-22-3	GOAL TO GO EF					
Avg gain per pass play	57 15 2	57	SAFETIES					
KICKOFFS-EZ-TB	5-0-0	4-1-0	FINAL SCORE					

Team Statistics (cont.)	Chargore	New England
Had Blocked	Chargers	ivew Eligialiu
FGs - PATs Had Blocked	0-0	0-0
Net Punting Average	34.0	36.0
TOTAL RETURN YARDAGE	114	99
No. and Yards Punt Returns	3-16	0-0
No. and Yards Kickoff Returns	4-84	5-92
No. and Yards Interception Returns	3-14	7-7
PENALTIES Number and Yards	1-5	2-19
FUMBLES Number and Lost	1-0	1-0
TOUCHDOWNS	1.0	3
Rushina	0	
Passing	0	1 2
EXTRA POINTS Made-Attempts	0-0	3-3
Kicking Made-Attempts	0-0	3-3
FIELD GOALS Made-Attempts	4-4	0-0
RED ZONE FEEICIENCY	0-3-0%	3-4-75%
GOAL TO GO FEFICIENCY	0-2-0%	2-3-67%
SAFFTIFS	0 2 0 %	2 3 07 /0
FINAL SCORE	12	21
TIME OF POSSESSION	26:40	33.20
THE OF TOUSSESSION	20.10	33.20

CHARGERS								
<b>Rushing</b> Turner Sproles Tomlinson			Att. 17 3 2	<b>Yds.</b> 65 34 5	Avg. 3.8 11.3 2.5	Long 12 26 3	<b>TD</b> 0 0 0	
<b>Passing</b> P.Rivers	<b>Att.</b> 37	Comp 19			<b>TD Lg</b> 0 21		<b>Rtng.</b> 46.1	
Receiving Chambers Jackson Gates Sproles Turner Tomlinson			No. 7 6 2 2 1 1	<b>Yds.</b> 90 93 17 5	Avg. 12.9 15.5 8.5 2.5 5.0 1.0	20 21 9 4 5	TD 0 0 0 0	
Interceptions Florence Cromartie Jammer			Att.  1 1 1	<b>Yds.</b> 7 7 0	<b>Avg.</b> 7.0 7.0 0.0	<b>Long</b> 7 7 0	<b>TD</b> 0 0 0	
<b>Punting</b> Scifres		<b>No.</b> 5	<b>Yds.</b> 190		<b>Vet TB</b> 4.0 1	<b>I-20</b>	Long 49	
<b>Punt Returns</b> Sproles		<b>No.</b> 3	<b>Yds.</b> 16	<b>Avg.</b> 5.3	<b>FC</b> 0	Long 13	<b>TD</b> 0	
<b>Kickoff Returns</b> Sproles	i		<b>Att.</b> 4	<b>Yds.</b> 84	<b>Avg.</b> 21.0	Long 23	<b>TD</b>	

NEW ENGLAND											
Rushing Maroney Moss Faulk Evans Brady			25 1 2 2 2	Yds. 122 14 8 7 -2	4.9 14.0 8.0 3.5 -1.0	20 14 8 4 -1	TD 1 0 0 0				
<b>Passing</b> Brady	<b>Att.</b> 33	Comp 22			<b>TD Lg</b> 2		<b>Rtng.</b> 66.4				
Receiving Faulk Welker Stallworth Moss Evans Gaffney Maroney Watson			No. 8 7 2 1 1 1	Yds. 82 56 11 18 13 12 9 8	Avg. 10.3 8.0 5.5 18.0 13.0 12.0 9.0 8.0	Long 14 12 6 18 13 12t 9 8	TD 0 1 0 0 0 1 0				
Interceptions Samuel Hobbs			<b>Att.</b> 1 1	<b>Yds.</b> 10 -3	<b>Avg.</b> 10.0 -3.0	Long 10 -3	<b>TD</b> 0 0				
Punting Hanson		<b>No.</b> <sub>4</sub>	<b>Yds.</b> 160		<b>Net TB</b> 6.0 0	<b>I-20</b>	Long 48				
<b>Punt Returns</b> Welker Faulk		<b>No.</b> 0 0	<b>Yds.</b> 0 0	<b>Avg.</b> 0.0 0.0	<b>FC</b> 1 2	Long 0 0	<b>TD</b> 0 0				
Kickoff Returns Maroney Hobbs			<b>Att.</b> 2 2 2	<b>Yds.</b> 43 39	<b>Avg.</b> 21.5 19.5	<b>Long</b> 22 24	<b>TD</b> 0 0				

Patriots	Welker	Light	Mankins	Koppen	Neal	Kaczur	Watson	Moss	Brady	Brady	(TE)	Faulk
Chargers	Manumaleuna (Ti	E) McNeill	Dielman	Hardwick	Goff	Clary	Gates	Jackson	Rivers	Ne		Tomlinson
Patriots Chargers	<b>DE</b> Warren Olshansky	<b>DT</b> Wilfork Williams	<b>DE</b> Seymour Castillo	<b>LB</b> Vrabel Phillips	<b>DEFENSIVE LB</b> Seau Cooper	STARTERS LB Bruschi Wilhelm	<b>L</b> Tho Merr	mas	<b>CB</b> Samuel Jammer	<b>CB</b> Hobbs Cromartie	<b>SS</b> Harrison Hart	<b>FS</b> Sanders McCree

OFFENSIVE STARTERS



#### 2007 AFC Divisional Playoffs San Diego Chargers 28, Indianapolis Colts 24 Sunday, January 13, 2008 - RCA Dome (Indianapolis, IN)

The Chargers advanced to the AFC Championship game with a 28-24 win over the Indianapolis Colts before a capacity and boisterous crowd of 56,950 at the RCA Dome...the contest included multiple comeback efforts that were sparked by a handful of reserves who were forced into action after key starters were sidelined with injuries...on the opening drive of the game, Peyton Manning led the Colts on a 76 yard march that culminated with a 25-yard touchdown pass to tight end Dallas Clark and gave the defending Super Bowl Champs a quick 7-0 lead...after a Philip Rivers interception, about the only mistake he made on the day, the Colts were threatening to make it a 14-0 contest, driving to the Chargers' 17-yard line, but Antonio Cromartie forced a Marvin Harrison fumble and Marlon McCree recovered to end the threat...the Chargers capitalized on the takeaway, driving 78 yards in 10 plays on the ensuing possession and tying the game on a 14-yard touchdown pass from Rivers to Vincent Jackson...up 10-7 late in the second quarter, the Colts were looking to score again, but Cromartie delivered his second turnover of the day for the Bolts when a slightly overthrown Manning pass went off **Reggie Wayne**'s fingertips and landed in the arms of the All-Pro cornerback... Cromartie returned the interception 89 yards for what appeared to be a go-ahead score, but a holding call during the return brought the play back to midfield and the teams went to the locker room with Indy up 10-7...for the 12th time in 18 games this season, the Chargers scored on their opening possession of the second half when Rivers and Chris Chambers connected on a 30 yard score that gave the Chargers their first lead of the game, 14-10...Indianapolis responded by driving to the Chargers' four yard-line before another Indianapolis

02

WR

DE

DT

Williams

turnover doomed the drive, this time rookie safety Eric Weddle intercepting a Manning pass that was intended for Kenton Keith and the Bolts had their third forced turnover of the game...with the game still 14-10 though, the Colts went back on top late in the third quarter when Manning connected with Wayne for a nine-yard score...the Chargers returned serve on their next drive as Rivers tossed his third touchdown pass of the day, a short screen that Darren Sproles took 56 yards to the house to give the Bolts a 21-17 lead on the final play of the third quarter...the euphoria was temporarily dampened however as Rivers sprained his right knee on the play and did not return to the game...with 10:16 remaining in the fourth quarter, Indianapolis reclaimed the lead, 24-21, on a 55-yard touchdown catch by Anthony Gonzalez...with Rivers out and LaDainian Tomlinson also battling a sore knee, backups Billy Volek and Michael Turner were called on to carry the load...four Turner runs and a 27-yard catch and run by Legedu Naanee set up what proved to be the deciding score in the game, a one-yard quarterback sneak by Volek with 4:54 remaining...Indianapolis tried to retake the lead, driving to the Chargers' seven yard line but the Bolts' defense buckled down and forced the Colts to turn it over on

downs..the Chargers had a chance to run out the dock, but went three-and-out and had to punt, but a 66-yard bomb by **Mike Scifres** created a long field for the Colts to work with and another fourdown stop by the Chargers' defense on the final drive allowed them to escape with a 28-24 victory.



San Diego Chargers Indianapolis Colts	`0 7	7 3	14 7	7 7	28 24		
Colts 1 Chargers 2 Colts 2 Chargers 3 Colts 3 Colts 3 Colts 4 Chargers 4 Chargers 4 Chargers 4 Chargers 4 Chargers 56,950	9:13 8:38 5:10 11:33 2:53 0:00 10:07 4:50	A. Vinatie C. Chamb R. Wayne D. Sproles A. Gonzale	ri 46 yd. F ers 30 yd 9 yd. pas i 56 yd. p ez 55 yd.	Field Goal . pass fron s from P. M ass from F pass from	[8-44, 3:28 n P. Rivers ( Manning (A P. Rivers (N.	(Ň. Kaeding kick) [6-83 J. Vinatieri kick) [5-50, Kaeding kick) [5-74, 2 g (A. Vinatieri kick) [3-	3, 3:27] 3:02] 2:53]

Team Statistics TOTAL FIRST DOWNS By Rushing By Passing Total Defensive And, agin per of Total Net YARDS TOTAL Net YARDS AND AND TOTAL Net YARDS AND TOTAL Net YARDS AND TOTAL Net YARDS AND TOTAL NET YARDS AND TOTAL NET TOMP AND AND AND TOMP AND AND TOMP AND AND TOMP AND AND TOMP AND TOM	ENCY Plays rensive pla ays shing play s-yards sing		3-11 2-4	Colts 29 4 21 4 7 4 8 1 1 1 1 1 1 1 1 1 1 1 1 1 1 1 1 1 1	6-1 (	14 2 0-60% -0-10% -0-10% -0-10% -0-10% -0-10% -0-10% -0-10% -0-10% -0-10% -0-10% -0-10% -0-10% -0-10% -0-10% -0-10% -0-10% -0-10% -0-10% -0-10% -0-10% -0-10% -0-10% -0-10% -0-10% -0-10% -0-10% -0-10% -0-10% -0-10% -0-10% -0-10% -0-10% -0-10% -0-10% -0-10% -0-10% -0-10% -0-10% -0-10% -0-10% -0-10% -0-10% -0-10% -0-10% -0-10% -0-10% -0-10% -0-10% -0-10% -0-10% -0-10% -0-10% -0-10% -0-10% -0-10% -0-10% -0-10% -0-10% -0-10% -0-10% -0-10% -0-10% -0-10% -0-10% -0-10% -0-10% -0-10% -0-10% -0-10% -0-10% -0-10% -0-10% -0-10% -0-10% -0-10% -0-10% -0-10% -0-10% -0-10% -0-10% -0-10% -0-10% -0-10% -0-10% -0-10% -0-10% -0-10% -0-10% -0-10% -0-10% -0-10% -0-10% -0-10% -0-10% -0-10% -0-10% -0-10% -0-10% -0-10% -0-10% -0-10% -0-10% -0-10% -0-10% -0-10% -0-10% -0-10% -0-10% -0-10% -0-10% -0-10% -0-10% -0-10% -0-10% -0-10% -0-10% -0-10% -0-10% -0-10% -0-10% -0-10% -0-10% -0-10% -0-10% -0-10% -0-10% -0-10% -0-10% -0-10% -0-10% -0-10% -0-10% -0-10% -0-10% -0-10% -0-10% -0-10% -0-10% -0-10% -0-10% -0-10% -0-10% -0-10% -0-10% -0-10% -0-10% -0-10% -0-10% -0-10% -0-10% -0-10% -0-10% -0-10% -0-10% -0-10% -0-10% -0-10% -0-10% -0-10% -0-10% -0-10% -0-10% -0-10% -0-10% -0-10% -0-10% -0-10% -0-10% -0-10% -0-10% -0-10% -0-10% -0-10% -0-10% -0-10% -0-10% -0-10% -0-10% -0-10% -0-10% -0-10% -0-10% -0-10% -0-10% -0-10% -0-10% -0-10% -0-10% -0-10% -0-10% -0-10% -0-10% -0-10% -0-10% -0-10% -0-10% -0-10% -0-10% -0-10% -0-10% -0-10% -0-10% -0-10% -0-10% -0-10% -0-10% -0-10% -0-10% -0-10% -0-10% -0-10% -0-10% -0-10% -0-10% -0-10% -0-10% -0-10% -0-10% -0-10% -0-10% -0-10% -0-10% -0-10% -0-10% -0-10% -0-10% -0-10% -0-10% -0-10% -0-10% -0-10% -0-10% -0-10% -0-10% -0-10% -0-10% -0-10% -0-10% -0-10% -0-10% -0-10% -0-10% -0-10% -0-10% -0-10% -0-10% -0-10% -0-10% -0-10% -0-10% -0-10% -0-10% -0-10% -0-10% -0-10% -0-10% -0-10% -0-10% -0-10% -0-10% -0-10% -0-10% -0-10% -0-10% -0-10% -0-10% -0-10% -0-10% -0-10% -0-10% -0-10% -0-10% -0-10% -0-10% -0-10% -0-10% -0-10% -0-10% -0-10% -0-10% -0-10% -0-10% -0-10% -0-10% -0-10% -0-10% -0-10% -0-10% -0-10% -0-10% -0-10	Net Purting Average   29.0   4:	0-0 3.7 3.0 0-0 0.3 0.0 0.0 0.0 0.0 0.0 0.0 0.
		INDIANAI						
<b>Rushing</b> Addai Keith Manning		13 4 1	<b>Yds.</b> 43 7 -6	Avg. 3.3 1.8 -6.0	Long 10 5 -6	<b>TD</b> 0 0	Turner 17 71 4.2 1.5 Tomlinson 7 28 4.0 8 Sproles 1 1 1.0 1 Rivers 2 0 0.0 1	O 0 0 0
Passing Att. Manning 48		<ol> <li>Yds.</li> <li>402</li> </ol>		TD	<b>Lg. Int.</b> 55t 2	Rtng. 97.7	Volek 3 -1 0.3 It	Ĭ
Receiving Addai Wayne Clark Gonzalez	'	No. 9 7 6 4 2 2	Yds. 67 76 95 79	Avg. 7.4 10.9 15.8 19.8	Long 22 21 25t 55t	<b>TD</b> 0 1	Rivers         19         14         264         0-0         3         56t         1         13           Volek         4         3         48         0-0         0         27         0         11           Receiving         No.         Yds.         Avg.         Long         T           Jackson         7         93         133         21	tng. 33.2 14.6 TD 1
Harrison Keith Utecht Aromashodu Fletcher		2 1 1 1	27 23 20 13 2	13.5 11.5 20.0 13.0 2.0	17 18 20 13 2	0 0 0 0	Chambers         3         67         22.3         30t           Gates         2         28         14.0         23           Sproles         1         56         56.0         56t           Naanee         1         27         27.0         27           Tomilinson         1         20         20.0         20           Davis         1         18         18.0         18	1 0 1 0 0 0 0
Interceptions Hayden		Att.	Yds.	Avg.	Long	TD ∩	Manumaleuna 1 3 3.0 3	ŏ
Punting H. Smith	No.	<b>Yds.</b> 49	<b>Avg.</b> 49.0	<b>TB</b>	I-20 ()	Long 49	Interceptions	<b>D</b>
Punt Returns Rushing	No.	<b>Yds.</b> 46	Avg. 15.3	<b>FC</b>	Long 22	<b>TD</b>	Punting         No.         Yds.         Avg.         TB         I-20         Lor           Scifres         3         177         59.0         0         0         6	<b>ng</b>
Kickoff Returns Rushing		<b>Att.</b> 5	<b>Yds.</b> 129	<b>Avg.</b> 25.8	Long 37	<b>TD</b> 0		ΓD
							Sproles 4 99 24-8 30 Cromartie 0 4 0.0 4	0 0 0
						OFFENSI	E STARTERS	

RT

LB

Hagler

Cooper

LB

Merriman Florence (CR)

WR

OB

CB

CB

Cromartie

RG

Thomas (DE)

Philling

**DE** Johnson (DT)

Castillo

**DEFENSIVE STARTERS** 

Addai



Score by Quarters

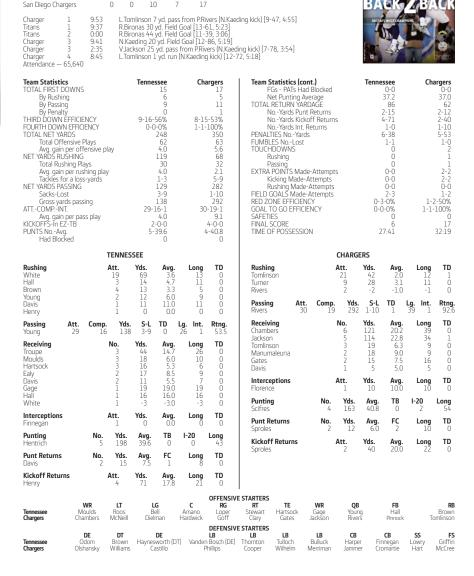
#### 2007 AFC Wild Card Playoffs San Diego Chargers 17, Tennessee Titans 6 Sunday, January 6, 2008 - Qualcomm Stadium (San Diego, CA)

The Chargers won their first playoff game since 1995 on a cool day with intermittent rain showers before a capacity crowd at Qualcomm Stadium...the Bolts overcame a slow start and a 6-0 deficit at the half to rally and outscore the Titans 17-0 in the third and fourth quarters to win the game, 17-6...Chris Chambers and Vincent Jackson became the first pair of Chargers to each record more than 100 yards receiving in a playoff game since 1983 as Chambers went for 121, while Jackson tallied a career-high 114, including a touchdown catch that proved to be the eventual game winner...the Bolts trailed 6-0 at the half, but a Nate Kaeding field goal to open the third quarter cut the deficit in half...after a defensive stop, the Chargers drove 78 yards in seven plays and Philip Rivers capped the drive with the 25-yard TD pass to Jackson...Rivers, who went 4 of 4 for 55 yards

on the drive, passed for 292 total yards against the Titans...Tennessee drove deep into San Diego territory on their next drive, but **Rob Bironas** pushed a 38-yard field goal wide to the left and the Chargers made them pay...Rivers engineered a 12-play, 72-yard drive and LaDainian Tomlinson scored from one yard out on a fourth-and-one play to put the game away...Chambers helped set up the score with a 39-yard catch on a third-and-10 play...

away...the Titans finished their year 10-7, while the Chargers advanced to face Indianapolis in the AFC Divisional Playoff round.







#### 2006 AFC Divisional Playoffs New England Patriots 24, San Diego Chargers 21 Sunday, January 14, 2007 - Qualcomm Stadium (San Diego, CA)

The Chargers' record-breaking season came to an end in heartbreaking fashion when the New England Patriots overcame an eight point deficit in the fourth quarter to defeat the Chargers, 24-21 in an AFC Divisional Playoff game before a record crowd of 68,810 in San Diego..after a sluggish start by both teams, San Diego took a 14-3 lead in the second quarter on touchdown runs by **LaDainian Tomlinson** and **Michael Turner**, but the Bolts defense gave up a late score and the Patriots trailed only 14-10 at the half. New England added a field goal in the third quarter to climb within a point, but the Chargers drove 83 yards in nine plays early in the fourth and took a 21-13 lead when Tomlinson scored from three yards out...the game appeared to be all but over

when Marlon McCree intercepted Tom Brady on the following drive, but the Patriots' Troy Brown made a heads up play to strip McCree and the Patriots recovered. five plays later, Reche Caldwell caught a four-yard touchdown pass and the Pats tied it up on a successful two-point conversion...the Chargers got the ball back with a chance to reclaim the lead but instead went three-and-out, leading to a Patriots drive that ended with rookie Stephen Gostkowski kicking a 31-yard field goal with 1:10 left in the fourth quarter...the Chargers had one last-gasp drive, but Nate Kaeding's 54-yard field goal attempt with just a few seconds left came up short and the Patriots escaped with the win.

Score by Quar New England F San Diego Cha	Patriots	<b>Q1</b> 3 0	<b>Q2</b> 7 14	<b>Q3</b> 3 0	<b>Q4</b> 11 7	<b>Total</b> 24 21	
Patriots Chargers Chargers Patriots Patriots Chargers Patriots Attendance	1 2 2 2 2 3 4 4 4	0:40 7:19 2:04 0:08 2:11 8:35 4:36 1:10	L.Tomlin M.Turne J.Gaffne S.Gostko L.Tomlin R.Caldwe	son 2 yo r 6 yd. ru y 6 yd. p owski 34 son 3 yo ell 4 yd.	I. run (N. un (N.Ka bass fror yd. Fiel I. run (N. pass fro	Kaeding eding kicl n T.Brady d Goal [7 Kaeding m T.Brad	-33, 4:35] kick] [9-48, 4:31] k] [4-77, 2:23] (S.Gostkowski kick] [11-72, 1:56] -15, 3:09] kick] [9-83, 4:44] (K.Faulk run) [5-32, 1:40] -72, 2:20]



Team Statistics TOTAL FIRST DO By Rushine By Passing By Penalty THIRD DOWN E FOURTH DOWN TOTAL NET YARI TOTAL NET YARI TOTAL NET YARI TOTAL NET ARDS RUS TOTAL Rush Avg. gain p Tackles for NET YARIDS RUS Gross yard ATTCOMPINT. Avg. gain; KICKOFFS-In EZ- PUNTS NoAvg. Had Blocke	FFICIE EFFICIO DS nsive F HING er rus a loss s a loss s s pass oer pas -TB	ENCY ENCY Plays ensive pays thing pla s-yards	blay	51-:	18 3 12 3	5-14 1-2	21 12 9 0 +-36% 2-50% 352 5.2 148 33 4.5 1-7 204 3-26 230 1-14-1 1-5.8 4-0-0 7-76.6 0	Net Punt TOTAL RETUR! NoYard: NoYard: PENALTIES No. FUMBLES No TOUCHDOWN Rushing Passing EXTRA POINTS Kicking N	Ts Had Blocke ing Average N YARDAGE S Punt Returns S Kickoff Returns S Hades Hades Lost S Made-Attemp Made-Attemp Made-Attemp Made-Attemp Made-Attemp Made-Attemp Made-Attemp Made-Attemp Made-Attemp FICIENCY	npts is	2-4- 1-1-1	0-0 39.3 70 1-0 4-70 1-0 4-45 2-0 2 0 2 2-2 1-1 1-1 3-3	3-3-	36.6 36.6 152 5-34 5-91 3-27 6-64 3-3 3 0 0-1 -100% -100% 21 30:54
		N	IEW ENG	LAND						CHAR	GERS			
Rushing Faulk Dillon Maroney Brady			<b>Att.</b> 6 8 5 2	<b>Yds.</b> 25 18 5 3	<b>Avg.</b> 4.2 2.3 1.0 1.5	Long 7 5 5 4	<b>TD</b> 0 0 0 0	Rushing Tomlinson Turner Neal Rivers Parker		Att. 23 3 3 3	Yds. 123 24 5 3	5.3 8.0 1.7 1.0 -7.0	Long 15 17 3 2 -7	<b>TD</b> 2 1 0 0 0
Passing Brady	<b>Att.</b> 51	Comp 2		<b>S-L</b> 2-4	<b>TD</b> 2	<b>Lg. Int.</b> 49 3	<b>Rtng.</b> 57.6	Passing	Att. Con	ıp. Yds	s. S-L	TD	Lg. Int.	Rtng.
Receiving Gaffney Caldwell Brown Graham Faulk Watson			No. 10 7 5 2 2	Yds. 103 80 39 38 11	Avg. 10.3 11.4 7.8 19.0 5.5 9.0	Long 17 49 12 19 6 9	TD 1 0 0 0	Rivers  Receiving Gates Tomlinson Jackson Parker Neal	32	No. 6 2 2 2 2	7ds. 61 64 43 42 20	0 <b>Avg.</b> 10.2 32.0 21.5 21.0 10.0	Long 19 58 31 21	55.5 <b>TD</b> 0 0 0
Interceptions			Att.	Yds.	Avg.	Long	TD	Interceptions		Att.	Yds.	Avg.	Long	TD
Colvin  Punting Sauerbrun		<b>No.</b> 7	1 <b>Yds.</b> 309	0 <b>Avg.</b> 44.1	0.0 <b>TB</b> 0	0 I-20	0 <b>Long</b> 56	Florence Edwards McCree		1 1 1	17 9 1	17.0 9.0 1.0	17 9 1	0 0 0
Punt Returns Faulk Brown		<b>No.</b> 1 0	<b>Yds.</b> 0 0	<b>Avg.</b> 0.0 0.0	<b>FC</b> 1 2	Long 0 0	<b>TD</b> 0 0	Punting Scifres Punt Returns	No No	7 256	Avg. 36.6 Avg.	<b>TB</b> 0 <b>FC</b>	1-20 5 Long	Long 51 TD
<b>Kickoff Returns</b> Maroney Hobbs	5		<b>Att.</b> 2 2 2	<b>Yds.</b> 37 33	<b>Avg.</b> 18.5 16.5	<b>Long</b> 25 18	<b>TD</b> 0 0	Parker  Kickoff Return Turner Cromartie McKinney		5 34 Att. 3 1	6.8 <b>Yds.</b> 75 15 1	2 <b>Avg.</b> 25.0 15.0 1.0	13 <b>Long</b> 32 15	0 <b>TD</b> 0 0
New England Chargers	Cal	WR Idwell arker	<b>LT</b> Light McNeill		<b>G</b> nkins man	<b>C</b> Koppen Hardwick	OFFENSIVE RG Neal Goff	RT TE Kaczur Thom Olivea Gate			idy \	<b>FB</b> Watson (Ti numaleuna		<b>RB</b> Faulk omlinson
New England Chargers	W	<b>DE</b> arren istillo	<b>DT</b> Wilfork William	. Se	<b>DE</b> ymour hansky	<b>LB</b> Colvin Phillips	DEFENSIVE LB Bruschi Godfrey	<b>LB</b> Vrabel	<b>LB</b> Banta-Cain Merriman	<b>CB</b> Samuel Jammer	CE Hob Flore	bs Sa	<b>SS</b> anders Kiel	<b>FS</b> Hawkins McCree



#### 2004 AFC Wild Card Playoffs New York Jets 20, San Diego Chargers 17 (OT) Saturday, January 8, 2005 - Qualcomm Stadium (San Diego, CA)

The Chargers' 2004 postseason came to an early end when they were knocked out of the AFC Playoffs after suffering a 20-17 overtine loss to the New York Jets in a Wild Card Playoff Game at Qualcomm Stadium. A sellout crowd of 67,536 braved the elements as **Drew Brees** led a furious fourth quarter comeback during which the Chargers outscored New York 10-0 in the fourth quarter to send the game into overtime. Given new life by a roughing-the-passer penalty on what appeared to be 5an Diego's last play of the game, Brees found **Antonio Gates** in the end zone for a one-yard touchdown pass with 11 seconds left to send the game to the extra period t was only the second overtime playoff game in team history. Both teams traded possessions in the extra period before **Nate Kaeding's** 40-yard field-goal attempt sailed wide right, opening the door for New York to drive down and kick the game winner with five seconds left in overtime. **Keenan McCardell** scored the game's first touchdown on a 26-yard pass play. He was initially ruled out of bounds, but San

Diego challenged the call and the ruling was reversed. It was McCardell's sixth-career touchdown catch in the postseason. Brees opened the game by completing his first eight passes. On the McCardell touchdown drive, Brees was five of five for 61 yards and the touchdown. He finished the game 31 of 42 (738) to set team postseason records for completion percentage in a game (min. 10 att.) and for a career (min. 40 att.). His 31 completions were the second-most in a game in team playoff history and his two touchdown passes tied for the second-most. Erc Parker led the team with nine catches for 93 yards, tied for the third-most in a playoff

game in team history. **LaDaínian Tomlinson** equaled Parker with nine catches for 53 yards. He also led the team with 80 yards rushing on 26 carries, a team record for rushing attempts in the postseason.



<b>Score by Qu</b> New York San Diego	arters		<b>Q1</b> 0 0	<b>Q2</b> 7 7	<b>Q3</b> 10 0	<b>Q4</b> 0 10	<b>OT</b> 3 0	<b>Total</b> 20 17	
	2 2 3 3 4 4 5 – 67,5	9:26 2:54 10:29 1:23 10:43 0:11 0:05		Becht 1 Moss 4 Brien 42 Kaeding Gates 1	3 yd pas 7 yd pas 2 yd field 35 yd f yd pass	s from F s from F d goal [8 ield goal	Penningt Penningt -42, 5:3 [12-54] Pees (Kae	on (Brien I on (Brien k 1) , 5:40) ding kick)	kick) [13-88, 8:25] kick) [5-37, 2:19] ick) [5-75, 2:31] [10-80, 4:35]

Avg. Per Play         6.3         5.3           NET YARDS RUSHING         126         100           Attempts         28         33           Avg. Per Rush         4.5         3.0           Tackles For Loss-Yards         0-0         3-5           NET YARDS PASSING         270         308           Sacks-Lost         2-9         2-11           Gross Yds. Passing         279         32-11           AVG. Per Play         7.7         7.7           Avg. Per Play         7.7         7.7           KICKOFFS-In Endzone-TB         5-0-0         4-1-1           PUNTS - NoAvg.         5-39.8         5-36.4	NET YARDS RUSHING Attempts Avg. Per Rush Tackles For Loss-Yards NET YARDS PASSING Sacks-Lost Gross Yds. Passing ATTCOMPINT. Avg. Per Play KICKOFF-S-In Endzone-TB	126 28 4.5 0-0 270 2-9 279 33-23-0 7.7 5-0-0	100 33 3.0 3-5 308 2-11 319 42-31-1 7.0 4-1-1
--------------------------------------------------------------------------------------------------------------------------------------------------------------------------------------------------------------------------------------------------------------------------------------------------------------------------------------------------------------------------------------------------------------------------------------------------------------------------------------------------------------------------------------------------------------------------------------------------------------------------	-------------------------------------------------------------------------------------------------------------------------------------------------------------------	-------------------------------------------------------------------------	--------------------------------------------------------------------------

		NEW Y	ORK				
<b>Rushing</b> Martin Jordan Pennington	,	18 7 3	<b>Yds.</b> 66 50 10	Avg. 3.7 7.1 3.3	Long 12 19 6	<b>TD</b> 0 0 0	
<b>Passing</b> Pennington	Att. C	<b>omp.</b> 23	<b>Yds.</b> 279	<b>S-L</b> 2-9	<b>TD Lg.</b> 2 47		
Receiving McCareins Moss Martin Jordan Baker Becht Carter		No. 8 4 4 3 2 1	Yds. 87 100 47 18 7 13 7	Avg. 10.9 25.0 11.8 6.0 3.5 13.0 7.0	21 47t 23 13 4 13t 7	TD 0 1 0 0 0 0	
<b>Interceptions</b> Tongue	4	Att.	<b>Yds.</b> 22	<b>Avg.</b> 22.0	Long 22	<b>TD</b>	
<b>Punting</b> Gowin	<b>No.</b> 5	<b>Yds.</b> 199	<b>Avg.</b> 39.8	<b>TB</b>	<b>I-20</b>	Long 47	
Punt Returns Moss	<b>No.</b>	Yds.	<b>Avg.</b> 0.0	<b>FC</b> 3	Long ()	<b>TD</b>	
<b>Kickoff Returns</b> Cotchery		Att. 3	<b>Yds.</b> 66	<b>Avg.</b> 22.0	Long 25	<b>TD</b> 0	

Team Statistics (cont.) Punts Blocked	New York	Chargers
FGs-PATs Blocked	0-0	0-0
Net Punt Average	33.6	36.4
TOTAL RETURN YARDS	88	96
NoYds. Punt Returns	0-0	2-11 5-85
NoYds. Kickoff Returns NoYds. Int. Returns	3-66 1-22	0-0
PENALTIES - No -Yds	8-49	9-75
FUMBLES - NoLost	0-0	1-0
TOUCHDOWNS	2	2
Rushing	0	0
Passing	2	2
Returns FXTRA POINTS M-A	7-2	2-2
FIFI D GOALS M-A	2-2	1-2
RED ZONE EFFICIENCY	1-3-33%	1-2-50%
GOAL TO GO EFFICIENCY	0-0-0%	1-1-100%
SAFETIES	0	0
FINAL SCORE	20	17
TIME OF POSSESSION	35:39	39:16

		CHARG	ERS			
<b>Rushing</b> Tomlinson Brees Neal Parker		26 5 1	<b>Yds.</b> 80 17 3 0	Avg. 3.1 3.4 3.0 0.0	Long 12 7 3 0	<b>TD</b> 0 0 0 0 0
<b>Passing</b> Brees	<b>Att.</b> 42	Comp. 31	<b>Yds.</b> 319	<b>S-L</b> 2-11	<b>TD</b> Lg. 2 44	Int.
Receiving Parker Tomlinson Gates McCardell Peelle		<b>No.</b> 9 9 6 4 3	<b>Yds.</b> 93 53 89 50 34	Avg. 10.3 5.9 14.8 12.5 11.3	16 10 44 26t 20	TD 0 0 1 1 0
<b>Interceptions</b> None		Att.	Yds.	Avg.	Long	TD
<b>Punting</b> Scifres	<b>No.</b> 5	<b>Yds.</b> 182	<b>Avg.</b> 36.4	<b>TB</b>	<b>I-20</b>	Long 42
<b>Punt Returns</b> Parker	<b>No.</b> 2	<b>Yds.</b> 11	<b>Avg.</b> 5.5	<b>FC</b> 2	Long 14	<b>TD</b> 0
<b>Kickoff Returns</b> Dwight		<b>Att.</b> 5	<b>Yds.</b> 85	<b>Avg.</b> 17.0	Long 25	<b>TD</b> 0

				OFFE	NSIVE STAR	TERS					
New York Jets Chargers	WR McCareins Parker	<b>LT</b> Fabini Oben	<b>LG</b> Kendall Fonoti	<b>C</b> Mawae Hardwick	<b>RG</b> Moore Goff	RT McKenzie Olivea	<b>TE</b> Becht Gates	WR Moss McCardell	<b>QB</b> Pennington Brees	FB Sowell Peelle (TE)	<b>RB</b> Martin Tomlinson
DEFENSIVE STARTERS											
New York Jets Chargers	<b>DE</b> Ellis Cesaire	<b>DT</b> Robertson Williams	<b>DE</b> Ferguson Olshansky	LB Thomas (DE) Leber	<b>LB</b> Brown Edwards	<b>LB</b> Vilma Godfrey	<b>LB</b> Barton Foley	<b>CB</b> Barrett Jammer	<b>CB</b> Abraham Florence	<b>SS</b> Tongue Kiel	Coleman Wilson



#### 1995 AFC Wild Card Playoffs Indianapolis Colts 35, San Diego Chargers 20 Sunday, December 31, 1995 - Jack Murphy Stadium (San Diego, CA)

The Colts came to San Diego for a New Year's Eve showdown and knocked the defending AFC Champions out of the playoffs in the Wild Card round with a 35-20 win at Jack Murphy Stadium. The Chargers outgained Indianapolis in total yardage, 429 to 333, but the Colts chalked up 178 yards rushing, including 147 yards and two touchdowns by rookie running back **Zack Crockett**, on their way to the win.

Team Statistics

Rushing

Passing

Penalty THIRD DOWN EFFICIENCY

TOTAL NET YARDS

TOTAL FIRST DOWNS

The game was a seesaw battle that included six lead changes, however Indianapolis scored two touchdowns in the fourth quarter to seal the win. Chargers quarterback Stan Humphries finished the day with 292 yards passing and two touchdowns, but four interceptions proved costly in the defeat.

Score by Quarters Indianapolis Chargers	<b>Q1</b> 0 3	<b>Q2 Q</b>	<b>Q4</b> 7 14 7 3	<b>OT</b> 0 0	<b>PTS.</b> 35 20	
SD 1 9:: IND 2 14:4: SD 2 5:: IND 2 1:: SD 3 4:: IND 3 :: SD 4 11:: IND 4 11:: IND 4 6:: Attendance - 61.182	03 48 47 20 41 53 28	Pupunu 6 yo Crockett 33 Jefferson 1	bass from I pass fron yd run (Bl L yd pass f yd pass fr d field goa yd run (Bl	Harbau n Hum anchar rom Ha al [8-55 anchar	igh (Blanch phries (Carr d kick) [8-8 umphries (C rbaugh (Bla i] d kick) [1-6	Carney kick) [12-90] Inchard kick) [7-81] 6]

Indianapolis

8-13-62%

9

Chargers

10-17-59%

429


Team Statistics (cont.)

TOTAL RETURN YARDS No.-Yds. Punt Returns No.-Yds. Kickoff Returns

No.-Yds. Int. Returns

PUNTS - No.-Avg. Blocked

PENALTIES - No.-Yds. FUMBLES - No.-Lost



Chargers

2-54.5 0

6-133

1-0

0-0

Indianapolis

5-37.4

243 2-52 5-110

4-81

4-30

NET YARDS RUSH Attempts Avg. Per Rus				178 29 6.1		145 32 4.5	TOUCHD Rus Pas
NET YARDS PASS Sacks-Lost Gross Yds. P ATTCOMP-INT. Avg. Per Play	ING assing		27-	155 2-20 175 -16-1 5.3	47	284 1-8 292 -23-4 5.9	EXTRA PO FIELD GO FINAL SO TIME OF
	IN	IDIANA	POLIS				
<b>Rushing</b> Crockett Faulk Harbaugh Warren		13 1 5 10	<b>Yds.</b> 147 16 10 5	Avg. 11.3 16.0 2.0 0.5	<b>Long</b> 66t 16 7 4	<b>TD</b> 2 0 1 0	Rushing Hayden Humphrid Fletcher Means Harmon
Passing Harbaugh	Att. C	<b>Comp.</b> 16	<b>Yds.</b> 175	<b>S-L</b> 2-20	<b>TD Lg</b> 2 421		Passing Humphrie
Receiving Turner Warren Dawkins Crockett Dilger Humphrey		N	5 4 2 2 2	<b>Yds.</b> 64 45 49 10 9 -2	21 17 42t 6 7 -2	TD 0 0 1 0	Receiving Harmon Martin Jefferson Pupunu Fletcher Seay
Interceptions Belser Grant McElroy		N	0. 2 1	<b>Yds.</b> 68 13 0	36 13 0	<b>TD</b> 0 0	<b>Intercep</b> Seau
<b>Punting</b> Gardocki	<b>No.</b> 5	<b>Yds.</b> 187	<b>Avg.</b> 37.4		<b>I-20</b>	Long 39	Punting Bennett
<b>Punt Returns</b> Buchanan		<b>No.</b> 2	<b>FC</b> 0	<b>Yds.</b> 52	Long 46	<b>TD</b> 0	Punt Ret Coleman
<b>Kickoff Returns</b> Bailey Warren Humphrey		N	0. 2 2 1	<b>Yds.</b> 44 38 28	25 22 28	<b>TD</b> 0 0 0	<b>Kickoff I</b> Coleman
	14/0						E STARTERS
Indianapolis Chargers	WR Dawkir Jefferso	ns Wo	LT olford vayne	<b>LG</b> Dixon Moten	<b>C</b> Lowdermi Hall	Ik Stay: Coco	sniak Mathev
	DE		DT	DT			E STARTERS

DE

Whittington

Mims

Indianapolis

Chargers

DT

McCoy

Lee

DT

Siragusa

Davis

DE

Bennett

O'Neal

LB

Grant

Bush

TOUCHDOWNS Rushing Passing Returns EXTRA POINTS M FIELD GOALS M-A FINAL SCORE TIME OF POSSESS	-A \		:	2-0 5 3 2 0 5-5 0-0 35 28:51		0-0 2 0 2-2 2-2 2-2 20 31:09
		CHAR	GERS			
Rushing Hayden Humphries Fletcher Means Harmon		18 4 3 6	Yds. 80 32 23 11 -1	4.4 8.0 7.7 1.8 -1.0	Long 15 17 20 5 -1	TD 0 0 0 0
Passing Humphries	<b>Att.</b> 47	<b>Comp.</b> 23	<b>Yds.</b> 292	<b>S-L</b> 1-8	<b>TD Lg</b> 26	
Receiving Harmon Martin Jefferson Pupunu Fletcher Seay			10. 3. 3. 3. 2. 2.	Yds. 133 39 33 26 42 19	24 18 12 13 26 11	TD 0 0 1 1 0 0
<b>Interceptions</b> Seau		N	lo. 1	Yds.	Long ()	<b>TD</b> 0
<b>Punting</b> Bennett	No	o. Yds. 2 109	<b>Avg.</b> 54.5		<b>I-20</b>	Long 65
		No.	FC	Yds.	Long	TD
<b>Punt Returns</b> Coleman		0	2	0	0	0

WR

Turner

Martin

CB

Buchanan

Harper

QB

Harbaugh

Humphries

CB

Clark

TF

Dilger

Young

LB

Coryatt

Seau

RT Mathews

LB

Herrod

Gordon

FB

Warren

Pupunu

SS

RR

FS

Faulk

Hayden



Score by Quarters

Chargers

#### **Super Bowl XXIX** San Francisco 49ers 49, San Diego Chargers 26 Sunday, January 29, 1995 - Joe Robbie Stadium (Miami, FL)

The Chargers were no match for the high-powered San Francisco offense as the 49ers scored early and often en route to handing San Diego a 49-26 defeat. San Francisco quarterback **Steve Young** passed for four first-half touchdowns, including two to **Ricky Watters** and one each to Jerry Rice and William Floyd as the 49ers jumped out to a 28-10 lead at halftime. The barrage continued in the second half as Young connected with Rice for two more scores and Watters added a nine-yard touchdown run. Young finished with 325 yards and six touchdown passes while completing 24 of 36 attempts, and Rice caught 10 passes for 149 yards and three touchdowns. Young also added 49 yards on five rushes and was named the game's MVP. The Chargers' offense was forced to play catch-up most of the game, and as a result, quarterback Stan Humphries passed 49 times, completing 24 for 275 yards, one touchdown and two interceptions. Running back

Q3

**Natrone Means** became the youngest player in Super Bowl history to score a touchdown when the 22-year-old dived over the 49ers' defense for a one-yard scoring plunge in the first quarter. Chargers rookie Andre Coleman tied a Super Bowl record for the longest kickoff return when he went 98 yards for a touchdown in the third quarter. Following the kickoff return, Humphries passed to Mark Seay for the first two-point conversion in Super Bowl history. Following a 30-yard Humphries to Tony Martin touchdown pass late in the fourth quarter, Humphries completed his second two-point conversion of the game, this time to Alfred Pupunu. Linebackers Dennis Gibson and Junior Seau led the Chargers with 11 tackles a piece, and Seau added one sack. Defensive end Raylee Johnson paced the Chargers with two sacks.

San Francisco	14 14 14 7	0 49			
SF 1 13:36 SF 1 10:05 SD 1 2:44 SF 2 13:02 SF 2 4:44 SD 2 1:44 SF 3 9:35 SF 3 3:18 SD 3 3:01 SF 4 13:49 SD 42:25 Attendance - 74:107	Rice 44 yd pass from Y Watters 51 yd pass frc Means 1 yd run (Came Floyd 5 yd pass from Y Watters 8 yd pass from Carney 31 yd field goa Watters 9 yd run (Brier Rice 15 yd pass from Y Coleman 98 yd kickoff Rice 7 yd pass from YO Martin 30 yd pass from YO	ZADEDXXIX DOME			
Team Statistics TOTAL FIRST DOWNS Rushing Passing Passing Penalty THIRD DOWN EFFICIENCY TOTAL NET VARDS Total Plays Avg. Per Play NET YARDS RUSHING Attempts Avg. Per Rush NET YARDS PASSING Sacks-Lost Gross Vds. Passing ATTCOMP-INT. Avg. Per Play	Chargers 20 5 14 1 6-16-38% 354 76 4,7 67 19 3.5 287 2-18 305 55-27-3 5.0 CHARGERS	San Francisco 28 10 17 17 17 7-13-54% 449 73 6.2 133 32 4.2 316 3-15 331 38-25-0 7.7	Team Statistics (cont.) PUNTS - NoAvg Blocked TOTAL RETURN VARDS NoYds Punt Returns NoYds Nickoff Returns NoYds Int. Returns PENALTIES - NoYds FUMBLES - NoYds FU		
Rushing Means Harmon Jefferson Gilbert Bieniemy Humphries	Att.         Yds.         Avg.           13         33         2.5           2         10         5.0           1         10         10.0           1         8         8.0           1         3         3.0           1         3         3.0	Long TD  11 1 10 0 10 0 8 0 3 0 3 0	Rushing         Att.           Young         5           Watters         15           Floyd         9           Rice         1           Carter         2	Yds. Avg. Long TD 49 9.8 21 0 47 3.1 13 1 32 3.6 6 0 10 10.0 10 0 -5 -2.5 1 0	
PassingAtt.Humphries49Gilbert6	Comp. Yds. S-L 24 275 2-18 3 30 0-0	TD Lg. HI 1 33 2 0 20 1	PassingAtt.Comp.Young3624Musgrave11Grbac10	Yds.         S-L         TD         Lg.         HI           325         3-15         6         51t         0           6         0-0         0         6         0           0         0-0         0         0         0	
Receiving Harmon Seay Pupunu Martin Jefferson Bieniemy Means Young	No. Yds. 8 68 7 75 4 48 3 59 2 15 1 33 1 4	Long TD 20 0 22 0 23 0 30t 1 9 0 33 0 4 0 3 0	Receiving N Rice 1 Taylor Floyd Watters Jones Popson McCaffrey	o, Yds, Long TD 3 44 43 16 0 44 43 16 0 3 61 51t 2 2 41 33 0 1 6 6 6 0 1 5 5 0	
Interceptions None	No. Yds.	Long TD	Interceptions N Sanders Cook	o. Yds. Long TD 1 15 15 0 1 1 1 0	
Punting No. Wagner 4	. <b>Yds. Avg. TB</b> 4 195 48.8 0	<b>I-20 Long</b> 0 55	Davis  Punting No. Yds.	1 0 0 0 Avg. TB I-20 Long	
<b>Punt Returns</b> Gordon	<b>No.</b> FC Yds. 3 2 1	Long TD	Wilmsmeyer 5 199 Punt Returns No.	39.8 0 2 46  FC Yds. Long TD	
<b>Kickoff Returns</b> Coleman	<b>No. Yds.</b> 8 242	Long TD 98t 1	Carter 2  Kickoff Returns N Carter	0 12 11 0 <b>o. Yds. Long TD</b> 4 48 18 0	
Chargers Jeffer San Francisco Taylo	son Swayne Davis		STARTERS RT TE WR zo Brock Young Seay e Barton Jones Rice	QB FB RB Humphries Pupunu Means Young Floyd Watters	
Chargers Min San Francisco Brov	ns Lee Davis	<b>DEFENSIVE DE LE</b> O'Neal Grig d Jackson Woo	B LB LB CB pgs Gibson Seau Gordon	CB SS FS Harper Carrington Richard Sanders McDonald Hanks	



#### 1994 AFC Championship Game San Diego Chargers 17, Pittsburgh Steelers 13 Sunday, January 15, 1995 - Three Rivers Stadium (Pittsburgh, PA)

The Chargers advanced to the Super Bowl for the first time in franchise history with a stunning 17-13 upset victory over the heavily-favored Pittsburgh Steelers in Three Rivers Stadium. San Diego started the game slowly and Pittsburgh led the Bolts 10-3 at the end of the first half, while outgaining San Diego in total yardage, 229 to 46. The Steelers opened the scoring in the second half with a 23-yard Gary Anderson field goal to extend the lead to 13-3. Later in the quarter, Stan Humphries connected with Al Pupunu on a 43-yard touchdown strike

to close the gap to 13-10. The score remained as such until late in the fourth quarter when Humphries threw another 43-yard touchdown pass, this one to Tony Martin, and the Bolts claimed their first lead of the game at 17-13. Pittsburgh took the ensuing kickoff and drove to the Chargers nine-yard line with two minutes left in the game, but San Diego's defense stopped the Steelers on downs, including a dramatic pass defensed on fourth down by linebacker Dennis Gibson.

Chargers Pittsburgh		0 7	3	<b>Q3</b> 7 3	<b>Q4</b> 7 0	0 0	PTS. 17 13	
PIT 1 SD 2 PIT 2 PIT 3 SD 3 SD 4 Attendance — 615	7:28 3:41 :09 10:37 8:03 5:13		Carney 2 Anderso Anderso Pupunu	20 yd fie n 39 yd n 23 yd 43 yd p	eld goa   field g   field g   ass fro	il [6-77 goal [1] goal [9] om Hur	7] 2-51] -50] nphries	Anderson kick) [13-67] (Carney kick) [5-64] Carney kick) [8-80]



Team Statistics TOTAL FIRST DOWNS Rushing Passing Penalty THIRD DOWN EFFICIEI TOTAL NET YARDS TOTAL PRESTAND AVG. PER Play NET YARDS RUSHING Attempts Avg. Per Rush NET YARDS PASSING Sacks-Lost Gross Yds. Passing ATT-COMP-INT. Avg. Per Play	3	3-11	13 4 8 1 -27% 226 47 4.8 66 24 2.8 160 1-5 165 -11-1 7.0	Pittsb 11-20	22 4 17 1	Team Statistics PUNTS - NoAw Blocked TOTAL RETURN NoYds. Ri NoYds. Ri NoYds. Ri PENALTIES - No. TOUCHDOWNS OUGHBLES - No. TOUCHDOWNS Restirns EXTRA POINTS I FIELD GOALS M FINAL SCORE TIME OF POSSE	g. YARDS unt Returns ckoff Retu t. Returns -Yds. Lost W-A	irns	5	rgers -38.4 0 74 2-2 3-72 0-0 3-15 0-0 2 0 2-2 1-1 17 22:47	Ţ	burgh 5-44.4 0 89 2-10 4-73 1-6 8-111 3-1 1 0 1-1 2-2 13 37:13
Rushing	CHAR Att.	GERS Yds.	Avg.	Long	TD	Rushing		PITTSBU Att.	JRGH Yds.	Avg.	Long	TD
Means Humphries	20 4	69 -3	3.5 8	17 0	0	Foster Williams Morris O'Donnell		20 3 2 1	47 16 2	2.4 5.3 1.0 1.0	11 11 1 1	0 0 0
Passing Att. Humphries 22		<b>Yds.</b> 165	<b>S-L</b> 1-5	<b>TD Lg.</b> 2 43t	<b>HI</b>	Passing O'Donnell	<b>Att.</b> 54	<b>Comp.</b> 32	<b>Yds.</b> 349	<b>S-L</b> 0-0	<b>TD Lg</b>	
Receiving Pupunu Means Jefferson Martin Mitchell Harmon	ı	4 2 2 1 1	Yds. 76 19 16 43 19 -8	43t 15 11 43t 19 -8	TD 1 0 0 1 0 0 1 0 0	Receiving Mills Williams Hastings Green Thigpen Foster Hayes Morris		N	8 7 5 4 3 1	Yds. 106 45 55 80 35 12 16 0	19 16t 18 33 21 6 16	TD 0 1 0 0 0 0 0 0 0 0 0 0
<b>Interceptions</b> None	ı	No.	Yds.	Long	TD	Interceptions Woodson		N	o. 1	<b>Yds.</b> 6	Long 6	<b>TD</b> 0
<b>Punting</b> Wagner	No. Yds 5 192			<b>I-20</b>	Long 45	<b>Punting</b> Royals	No		<b>Avg.</b> 44.4	<b>TB</b>	<b>I-20</b>	Long 55
<b>Punt Returns</b> Gordon	<b>No.</b> 2	<b>FC</b> 0	<b>Yds.</b> 2	Long 6	<b>TD</b> 0	Punt Returns Woodson Johnson		<b>No.</b> 2 0	<b>FC</b> 1 1	<b>Yds.</b> 10	<b>Long</b> 10 0	<b>TD</b> 0 0
<b>Kickoff Returns</b> Coleman Harmon	1	<b>Vo.</b> 2 1	<b>Yds.</b> 49 23	<b>Long</b> 32 23	<b>TD</b> 0 0	<b>Kickoff Return</b> : Johnson	5	N	<b>0.</b> 4	<b>Yds.</b> 73	Long 24	<b>TD</b> 0
		<b>LT</b> Swayne Jackson	<b>LG</b> Davis Love	C Hall Dawson	Coo	cozzo Brock Y	bung		<b>QB</b> Humphr O'Donn	ies Pup	FB ounu liams	<b>RB</b> Means Foster
Chargers Pittsburgh	<b>DE</b> Mims Buckner	<b>DT</b> Lee Steed	<b>DT</b> Davis Seals	<b>D</b> 0'N	<b>E</b> Jeal	Griggs Gibson S		<b>CB</b> Gordon Goodson	<b>CB</b> Harper Figures	Carri	SS ington ake	<b>FS</b> Richard Perry



## 1994 AFC Divisonal Playoffs San Diego Chargers 22, Miami Dolphins 21 Sunday, January 8, 1995 - Jack Murphy Stadium (San Diego, CA)

The Chargers advanced to the AFC Championship Game with a 22-21 victory over the Miami Dolphins in front of a San Diegor-ceroof home crowd of 63,381 fans. The win moved the Chargers to the AFC title round for only the third time in team history and the first time since 1982. **Dan Marino** threw three first-half touchdown passes and the Dolphins led 21-6 at the half. San Diego's offense came alive and dominated the third quarter. The Chargers took the opening drive of the second half and marched 15 plays to the Dolphins' one-yard line before losing the ball on downs. But on Miami's first play from scrimmage, **Reuben Davis** stopped Bernie **Parmale**e in the end zone for a safety to make the score 21-8. San Diego took the ensuing kick and **Natrone Means** finished a 54-yard drive with a 24-yard scoring run, breaking several tackles along the way and the Dolphin lead was trimmed to 21-

15. The teams traded possessions through the fourth quarter before **Stan Humphries** drove the team 61 yards in 10 plays and hit **Mark Seay** for the game-winning, eight-yard scoring pass. Trailing 22-21 with 35 seconds left in game, Marino moved the Dolphins to San Diego's 30-yard line and positioned **Pete Stoyanovich** for a 48-yard field goal attempt, which sailed wide right. San Diego dominated the game's time of possession, controlling the ball 39:20 compared to Miami's 20:40. The main factor was San Diego's running game, which rolled up 202 of the team's 466 total yards. Means rushed for a per-

sonal best 139 yards on 24 carries and scored one touchdown. Humphries completed 20 of 26 attempts in the second half.

wn. 26	GAMEDAY
	THE 1994 PLAYOFFS

Score by Qu Miami Chargers	arters		<b>Q1</b> 7 0	<b>Q2</b> 14 6	<b>Q3</b> 0 9	<b>Q4</b> 0 7	<b>OT</b> 0 0	PTS. 21 22	
MIA SD MIA SD MIA SD SD SD	1 2 2 2 2 2 2 3 3 4	2:24 10:36 7:21 2:47 :27 6:54 2:42 :35		Carney 2 Jackson Carney 2 Williams Parmale Means 2	20 yd fiel 9 yd pas 21 yd fiel 3 16 yd p e tackled 24 yd run	d goal [ s from   d goal [ ass fron   by R. D   (Carne	15-72] Marino 9-70] n Marin Javis fo y kick) [	(Stoyano io (Stoyar r a Safety 8-54]	vich kick) [9-79] vich kick) [6-52] novich kick) [9-70] kick) [10-61]
Attendance	- 633	81							

SD 3 2:42 SD 4 :35 Attendance — 63,381	Means 24 y	rd run (Carney kick)   pass from Humphrie		[10-61]		CHARGES IN DOL	ANI CONTRACTOR
Team Statistics TOTAL FIRST DOWNS Rushing Passing Penalty THIRD DOWN EFFICIENCY TOTAL NET YARDS TOTAL Plays Avg. Per Play NET YARDS RUSHING Attempts Avg. Per Rush NET YARDS PASSING Sacks-Lost Gross Vds. Passing ATTCOMP-INT Avg. Per Play	5-1(	17 2 12 3 0-50% 9-1 282 47 6.0 26 8 3.3 256 1-6 262	hargers 28 12 15 1 1 17-53% 466 85 5.5 202 40 5.1 264 2-12 276 3-28-2 5.9	Team Statistics (cont PUNTS - NoAvg. Blocked TOTAL RETURN YARD: NoYds. Punt Re NoYds. Link. Retu. PENALTIES - NoYds. FUMBLES - NoLost TOUCHDOWN'S Rushing Passing Returns EXTRA POINTS M-A FIELD GOALS M-A FINAL SCORE TIME OF POSSESSION	turns Returns	Miami 5-45.2 0 140 1-14 5-112 2-14 7-47 1-0 3 0 3 0 3-3 0-1 21 20:40	Chargers 2-435 0 102 2-14 5-88 0-80 0-67 2-1 1 0 2-2 2-2 39:20
	MIAMI				CHARG	ERS	
<b>Rushing</b> Parmalee Craver	Att. Yds. 7 16 10	Avg. Long 2.3 13 10.0 10	0	Rushing Means Bieniemy Culver Harmon Jefferson Humphries	Att. 24 4 6 3 1 2	Yds. Avg. 139 5.8 33 8.3 14 2.3 12 4.0 3 3.0 1 0.5	24t 1 17 0 6 0 6 0 3 0
Passing Att. Marino 38	Comp. Yds. 262	<b>S-L TD L</b> o	g. <b>HI</b>		<b>tt. Comp.</b> 43 28	<b>Yds. S-L</b> 276 2-12	<b>TD Lg. HI</b> 1 18 2
Receiving Jackson Fryar McDuffie Craver Parmalee Williams Saxon	No. 8 5 5 2 2 1	Yds. Long 109 31 70 24 46 13 8 5 8 5 16 16t 5	TD 2 0 0 0 0 1 0 0 0 0 0 0 0 0 0 0 0 0 0 0	Receiving Harmon Seay Martin Jefferson Means Culver Pupunu	N	7 57 6 61 5 62 3 44 3 16 2 23 2 13	Long TD  15 0  15 1  15 0  16 0  6 0  18 0  13 0
<b>Interceptions</b> Smith Stewart	<b>No.</b> 1 1	Yds. Long 14 14 0 0	<b>TD</b> 0 0	<b>Interceptions</b> None	N	lo. Yds.	Long TD
Punting No Kidd	o. Yds. Avg 5 226 45.2		Long 59	Punting Wagner	No. Yds. 2 87	<b>Avg. TB</b> 43.5 0	I-20 Long 1 51
Punt Returns McDuffie	No. FC	Yds. Long 14 14	TD	Punt Returns Coleman Gordon	No.	FC Yds. 0 14 1 0	Long TD
<b>Kickoff Returns</b> McDuffie Spikes Williams	<b>No.</b> 3 1 1	<b>Yds.</b> Long 87 42 18 18 7 7	<b>TD</b> 0 0 0	<b>Kickoff Returns</b> Coleman Harmon Bieniemy	N	3 57 1 18 1 13	Long TD 21 0 18 0 13 0
w		LG C	OFFENSIVE RG	RT TE	WR		FB RB
Miami Fry Chargers Jeffe		Sims Dellenba Davis Hall	ch Weidn Cocoz				axon Parmalee upunu Means
	DE DE	DT	DEFENSIVE		CD.	CD.	
Miami	DE DT Tross Bowens Viims Lee	Klingbeil Co	ileman Be	<b>LB LB LB</b> vavers Cox Solom riggs Gibson Seau		Brown St	SS FS ewart Atkins rington Richard




#### 1992 AFC Divisonal Playoffs Miami Dolphins 31, San Diego Chargers 0 Sunday, January 10, 1993 - Joe Robbie Stadium (Miami, FL)

The Chargers history-making season ended with a 31-0 loss to the Miami Dolphins in Joe Robbie Stadium. Intermittent downpours and a soggy field slowed both teams early as each squad was forced to punt on their first four series. The second quarter proved disastrous for San Diego. Stan Humphries was intercepted three times with each leading to a Dolphins touchdown and a 21-0 halftime lead for Miami. San Diego also suffered a fumbled snap on a punt attempt in the period. The Chargers could not get on track in the second half either, as Miami chalked up 10 more points and forced two more San Diego turnovers. The Chargers' defense was on the field most of the game (37:08). Junior Seau recorded a personal-best 19 tackles in the game. The Dolphins special teams put the Chargers in poor field position on

back on its own five-, six-, four- and 15-yard lines.





8:19

MIA

Attendance — 72,625

Paige 1 yd pass from Marino (Stoyanovich kick) [9-48] Jackson 9 yd pass from Marino (Stoyanovich kick) [2-37] Jackson 30 yd pass from Marino (Stoyanovich kick) [4-42] Stoyanovich 22 yd field goal [12-60] Craver 25 yd run (Stoyanovich kick) [6-53]

											8	SOLPHINS IN. CO	was ==	
Team Statistics TOTAL FIRST DO' Rushing Passing Penalty THIRD DOWN EF TOTAL NET YARE TOTAL Plays Avg. Per Pla' NET YARDS RUSH Attempts Avg. Per Rus NET YARDS PASS Sacks-Lost Gross Yds. F. ATT-COMP-INT. Avg. Per Pla'	FICIENCY y y HING sh SING	(	3-15	10 3 7 0 -20% 202 62 3.3 70 16 4.4 1.32 1-8 1.40 -18-4 2.9	7-17	18 9 0 -41% 324 69 4.7 157 40 3.9 167 0-0 167 -17-0 5.8		Team Statistics PUNTS - NoAve Blocked TOTAL RETURN NoYds. Fix NoYds. Ini PENALTIES - No. TOUCHDOWNS Rushing Passing Passing Returns EXTRA POINTS . FIELD GOALS M FINAL SCORE TIME OF POSSE!	J. YARDS Int Return t. Returns -Yds. Lost W-A		6	rgers -46.3 0 143 1-7 5-136 0-0 4-39 3-1 0 0 0 0-0 0-0 0-0 0 22:52		Miami 3-41.0 0 93 5-45 1-18 4-30 0-0 3-1 4 1 3 0 4-4 1-1 31 37:08
		CHAR	GERS							MIA	MI			
<b>Rushing</b> Bieniemy Butts Humphries Harmon		4 7 1 4	<b>Yds.</b> 26 25 10 9	Avg. 6.5 3.6 10.0 2.3	14 10 10 4	<b>TD</b> 0 0 0 0		Rushing Craver Humphrey Parmalee Clayton Mitchell Saxon		8 23 5 1 2	Yds. 72 71 18 0 -1 -3	9.0 3.1 3.6 0.0 -1.0 -1.5	25 15 6 0 -1	TD 1 0 0 0 0 0 0
<b>Passing</b> Humphries Kidd	<b>Att.</b> 44 1	Comp. 18 0	<b>Yds.</b> 140 0	<b>S-L</b> 1-8 0-0	<b>TD Lg.</b> 0 18 0 0	<b>HI</b> 4 0		<b>Passing</b> Marino	<b>Att.</b> 29	<b>Comp.</b> 17	<b>Yds.</b> 167	<b>S-L</b> 0-0	<b>TD Lg</b> 3 30	. <b>HI</b>
Receiving Harmon Walker Lewis A. Miller Jefferson Butts		N	9 3 2 2 1	Yds. 73 33 12 12 10 0	Long 18 14 6 6 10	TD 0 0 0 0 0 0 0 0 0 0 0		Receiving Paige Jackson Humphrey Duper Craver		N	5 4 4 3	Yds. 14 53 30 57 13	4 30 20 28 13	1 2 0 0
<b>Interceptions</b> None		N	lo.	Yds.	Long	TD		Interceptions Vincent Oliver Cox		N	2 1 1	<b>Yds.</b> 2 21 7	Long 2 21 7	<b>TD</b> 0 0
Punting	No		Avg.			Long		Punting	No		Avg.		I-20	Long
Kidd		7 324	46.3	_	0	55		Roby		8 328	41.0	_	. 4	51
Punt Returns Lewis		No.	<b>FC</b> 2	<b>Yds.</b> 7	Long 7	<b>TD</b>		Punt Returns Miller		<b>No.</b> 5	<b>FC</b>	<b>Yds.</b> 45	Long 12	<b>TD</b> 0
<b>Kickoff Returns</b> Lewis Bieniemy Pupunu		N	4 1 1	Yds. 111 14 11	38 14 11	<b>TD</b> 0 0 0		<b>Kickoff Returns</b> Craver	5	N	l <b>o.</b> 1	<b>Yds.</b> 18	Long 18	<b>TD</b> 0
Chargers Miami	<b>W</b> Mil Dup	ler Sv	<b>LT</b> vayne Vebb	<b>LG</b> Moten Sims	C Hall Uhlenhake	R	SIVE S RG Vichards albreat		<b>TE</b> Young Jackson	WR Lewis Clayton	<b>QE</b> Humpl Marii	nries Wa	<b>FB</b> alker aige Hu	<b>RB</b> Butts umphrey
Chargers Miami	Gro	<b>DE</b> ssman iross k	<b>DT</b> Lee Jingbeil	<b>DT</b> Wint Colem	<b>D</b> er O'N	<b>E</b> Jeal	SIVE S LI Rolli Grim	ing Plummer	<b>LB</b> Seau Cox	<b>CB</b> Byrd Vincent	<b>CB</b> Blaylo Brov	ock Fie	SS elds liams	<b>FS</b> Richard Oliver

Team Statistics

TOTAL FIRST DOWNS

Rushing

Passing



#### 1992 AFC Wild Card Playoffs San Diego Chargers 17, Kansas City Chiefs 0 Saturday, January 2, 1993 - Jack Murphy Stadium (San Diego, CA)

San Diego defeated the Kansas City Chiefs, 17-0, in the AFC Wild Card playoffs in San Diego's Jack Murphy Stadium. It marked the first shutout in the history of Wild Card games. It was also the first shutout by the Chargers over Kansas City and the first time the Chiefs were shut out in a non-strike game since 1985. The two defensive powerhouses battled to a scoreless half. The Chargers gained 130 total yards to the Chiefs' 122 yards in the half, but were sacked four times for 47 yards in losses. San Diego scored first when Marion Butts dashed up the middle a career-long 54 yards for a touchdown. On the Chiefs first play of their next possession, a tipped pass by **Blaise Winter** was intercepted by Leslie O'Neal to set up a 34-yard John Carney field goal. Up 10-0

in the fourth quarter, the Chargers put together an 11-play, 91-yard drive and culminated the series with a five-yard scoring plunge by **Steve Hendrickson**. The Chargers gained 192 yards on the ground, the second-most productive effort of the 1992 season. The defense harassed the Chiefs passing game causing two interceptions and sack-ing **Dave Krieg** seven times to tie a

season high. Burt Grossman had two-and-a-half sacks and O'Neal and Shawn Lee each had two.

Team Statistics (cont.)

TOTAL RETURN YARDS

PENALTIES - No.-Yds. FUMBLES - No.-Lost

TOUCHDOWNS Rushing Passing Return

RT

Baldinger

Thompson

LB

Simien

Plummer

**DEFENSIVE STARTERS** 

LB

Martin

Rolling

DE


Griffin

O'Neal

No.-Yds. Punt Returns

No.-Yds. Kickoff Returns No.-Yds. Int. Returns

PUNTS - No.-Avg. Blocked



Chargers

6-44.2

78 4-35

0-0

2-43

Kansas City

8-45.0

72 2-5 1-5

0-0

7-62

	-			<b>Q2</b> 0 0	<b>Q3</b> 0 10	<b>Q4</b> 0 7	<b>OT</b> 0 0	<b>PTS.</b> 0 17	
SD SD SD Attendance	3 3 4 = - 60,6	5:53 3:33 4:57 81		Butts 54 yd run (Carney kick) [4-74] Carney 34 yd field goal [4-9] Hendrickson 5 yd run (Carney kick) [11-9					

Kansas City

Chargers

18

8

Penalty THIRD DOWN EFF TOTAL NET YARD: Total Plays Avg. Per Play NET YARDS RUSH Attempts Avg. Per Rusl NET YARDS PASSI Sacks-Lost Gross Yds. Pa ATTCOMP-INT. Avg. Per Play	S IING h NG assing			2 -29% 251 60 4.2 61 19 3.2 190 7-43 233 16-2 4.6		3 -39% 342 63 5.4 192 35 5.5 150 5-49 199 14-0 5.4	No. No. PENALTII FUMBLE TOUCHE Rus Pas Ret EXTRA P FIELD GC FINAL SC
		KANSAS	CITY				
<b>Rushing</b> Williams McNair Krieg Word		Att. 12 3 2 2	<b>Yds.</b> 35 18 4 4	2.9 6.0 2.0 2.0	<b>Long</b> 8 6 3 3	<b>TD</b> 0 0 0 0 0	Rushing Butts Bieniemy Harmon Hendrick Bernstine Humphri
<b>Passing</b> Krieg	<b>Att.</b> 34	Comp.	Yds. 233	<b>S-L</b> 7-43	<b>TD Lg.</b> 0 28	<b>HI</b>	Passing Humphri
Receiving Bicden McNair Davis Hargain M. Smith Williams Cash	T		4 4 3 2 1 1	Yds. 78 35 30 46 28 11 5	Long 24 13 13 24 28 11 5	TD 0 0 0 0 0 0 0 0 0 0 0 0 0 0 0 0 0 0 0	Receivin Harmon Walker Miller Butts Lewis Brennan Bieniemy
<b>Interceptions</b> None		N	o.	Yds.	Long	TD	Intercep Carringto O'Neal
<b>Punting</b> Barker	<b>No.</b> 8		<b>Avg.</b> 45.0	<b>TB</b> 0	I-20	Long 54	Punting Kidd
Punt Returns Carter Mincy	Ü	No. 1 1	FC 1 1	Yds.	Long	<b>TD</b> 0 0	Punt Ret Byrd Lewis
<b>Kickoff Returns</b> Carter		N	l <b>o.</b> 1	<b>Yds.</b> 5	Long 5	<b>TD</b> 0	<b>Kickoff</b> None
Kansas City Chargers	В	<b>WR</b> irden Miller	<b>LT</b> Alt Swayne	<b>LG</b> Szott Moter	<b>C</b> Baat	RC Lut	z Baldir

DE

Smith

Grossman

DT

Phillips

l ee

DT

Saleaumua

Winter

EXTRA POINTS M-A FIELD GOALS M-A FINAL SCORE TIME OF POSSESSIO	N		3	0-0 0-0 0-0 0 80:14		2-2 1-2 17 29:46
		CHARG	ERS			
Rushing Butts Bieniemy Harmon Hendrickson Bernstine Humphries		Att. 15 13 4 1 1	Yds. 119 38 27 5 3	7.9 2.9 6.8 5.0 3.0 0.0	Long 54t 6 10 5t 3	0
Passing At Humphries 2	t <b>t.</b> 23	Comp. 14	<b>Yds.</b> 199	<b>S-L</b> 5-49	TD Lg 0 44	
Receiving Harmon Walker Miller Butts Lewis Brennan Bieniemy		N	0. 4 3 2 2 1 1	Yds. 21 60 58 17 39 8 -4	9 33 44 9 39 8 -4	TD 0 0 0 0 0 0 0 0 0 0 0 0 0 0 0 0 0 0 0
<b>Interceptions</b> Carrington O'Neal		N	0. 1 1	<b>Yds.</b> 40 3	<b>Long</b> 40 3	<b>TD</b> 0 0
<b>Punting</b> Kidd	<b>No.</b>	<b>Yds.</b> 265	<b>Avg.</b> 44.2	<b>TB</b>	<b>I-20</b> 5	Long 53
<b>Punt Returns</b> Byrd Lewis		<b>No.</b> 0 4	<b>FC</b> 3 0	<b>Yds.</b> 0 35	<b>Long</b> 0 14	<b>TD</b> 0 0
<b>Kickoff Returns</b> None						

WR

Davis

Lewis

CB

Lewis

Byrd

QB

Krieg

Humphries

CB

Ross

Blaylock

FΒ

Williams

Walker

SS

Bayless

Fields

RB

McNair

Butts

FS

Mincy

Richard

TE

Hayes

Young

LB

Thomas

Seau

Kansas City

Chargers



#### 1982 AFC Divisional Playoffs Miami Dolphins 34, San Diego Chargers 13 Sunday, January 16, 1983 - Orange Bowl (Miami, FL)

on to victory.

San Diego and Miami met for the second-straight year in the playoffs with the Dolphins turning the outcome around, winning 34-13. The game matched San Diego, with the league's top offense averaging 450.4 yards a game, versus Miami and the NFL's top defense, allowing 256.9 yards a game. Miami took a 24-0 lead in the second quarter as

San Diego did the year before in the first quarter. San Diego tightened the score on a 28-yard touchdown pass from **Dan Fouts** to **Charlie Joint** and a one-yard touchdown run by **Chuck Muncie**, but it wasn't enough as the Dolphins marched

Quarters		<b>Q1</b> 0 7	<b>Q2</b> 13 20	<b>Q3</b> () ()	<b>Q4</b> 0 7	<b>OT</b> 0 0	PTS. 13 34	
1 2 2 2 2 2 2 2 2 4	6:52 1:28 4:31 7:15 11:14 13:55 14:38 :42		Franklin Lee 6 y Von Sch Joiner 2 Von Sch Muncie	n 3 yd ru d pass f namann 28 yd pa namann 1 yd ru	in (Von rom W 24 yd iss fron 23 yd n (Beni	Scham oodley field go n Fouts field go rschke	nann kick) (Von Sch oal [7-30] s (kick faile oal [7-70] kick) [5-7	[13-89] amann kick) [7-23] ed) [3-28] '6]
20 71	202							
	1 2 2 2 2 2 2 2 2 2	1 6.52 2 1:28 2 4:31 2 7:15 2 11:14 2 13:55 2 14:38	1 6:52 2 1:28 2 4:31 2 7:15 2 11:14 2 13:55 2 14:38 4 :42	0 13 0 7 20 1 6:52 Moore 2 1:28 Franklir 2 4:31 Lee 6 y 2 7:15 Von Sci 2 11:14 Joiner 2 2 13:55 Von Sci 2 14:38 Muncia 4 :42 Woodle	1 6:52 Moore 3 yd pas 2 1:28 Franklin 3 yd ru 2 4:31 Lee 6 yd pass f 2 7:15 Von Schamann 2 11:14 Joiner 28 yd pa 2 13:55 Von Schamann 2 14:38 Muncie 1 yd ru 4 :42 Woodley 7 yd r	0 13 0 0 7 1 6:52 Moore 3 yd pass from 2 1:28 Franklin 3 yd run (Von 2 4:31 Lee 6 yd pass from W 2 7:15 Von Schamann 24 yd 2 11:14 Joiner 28 yd pass fron 2 13:55 Von Schamann 23 yd 2 14:38 Muncie 1 yd run (Von 4 '42 Woodley 7 yd run (Von	1 6:52 Moore 3 yd pass from Wood 2 1:28 Franklin 3 yd run (Von Scham 2 4:31 Lee 6 yd pass from Woodley 2 7:15 Von Schamann 24 yd field gr 2 11:14 Joiner 28 yd pass from Fout 2 13:55 Von Schamann 23 yd field gr 2 14:38 Muncie 1 yd run (Benirschke 4 :42 Woodley 7 yd run (Von Scha	1 6:52 Moore 3 yd pass from Woodley (Von Sch 2 1:28 Franklin 3 yd run (Von Schamann kick) 2 4:31 Lee 6 yd pass from Woodley (Von Sch 2 7:15 Von Schamann 24 yd field goal [7-30] 2 11:14 Joiner 28 yd pass from Fouts (kick fail 2 13:55 Von Schamann 23 yd field goal [7-70] 2 14:38 Muncie 1 yd run (Benirischke kick) [5-74] 4 :42 Woodley 7 yd run (Von Schamann kick



MIA 4 :42 Attendance — 71,383	Woodley /	yd run (Von Schai	mann kick) [ł	8-62]	DOLANG VS. CHARGER + VINISHES AN	_
Team Statistics TOTAL FIRST DOWNS Rushing Passing Penalty THIRD DOWN EFFICIENCY TOTAL NET YARDS Total Plays Avg. Per Play NET YARDS RUSHING Attempts Avg. Per Rush NET YARDS PASSING Sacks-Lost Gross Vds. Passing ATTCOMP-INT. Avg. Per Play	4-11	17 5 9 3 1-37% 7-1 241 54 4.5 73 17 4.3 168 3-23 191	Miami 29 15 11 3 4-50% 413 80 5.2 214 56 3.8 199 1-16 215 3-18-1 8.3	Team Statistics (cont.) PUNTS - NoAvg. Blocked TOTAL RETURN YARDS NoYds. Funt Returns NoYds. Kickoff Returns NoYds. Kickoff Returns PENALTIES - NoYds. FUMBLES - NoLost TOUCHDOWNS Rushing Passing Returns EXTRA POINTS M-A FIELD GOALS M-A FINAL SCORE TIME OF POSSESSION	3-16 2 7-93 3-1 1-18 5-1 7-62 6-3 3-2 2 1 1 0 1-2 4 0-0 2	0.3 0 98 9-4 40 54 70 1-1 4 2 0 1-4 1-2 34
	CHARGERS			МІ	AMI	
Rushing Muncie Brooks Cappelletti Fouts	Att. Yds. 12 56 3 9 1 5 1 3	<b>Avg. Long</b> 4.7 16 3.0 5 5.0 5 3.0 3	0	Rushing         Att.           Franklin         23           Nathan         19           Bennett         7           Woodley         3           Orosz         1           Vigorito         1           Jersen         2	Yds.         Avg.         Long         1           96         4.2         11           83         4.7         13           14         2.0         12           14         4.7         7t           11         11.0         11           2         2.0         2           -6         -3.0         -3	1 0 0 1 0 1 0
Passing Att. Fouts 34	Comp. Yds. 191	<b>S-L TD Lg</b> 3-23 1 2		Passing Att. Comp. Woodley 22 17 Nathan 1 1	<b>Yds. S-L TD Lg.</b> 195 1-16 2 53 20 0-0 0 20	<b>HI</b> 1 0
Receiving Muncie Chandler Brooks Sievers Joiner Winslow Holohan	No. 6 2 2 1 1	Yds. Long 53 18 38 22 25 14 21 16 28 28t 18 18 8 8	TD 0 0 0 0 1 0	Receiving Nathan Hardy Cefalo Vigorito Harris Lee Moore	No. Yds. Long 1 8 55 10 3 45 20 2 69 53 2 22 17 1 15 15 1 6 6t 1 3 3t	TD 0 0 0 0 0 0 0 1 1 1
<b>Interceptions</b> Fox	<b>No.</b> 1	<b>Yds. Long</b> 18 18	<b>TD</b> 0	Interceptions Small G. Blackwood McNeal L. Blackwood	No. Yds. Long 1 1 16 16 2 19 19 1 20 20 1 -1 -1	0 0 0 0
Punting No. Buford 4			Long 50	Punting No. Yd: Orosz 3 12		<b>ng</b> 41
Punt Returns Brooks	No. FC 3 0	Yds. Long 16 10	<b>TD</b> 0	Punt Returns No. Vigorito 2 Kozlowski 0		<b>TD</b> 0
<b>Kickoff Returns</b> Brooks Sievers Bauer	<b>No.</b> 5 1	<b>Yds.</b> Long 78 24 15 15 0 0	<b>TD</b> 0 0 0	<b>Kickoff Returns</b> Walker Hill	No. Yds. Long 1 2 28 17 1 12 12	<b>TD</b> 0 0
WR Chargers Joiner Miami Harris	Shields Wilk	.G C ierson Macek nenberg Stephens	<b>RG</b> White			<b>RB</b> uncie lardy
Chargers Jones Miami Bokamper		DT DE Kelcher Ferguso Betters Brudzins	<b>LB</b> n Lowe	ESTARTERS  LB  LB  Thrift  Lewis  Rhone  Gordon  Small  McNi		FS Fox wood



#### 1982 AFC Wild Card Playoffs San Diego Chargers 31, Pittsburgh Steelers 28 Sunday, January 9, 1983 - Three Rivers Stadium (Pittsburgh, PA)

The Chargers, the fifth-seeded AFC team in the Super Bowl Tournament, played the opening round of the playoffs on the road for the first time, facing the AFC's fourth-seeded team, Pittsburgh. Trailing 14-3 with 4:54 remaining in the first quarter, the Chargers took a 17-14 lead into the locker room at halftime on the strength of an 18-yard **James** Brooks touchdown run and a 10-yard scoring pass from **Dan Fouts** to **Eric Sievers.** With 14:10 remaining in the game, Fouts threw an eightyard touchdown strike on fourth down to Kellen Winslow to move mounted its winning drive, an eight-play, 64-yard march that climaxed when Fouts hit Winslow on a screen pass that Winslow carried 12 yards to victory. The workhorse of the Chargers' offense was **Chuck** Muncie, who gained 126 yards on 25 attempts. It was Muncie's third-straight 100 yard performance and second-straight against the league's number one rated run defense. Fouts threw for 333 yards against the Steelers, his fifth career GAMEDAY

300-yard effort in the playoffs.

Some by Quarters	San Die	go within f	four poin	ts at	28-24. W	/ith 3:5!	9 left to	play, s	San Diego			CAMEDAI
SD   1   4:50   Benirschke 25 yd field goal [11-91]     PIT   1   10:06   Bradshaw 1 yd run (Anderson kick) [9-71]     SD   2   0:06   Brooks 18 yd run (Benirschke kick) [11-80]     SD   2   14:32   Sievers 10 yd pass from Fouts (Benirschke kick) [7-64]     PIT   3   4:48   Cunningham 2 yd pass from Bradshaw (Anderson kick) [8-74]     PIT   4   5:50   Stallworth 9 yd pass from Bradshaw (Anderson kick) [10-86]     SD   4   6:18   Winslow 8 yd pass from Fouts (Benirschke kick) [5-29]	Chargei	'S		<b>Q1</b> 3 14	<b>Q2</b> 14 0	<b>Q3</b> 0 7		<b>OT</b> 0 0	31			
	SD PIT SD SD PIT PIT SD	1 1 2 2 2 3 4 4 4	4:50 10:06 :06 14:32 4:48 :50 6:18		Benirsch Bradsha Brooks Sievers Cunning Stallwo Winslow	hke 25 gaw 1 yd 18 yd ro 10 yd p gham 2 rth 9 yd w 8 yd g	yd field run (Ai un (Ber ass fro yd pass pass fro ass fro	goal ( nderso iirschke m Fout s from rom Br im Fou	11-91] n kick) [9- e kick) [11 ts (Benirsc Bradshaw adshaw (/ ts (Benirsc	71] 80] Ike kick) [7-64] (Anderson kick) [8-74] Inderson kick) [10-86] Inke kick) [5-29]	)	SAN DIGO CHARGES SAN DIGO CHARGES PITSBURGH STELES AT Trees Rem Delan 114

PIT 5 4:46 PIT 6 6:18 SD 4 14:00 Attendance — 53,546	Stallworth 9 yo Winslow 8 yd	yu pass from Bradshaw (And d pass from Bradshaw (And pass from Fouts (Benirschl pass from Fouts (Benirschl	derson kick) [10-86] ke kick) [5-29]	At Treas Rose	r Station 11.50
Team Statistics TOTAL FIRST DOWNS RUSHING Passing Passing Penalty THIRD DOWN EFFICIENCY TOTAL NET YARDS Total Plays Avg. Per Play NET YARDS RUSHING Attempts Avg. Per Rush NET YARDS PASSING Sacks-Lost Gross Yds. Passing ATTCOMP-INT. Avg. Per Play	9-14-64 47 6 14 2 5 33 0 33 42-21-	29	Team Statistics (cont.) PUNTS - NoAvg. Blocked TOTAL RETURN YARDS NoYds. Punt Returns NoYds. Nit. Returns NoYds. Nit. Returns PENALTIES - NoYds. FUMBLES - NoLost TOUCHDOWNS Rushing Passing Returns EXTRA POINTS M-A FIELD GOALS M-A FINAL SCORE TIME OF POSSESSION	Chargers 1-48.0 79 0-0 3-36 2-43 3-2 4 1 3 0 4-4 1-1 31 30:23	Pittsburgh 2-32.5 0 102 1-12 5-90 0-0 6-54 1-0 4 1 2 1 4-4 0-0 28 29:37
B 1:	CHARGERS		CINCIN		
<b>Rushing</b> Muncie Brooks Cappelletti	Att. Yds. 25 126 5 20 1 0	Avg.         Long         TD           5.0         17         0           6.7         18t         1           0.0         0         0	Rushing         Att.           Harris         10           Pollard         9           Hawthorne         2           Bradshaw         2	<b>Yds. Avg.</b> 35 3.5 47 5.2 3 1.5 12 6.0	TD 7 0 18 0 2 0 11 1
Passing Att. 0 Fouts 42	Comp. Yds. S- 27 333 0-		Passing Att. Comp. Bradshaw 39 28	<b>Yds. S-L</b> 325 0-0	<b>TD Lg. HI</b> 2 40 2
Receiving Chandler Winslow Joiner Sievers Muncie Fitzkee Brooks Cappelletti	2 1 1 1 1	24 33 0		No. Yds. 11 71 8 116 5 55 2 29 1 40 1 14	Long TD  17 0  22 1  16 1  20 0  40 0  14 0
<b>Interceptions</b> Laird Allen	No. Yd	ls. Long TD 85 35 0 8 8 0	Interceptions N None	o. Yds.	Long TD
<b>Punting</b> No. Buford 1	<b>Yds. Avg.</b> 48.0	<b>TB I-20 Long</b> 0 0 48	<b>Punting No. Yds.</b> Goodson 2 65	<b>Avg. TB</b> 32.5 0	<b>I-20 Long</b> 1 45
<b>Punt Returns</b> Brooks	No. FC 0 1	Yds. Long TD	Punt Returns No. Woods 1	<b>FC</b> Yds. 12	<b>Long TD</b> 12 0
<b>Kickoff Returns</b> Brooks	<b>No.</b> Yd	<b>Is. Long TD</b>	Kickoff Returns N Abercrombie Pollard	o. Yds. 4 72 1 18	<b>Long TD</b> 24 0 18 0
WR	LT L		E STARTERS RT TE WR	QB FE	B RB
Chargers Joiner Pittsburgh Stallworth	Shields Wilke Pinney Wol	erson Macek White Ifley Webster Courson	Washington Winslow Chandler	Fouts Cappe Bradshaw Polla	elletti Muncie

Pittsburgh	Stallworth	Pinney	Wolfley	Webster	Lourson	Brown	Cunningham	i Swann	Bradshaw	Pollard	Hamis
Chargers Pittsburgh	<b>DE</b> Jones Goodman	<b>DT</b> Johnson Dunn	<b>DT</b> Kelcher Nelson	<b>DEFI DE</b> Ferguson Ham	ENSIVE STA LB Lowe Lambert	RTERS LB Thrift Toews	<b>LB</b> King Cole	<b>CB</b> Williams Woodruff	<b>CB</b> Allen Blount	<b>SS</b> Laird Shell	<b>FS</b> Fox Johnson



# 1981 AFC Championship Game Cincinnati Bengals 27, San Diego Chargers 7 Sunday, January 10, 1982 - Riverfront Stadium (Cincinnati, OH)

The Chargers lost to Cincinnati in the AFC Championship game on the coldest day in NFL history. Temperature in Cincinnati dipped to nine-degrees-below-zero with the wind chill factor measuring 59-below zero. Cincinnati won the coin toss and elected to kick off, forcing San Diego to go into the wind in the first quarter. The Bengals moved ahead 10-0 before the teams switched directions in the second period and the Chargers scored on their first possession on a 33-yard screen pass from **Dan Fouts** to **Kellen Winslow**, and Cincinnati led 17-7 at half-time. The Chargers were the statistical leaders in the first half but the

turnovers within the Bengals' 33-yard line proved the difference. San Diego turned the ball over to start the third quarter leading to another Cincinnati score, and a three-yard touchdown pass from **Ken Anderson** to **Don Bass** culminated an 8.08 drive in the final period to clinch the Bengals victory. **Wes Chandler** led all receivers with six catches for 79

yards and **Chuck Muncie** led all rushers with 23 carries and 94

	e statistical leaders in the first half, but three	yards.
Score by Quarters Chargers Cincinnati	Q1 Q2 Q3 Q4 OT PTS. 0 7 0 0 0 7 10 7 3 7 0 27	GA ES
CIN 1 6:55 CIN 1 7:54 SD 2 1:26 CIN 2 5:03 CIN 3 7:13 CIN 4 8:08 Attendance — 46,302	Breech 31 yd field goal [10-51] Harris 8 yd pass from Anderson (Breech I Winslow 33 yard pass from Fouts (Benirs Johnson 1 yd run (Breech kick) [7-55] Breech 38 yd field goal [8-39] Bass 3 yd pass from Anderson (Breech ki	thke kick) [6-55]

Attendance 10,502				
Team Statistics TOTAL FIRST DOWNS Rushining Passing Penalty THIRD DOWN EFFICIENCY TOTAL NET YARDS Total Plays Avg. Per Play NET YARDS RUSHING Attempts Avg. Per Rush NET YARDS PASSING Sacks-Lost Gross Yds. Passing ATT-COMP-INT. Avg. Per Play	Chargers 18 11 7 0 5-12-42% 3001 61 4,9 128 31 4,1 173 2-12 185 28-15-2 5.8	Cincinnati  19 8 11 0 5-11-46% 318 5-9 5.4 143 36 3.9 175 0-0 175 23-15-0 7.6	Team Statistics (cont.) PUNTS - NoAvg. Blocked TOTAL RETURN YARDS NoYds. Punt Returns NoYds. Nickoff Returns NoYds. Int. Returns PENALTIES - NoYds. FUMBLES - NoLost TOUCHDOWNS Rushing Passing Returns EXTRA POINTS M-A FIELD GOALS M-A FINAL SCORE TIME OF POSSESSION	Chargers         Cincinnati           2-29.5         3-30.6           0         0           139         64           1-7         0-0           7-132         1-40           0-0         2-24           4-15         3-25           4-2         3-1           1         3           0         1           1         2           0         0           1-1         3-3           0-2         2-2           7         27           29:42         30:18
	CHARGERS		CINCIN	NATI
<b>Rushing</b> Muncie Brooks Fouts Cappelletti	Att.         Yds.         Avg.           23         94         4.1           6         23         3.8           1         6         6.0           1         5         5.0	Long TD 11 0 9 0 6 0 5 0	RushingAtt.Johnson21Anderson5Alexander9Collinsworth1	Yds.         Avg.         Long         TD           80         3.8         11         1           39         7.8         13         0           22         2.4         4         0           2         2.0         2         0
<b>Passing Att.</b> Fouts 28	Comp. Yds. S-L 15 185 2-12	<b>TD Lg. HI</b> 1 33t 2	PassingAtt.Comp.Anderson2214Thompson11	<b>Yds. S-L TD Lg. HI</b> 161 0-0 2 19 0 14 0-0 0 14 0
Receiving Chandler Winslow Joiner Brooks Sievers	No. Yds. 6 79 3 47 3 41 2 5 1 13	Long TD  25 0  33t 1  21 0  4 0  13 0	Receiving N Ross Alexander Collinsworth Curtis Johnson Harris Bass	o. Yds. Long TD 5 69 19 0 2 25 16 0 2 28 16 0 2 28 15 0 1 14 14 0 1 8 8t 1 1 3 3t 1
<b>Interceptions</b> None	No. Yds.	Long TD	<b>Interceptions N</b> Kemp Breeden	o.         Yds.         Long         TD           1         24         24         0           1         0         0         0
<b>Punting</b> No. Roberts 2	<b>Yds. Avg. TB</b> 59 29.5 0	<b>I-20 Long</b> 0 32	<b>Punting No. Yds.</b> McInally 3 92	<b>Avg. TB I-20 Long</b> 30.6 0 0 35
<b>Punt Returns</b> Chandler	<b>No. FC Yds.</b> 1 0 7	Long TD	<b>Punt Returns No.</b> None	FC Yds. Long TD
<b>Kickoff Returns</b> Brooks Beaudoin Shaw	No. Yds. 4 87 2 38 1 7	<b>Long TD</b> 36 0 19 0 7 0	<b>Kickoff Returns N</b> Verser	o. Yds. Long TD 1 40 40 0
WR Chargers Joiner Cincinnati Collinsworth	<b>LT LG</b> Shields Wilkerson n Munoz Lapham	OFFENSIVE C RG Macek White Bush Montoya	<b>RT TE WR</b> Washington Winslow Chandler	<b>QB FB RB</b> Fouts Muncie Brooks Anderson Alexander Johnson
Chargers Woodcock Cincinnati Edwards	DT DT Johnson Kelcher Whitley Browner	<b>DEFENSIVE DE LB</b> Jones Lowe Harris LeClair	STARTERS LB LB CB Horn King Williams Cameron Williams Breeden	CB SS FS Buchanon Edwards Shaw Riley Kemp Hicks



# 1981 AFC Divisional Playoffs San Diego Chargers 41, Miami Dolphins 38 (OT) Saturday, January 2, 1982 - Orange Bowl (Miami, FL)

The Chargers traveled to Miami's Orange Bowl to face AFC East Division champion Miami and won an epic struggle, 41-38, on a 29-yard **Rolf Benirscke** field goal at the 1352 mark of the first overtime period. San Diego Jumped out to an early 24-0 lead, only to have the Dolphins close the gap under the direction of substitute quarterback **Don Strock**. The score was 24-17 at halftime and in the second half the Dolphins knotted the score at 24 and again at 31 before assuming their first lead, 38-31, on a 12-yard run by **Tony Nathan**. The Chargers took a Dolphin turnover and converted it into a 10-play, 82-yard drive, climaxed by a nine-yard pass from **Dan Fouts** to **James Brooks** with 58 seconds remaining in regulation. A Dolphin 43-yard field goal try with four seconds remaining was blocked by **Kellen Winslow**, forcing the game into

the overtime period. In overtime, both teams had the opportunity to clinch victory on field-goal attempts. Benirschke missed a 27-yard attempt and **Uwe Von Schamann** had his attempt blocked by **Leroy Jones**. The Chargers' game-winning drive was highlighted by receptions of 20 and 29 yards by **Wes Chandler** and **Charlie Joiner**, respectively. **Dan Fouts'** passing performance resulted in records for completions, attempts, and yards in a division playoff, and Winslow's 13 receptions broke the division playoff record of 1.0 receptions, set by Pittsburgh's **John Stallworth** in 1978. Chandler had a 56-yard punt return for a touchdown for the Chargers, the first punt return for a touchdown in an AFC divisional playoff game. The Chargers broke 15 divisional playoff team records and tied two others.

Score by Quarters Chargers Miami			<b>Q1</b> 24 0	<b>Q2</b> 0 17	<b>Q3</b> 7 14	<b>Q4</b> 7 7	<b>OT</b> 3 0	PTS. 41 38			
SD SD SD SD	1 1 1 2	5:11 7:36 11:02 13:29		Muncie : Brooks 8	r 56 yd p 1 yd run 3 yd pass	unt reti (Benirso from F	urn (Ber thke kic outs (Be	nirschke k k) [7-29] enirschke	iick) kick) [3-1]	1]	
MIA MIA	MIA 2 12:15 Rose 1 yd pass from Strock (Von Schamann kick) [7-39]								pass from !	Strock	
MIA         3         4:10         Rose 15 yd pass from Strock (Von Schamann kick)           SD         3         1045         Winslow 25 yd pass from Fouts (Benischke kick)           MIA         3         13:32         Hardy 50 yd pass from Strock (Von Schamann kick)           MIA         4         :07         Nathan 12 yd run (Von Schamann kick) [2:15]           SD         4         14:02         Brooks 9 yd pass from Strock (Von Schamann kick)           SD         0 T         13:52         Brooks 9 yd pass from Strock (Von Schamann kick)           Attendance - 73:735         Beniischke 29 yd field goal [6-74]								nke kick) [6 mann kick) 2-15]	6-60] [6-83]		



G. Blackwood

L. Blackwood

MIA 3 MIA 4 SD 4 SD OT Attendance — 73,7	13:32 :07 14:02 13:52	Nath Broc	ian 12 y iks 9 yd	d run (Vo pass fron	m Strock (Vo n Schamanr n Fouts (Ber d goal [6-74	n kick) [2-1 nirschke kic					P	LAY		S
Team Statistic TOTAL FIRST DOW Rushing Passing Passing Penalty THIRD DOWN EFT TOTAL NET YARDS TOTAL NET YARDS TOTAL Plays Avg. Per Play NET YARDS RUSHI Attempts Avg. Per Rush Sacks-Lost Gross Yds. Pe ATT-COMP-INI Avg. Per Play	ICIENCY NG NG		8-15	rigers 33 10 21 2 -53% 564 85 6.6 149 29 5.1 415 2-18 433 -33-1 7.4	8-16	Alami 25 3 21 1 1-50% 466 78 6.0 78 6.0 78 2.8 2.8 3.88 3.88 3.42 4.17 -30-2 7.8	PUNTS - N Bloo TOTAL RE No No PENALTIE: FUMBLES TOUCHDC Rust Pass Retu EXTRA PC FIELD GO, FINAL SCC	ked YARDS TURN YARDS Yds. Punt Retu Yds. Kickoff Re Yds. Int. Returr S - NoYds NoLost DWNS ning sing urns JINTS M-A ALS M-A	turns		4	rgers -40.3 0 189 2-64 6-90 2-35 8-45 3-3 5 1 5-5 2-4 41 37:44	Š	Miami 5-42.0 0 140 1-12 6-98 1-30 7-44 2-1 5 1 4 0 5-5 1-3 38 36:08
<b>Rushing</b> Muncie Brooks Fouts		CHARG Att. 24 3 2	Yds. 120 19 10	<b>Avg.</b> 5.0 6.3 5.0	Long 18 14 8	<b>TD</b> 1 0 0	Rushing Nathan Franklin Woodley Hill Vigorito			MIAN Att. 14 9 1 3 1	Yds. 48 6 10 8 6	Avg. 3.4 0.7 10.0 2.7 6.0	Long 12t 3 10 4 6	<b>TD</b> 1 0 0 0 0 0
<b>Passing</b> Fouts Muncie	Att. 53 1	Comp. 33 0	<b>Yds.</b> 433 0	<b>S-L</b> 2-18 0-0	<b>TD Lg.</b> 3 47 0	<b>HI</b> 1 0	Passing Strock Woodley	<b>Att.</b> 42 5	2	<b>Comp.</b> 28 2	<b>Yds.</b> 397 20	<b>S-L</b> 0-0 3-29	<b>TD Lg.</b> 4 50 0 15	
Receiving Winslow Joiner Chandler Brooks Muncie Scales				Yds. 166 108 106 31 5	31 39 47 9t 8 17	TD 1 0 0 2 0 0	Receiving Nathan Harris Hardy Rose Cefalo Vigorito Hill	I			0. 8 6 5 4 3 2 2	Yds. 108 106 89 37 62 12	27 30 50t 15t 23 8 2	TD 1 0 1 2 0 0 0 0 0
Interceptions Edwards Buchanon			). 1 1	<b>Yds.</b> 35	<b>Long</b> 35 0	<b>TD</b> 0 0	Intercept Blackwood Small			No	). 1 0	<b>Yds.</b> 8 22	<b>Long</b> 8 22	<b>TD</b> 0 0
<b>Punting</b> Roberts	No.		<b>Avg.</b> 40.3	<b>TB</b> 3	<b>I-20</b>	Long 47	Punting Orosz		<b>No.</b> 5	<b>Yds.</b> 210	<b>Avg.</b> 42.0	<b>TB</b>	<b>I-20</b>	Long 45
<b>Punt Returns</b> Chandler Brooks		<b>No.</b> 1 1	<b>FC</b> 0 1	<b>Yds.</b> 56 8	<b>Long</b> 56t 8	<b>TD</b> 1 0	Punt Retu Vigorito	ırns		<b>No.</b>	<b>FC</b> 0	<b>Yds.</b> 12	Long 12	TD O
<b>Kickoff Returns</b> Brooks Beaudoin			5 1	<b>Yds.</b> 75 15	33 15	<b>TD</b> 0 0	Kickoff R Walker Vigorito Hill	eturns			). 1 4 1	<b>Yds.</b> 18 67 13	18 21 13	<b>TD</b> 0 0
Chargers Miami	WR Joiner Cefalo	<b>LT</b> Shields Giesler		<b>LG</b> Wilkerson auchenberg	<b>C</b> Macek Dennan	RG Whi d Newn	ite Washingt nan Laakso			WR Chandler Moore	<b>QB</b> Fouts Woodle		ncie C	<b>RB</b> appelletti Franklin
Chargers \	<b>DE</b> Noodcock Retters	DT Johnson Raumhow		<b>DT</b> (elcher lerder	<b>DE</b> Jones Brudzinski	LOWE Rhone	Hom H	<b>LB CB</b> King Willian	ms	<b>CB</b> Buchanor Small		SS Edwards Blackwood	l Ris	FS Shaw

Baumbower

Herder

Brudzinski

Rhone

Gordon

Walker

Betters



# 1980 AFC Championship Game Oakland Raiders 34, San Diego Chargers 27 Sunday, January 11, 1981 - Jack Murphy Stadium (San Diego, CA)

Oakland took a 28-7 lead in the first half and then held off a late San Diego bid to beat the Chargers for the American Football Conference championship. On the third play from scrimmage, Raiders quarterback Jim Plunkett had a pass bounce off the hands of his intended receiver, Kenny King, and into the grasp of Raymond Chester, who took the pass in for a 65-yard score. San Diego's nitial drive was halted when John Jefferson slipped on the wet turf and Dan Fouts' pass zipped into the hands of defender Lester Hayes. The Chargers tied the score minutes later on a 48-yard pass from Fouts to Charlie Joiner. Oakland retailated with a 76-yard scoring drive, aided by a Plunkett pass to Cliff Branch for 48 yards and a pass interference penalty. By the end of the first quarter, Oakland led 21-7, and the two quarterbacks had

combined for 314 yards passing. Oakland later scored on a three-yard run by Mark Van Eeghen, making the score 28-7. San Diego scored near the end of the first half on an eight-yard pass from Fouts to Joiner. Rolf Benirschke kicked a 26-yard field goal and Chuck Muncie scored from six yards to narrow Oakland's lead to 28-24 in the third quarter. Oakland then marched 68 and 37 yards to set up two Chris Bahr field goals while running 10:38 off the clock. Trailing 34-24, Fouts took the Chargers 72 yards in 12 plays, getting a field goal from Benirschke that left them one touchdown behind with 6:52 to

play, but Oakland controlled the ball for the final 6:52 and held on

for the victory.

Team Statistics (cont.)



Oakland

**Team Statistics** 



Oakland

4-56.0

6-103

2-41 7-54

35:03

Avg.

3.8

Yds.

TB I-20 Long

Yds.

Yds.

TD

Long

28 55

Long

Long

164

Chargers

2-40.5

140

6-99

6-45

3-3 2-2

24-57

**Lg. HI** 55 2 2 8 0

TD

TD

Long TD

TD

Long TD

16

TOTAL FIRST DOW Rushing Passing Penalty THIRD DOWN EFF TOTAL NET YARDS TOTAL NET YARDS AND FER Play NET YARDS RUSHI Attempts Avg. Per Rush Sacks-Lost Gross Yds. P. ATT-COMP-INT. Avg. Per Play	CICIENCY S ING h NG		9-16	21 8 12 1 5-56% 362 66 5.5 138 42 3.3 224 6-37 261 -14-0 9.3	8-13	26 6 17 7 3 3-62% 434 71 6.1 83 23 3.6 2-13 364 -23-2 7.3	PUNTS - NoAvg Blocked TOTAL RETURN Y NoYds. Ric NoYds. Sic NoYds. Int PENALTIES - No TOUCHDOWNS Rushing Passing Returns EXTRA POINTS M FIELD GOALS M FINAL SCORE TIME OF POSSES	ARDS nt Returns koff Return: . Returns Yds. ost	5	4
		OAKLA	ND						CHARG	ERS
Rushing Van Eeghen King Jensen Plunkett Whittington		20 11 2 4 5	<b>Yds.</b> 85 35 7 6	4.3 3.2 3.5 1.5 1.0	Long 10 8 4 5t 2	TD 0 0 0 1	Rushing Thomas Muncie Fouts Smith		12 9 1	Yds. 48 34 2 -1
<b>Passing</b> Plunkett	<b>Att.</b> 18	Comp.	<b>Yds.</b> 261	<b>S-L</b> 6-37	<b>TD Lg</b> . 2 651		Passing Fouts Winslow	<b>Att.</b> 45 1	22 1	<b>Yds.</b> 336 28
Receiving Chester Branch King Chandler Whittington		N	0. 5 3 2 2 2	Yds. 102 78 43 27 11	65t 48 22 16 6	1 0 1 0 0	Receiving Joiner Thomas Jefferson Smith Winslow Muncie			0. 6 5 4 3 3
Interceptions Owens Hayes		N	0. 1 1	<b>Yds.</b> 25 16	<b>Long</b> 25 16	<b>TD</b> 0 0	<b>Interceptions</b> None		Ne	0.
<b>Punting</b> Guy	No		<b>Avg.</b> 56.0		<b>I-20</b>	Long 71	<b>Punting</b> Partridge	<b>No.</b> 2		<b>Avg.</b> 40.5
<b>Punt Returns</b> Matthews		<b>No.</b> 2	<b>FC</b> 0	<b>Yds.</b> 20	Long 14	<b>TD</b>	<b>Punt Returns</b> Fuller		<b>No.</b> 2	<b>FC</b>
<b>Kickoff Returns</b> Whittington Moody		N	<b>6.</b> 4 2	<b>Yds.</b> 67 36	24 21	<b>TD</b> 0 0	<b>Kickoff Returns</b> Bauer Duncan			<b>o.</b> 5

Chargers

OFFENSIVE STARTERS											
Oakland Chargers	<b>WR</b> Branch Joiner	<b>LT</b> Shell Shields	<b>LG</b> Upshaw Wilkerson	<b>C</b> Dalby Macek	<b>RG</b> Marvin White	<b>RT</b> Lawrence Audick	<b>TE</b> Chester Winslow	WR Chandler Jefferson	<b>QB</b> Plunkett Fouts	<b>FB</b> King Munde	<b>RB</b> Van Eeghen Smith
DEFENSIVE STARTERS											
0-144	DE	DT	DT	DE	LB	LB	LB	СВ	CB	SS	FS
Oakland Chargers	Matuszak Dean	Kinlaw Johnson	Browning Kelcher	Hendricks Jones	Millen Preston	Nelson Hom	Martin Lowe	Hayes Williams	O'Steen Buchanon	Davis Edwards	Owens Fuller



# 1980 AFC Divisonal Playoffs San Diego Chargers 20, Buffalo Bills 14 Saturday, January 3, 1981 - San Diego Stadium (San Diego, CA)

Quarterback Dan Fouts connected with Ron Smith on a 50-yard touchdown pass with 2:08 remaining in the fourth quarter. Fouts completed the pass on a third-down-and-10 situation with the Chargers trailing 14-13. The Chargers advanced to the American Football Conference championship against Oakland. Fouts completed 22 of 37 passes for 314 yards and two touchdowns. This was the 20th time in Fouts' career he passed for more than 300 yards in a game. The Chargers' defense held Buffalo to 97 yards rushing. The 50-yard, game-winning touchdown pass was the longest reception of Smith's career. He had caught four passes for 48 yards during the 1980 regular season. The Chargers trailed at halftime, 14-13. Momentum changed after halftime with the Chargers going 70 yards in four plays for a touchdown on the first series. **Chuck Muncie** ran for 18 yards, then **Charlie Joiner** caught a 45-yard pass, the next play resulted in a two-yard loss and then Joina 4.5 yald pass, the refer piece state of a two yald loss and then John er capped off the drive with a nine-yard scoring reception, making the score 14-10. A 22-yard field goal by **Rolf Benirschke** narrowed the gap to 14-13 in the fourth period. The Chargers started their final drive at the Buffalo 31-yard line with 3:59 to play. Two passes, two yards to

Mike Thomas and 17 yards to John Jefferson got the ball to the

Team Statistics (cont.)



Buffalo

Chargers

Score by Q Buffalo Chargers	uarters		<b>Q1</b> 0 3	<b>Q2</b> 14 0	<b>Q3</b> 0 7	<b>Q4</b> 0 10	<b>OT</b> 0 0	PTS. 14 20	
SD         1         11:16         Benirschke 22 yd field goal [           BUF         2         :44         Leaks 1 yd run (Mike-Mayer           BUF         2         14:44         Lewis 9 yd pass from Forgus           SD         3         1:34         Joiner 9 yd pass from Fouts           SD         4         :51         Benirschke 22 yd field goal [								kick) [12- on (Mike- Benirschl	Mayer kick) [4-33
SD Attendance	4	12:52							nke kick) [5-69]

Team Statistics TOTAL FIRST DOWNS RUSHING PASSING PENDITY THIRD DOWN EFFICIENCY TOTAL NET YARDS TOTAL PLAY AND, PER PLAY NET YARDS RUSHING Attempts Avg. Per Rush NET YARDS PASSING Sacks-Lost	Buffalo 17 6 9 2 5-14-36% 244 66 3.7 97 33 2.9 147 3-33	Chargers 21 6 14 1-18% 397 64 6.2 96 25 3.8 301 2-13
NET YARDS PASSING		301

RUFFAI O

		DUFF	ALU			
<b>Rushing</b> Cribbs Manucci Brown Leaks		18 2 9 4	<b>Yds.</b> 53 21 17 6	Avg. 2.9 10.5 1.9 1.5	9 15 5	<b>TD</b> 0 0 0 1
<b>Passing</b> Ferguson Manucci	Att. 24 1	15 0	<b>Yds.</b> 180 0	<b>S-L</b> 3-33 0-0	<b>TD Lg.</b> 1 19 0 0	3
Receiving Brammer Cribbs Lewis Butler Hooks Leaks		N	0. 4 4 3 2 1	Yds. 62 36 45 19 1	19 11 18 12 1	0 0 1 0 0
<b>Interceptions</b> Simpson		N	<b>0.</b> 1	Yds.	Long ()	<b>TD</b>
<b>Punting</b> Cater	<b>No.</b> 6	<b>Yds.</b> 267	<b>Avg.</b> 44.5	<b>TB</b> 2	I-20 ()	Long 55
Punt Returns Hooks		<b>No.</b> 2	<b>FC</b>	<b>Yds.</b> 13	Long 7	<b>TD</b> 0
<b>Kickoff Returns</b> Solomon		N	<b>o.</b> 5	<b>Yds.</b> 84	Long 26	<b>TD</b> 0

Team Statistics (cont.) PUNTS - NoAvg. Blocked TOTAL RETURN YARDS NoYds. Fickoff Ret NoYds. Kickoff Ret NoYds. Kickoff Ret NoYds. Fickoff Ret NoYds. Fickoff Ret NoLost TOUCHDOWNS Rushing Passing Returns EXTRA POINTS M-A FIELD GOALS M-A FINAL SCORE TIME OF POSSESSION	rns turns	uffalo 6-44.6 97 2-13 5-84 1-0 5-40 0-0 2 1 1 0 2-2 0-2 14 33:14	Chargers 4-27.8 1 126 3-29 3-50 3-47 6-66 3-2 2 0 2-2 2-3 20 26:46
	CHARGERS		
<b>Rushing</b> Muncie Thomas Fouts	Att. Yds. 18 80 5 22 2 -6	4.4 4.4	Long TD  18 0 8 0 -3 0
<b>Passing</b> Att. Fouts 37	Comp. Yds. 22 314		<b>D Lg. HI</b> 2 50t 1
Receiving Jefferson Muncie Joiner McCrary Smith Winslow Thomas	No. 7 6 4 2 1 1	<b>Yds.</b> 102 53 83 19 50 5	Long TD  24 0 16 0 45 1 11 0 50t 1 5 0 2 0
<b>Interceptions</b> Edwards Fuller	<b>No.</b> 2 1	<b>Yds.</b> 27 20	Long TD 15 0 20 0
Punting N Partridge	o. Yds. Av		<b>I-20 Long</b> 0 52
Punt Returns Fuller	No. FC	Yds.	Long TD 11 0
<b>Kickoff Returns</b> Bauer Duncan	<b>No.</b> 2 1	<b>Yds.</b> 39 11	Long TD 25 0 11 0

	WR	LT	LG	OF C	FENSIVE ST RG	RT	TE	WR	QB	FB	RB
Buffalo Chargers	Butler Joiner	Jones Shields	McKenzie Wilkerson	Grant Macek	Dobler White	Devlin Audick	Brammer Winslow	Lewis Jefferson	Ferguson Fouts	Brown Muncie	Cribbs McCrary
				DE	FENSIVE ST	TARTERS					
Buffalo Chargers	<b>DE</b> Williams DeJumett	<b>DT</b> Smerlas Johnson	<b>DT</b> White Kelcher	<b>DE</b> Sanford Jones	<b>LB</b> Haslett Preston	<b>LB</b> Nelson Horn	<b>LB</b> Robertson Lowe	<b>CB</b> Clark Williams	<b>CB</b> Romes Buchanon	<b>SS</b> Freeman Edwards	<b>FS</b> Simpson Fuller



# 1979 AFC Divisonal Playoffs Houston Oilers 17, San Diego Chargers 14 Saturday, December 29, 1979 - San Diego Stadium (San Diego, CA)

The Chargers 1979 season, featuring one of the best teams in franchise history, ended in disappointment as the Bolts fell to the Houston Oilers, 17-14, in a Divisonal Playoff game at San Diego Stadium. The Chargers were rolling early and took a 7-0 lead on Clarence Williams' one-yard touchdown on the Bolts first offensive possession of the game. Houston scored 10 unanswered points in the second quarter and led at the half, 10-7. On the opening drive of the third quarter, San Diego reclaimed the lead when Lydell Mitchell capped off a six-play, 65-yard

drive with an eight-yard touchdown for a 14-10 lead. Houston came back later in the quarter as **Mike Renfro** caught a 47-yard touchdown pass from **Gifford Nielsen** and the Oilers jumped out to a 17-14 lead. The Chargers tried to fight back in the fourth quarter, but two **Dan Fouts** interceptions proved costly and Houston upset the Chargers and eliminated them from the playoffs.

Score by Q Houston Chargers	uarters		<b>Q1</b> 0 7	<b>Q2</b> 10 0	<b>Q3</b> 7 7	<b>Q4</b> 0 0	<b>OT</b> 0 0	PTS. 17 14	
SD HOU HOU SD HOU Attendance	1 2 2 3 3 3ee — 51,	10:11 10:58 14:41 1:52 12:55		Fritsch Clark 1 Mitchel	26 yd fi yd run ( II 8 yd ru	eld goa Fritsch ın (Wo	l [5-20 kick) [8 od kick	3-38] ) [6-65]	] ch kick) [3-46]



Team Statistics TOTAL FIRST DOW Rushing Passing Penalty THIRD DOWN EFFI TOTAL NET YARDS Total Plays Avg. Per Play NET YARDS RUSHII Attempts Avg. Per Rush NET YARDS PASSIN Sacks-Lost Gross Yds. Pas ATTCOMP-INT. Avg. Per Play	CIENCY		8-16-	15 9 5 1 1 -50% 259 4.4 40 3.7 111 0-0 111 5.8	7-13	7 2 -54% 380 68 5.6 63 19 3.3 317 2-16 333 -25-5 6.5		Team Statistic: PUNTS - NoAv Blocked TOTAL RETURN NoYds. P. NoYds. I. PENALTIES - No. TOUCHDOWNS Rushing Passing Returns EXTRA POINTS FIELD GOALS M FINAL SCORE TIME OF POSSE	/g. I YARDS Junt Return Lickoff Retu	eturns	6	15ton -40.7 0 89 1-25 3-53 5-11 5-45 0-0 2 1 0 2-2 1-1 17 80:06		argers 2-32.0 0 113 3-29 4-84 1-0 6-30 0-0 2 2 0 0 2-2 0-1 14 29:54	
		HOUST	ON					CHARG				iers			
<b>Rushing</b> Carpenter Wilson Clark Nielsen		Att. 18 11 9 2	<b>Yds.</b> 67 39 30 12	Avg. 3.7 3.5 3.3 6.0	Long 11 14 11 14	<b>TD</b> 0 0 1 0		<b>Rushing</b> Mitchell C. Williams		Att. 8 11	<b>Yds.</b> 33 30	<b>Avg.</b> 4.1 2.7	Long 8t 8	<b>TD</b> 1 1	
<b>Passing</b> Nielsen	<b>Att.</b> 19	Comp. 10	<b>Yds.</b> 111	<b>S-L</b> 0-0	<b>TD Lg.</b> 1 47t			<b>Passing</b> Fouts	<b>Att.</b> 47	<b>Comp.</b> 25	<b>Yds.</b> 333	<b>S-L</b> 2-16	<b>TD Lg</b> 0 3		
Receiving Carpenter T. Wilson Renfro Coleman Barber		No 2 3 3 3	+ 3 L L	Yds. 23 16 47 13 12	Long 7 10 47t 13 12	0 0 1 0 0		Receiving Mitchell McCrary Jefferson C. Williams Joiner Floyd Klein		ı	No. 4 1 4 4 4 3 5	Yds. 26 34 70 30 81 51 41	9 34 21 12 30 23 16	TD 0 0 0 0 0	
Interceptions Perry Reinfeldt J.C. Wilson		<b>No</b> (	<del> </del> 	<b>Yds.</b> 0 8 3	<b>Long</b> 0 8 3	<b>TD</b> 0 0 0		<b>Interceptions</b> M. Williams		I	No. 1	Yds.	Long ()	<b>TD</b> 0	
<b>Punting</b> Parsley	<b>No.</b> 6	<b>Yds.</b> 248	<b>Avg.</b> 40.7	<b>TB</b>	<b>I-20</b>	Long 50		<b>Punting</b> West	ı	<b>Vo. Yds</b> 2 64		<b>TB</b>	<b>I-20</b>	Long 35	
<b>Punt Returns</b> Ellender		<b>No.</b>	FC 1	<b>Yds.</b> 25	Long 25	<b>TD</b> 0		<b>Punt Returns</b> Fuller		<b>No.</b> 3	FC 1	<b>Yds.</b> 29	Long 15	<b>TD</b> 0	
<b>Kickoff Returns</b> Hartwig Ellender		No 2	2	<b>Yds.</b> 37 16	<b>Long</b> 24 16	<b>TD</b> 0 0		<b>Kickoff Return</b> Owens Bauer	ıs	I	No. 3 1	<b>Yds.</b> 60 24	<b>Long</b> 27 24	<b>TD</b> 0 0	
	<b>WR</b> Renfro efferson	<b>LT</b> Gray Shields	; \	<b>LG</b> Carter Wilkerson	<b>C</b> Maudk		RG Fisher White	TARTERS RT Hayman Washington	<b>TE</b> Barber Klein	<b>WR</b> Caster Joiner	<b>QB</b> Nielse Fouts	n Can	FB penter illiams	<b>RB</b> Wilson Mitchell	
Houston Chargers	<b>DE</b> Dorris Jones	<b>DT</b> Culp Young	Bet	<b>)T</b> :hea '	<b>DE</b> Washington Dean	Bin	SIVE S LB gham eston	TARTERS LB LE Stringer Braz Horn Lov	zile	<b>CB</b> Wilson uchanon	<b>CB</b> Stemric William	k F	<b>SS</b> Perry iuller	<b>FS</b> Reinfeldt Shaw	



# 1965 AFL Championship Game Buffalo Bills 23, San Diego Chargers 0 Sunday, December 26, 1965 - Balboa Stadium (San Diego, CA)

It was the same two teams that met in the 1964 Championship game with the scene shifting from the East to the West Coast. But there obviously was no hometown advantage for the San Diego Chargers. Coach **Lou Saban's** Buffalo Bills found the 59-degree weather much to their liking in San Diego's Balboa Stadium, rolling to a 23-0 victory before 30,361 downhearted fans. San Diego's offensive unit was unable to generate any type of serious attack after the first quarter and the Jack Kemp-led Bills broke loose in the second period. Kemp teamed with end Ernie Warlick for the initial score, an 18-yard pass play

capping a 60-yard drive. Just 2:20 later, the Bills struck again on a 74-yard punt return by **Butch Byrd** and at halftime, Buffalo was ahead 14-O. In the second half, the Chargers were able to contain Buffalo's ground game and Kemp's passing, but couldn't stop the talented toe of

placekicker Pete Gogolak. His soc cer-style kicks connected twice in the third quarter from 11 and 39 yards and once more in the final period from 32 yards.



<b>Score by Q</b> i Buffalo Chargers	uarters		<b>Q1</b> 0 0	<b>Q2</b> 14 0	<b>Q3</b> 6 0	<b>Q4</b> 3 0	<b>OT</b> 0 0	<b>PTS.</b> 23 0		
BUF BUF BUF BUF BUF	2 2 3 3 4	4:59 2:29 9:21 :45 11:45	Warlick 18 yd pass from Kemp (Gogolak kic Byrd 74 yd punt return (Goglak kick) Gogolak 11 yd field goal Gogolak 39 yd field goal Gogolak 32 yd field goal							
Attendance — 30,361										

Team Statistics	Buffalo	Chargers
Rushing	4	5
Passing	ġ	7
Penalty	1	0
NET YARDS RUSHING	108	104
Attempts	36	27
Yards Gained	112	127
Yards Lost	4	23
Avg. Per Rush	3.0	3.9
NET YARDS PASSING	152	119
Attempts	20	25
Completions	9	12
Interceptions	1	2
TOTAL OFFENSE	260	223

**BUFFALO** 

Team Statistics (cont.)	Buffalo	Chargers
Total Plays	58	57
Avg. Per Play	4.5	3.9
INTERCEPTION RET. YARDS	36	0
Interceptions	2	1
NUMBER OF PUNTS	4	7
Punt Yards	185	285
Blocked	0	0
PUNT RETURN YARDS	87	12
Returns	3	1
KICKOFF RETURN YARDS	17	97
Returns	1	3
PENALTY YARDS	21	41
Penalties	2	3
FUMBLES/LOST	1/0	1/0

<b>Rushing</b> Carlton Joe Stone Smith	16 16 3 1	<b>Gain</b> 63 39 5	0 63 4 35 0 5 0 5		TD 0 0 0	8 11 2 5
<b>Passing</b> Kemp Lamonica	<b>Att.</b> 19	<b>Comp.</b> 8	Int. 1 0	<b>Yds.</b> 155 12	<b>TD</b> 1 0	<b>Long</b> 49 12
<b>Receiving</b> Roberson Warlick Costa Tracy		No. 3 3 2 1	3	<b>s.</b> 88 85 82 .2	<b>TD</b> 0 1 0 0 0	49 18 22 12
<b>Interceptions</b> Byrd Jacobs		<b>No.</b> 1 1		<b>s.</b> 24 .2	<b>TD</b> 0 0	<b>Long</b> 24 12
<b>Kickoff Returns</b> Warner		<b>No.</b>	Yd ]		<b>Avg.</b> 17.0	Long 17
<b>Punt Returns</b> Byrd		<b>No.</b> 3	<b>Yd</b>		<b>Avg.</b> 29.0	Long 74
						OFFENSIVE

		CHARGE	RS			
Rushing Lowe Foster Hadl Lincoln Breaux	12 2 8 4 1	<b>Gain</b> 65 10 36 16 0	8 1 12 0 2	57 9 24 16 -2	<b>TD</b> 0 0 0 0 0	47 10 8 10 -2
<b>Passing</b> Hadl Breaux	<b>Att.</b> 23 2	Comp. 11 1	<b>Int.</b> 2 0	<b>Yds.</b> 140 24	<b>TD</b> 0 0	35 24
Receiving Alworth Lowe Norton Farr MacKinnon Lincoln Kocourek Interceptions		No. 4 3 1 1 1 1 1 1 1 1 1 1 1 1 1 1 1 1 1 1		32 3 35 24 10 7 3	TD 0 0 0 0 0 0 0 0 0 0 0 0 0 0 0 0 0 0 0	25 2 35 24 10 7 3
Warren  Kickoff Returns Duncan Farr		No. 2		52	0 <b>Avg.</b> 31.0 35.0	0 <b>Long</b> 49 35
<b>Punt Returns</b> Duncan		No.	Yd		<b>Avg.</b> 12.0	Long 12

				OFF	ENSIVE ST	ARTERS					
Chargers Buffalo	<b>E</b> Norton Rutkowski	<b>T</b> Wright Barber	<b>G</b> Park Shaw	<b>C</b> Gruneisen Bemiller	<b>G</b> Sweeney O'Donnell	<b>T</b> Mix Hudso	Kocoi on Cos		HB Lowe Roberson	<b>HB</b> Alworth Joe	<b>FB</b> Foster Carlton
				DEF	ENSIVE ST	ARTERS					
	DE	DT	DT	DE	LB	LB	LB	CB	CB	S	S
Chargers Buffalo	Faison McDole	Gross Sestak	Ladd Dunaway		Degen Tracey	Allen Jacobs	Buncom Stratton	Warren Edgerson	Duncan Byrd	Graham Saimes	Whitehead Clarke



# 1964 AFL Championship Game Buffalo Bills 20, San Diego Chargers 7 Sunday, December 26, 1964 - War Memorial Stadium (Buffalo, NY)

**Lou Saban** sent his Buffalo Bills out for a post-Christmas gift after three lean years and one near miss in the American Football League. The Bills found what they were looking for and wrapped up the defending champion San Diego Chargers, 20-7, for the AFL Championship before 40,242 howling hometown fans. The Chargers started out as if they meant to repeat their 51-10 conquest of the Boston Patriots in the 1963 title game. They boomed from their own 20 in four plays with the payoff a 26-yard strike from retiring quarterback **Tobin Rote** to tight end **Dave Kocourek. Keith Lincoln's** PAT at 2:16 of the first period was the last time San Diego got on the scoreboard. Disaster soon struck the visitors when Lincoln was forced out of action with a broken

rib on "the tackle heard around the world" by Buffalo linebacker **Mike Stratton.** Coupled with the absence of **Lance Alworth**, the injury to Lincoln left the Chargers offense impotent. Buffalo forged to a 13-7 halftime lead on field goals from 12 and 17 yards by rookie ace **Pete Gogolak** and a four-yard touchdown run by halfback **Wray Carlton.**The Bills tallied again in the final quarter on a sneak by quarterback

Jack Kemp.



	Meriorr. Chapping BUFFALO BI SAN DIGGO CI DESENSE ME	Alp Game LLS vs. HARGERS
itistics (cont.)	Chargers	Buffalo
rceptions	0	3
AVERAGE	36.4	46.8
ts	5	5

Team Statistics TOTAL FIRST DOWNS Rushing Passing Penalty NET YARDS RUSHING NET YARDS PASSING Attempts Completions Interceptions TOTAL OFFENSE INTERCEPTION RET. YARDS	Chargers 15 7 7 1 1 124 135 36 36 0 0	Buffalo 21 12 8 1 219 168 20 10 0 387 8	Team Statistics (cont.) Interceptions PUNTING AVERAGE PUNTS PUNT RETURN YARDS RETURN YARDS RETURN YARDS RETURN YARDS RETURN PENALTY YARDS Penalties FUMBLES/LOST		Chargers 0 36.4 5 58 2 175 4 20 3 1/0	Buffalo 3 46.8 5 6 1 71 2 45 3 0/0
	CHARGERS			BUFFAI		
Rushing Lincoln Lowe MacKinnon Kinderman Hadl Rote Norton	No. Yds. 3 47 7 344 1 17 4 14 1 13 1 6 1 -7	TD Long 0 38 0 16 0 17 0 7 0 13 0 6 0 -7	Rushing Gilchrist Carlton Kemp Dubenion Lamonica	No. 16 18 5 1	<b>Yds.</b> 122 70 16 9	TD Long 0 39 1 13 1 12 0 9 0 2
Passing Att. Rote 26 Hadl 10	10 2 1	<b>ds. TD Long</b> 18 1 22 31 0 26	<b>Passing Att.</b> Kemp 20	<b>Comp.</b> 10	Int. Yds 0 188	
Receiving Kinderman MacKinnon Kocourek Lowe Norton Lincoln	No. Yds. 4 52 3 12 2 52 2 9 1 13 1 11	TD Long 0 22 0 7 1 26 0 8 0 13 0 11	Receiving Dubenion Bass Warlick Gilchrist Ross	No. 3 2 2 2 1	<b>Yds.</b> 56 70 41 22 -1	TD Long 0 26 0 50 0 26 0 15 0 -1
<b>Interceptions</b> None	No. Yds.	TD Long	Interceptions Warner Stratton Byrd	No. 1 1 1	<b>Yds.</b> 8 0 0	TD Long 0 8 0 0 0
<b>Kickoff Returns</b> Duncan Warren	<b>No.</b> Yds. 3 147 1 28	<b>Avg. Long</b> 49.0 72 28.0 28	<b>Kickoff Returns</b> Rutkowski Warner	<b>No.</b> 1 1	<b>Yds.</b> 27 17	<b>Avg. Long</b> 27.0 27 17.0 17
<b>Punt Returns</b> Robinson Duncan	No. Yds. 1 30 1 28	<b>Avg. Long</b> 30.0 30 28.0 28	<b>Punt Returns</b> Clarke	<b>No.</b> 1	<b>Yds.</b> 6	<b>Avg. Long</b> 6.0 6
E Chargers Norton Buffalo Bass	<b>T G</b> Mix Sweer Barber Shav	<b>C</b> ney Rogers Sh	VE STARTERS G T E nea Wright Kocourek niller Hudson Warlick	<b>QB</b> Rote Kemp		<b>HB FB</b> binson Lincoln benion Gilchrist
DE Chargers Faison Buffalo McDole	<b>DT DT</b> Ladd Gross Sestak Dunaway	DEFENSIV DE LB Petrich Carpente Day Stratton		reland \	Warren Gra	S S ham Whitehead mes Sykes



# 1963 AFL Championship Game San Diego Chargers 51, Boston Patriots 10 Sunday, January 5, 1964 - Balboa Stadium (San Diego, CA)

Before 30,127 in Balboa Stadium and 30 million more on national television, **Keith Lincoln** ran, caught and passed like no other athlete ever has in a professional title match as the Californians crumbled the Boston Patriots, 51-10. The Chargers' offense produced 610 yards. Lincoln accounted for 349 of them in virtuoso performance that included a touchdown sprint of 67 yards, a touchdown reception of 25 yards, 206 yards gained rushing, 123 gained pass receiving and 20 gained passing. Lincoln's heroics were mightily abated by the others on a San Diego team that played with brilliance any professional team must ha

the Chargers, 24-16, in 1960 and beat 'em 10-3 in 1961. But the Patriots, with the league's proudest defensive outfit, were no match for the ots, with the league's products determine durin, were normation as as an Diegans. Splendidly prepared by **Sid Gilman** to combat Boston's almost constantly rushing linebackers, the Chargers scored on their fourth scrimmage play, on their sixth and on their 10th. The Patriots' ground attack suffered after fullback **Larry Garron** incurred a head this product the second period Garron later returned to the ground attack someted after introduct Larly safety introduct the injury midway through the second period. Garron later returned to the game but remained in it only briefly. The Patriots scored on a seven-yard run by Garron and a 15-yard field soal by Giro Canaplists;

AN DIEGO BO
CHAPTER DOGON CHAPTER DO CO.
· 医思维
A. C.
and House
A STATE OF THE PARTY OF THE PAR
AL ST
CHARC
The state of the s

Attendance — 30,127	Hadi	T Ag unu (Rigi	L KICK) [11-	80]						
Team Statistics TOTAL FIRST DOWNS Rushing Passing Penalty NET YARDS RUSHING Attempts Yards Gained Yards Lost NET YARDS PASSING Attempts Completions Interceptions TOTAL OFFENSE		Boston 14 6 8 0 75 16 77 2 186 37 17 2 263	CI	hargers 21 11 9 1 318 32 328 10 292 26 17 0 610	Team Statistics Total Plays INTERCEPTION R Interception PUNTING AVERA Punts Blocked PUNT RETURN Y. Returns KICKOFF RETURN Returns PENALTY YARDS Penalties FUMBLES/LOST	RET. YARDS ns GE ARDS N YARDS		12 1 1-	9 0 0 7 7 7 0 0 0 2 9 9 8 1	hargers 60 15 2 44 2 0 0 770 3 30 6 1-1
	BOSTO						CHARGE			
Rushing         Att.           Burton         7           Garron         3           Crump         7           Lott         3           Yewcic         1           Parilli         1	<b>Gain</b> 5 15 18 15 14 10	Loss Ne 2	3 3.0 5 5.0 8 2.6 5 5.0 4 14.0	2	Rushing Lincoln Lowe Rote Jackson Hadl McDougall	Att. 13 12 4 1 1	<b>Gain</b> 214 96 15 0 1	8 2 0 0 0 0 0 0	Net         Avg.           206         15.8           94         7.8           15         3.8           0         0.0           1         1.0           2         2.0	67 58 10 0 1 2
Passing Att Parilli 29 Yewcic 8	14	Int. Yd:	9 0	<b>Long</b> 45 23	<b>Passing</b> Rote Hadl Lincoln	Att. 15 10 1	Comp. 10 6 1	0	<b>Yds. TD</b> 173 2 112 1 20 0	48 38 20
Receiving Cappelletti Garron Burton Crump Coleclough Graham Lott	No. 2 2 4 2 3 2 2	Yds. 72 6 12 28 26 68 16	TD 0 0 0 0	49 5 8 28 10 45	Receiving Lincoln Alworth Kocourek Norton MacKinnon McDougall		No. 7 4 1 2 2	<b>Yds.</b> 123 77 5 44 53 4	1 1 0 1 0	32 48 5 30 33 4
<b>Interceptions</b> None	No.	Yds.	TD	Long	<b>Interceptions</b> Mitinger Maguire		<b>No.</b> 1 1	<b>Yds.</b> 5 10	0	<b>Long</b> 5 10
Kickoff Returns Crump Garron Yates Burton Suci Romeo	No. 2 2 1 2 1	<b>Yds.</b> 31 32 5 27 18 9	Avg. 16.5 16.0 5.0 13.5 18.0 9.0	Long 22 17 5 18 18 9	<b>Kickoff Returns</b> Alworth Lowe		<b>No.</b> 2 1	<b>Yds.</b> 47 23	23.5	28 23
Punt Returns None	No.	Yds.	Avg.	Long	Punt Returns None		No.	Yds.	Avg.	Long
NOTE				OFFENSIVE	STARTERS					
Boston Cappelle Chargers Norton		<b>G</b> Long DeLuca	<b>C</b> Cuda Roge	<b>G</b> zik Neighb ers She	<b>T</b> pors Graham I a Mix K	<b>E</b> Romeo iocourek	<b>QB</b> Parrilli Rote	<b>HB</b> Burton Lowe	<b>HB</b> Coldough Alworth	<b>FB</b> Garron Lincoln
DE	п	т	DT	DEFENSIVE DE LB	STARTERS LB	LB	СВ	СВ	s	S
Boston Eisenhau Chargers Faison	er Richa	irdson An	twine	Dee Addis Petrich Kara	on Buoniconti F	Rudolph Vlaguire	Felt Whitehead	Suci	Hall	O'Hanley Glick



# 1961 AFL Championship Game Houston Oilers 10, San Diego Chargers 3 Sunday, December 24, 1961 - Balboa Stadium (San Diego, CA)

The 1961 American Football League Championship game in San Diego's Balboa Stadium was a carbon copy of the previous season's title game in that the Houston Oilers beat the San Diego Chargers 10-3. On Jan. 1, 1961, the Oilers edged the Chargers, 24-16, in Houston's Jeppesen Stadium. A live audience of 29,556 fans and a nationwide television audience estimated in the vicinity of 40 million viewers withnessed a monument to defensive football at its best. The crowd at the stadium was limited because the game was played on Christmas Eve and the game was telecast into the Los Angeles area and many San Diegans

received LA's ABC affiliate, Channel 7. The Oilers scored on a 46-yard field goal by **George Blanda** midway through the second quarter and added the clincher, a 35-yard touchdown pass by Blanda to **Billy Cannon**, late in the third quarter. The Chargers only scoring came on a 12-yard field goal early in the final period. Indication of the eveness of the balloame is that both clubs had

the ballgame is that both clubs has a total net offense of 256 yards.

Score by Q Houston Chargers	uarters		<b>Q1</b> 0 0	<b>Q2</b> 3 0	<b>Q3</b> 7 0	<b>Q4</b> 0 3	<b>OT</b> 0 0	PTS. 10 3			
HOU HOU	2	8:06 11:39		Blanda 46-yard field goal [4-0] Cannon 35 yd pass from Blanda (Blanda kick) [10-45]							
SD	4	:39		Blair 12 yd field goal [7-33]							

Attendance – 29,556

SUBJECT CHAMPIONSHIP

50

SUBJECT CHAMPIONSH

TOTAL FIRST DOWNS Rushing Passing Penalty Penalty NET YARDS RUSHING Attempts Yards Gained Yards Lost NET YARDS PASSING Attempts Completions Interceptions TOTAL OFFENSE			Houston  18 6 8 4 96 33 113 17 160 41 18 6 256	Ch	15 6 8 1 79 20 100 21 177 32 17 4 256	Team Statistics (cont.) Total Plays INTERCEPTION RET. YARDS Interceptions PUNTING AVERAGE PUNTS Blocked PUNT RETURN YARDS Returns KICKOFF RETURN YARDS Returns PENALTY YARDS Penalties FUMBLES/LOST			Houston 74 60 4 41.5 4 0 0 0 0 68 5 5/1		Chargers 58 7 6 33.3 6 0 16 1 50 2 106 10 2/2	
Rushing	Att.	HOUSTO Gain	Loss N	et Avg.		Rushing	Att.	CHARGE Gain	Loss	Net	Avg. TD	
Cannon Tolar Blanda	15 16 2	58 54 1	2	48 3.2 52 3.3 -4 0.2	0	Roberson Lowe Kemp Lincoln	8 5 4 3	45 30 18 7	8 0 13 0	37 30 5 7	4.6 0 6.0 0 1.3 0 2.3 0	
<b>Passing</b> Blanda Groman	<b>Att.</b> 40	Comp. 18 0		<b>is. TD</b> 60 1 0	<b>Long</b> 35 0	<b>Passing</b> Kemp	<b>Att.</b> 32	<b>Comp.</b> 17	<b>Int.</b> 4	<b>Yds.</b> 226	<b>TD Long</b> 0 40	
Receiving Cannon Hennigan Groman Dewveall McLeod Tolar		No. 5 5 3 2 1 2	Yds. 53 43 32 10 20 2	TD 1 0 0 0	35 14 19 11 20 8	Receiving Kocourek Norton Flowers Lowe Roberson Scarpitto Hayes Lincoln		No. 7 3 2 1 1 1		3 8 7 0	TD Long 0 40 0 28 0 9 0 10 0 11 0 9 0 5	
Interceptions Cline Glick Johnston Spence		No. 1 1 1 1	<b>Yds.</b> 7 0 0 0	<b>TD</b> 0 0 0 0 0	7 0 0 0	Interception Whitehead McNeil Zeman	5	<b>No.</b> 2 2 2 2	<b>Yd:</b> 4	5	TD Long 0 41 0 15 0 0	
Kickoff Returns Lowe Roberson	5	<b>No.</b> 1 1	<b>Yds.</b> 27 23	<b>Avg.</b> 27.0 23.0	<b>Long</b> 27 23	<b>Kickoff Retu</b> None	irns	No.	Yds	s. Av	g. Long	
<b>Punt Returns</b> Lincoln		<b>No.</b>	<b>Yds.</b> 16	<b>Avg.</b> 16.0	Long 16	Punt Return: None	s	No.	Yds	5. Av	rg. Long	
Chargers Houston	<b>LE</b> Norton Groman	<b>LT</b> Wright Jamison		<b>C</b> es Roger	rs DeL	uca Plunkett	<b>RE</b> Kocourek Dewveall	<b>QB</b> Kemp Blanda	<b>LH</b> Lowe Cannon	<b>RH</b> Scarpit Hennig	tto Lincoln	
Chargers Houston	<b>LE</b> Faison Allen	<b>LT</b> Hudsor Shirkey		<b>RE</b> dt Nery	<b>LL</b> Schle	icher Karas	<b>RLB</b> Laraba Dukes	<b>LC</b> Gibson Banfield	<b>LS</b> Zeman Norton	<b>RS</b> McNe Glick	eil Harris	



# 1960 AFL Championship Game Houston Oilers 24, Los Angeles Chargers 16 Sunday, January 1, 1961 - Jeppesen Stadium (Houston, TX)

The American Football League's first championship game took place Jan. 1, 1961 between the Eastern Division Champion Houston Oilers and the Western Division champion Los Angeles Chargers in Jeppesen Stadium, home of the Eastern titlists. The outcome: Houston 24, Los Angeles 16. In 50 degree weather with 70 percent humidity due to week-long rains, the Chargers took on the Oilers before a live crowd of 32,183 and a television audience of approximately 45 million viewers. Ben Agajanian kicked field goals of 38 and 22 yards to give the Chargers a 6-0 first quarter lead. In the second quarter, Houston's George Blanda hit Dave Smith on a 17-yard touchdown pass, added the conversion and kicked an 18-yard field goal Mgit five seconds left in the half to make the score Houston 10, Los Angeles 9 at the half. In the third quarter, Blanda completed a seven-yard touchdown pass to Bill Groman and kicked in Conversion. The Chargers responded when Paul Lowe slanted over

from the two-yard line and with Agajanian's conversion the score was Houston 17, Los Angeles 16, at the end of three quarters. In the fourth quarter, Blanda and **Billy Cannon** teamed up on an 88-yard pass-run touchdown play to conclude the scoring. Player of the game honors went to Cannon, with Blanda and Lowe deadlocked a vote behind. On the day, Cannon gained 50 yards on 18 tries, caught three passes for 128 yards and returned three kickoffs for 81 yards. Blanda completed 16 of 31 passes for 301 yards. Lowe netted 165 yards on 21 carries, caught three passes for five yards and returned four kickoffs for 101 yards. Lowe's total yardage on the day was 271 yards compared to Cannon's 259. The inability of the Chargers to take the ball in for touchdowns early in the game, settling for three first-half field goals on

each occasion, and several bad breaks late in the game proved to

be the difference.



<b>Score by Qu</b> Chargers Houston	arters		<b>Q1</b> 6 0	<b>Q2</b> 3 10	<b>Q3</b> 7 7	<b>Q4</b> 0 7	<b>OT</b> 0 0	PTS. 16 24		
SD SD HOU HOU SD HOU	1 2 2 2 3	10:58 6:44 11:09 5:15 :05 N/A		Blanda I Agajania Groman	an 22 yd 7 yd pas 18 yd fie an 27 yd 7 yd pa	I field of ss from eld goa I field o ss fror	goal [5: Bland I [12-4 goal [4: Bland	-33] a (Blanda :0] -11] da (Bland	a kick) [11-83] la kick) [10-55]	
SD HOU Attendance	3 4 . — 32,1	N/A N/A L83		Lowe 2 yd run (Agajanian kick) [8-63] Cannon 88 yd pass from Blanda (Blanda kick) [3-89]						

Team Statistics TOTAL FIRST DOWNS Rushing Passing Penalty NET YARDS RUSHING Attempts Yards Gained Yards Lost	,	21 11 9 1 162 33 208 46	Ho	17 4 13 0 100 40 107 7	Team Statistics (cont.) Total Plays INTERCEPTION RET. YARDS Interceptions PUNTING AVERAGE PUNTS Blocked PUNT RETURN YARDS Returns		74 0 0 41.0 4 0 42 2	Ho	72 35 2 34.0 5 0 0		
NET YARDS PASSING Attempts Completions Interceptions TOTAL OFFENSE		171 41 21 2 333		301 32 16 0 401	KICKOFF RETURN YARDS Returns PENALTY YARDS Penalties FUMBLES/LOST	123 5 15 3 2/0			128 5 54 4 0/0		
	CHARGER	5			HOUSTON						
<b>Rushing</b> Lowe Ferguson Ford Kemp	Att. 21 4 2 6	<b>Gain</b> 174 14 1 19	28 <b>Loss</b>	Net 165 11 -5 -9	<b>Rushing</b> Cannon Smith Hall	Att. 18 19 3	<b>Gain</b> 51 51 5	Loss 1 6 0	<b>Net</b> 50 45 5		
<b>Passing</b> Kemp	<b>Att.</b> 41	<b>Comp.</b> 21	<b>Int.</b> 2	<b>Yds.</b> 171	<b>Passing</b> Blanda Cannon	Att. 31 1	Comp. 16 0	Int. 0 0	<b>Yds.</b> 301 0		
Receiving Norton Womble Kocourek Lowe Ferguson Flower		<b>No.</b> 6 6 3 3 2	<b>Yds.</b> 55 29 57 5 19 6	TD 0 0 0 0	Receiving Smith Hennigan Cannon Groman Carson		<b>No.</b> 5 4 3 3	Yds. 52 71 128 37 13	<b>TD</b> 1 0 1 1 0 0		
<b>Interception Returns</b> None			No.	Yds.	Interception Returns Gordon Dukes			<b>No.</b> 1 1	<b>Yds.</b> 27 8		
<b>Kickoff Returns</b> Lowe Ford			<b>No.</b> 4 1	<b>Yds.</b> 101 22	<b>Kickoff Returns</b> Cannon Hall			<b>No.</b> 3 2	<b>Yds.</b> 81 47		
<b>Punt Returns</b> Harris Sears			<b>No.</b> 1 1	<b>Yds.</b> 27 15	<b>Punt Returns</b> None			No.	Yds.		

# HISTORY ,

# NFL HONORS

#### PRO FOOTBALL HALL OF FAME

 $1978 - \quad \textbf{Lance Alworth}, \, \text{WR}, \, 1962\text{-}1970$ 

1979 — **Ron Mix**, T, 1960-69

1983 - Sid Gillman, Head Coach, 1960-69, 1971

1993 — **Dan Fouts**, QB, 1973-1987

1995 - Kellen Winslow, TE, 1979-1987

1996 — **Charlie Joiner**, WR, 1976-1986

#### NFL COACH OF THE YEAR

1992 — **Bobby Ross** (PFWA, Pro Football Weekly, Football News, Football Digest)

1994 — **Bobby Ross** (Sports Illustrated)

2004 — Marty Schottenheimer (AP, PFWA, Pro Football

Weekly, Maxwell Football Club)

#### AFC COACH OF THE YEAR

1979 — Don Coryell (PFWA)

1992 — **Bobby Ross** (UPI)

#### NFL EXECUTIVE OF THE YEAR

1979 — **John Sanders** (Sporting News)

2004 — **A.J. Smith** (PFWA, Pro Football Weekly)

#### **NFL MOST VALUABLE PLAYER**

1982 — **Dan Fouts** (NEA, PFWA, College and Pro Football Newsweekly)

2006 — **LaDainian Tomlinson** (AP, CBS SportsLine.com, Dallas Morning News, PFWA, Pro Football Weekly)

# **NFL PLAYER OF THE YEAR**

1979 — Dan Fouts (Football Digest)

2006 — **LaDainian Tomlinson** (Maxwell Football Club, Sporting News, Sports Illustrated)

#### **NFL MAN OF THE YEAR**

1971 — **John Hadl** 

1983 - Rolf Benirschke

1994 — Junior Seau

2006 — LaDainian Tomlinson

#### AFC PLAYER OF THE YEAR

1979 - **Dan Fouts** (UPI, Sporting News)

#### **AFC MOST VALUABLE PLAYER**

1987 — **Dan Fouts** (UPI)

#### NFL OFFENSIVE PLAYER OF THE YEAR

1982 — Dan Fouts (AP. Pro Football Weekly)

2006 — LaDainian Tomlinson (AP, CBS SportsLine.com, Dallas Morning News, PFWA, Pro Football Weekly)

#### NFL DEFENSIVE PLAYER OF THE YEAR

1992 — Junior Seau (UPI, Football Digest)

1998 — Junior Seau (Football Digest)

#### NFL ROOKIE OF THE YEAR

1974 — **Don Woods** (Newspaper Enterprise Association, Football News. Pro Football Weekly)

2005 — Shawne Merriman (Sporting News)

#### NFL OFFENSIVE ROOKIE OF THE YEAR

1974 — **Don Woods** (AP, Football Digest)

#### NFL DEFENSIVE ROOKIE OF THE YEAR

1986 — Leslie O'Neal (AP, Pro Football Weekly\*)

2005 — **Shawne Merriman** (AP, PFWA, *Pro* 

Football Weekly)

\*shared the award with Miami's John Offerdahl

#### AFC ROOKIE OF THE YEAR

1974 — **Don Woods** (UPI, Sporting News)

#### NFL COMEBACK PLAYER OF THE YEAR

2004 — Drew Brees (AP)

#### NFL MOST IMPROVED PLAYER

2004 — **Drew Brees** (PFWA, Pro Football Weekly)

#### NFL OUTSTANDING BLOCKER AWARD

1971 — **Walt Sweeney** (National 1,000 Yard Club Foundation)

#### NFL RUNNING BACK OF THE YEAR

2006 — **LaDainian Tomlinson** (NFL Alumni Association)

#### **ALL-AFL SELECTIONS**

1960 — Dick Harris (CB), Jack Kemp (QB), Paul Lowe (QB), Ron Mix (T), Volney Peters (DT)\*

1961 — Chuck Allen (LB), Earl Faison (DE), Dick Harris (CB), Charlie McNeil (CB), Ron Mix (T)\*\*

1962 — Dave Kocourek (TE), Ron Mix (T)\*\*

L963 — Lance Alworth (WR), Earl Faison (DE), Keith Lincoln (RB), Ron Mix (T), Tobin Rote (QB)\*\*

1964 — Lance Alworth (WR), Earl Faison (DE), Keith Lincoln (RB), Ron Mix (T)\*\*\*

1965 — Lance Alworth (WR), Earl Faison (DE), Ernie Ladd (DT), Paul Lowe (RB)\*\*\*

1966 - Lance Alworth (WR), Ron Mix (T)\*\*\*

1967 — Lance Alworth (WR), Ron Mix (T), Walt Sweeney (G)\*\*\*

1968 – Lance Alworth (WR), Ron Mix (T), Walt Sweeney (G)\*\*\*

1969 — Lance Alworth (WR)\*\*\*\*

\* All-AFL selections voted by players

\*\* All-AFL selections voted by coaches

\*\*\*All-AFL selections by Associated Press & United Press International

\*\*\*\*All-AFL selection by United Press International

#### AFL ALL-TIME TEAM (FIRST-TEAM)

1970 -Lance Alworth (WR), Paul Lowe (RB), Ron Mix

\*Selected by the Pro Football Hall of Fame

#### AFL ALL-TIME TEAM (SECOND-TEAM)

1970 — Sid Gillman (Head Coach), Miller Farr (ČB), Ken Graham (S), Dave Kocourek (TE), Bob Scarpitto (P), Walt Sweeney (G)\*

\*Selected by the Pro Football Hall of Fame

#### ALL-NFL FIRST-TEAM SELECTIONS

1970 — **Walt Sweeney**, G, (Newspaper Enterprise Association

1977 — Louie Kelcher, DT, (NEA)

1978 — Louie Kelcher, DT, (AP, NEA, PFWA) Russ Washington, T, (NEA)



#### ALL-NFL FIRST-TEAM SELECTIONS, cont.

- 1979 Dan Fouts, QB, (AP, PFWA, UPI, Pro Football Weekly) John Jefferson, WR, (AP, NEA, PFWA, Football Digest)
- 1980 Fred Dean, DT, (AP, College and Pro Football Newsweekly, Football Digest, Pro Football Weekly) John Jefferson, WR, (AP, NEA, PFWA, Pro Football Weekly, Sporting News, College and Pro Football Newsweekly, Football Digest)
- 1980 **Gary Johnson**, DT, (AP, NEA, PFWA, Sporting News, Pro Football Weekly, Football Digest), **Charlie Joiner**, WR, (AP) **Kellen Winslow**, TE, (AP, NEA, PFWA, Pro Football Weekly, Sporting News, College and Pro Football Newsweekly, Football Digest)
- 1981 Gary Johnson, DT, (AP, PFWA, College and Pro Football Newsweekly) Kellen Winslow, TE, (AP, NEA, PFWA, Sporting News, Pro Football Weekly, College and Pro Football Newsweekly),
- 1982 Wes Chandler, WR, (AP, NEA, PFWA, College and Pro Football Newsweekly, Football Digest) Dan Fouts, QB, (AP, NEA, PFWA, College and Pro Football Newsweekly) Doug Wilkerson, G, (AP, NEA, PFWA, Football Digest) Kellen Winslow, TE, (AP, NEA, PFWA, College and Pro Football Newsweekly, Football Digest)
- 1985 Dan Fouts, QB, (NEA) Lionel James, KR, (College and Pro Football Newsweekly)
- 1989 **Gill Byrd**, CB, ( Sporting News) **Leslie O'Neal**, DE, (Football News) **Lee Williams**, DE, (Sporting News)
- 1990 Marion Butts, RB, (Football Digest), Gill Byrd, CB, (Football Digest)
- 1991 Junior Seau, LB, (NEA)
- 1992 Junior Seau, LB, (AP, NEA, PFWA, College and Pro Football Newsweekly, Pro Football Weekly, Sporting News. Football Digest)
- 1993 Junior Seau, LB, (AP, PFWA, Football Digest, Sporting News)
- 1994 John Carney, K, (AP, College and Pro Football Newsweekly, Sporting News, USA Today) Leslie O'Neal, DE, (Football Digest) Junior Seau, LB, (AP, PFWA, College and Pro Football Newsweekly, Football Digest, Pro Football Weekly, Sporting News)
- 1995 Darren Bennett, P, (AP, PFWA, College and Pro Football Newsweekly, Football Digest, Pro Football Weekly, Sporting News, American Football Quarterly) Dwayne Harper, CB, (Sports Illustrated) Junior Seau, LB, (PFWA, Football Digest, Pro Football Weekly, Sporting News, USA Today)
- 1996 **Junior Seau**, LB, (AP, Sporting News)
- 1997 **Eric Metcalf**, KR, (AP, College and Pro Football Newsweekly)
- 1998 Rodney Harrison, SS (AP, Sports Illustrated, Pro Football Weekly, Sporting News, Football Digest) Junior Seau, LB, (AP, Pro Football Weekly, Sporting News, Football Digest)
- 2000 Junior Seau, LB, (AP)
- 2001 Rodney Harrison, SS, (Sporting News) Ronney Jenkins, KR, (College and Pro Football Newsweekly)
- 2002 **Donnie Edwards**, LB, (Football Digest)
- 2003 **LaDainian Tomlinson**, RB, (Sports Illustrated)
- 2004 **Donnie Edwards**, LB, (College and Pro Football Newsweekly, Football Digest, Sports Illustrated) **Antonio Gates**, TE, (AP, Football Digest, Pro Football Weekly, Sporting News, Sports Illustrated)

- Mike Scifres, P, (Sports Illustrated), LaDainian Tomlinson, RB, (AP, College and Pro Football Newsweekly)
- 2005 Antonio Gates, TE, (AP, PFWA, Pro Football Weekly, Sporting News, Sports Illustrated, USA Today Sports Weekly)

  Mike Goff, G, (Sports Illustrated)

Mike Goff, G., (Sports Illustrated)
Shawne Merriman, LB, (Sporting News, Sports
Illustrated)

**LaDainian Tomlinson**, RB, (Sporting News) **Jamal Williams**, DT, (AP, Sporting News)

2006 — Kris Dielman, G, (ESPN.com) Antonio Gates, TE, (AP, ESPN.com, PFWA, Pro Football Weekly, Sporting News, Sports Illustrated, USA Today Sports Weekly)

Mike Goff, G, (Sports Illustrated)
Marcus McNeill, T, (USA Today Sports Weekly)
Shawne Merriman, LB, (AP, ESPN.com, PFWA,
Pro Football Weekly, Sporting News, Sports
Illustrated, USA Today Sports Weekly)

**Lorenzo Neal**, FB, (AP, ESPN.com, USA Today Sports Weekly)

LaDainian Tomlinson, RB, (AP, ESPN.com, PFWA, Pro Football Weekly, Sporting News, Sports Illustrated, USA Today Sports Weekly)

Jamal Williams, DT, (AP, PFWA, Pro Football

Weekly, Sporting News, USA Today Sports Weekly)
Antonio Cromartie, CB, (AP, PFWA, Pro Football
Weekly, USA Today Sports Weekly)
Shawne Merriman, LB, (USA Today Sports Weekly)

Lorenzo Neal, FB, (AP)
Kassim Osgood, ST, (PFWA, Pro Football Weekly)
LaDainian Tomlinson, RB, (AP, PFWA, Pro Football
Weekly, Sporting News, USA Today Sports Weekly)

#### **ALL-NFL SECOND-TEAM SELECTIONS**

- 1976 **Charlie Joiner**, WR, (Newspaper Enterprise Association)
- 1978 John Jefferson, WR, (UPI)
- 1979 **John Jefferson**, WR, (UPI)
- 1980 Rolf Benirschke, K, (AP) Dan Fouts, QB, (AP) Charlie Joiner, WR, (AP) Louie Kelcher, DT, (AP) Doug Wilkerson, G, (UPI)
- 1981 Louie Kelcher, DT, (AP)
- 1982 Tim Fox, FS, (AP)
  Gary Johnson, DT, (AP)
  Chuck Muncie, RB, (UPI)
  Russ Washington, T, (AP)
- 1983 **Dan Fouts**, QB, (UPI)
- 1985 **Wes Chandler**, WR, (College and Pro Football Newsweekly) **Dan Fouts**, OB, (AP, UPI)

Lionel James, RB, (UPI)

Jim Lachev. T. (UPI)

- 1986 Lee Williams, DE, (UPI) Billy Ray Smith, LB, (UPI)
- 1987 Chip Banks, LB, (UPI) Jim Lachey, T, (AP) Ralf Mojsiejenko, P, (AP, NEA) Billy Ray Smith, LB, (UPI) Kellen Winslow, TE, (AP)
- 1988 Lee Williams, DE, (UPI) Ralf Mojsiejenko, P, (UPI)
- 1989 **Anthony Miller**, WR, (College and Pro Football Newsweekly)
- 1989 Leslie O'Neal, DE, (College and Pro Football Newsweekly)



- Lee Williams, DE. (AP. College and Pro Football Newsweeklv)
- 1990 Marion Butts, RB, (AP, College and Pro Football Newsweeklv)
- 1991 Junior Seau, LB, (College and Pro Football Newsweekly)
- Gill Byrd, CB, (AP, College and Pro Football Newsweekly) 1992 — Anthony Miller (College and Pro Football Newsweekly) Leslie O'Neal, DE, (NEA, College and Pro Football Newsweekly)

David Richards, G. (NEA)

- Junior Seau, LB, (College and Pro Football Newsweekly)
- John Carney, K. (Football Digest), 1994 — Leslie O'Neal, DE, (AP, College and Pro Football Newsweekly)
- Dwayne Harper, CB, (Football Digest) Junior Seau, LB, (AP, College and Pro Football Newsweekly)
- 1996 Tony Martin, WR, (AP, Football Digest) Junior Seau, LB, (Football Digest)
- **Darren Bennett**, P, (Sports Illustrated) 1999 — Junior Seau, LB, (AP, College and Pro Football Newsweekly)
- 2001 Marcellus Wiley, DE, (College and Pro Football Newsweeklv)
- Donnie Edwards, LB. (AP) 2002 — LaDainian Tomlinson, RB, (AP, Football Digest)
- LaDainian Tomlinson, RB, (AP, Football Digest)
- 2004 Drew Brees, QB, (College and Pro Football Newsweekly, Football Digest and Pro Football Weekly)

Donnie Edwards, LB, (AP) Antonio Gates, TE, (College and Pro Football Newsweekly)

Mike Goff, G, (Football Digest) Jamal Williams, DT, (AP, Football Digest)

2005 — Lorenzo Neal, FB. (AP) LaDainian Tomlinson, RB, (AP)

2006 — Nate Kaeding, K, (AP)

2007 — Shawne Merriman, LB, (AP)

#### ALL-AFC SELECTIONS

1970 — **Walt Sweeney**, G, (AP) 1971 — Walt Sweeney, G, (AP, UPI)

1973 — Walt Sweeney, G, (Sporting News)

1974 — Russ Washington, T, (AP) 1977 - Louie Kelcher, DT, (UPI)

1978 — Louie Kelcher, DT, (UPI) 1979 — Fred Dean, DE. (AP) Dan Fouts, QB, (AP)

John Jefferson, WR, (AP) Wilbur Young, DT, (UPI)

Fred Dean, DE, (Pro Football Weekly) John Jefferson, WR, (UPI, Pro Football Weekly) Gary Johnson, DT, (UPI, Pro Football Weekly) Louie Kelcher, DT, (Pro Football Weekly) Kellen Winslow, TE, (UPI, Pro Football Weekly)

James Brooks, KR, (College & Pro Football Newsweekly) 1981 -Dan Fouts, QB, (College and Pro Football Newsweekly) Chuck Muncie, RB, (UPI, College and Pro Football

Newsweeklv) Doug Wilkerson, G. (UPI)

Kellen Winslow, TE, (UPI)

Kellen Winslow, TE, (UPI, College and Pro Football Newsweekly)

Rolf Benirschke, K, (UPI) Wes Chandler, WR, (UPI) Dan Fouts, QB, (UPI) Doug Wilkerson, G. (UPI) Earnest Jackson, RB. (Pro Football Weekly)

Lionel James, KR, (Football News) 1985 — 1987 — Lionel James, PR. (Pro Football Weekly)

Jim Lachey, T, (UPI) Ralf Mojsiejenko, P. (UPI and Football News) Kellen Winslow, TE, (UPI and Football News)

1989 — Anthony Miller, WR, (Pro Football Weekly) Leslie O'Neal, DE, (UPI, Pro Football Weekly) Lee Williams, DE, (UPI, Pro Football Weekly)

1990 — Marion Butts. RB. (UPI, Football News) Gill Byrd, CB, (Football News)

Gill Byrd, CB, (Football News, Pro Football Weekly) 1991 — Nate Lewis, WR, (Pro Football Weekly) Junior Seau, LB, (Football News)

1992 — Gill Byrd, CB, (UPI) Anthony Miller, WR, (UPI) Leslie O'Neal, DE, (UPI) Junior Seau, LB, (UPI)

1993 — **Anthony Miller**, WR, (UPI, Football News) **Junior Seau**, LB, (UPI, Football News)

John Carney, K. (UPI, Football News) 1994 — Andre Coleman, KR. (Football News) Darrien Gordon, PR. (Football News) Leslie O'Neal, DF. (UPL Football News) Junior Seau, LB. (UPI, Football News)

**Darren Bennett**, P. (UPI, Football News) Junior Seau, LB, (UPI, Football News)

1996 — Darrien Gordon, PR, (Football News) **Tony Martin**, WR, (Football News) Junior Seau, LB, (UPI, Football News)

1998 — Rodney Harrison, SS, (Pro Football Weekly, Football News) Junior Seau, LB, (Pro Football Weekly, Football News)

1999 — Darren Bennett, P. (Football News)

2001 — Rodney Harrison, SS, (Pro Football Weekly) Marcellus Wiley, DE, (Pro Football Weekly)

Antonio Gates, TE, (Pro Football Weekly) 2005 — Antonio Gates, TE, (Pro Football Weekly)

Jamal Williams. DT. (Pro Football Weekly) Hanik Milligan, ST, (Pro Football Weekly)

Antonio Gates, TE, (PFWA, Pro Football Weekly) 2006 — Nate Kaeding, K, (PFWA, Pro Football Weekly) Shawne Merriman, LB, (PFWA, Pro Football Weekly) Kassim Osqood, WR, (PFWA, Pro Football Weekly) LaDainian Tomlinson. RB. (PFWA, Pro Football Weekly) Jamal Williams. DT, (PFWA, Pro Football Weekly)

Antonio Cromartie, CB, (PFWA, Pro Football Weeklv) 2007 — Antonio Gates. TE. (PFWA. Pro Football Weekly) Kassim Osqood, ST, (PFWA, Pro Football Weekly) LaDainian Tomlinson, RB. (PFWA, Pro Football Weekly)

#### ALL-ROOKIE SELECTIONS

1974 — **Don Woods**, RB, (Professional Football Writers Association)

1975 -Gary Johnson, DT. (PFWA) Louie Kelcher, DT, (PFWA)

1976 — Don Macek, G. (PFWA)

1977 — Bob Rush, C. (PFWA)

John Jefferson, WR, (PFWA) 1978 — 1982 — Andre Young, S, (PFWA)

1983 — Mike Green, LB. (PFWA) Danny Walters, CB, (PFWA)

Gary Anderson, RB, (PFWA) 1985 — John Hendy, CB, (PFWA) Jim Lachey, T, (PFWA)

1986 — Leslie O'Neal, DE, (PFWA, UPI) David Richards, OL. (UPI) 1988 —

Continued next page



#### **ALL-ROOKIE SELECTIONS, cont.**

- 1989 **Burt Grossman**, DE, (PFWA, UPI) **Courtney Hall**, C, (PFWA, UPI)
- 1990 Leo Goeas, T, (PFWA, UPI) Junior Seau, LB, (UPI)
- 1991 Eric Moten, G, (PFWA) Stanley Richard, FS, (PFWA)
- 1992 **Chris Mims**, DE, (PFWA)
- 1993 Darrien Gordon, CB, (PFWA)
- 1994 Andre Coleman, KR, (PFWA, College and Pro Football Newsweekly, Football News, Pro Football Weekly)
- 1999 Jason Perry, S, (PFWA, Pro Football Weekly)
- 2001 **LaDainian Tomlinson**, RB, (PFWA, *Pro Football Weekly*)
- 2003 Jason Ball, C. (PFWA, Pro Football Weekly)
  Quentin Jammer, CB. (PFWA, Pro Football Weekly)
  Ben Leber, LB, (PFWA, Pro Football Weekly)
- 2004 **Nate Kaeding**, K, (PFWA, Pro Football Weekly) **Shane Olivea**, T, (PFWA, Pro Football Weekly)
- 2005 Luis Castillo, DE, (PFWA, Pro Football Weekly) Shawne Merriman, LB, (PFWA, Pro Football Weekly)
- 2006 Marcus McNeill, T, (PFWA, Pro Football Weekly)
- 2007 Brandon Siler, LB, (PFWA, Pro Football Weekly)

## AMERICAN FOOTBALL LEAGUE

#### ALL-STAR GAME (Starters capitalized)

- 1962 EARL FAISON (DE), DICK HARRIS (CB), BILL HUDSON (DT), EMIL KARAS (LB), JACK KEMP (QB), DAVE KOCUREK (TE), CHARLIE MCNEIL (S), RON MIX (T), DON NORTON (WR), ERNIE WRIGHT (T), George Blair (CB-K)
- 1963 REG CAROLAN (WR), EARL FAISON (DE), EMIL KARAS (LB), DAVE KOCUREK (TE), ERNIE LADD (DT), Keith Lincoln (RB), Paul Maguire (LB), RON MIX (T) Don Norton (WR) Bob Zeman (LS)
- 1964 LANCE ALWORTH (WR), EARL FAISON (DE), EMIL KARAS (LB), ERNIE LADD (DT), KEITH LIN-COLN (RB), RON MIX (T), TOBIN ROTE (QB), Chuck Allen (LB), Paul Lowe (RB), Ernie Wright (T)
- 1965 CHUCK ALLEN (LB), LANCE ALWORTH (WR), FRANK BUNCOM (LB), EARL FAISON (DE), DAVE KOCUREK (TE), ERNIE LADD (DT), KEITH LINCOLN (RB), RON MIX (T), WALT SWEENEY (G), John Hadl (OB)
- 1966 EARL FAISON (DE), KENNY GRAHAM (S), JOHN HADL (QB), ERNIE LADD (DT), PAUL LOWE (RB), Lance Alworth (WR), Frank Buncom (LB), Leslie "Speedy" Duncan (CB), Willie Frazier (TE), Keith Lincoln (RB), Ron Mix (T), Walt Sweeney (G), Ernie Wright (T)
- 1967 LANCE ALWORTH (WR), RON MIX (T), Leslie "Speedy" Duncan (CB), Willie Frazier (TE), Jacque MacKinnon (TE), Walt Sweeney (G), Dick Van Raaphorst (K)
- 1968 LANCE ALWÖRTH (WR), FRANK BUNCOM (LB), LESLIE "SPEEDY" DUNCAN (CB), KENNY GRAHAM (S), RON MIX (T), WALT SWEENEY (G), Willie Frazier (TE), Brad Hubbert (FB), Dick Post (RB), Rick Redman (LB)
- 1969 LANCE ALWORTH (WR), KENNY GRAHAM (S), JOHN HADL (QB), JACQUE MacKINNON (TE), RON MIX (T), WALT SWEENEY (G), Gary Garrison (WR)
- 1970 LANCE ALWORTH (WR), STEVE DELONG (DE), KENNY GRAHAM (S), JOHN HADL (QB), DICK POST (RB), WALT SWEENEY (G)

#### AFC-NFC PRO BOWL (Starters capitalized)

Years for AFL All-Star game and for AFC-NFC

Pro Bowl denote years games played, not the seasons.

- 1971 WALT SWEENEY (G), Gary Garrison (WR) 1972 — WALT SWEENEY (G), Gary Garrison (WR)
- 1973 GARY GARRISON (WR), DEACON JONES (DE),
- John Hadl (QB), Walt Sweeney (G)
- 1975 Russ Washington (T)
- 1976 Russ Washington (T)
- 1977 Charlie Joiner (WR)
- 1978 Louie Kelcher (DT), Russ Washington (T)
- 1979 LOUIE KELCHER (DT), RUSS WASHINGTON (T), John Jefferson (WR)
- 1980 FRED DEAN (DE), DAN FOUTS (QB), JOHN JEF-FERSON (WR), RUSS WASHINGTON (T), Gary Johnson (DT), Charlie Joiner (WR), Ed White (G)
- 1981 FRED DEAN (DE), KELLEN WINSLOW (TE), LOUIE KELCHER (DT), JOHN JEFFERSON (WR), GARY JOHNSON (DT), Dan Fouts (QB), Charlie Joiner (WR), Doug Wilkerson (G)
- 1982 KELLEN WINSLOW (TE), DOUG WILKERSON (G), GARY JOHNSON (DT), Dan Fouts (QB), Chuck Muncie (RB)
- 1983 WES CHANDLER (WR), DAN FOUTS (QB), GARY JOHNSON (DT), DOUG WILKERSON (G), KELLEN WINSLOW (TE), Rolf Benirschke (K), Chuck Muncie (RB)
- 1984 DAN FOUTS (QB), Kellen Winslow (TE), Wes Chandler (WR)
- 1985 Earnest Jackson (RB)
- 1986 DAN FOUTS (QB), Wes Chandler (WR)
- 1987 GARY ANDERSON (RB)
- 1988 KELLEN WINSLOW (TE), Jim Lachey (T), Ralf Mojsiejenko (P)
- 1989 LEE WILLIAMS (DE)
- 1990 LEE WILLIAMS (DE), Anthony Miller (WR), Leslie O'Neal (DE)
- 1991 MARION BUTTS (RB), ANTHONY MILLER (WR), LESLIE O'NEAL (DE)
- 1992 GILL BYRD (CB), JUNIOR SEAU (LB), Marion Butts (RB)
- 1993 GILL BYRD (CB), ANTHONY MILLER (WR), LESLIE O'NEAL (DE), JUNIOR SEAU (LB), Ronnie Harmon (RB)
- 1994 ANTHONY MILLER (WR), LESLIE O'NEAL (DE), JUNIOR SEAU (LB)
- 1995 NATRONE MEANS (RB), LESLIE O'NEAL (DE), JUNIOR SEAU (LB), John Carney (K)
- 1996 JUNIOR SEAU (LB), Darren Bennett (P), Leslie O'Neal (DF)
- 1997 TONY MARTIN (WR), JUNIOR SEAU (LB)
- 1998 Eric Metcalf (KR), Junior Seau (LB)
- 1999 RODNEY HARRISON (SS), JUNIOR SEAU (LB)
- 2000 Junior Seau (LB)
- 2001 JUNIOR SEAU (LB). Darren Bennett (P)
- 2002 RODNEY HARRISON (SS), MARCELLUS WILEY (DE), RYAN McNEIL (CB), Junior Seau (LB)
- 2003 Donnie Edwards (LB), Junior Seau (LB), LaDainian Tomlinson (RB)
- 2005 ANTONIO GATES (TE), LaDAINIAN TOMLINSON (RB), Drew Brees (QB)
- 2006 ANTONIO GATES (TE), LORENZO NEAL (FB), JAMAL WILLIAMS (DT), SHAWNE MERRIMAN (LB), Hanik Milligan (ST), LaDainian Tomlinson (RB)
- 2007 MARCUS MCNĒILL (T), SHAWNE MERRIMAN (LB), LORENZO NEAL (FB), LaDAINIAN TOM-LINSON (RB), JAMAL WILLIAMS (DT), David Binn (LS), Antonio Gates (TE), Nick Hardwick



(C), Nate Kaeding (K), Kassim Osgood (ST)
Philip Rivers (QB) was selected but did not play
due to a foot injury.

2008 — ANTONIO GATES (TE), LORENZO NEAL (FB), LaDAINIAN TOMLINSON (RB), Antonio Cromartie (CB), Kris Dielman (G), Marcus McNeill (T), Shawne Merriman (LB), Kassim Osgood (ST), Jamal Williams (DT). Gates, Tomlinson, Rivers and Williams did not play due to injury.

#### PRO BOWL PLAYER OF THE GAME

1982 — Dan Fouts (QB), John Jefferson (WR)

#### AFC OFFENSIVE PLAYER OF THE WEEK

1984 — **Dan Fouts**, QB, (Week 6)

1985 — Lionel James, RB, (Weeks 3, 10) Dan Fouts, QB, (Week 9) 1986 — Charlie Joiner, WR, (Week 5)

1987 — **Dan Fouts**, QB, (Week 8) 1988 — **Gary Anderson**, RB, (Week 11) 1990 — **Marion Butts**. RB, (Week 13)

1990 — Marion Butts, RB, (Week 13) 1991 — Rod Bernstine, RB, (Week 16) 1992 — Rod Bernstine, RB, (Week 7)

Stan Humphries, QB, (Week 8)
1994 — Natrone Means, RB, (Week 6)

Stan Humphries, QB, (Week 16)
1995 — Tony Martin, WR, (Week 16)
1996 — Stan Humphries, QB, (Week 4)

1997 — **Tony Martin**, WR, (Week 5) **Gary Brown**, RB, (Week 6)

2002 — **LaDainian Tomlinson**, RB, (Weeks 4, 13) 2003 — **LaDainian Tomlinson**, RB, (Week 7)

2003 — **LaDainian Tomlinson**, RB, (Week 7) **Doug Flutie**, QB, (Week 10)

2004 — **Drew Brees**, QB, (Week 8)

2005 — **LaDainian Tomlinson**, RB, (Weeks 3, 6, 12) **Drew Brees**, QB, (Week 4)

2006 — Philip Rivers, QB, (Week 6)

LaDainian Tomlinson, RB, (Weeks 9, 11, 14, 15)

2007 — Philip Rivers, QB, (Week 5)

#### AFC DEFENSIVE PLAYER OF THE WEEK

1986 — Billy Ray Smith, LB, (Week 1) Jeff Dale, S. (Week 10)

1988 — **Gill Byrd**, CB, (Week 15) 1989 — **Gill Byrd**, CB, (Week 3)

Leslie O'Neal, DE, (Weeks 9, 16)

1990 — **Gill Byrd**, CB, (Week 8)

1991 — **Billy Ray Smith**, LB, (Week 12) 1992 — **Stan Humphries**, OB, (Week 8)

1993 — **Junior Seau**, LB, (Week 3) **Donald Frank**, CB, (Week 9)

1994 — Junior Seau, LB, (Week 1)

1995 — **Rodney Harrison**, SS, (Week 2) **Leslie O'Neal**, DE, (Week 8)

1996 — **Junior Seau**, LB, (Weeks 5, 10)

1998 — **Norman Hand**, DT, (Week 7) 1999 — **Rodney Harrison**, SS, (Week 5)

2002 — Marcellus Wiley, DE, (Week 3) 2004 — Drayton Florence, CB, (Week 13)

**Donnie Edwards**, LB, (Week 14) 2005 — **Shawne Merriman**, LB, (Week 15)

2006 — **Jamal Williams**, DT, (Week 4) **Shawne Merriman**, LB, (Week 16)

2007 — Antonio Cromartie, CB, (Week 10) Shawne Merriman, LB, (Week 13) Jyles Tucker, LB, (Week 17)

#### AFC SPECIAL TEAMS PLAYER OF THE WEEK

1993 - **John Carney**, K, (Weeks 1, 3)

1994 — John Carney, K, (Week 4)
Darrien Gordon, PR, (Week 13)
Andre Coleman, KR, (Week 17)

1995 — Andre Coleman, KR, (Week 3)

1996 — **John Carney**, K, (Weeks 1, 5) 1997 — **Eric Metcalf**, PR, (Week 10)

1998 — **John Carney**, K, (Week 1)

1999 — **John Carney**, K, (Week 14)

2000 — Ronney Jenkins, KR, (Week 2) John Carney, K, (Week 13)

2001 — **Tim Dwight**, PR, (Week 1) **Wade Richey**, K, (Week 2)

2007 — Mike Scifres, P, (Week 8) Antonio Cromartie, CB, (Week 9) Darren Sproles, KR-PR, (Week 10)

#### AFC OFFENSIVE PLAYER OF THE MONTH

1989 — Anthony Miller, WR, (November)

1992 — **Stan Humphries**, QB, (October) 1994 — **Stan Humphries**, QB, (September)

1994 — Stan Humphries, QB, (September) Natrone Means, RB, (October) 1995 — Tony Martin, WR, (December)

1995 — **Tony Martin**, WK, (December)

2006 — **LaDainian Tomlinson**, RB, (November)

#### AFC DEFENSIVE PLAYER OF THE MONTH

1992 — Chris Mims, DE, (November) Leslie O'Neal, DE, (December)

2001 — **Ryan McNeil**, CB, (September) 2002 — **Junior Seau**, LB, (September)

2007 — Antonio Cromartie, CB, (December)

#### AFC SPECIAL TEAMS PLAYER OF THE MONTH

1993 — **John Carney**, K, (September)

1994 — **John Carney**, K, (October) **Andre Coleman**. KR. (December)

1995 — Andre Coleman, KR, (September) 1996 — John Carney, K, (September)

1997 — Greg Davis, K, (October)
Eric Metcalf, PR, (November)

2001 — Ronney Jenkins, KR, (October)

#### NFL OFFENSIVE ROOKIE OF THE MONTH

2006 — Marcus McNeill, T, (September)

### AFC OFFENSIVE ROOKIE OF THE MONTH

2001 - LaDainian Tomlinson, RB, (September)

#### AFC DEFENSIVE ROOKIE OF THE MONTH

1997 - Paul Bradford, CB, (November)

#### FED EX GROUND NFL PLAYER OF THE YEAR

2006 — LaDainian Tomlinson, RB

#### FED EX AIR NFL PLAYER OF THE WEEK

2003 - Doug Flutie, QB, (Week 10)

2004 — **Drew Brees**, QB, (Weeks 8, 9) 2005 — **Drew Brees**. OB. (Week 11)

2005 — **Drew Brees**, QB, (Week 11) 2006 — **Philip Rivers**, QB, (Week 6)

2007 — Philip Rivers, OB, (Week 5)

#### FED EX GROUND NFL PLAYER OF THE WEEK

2003 — LaDainian Tomlinson, RB, (Week 10) 2004 — LaDainian Tomlinson, RB, (Week 14)

2005 — **LaDainian Tomlinson**, RB, (Weeks 3, 4, 6, 9, 12)



### FED EX GROUND NFL PLAYER OF THE WEEK, cont.

2006 — **LaDainian Tomlinson**, RB, (Weeks 1, 6, 9, 10, 11, 13.14.15)

2007 — **LaDainian Tomlinson**, RB, (Week 13) **Michael Turner**, RB, (Week 5)

#### GMC DEFENSIVE PLAYER OF THE WEEK

2007 — Antonio Cromartie, CB, (Week 10)

# PRO BOWL APPEARANCES

- 12 Junior Seau (1991-2002)
- 6 Dan Fouts (1980-84, 1986), Leslie O'Neal (1990-91, 1993-96)
- 5 Russ Washington (1975-76, 1979-80), Kellen Winslow (1981-84, 1988)
- 4 Gary Johnson (1980-83), Anthony Miller (1990-91, 1993-94), LaDainian Tomlinson (2003-2007)
- Wes Chandler (1983-84, 1986), Gary Garrison (1971-73), Antonio Gates (2005-07), John Jefferson (1979-81),
   Charlie Joiner (1977, 1980-81), Louie Kelcher (1978-79, 1981), Shawne Merriman (2006-08), Lorenzo Neal (2006-08),
   Walt Sweeney (1971-73), Doug Wilkerson (1981-83)
- Darren Bennett (1996, 2001), Marion Butts (1991-92), Gill Byrd (1992-93), Fred Dean (1980-81), Rodney Harrison (1999, 2002), Marcus McNeill (2007-08), Chuck Muncie (1982-83), Kassim Osgood (2007-08), Jamal Williams (2006-07), Lee Williams (1989-90)
- Gary Anderson (1987), Rolf Benirschke (1983), David Binn (2007), Drew Brees (2005), John Carney (1995),
   Antonio Cromartie (2008), Kris Dielman (2008), Donnie Edwards (2004), John Hadl (1973), Nick Hardwick (2007),
   Ronnie Harmon (1993), Earnest Jackson (1985), Deacon Jones (1973), Nate Kaeding (2007), Jim Lachey (1988),
   Tony Martin (1997), Ryan McNeil (2002), Natrone Means (1995), Eric Metcalf (1998), Hanik Milligan (2006),
   Ralf Mojsiejenko (1988), Ed White (1980), Marcellus Wiley (2002)



2008 Pro Bowl. Photo: Mike Nowak



# SAN DIEGO CHARGERS HONORS

#### **CHARGERS RETIRED NUMBERS**

1988 — **Dan Fouts** (number 14) 2005 — **Lance Alworth** (number 19)

#### **CHARGERS HALL OF FAME**

1976 — Frank Buncom,\* LB, 1962-67 Emil Karas,\* LB, 1960-64, 66 Bob Laraba,\* LB, 1960-61 Jacque MacKinnon,\* TE, 1961-69

1977 — **Lance Alworth**, WR, 1962-70

1978 — **Ron Mix**, T, 1960-69 1979 — **Paul Lowe**. RB. 1960-68

1980 — **Barron Hilton**, Majority Owner, 1960-66

Keith Lincoln, RB, 1961-66, 1968

1981 — Ernie Ladd, DT, 1961-65 Walt Sweeney, G, 1963-73

1983 — **John Hadl**, QB, 1962-72 1984 — **Chuck Allen**. LB. 1961-69

1985 - **Gary Garrison**, WR, 1966-76

Sid Gillman, Head Coach,1960-69, 1971

1986 — **Earl Faison**, DE, 1961-66 1993 — **Dan Fouts**, QB, 1973-87 **Charlie Joiner** WR, 1976-86

1994 — **Don Coryell**, Head Coach, 1978-86 1995 — **Leslie "Speedy" Duncan**, CB, 1964-70

1995 — **Kellen Winslow**, TE, 1979-87 1995 — **Russ Washington** T 1968-82

1995 — Russ Washington, T, 1968-82 1996 — George Pernicano, Minority Owner, 1961-present

1997 — **Rolf Benirschke**, K, 1977-86 1998 — **Gill Byrd**, CB, 1983-92

1999 — **Gary "Big Hands" Johnson**, DL, 1975-84

2000 — **Doug Wilkerson**, OL, 1971-84 2001 — **Wes Chandler**, WR 1981-87

2002 — **Stan Humphries**, QB, 1992-97 **Bobby Ross**. Head Coach. 1992-96

2003 — **Louie Kelcher**, DT, 1975-83

2004 — **Don Macek**, C, 1976-89 **Ed White**, G, 1978-85

2007 — **Fred Dean**, DE, 1975-81 \*Honorary Members (Inducted posthumously)

#### CHARGERS MOST VALUABLE PLAYER

1961 — **Earl Faison**, DE 1962 — **Ron Mix**. T

1963 — **Tobin Rote**, QB

1964 — Keith Lincoln, FB 1965 — Lance Alworth, WR

1966 — Lance Alworth, WR

1967 — **John Hadl**, QB

1968 — **John Hadl**, QB 1969 — **Steve DeLong**, DE

1970 — Gary Garrison, WR

1971 — **John Hadl**, QB 1972 — **Cid Edwards**, RB

1973 — Russ Washington, T

1974 — **Don Woods**, RB 1975 — **Pat Curran**. TE

1976 — Charlie Joiner, WR 1977 — Louie Kelcher, DT

1978 — **John Jefferson**, WR

1979 — Dan Fouts, QB 1980 — John Jefferson, WR

1981 — **Dan Fouts**, QB 1982 — **Dan Fouts**, OB 1983 — Charlie Joiner, WR 1984 — Earnest Jackson. RB

1985 — Lionel James, RB 1986 — Gary Anderson, RB

1987 — Billy Ray Smith, LB 1988 — Gary Anderson, RB

1989 — Anthony Miller, WR 1990 — Marion Butts. RB

1990 — Marion Butts, RB 1991 — Ronnie Harmon, RB

1992 — Ronnie Harmon, RB 1993 — Leslie O'Neal, DF

Junior Seau, LB 1994 — Natrone Means, RB

1995 — **Dwayne Harper**, CB **Leslie O'Neal**, DE

1996 — Tony Martin, WR 1997 — Junior Seau I B

1998 – Junior Seau, LB

1999 — Junior Seau, LB 2000 — Junior Seau, LB

2001 — Junior Seau, LB 2002 — LaDainian Toml

2002 — **LaDainian Tomlinson**, RB 2003 — **LaDainian Tomlinson**, RB

2004 — **Drew Brees**, QB

2005 — LaDainian Tomlinson, RB 2006 — LaDainian Tomlinson, RB

2006 — LaDainian Tomlinson, RB

#### **CHARGERS LINEMAN OF YEAR**

1971 — **Walt Sweeney**, G

1972 — Deacon Jones, DE 1973 — Russ Washington, T

1974 — **Doug Wilkerson**, G 1975 — **Doug Wilkerson**, G

1976 — **Doug Wilkerson**, G 1977 — **Doug Wilkerson**, G

1978 — Fred Dean, DE 1979 — Wilbur Young, DT

1980 — **Gary "Big Hands" Johnson**, DT

1981 — Doug Wilkerson, G 1982 — Doug Wilkerson, G

1983 — **Ed White**, G 1984 — **Ed White**, T

1984 — Ed White, I Doug Wilkerson, G

1985 — **Ed White**, G

1986 — Jim Lachey, T 1987 — Jim Lachev, T

1988 — Lee Williams, DE

1989 — Leslie O'Neal, DE

Lee Williams, DE 1990 — Lee Williams, DE

1990 — Lee Williams, DE 1991 — Courtney Hall, C

Harry Swayne, T

1992 — Leslie O'Neal, DE 1993 — Courtney Hall, C

1993 — Courtney Hall, C 1994 — Leslie O'Neal. DE

1995 — **Shawn Lee**, DT

1996 — Eric Moten, G 1997 — Raleigh McKenzie, C John Parrella, DT

1998 — Norman Hand, DT 1999 — Norman Hand, DT

Raylee Johnson, DE 2000 — John Parrella, DT

2001 — **Raylee Johnson**, DE



#### CHARGERS LINEMAN OF YEAR, cont.

2002 — Jason Ball. C

2003 — Cory Raymer, C

DeQuincy Scott, DT 2004 — Jamal Williams, DT

2005 — Jamal Williams. DT

2006 — Kris Dielman. G

Marcus McNeill. T Jamal Williams, DT

2007 — Kris Dielman, G

#### **CHARGERS MOST INSPIRATIONAL PLAYER**

(Fmil Karas Memorial Award)

1975 — Pat Curran, TE

1976 — Tom Graham, MLB

1977 — **Pat Curran** TF

1978 — Hank Bauer, HB 1979 - Glen Edwards, FS

1980 - Rolf Benirschke, K

Glen Edwards, S

Charlie Joiner, WR

1981 — Charlie Joiner, WR

1982 - Charlie Joiner, WR

1983 - Charlie Joiner, WR 1984 —

Charlie Joiner, WR 1985 — Charlie Joiner, WR

1986 — Charlie Joiner, WR

1987 — Woodrow Lowe, LB

1988 - **Gill Byrd**, CB

1989 - **Gill Byrd**, CB

1990 - Gill Byrd, CB

1991 - Gill Bvrd, CB

1992 — Gill Byrd, CB

1993 — Gill Byrd, CB

1994 — Eric Bieniemy, RB Eric Moten, G

1995 — **Eric Moten**, G

1996 — **Kevin Ross**, S

1997 - Junior Seau, LB

1998 — Charles Dimry, CB

1999 — Charles Dimry, CB

2000 - John Parrella, DT

2001 - John Parrella, DT 2002 — Junior Seau. LB

2003 - Doug Flutie, QB

LaDainian Tomlinson, RB

2004 — Drew Brees, QB

2005 — Randall Godfrey, LB

2006 — Randall Godfrey, LB

2007 - Carlos Polk, LB

Philip Rivers, QB

#### **CHARGERS DEFENSIVE PLAYER OF YEAR**

(David Griggs Memorial Award)

1996 - Rodney Harrison, S

1997 — Rodney Harrison, S 1998 — Junior Seau LB

1999 — Junior Seau, LB

2000 — Rodney Harrison, S

2001 — Rodney Harrison, S

Ryan McNeil. CB

2002 — Donnie Edwards I B

2003 — Donnie Edwards, LB

2004 — Jamal Williams, DT 2005 — Jamal Williams, DT

2006 - Shawne Merriman, LB

2007 — Antonio Cromartie, CB

#### CHARGERS OFFENSIVE PLAYER OF YEAR

(Rodney Culver Memorial Award)

1996 - Tony Martin, WR

1997 — Garv Brown, RB

Natrone Means, RB

1999 - Jeff Graham, WR

2000 - Freddie Jones, TE

2001 — LaDainian Tomlinson, RB

2002 - LaDainian Tomlinson, RB 2003 - LaDainian Tomlinson, RB

2004 — Antonio Gates, TE

2005 — Antonio Gates, TE

LaDainian Tomlinson. RB

2006 — Philip Rivers, QB

2007 - LaDainian Tomlinson, RB

#### CHARGERS SPECIAL TEAMS PLAYER OF YEAR

1978 - Artie Owens, WR

Pete Shaw. 5 1979 — Pete Shaw S

1980 — Hank Bauer, RB 1981 — Hank Bauer, RB

1982 — Ray Preston, LB

1983 — Derrie Nelson, LB

1984 — Vince Osby, LB

1985 — Derrie Nelson, RB

1986 — Ty Allert, LB

1987 — Daniel Hunter, CB

1988 — Randy Kirk, LB Ken Woodard, LB

1989 -1990 — John Carney, K

1991 — Darren Carrington, S

1992 — Darren Carrington, S

1993 — Lew Bush I B

1994 — Andre Coleman, WR 1995 — Andre Coleman, WR

1996 — Mark Montreuil, CB

1997 — Eric Metcalf, WR

1998 - Steve Tovar, LB

1999 - Fred McCrary, FB

2000 - Darren Bennett, P

2001 — Ronney Jenkins, RB

2002 — Carlos Polk, LB

2003 — Leon Johnson, RB Carlos Polk, LB

2004 - Mike Scifres, P

2005 — Kassim Osgood, WR

2006 — Kassim Osgood, WR

2007 — Kassim Osqood, WR

# CAPTAINS

1961 — Jack Kemp (OB), Bill Hudson (DT)

1962 - Dave Kocourek (TE), Chuck Allen (MLB)

1963 - Ron Mix (T), Emil Karas (LB) 1964 —

Tobin Rote (QB), Earl Faison (DE) 1965 - John Hadl (OB), Chuck Allen (MLB)

1966 - John Hadl (OB), Chuck Allen (MLB)

1967 — John Hadl (OB), Sam Gruneisen (C), Chuck Allen (MLB). Frank Buncom (LB)

1968 — John Hadl (OB). Sam Gruneisen (C). Chuck Allen (MLB), Frank Buncom (LB)

1969 - John Hadl (QB), Ron Mix (T), Chuck Allen (LB), Rick Redman (MLB)

1970 — John Hadl (QB), Sam Gruneisen (C), Kenny Graham (S), Rick Redman (LB)

John Hadl (OB). Pettis Norman (TE). Rick Redman (LB), Pete Barnes (LB)



- 1972 John Hadl (OB), Sam Gruneisen (C), Deacon Jones (DF)
- 1973 John Unitas (QB), Deacon Jones (DE) 1974 — Russ Washington (T). Cov Bacon (DE). Dave Rowe (DT)
- Russ Washington (T), Chris Fletcher (S) 1975 — 1976 — Russ Washington (T), Chris Fletcher (S)
- 1977 James Harris (QB), Louie Kelcher (DT),
- Ray Preston (LB)
- 1978 Russ Washington (T), Louie Kelcher (DT)
- 1979 Russ Washington (T), Louie Kelcher (DT) Woodrow Lowe (LB), Doug Wilkerson (G).
- Ed White (G), Louie Kelcher (DT)
- Woodrow Lowe (LB), Doug Wilkerson (G), 1981 — Ed White (G), Louie Kelcher (DT)
- Woodrow Lowe (LB). Doug Wilkerson (G). 1987 —
- Ed White (G), Hank Bauer (RB)
- 1983 Woodrow Lowe (LB), Doug Wilkerson (G), Ed White (G), Ray Preston (LB)
- 1984 Woodrow Lowe (LB), Doug Wilkerson (G), Charlie Joiner (WR) Ray Preston (LB)
- Woodrow Lowe (LB). Billy Ray Smith (LB). Ed White (G). Charlie Joiner (WR)
- Woodrow Lowe (LB), Charlie Joiner (WR)
- 1987 Dan Fouts (QB), Don Macek (C), Billy Ray Smith (LB), Lee Williams (DE)
- 1988 Billy Ray Smith (LB), Dennis McKnight (G), Lee Willams (DE), Don Macek (C)
- 1989 Billy Ray Smith (LB), Leslie O'Neal (LB), Anthony Miller (WR), Lee Williams (DE)
- Martin Bayless (SS), Richard Brown (LB), 1990 — **Broderick Thompson** (⊤)
- 1991 Alternated each game
- 1992 Alternated each game
- 1993 Alternated each game
- Stan Brock (T), Courtney Hall (C), Leslie O'Neal (DE), Junior Seau (LB)
- Stan Brock (T), Courtney Hall (C), Leslie O'Neal (DE), Junior Seau (LB)
- 1996 -Tony Martin (WR), Eric Moten (G), Kevin Ross (S), Junior Seau (LB)
- Alternated each game 1997 —
- 1998 Alternated each game
- 1999 Alternated each game
- 2000 Alternated each game
- 2001 Alternated each game
- 2002 Alternated each game
- 2003 Drew Brees (OB). Donnie Edwards (LB). Carlos Polk (LB). LaDainian Tomlinson (RB)
- Donnie Edwards (LB), Carlos Polk (LB), LaDainian Tomlinson (RB), Jamal Williams (DT)
- 2005 Drew Brees (OB), Steve Foley (LB), Hanik Milligan (S), Kassim Osgood (WR). LaDainian Tomlinson (RB). Jamal Williams (DT)
- 2006 Randall Godfrey (LB), Kassim Osgood (WR), Philip Rivers (OB), LaDainian Tomlinson (RB)
- Shawne Merriman (LB), Kassim Osgood (WR), 2007 — Philip Rivers (QB), LaDainian Tomlinson (RB), Jamal Williams (DT)

#### 2004 ALUMNI PLAYER OF THE WEEK

- Week 1 **Drew Brees**
- Week 2 Stephen Cooper
- Jamal Williams Week 3
- Week 4 Reche Caldwell
- Week 5 Jesse Chatman
- Eric Parker Week 6

- Terrence Kiel Week 7
- Week 8 Ben Leber
- Week 9 Antonio Gates
- Week 10 -LaDainian Tomlinson
- Week 11 -Offensive Line
- Week 12 -Donnie Edwards
- Week 13 -Mike Scifres
- Week 14 -Lorenzo Neal
- Week 15 -Steve Foley
- Week 16 -Doug Flutie

# 2005 ALUMNI PLAYER OF THE WEEK

- Week 1 Kassim Osgood
- Week 2 Randall Godfrev
- Week 3 LaDainian Tomlinson
- Week 4 Drew Brees
- Week 5 **Donnie Edwards**
- Week 6 Roman Oben Week 7 Jamar Fletcher
- Week 8 Antonio Gates
- Week 9 Shaun Phillips
- Week 10 -Keenan McCardell
- Week 11 -Eric Parker
- Week 12 -Clinton Hart
- Week 13 -Jamal Williams
- Week 14 -Nate Kaeding
- Week 15 -Luis Castillo

# 2006 ALUMNI PLAYER OF THE WEEK

- Week 1 **Shawne Merriman** Week 2 **Philip Rivers**
- Week 3 Jamal Williams
- Week 4 Fric Parker
- Week 5 LaDainian Tomlinson
- Week 6 Nate Kaeding Week 7 Marlon McCree
- Week 8 Randall Godfrey
- Week 9 Malcom Floyd
- Week 10 -Offensive Line
- **Ouentin Jammer** Week 11 -
- Week 12 -Lorenzo Neal
- Week 13 -Antonio Gates
- Week 14 -Vincent Jackson
- Week 15 -**Jacques Cesaire**
- Week 16 -Shaun Phillips

# 2007 ALUMNI PLAYERS OF THE MONTH

- Antonio Gates (Off), Jamal Williams (Def), September – Carlos Polk (ST)
- October LaDainian Tomlinson (Off), Stephen Cooper (Def), Kassim Osqood (ST)
- November -Kris Dielman (Off), Antonio Cromartie (Def). Mike Scifres (ST)
- Chris Chambers (Off), Clinton Hart (Def), December -
  - Brandon Siler (ST)
- Philip Rivers (Off), Quentin Jammer (Def), January
  - Mike Scifres (ST)



# CHRONOLOGY

#### 1959

- Aug. 14 First meeting of proposed football league is held in Chicago with representatives of six teams, including Los Angeles entry headed by Barron Hilton.
- Aug. 22 Second meeting of proposed football league is held in Dallas with announcement that league will be known as "American Football League."
- **Oct. 14**—Frank Leahy, former Notre Dame football coach, is named general manager of Los Angeles team.
- Oct. 28 Gerald Courtney of Hollywood wins expenses-paid trip to Mexico City and Acapulco for submitting "Chargers" in name-the-team contest. The organization liked the name, Chargers, because "Charge" is what fans yelled at USC games in the Coliseum.

#### 1960

- **Jan. 7**—Sid Gillman signs three-year contract to become head coach of Chargers.
- March 20 Owner Barron Hilton unveils Chargers uniforms, blue and gold with lightning bolts on sides of helmets and trousers, at a cocktail party at Hilton's Santa Monica residence. Jack Kemp and Ron Mix model the uniforms. Hilton chose lightning bolts because he associated a "Charge" of lightning with a lightning bolt. He also liked the bolts that were on the helmets of the Air Force Academy football team, but wanted something slightly different, so he had the "Chargers Bolt" designed to be different and placed them on the uniforms.
- April 9-12 A total of 207 candidates is reduced to three who are invited back to summer training camp after fourday tryout camp in Burbank.
- June 9-AFL teams sign five-year contract with American Broadcasting Company for televising selected games.
- **July 1**–General manager Frank Leahy resigns because of poor health.
- **July 8**-Chargers open training camp at Chapman College, Orange, 30 miles Southeast of Los Angeles.
- **July 9**–Sid Gillman assumes dual role of coach and general manager.
- Aug. 6-Paul Lowe returns opening kickoff 105 yards for a touchdown as Chargers defeat New York Titans 27-7 before 27,778 in Los Angeles Coliseum in first preseason game.
- **Sept. 10**–The Chargers overcome 20-7 deficit in fourth quarter to defeat Dallas 21-20 before 17,724 persons in Coliseum in opening league game.
- **Dec. 10**–A crowd of 9,928 at Coliseum watches Chargers top Denver 41-33 to clinch AFL Western Division title.
- **Dec. 23**—Hilton says he will accept invitation to visit San Diego for possible move of Chargers from Los Angeles.

#### 1961

- Jan. 1–A crowd of 32,183 in Jeppesen Stadium and a national television audience sees host Houston defeat Chargers 24-16 for AFL Championship.
- Jan. 6—Civic leaders form Greater San Diego Sports Association to attract major-league sports following Hilton's visit to San Diego.
- **Feb. 10**–AFL gives Hilton formal approval to move Chargers to San Diego.
- May 1–Workers begin enlarging the Chargers future home, Balboa Stadium, which will add an upper deck and increase capacity from 23,000 to 34,000.

- July 22-The Chargers open training camp at University of San Diego.
- Aug. 6 Balboa Stadium is reminiscent of ancient Roman ruins as Chargers defeat Houston 27-14, on a 93-degree afternoon before paid crowd of 12,304 in first preseason game.
- **Nov. 19**-Chargers defeat Dallas 24-14 to clinch AFL West title with five games remaining; Charlie McNeil makes club's 43rd pass interception, a professional record.
- Dec.17–The Chargers lose to Boston 41-0 in Balboa Stadium, but Dick Harris intercepts Babe Parilli's pass to Gino Cappelletti, the Chargers 49th interception of the season, setting a new NFL record.
- **Dec. 24** Houston defeats Chargers 10-3 before 29,556 in Balboa Stadium to win second AFL championship.

#### 1962

- Jan. 7–West defeats East 47-27 in Balboa Stadium in first AFL All-Star game, featuring 11 Chargers players and the team's coaches.
- Sept. 16-Keith Lincoln returns kickoff 103 yards versus New York Titans for first kickoff return touchdown in team history.

#### 1963

- Jan. 13-Earl Faison is named Outstanding Defensive Player as West defeats East 21-14 in AFL All-Star game before 27,641 in Balboa Stadium.
- April 30 Barron Hilton and his father, Conrad, sell one-third of their interest in the Chargers to San Diego businessmen John Mabee, George Pernicano, Kenneth Swanson and James Copley, and Los Angeles businessman M.L. Bengston.
- July 10-The Chargers open training camp at Rough Acres Ranch, located near Boulevard, a hamlet of 100 persons in the mountains of east San Diego County, 60 miles from the city.
- Dec. 22 Eight Chargers score and Paul Lowe rushes for 183 yards and two touchdowns on 17 carries as Chargers clinch AFL West title with 58-20 victory over Denver. The season ended one week later than scheduled after AFL postponed games weekend following Nov. 22 assassination of President John F. Kennedy.

- Jan. 5 Keith Lincoln accounts for 349 yards of total offense as Chargers win AFL Championship defeating Boston 51-10 before 30,127 in Balboa Stadium.
- Jan. 19 Lincoln is named MVP after gaining 121 yards on 14 carries as West defeats East, 27-14 in front of 20,016 in AFL All-Star game at Balboa Stadium.
- Jan. 29–AFL signs a five-year television contract with National Broadcasting Company for a record \$36 million; the contract will commence with the 1965 season.
- July 15 The Chargers open training camp at the TraveLodge in Escondido.
- Oct. 3–The Chargers and New York Jets tied 17-17 before a record AFL crowd of 50,222 fans, including 46,828 paid, in New York's Shea Stadium.
- Nov. 26–A Balboa Stadium attendance record of 34,865 is set as Buffalo defeats San Diego 27-24 on Thanksgiving Day.
- **Dec. 6**—The Chargers defeat the Jets 38-3 before 25,753 in Balboa Stadium to clinch their fourth AFL West title in five years.



**Dec. 26**–With Lance Alworth out of the game with a knee injury and fullback Keith Lincoln sidelined in the first quarter with a fractured rib, the Chargers are beaten 20-7 in Buffalo for the AFL Championship.

#### 1965

- Jan. 16 Keith Lincoln runs 80 yards for one touchdown and combines on a 73-yard pass play for a touchdown as the West defeats the East 38-14 in the AFL All-Star game at Houston's Jeppesen Stadium. The game, originally moved from San Diego to New Orleans, was switched to Houston on one day's notice after black players experienced mistreatment in New Orleans.
- April 27—The San Diego City Council endorses construction of a multipurpose stadium in Mission Valley and drops idea of a floating stadium in Mission Bay.
- May 17–The City Council approves expenditure of \$750,000 for architectural and engineering drawings of a 50,000-seat stadium at the southwest corner of Friars Road and Murphy Canyon Road in Mission Valley.
- **Nov. 2**—Construction of a \$27 million stadium is authorized by a 73 percent "yes" vote by San Diego citizens.
- **Dec. 12**–San Diego wins fifth AFL West title in six years by defeating Houston 37-26.
- **Dec. 23**—Paul Lowe and Lance Alworth finish 1-2 in balloting by players for AFL player of the year.
- **Dec. 24**—Groundbreaking ceremonies are conducted for San Diego Stadium.
- Dec. 26 Buffalo defeats the Chargers 23-0 in front of 30,361 in Balboa Stadium for AFL Championship; a new automobile, the "Charger," is introduced by Chrysler officials at halftime.

#### 1966

- Jan. 15—The AFL All-Stars beat the Buffalo Bills 30-19 as Lance Alworth catches two touchdown passes and Chargers linebacker Frank Buncom is Defensive Player of the Game before a crowd of 35,572 in Houston's Rice Stadium.
- Jan. 18 Tight end Dave Kocourek, guard Ernest Park, and defensive backs Dick Westmoreland and Jimmy Warren are selected from San Diego by Miami in the allocation draft to stock the new AFL franchise during league meeting in Houston.
- June 8–AFL and NFL teams announce plans to merge in 1970; the Chargers and Los Angeles Rams announce they will play three preseason games in San Diego Stadium beginning in 1967.
- Aug. 25 Eugene V. Klein of Beverly Hills heads a group of 21 business executives who purchase the Chargers for \$10 million, a record transaction in professional football.

#### 1967

- Aug. 20-San Diego Stadium is dedicated before a crowd of 45,988; Detroit defeats the Chargers 38-17 in San Diego's first meeting with an NFL team.
- Oct. 15 Leslie "Speedy" Duncan has 203 yards in returns, 35 on a fumble recovery for a touchdown, 68 on four kickoff returns, and 100 for a touchdown on the longest interception return in AFL history as the Chargers defeat Kansas City 45-31 in a game in which the teams combine for 897 yards total offense and 622 yards in returns.
- **Dec. 3**–The Chargers fall to Oakland 41-21 before 52,661, the first sellout crowd in San Diego Stadium history; another 2,018 persons watch the game on closed-circuit television at the San Diego Sports Arena.

#### 1968

- Aug. 3–The Chargers open the preseason at home and score their first victory over an NFL team, defeating San Francisco 30-18 before 39,553 in San Diego Stadium.
- Nov. 24 Leslie "Speedy" Duncan sets an AFL record with a 95-yard punt return for a touchdown in a 37-15 loss to the New York Jets in San Diego Stadium.

#### 1969

- July 11—The Chargers open training camp at the University of California at Irvine.
- Sept. 28 The Chargers defeat the defending Super Bowl III champion New York Jets before a record San Diego Stadium crowd of 54,042.
- Nov. 14 Offensive backfield coach Charlie Waller is named head coach following the resignation of Sid Gillman, who is suffering from a stomach ulcer and chest hernia. Gillman continues as general manager.
- Dec. 14-Lance Alworth sets a professional record with a pass reception in his 96th consecutive game; the Chargers finish with an 8-6 record and a 45-6 victory over Buffalo.

#### 1970

- Jan. 17 John Hadl completes 18 of 26 passes for 224 yards and one touchdown while leading the West to a 26-3 victory over the East in the final AFL All-Star game before 30,170 in the Houston Astrodome.
- Sept. 27–Smoke and ashes from a huge fire in San Diego's east county darken the skies over San Diego Stadium as John Hadl hurls touchdown passes of 65 yards to Jeff Queen and 37 yards to Lance Alworth in the final 5:18, giving the Chargers a 27-27 tie with Oakland.
- **Dec. 30**—Sid Gillman returns as head coach and Charlie Waller becomes offense coach in staff reorganization announced by President Gene Klein.

#### 1971

- Feb. 13 Harland Svare is named general manager.
  - May 19 The Chargers trade wide receiver Lance Alworth to Dallas for tight end Pettis Norman, tackle Tony Liscio and defensive tackle Ron East.
  - Nov. 15-Dennis Partee's 45-yard field goal at the gun lifts the Chargers to a 20-17 Monday Night Football victory over St. Louis.
  - Nov. 22 After a 34-33 loss at Oakland leaves San Diego with a 4-6 record, Head Coach Sid Gillman resigns and is replaced on an interim basis by General Manager Harland Sware.
- **Dec. 19**–Svare is named head coach in a locker room press conference following 49-33 loss at Houston.

- Jan. 18 John Hadl is named National Football League "Man of the Year" for top citizen-athlete of 1971; a \$25,000 scholarship fund in Hadl's name will benefit San Diego students.
- March 28 Former Chargers great Lance Alworth is inducted into the San Diego Hall of Fame at the Balboa Park Hall of Champions
- Sept. 5—The Chargers trade defensive tackle George Wright to Cleveland for a 1973 fifth-round draft choice, climaxing a 221-day period in which General Manager-Head Coach Harland Svare consummates 21 trades, an NFL record.
- **Dec. 3**–The Chargers outgain Oakland, 440 yards to 298, and Mike Garrett rushes for 145 yards on 28 carries but the Bolts lose 21-19 before a record San Diego Stadium crowd of 54.611.

# N. C.

# Chronology, continued

#### 1973

- **Jan. 22**–The Chargers obtain future Hall-of-Fame quarter-back Johnny Unitas from Baltimore.
- Jan. 25—The Chargers trade quarterback John Hadl to Los Angeles for defensive end Coy Bacon and running back Bob Thomas.
- **Sept. 30**–Unitas' 30-yard pass to Mike Garrett against Cincinnati in San Diego makes Unitas the first quarterback to pass for more than 40,000 yards.
- **Nov. 5**–Harland Svare resigns as head coach but remains general manager; Ron Waller is appointed interim head coach.

#### 1974

- Jan. 8 Tommy Prothro is named the fifth head coach of the Chargers by President Gene Klein.
- Jan. 29 Prothro's first significant trade sends Walt Sweeney, a 32-year-old former all-pro guard who played in 154 consecutive games for the Chargers, to Washington for a draft choice.
- July 3-The Chargers open training camp at a new base, U.S. International University.
- Sept. 29 Rookie Don Woods, claimed on waivers 12 days earlier from Green Bay, rushes for 157 yards on 18 carries and scores on a 56-yard run, but defending Super Bowl VIII Champion Miami scores 21 points in the final 11 minutes for a 28-21 victory.
- Dec. 15—Don Woods rushes for 105 yards to set a team and NFL rookie single-season record with 1,162 yards; the Chargers 17-0 victory over Denver represents their first shutout in 105 games.

#### 1975

- Jan. 2-Don Woods is named NFL Rookie of the Year.
- **March 10**–Former Chargers tackle Ron Mix is inducted into the San Diego Hall of Fame.
- **Dec. 7**–The Chargers end an 11-game losing streak by defeating Kansas City 28-20.

#### 1976

- Jan. 20 Harland Svare resigns as general manager.
- **Feb. 16** John Sanders is named the team's new general manager.
- **July 5**—The University of California at San Diego becomes the sixth summer training base in club history.
- Aug. 8–San Diego defeats New England 27-17 in Norman, Oklahoma, to begin a 15-day travel odyssey.
- Aug. 15–A crowd of 38,000 watches the St. Louis Cardinals defeat the Chargers 20-10 in Tokyo's Korakuen Stadium.
- **Aug. 21**–The Chargers complete their international trip with a 17-16 loss to San Francisco in Honolulu.
- **Sept. 28**–The Chargers explode for 27 points in the second quarter and demolish St. Louis 43-24 for a 3-0 regular-season start, their best since 1968.
- Oct. 17–The Chargers invite many of their former players to an alumni weekend in San Diego and celebrate the occasion with a 30-27 victory over Houston; the late Frank Buncom, Bob Laraba, Emil Karas and Jacque MacKinnon are made honorary members of the new Chargers Hall of Fame.

#### 1977

Oct. 30–Rolf Benirschke's point after touchdown with time elapsed following James Harris' five-yard touchdown run on a fourth-down play, gives Chargers 14-13 win at Miami.

- **Nov. 13**—Lance Alworth, who starred for the Chargers from 1962-1970, becomes the first member of the Chargers Hall of Fame at halftime of the Chargers game with Denver.
- Nov. 20 With quarterbacks James Harris and Bill Munson sidelined with injuries and Dan Fouts not having reported, the Chargers beat defending Super Bowl XI Champion Oakland 12-7 behind rookie quarterback Cliff Olander before 50,887 in San Diego Stadium.

#### 1978

- Jan. 23 Lance Alworth becomes the first player from the AFL to be named to the Pro Football Hall of Fame; it is announced at halftime of the AFC-NFC Pro Bowl in Tampa.
- Sept. 25 Don Coryell is named the sixth head coach of the Chargers by President Gene Klein after Tommy Prothro resigns.
- Oct. 8 The Chargers control the ball for 45 minutes, 17 seconds, and defeat Denver 23-0 for Coryell's first victory.
- **Nov. 5**–Ron Mix is inducted into the Chargers Hall of Fame at halftime of the Cincinnati game.
- Nov. 12 Dan Fouts' 14-yard pass to John Jefferson with no time remaining gives the Chargers a 29-23 overtime win against Kansas City.

#### 1979

- Jan. 29-Ron Mix becomes the second AFL player and second Charger to be named to the Pro Football Hall of Fame; it is announced during halftime of the AFC-NFC Pro Bowl.
- May 3–The Chargers trade the 20th and 47th picks in the NFL Draft for Cleveland's 13th choice, with which San Diego chooses tight end Kellen Winslow from the University of Missouri.
- Oct. 21–Quarterback Dan Fouts passes for 326 yards in a 40-16 victory at Los Angeles to tie NFL record for consecutive 300-yard passing games.
- Oct. 25 Fouts sets an NFL record with his fourth-consecutive 300-yard passing game, throwing for 303 yards at Oakland.
- **Nov. 18**–Paul Lowe is inducted into the Chargers Hall of Fame during halftime of Pittsburgh game.
- Dec. 11–The Chargers clinch their first playoff berth in 14 years, scoring all their points in the first half of a 35-0 victory at New Orleans.
- Dec. 17–The Chargers defeat Denver 17-7 for their first division title since 1965; the game is played before 51,910 in San Diego Stadium and a national Monday Night Football television audience.

- Jan. 14—General Manager John Sanders is named NFL Executive of the Year in balloting of other NFL executives conducted by The Sporting News.
- Jan. 27-Head coach Don Coryell and his staff, along with players Russ Washington, Dan Fouts, Gary Johnson, Fred Dean, John Jefferson, Charlie Joiner and Ed White represent the Chargers on AFC squad in Pro Bowl at Honolulu's Aloha Stadium.
- Sept. 14—Dan Fouts' 24-yard touchdown pass to John Jefferson gives the Chargers a 30-24 victory over Oakland in overtime before 51,943 at San Diego Stadium.
- Sept. 28 The Chargers win their fourth game in a row against AFC West opponents, defeating Kansas City 24-7 at Arrowhead Stadium. The 4-0 record is the Chargers' best at the beginning of the season since 1966.



- Oct. 19—Dan Fouts sets a club record with 444 yards passing and the Chargers 44-7 victory over the New York Giants is the most one-sided by a San Diego team since 1969.
- **Nov. 30**–Running back Keith Lincoln and Barron Hilton are inducted into the Chargers Hall of Fame.
- Dec. 22–Kellen Winslow catches 10 passes for 171 yards and Chargers clinch second straight AFC West title by defeating Pittsburgh 26-17 before 51,785 in San Diego Stadium and a national Monday Night Football television audience. San Diego Mayor Pete Wilson announces that the stadium will be renamed San Diego Jack Murphy Stadium in honor of Jack Murphy, late sports editor of *The San Diego Union*.

#### 1981

- Feb. 1—Fight Chargers compete on the AFC Pro Bowl squad and, for the first time in Pro Bowl history, three defensive linemen from the same team, Gary Johnson, Louie Kelcher and Fred Dean, are in the starting lineup.
- Sept. 7-Dan Fouts passes for 330 yards and three touch-downs, Chuck Muncie rushes for 161 yards, and Charlie Joiner catches six passes for 191 yards as the Chargers rout Cleveland 44-14 before 78,904 fans in Cleveland in the season opener on Monday Night Football.
- Nov. 22—Dan Fouts passes for six touchdowns, including four to Kellen Winslow, who also catches a fifth from Chuck Muncie, in 55-21 win at Oakland.
- **Nov. 29**—Ernie Ladd and Walt Sweeney, stars of the 1960s, are inducted into the Chargers Hall of Fame.
- Dec. 21—The Chargers clinch their third straight AFC West championship on the final Monday night of the season, defeating Oakland 23-10.

#### 1982

- Jan. 2–Rolf Benirschke's 27-yard field goal after 13:52 of overtime gives the Chargers a dra-matic 41-38 victory over Miami in the Orange Bowl in one of the most epic playoff games in NFL history.
- Jan. 10-After playing in perhaps the greatest game, the Chargers lose the AFC Championship on the coldest; the temperature is nine degrees below zero and wind-chill factor is 59 below as Cincinnati beats the Chargers 27-7 at Riverfront Stadium in Cincinnati.
- Sept. 12-Rolf Benirschke kicks three field goals and the Chargers defense doesn't allow a touchdown for the first time since Dec. 9, 1979, as San Diego wins season opener 23-3 in Denver.
- Sept. 21–NFL Players Association walks out on strike.
- **Nov. 16**—Management Council and NFLPA reach agreement after missing eight weeks of season.
- **Nov. 22**—Raiders beat San Diego in Los Angeles 28-24 on opening Monday night after strike; Chargers held 24-0 lead in second quarter.
- Dec. 11 Dan Fouts ties club records with 444 yards passing and 33 completions; Chargers have three receivers with over 100 yards receiving; San Diego beats Super Bowl XVI champion San Francisco 41-37.
- Dec. 20 The Chargers set four team records, including one for 661 total yards, while defeating defending AFC Conference Champion Cincinnati 50-34.

#### 1983

Jan. 9-Chuck Muncie runs for 126 yards on 25 carries, his third straight 100-yard performance, and Dan Fouts throws for 333 yards as Chargers win opening-round playoff game in Pittsburgh 31-28.

- Jan. 16 Miami picks off five Dan Fouts passes and holds visitors scoreless in the second half, defeating San Diego in second round 34-13.
- April 11-The Chargers sign 20-year lease with City of San Diego to play their games in San Diego Jack Murphy Stadium. Lease contains terms to expand stadium to 60,100 seats.
- **April 26**—San Diego uses three first-round draft choices to select Billy Ray Smith, Gary Anderson and Gill Byrd.
- Oct. 2–Dan Fouts injures throwing shoulder in 41-34 victory at New York Giants; Chargers improved record to 2-3 after worst start since 1978 and Fouts plays next two weeks before missing six games during year due to injury.
- Oct. 10 Construction begins on San Diego Jack Murphy Stadium to expand seating capacity to 60,100.
- **Nov. 27**—Quarterback John Hadl is inducted into Chargers Hall of Fame at halftime of Denver game.
- **Dec. 11**–Kellen Winslow catches 14 passes versus Kansas City to set club record.

#### 1984

- Jan. 16–Rolf Benirschke is named NFL/Miller Man of the Year.
- May 1—Construction concludes expansion of San Diego Jack Murphy Stadium to capacity of 60,100.
- May 24-NFL announces San Diego will host Super Bowl XXII, Jan. 31, 1988.
- June 5-The Chargers draft Lee Williams in first round of supplemental draft of non-NFL professionals.
- Aug. 1—Alex G. Spanos purchases majority interest in Chargers from Eugene V. Klein; Spanos, of Stockton, Calif., is one of America's leading apartment complex builders.
- Aug. 28 Spanos is officially approved as majority owner of Chargers by vote of NFL owners. "I'm on cloud nine," said Spanos. "This is the culmination of a dream, a lifelong dream. I'm a very happy man today."
- Oct. 7–Kellen Winslow catches 15 passes at Green Bay to set new club record.
- Oct. 29—Linebacker Chuck Allen is inducted into Chargers Hall of Fame at halftime of Seattle game.
- **Nov. 25** Charlie Joiner sets NFL record with his 650th pass reception in fourth quarter of game at Pittsburgh.
- Dec. 11—Charlie Joiner Day in San Diego is declared by Mayor Roger Hedgecock.

- May 10 The Chargers have a club-record 107 players at mini camp.
- **Nov. 3**—Wide receiver Gary Garrison and head coach Sid Gillman are inducted into the Chargers Hall of Fame at half-time of game with Denver Broncos.
- Nov. 10 Lionel James gains 345 all-purpose yards in 40-34 overtime victory versus Los Angeles Raiders, second-most in NFL history behind 373 yards by Houston's Billy Cannon at New York on Dec. 10, 1961. James caught 11 passes and scored winning touchdown on 17-yard run.
- Nov. 17—Gary Anderson returns opening kickoff at Denver 98 yards for touchdown, the second kickoff return for touchdown in club history.
- Dec. 22 Guard Ed White sets NFL record by playing in 241st NFL game, most all-time among offensive linemen; Mark Herrmann sets club records with 37 completions and 58 attempts at Kansas City while starting for injured Dan Fourts
- **Dec. 23**—Head coach Don Coryell has his contract extended and receivers coach Al Saunders is promoted to assistant head coach.

# TM.

# Chronology, continued

#### 1986

- Sept. 7–San Diego opens season with 500 yards total offense, 224 rushing and 276 passing, and a 50-28 victory over Miami.
- Oct. 26-Chargers lose seventh straight game 23-7 at Philadelphia in Week 8.
- Oct. 29—Assistant Head Coach Al Saunders is named the seventh head coach in Chargers history following the resignation of Don Coryell; at age 39, Saunders is the youngest head coach in the NFL.
- **Nov. 9**–The 1-8 Chargers defeat the 8-1 Broncos in Denver 9-3 for Saunders' first win as an NFL head coach.

#### 1987

- Jan. 6-Head coach Al Saunders signs a five-year contract.
- Jan. 12 Wide receiver Charlie Joiner retires with 750 career receptions, most in NFL history; he is named wide receivers coach for the Chargers.
- Jan. 27 Steve Ortmayer is named director of football operations.
- Sept. 22 NFL Players Association begins strike which lasts 24 days, causing cancellation of Week 3 games before replacement teams are fielded.
- Oct. 15 NFLPA strike ends.
- Oct. 18—Chargers finish as one of NFL's two undefeated (3—0) strike teams, winning all games in fourth quarter, including 23-17 win over Los Angeles Raiders, Chargers first win over Raiders in Coliseum.
- **Nov. 15**–San Diego's 16-14 win over Raiders on national television gives Chargers eighth-straight win, best record in NFL (8-1), and first sweep of Raiders since 1981.
- Dec. 27—Chargers finish 8-7, first winning record since 1982, despite ending season with six straight losses, including 24-0 loss in Denver blizzard.

#### 1988

- Jan. 31–San Diego hosts Super Bowl XXII in Jack Murphy Stadium; Washington defeats Denver 42-10.
- March 24 Quarterback Dan Fouts retires after 15-year career in which he set seven NFL records, 42 club records, and became NFL's second all-time leading passer with 43,040 yards.
- Sept. 18—Chargers end eight-game regular season losing streak with 17-6 win over Seattle, their first win against Seahawks since 1983.
- Nov. 27—Dan Fouts' jersey number 14 is retired at halftime of "Dan Fouts Day" game in San Diego; Chargers lose to 49ers 48-10.
- **Dec. 18**–Gary Anderson sets club records with 34 rushing attempts and 217 yards in 24-13 win versus Kansas City.
- Dec. 19-Head coach Al Saunders is released.

#### 1989

- **Feb. 9**—Forty-six-year-old Dan Henning, the former Chargers quarterback, Redskins assistant and Falcons head coach, is named the eighth head coach in Chargers history.
- Dec. 17 Marion Butts sets a club record with 39 carries and a team rookie record with 176 yards in 20-13 win over Kansas City.
- **Dec. 18**–Director of Football Operations Steve Ortmayer is released
- Dec. 24 Chargers end the season with 19-16 win over AFC Champion Denver, marking 14th game in a row opponents were held to 20 points or less, and the 13th game of season decided by seven points or less.

#### 1990

- Jan. 3-Bobby Beathard is named general manager.
- Jan. 25-Dick Daniels is named assistant general manager.
- March 11-Former team president Eugene V. Klein dies.
- **April 17**—The Chargers announce the formation of a cheer-leading dance team to be named "The Charger Girls."
- Oct. 28—Gill Byrd intercepts two passes versus Tampa Bay, the 29th and 30th of his career, to surpass Dick Harris for the most in team history.
- Dec. 16 Marion Butts gains 71 yards at Denver to set a new Chargers single-season rushing record with 1,225 yards, surpassing Earnest Jackson's 1,179 yards.

#### 1991

- **Feb. 19**–Ed White is inducted into the Breitbard Hall of Fame.
- April 5-Alex Spanos serves as National Chairman of the United Service Organization's Golden Anniversary Salute Luncheon in Los Angeles and produces the USO's most successful fund-raising event in history; the event raises more than \$4.5 million.
- Oct. 6–The 0-5 Chargers defeat the 3-2 Raiders 21-13 in the Coliseum for their first victory of 1991; it was San Diego's first non-strike victory in the Coliseum since the Raiders moved to Los Angeles.
- **Dec. 23**—Head coach Dan Henning and the entire coaching staff are released.

#### 1992

- Jan. 2-Former Georgia Tech head coach Bobby Ross is named the ninth head coach in team history.
- **Aug. 13**–The Chargers acquire quarterback Stan Humphries in trade with Washington Redskins.
- Nov. 1–Chargers defeat Indianapolis 34-14; become first team in NFL history to win four straight games after starting season 0-4.
- Dec. 20 Chargers clinch first playoff berth since 1983 with 36-14 win at Raiders; make history as only team to start season 0-4 and finish season by making playoffs and posting winning record.
- Dec. 27-Chargers win AFC West title with 31-14 victory over Seattle in Kingdome.

- Jan. 2 Marion Butts runs for 119 yards and one touchdown as offense gains 342 yards on rain-soaked field at Jack Murphy Stadium as the Chargers shut out Kansas City 17-0 in AFC Wild Card Playoff game; Chargers' defense has seven sacks and two interceptions.
- Jan. 10 Miami intercepts Stan Humphries four times and holds visitors scoreless as Dolphins defeat San Diego 31-0 in AFC Divisional Playoffs.
- Sept. 19 Dan Fouts and Charlie Joiner are inducted into the Chargers Hall of Fame in ceremony at halftime of Oilers game; the team also salutes all of its former players, including members from the 1963 championship team. The same afternoon, John Carney connected on his 29th consecutive field goal, shattering the NFL record of 25 in a row set by Morten Andersen of New Orleans. Carney kicked six field goals for the second time this season as the Chargers edged the Oilers 18-17.
- Oct. 27–NFL owners meet in suburban Chicago and award Super Bowl XXXII–scheduled for January 25, 1998–to San Diego.
- Nov. 9–In recognition of Alex Spanos' efforts to help bring Super Bowl XXXII to San Diego, Mayor Susan Golding proclaims Nov. 9, 1993, "Alex G. Spanos Day" in San Diego.



- Nov. 29—The Chargers make their first appearance on ABC's Monday Night Football since October 6, 1986, and defeat the Indianapolis Colts at the Hoosier Dome 31-0.
- Dec. 12 Barron Hilton is honored before the Chargers-Packers game with a tribute and the unveiling of a bronze sculpture to be on permanent display at Jack Murphy Stadium. Hilton was one of the founding members of the American Football League in 1959 and brought the Chargers to San Diego in 1961 to become the city's first major league sports franchise.

#### 1994

- July 30 The Chargers fall to the Atlanta Falcons 21-17 in the team's second appearance in the Hall of Fame game in Canton, Ohio.
- Aug. 13—San Diego makes its first appearance in an American Bowl game, losing to the New York Giants 28-20 in Olympic Stadium in Berlin, Germany. The game concludes the longest road trip in team history; the Chargers played two games during their 10-day road trip.
- Sept. 4-Stanley Richard returns an interception 99 yards for a touchdown to give San Diego a 27-24 lead at halftime on the way to a remarkable 37-34 come-from-behind win in Denver to open the season.
- Sept. 18–Stan Humphries and Tony Martin combine on an NFL record-tying 99-yard touchdown completion; Chargers defeat the Seahawks in Husky Stadium 27-10.
- Sept. 25 The Chargers defeat the Raiders in Los Angeles 26-24 on a 33-yard John Carney field goal with two seconds remaining; Bolts improved their record to 4-0, the team's best start since 1980.
- Oct. 16 San Diego remains NFL's only unbeaten team (6-0), winning at New Orleans 36-22.
- **Dec. 18**—Chargers clinch AFC Western Division title with 21-6 win over the N.Y. Jets in Giants Stadium.

#### 1995

- Jan. 8-The Chargers advance to the AFC Championship game with a 22-21 victory over Miami in front of a record home crowd of 63,381; San Diego recovered from a 21-6 third-quarter deficit.
- Jan. 15—The Chargers advance to the Super Bowl for the first time in franchise history with a stunning 17-13 victory over the heavily-favored Pittsburgh Steelers at Three Rivers Stadium. Linebacker Dennis Gibson knocked down a Neil O'Donnell pass and stopped the Steelers on downs on the Chargers' three-yard line with 1:04 left in the game. The team returns to San Diego following the game and is greeted by an estimated crowd of 70,000 screaming fans packed inside Jack Murphy Stadium.
- Jan. 29–In Super Bowl XXIX in Miami, Florida, the Chargers suffer a 49-26 loss to the San Francisco 49ers.
- Jan. 30 More than 100,000 San Diegans crowd the streets of downtown San Diego at a post-Super Bowl parade to show support for the Chargers upon their return from Miami
- Feb. 1-Defensive Coordinator Bill Arnsparger retires.
- March 6-Chargers President/Vice Chairman Dean Spanos announces that the team has come to an agreement with the City of San Diego to extend its lease and call San Diego home through the year 2020. As part of the agreement, plans are outlined to permanently expand the seating capacity of Jack Murphy Stadium to accommodate more than 70,000 fans and modernize the 28-year-old facility.
- May 2—Chargers President/Vice Chairman Dean Spanos signs General Manager Bobby Beathard and Head Coach Bobby Ross to contract extensions through the 1999 season.

- May 18—Alex Spanos announces plans to create the Alex G. Spanos San Diego Foundation, a nonprofit organization designed to "help San Diego build on its strengths by supporting individuals, activities and organizations that work to make the city a better place to live." In addition, he announces the donation of \$1.5 million to the San Diego Hall of Champions.
- June 19-Linebacker David Griggs is killed in a one-car accident in Davie, Florida, becoming the first player in team history to die while on the active roster.
- July 29 Kellen Winslow is inducted into the Pro Football Hall of Fame.
- Aug. 19 San Diego's preseason game at Houston is cancelled due to an "unsafe" playing surface at the Houston Astrodome. It marks the first time an NFL game has been cancelled.
- **Sept.** 3–The Chargers become the first team to play a regular-season game versus the Raiders at the Oakland Coliseum since 1981.
- **Nov. 27**–Dwayne Harper ties a team record with three interceptions in a 12-6 win over the Raiders.
  - Dec. 17 John Carney becomes the team's all-time field goal leader when he kicks his 147th and 148th career field goals in a 27-24 win at Indianapolis. Carney surpasses Rolf Benirschke's record of 146.
  - **Dec. 23**–Shaun Gayle returns an interception 99 yards through a barrage of snowballs thrown by New York fans as the Chargers seal a 27-17 win over the Giants at the New Jersey Meadowlands. It is the Chargers' fifth-consecutive win and clinches San Diego's third playoff berth in the past four seasons.
- Dec. 31.—The Chargers lose to the Indianapolis Colts 35-20 in a Wild Card Playoff game at Jack Murphy Stadium, ending San Diego's hope of returning to a second consecutive Super Bowl.

#### 1996

- Jan. 27–The Pro Football Hall of Fame announces that Charlie Joiner will be one of the players inducted as part of its Class of 1996; induction ceremonies are scheduled to take place July 27, 1996.
- April 3-Chargers President/Vice Chairman Dean Spanos announces that minority owner George Pernicano has been selected to be the 19th member of the Chargers Hall of Fame.
- May 11—Running back Rodney Culver and his wife, Karen, are killed in the crash of ValuJet Flight 592 in the Florida Everglades. Culver is the second player in team history to die while on the active roster after David Griggs was killed in a one-car accident in Davie, Florida, 11 months earlier.
- July 27—The Chargers defeat the Pittsburgh Steelers 20-10 in Tokyo, Japan, in the American Bowl preseason opener. It was the Chargers second American Bowl appearance and the team's second trip to Japan. The team played against the St. Louis Cardinals in Japan in 1976.
- Sept. 8-Minority owner George Pernicano is inducted into the Chargers Hall of Fame at halftime of the Chargers-Bengals game. San Diego wins the game 27-14.
- Nov. 2—Alex Spanos is the recipient of the Gloria Swanson Humanitarian Award at the American Cinema Awards 11th Annual All-Star Gala in Beverly Hills; the award is given to the individual who contributes beyond all others to those who are less fortunate in the United States and around the world.

#### 1997

Jan. 3—Head Coach Bobby Ross resigns and the coaching staff is released.

# Chronology, continued

#### 1997. cont.

- Jan. 10 Alex Spanos donates \$1 million to the American Red Cross to assist flood victims in Northern California.
- Jan. 19 General Manager Bobby Beathard names former Jacksonville Jaguars Offensive Coordinator Kevin Gilbride the 10th head coach in team history.
- Feb. 13—The Alex G. Spanos Sports Fields are dedicated at Kate Sessions Elementary School in Pacific Beach, culminating a \$102,000 donation from the Alex Spanos family. The students from Kate Sessions and The Bishops School, as well as the general community of Pacific Beach, use the fields.
- May 23—Dean Spanos introduces Rolf Benirschke as the 20th selectee to the Chargers Hall of Fame; induction ceremonies will take place at halftime of the Chargers-Ravens game on Sept. 28.
- Aug. 2–62,542 fans witness the Chargers defeat the San Francisco 49ers 20-13 in a preseason game; it is the firstever game played in the newly renovated and expanded Qualcomm Stadium.
- **Sept. 14** John Carney surpasses Rolf Benirschke as the Chargers' all-time leading scorer with his 767th career point in a game against the Carolina Panthers.
- Nov. 16 The Chargers establish a single-game home attendance record when 65,714 fans watch the Chargers play the Oakland Raiders. It is the second consecutive week and fourth time during the 1997 season that the Chargers surpass the previous home regular-season record of 63,012 set versus the then-Los Angeles Raiders on Monday, Dec. 5, 1994.

#### 1998

- Jan. 20-Former Atlanta Falcons Head Coach June Jones is named the Chargers quarterbacks coach.
- Jan. 21–Ed McGuire is named the Chargers coordinator of football operations.
- Feb. 27 Stan Humphries, the only quarterback in team history to lead the team to an AFC Championship, announces his retirement at a press conference at Chargers Park. Alex Spanos announces that he will make a \$100,000 donation to create the Brooke Humphries Heart Fund at Children's Hospital.
- March 12—The Chargers obtain the second overall pick in the 1998 NFL Draft by trading their 1998 first-round choice (No. 3), 1998 second-round choice (No. 32), 1999 first-round choice,
  - WR-KR Eric Metcalf and LB Patrick Sapp to the Arizona Cardinals. The Bolts use the second overall pick to select quarterback Ryan Leaf from Washington State.
- Sept. 6–The Chargers defeat the Buffalo Bills 16-14 in front of 64,037 fans, marking the largest crowd at a Chargers home opener in team history.
- Oct. 13—Head Coach Kevin Gilbride is released after the sixth game of the season. After winning their first two games to open the 1998 season, the Chargers lose four in a row as their record falls to 2-4. Quarterbacks coach June Jones takes over as the Chargers' interim head coach.
- Nov. 29—The Chargers set a home attendance record when 66,532 fans watch the Bolts play the undefeated defending Super Bowl Champion Denver Broncos, who defeat the Chargers 31-16. At halftime, cornerback Gill Byrd is formally inducted as the 21st member of the Chargers Hall of Fame.

#### 1999

Jan. 20—Former Oregon State Head Coach Mike Riley is named the 12th head coach in Chargers history. Riley replaces June Jones who accepted a job as the head

- coach at the University of Hawaii following the end of the 1998 regular season.
- **March 22**—Quarterback Jim Harbaugh is acquired in trade with Baltimore for a conditional draft choice in 2000.
- Sept. 19 The Chargers defeat the Bengals in Cincinnati 34-7 making Mike Riley the first Chargers head coach to win his debut since Sid Gillman in 1960, the first year of the franchise
- Oct. 24–The Chargers set a home attendance record when 68,274 fans fill the stadium to watch the Bolts play Green Bay; the Packers win the game 31-3.
- Nov. 21–Gary "Big Hands" Johnson is inducted into the Chargers Hall of Fame at halftime of the game versus Chicago.
- Nov. 28—Harbaugh passes for a career-high 404 yards at Minnesota, making him the only quarterback in Chargers history, other than Dan Fouts, to pass for more than 400 yards in a game.

#### 2000

- Jan. 2—The Chargers finish the 1999 regular season with a 12-6 win in Denver, giving San Diego an overall record of 8-8 and a intra-division mark of 5-3, best in the AFC West. The win in Denver is the team's first since 1994, and the 8-8 mark is the team's best since 1996.
- March 22–The Spanos family and the Chargers announce the contribution of more than \$3 million toward the new Chargers Champions community outreach initiative benefiting students, schools and educators who are "making the difference" for San Diego's future. Chargers Champions also encompasses the team's ongoing support of youth and high school football as well as its long-standing community service programs, such as the Blood Drive.
- April 25 Bobby Beathard, who helped guide the Chargers to Super Bowl XXIX as well as two AFC West Championships and three playoff appearances during his 10 years as general manager, retires after 37 years in the NFL. Beathard is replaced by Ed McGuire, who is named vice president of football operations by team President Dean Spanos.
- June 6-The Spanos family contributes \$250,000 through Chargers Champions to create and fund freshman football and freshman volleyball in San Diego City Schools beginning in Fall, 2000.
- Sept. 24—Guard Doug Wilkerson is inducted as the 23rd member of the Chargers Hall of Fame in halftime ceremonies of the Chargers game versus the Seattle Seahawks.

- Jan. 5-Dean Spanos names John Butler as the team's new executive vice president and general manager. Butler began his NFL career in 1985 as staff scout with the Chargers.
- Jan. 9 Norv Turner, the former head coach of the Washington Redskins, is named offensive coordinator by head coach Mike Riley. Turner helped lead Dallas to back-to-back Super Bowl championships in 1992 and '93 as the Cowboys offensive coordinator.
- **March 9**—The Bolts sign free agent quarterback Doug Flutie to a six-year contract.
- April 20-The Chargers trade the top pick in the 2001 NFL Draft to the Atlanta Falcons in exchange for the Falcons' first-round pick (fifth overall) and third-round selection in the 2001 draft. The Chargers also obtained wide receiver/kick returner Tim Dwight and the Falcons' second-round pick in the 2002 draft.
- April 22—The Chargers use their top two selections in the draft to select two Heisman Trophy finalists, running back



- LaDainian Tomlinson of Texas Christian University and quarterback Drew Brees of Purdue.
- **Nov. 25** Wes Chandler is inducted as the 24th member of the Chargers Hall of Fame in halftime ceremonies of the Chargers game versus the Arizona Cardials.
- **Dec. 31**–Mike Riley's tenure as head coach of the San Diego Chargers comes to a close when the team announces that his contract will not be renewed for the 2002 season.

#### 2002

- Jan. 29—Marty Schottenheimer is named the team's 13th head coach.
- **April 25**–The Chargers sign free agent linebacker Donnie Edwards, a Chula Vista native, to a five-year contract with an option for a sixth year.
- May 9 The Chargers sign a five-year agreement to hold their training camp at the Home Depot National Training Center on the campus of California State University, Dominguez Hills beginning in 2003. It will be the eighth training camp site in the 44-year history of the Chargers.
- May 14—Dean Spanos announces that the Chargers have hired Mark Fabiani as the team's Special Counsel to the President. Fabiani's primary function with the club is to work with the San Diego community to explore opportunities for a new state-of-the-art football stadium in the San Diego region.
- Sept. 8 Schottenheimer leads the Chargers to a 34-6 victory over the Cincinnati Bengals in his debut. Schottenheimer leads the Chargers to four-straight victories to open the season, becoming the only coach in team history to win his first four games.
- Nov. 3 Bobby Ross and Stan Humphries are inducted as the 25th and 26th members of the Chargers Hall of Fame in halftime ceremonies of game against New York Jets.
- **Dec. 1**–LaDainian Tomlinson rushes for a team-record 220 yards against Denver at Qualcomm Stadium.
- **Dec. 8**–Tomlinson rushes for 57 yards against Oakland, raising his season total to 1,375, surpassing Natrone Means' team record of 1,350 yards set during the 1994 season. Tomlinson closes out the season with 1,683 yards and is selected to the AFC Pro Bowl squad.
- **Dec. 22** Junior Seau plays in his 200th career game, tying Russ Washington's team record.

# 2003

- Jan. 26 Super Bowl XXXVII is played at Qualcomm Stadium; the Tampa Bay Buccaneers defeat the Oakland Raiders 48-21 to capture their first-ever Super Bowl Championship
- March 4-The Chargers activate the trigger in their lease agreement with the City of San Diego for Qualcomm Stadium to begin negotiations to replace the 36-year-old stadium.
- **April 11**—Chargers General Manager John Butler succumbs after a nine-month battle with cancer.
- April 16-Chargers trade Junior Seau to Miami Dolphins for undisclosed choice in 2004 NFL Draft.
- **April 22**—A.J. Smith is promoted to executive vice president-general manager.
- June 2-Smith names Buddy Nix assistant general managerdirector of player personnel.
- July 22-The Chargers open training camp at the Home Depot Center in Carson, California, after spending the previous 27 training camps (1976-2002) at the University of California, San Diego in La Jolla.
- Oct. 27 The Chargers' Monday Night Football game against the Miami Dolphins is moved to Arizona's Sun Devil Stadium while Qualcomm Stadium is used as an

- evacuation site during the devastating wildfires that ravage San Diego County. Fans are admitted to Sun Devil Stadium free of charge and volunteers collect donations for fire relief at the gates. More than \$225,000 is raised. Miami wins the game 26-10.
- Oct. 31–Alex Spanos makes a \$1 million donation to the San Diego Fire Relief Fund.
- **Nov. 9**-Louie Kelcher becomes the 27th member to be inducted into the Chargers Hall of Fame at halftime of the game against the Minnesota Vikings.
- Dec. 14—LaDainian Tomlinson amasses 195 total yards from scrimmage against Green Bay to raise his season total to 2,011 and in the process becomes the first player in team history and only the eighth player in NFL history to record consecutive 2,000-yard seasons.
- Dec. 28 LaDainian Tomlinson rushes for a team-record 243 yards in a season-ending 21-14 win over the Raiders. Tomlinson also catches eight passes against Oakland to become the first player in NFL history to rush for 1,000 yards and catch 100 passes in the same season.

- Jan. 16–Wade Phillips is introduced as the team's new defensive coordinator.
- April 24—With first overall selection, San Diego selects QB Eli Manning in NFL Draft and trades him to the New York Giants for QB Philip Rivers, the fifth-overall choice of the first round; the Chargers also acquire the Giants' thirdround choice in 2004 and first and fifth-round choices in '05.
- July 2-Chargers and City of San Diego announce a new lease agreement that brings an end to the controversial seat guaranty. The new lease runs through 2008 and helps pave the way for a referendum to give San Diegans an opportunity to vote for a new football-only stadium for San Diego in 2006.
- July 26—Guard Ed White and center Don Macek are chosen as the 32nd and 33rd members for induction into the Chargers Hall of Fame.
- Aug. 14—The Chargers preseason game against the Indianapolis Colts is blacked out locally. It's the first home game to be blacked out on local television since the Sept. 27, 1998 game against the New York Giants. As part of the team's lease agreement with the City of San Diego, all local television blackouts had been lifted since Oct. 18, 1998.
- Oct. 29—Chargers acquire Keenan McCardell in trade with Tampa Bay Buccaneers.
- Oct. 31–Drew Brees has record-setting day against rival Oakland, completing 22 of 25 for 281 yards with five touchdowns and no interceptions in 42-14 win over Raiders. Brees finishes game with career-high passer rating of 153.1 and is named AFC Offensive Player of the Week.
- **Nov. 15**—Chargers name Jim Steeg executive vice president and chief operating officer.
- **Dec. 16**-Chargers announce training camp will move to Chargers Park beginning in 2005; move ends two-year stint at The Home Depot Center in Carson, California.
- Dec. 19 Chargers clinch first AFC West title since 1994 with 21-0 win at Cleveland on cold, snowy day; game-time temperature is 18 degrees with wind-chill factor of -10 degrees. Chargers record first shutout since Nov. 29, 1993 at Indianapolis.
- **Dec. 26**—Chargers lose to Indianapolis 34-31 in overtime, to snap eight-game winning streak, tied for second-longest winning streak in team history.

# TM.

# Chronology, continued

#### 2005

- Jan. 7 Alex Spanos makes \$150,000 donation to provide aid to victims of devastating tsunami that rocked Southeast Asia on Dec. 26, 2004.
- Jan. 8 Chargers host Wild Card Playoff Game against New York Jets, first home playoff game since Dec. 31, 1995; Chargers lose in overtime, 20-17.
- Jan. 14-Chargers and Head Coach Marty Schottenheimer agree on two-year contract extension through 2007.
- March 7—Dean Spanos extends contract of General Manager A.J. Smith through 2009 season.
- **July 29**—Training camp opens for the first time at Chargers Park
- **Sept. 18**–LaDainian Tomlinson scores a rushing touchdown in his 14th straight game, setting a new NFL record.
- Oct. 2–The Chargers rout New England, 41-17, to end the Patriots' NFL-record 21-game home winning streak.
- Oct. 10–The Chargers set a new single-game attendance record at Qualcomm Stadium when 68,537 fans turn out to see the Chargers face the Pittsburgh Steelers on Monday Night Football.
- Oct. 16—Tomlinson catches a 35-yard touchdown pass to tie Lenny Moore's NFL record of 18 straight games with a touchdown
- Nov. 20—The Chargers retire jersey No. 19 in honor of Hall of Fame wide receiver Lance Alworth at halftime of the team's game against the Buffalo Bills. It becomes only the second number retired in team history, joining Dan Fouts' No. 14
- **Dec. 18**–The Chargers defeat unbeaten Indianapolis by a score of 26-17, ending the Colts' 13-0 start to the season. It had been only the fourth time in NFL history that a team had started a season 13-0.
- Dec. 24—The Chargers streak of 28 consecutive games, including playoffs, of not losing a game by more than four points comes to an end during a 20-7 loss at Kansas City. It ends the third-longest such streak in the NFL since 1950.
- Dec. 31–In the 2005 season finale against Denver, Tomlinson passes Alworth to become the team's all-time leader in total yards from scrimmage. Tomlinson also scores his 20th touchdown of the season against the Broncos, breaking Chuck Muncie's 25-year-old team record for single-season touchdowns.
- Dec. 31—The Chargers finish the 2005 season with the NFL's top-ranked run defense, allowing only 84.3 yards per game. During the season, the Chargers held three different teams to less than 40 yards rushing. It was the first time that had happened in franchise history since 1965.

#### 2006

- Jan. 4-Shawne Merriman is named Defensive Rookie of the Year by the Associated Press. He receives 28.5 of 50 votes to become only the second Charger to win the award, joining Leslie O'Neal, who won it in 1986.
- **Feb. 12**–Six Chargers play in the 2006 Pro Bowl at Aloha Stadium in Honolulu Hawaii. It is the most Chargers to appear in the NFL's all-star game since 1983. The NFC wins the game, 23-17.
- **May 1**–The San Diego City Council amends the Chargers' lease with the city, allowing the team to explore options for a new stadium within the County of San Diego.
- May 9-Dean Spanos is presented with the 44th annual Golden Achievement Award by the Boys & Girls Clubs of San Diego during a dinner at the San Diego Marriott Hotel and Marina.
- Sept. 11–The Chargers open the season with a 27-0 win over the Oakland Raiders before a sellout crowd at McAfee Coliseum and a national-television audience on

- ESPN. It's their first shutout win over the Raiders since 1961.
- Oct. 8–The Chargers defeat the defending Super Bowl Champion Pittsburgh Steelers, 23-13, before a crowd of 67,837 at Qualcomm Stadium and a national-television audience tuned in to NBC's Sunday Night Football.
- Oct. 15-LaDainian Tomlinson ties a team record with four touchdowns against San Francisco. He also becomes the team's all-time touchdowns leader, passing Lance Alworth.
- Nov. 12—The Chargers overcome a 21-point first-half deficit and defeat the Cincinnati Bengals, 49-41, in front of a stunned crowd at Paul Brown Stadium. The Bolts trailed 28-7 at the half and outscored Cincinnati, 42-13, in the second half.
- Nov. 19—Tomlinson scores four touchdowns in a 35-27 win at Denver. He sets a new NFL record as he becomes the first player to score four touchdowns in three games in a season. The touchdowns are the 99th, 100th, 101st and 102nd of his career and he becomes the fastest player in NFL history to score 100 times (89 games). The Chargers overcome a 17-point deficit in the third quarter, 24-7, to become the first team in league history to overcome 17-point deficits in consecutive weeks.
- **Nov. 26**—Tomlinson scores his 20th and 21st rushing TDs of the season to set a new team record.
- Dec. 10-Tomlinson scores three touchdowns against Denver to set a new NFL record for single-season touchdowns (29). The Chargers win the game, 48-20, to claim their second AFC West title in the last three seasons.
- Dec. 17–Tomlinson scores the 99th and 100th rushing touchdowns of his career becoming the fastest player in NFL history to reach 100. On his first touchdown of the game, Tomlinson break's Paul Hornung's NFL record for points in a season, which was set in 1960. He scores his second touchdown of the game on a career-long 85-yard run to set new NFL single-season record for rushing touchdowns (28). The 85-yard run is the third-longest in team history and the longest since 1962. Tomlinson sets a new NFL record with eight consecutive multi-touchdown games.
- Dec. 24—The Chargers set a new team record when they win their 13th game of the season. The Bolts defeat the Seattle Seahawks, 20-17, at Qwest Field on a 37-yard touchdown pass from Philip Rivers to Vincent Jackson with 29 seconds left to play. The Bolts would go on to close out the season with a win over Arizona for their 14th win of the year.
- Dec. 31–The Chargers defeat the Arizona Cardinals, 27-20, clinching home-field advantage in the playoffs as the number-one seed for only the third time in team history (1979 & '80). Marty Schottenheimer wins the 200th regular-season game of his career. Tomlinson finishes the season with 1,815 yards to claim his first NFL rushing title. Shawne Merriman records his 17th sack of the season to claim the league's sack title. The Bolts finish the season with 492 points, most in the NFL and a new team record.

- Jan. 4–LaDainian Tomlinson is named the NFL's Most Valuable Player and the Offensive Player of the Year by the Associated Press. He is the first player in team history to be named MVP by the AP. Tomlinson scored an NFL-record 31 touchdowns in 2006.
- Jan. 14—A team-record 68,810 fans fill Qualcomm Stadium for an AFC Divisional Playoff game against the New England Patriots. The Patriots win the game, 24-21.



- Feb. 2-Tomlinson and former Chargers quarterback Drew Brees are named co-recipients of the 2006 Walter Payton NFL Man of the Year Award. It is the only league award that recognizes both off the field community service as well as playing excellence. Tomlinson is the fourth Charger to be named Man of the Year.
- **Feb. 10**–A new team-record 10 Chargers appear in the 2007 Pro Bowl. Quarterback Philip Rivers is also selected to play but does not participate due to a foot injury.
- **Feb. 12**–Marty Schottenheimer is relieved of his duties as head coach of the Chargers.
- Feb. 19–Norv Turner is hired as the 14th head coach in team history. He immediately hires Ted Cottrell as the team's defensive coordinator.
- March 14—The Chargers unveil new uniforms for 2007 and beyond at a private fashion show at the U.S. Grant Hotel in San Diego. The new uniforms feature Navy blue jerseys and white pants for most home games, white jerseys and Navy pants for road games, and Powder Blue jerseys with white pants for designated home games. The most noticeable change is a metallic-white helmet that features a Gold bolt which is outlined in both powder blue and Navy.
- Sept 9—Wearing their new uniforms, the Chargers win their season opener, defeating the defending NFC Champion Chicago Bears, 14-3, before 67,837 at Qualcomm Stadium, the largest crowd ever to watch a home opener in San Diego.
- Oct. 7—The Chargers snap a three-game losing streak with a convincing 41-3 win at Denver's Invesco Field. It was the Broncos' worst home loss in 41 years, as well as the Chargers' biggest win over the Broncos in Denver.
- Oct. 14—LaDainian Tomlinson ties a team record with four touchdowns as the Bolts shut down the Oakland Raiders, 28-14.
- Oct. 23—As wildfires rage throughout San Diego County and the air in San Diego is filled with smoke, the Chargers fly to Phoenix and spend the next three days practicing at the Arizona Cardinals' Training Facility in Tempe. AZ.
- Oct. 27—Alex and Dean Spanos pledge \$1 million to aid victims of the wildfires and support the community's firefighting efforts. It's the largest personal financial commitment to the relief effort. The Spanoses made a similar donation following the fires of 2003.
- Oct. 28—Just days after Qualcomm Stadium is cleared as an evacuation site for residents evacuated during the wildfires and with a smoky haze still enveloping the city, the Chargers return home to host the Houston Texans and win the game, 35-10. Antonio Cromartie and Antonio Gates both score two touchdowns for the Bolts.
- Nov. 4—Cromartie sets an NFL record for the longest touchdown in NFL history, returning a missed field goal 109 yards for a touchdown on the final play of the first half at Minnesota
- Nov. 11—The Chargers defeat the defending Super Bowl Champion Indianapolis Colts, 23-21, on a cool and rainy night in San Diego in front of a national television audience on NBC's Sunday Night Football. Darren Sproles electrifies the home crowd by returning a kickoff and a punt for touchdowns and Cromartie intercepts reigning Super Bowl MVP Peyton Manning three times in the first half, including a highlight-reel-worthy leaping one-handed interception. Manning throws a career-high six interceptions on the night.
- **Dec. 9**–The Chargers overcome a 14-point fourth-quarter deficit and defeat the Tennessee Titans on the road in overtime, 23-17. The Chargers score the game-tying touchdown with nine seconds left in the fourth quarter and win it on a 16-yard run by LaDainian Tomlinson in overtime.

Dec. 16-The Chargers rout the Detroit Lions, 51-14, to capture their second-straight AFC West title and their third in the last four years. Norv Turner becomes only the second Chargers coach to win the AFC West in his first season at the helm. Following the game, he presents President-CEO Dean Spanos with a Game Ball in the locker room.

- Jan. 1-Chargers President-CEO awards General Manager A.J. Smith with a five-year contract extension thru 2014.
- Jan. 6–The Chargers overcome a 6-0 halftime deficit and score 17 unanswered points to beat the Tennessee Titans in an AFC Wild Card Playoff game at Qualcomm Stadium. LaDainian Tomlinson scores two touchdowns, including a leaping score from one-yard out to put away the game midway through the fourth quarter. It's the Chargers' first playoff victory since 1995.
- Jan. 13—The Chargers shock the football world by knocking the defending Super Bowl Champion Indianapolis Colts out of the playoffs in a Divisional Playoff game, 28-24, in what will be the last-ever game played at the RCA Dome. With Philip Rivers and LaDainian Tomlinson both sidelined with injuries, Darren Sproles and Billy Volek score key late touchdowns, including Volek's game-winner with 4:50 left in the fourth quarter. San Diego's defense makes two late-game stands, including one inside the Bolts' 10-yard line with just over two minutes remaining in the contest.
- Jan. 20—The Chargers magical playoff run comes to an end as the Bolts fall to the New England Patriots, 21-12, on a frigid day at Gillette Stadium. Philip Rivers turns in a heroic performance, playing with a torn ACL in his right knee, but the Chargers can only muster four field goals against the Patriots and fall in the conference title game.



# DRAFT HISTORY

1960 (First selections to stock franchises) Nov. 22, 1959

Monty Stickles, E, Notre Dame (6, Territorial) Ted Aucreman, E. Indiana

Bob Bercich, HB, Michigan State

Barney Berlinger, E, Pennsylvania

Charles Boone, C. Richmond

Bobby Boyd, QB, Oklahoma

Byron Bradfute, T, Southern Mississippi

Rodney Breedlove, G, Maryland

Tom Budrewicz, T, Brown

James Cameron, C, East Texas State

Jack Crouthamel, HB, Dartmouth

Pete Davidson, T-G, The Citadel

Floyd Faucette, HB, Georgia Tech Charles Flowers, FB, Mississippi

Bobby Franklin, QB, Mississippi

Bob Jeter, HB, Iowa

Bill Linder, T, Pittsburgh

Billy Locklin, T, New Mexico State William Lopasky, G, West Virginia

Paul Maquire, E, The Citadel

Ed McDaniel, E, Oklahoma

Charles Milstead, QB, Texas A&M

Ed Pitts, T, South Carolina

Bob Schlotz, C, Notre Dame

Ed Serieka, FB, Xavier, Ohio

Russ Sloan, E. Missouri

John Stalte, T, Kansas City

Ron Stehouwer, T, Colorado Wavne Stewart, G. The Citadel

Leonard Wilson, HB, Purdue

Bob Zeman, DB, Wisconsin

(Second selections to stock franchises)

Gary Beabout, T-G, Purdue George Blair, DB, Mississippi

Fran Brixius, T-G, Minnesota

Joe Davis, T-G, The Citadel

Robert DeMarco, T-G, Dayton

Bob Hain, T-G, Iowa

Chuck Janssen, T-G, Tulsa

Gordon Kelley, E, Georgia

Larry Lancaster, G-T. Georgia

Mary Lasater, HB, Texas Christian

Warren Lashua, F. Whitworth, Wash,

Perry McGriff, E, Florida

Kirk Phares, T-G, South Carolina

Lamar Rawson, HB, Auburn

Ronald Ray, T-G, Howard Payne, Tex. Ken Talkington, QB, Texas Tech

John Talley, QB, Northwestern

Bob Waters, HB, Presbyterian, S.C.

Bob Wehking, C, Florida

Larry Womack, HB, Colorado State

1961 (Drafted 7-8) Rounds 1-6, Nov. 23, 1960 Rounds 7-30, Dec. 5, 1960

- Earl Faison, DE, Indiana (7)
- Keith Lincoln, HB, Washington State (16)
- Marlin McKeever, E, USC (23)
- 4. Jimmy Johnson, HB, UCLA (32)
- Bill Kilmer, QB, UCLA (39)
- 6. Calvin Bird, HB, Kentucky (46) (acquired from Dallas)
- 6. Cliff Roberts, T, Illinois (48)

- 7. Claude Gibson, DB, North Carolina State (55)
- 8. Charley Johnson, QB, New Mexico State (64)
- Bob Scarpitto, QB, Notre Dame (71) 10. Willie Hector, G, College of Pacific (80)
- 11. Greg Larson, C, Minnesota (87)
- 12. Hezekiah Braxton, FB, Virginia Union (96)
- 13. Dale Messer, FB, Fresno State (103)
- 15. Ernie Ladd, T, Grambling (119)
- 16. Bud Whitehead, DB, Florida State (128)
- 18. Ed Dyas, FB, Auburn (144)
- 19. Jack Espenship, HB, Florida (151)
- 21. Gene Gaines, HB, UCLA (167)
- 23. Glenn Bass, HB, East Carolina (183)
- 24. Ben Balme, G, Yale (192)
- 26. Bill Kinnune, G, Washington (208)
- 27. Luther Hayes, E, USC (215)
- 28. Chuck Allen, G, Washington (224)
- 29. Dan Ficca, T, USC (231)
- 30. Mike McKeever, G. USC (240)

#### **Future Selections**

- 14. Billy Wilson, T, Auburn (112)
- Reg Carolan, E, Idaho (135)
- 20. Mike Lucci, C, Tennessee (160)
- 22. John Brown, T, Syracuse (176) 25. Don Coffee, E, Memphis State (199)

#### 1962 (Drafted 8)

- 1. Bob Ferguson, FB, Ohio State (8)
- 2. Dick Hudson, T, Memphis State (16)
- 3. John Hadl, QB, Kansas (24) 4. Bob Hill, T, Notre Dame (31)
- (acquired from Houston)
- 4. Mack Burton, HB, San Jose State (32)
- 5. Bob Mitinger, DE, Penn State (34) (acquired from Denver)
- 5. John Cornett, T, Rice (40)
- 6. Roy Winston, G, Louisiana State (42) (acquired from Denver)
- 6. Frank Buncom, LB, USC (48)
- 7. Wendell Harris, HB, Louisiana State (51) (acquired from Dallas)
- 7. Bob Jackson, FB, New Mexico State (56)
- 8. Jerry Robinson, HB, Grambling (64)
- 9. Tommy Minter, HB, Baylor (72)
- 10. Dan Sullivan, T. Boston College (80)
- 11. Irv Bishop, G, Fresno State (88)
- 12. Ralph Smith, E, Mississippi (93) (acquired from New York Titans)
- 12. George Andrie, E, Marquette (96)
- 13. Charles Bryant, E, Ohio State (104)
- 17. Frank Gardner, T, No. Carolina College (136)
- 20. Ron Hermann, QB, Bradley (160)
- 24. Homer Jones, HB, Texas Southern (192) (voided)
- 25. Sam Gruneisen, E, Villanova (200)

#### **Future Selections**

- 13. Bert Coan, HB, Kansas (105) (acquired from Oakland)
- 14. James Bates, HB, USC (112)
- 15. Fred Moore, T, Memphis State (120)
- George Gross, T, Auburn (128)
- 18. Denny Biodrowski, E, Memphis State (144) Mike Lind, FB, Notre Dame (152)
- 21. Jesse Williams, E, Fresno State (168)



- 22. Jim Thibert, E, Toledo (176)
- 23. Dick Farris, G, North Texas State (184)
- 26. Mike Woufle, G, Colorado (208)
- 27. Mel Rideout, QB, Richmond (216)
- 28. Ben Wilson, FB, USC (224)

#### 1963 (Drafted 2) Dec. 1, 1962

- 1. Walt Sweeney, E, Syracuse (2)
- 2. Rufus Guthrie, G, Georgia Tech (10)
- 3. Dave Robinson, E, Penn State (17) (acquired from Oakland)
- 3. Keith Kinderman, HB, Florida State (18)
- 4. Roy Williams, T, Pacific (26)
- 5. Larry Glueck, HB, Villanova (34)
- 6. Pat Emerick, LB, Western Michigan (42)
- 7. Choice to Denver
- 8. Gene Heeter, E, West Virginia (58) 9. Steve Barnett, T, Oregon (66)
- 10. Don Scott, T, Tampa (74)
- 11. Bob Petrich, T, West Texas State (82)
- 12. Terry Baker, QB, Oregon State (90)13. Dick Walton, G, Iowa State (98)
- 18. Choice to Oakland
- 19. Ernest Park, T, McMurry, Tex. (146)
- 24. Bill Frank, T, Colorado (186)
- 25. Jerry Jazzanti, T, Arkansas (194)

#### **Future Selections**

- 14. Frank Lasky, T, Florida (106)
- 14. Harrison Rosdahl, G, Penn State (107) (acquired from New York Titans)
- 14. Jack Cverko, G, Northwestern (109) (acquired from Denver)
- 15. Mike Fracchia, HB, Alabama (114)
- 16. Gene Breen, LB, Virginia Poly (122)
- 17. Dick Drummond, HB, Geo. Washington (130)
- 20. Buddy Soefker, LB, Louisiana State (154)
- 21. Dan Points, T, Cincinnati (162)
- 22. Roger Gill, HB, Texas Tech (170)
- 23. Paul Watters, T, Miami, Ohio (178)
- 26. Ken Dill, C, Mississippi (202)
- 27. Harry Butsko, G, Maryland (210)
- 28. Steve Berzansky, FB, West Virginia (218)
- 29. Herman Hamp, HB, Fresno State (226)

#### 1964 (Drafted 8) Nov. 30, 1963

- 1. Ted Davis, E. Georgia Tech (8)
- John Kirby, LB, Nebraska (16)
   Perry Lee Dunn, DB, Mississippi (24)
- 4. Dave Parks, E, Texas Tech (32)
- 5. Pete Goimarac, C, West Virginia (36) (acquired from Boston)
- 5. Gary Kirner, T, USC (40)
- 6. Willie Brown, S, USC (48)
- 7. Roger Anderson, T, Virginia Union (51) (acquired from New York Jets)
- 7. Pat Batten, FB, Hardin-Simon (56)
- 8. George Seals, T, Missouri (64)
- 9. Choice to Oakland
- 10. Bob Long, E, Wichita (74) (acquired from Kansas City)
- 10. Dick Bowman, E, Syracuse (80)
- 11. Bob Horton, FB, Boston University (88)
- 12. Ron Carpenter, E, Texas A&M (96)
- 13. Kenny Graham, S, Washington State (104)

#### **Future Selections**

- 1. Howard Kindig, C, Los Angeles State (8)
- 2. Ed Mitchell, T, Southern U. (16)

- 3. Bob Daugherty, HB, Tulsa (24)
- 4. John Farris, T, San Diego State (32)
- 5. Bobby Robinson, G-LB, Mississippi (40)
- 6. Paul Cercel, C-LB, Pittsburgh (48)
- 7. Dick Klein, T, Wichita State (56)
- 8. Allen Robinson, HB, Brigham Young (64)
- 9. Charles Hinton, C, Mississippi (72)
- 10. Ron Smith, QB, Richmond (80)
- 11. Bill Ban Burkelo, HB, Tulsa (88)
- 12. Tom Lucas, G, Mississippi (96)
- 13. Frank Kinard, FB, Mississippi (104)

#### 1965 (Drafted 6) Nov. 28, 1964

- 1. Steve DeLong, G, Tennessee (6)
- 2. Roy Jefferson, E, Utah (14)
- 3. Allen Brown, E, Mississippi (22)
- 4. Steve Tensi, QB, Florida State (30)
- 5. Rick Redman, LB, Washington (38)
- 6. Will Beasley, FB, North Carolina A&T (46)
- 7. Jack Snow, E, Notre Dame (54)
- 8. Clancy Williams, HB, Washington State (62)
- 9. Jerry Whelchel, QB, Massachusetts (70)
- 10. Gene Foster, HB, Arizona State (78)
- Veran Smith, G, Utah State (86)
   Jim Allison, FB, San Diego State (94)
- 13. Bill Quigley, LB, Villanova (102)
- 14. Don Floyd, E, Florida State (110) 15. Mike Howell, DB, Grambling (118)
- 16. John Godden, LB, San Diego State (126)
- 17. Leon Hardy, T, Texas Southern (134)
- 18. Bobby Evans, T. Texas A&M (142)
- 19. Braden Beck, K, Stanford (150) 20. Jack Edwards, C, Florida State (158)

#### **Future Selections**

- 1. Gary Garrison, E, San Diego State (6)
- 2. Larry Martin, T, San Diego State (14)
- 3. Stan Dzura, T-DE, California (22)
- 4. Doug Woodlief, LB, Memphis State (30)
- 5. Jim Weatherwax, T, Los Angeles State (38)
- 6. Tom Good, LB, Marshall (46)
- 7. Wayne Waff, E, E. Tennessee State (54)
- 8. Roy Shivers, HB, Utah State (62) 9. Tony Carey, HB, Notre Dame (70)
- 10. Dave Plump, HB, Fresno State (78)
- 11. Jeff White, E, Texas Tech (86)
- 12. Mike Cicollella, LB, Dayton (94)

#### 1966 (Drafted 8) Nov. 28, 1965

- 1. Don Davis, T, Los Angeles State (7)
- 2. Nick Rassas, HB, Notre Dame (17)
- 3. Milt Morin, E. Massachusetts (26)
- 4. Charles Brown, HB, Syracuse (35)
- 5. Russ Smith, HB, Miami, Fla. (44)
- 6. Gary Pettigrew, DE, Stanford (54)
- 7. Jim Tolbert, E, Lincoln, Mo. (63)
- 8. Doug Buffone, LB, Louisville (72)
- 9. Taft Reed, E-DB, Jackson State (81)
- 10. Danny Pride, LB, Tennessee A&I (90)
- 11. Terry Owens, E, Jacksonville State Ala. (99)
- 12. Ray Jones, HB, Los Angeles State (108)
- 13. Houston Ridge, DE, San Diego State (117) 14. Mike London, E, Wisconsin (126)
- 15. Shelly Novack, E. Long Beach State (135)
- 16. Bill Scott, DB, Idaho (144)
- 17. Ron Ogle, DT, Long Beach State (153)
- 18. John Travis, HB, San Jose State (162)
- 19. Jerome Bell, C, Oklahoma (171)
- 20. Bill McDowell, LB, Florida State (180)

Continued next page



# Draft History, continued

#### **Future Selections**

- 1. Bob Windsor, E, Kentucky (8)
- 2. Diron Talbert, T, Texas (17)
- Jeff Staggs, LB, San Diego State (26)
- LaVerle Pratt, LB, Idaho (35)
- 5. Rhome Nixon, E, Southern U., La. (44)
- 6. Joe Beauchamp, S, Iowa State (53)
- 7. Brad Hubbert, HB, Arizona (62)
- 8. St. Saffold, E, San Jose State (71)
- 9. Wayne Page, DB, Clemson (80)
- 10. Wayne Becker, T, Montana (89)
- 11. Hugh Wright, FB, Adams State (98)
- 1967 (Drafted 14) Mar. 14-16
  - 1. Ron Billingsley, DT, Wyoming (14)
  - Ron McCall, LB, Weber State (40)
- 2. Bob Howard, CB, San Diego State (48)
- (acquired from Buffalo)
- 3. Harold Akin, T, Oklahoma State (67)
- 4. Dickie Post, HB, Houston (94)
- 5. Bernard Erickson, LB, Abilene Christian (121)
- 6. Nate Johns, FL, San Diego State (147)
- 7. David Conway, K, Texas (173)
- 8. John Mills, E, Tennessee (199)
- 9. Steve Newell, E, Long Beach State (225)
- 10. Torre Ossmo, T, West. Michigan (251)
- 11. Carroll Jarvis, HB, Virginia (277)
- 12. Choice to Kansas City
- 13. Leon Carr, DB, Prairie View, Tex. (329)
- 14. Martin Baccaglio, DT, San Jose State (355)
- Craig Scoggins, E, San Diego State (381)
- 16. Paul Phillips, T, South Carolina (407)
- 17. John Gibbs, HB, South Carolina State (433)
- 1968 (Drafted alternately 18-17) Jan. 21-23
  - 1. Russ Washington, T, Missouri (4) (acquired from Denver)
  - 1. Jim Hill, S, Texas A&I (18)
  - 2. Bill Lenkaitis, C, Penn State (43)
  - Choice to Miami
  - 4. Ken Dyer, FL, Arizona State (100)
  - 5. William Perry, TE, Kent State (129)
  - 6. Choice to Cincinnati
  - Lane Fenner, FL, Florida State (183)
  - 8. Elliott Gammage, TE, Tennessee (209)
  - 9. Grundy Harris, RB, Southern (237)
- 10. Choice to Houston
- 11. Dennis Partee, K, Southern Methodist (291)
- 12. Jeff Queen, LB, Morgan State (317)
- 13. Fred Combs, DB, North Carolina State (345)
- 14. Jim Campbell, LB, West Texas State (371)
- 15. Dan Kramarczyk, T, Dayton (399)
- 15. Robert Wells, T, Johnson C. Smith, N.C, (403) (acquired from Houston)
- Dick Farley, DB, Boston University (425)
- Dan Andrews, TE, West Texas State (453)
- 1969 (Drafted 18) Jan. 28-30
  - 1. Marty Domres, QB, Columbia (9) (acquired from Denver)
  - 1. Bob Babich, LB, Miami, Ohio (15)
  - Ron Sayers, RB, Omaha (44)
  - 3. Eugene Ferguson, T, Norfolk State (70)
  - 4. Choice to Houston
  - 5. Harry (Skip) Orszulak, FL, Pittsburgh (122)
  - 6. Terry Swam, FL, Colorado State (147)
  - Choice to Miami
  - 8. Craig Cotton, FL, Youngstown Ohio (200)

- 9. Joe Williams, DB, Southern (226)
- 10. David Arnold, G, Northwest Louisiana (251)
- 11. Willie Norwood, TE, Alcorn A&M (278)
- 12. Jim White, RB, Arkansas AM&N (304)
- Mike Simpson, DB, Houston (330)
- Bill Ackman, DT, New Mexico State (356)
- 15. Charlie Jarvis, RB, Army (382)
- 16. Willie Davenport, FL, Southern (408)
- 17. Larry Rentz, DB, Florida (434)
- 1970 (Drafted alternately 15-16) Jan. 27-28
  - 1. Walker Gillette, WR, Richmond (15)
  - 2. Tom Williams, DT, California-Davis (42)
  - 3. Choice to Buffalo for WR Richard Trapp
  - 4. Bill Maddox, TE, Syracuse (94)
  - Pettus Farrar, RB, Norfolk State (119)
  - Billy Parks, WR, Long Beach State (146)
  - 7. Jim Fabish, DB, Texas-El Paso (171)
  - 8. Wayne Clark, QB, U.S. International (198)
  - 9. Chris Fletcher, S, Temple (223)
  - 10. Mac Steen, G, Florida (250)
  - 11. Jack Protz, LB, Syracuse (275)
- 12. Howard Gravelle, TE, California-Davis (302)
- 13. Bernard Bradley, DB, Utah St. (327)
- 14. Tyronne Caldwell, DT, S. Carolina State (354)
- 15. Eugene Childs, RB, Texas-El Paso (379)
- 16. Mike Green, RB, Nebraska (406) 17. David Sanks, G, Louisville (431)
- 1971 (Drafted 13) Jan. 28-29
  - 1. Leon Burns, RB, Long Beach State (13)
  - 2. Choice (39) to Kansas City for RB Mike Garrett
  - 3. Mike Montgomery, RB, Kansas State (65)
  - 4. Choice to New Orleans for DE Joe Owens
  - 5. Choice (115) from Green Bay (for TE Jacque Mackinnon) used to select Bryant Salter, S, Pittsburgh
  - 5. Ray White, LB, Syracuse (117)
  - 5. Choice (119) from Cincinnati (for SS Kenny Graham) used to select Phil Asack, DE, Duke
  - 6. Jacob Mayes, RB, Tennessee State (143)
  - 7. Chuck Dicus, WR, Arkansas (169)
  - 8. Leon Van Gorkum, DE, San Diego St. (195) 9. John Tanner, TE, Tennessee Tech (221)
- 10. Gary Nowak, TE, Michigan State (247)
- 11. Don Pinson, DB, Tennessee State (273) 12. Wesley Garnett, WR, Utah State (299)
- 13. Sammy Milner, WR, Mississippi State (325)
- 14. Ed O'Daniel, DE, Texas Southern (351)
- 15. Eric Humston, LB, Muskingum, Ohio (377)
- 16. Ed Foote, C, Hawaii (403)
- 17. Chip Kell, C, Tennessee (429)
- 1972 (Drafted alternately 11-10-9-13-12) Feb. 1-2
  - 1. Choice (11) to Green Bay for DT Kevin Hardy
  - Pete Lazetich, DE, Stanford (36)
  - Bill McClard, K, Arkansas (61)
  - Choice (91) to Miami as part of acquisition of C Carl Mauck
  - 5. Jim Bishop, TE, Tennessee Tech (116)
  - 5. Choice (130) from Dallas (for T Tony Liscio) used to select Harry Gooden, DE, Alcorn A&M
  - Bruce Ward, G, San Diego State (141)
  - 7. Choice (165) to New England for RB Eddie Ray
  - 8. Choice (191) to Baltimore as part of acquisition of DT George Wright
  - 9. Fran Schmitz, DT, St. Norbert, Wisc. (221)
- Lon Kolstad, LB, Whitewater, Wisc. (246)
- 11. John Turner, TE, Long Beach State (270)



- 12. Sam Kev. LB. Elon. N.C. (295)
- 13. Andy Selfridge, LB, Virginia (321)
- 14. John Van Reenen, DE, Washington State (351)
- 15. Charles Neugent, DB, Tuskegee, Ala. (376)
- 16. James Shaw, DB, Tulsa (401)
- 17. Choice (423) from Green Bay (for C Cal Winthrow) used to select Oscar Dragon, RB, Arizona State
- 17. Bob Tackett, T, Texas-El Paso (426)

#### 1973 (Drafted alternately (6-5-8-7) Jan. 30-31

- 1. Choice (6) to Philadelphia for MLB Tim Rossovich
- Choice (25) from Washington through Baltimore (for QB Marty Domres) used to select Johnny Rodgers, WR, Nebraska
- Choice (31) to Los Angeles as part of acquisition of DE Deacon Jones, DT Greq Wojcik, RB Lee White
- 3. Choice (60) to Los Angeles as part of acquisition of DE Deacon Jones, DT Greg Wojcik, RB Lee White
- 3. Choice (64) from Atlanta through Oakland (for RB Jeff Queen) used to select Dan Fouts, QB, Oregon
- Choice (84) from St. Louis through Chicago (for DE Steve DeLong) used to select James Thaxton, TE, Tennessee State
- Choice (85) to Baltimore as part of acquisition of DT George Wright
- 5. Choice to Buffalo for DE Cal Snowden
- Choice (123) from Detroit through Washington (for CB-KR Leslie "Speedy" Duncan) used to select Willie McGee, WR-KR, Alcorn A&M
- 5. Choice (125) from Cleveland (for DT George Wright) used to select John Knoble, LB, Weber State
- 6. Marvin Roberts, C, Michigan State (135)
- 7. Choice to Miami through New England for LB Ed Philpott
- 8. Choice to Baltimore for DT George Wright
- 9. Tab Bennett, LB, Illinois (214)
- 10. Cliff Burnett, DE, Montana (239)
- 11. Jay Douglas, C, Memphis State (268)
- 12. Lynn Ahrens, T, Eastern Montana (293)
- 13. Alfred Reese, RB, Tennessee State (318)
- 14. Tony Adams, QB, Utah State (343) 15. Gary Parris, TE, Florida State (372)
- 16. Joe Petty, DB, Arizona State (397)
- 17. Barry Darrow, T, Montana (422)
- 1974 (Drafted alternately (2-3) Jan. 29-30
- Bo Matthews. RB. Colorado (2)
  - Choice (15) from Cleveland (for LB Bob Babich) used to select Don Goode, LB, Kansas
  - 2. Choice (29) to Minnesota as part of compensation for LB Carl Gersbach, RB Clinton Jones
  - Choice (43) from Buffalo (for S Chuck Detwiler and TE Lee Thomas) used to select Mark Markovich, C, Penn State
  - 3. Choice to Chicago for KR Ron Smith
  - 4. Harrison Davis, WR, Virginia (81)
  - Choice (105) from Houston through Washington (for G Walt Sweeney) used to select John Teerlink, DT, Western Illinois
  - 5. Choice to Buffalo for LB Mike Stratton
  - 6. Jesse Freitas. QB, San Diego State (133)
  - 7. Choice (158) to Los Angeles for RB Jesse Taylor
  - 8. Tom Forrest, G, Cincinnati (185)
  - Choice (206) from Los Angeles (for 1974 seventhround choice) used to select Bon Boatwright, T, Oklahoma State
  - 9. Danny Colbert, S, Tulsa (210)
- John Ketchoyian, LB, Santa Clara (237)
- 11. Dave Grannell, TE, Arizona State (262)

- 12. Sam Williams, DB, California (289)
- 13. Brian Vertefeuille, T, Idaho State (314)
- 14. Greg Bailey, DB, Long Beach State (341)
- Charles Anthony, LB, USC (366)
- 15. Choice (386) from Washington (for WR Bill Malinchak) used to select Greg Meczka, TE, Bowling Green
- 16. Neal Skarin, DE, Arizona State (393)
- 17. Charles DeJurnett, DT, San Jose State (418)

#### 1975 (Drafted alternately (8-7-6) Jan. 28-29

- 1. Gary Johnson, DT, Grambling (8)
- 1. Choice (22) from Washington (for RB Duane Thomas) used to select Mike Williams, CB, Louisiana State
- 2. Choice (30) from Cleveland (for LB Bob Babich)
  - used to select Louie Kelcher, DT, Southern Methodist
- 2. Fred Dean, LB, Louisiana Tech (33)
- 3. Choice (58) to Green Bay for DT Bob Brown
- Choice (73) from Los Angeles through Chicago (for RB Cid Edwards) used to select Mike Fuller, DB, Auburn
- 4. Choice (86) to New England through Cleveland as part of compensation for LB Bob Babich
- 4. Choice (101) from Oakland (for KR Ron Smith) used to select Ken Bernich, LB, Auburn
- 5. Kevin Nosbusch, DT, Notre Dame (111)
- Choice (125) from Washington through Los Angeles and Buffalo (for DT Dave Costa) used to select Charles Waddell, TE, North Carolina
- 6. Choice (134) from Cleveland (for TE James Thaxton) used to select John Carroll, WR, Oklahoma
- 6. Billy Shields, T, Georgia Tech (136)
- 7. Rickey Young, RB, Jackson State (164)
- 8. Choice (189) to Kansas City through Washington as part of trade involving DE Deacon Jones
- 8. Choice (203) from Washington (for WR Bill Malinchak) used to select Barry Collier, T, Georgia
- 8. Choice (206) from Oakland (for KR Ron Smith) used to select Ralph Perretta, G, Purdue
- 9. Larry Keller, LB, Houston (214)
- 10. Otha Bradley, DT, USC (242)
- 11. Vince Phason, DB, Arizona (267)
- Choice (284) from Oakland (for DT Ray Carr, DE Blenda Gay and T Harold Paul) used to select lke McBee, WR, San Jose State
- 12. Jerry Dahl, LB, North Dakota State (292)
- 13. Pete Demmerle, WR, Notre Dame (320)
- Choice (335) from Oakland (for DT Ray Carr, DE Blenda Gay and T Harold Paul) used to select Glen Printers, RB, Southern California
- 14. Reggie Barnett, DB, Notre Dame (345)
- 15. John Rousch, G, Oklahoma (370)
- 16. Chip Salvestrini, G, Yankton, S.D. (398)
- 17. Neal Jeffrey, QB, Baylor (423)

#### 1976 (Drafted alternately (4-3) April 8-9

- 1. Joe Washington, RB, Oklahoma (4)
- 2. Don Macek, G, Boston College (31)
- 3. Larry Dorsey, WR, Tennessee State (64)
- 4. Bob Horn, MLB, Oregon State (94)
- 4. Choice (113) from Houston through Oakland (for DT Dave Rowe) used to select Ron Singleton, TE, Grambling
- Choice (115) from Oakland (for fourth-round choice San Diego acquired from Washington for G Walt Sweeney) used to select Artie Owens, WR, West Virginia
- 5. Choice (128) to Los Angeles for RB Tony Baker
- Choice (131) from New England (for CB Bob Howard) used to select Woodrow Lowe, LB, Alabama
- 6. Choice (159) to Pittsburgh through St. Louis for WR Marlin Briscoe



# Draft History, continued

#### 1976. cont.

- 7. Choice (186) to Dallas for MLB Ken Hutcherson
- 8. Tony DiRienzo, K, Oklahoma (212)
- 9. Choice (241) to Buffalo for T Halvor Hagen
- 9. Choice (251) from New York Giants (for LB Bruce Bannon) used to select Glynn Harrison, RB, Georgia
- 10. Jeff Perlinger, DE, Michigan (268)
- 11. Ray Preston, LB, Syracuse (295)
- Ron Lee, S, Oregon (322)
- 13. John Lee, DT, Nebraska (351)
- 14. Ed Jones, G, Cincinnati (378)
- 15. Jack Hoffman, DL, Indiana (407)
- 16. Jack Harrison, G, California (434)
- 17. Clarence Sanders, LB, Cincinnati (463)

#### 1977 (Drafted alternately 14-13-12) May 3-4

- 1. Choice (14) to Seattle through Dallas for QB Clint Longley
- 1. Choice (24) from Dallas (for QB Clint Longley) used to select Bob Rush, C, Memphis State
- Choice (41) to Seattle through 5 Dallas for QB Clint Longley
- Choice (68) to Los Angeles for TE Pat Curran and RB Howard Strickland
- 3. Choice (77) from Washington (for DE Deacon Jones) used to select Keith King, S, Colorado State
- 4. Choice (98) to Houston through Miami for RB Mercury Morris
- 5. Clarence Williams, RB, South Carolina (124)
- 5. Choice (128) from Cleveland (for option compensation rights of DT Ron East) used to select Cliff Olander, P-OB. New Mexico State
- 6. Choice (146) from Atlanta (for CB Sam Williams) used to select Dave Lindstrom, DE, Boston University
- 6. Lawrence Barnes, RB, Tennessee State (151)
- 6. Choice (152) from Detroit (for C Mark Markovich) used to select Pete Shaw, S, Northwestern
- Ron Bush, CB, USC (181)
- 8. Choice (208) to Dallas for K Toni Fritsch
- 9. Gene Washington, WR, Georgia (234)
- 10. Curtis Townsend, LB, Arkansas (265)
- 11. Choice (292) to Cincinnati for WR Chip Myers
- 12. Jim Stansik, TE, Eastern Michigan (319)

# 1978 (Drafted alternately 14-13-15) May 2-3

- 1. John Jefferson, WR, Arizona State (14)
- Milton Hardaway, T, Oklahoma State (41)
   Rickey Anderson, RB, South Carolina State (71)
- 4. Choice (98) to St. Louis for FS Clarence Duren
- Choice (125) to Detroit for MLB Jim Laslavic
- 5. Choice (135) from Los Angeles (for C Ed Flanagan) used to select John Choma, G, Virginia
- 6. Choice (155) to Detroit or MLB Jim Laslavic
- 7. Cliff Featherstone, CB, Colorado State (180)
- 8. Choice (200) from Oakland (for 1978 eighth-round choice) used to select Gavin Hedrick, P, Washington State
- 8. Choice (222) to Oakland for 1978 eighth-round choice (200)
- 9. Henry Bradley, DT, Alcorn State, Miss. (237)
- 9. Choice (248) from Oakland (for 1978 11th-round choice) used to select Blake Whitlatch, LB, Louisiana State
- 10. Charles Price, TE, Cincinnati (264)
- 11. Choice (293) to Oakland for 1978 ninth-round choice (248)
- 12. Kevin Bell, WR, Lamar, Tex. (321)

# 1979 (Drafted alternately 20-19-18-17-21) May 3-4

- 1. Choice (13) from Cleveland (for 1979 first and secondround choices) used to select Kellen Winslow, TE, Missouri
- Choice (20) to Cleveland for 1979 first-round choice (13)
- Choice (47) to Cleveland for 1979 first-round choice (13)

- Cliff Thrift, MLB. East Central Oklahoma (73)
- Choice (99) to Los Angeles for QB James Harris
- Choice (104) from Houston (for QB Neal Jeffrey) used to select John Floyd, WR, NE Louisiana
- 5. Choice (131) to Baltimore for RB Lydell Mitchell
- 6. Choice (157) to Pittsburgh for FS Glen Edwards
- Choice (184) to Green Bay for CB Willie Buchanon
- 8. Wilburt Haslip, RB, Hawaii (210)
- 9. Alvin Garrett, WR, Angelo State, Tex. (237)
- 10. Choice (265) from Philadelphia (for MLB Tom Graham) used to select Tony Petruccio, DT, Penn State
- 10. Al Green, S, Louisiana State (269)
- 11. Dave Rader, QB, Tulsa (295)
- 12. Frank Duncan, S, San Francisco State (321)

#### 1980 (Drafted 26th) April 29-30

- 1. Choice (26) to Green Bay for CB Willie Buchanon
- Choice (55) to Los Angeles Rams for TE Bob Klein
- 3. Choice (83) to St. Louis Cardinals for head coach Don Coryell
- 4. Choice (101) from Tampa Bay (for T Booker Brown) used to select Ed Luther, QB, San Jose State
- Bob Gregor, S, Washington State (108)
- Choice (139) to Washington for RB Mike Thomas
- 6. Choice (151) from Cleveland (for RB Rickey Anderson) used to select La Rue Harrington, RB, Norfolk State, Va.
- Wayne Hamilton, LB, Alabama (163)
- 7. Choice (175) from Buffalo (for QB Bill Munson) used to select Chuck Loewen, G, South Dakota State
- Stuart Dodds, P. Montana State (191)
- 8. Curtis Sirmones, RB, North Alabama (219)
- 9. Steve Whitman, RB, Alabama (247)
- 10. Choice (279) to Tampa Bay for RB Charlie White
- 11. John Singleton, DE, Texas-El Paso (303)
- 12. Harry Price, WR, McNeese State, La. (331)

#### 1981 (Drafted 24) April 28-29

- 1. James Brooks, RB-KR, Auburn (24)
- 2. Choice (51) to New Orleans for RB Chuck Muncie
- Irvin Phillips, CB. Arkansas Tech (77)
- Amos Lawrence, RB, North Carolina (103)
- Choice (107) from Cleveland (for LB Don Goode) used to select Eric Sievers, TE, Maryland
- Keith Ferguson, LB, Ohio State (131)
- 6. Choice (141) from New York Giants (for RB Bo Matthews) used to select Andrew Gissinger, T, Syracuse
- Bobby Duckworth, WR, Arkansas (162) 6.
- Pete Holohan, TE, Notre Dame (189)
- 8. Choice (215) to New Orleans for P Rick Partridge
- Billy Mullins, WR, Southern California (243), exercised in Supplemental Draft July 17, 1980
- Robert Parham, FB, Grambling (268)
- 11. Choice (280) from New York Giants (for QB Cliff Olander) used to select Matt Petrzelka, T, Iowa
- Carlos Bradley, LB, Wake Forest (300)
- Stacy Charles, WR, Bethune-Cookman (327)

#### 1982 (Drafted alternately 23-22-21-20-23) April 27-28

- 1. Choice (22) to Green Bay as part of trades involving WR John Jefferson and WR Wes Chandler
- 2. Choice (40) to New England for S Tim Fox
- 2. Choice (49) to Washington through Los Angeles for FB John Cappelletti
- 3. Choice (76) to New Orleans as part of trade for WR Wes Chandler
- 3. Choice (83) to Tampa Bay through San Francisco for LB David Lewis
- 4. Choice (103) to Tampa Bay for RB Ricky Bell



- 5. Choice (134) to Chicago for CB Allan Ellis
- 6. Choice (161) to Miami for P George Roberts
- 7. Hollis Hall, CB, Clemson (188)
- 8. Maury Buford, P, Texas Tech (215)
- 9. Warren Lyles, DT, Alabama (246)
- 10. Andre Young, S, Louisiana Tech (273)
- 11. Anthony Watson, S, New Mexico (299)
- 12. Choice (326) to Detroit for DE John Woodcock
- 1983 (Drafted alternately 22-21-24-23-22) May 2
  - 1. Choice (5) from San Francisco (for DE Fred Dean) used to select Billy Ray Smith, LB, Arkansas
  - 1. Choice (20) from Green Bay (for WR John Jefferson) used to select Gary Anderson, RB, Arkansas
  - 1. Gill Byrd, CB, San Jose State (22)
  - 2. Choice (49) to San Francisco for 1983 first-round choice (22)
  - 3. Choice (80) to New England for S Tim Fox
  - 4. Choice (95) from Cleveland (for LB Don Goode) used to select Danny Walters, CB, Arkansas
  - 4. Choice (107) to Chicago for CB Reuben Henderson
  - 5. Choice (134) to Los Angeles Rams for WR Ron Smith
  - 6. Choice (141) from Baltimore (for K Mike Wood) used to select Trumaine Johnson, WR, Grambling
  - 6. Choice (161) to Baltimore for S Bruce Laird
  - 7. Bill Elko, DT, Louisiana State (192)
  - 8. Choice (202) from San Francisco (for MLB Bob Horn) used to select Earnest Jackson, RB, Texas A&M
  - 8. Choice (219) to Chicago for CB Reuben Henderson
  - 9. Mike Green, LB, Oklahoma State (245)
  - 10. Bruce Mathison, QB, Nebraska (272)
  - 11. Tim Kearse, WR, San Jose State (303)
  - 11. Choice (308) from Washington (for TE Gregg McCrary) used to select Tim Spencer, RB, Ohio State
- 12. Choice (314) from Chicago (for T Jeff Williams) used to select Billy Blalock, S, Tennessee Tech
- 12. Chuck Ehin, DE, Brigham Young (330)

#### 1984 (Drafted alternately 6-5) May 1

- 1. Mossy Cade, CB, Texas (6)
- Mike Guendling, LB, Northwestern (33)
- 3. Choice (62) to Detroit from San Diego through St. Louis as part of trade for S Ken Greene
- 4. Choice (89) to Tampa Bay for LB Dewey Selmon
- 4. Choice (107) to Tampa Bay from San Francisco through San Diego as part of trade for LB David Lewis
- 5. Lionel James, RB-KR, Auburn (118)
- 5. Choice (125) to New York Giants from Chicago through San Diego and Seattle as part of trade for WR Roger Carr
- 6. Keith Guthrie, NT, Texas A&M (144)
- Jesse Bendross, WR. Alabama (173).
- 8. Choice (199) from New York Giants (for S Pete Shaw) used to select Ray Woodard, DE, Texas
- 8. Choice (201) to St. Louis as part of trade for S Ken Greene
- 8. Choice (219) from San Francisco (for DT Louie Kelcher) used to select Bob Craighead, RB, Northeast Louisiana
- 9. Zachary Barnes, DE, Alabama State (230)
- 10. Choice (257) to New York Giants for LB Brian Kelley
- 11. Buford McGee, RB, Mississippi (286)
- 12. Choice (313) to Green Bay for C-G Derrel Gofourth
- 12. Choice (331) from San Francisco (for DT Louie Kelcher) used to select Paine Harper, WR, LaVerne

#### 1984 Supplemental Draft (Drafted 6-5-6) June 5

- 1. Lee Williams, DE, Bethune-Cookman (6) (Los Angeles, USFL)
- 2. Steve Smith, QB, Michigan (33) (Montreal, CFL)
- 3. Clarence Collins, WR, Southern Illinois (62) (New Jersey, USFL)

- 1985 (Drafted alternately 12-11-10) April 30
  - 1. Jim Lachev, T, Ohio State (12)
  - Wayne Davis, CB, Indiana State (39)
  - 2. Choice (55) from Miami (for RB Pete Johnson) used to select Jeff Dale, S, Louisiana State
  - Choice (66) to Minnesota for S John Turner
  - 3. Choice (69) from Kansas City (for C Bob Rush) used to select John Hendy, CB, Long Beach State
  - Ralf Mojsiejenko, P-K, Michigan State (96)
  - 5. Choice (123) to Seattle for WR Roger Carr
  - 6. Terry Lewis, CB, Michigan State (150)
  - Choice (180) to Kansas City for RB Jewerl Thomas
  - 7. Choice (196) from San Francisco (for MLB Bob Horn) used to select Mark Fellows, OLB, Montana State
  - Curtis Adams, RB, Central Michigan (207)
  - Paul Berner, QB, Pacific (234) 9
  - Choice (252) from San Francisco (for DT Louie Kelcher) used to select Dan Remsberg, T, Abilene Christian
- 10. David King, CB, Auburn (264)
- 11. Jeff Smith, NT, Kentucky (291)
- Tony Simmons, DE, Tennessee (318) 12.
- 12. Choice (329) from Chicago (for P Dave Finzer) used to select Bret Pearson, TE, Wisconsin

#### 1986 (Drafted alternately 14-17-16) April 29

- 1. Choice (8) from Minnesota (for 1986 first- and second-round choices) used to select Leslie O'Neal, DE, Oklahoma State
- James FitzPatrick, T, Southern California (13)
- Choice (14) to Minnesota for 1986 first and thirdround choices
- 2. Choice (44) to Minnesota for 1986 first and thirdround choices
- 3. Choice (67) from Minnesota (for 1986 first- and second-round choices) used to select Terry Unrein, DE, Colorado State
- 3. Jeff Walker, T, Memphis State (71)
- 4. Choice (95) from Philadelphia (for RB Earnest Jackson) used to select Ty Allert, OLB, Texas
- 4. Tommy Taylor, ILB, UCLA (97)
- 5. Choice (118) from Kansas City (for C Bob Rush) used to select Doug Landry, OLB, Louisiana Tech
- 5. Choice (126) to Indianapolis for OLB Vernon Maxwell
- 5. Choice (129) from San Francisco (for DT Gary Johnson) used to select Donald Brown, CB, Maryland
- 5. Choice (133) from Los Angeles Rams (for WR Bobby Duckworth) used to select Matt Johnson, S, Southern California
- 6. Curtis Pardridge, WR, Northern Illinois (155)
- 7. Fred Smalls, OLB, West Virginia (182)
- 8. Mike Perrino, T, Notre Dame (209)
- 9. Mike Zordich, S. Penn State (235)
- 10. Choice (266) to Indianapolis for QB Mark Herrmann
- 11. Charles Sanders, RB, Slippery Rock, Pa. (293)
- 11. Choice (298) from San Francisco (for DT Gary Johnson) used to select Drew Smetana, T, Oregon
- 12. Jeff Sprowls, S, Brigham Young (320)
- 12. Choice (333) from Chicago (for P Maury Buford) used to select Mike Travis, S, Georgia Tech

#### 1987 (Drafted alternately 5-4-3) April 28

- 1. Choice (5) to Cleveland for 1987 first-round choice (24), 1987 second-round choice (53) and OLB Chip Banks
- 1. Choice (24) from Cleveland (for 1987 first- and second-round choices) used to select Rod Bernstine, TE, Texas A&M
- Choice (32) to Cleveland for 1987 first-round choice (24). 1987 second-round choice (53) and OLB Chip Banks

# Draft History, continued

#### 1987. cont.

- 2. Choice (53) from Cleveland (for 1987 first and secondround choices) used to select Louis Brock, CB, USC
- Karl Wilson, OE, LSU (59)
- 4. Mark Vlasic, QB, Iowa (88)
- Choice (115) from Green Bay (for CB Mossy Cade) used to select Nelson Jones, CB, No. Carolina St.
- 6. Choice (116) to New England for S Vencie Glenn
- 6. Choice (143) to Tampa Bay for OLB Andy Hawkins
- 7. Jamie Holland, WR, Ohio State (173)
- 8. Joe Mac Esker, T, UTEP (199)
- 8. Choice (204) from Philadelphia (for RB Earnest Jackson) used to select Ron Brown, OLB, USC
- 9. Tom Wilcher, RB, Michigan (226)
- Anthony Anderson, DB, Grambling State (256) 10.
- 11. Joe Goebel, C. UCLA (284)
- 12. Marcus Greenwood, RB, UCLA (310)

#### 1988 (Drafted alternately 15-19-18-17-16) April 24-25

- 1. Anthony Miller, WR, Tennessee (15)
- Choice (45) to Los Angeles Rams for RB Barry Redden
- 3. Choice (60) from Houston (for 1988 third and fifthround choices) used to select Quinn Early, WR, Iowa
- 3. Choice (72) to Houston for 1988 second-round choice (60)
- 4. Choice (91) from Los Angeles Rams (for TE Pete Holohan) used to select Joe Campbell, DE, New Mexico State
- Choice (93) from Buffalo (for WR Trumaine Johnson) used to select Stacy Searels, C-G, Auburn
- David Richards, T. UCLA (98)
- 5. Choice (125) to Houston for 1988 second-round choice (60)
- Cedric Figaro, LB, Notre Dame (152)
- 7. Choice (184) to Buffalo for OLB David Brandon
- 8. Choice (211) to Pittsburgh for QB Mark Malone
- Joey Howard, T, Tennessee (238)
- 10. Choice (265) to New York Giants for WR Bobby Johnson
- 11. Choice (285) from Los Angeles Rams (for T Jeff Walker) used to select Ed Miller, C, Pittsburgh
- George Hinkle, DE, Arizona (292) 11.
- 12. Wendell Phillips, S, North Alabama (324)

#### 1989 (Drafted alternately 8-9) April 23-24

- 1. Burt Grossman, DE, Pittsburgh (8)
- Courtney Hall, C, Rice (37)
- 2. Choice (51) from New York Giants (for 1989 third, fourth and seventh-round choices) used to select Billy Joe Tolliver, QB, Texas Tech
- 3. Choice (64) to New York Giants for 1989 secondround choice (51)
- 4. Choice (93) to New York Giants for 1989 secondround choice (51)
- 5. Elliot Smith, CB, Alcorn State (120)
- 6. Choice (148) to Los Angeles Rams as part of Barry Redden trade
- 7. Choice (175) to New York Giants for 1989 secondround choice (51)
- 7. Choice (183) from New England (for LB Thomas Benson) used to select Marion Butts, FB, Florida St.
- 7. Choice (195) from San Francisco (for WR Wes Chandler) used to select Terence Jones, QB, Tulane
- 8. Dana Brinson, WR/KR, Nebraska (204)
- 9. Pat Davis, TE, Syracuse (231)
- 10. Ricky Andrews, ILB, Washington (260)
- 11. Victor Floyd, RB, Florida St. (287)
- 12. Choice (316) to Washington for 1990 12th-round choice (326)

- 1990 (Drafted alternately 7-8) April 23-24
  - 1. Junior Seau, LB, USC (5)
  - 2. Choice (33) to Chicago for QB Jim McMahon
  - Choice (57) from Tampa Bay (for RB Gary Anderson) used to select Jeff Mills, OLB, Nebraska
  - 3. Leo Goeas, T, Hawaii, (60)
  - 3. Choice (67) from Indianapolis (for OLB Chip Banks) used to select Walter Wilson, WR, East Carolina
  - 4. Choice (89) to Los Angeles Raiders for RB Napoleon McCallum
  - Choice (116) to Dallas for RB Darrin Nelson
  - Choice (138) from Dallas (for 1991 third-round) choice) used to select John Friesz, QB Idaho
  - 6. Choice (143) from Dallas (for 1991 third-round choice) used to select Frank Cornish, C-G, UCLA
    - David Pool, CB, Carson-Newman, Tenn. (145)
  - 6. Choice (163) from Dallas (for 1991 third-round choice) used to select Derrick Walker, TE, Michigan

  - Jeff Novak, G, Southwest Texas State (172) 7. Choice (185) from Cleveland (for RB Barry Redden) used to select Joe Staysniak, T, Ohio State
  - 7. Choice (187) from Washington (for P Ralf Mojsiejenko) used to select Nate Lewis, WR, Oregon Tech
  - 7. Choice (193) from San Francisco (for WR Wes Chandler) used to select Keith Collins, CB, Appalachain State
    - J.J. Flannigan, RB, Colorado (201)
  - 9. Chris Goetz, G, Pittsburgh (227)
  - 10. Ken Berry, CB, Miami (256)
  - Tommie Stowers, HB, Missouri (283)
  - Choice (311) to Indianapolis for CB Leonard Coleman
  - 12. Choice (326) from Washington (for 1989 12th-round choice) used to select Elliot Searcy, WR, Southern

#### 1991 (Drafted alternately 10-9-8-7-12-11) April 21-22

- 1. Stanley Richard, S, Texas (9)
- 2. George Thornton, DT, Alabama (36)
- 2. Choice (39) from Tampa Bay (for RB Gary Anderson) used to select Eric Bieniemy, RB, Colorado
- Choice (47) from Washington (for 1992 first-round choice) used to select Eric Moten, G. Michigan State
- Yancey Thigpen, WR, Winston-Salem S
   Duane Young, TE, Michigan State (123) Yancey Thigpen, WR, Winston-Salem State (90)
- Choice (127) from Pittsburgh through New England for the Los Angeles Raiders' 11th-round choice in 1991 (acquired by San Diego for RB Napoleon McCallum) and 1992 fourth-round choice used to select Floyd Fields, S, Arizona State
- 6. Jimmy Laister, OT, Oregon Tech (150)
- 7. David Jones, WR, Delaware State (177)
- 7. Choice (192) from Los Angeles Raiders (for WR Jamie Holland) used to select Terry Beauford, OL, Florida A&M
- 9. Andy Katoa, LB, Southern Oregon State (230)
- 10. Choice (254) from Los Angeles Rams (for P Keith English) used to select Roland Poles, FB, Tennessee
- 10. Mike Heldt, C, Notre Dame (257)
- Joe Weinberg, WR, Johnson C. Smith (290) Chris Samuels, RB, Texas (317)
- 1992 (Drafted alternately 5-6-7) April 26-27
  - 1. Choice (5) to Washington for 1991 second-round choice (47) and 1992 fifth-round choice (140)
  - 1. Choice (23) from Houston (for DE Lee Williams) used to select Chris Mims, DE, Tennessee
  - Marquez Pope, CB, Fresno State (33)
  - Ray Ethridge, WR, Pasadena City College (63)
  - 4. Choice (90) to New England for 1991 fifth-round choice (127)
  - 5. Curtis Whitley, C, Clemson (117)



- Choice (131) from Atlanta (for QB Billy Joe Tolliver) used to select Kevin Little, LB, North Carolina A&T
- Choice (140) from Washington (for 1992 first-round choice) used to select Eric Jonassen, T, Bloomsburg College
- 6. Reggie White, DT, North Carolina A&T (149)
- 7. Deems May, TE, North Carolina (174)
- 8. James Fuller, S, Portland State (201)
- 9. Johnnie Barnes, WR, Hampton, Va. (231)
- 10. Arthur Paul, DT, Arizona State (258)
- 11. Keith McAfee, RB, Texas A&M (285)
- 12. Carlos Huerta, K, Miami (315)

### **1993** (Drafted alternately 20-24) April 25-26

- 1. Darrien Gordon, CB, Stanford (22)
- Choice (41) from San Francisco (for 1994 first-round choice) used to select Natrone Means, RB, North Carolina
- Choice (48) to San Francisco for 1993 second-round choice (41), 1993 third-round choice (82), 1993 fourth-round choice (110) and 1993 fifth-round choice (138)
- Choice (64) from Tampa Bay (for San Francisco's 1993 third-round choice (82) and Philadelphia's 1993 fourthround choice (104) acquired by San Diego for T Broderick Thompson) used to select Joe Cocozzo, G, Michigan
- 3. Choice (82) from San Francisco to Tampa Bay for 1993 third-round choice (64)
- 4. Raylee Johnson, DE, Arkansas (95)
- Choice (99) from Green Bay through New England (for San Francisco's 1993 fourth and sixth-round choices acquired by San Diego April 25, 1993) used to select Lewis Bush, OLB, Washington State
- Choice (104) from Philadelphia) for T Broderick Thompson) to Tampa Bay for 1993 third-round choice (64)
- 5. Walter Dunson, WR, Middle Tennessee State (134)
- 6. Eric Castle, FS, Oregon (161)
- 7. Doug Miller, OLB, South Dakota State (188)
- 8. Choice (222) from San Francisco (for 1994 sixth-round choice) used to select Trent Green, OB, Indiana

### 1994 (Drafted alternately 12-17) April 24-25

- Choice (15) to Los Angeles Rams through San
  Francisco for 1993 second-round choice (41), 1993
  third-round choice (82), 1993 fourth-round choice
  (110) and 1993 fifth-round choice (138)
- 2. Isaac Davis, G, Arkansas (43)
- 2. Vaughn Parker, G, UCLA (63)\*
- Choice (70) from New England (for RB Marion Butts and 1994 third-round choice) used to select Andre Coleman, WR, Kansas State
- Choice (78) and RB Marion Butts to New England for 1994 third-round choice (70) and 1994 fifth-round choice (137)
- 3. Willie Clark, CB, Notre Dame (82)\*
- 4. Choice (107) to Arizona through Miami for WR Tony Martin
- Choice (137) from New England (for RB Marion Butts and 1994 third-round choice) used to select Aaron Laing, TE, New Mexico State
- 5. Rodney Harrison, S, Western Illinois, (145)
- 5. Choice (150) from Seattle (for 1995 fourth-round choice) used to select Darren Krein, DE, Miami
- 5. Tony Vinson, RB, Towson State (160)\*
- 6. Choice (175) to Green Bay through San Francisco as part of Lew Bush trade
- 7. Zane Beehn, LB, Kentucky (207)

### 1995 (Drafted 29) April 22-23

- Choice (29) to Carolina for 1995 second-round choice (34), 1995 third-round choice (98) and 1995 fourth-round choice (100)
- 2. Choice (34) from Carolina (for 1995 first-round choice) used to select Terrance Shaw, CB, Stephen F. Austin
- 2. Choice (51) from Detroit (for 1996 first-round choice) used to select Terrell Fletcher, RB, Wisconsin
- 2. Jimmy Oliver, WR, Texas Christian (61)
- 3. Don Sasa, DT, Washington State (93)
- 3. Choice (98) from Carolina (for 1995 first-round choice) used to select Preston Harrison, LB, Ohio State
- 4. Choice (100) from Carolina (for 1995 first-round choice) used to select Chris Cowart, LB, Florida State
- 4. Choice (104) from St. Louis (for CB Marquez Pope) used to select Aaron Hayden, RB, Tennessee
- 4. Choice (126) to Seattle for 1994 fifth-round choice (150)
- 5. 'OMar Ellison, WR, Florida State (162)
- 6. Choice (177) from St. Louis (for WR Nate Lewis) used to select Troy Sienkiewicz, G, New Mexico State
- 6. Choice (183) from Philadelphia (for DE Burt Grossman) used to select Brandon Harrison, WR, Howard Payne
- 6. Choice (197) from Cleveland (for CB Donald Frank) used to select Craig Whelihan, OB, Pacific
- 6. Tony Berti, T, Colorado (200)
- 7. Mark Montreuil, CB, Concordia, Quebec (237)

### 1996 (Drafted alternately 21-20-19-23-22) April 20-21

- 1. Choice (21) to Detroit for 1995 second-round choice (51)
- 2. Choice (41) from Tampa Bay (for 1997 first-round choice) used to select Bryan Still, WR, Virginia Tech
- 2. Patrick Sapp, OLB, Clemson (50)
- 3. Brian Roche, TE, San Jose State (81)
- 4. Charlie Jones, WR, Fresno State (114)
  - 5. Junior Soli, DT, Arkansas (155)
  - 6. Jim Mills, T, Idaho (190)
  - Choice (192) from Carolina through Pittsburgh (for 1997 fifth-round choice) used to select Bryan Stoltenberg, C, Colorado
  - 7. Freddie Bradley, RB, Sonoma State (231)

### 1997 (Drafted alternately 16-15-14-13) April 19-20

- 1. Choice (16) to Tampa Bay for 1996 second-round choice (41)
- 2. Freddie Jones, TE, North Carolina (45)
- 3. Michael Hamilton, OLB, North Carolina A&T (74)
- 4. Raleigh Roundtree, T, South Carolina State (109)
- Choice (138) from St. Louis (for 1998 fourth-round choice and 1997 seventh-round choice) used to select Kenny Bynum, RB, South Carolina State
- 5. Choice (146) to Pittsburgh for 1996 sixth-round choice (192)
- Choice (146) from Pittsburgh (for 1998 third-round choice) used to select Paul Bradford, CB, Portland State
- Daniel Palmer, T, United States Air Force Academy (178)
   Choice (215) to St. Louis for 1997 fifth-round choice (138)
- Choice (218) from Pittsburgh (for 1998 third-round choice) used to select Toran James, LB, North Carolina A&T
- 7. Tony Corbin, QB, Sacramento State (237)\*

### 1998 (Drafted alternately 3-2-5-4) April 18-19

- Choice (2) from Arizona (for 1998 first-round choice, 1998 second-round choice, 1999 first-round choice, WR Eric Metcalf and LB Patrick Sapp) used to select Ryan Leaf, QB, Washington State
- 1. Choice (3) to Arizona for 1998 first-round choice (2)
- Choice (32) to Arizona for 1998 first-round choice (2)

## Draft History, continued

### 1998, cont.

- 2. Choice (59) from Tampa Bay (for 2000 first-round choice) used to select Mikhael Ricks, WR, Stephen F. Austin
- 3. Choice (65) to Pittsburgh for 1997 fifth-round choice (146) and 1997 seventh-round choice (218)
- 4. Choice (95) to St. Louis for 1997 fifth-round choice (138)
- 5. Cedric Harden, DE, Florida A&M (126)
- 6. Clifford Ivory, CB, Troy State (155)
- 7. Jon Haskins, LB Stanford (194)
- 7. Kio Sanford, WR, Kentucky (234)\*

### 1998 Supplemental Draft (Drafted 4) July 9

2. Jamal Williams, DT, Oklahoma State (1)

### 1999 (Drafted alternately 8-9) April 19-20

- 1. Choice (8) to Arizona for 1998 first-round choice (2)
- 2. Choice exercised in 1998 Supplemental Draft for Jamal Williams, DT, Oklahoma State
- 2. Choice (60) from Atlanta (for WR Tony Martin) used to select Jermaine Fazande, FB, Oklahoma
- 3. Steve Heiden, TE, South Dakota State (69)
- 4. Jason Perry, DB, North Carolina State (104)
- Adrian Dingle, DE, Clemson (139)
- 5. Choice (141) from Chicago (for DT Shawn Lee) used to select Reginald Nelson, G, McNeese State
- 6. Tyrone Bell, DB, North Alabama (178)
- 7. Choice (214) to Pittsburgh for RB Erric Pegram

### 2000 (Drafted alternately 13-12-21-19-19-18-16) April 15-16

- 1. Choice (13) to Tampa Bay for 1998 second-round choice (59)
- 2. Rogers Beckett, S, Marshall (43)
- 3. Damion McIntosh, T, Kansas State (83)
- Choice (111) from Philadelphia (for 2001 third-round choice) used to select Trevor Gaylor, WR, Miami, Ohio
- 4. Leonardo Carson, DT, Auburn (113)
- 5. Choice (148) to Baltimore for QB Jim Harbaugh
- 6. Shannon Taylor, LB, Virginia (184)
- 6. Damen Wheeler, CB, Colorado (203)\*
- 6. JaJaun Seider, QB, Florida A&M (205)\*
- 7. Jason Thomas, G, Hampton (222)

### 2001 (Drafted 1) April 21-22

- Choice (1) to Atlanta for 2001 first-round choice (5), 2001 third-round choice (67), 2002 second-round choice (48) and WR-KR Tim Dwight
- Choice (5) from Atlanta (for 2001 first-round pick)
  used to select LaDainian Tomlinson, RB, Texas Christian
  University
- 2. Drew Brees, QB, Purdue (32)
- 3. Choice (63) to Philadelphia for 2000 fourth-round choice (111)
- 3. Choice (67) from Atlanta (for 2001 first-round pick) used to select Tay Cody, CB, Florida State
- 4. Choice (96) to New England for 2001 fourth-round choice (112) and 2001 fifth-round choice (139)
- Choice (112) from New England (for 2001 fourth-round choice) used to select Carlos Polk, LB, Nebraska
- 5. Elliot Silvers, T, Washington (132)
- Choice (139) from New England (for 2001 fourthround choice) used to select Zeke Moreno, LB, USC
- 6. Choice (164) to Miami for WR-PR Nate Jacquet
- 7. Brandon Gorin, T, Purdue (201)
- 7. Robert Carswell, FS, Clemson (244)\*

### 2002 (Drafted 5) April 20-21

- 1. Quentin Jammer, CB, Texas (5)
- 2. Toniu Fonoti, G, Nebraska (39)
- Choice (48) from Atlanta (for 2001 first-round pick) used to select Reche Caldwell, WR, Florida
- 3. Ben Leber, LB, Kansas State (71)
- 4. Justin Peelle, TE, Oregon (103)
- 5. Terry Charles, WR, Portland State (142)
- 6. Matt Anderle, T, Minnesota (178)
- 7. Seth Burford, QB, Cal Poly-SLO (216)

### 2003 (Drafted 15) April 26-27

- Choice (15) to Philadelphia for 2003 first-round (30) and second-round (62) choices
- Choice (30) from Philadelphia (for 2003 first-round pick) used to select Sammy Davis, CB, Texas A&M
- Drayton Florence, CB, Tuskegee (46)
- Choice (62) from Philadelphia (for 2003 first-round pick) used to select Terence Kiel, S, Texas A&M
- . Courtney VanBuren, T, Arkansas-Pine Bluff (80)
- 4. Matt Wilhelm, LB, Ohio State (112)
- 5. Mike Scifres, P, Western Ilinois (149)
- 6. Hanik Milligan, FS, Houston (188)
- 7. Andrew Pinnock, FB, South Carolina (229)

### 2004 (Drafted 1) April 24-25

- 1. Eli Manning, QB, Mississippi (1)
- 2. Igor Olshansky, DT, Oregon (35)
- Choice (65) from New York Giants (for QB Eli Manning) used to select Nate Kaeding, K, Iowa
- 3. Nick Hardwick, C, Purdue (66)
- 4. Shaun Phillips, LB, Purdue (98)
- 5. Dave Ball, DE, UCLA (133)
- Choice (154) from Miami (for LB Junior Seau) used to select Michael Turner, RB, Northern Illinois
- 6. Ryan Krause, TE, Nebraska-Omaha (169)
- 7. Ryon Bingham, DT, Nebraska (204)
- 7. Choice (209) from Atlanta (for WR Trevor Gaylor) used to select Shane Olivea, G-T, Ohio State
- 7. Carlos Joseph, T, Miami (254)\*

### 2005 (Drafted 28) April 23-24

- Choice (12) from New York Giants (for QB Eli Manning)
  used to select Shawne Merriman, OLB, Maryland
- 1. Luis Castillo, DT, Northwestern (28)
- 2. Vincent Jackson, WR, Northern Colorado (61)
- 3. Choice (91) to Tampa Bay for WR Keenan McCardell
- 4. Darren Sproles, RB, Kansas State (130)
- 5. Choice (144) from New York (for QB Eli Manning) to Tampa Bay for T Roman Oben
- Wesley Britt, T. Alabama (164)
- 6. Choice (177) from Miami (for WR David Boston) used to select Wes Sims, G, Oklahoma
- 6. Choice (203) to Tampa Bay for WR Keenan McCardell
- 7. Scott Mruczkowski, C, Bowling Green (242)

### **2006** (Drafted alternately 19-18-17-16) April 29-30

- Antonio Cromartie, CB, Florida State (19)
- 2. Marcus McNeill, T, Auburn (50)
- 3. Charlie Whitehurst, QB, Clemson (81)
- 4. Choice (113) to St. Louis for TE Brandon Manumaleuna
- 5. Tim Dobbins, LB, Iowa State (151)
- 6. Jeromey Clary, T, Kansas State (187)
- 6. Choice (188) from Miami (for QB Cleo Lemon) used to select Kurt Smith, K, Virginia
- 7. Chase Page, DT, North Carolina (225)
- 7. Choice (227) from Minnesota (for G Toniu Fonoti) used to select Jimmy Martin, T, Virginia Tech



### 2007 (Drafted 30) April 28-29

- Craig Davis, WR. Louisiana State (30)
- Choice (37) from Chicago (for 2007 second, third and fifth-round choices and 2008 third-round choice) used to select Eric Weddle. S. Utah
- 2. Choice (62) to Chicago for Weddle
- 3. Choice (93) to Chicago for Weddle
- 3. Anthony Waters, LB, Clemson (96)\*
- 4. Scott Chandler, TE, Iowa (129)
- 5. Choice (167) to Chicago for Weddle
- 5. Legedu Naanee, FB-WR, Boise State (172)\*
- 6. Choice (204) to Tennessee for QB Billy Volek
- 7. Brandon Siler, LB, Florida (240)
- \* Compensatory Selection

2007 Supplemental Draft (Drafted 28) July 12

4. Paul Oliver, CB, Georgia (28)

- 2008 (Drafted 27) April 26-27
  - 1. Antoine Cason, CB, Arizona (27)
  - 2. Choice (57) to Miami for Chris Chambers
  - Choice (69) from New England (for 2008 fifth-round choice (160) and 2009 second-round choice) used to select Jacob Hester, RB-FB, Louisiana State
  - 3. Choice (90) to Chicago for Weddle
  - 4. Choice exercised in 2007 Supplemental Draft to select Paul Oliver, CB, Georgia
  - 5. Choice (160) to New England for Hester
  - Marcus Thomas, RB, Texas-El Paso (166)\*
  - 6. DeJuan Tribble, CB, Boston College (192)
  - 7. Corey Clark, T, Texas A&M (234)
- \* Compensatory Selection

### TRADE HISTORY

### 1970

- 4/28 TE JACQUE MacKINNON to Green Bay for 1971 fifth-round choice (115) 5/3 DE JOE OWENS from New Orleans for 1971
- fourth-round choice
- 8/4 SS KENNY GRAHAM to Cincinnati for 1971 fifth-round choice (119)
- 10/15 RB MIKE GARRETT from Kansas City for 1971 second-round choice (39)

### 1971

- 5/26 CB LESLIE "SPEEDY" DUNCAN to Washington for 1973 fifth-round choice (123)
- 6/24 DT KEVIN HARDY from Green Bay for 1972 first-round choice (11)
- 9/8 C CARL MAUCK from Miami for 1972 fourth-round choice (91)
- 9/8 RB EDDIE RAY from New England for 1972 seventh-round choice (165)
- 11/19 T TONY LISCIO to Dallas for 1972 fifth-round choice (130)

### 1972

- 1/29 LB JEFF STAGGS, 1972 second-round choice and 1973 second-round (31) and third-round (60) choices to Los Angeles Rams for DE DAVID JONES, DT GREG WOJCIK and RB LEE WHITE
- 1/31 DT GEORGE WRIGHT from Baltimore for 1972 fourth- and eighth-round (191) choices
- 1/31 RB LEON BURNS and WR WALKER GILLETTE to St.
  Louis for RB CID FDWARDS and WR DAVE WILLIAMS.
- 3/27 LB ED PHILPOTT from New England for 1973 seventh-round choice
- 4/19 S JIM HILL to Green Bay for DE LIONEL ALDRIDGE and 1974 third-round choice
- and 1974 third-round choice
  5/5 DT ANDY RICE to Kansas City for 1973 seventh-
- round choice
  5/9 LB BOB BRUGGERS to Cincinnati for T ERNIE WRIGHT
- 6/19 DE CAL SNOWDEN from Buffalo for 1973 fifthround choice
- 7/11 DT JOHN RICHARDSON from Miami for 1973
- 7/22 T GARY NOWAK to Kansas City for 1973 ninth-round choice
- 7/22 TE JIM BISHOP to Kansas City for 1973 sixthround choice

- 7/26 DE STEVE DeLONG to Chicago for 1973 fourth-round choice (84)
- 7/31 Cash to Rams for TE LUTHER PALMER
- 7/31 RB JESSE TAYLOR and 1974 eighth-round choice (206) from Los Angeles Rams for 1974 seventh-round choice (158)
- 7/31 RB JEFF QUEEN to Oakland for 1973 third-round choice (64)
- 7/31 WR BILLY PARKS and RB MIKE MONTGOMERY to Dallas for RB DUANE THOMAS
- 7/31 LB TIM ROSSOVICH from Philadelphia for 1973 first-round choice (6)
- 8/1 RB EDDIE RAY and San Francisco's 1972 thirdround choice (via Washington) to Denver for DT DAVE COSTA 8/8 OB MARTY DOMRES to Baltimore for Washington's
- 8/8 QB MARTY DOMRES to Baltimore for Washington's
   1972 first-round choice (25) and TE JOHN ANDREWS
   9/4 CB LEONARD DUNLAP from Baltimore for 1973
- fourth-round choice (85) 9/6 DT GEORGE WRIGHT to Cleveland for 1973 fifth-round choice (125)

#### 1973

- 1/22 QB JOHNNY UNITAS from Baltimore for cash 1/25 RB TOM MATTE from Baltimore for 1973 eighth-
- round choice
  1/26 QB JOHN HADL to Los Angeles for DE COY
- BACON and RB BOB THOMAS
- 4/10 S CHUCK DETWILER, DE LEE THOMAS and a player to be named later to Buffalo for 1974 second-round choice (43)
- 5/22 S RON SMITH from Chicago for 1974 fourthround choice
- 7/20 RB DUANE THOMAS to Washington for 1975 first-round (22) and 1976 second-round choices
- 8/1 CB RAY JONES to Denver for cash
- 8/7 K BILL McCLARD to Los Angeles Rams for 1974 fifth-round choice
- 8/27 WR BILL MALINCHAK to Washington for 1975 eighth-round choice (203) and 1974 15th-round choice (386)
- 8/31 1974 eighth-round choice to Atlanta for DE LOUIS ROSS
- 9/5 LB MIKE STRATTON from Buffalo for 1974 fifthround choice



### 1973, cont.

- 9/5 LB BOB BABICH and 1974 fourth-round choice (86) to Cleveland for 1974 first-round (15) and 1975 second-round (30) choices
- 9/5 LB CARL GERSBACH and RB CLINT JONES from Minnesota for 1974 second-round (29) and thirdround choices

### 1974

- 1/9 QB WAYNE CLARK to Cincinnati for QB VIRGIL CARTER
- 1/29 G WALT SWEENEY to Washington for 1974 fifth-round (105), 1975 sixth-round and 1976 fourth-round (115) choices. San Diego and Oakland swapped fourth-round choices in 1976
- 2/25 1975 eighth-round choice to Philadelphia for DE DENNIS WIRGOWSKI if he makes squad. (Choice was rescinded because he did not make squad)
- 3/1 RB REECE MORRISON from Cincinnati for \$1.00 and clear title rights to OB WAYNE CLARK
- 4/10 S BRYANT SALTER and 1975 eighth-round choice to Washington for 1976 third-round, and 1977 second- and third-round (77) choices
- 8/2 LB FRED FORSBERG from Buffalo for \$100
- 8/6 LB JOHN KNOBLE from Rams for \$100 8/6 G TOM FORREST to Chicago for \$100
- 8/12 DE DEACON JONES to Washington
- 8/15 S RON SMITH to Oakland for 1975 fourth-round (101) and eighth-round (206) choices
- 8/23 DT DAVE ROWE from New England for 1975 sixthround choice (from New England via Washington)
- 8/29 RB BILL RUDDER to Giants for 1975 seventhround choice
- 9/5 DT BOB BROWN from Green Bay for 1975 thirdround choice (58)
- 9/5 DT DAVE COSTA to Buffalo for 1975 fifth-round choice (125)
- 9/6 CB WILLIE McGEE to Los Angeles Rams for 1975 sixth-round choice
- 9/24 TE JAMES THAXTON to Cleveland for 1975 sixth-round choice (134)

### 1975

- 1/28 RB CID EDWARDS to Chicago for 1975 third-round (73) choice (from Rams)
- 1/28 RB JIM HARRISON from Chicago for 1975 sixth-round choice (from Rams)
- 1/29 DT RAY CARR, DT BLENDA GAY and T HAROLD PAUL to Oakland for 1975 11th-round (284) and 13th-round (335) choices
- 2/7 WR JOE SWEET from New England for past considerations
- 5/29 1976 second-round choice to Detroit as compensation for C ED FLANAGAN
- 5/29 C CARL MAUCK to Houston for rights to T BOOKER BROWN and compensation rights to CB BENNY JOHNSON
- 6/13 S REGGIE BERRY to Denver for S MAURICE TYLER
- 6/17 WR JERRY LeVIAS to Houston for 1976 12thround choice
- 7/3 CB BOB HOWARD to New England for 1976 fifth-round choice (131)
- 7/16 DT RON EAST to Cleveland for 1977 fifth-round choice (128)
- 7/22 CB LEONARD DUNLAP to New York Giants for 1976 fifth-round choice
- 7/22 LB PETE LAZETICH to Miami for LB BRUCE BANNON
- 7/28 WR JOHN CARROLL to Chicago for 1977 seventh-round choice (or sixth round if not owed to Philadelphia in Nordquist trade)

- 7/29 TE RON MAYO from Baltimore for 1976 sixthround choice
- 8/7 DT GREG WOJCIK to Chicago for 1977 eighthround choice
- 8/13 TE PAT CURRAN and RB HOWARD STRICKLAND from Los Angeles Rams for 1977 third-round choice (68)
- 8/13 LB BRUCE BANNON to New York Giants for 1976 ninth-round choice (251)
- 8/22 1976 sixth-round choice (159) to St. Louis for past considerations (WR MARLIN BRISCOE)
- 9/9 LB KEN HUTCHERSON from Dallas for 1976 seventh-round choice (186)
- 9/15 RB TONY BAKER from Los Angeles Rams for 1976 fifth-round choice (128)
- 9/23 DT DAVE ROWE to Oakland for 1976 fourth-round (113) choice (from Houston)

#### 1976

- 4/2 QB BOBBY DOUGLASS and 1976 third-round choice (from Washington) to New Orleans for LB RICK MIDDLETON
- 4/2 DE COY BACON to Cincinnati for WR CHARLIE JOINER
  4/2 LB FRANKLIN TATE to Oakland for LB MIKE DENNERY
- 4/8 S SAM WILLIAMS to Atlanta for CB TOM HAYES and 1977 sixth-round choice (146)
- 4/8 1976 fourth-round (from Washington) and eighth-round (from Chicago) choices to Oakland for 1976 fourth- and sixth-round choices
- 4/9 T HALVOR HAGEN from Buffalo for 1976 ninthround choice (241)
- 7/17 LB FLOYD RICE to Oakland for cash
- 7/20 LB DREW MAHALIC to Philadelphia for \$100 cash
- 7/20 DT KEVIN NOSBUSCH to San Francisco for 1977 eighth-round choice
- 7/22 C MARK MARKOVICH to Detroit for G GUY DENNIS and 1977 sixth-round choice (152)
- 8/3 P MITCH HOOPES from Dallas for 1977 10thround choice
- 8/10 T HALVOR HAGEN to New Orleans for 1977 ninth-round choice (241)
- 8/25 RB MERCURY MORRIS from Miami for 1977 fourth-round choice (98)
- 8/30 QB CLINT LONGLEY and 1977 first-round choice (24) from Dallas for 1977 first-round (14) and second-round (41) choices
- 9/6 K TONI FRITSCH and 1977 10th-round choice from Dallas for 1977 eighth-round choice (208) 9/6 DE LEROY JONES from Washington for 1977
  - B/6 DE LEROY JUNES from Washington for 19// second-round choice and \$12,500

### 1977

- 3/1 WR CHIP MYERS from Cincinnati for 1977 11thround choice (292)
- 4/27 DE ART RILEY to Philadelphia for \$20,000 (\$7,500 paid immediately and \$12,500 paid if Riley is on Eagles' payroll seven or more games)
- 6/7 QB JAMES HARRIS from Los Āngeles Rams for 1979 fourth-round choice (99)
- 6/24 S CLARENCE DUREN from St. Louis for 1978 fourth-round choice (98)
- 7/14 C ED FLANAGAN to Los Angeles Rams for 1978 fifth-round choice (135)
- 7/14 Rights to TE JIM STANSIK to Miami for 1978 10th-round choice (if Stansik makes the roster during the 1977 season)
- 8/5 QB NEAL JEFFREY to Houston for 1979 fourthround choice (104)



8/11	DB GREGG BUTLER from Los Angeles Rams for	8/18	G DAN AUDICK to San Francisco for 1982 third-
8/16	1978 11th-round choice TE ROBERT KLEIN from Los Angeles Rams for	8/25	round choice TE GREGG McCRARY to Washington for 1983
	1980 second-round choice (55)	8/31	11th-round choice (308) K MIKE WOOD to Baltimore for 1983 sixth-round
	1978		choice (141)
3/28	RB LYDELL MITCHELL from Baltimore for 1979 fifth-round choice (131)	8/31	P GEORGE ROBERTS from Miami for 1982 sixth- round choice (161)
4/26	LB TOM GRAHAM to Philadelphia for 1979 10th-	9/10	RB AMOS LAWRENCE to San Francisco for 1984
5/2	round choice (265) LB JIM LASLAVIC from Detroit for 1978 fifth-	9/15	fourth-round choice DT JOHN WOODCOCK from Detroit for 1982
5/3	round (125) and sixth-round (155) choices WR LARRY DORSEY to Kansas City for DE WILBUR YOUNG	9/17	12th-round choice (326) WR JOHN JEFFERSON to Green Bay for 1982 first-round (22) and second-round, 1983 first-
5/3	1978 eighth-round (222) and 11th-round (293) choices to Oakland for 1978 eighth-round (200) and ninth-round (248) choices		round (20), another second-round choice in 1982, 1983 or 1984, and a player to be agreed upon (WR AUNDRA THOMPSON)
7/27	Considerations to Philadelphia for T HARVEY	9/30	WR WES CHANDLER from New Orleans for WR
7/28	GOODMAN (contingent upon Goodman reporting) RB RICKEY YOUNG to Minnesota for past		AUNDRA THOMPSON, 1982 first-round choice (22) from Green Bay (with an option to swap firsts)
7/28 8/4	considerations G ED WHITE from Minnesota for past considerations T BOOKER BROWN to Tampa Bay for 1980 fourth-	10/2	and San Diego's 1982 third-round choice (76) DE FRED DEAN to San Francisco for 1983 second-round choice. San Diego also receives the
8/6 8/18	round choice (101) C RICHARD KEYS to Buffalo for past considerations QB BILL MUNSON to Buffalo for 1980 seventh-	10/8	option of switching positions in the first-round in 1983 and receives fifth-overall choice CB ALLAN ELLIS from Chicago for 1982 fifth-
8/22	round choice (175) FS GLEN EDWARDS from Pittsburgh for 1979		round choice (134)
8/28	sixth-round choice (157) RB JOE WASHINGTON and 1979 fifth-round	1/27	1982 LB DAVID LEWIS from Tampa Bay for 1982 third-
	choice for RB LYDELL MITCHELL 1980 third-round choice (83) to St. Louis for the	1,2,	round (83) choice (from San Francisco) and 1984 fourth-round choice (107)
9/25	right to hire Head Coach DON CORYELL	3/4	RB RICKY BELL from Tampa Bay for 1982 fourth-
	1070	2/20	round choice (103)
	1979	3/29	LB DEWEY SELMON from Tampa Bay for 1984
4/26	CB WILLIE BUCHANON from Green Bay for 1979 seventh-round (184) and 1980 first-round (26) choices	4/27	fourth-round (89) choice (from San Francisco) S TIM FOX from New England for 1982
5/3	1979 first-round (20) and second-round (47) choices to Cleveland for 1979 first-round choice (13)	., _,	second-round (40) choice (from Green Bay) and 1983 third-round choice (80)
5/29	RB MIKE THOMAS from Washington for 1980	5/26	S BRUCE LAIRD from Baltimore for 1983 sixth-
5/31	fifth-round choice (139) RB CHARLIE WHITE from Tampa Bay for 1980	5/28	round choice (161) LB JEFF SIEMON from Minnesota for 1983 sixth-
0/10	10th-round choice (279)	c /o	round choice
8/10	RB RICKEY ANDERSON to Cleveland for 1980 sixth-round choice (151)	6/8	LB BOB HORN to San Francisco for 1983 eighth- round choice (202) and 1985 seventh-round choice (196)
	1980	7/13	S PETE SHAW to New York Giants for 1984
3/21	RB JOHN CAPPALETTI from Los Angeles Rams for 1982 third-round choice (49)	8/31	eighth-round choice (199) T JEFF WILLIAMS to Chicago for 1983 12th-round
8/15	RB BO MATTHEWS to New York Giants for 1981 sixth-round choice (141)	0,31	choice (314)
8/27	LB DON GOODE to Cleveland for 1981 fourth-		1983
-, -:	round (107) and 1983 fourth-round (95) choices	4/20	CB REUBEN HENDERSON from Chicago for
9/1	QB CLIFF OLANDER to New York Giants for 1981 11th-round choice (280)		1983 fourth-round (107) and eighth-round (219) choices
9/1	P RICK PARTRIDGE from New Orleans for 1981 eighth-round choice (215)	4/22	1983 second-round choice (49) and 1983 second-round choice (from San Francisco) to
9/8	WR RON SMITH from Los Angeles Rams for 1983 fifth-round choice (134)		San Francisco for 1983 first-round (22) choice (from San Diego)
9/29	RB CHUCK MUNCIE from New Orleans for 1981 second-round choice (51)	5/3	S KEN GREENE from St. Louis for 1984 third- round (62) and eighth-round (201) choices
	1981	7/11	C BOB RUSH to Kansas City for 1985 third-round

7/18

7/27

8/13

round choice

12th-round choice (313)

1981

DT WILBUR YOUNG to Washington for T JEFF

choice (if Mullins is active during 1981 season)

WR BILLY MULLINS to Chicago for 1982 12th-round

WR STACY CHARLES to Chicago for considerations

5/15

8/10

8/17

WILLIAMS

Continued next page

(69) and 1986 fifth-round (118) choices

CB JEFF ALLEN to San Francisco for 1984 12th-

G DERREL GOFOURTH from Green Bay for 1984

CB MIKE WILLIAMS to Buffalo for WR LOU PICCONE



### Trade History, continued

### **1983**, cont.

8/24 WR ROGER CARR from Seattle for 1984 fifthround (125) choice (from Chicago) and 1985 fifthround (123) choice

### 1984

- 2/13 DE KENNY NEIL and DT ABDUL SALAAM from New York Jets for 1984 second-round choice (from Green Bay)
- 3/28 DT LOUIE KELCHER to San Francisco for 1984 eighth-round (219) and 12th-round (331) choices, and 1985 ninth-round choice (252)
- 3/29 LB BRIAN KELLEY from Giants for 1984 10thround choice (257)
- 4/30 RB JEWERL THOMAS from Kansas City for 1985 seventh-round choice (130)
- 5/3 G WALT DOWNING from San Francisco for 1986 12th-round choice
- 5/29 RB JAMES BROOKS to Cincinnati for RB PETE JOHNSON
- 7/24 RB ROBERT ALEXANDER from Los Angeles Rams for 1985 11th-round choice
- 8/10 T BILLY SHIELDS and 1985 third-round choice (66) to Minnesota for S JOHN TURNER
- 8/15 P DAVE FINZER to Chicago for 1985 12th-round choice (329)
- 8/20 DE KEN NEIL to San Francisco for 1985 fifth-round choice
- 9/10 RB CHUCK MUNCIE to Miami for 1985 second-round choice (trade nullified did not pass physical)
- 9/22 RB PETE JOHNSON to Miami for 1985 second-round choice (55) and the rights to DL DEWEY FORTE
  9/29 DT GARY JOHNSON to San Francisco for 1986

fifth-round (129) and 11th-round (298) choices

### 1985

- 3/27 QB MARK HERRMANN from Indianapolis for 1986 10th-round choice (266)
- 5/20 RB MARK SCHELLEN from San Francisco for 1986 12th-round choice
- 7/20 RB CHUCK MUNCIE to Minnesota for 1986 sixthround choice
- 8/1 LB VERNON MAXWELL from Indianapolis for 1986 fifth-round choice (126)
- 8/20 P MAURY BUFORD to Chicago for 1986 12thround choice (333)
- 8/30 CB MOSSY CADE to Green Bay for 1986 first-round choice and 1987 fifth-round choice (115)
- 9/2 WR BOBBY DUCKWORTH to Los Angeles Rams for 1986 fifth-round choice (133) and T GARY KOWALSKI
- 9/2 RB EARNEST JACKSON to Philadelphia for 1986 fourth-round choice (95) and 1987 eighth-round choice (204)

#### 1986

- 4/29 1986 first-round (14) and second-round (44) choices (from Green Bay) to Minnesota for 1986 first-round (8) and third-round (67) choices
- 5/13 WR JESSE BENDROSS to Tampa Bay for 1987 12th-round choice
- 5/21 RB MARK SCHELLEN to Houston for 1987 12th-round choice
- 7/25 LB THOMAS BENSON from Atlanta for 1987 sixth-round choice
- 8/14 QB ED LUTHER to Atlanta for LB RONNIE WASHINGTON and 1987 sixth-round choice
- 8/20 LB ANDY HAWKINS from Tampa Bay for 1987 sixth-round choice (143)

9/29 FS VENCIE GLENN from New England for 1987 fifth-round choice (116)

### 1987

- 4/27 WR TIM SMITH from Houston for 1988 12th-round choice
- 4/28 LB CHIP BANKS, and 1987 first-round (24) and second-round (53) choices from Cleveland for 1987 first-round (5) and second-round (32) choices
- 6/12 RB BUFORD McGEE, 1988 second-round choice (45), and 1989 sixth-round choice (148) to Los Angeles Rams for RB BARRY REDDEN
- 7/22 LB TIM LUCAS from St. Louis for 1988 11th-round choice
- 8/21 WR BOBBY JOHNSON from New York Giants for 1988 10th-round choice (256)
- 8/27 CB WAYNE DAVIS to Buffalo for SS MARTIN BAYLESS 9/1 WR TRUMAINE JOHNSON and 1988 seventh-round
- choice (184) to Buffalo for LB DAVID BRANDON and 1988 fourth-round choice (93)
- 9/2 K ROLF BENIRSCHKE to Dallas for 1989 12thround choice
- 9/9 G-T JEFF WALKER to Los Angeles Rams for 1988 11th-round choice (285)
- 10/13 LB JAMES JOHNSON from San Francisco for past considerations

### 1988

- 3/25 T EMIL SLOVACEK to Denver for past considerations
- 4/13 QB MARK MALONE from Pittsburgh for 1988 eighth-round choice (211)
- 4/24 TE PETE HOLOHAN to Rams for 1988 fourthround choice (91)
- 4/24 1988 third-round (72) and fifth-round (125) choices to Houston for 1988 third-round (60) choice (from Los Angeles Raiders)
- 4/26 QB MARK HERRMANN to Indianapolis for 1989 11th-round choice
- 4/28 DT BLAISE WINTER to Green Bay for past considerations
- 6/2 WR WES CHANDLER to San Francisco for C FRED QUILLAN. Chargers received 1989 seventh-round choice (195) and 1990 seventh-round choice (193) when Quillan did not report
- 6/29 Selection rights to WR BRIAN BEDFORD (California-Berkeley) from Dallas for 1989 ninth-round choice
- 7/8 S LEONARD COLEMAN from Colts for 1990 12thround choice
- 8/1 T JIM LACHEY to Los Angeles Raiders for T JOHN CLAY, 1989 third-round and 1990 fourth-round choices
- 8/4 G-T CURTIS ROUSE to Atlanta for past considerations
- 8/22 LB THOMAS BENSON to New England for 1989 seventh-round choice (183)
- 10/11 RB NAPOLEON McCALLUM from Los Angeles Raiders for 1990 fourth-round choice (89)

### 1989

- 4/11 1989 third-round choice and 1990 fourth-round choice (from Los Angeles Raiders) to Los Angeles Raiders for past considerations
- 4/23 1989 third-round (64), fourth-round (93) and seventh-round (175) choices to New York Giants for 1989 second-round choice (51)
- 4/24 1989 12th-round choice (316) to Washington for 1990 12th-round choice (326)



			HISTORY 🥟
8/18	QB JIM McMAHON from Chicago for 1990	3/18	WR NATE LEWIS to Los Angeles Rams for 1995
8/30	second-round choice (33) P RALF MOJSIEJENKO to Washington for 1990	3/24	sixth-round choice (177) 1994 fourth-round choice (107) to Arizona
9/4	seventh-round choice (187) RB BARRY REDDEN to Cleveland for 1990	4/7	through Miami for WR TONY MARTIN DE BURT GROSSMAN to Philadelphia for 1995
10/17	seventh-round choice (185) LB CHIP BANKS to Indianapolis for 1990 third- round choice (67)	4/11	sixth-round choice (183) CB MARQUEZ POPE to Los Angeles Rams for 1995 fourth-round choice (104)
10/17	RB DARRIN NELSON from Dallas for 1990 fifth- round choice (116)	4/25	RB MARION BUTTS and 1994 third-round choice (78) to New England for 1994 third-round (70) and fifth-round (137) choices
4/21	1990 RB GARY ANDERSON to Tampa Bay for 1990 third-round (57) and 1991 second-round (39)	4/25	1995 fourth-round choice (126) to Seattle for 1994 fifth-round choice (150)
	choices		1995
4/22	San Diego's 1991 third-round choice to Dallas for 1990 sixth-round choice (138), New England's 1990	4/22	1995 first-round choice (29) to Carolina for 1995 second-round (34), third-round (98) and fourth-
4/27	sixth-round choice (163) and the New York Giants 1990 sixth-round choice (143) RB NAPOLEON McCALLUM to Los Angeles Raiders	4/22	round (100) choices 1995 second-round choice (51) from Detroit for 1996 first-round choice (21)
5/4	for 1991 11th-round choice WR JAMIE HOLLAND to Los Angeles Raiders for		1996
	1991 seventh-round choice (192)	4/20	1996 second-round choice (41) from Tampa Bay for
8/28	P KEITH ENGLISH to Los Angeles Rams for 1991 10th-round choice (254)	4/21	1997 first-round choice (16) 1996 sixth-round choice (192) from Pittsburgh for
8/29	G MIKE ZANDOFSKY from Phoenix for 1991 ninth-round choice	1/21	1997 fifth-round choice (146)
			1997
4/21	1991 1992 first-round choice (5) to Washington for 1991 second-round (47) and 1992 fifth-round	4/20	1997 fifth-round (138) choice (from St. Louis) for 1998 fourth-round (95) and 1997 seventh-round (215) choices
4/22	(140) choices 1991 11th-round choice (from Los Angeles	4/20	1997 fifth-round (146) and seventh-round (218) choices from Pittsburgh for 1998 third-round
	Raiders) and 1992 fourth-round choice (90) to New England for 1991 fifth-round (127) choice	7/2	choice (65) 1999 seventh-round choice (214) to Pittsburgh for
8/23	(from Pittsburgh) DE LEE WILLIAMS to Houston for 1992 first-round		RB ERRIC PEGRAM
0/20	choice (23) and WR SHAWN JEFFERSON	2/12	1998
8/28	QB BILLY JOE TOLLIVER to Atlanta for 1992 fifth-round choice (131)	3/12	1998 first-round (3) and second-round (32) choices, 1999 first-round choice (8), WR ERIC METCALF and LB PATRICK SAPP to Arizona for 1998
	1992		first-round choice (2)
8/13	QB STAN HUMPHRIES from Washington for 1993 fourth-round choice	4/18	2000 first-round choice (13) to Tampa Bay for 1998 second-round choice (59)
8/26	LB KEVIN MURPHY from Tampa Bay for 1993	6/3	WR TONY MARTIN to Atlanta for 1999
	eighth-round choice	6/8	second-round choice (60) DT SHAWN LEE to Chicago for 1999 fifth-round
4/15	<b>1993</b> T LEO GOEAS to Los Angeles Rams for 1993		choice (141)
11 11	fourth-round choice		1999
4/25	1993 second-round (48) and 1994 first-round (15)	3/22	QB JIM HARBAUGH from Baltimore for 2000
	choices to San Francisco for 1993 second-round (41), third-round (82), fourth-round (110) and	8/9	fifth-round choice (148) TE JOHN BURKE from New York Jets for 2001

conditional seventh-round choice 2000

4/16 2001 third-round choice (63) to Philadelphia for 2000 fourth-round choice (111) 8/22 WR NATE JACQUET from Miami for 2001 sixth-

round choice (164)

### 2001

4/20 2001 first-round choice (1) to Atlanta for 2001 first-round (5) and third-round (67) choices, 2002 second-round choice (48) and WR TIM DWIGHT

4/22 2001 fourth-round choice (96) to New England for 2001 fourth-round (112) and fifth-round (139) choices

1994

T BRODERICK THOMPSON to Philadelphia for 1993 fourth-round choice (104)

1993 third-round choice (from San Francisco) and

1993 fourth-round choice (from Philadelphia) to

1993 fourth-round choice (from San Francisco)

to New England for 1993 fourth-round choice

and 1993 sixth-round choice (from San Francisco)

1994 sixth-round choice (175) to San Francisco for

Tampa Bay for 1993 third-round choice

CB DONALD FRANK to Cleveland for 1995 3/4 sixth-round choice (197)

1993 eighth-round choice (222)

fifth-round (138) choices

(from Green Bay)

4/25

4/25

4/25

4/26



### Trade History, continued

### 2002

- 8/31 TE STEVE HEIDEN to Cleveland for 2003 seventhround choice
- 9/1 WR TREVOR GAYLOR to Atlanta for 2004 seventhround choice (209)
- 10/12 G KELVIN GARMON from Dallas for 2003 seventhround choice (from Cleveland)

### 2003

- 4/16 LB JUNIOR SEAU to Miami for 2004 fifth-round choice (154)
- 4/26 2003 first-round choice (15) to Philadelphia for 2003 first-round (30) and second-round (62) choices

#### 2004

- 3/15 WR DAVID BOSTON to Miami for 2005 sixth-round choice (177) and CB JAMAR FLETCHER
- 4/24 QB ELI MANNING to New York Giants for QB PHILIP RIVERS, 2004 third-round choice (65), and 2005 first-round (12) and fifth-round (144) choices
- 6/9 T ROMAN OBEN from Tampa Bay for 2005 fifth-round choice (144)

10/19 WR KEENAN McCARDELL from Tampa Bay for 2005 third-round (91) and sixth-round (203) choices

### 2005

- 10/18 QB CLEO LEMON to Miami for 2006 sixth-round choice (188) and QB A.J. FEELEY
- 10/18 G TONIU FONOTI to Minnesota for 2006 seventh-round choice (227)

### 2006

- 4/13 CB SAMMY DAVIS to San Francisco for WR RASHAUN WOODS
- 4/30 2006 fourth-round choice (113) to St. Louis for TE BRANDON MANUMALEUNA
- 9/19 2007 sixth-round draft choice (204) to Tennessee for QB BILLY VOLEK

### 2007

- 4/28 2007 second-round choice (37) from Chicago for 2007 second-round choice (62), third-round choice (93), fifth-round choice (167) and 2008 thirdround choice
- 10/16 WR CHRIS CHAMBERS from Miami for 2008 second-round choice (57)

### HISTORY OF THE CHARGERS UNIFORM

### 1960

The helmet was white with a gray facemask. It had a dark blue bolt and black numbers that were outlined in gold. The Chargers home jersey was Collegiate blue. It had white numbers on the front, back and sleeves outlined in gold. There was also a white strip on each shoulder that had a dark blue bolt outlined in gold. The Chargers road jersey was white. It had Collegiate blue numbers on the front, back and sleeves outlined in gold. There were white lightning bolts on the sleeves outlined in gold. There was also a Collegiate blue strip on each shoulder that had a white bolt outlined in gold. The pants were white and had a dark blue lightning bolt outlined in gold running down each leg. Owner Barron Hilton chose lightning bolts because he associated a "Charge" of lightning with a lightning bolt. He also liked the bolts that were on the helmets of the Air Force Academy football team, but wanted something slightly different, so he had the "Chargers Bolt" designed to be different and placed them on the uniforms.

### 1961-65

The bolt on the helmet, shoulders and pants is changed to gold. On the home jersey, helmet and pants, the bolt is outlined in blue and on the road jersey, it is outlined in white.

#### 1966

The bolt on the helmet is changed to dark blue. The pants are changed to gold and they have a solid white stripe running down each leg, outlined in blue. The stripe replaces the lightning bolt.

#### 1967

The gold bolt is placed back on the helmet with a blue outline. The home jersey is a darker shade of blue and has white numbers on the front, back and sleeves. There was also a white strip on each shoulder that had a gold lightning bolt. The road jersey had the darker blue numbers also on the front, back and sleeves. There was a blue strip on each shoulder with a gold lightning bolt. The lightning bolt is placed back on the pants. It's dark blue in color and outlined in white.

### 1968-71

The home jersey is changed to Powder blue with white numbers on the front, back and sleeves. There was a white strip on each shoulder that had a gold lightning bolt outlined in blue. The road jersey is still white with Powder blue

numbers on the front back and sleeves. There is a Powder blue strip on each shoulder that had a gold lightning bolt outlined in white

#### 1972

The lightning bolt on the pants is again replaced by a solid white stripe running down each leg, outlined in Powder blue.

#### 1973-78

The numbers on the home uniform are changed to gold and outlined in white. The numbers on the road uniform remain Powder blue and are outlined in gold.

### 1979-83

The helmet is changed to Navy blue with a gold facemask. It has a gold lightning bolt outlined in Navy blue and white. The primary jersey is white with Royal blue numbers outlined in white and gold. The secondary jersey is Royal blue. It features gold numbers on the front, back and sleeves outlined in blue and white. The lightning bolt is brought back to the pants. It is white with a Royal blue outline.

#### 1984

The white lightning bolt on the pants is placed inside a blue strip. A patch is worn on the front of the jersey celebrating the Silver Anniversary of the Chargers being an original American Football League franchise.

#### 1985

The home jersey is changed to Navy blue. It has gold numbers on the front, back and sleeves outlined in Navy blue and white. There was a white strip on each shoulder that had a gold lightning bolt outlined in Navy blue. The road jersey is white. It has Navy blue numbers on the front, back and

HISTORY \_\_\_\_\_\_

sleeves outlined in white and gold. There was a Navy blue strip on each shoulder that had a gold lightning bolt outlined in Navy blue and white. The strip on the pants is changed to Navy blue. The lightning bolt on the pants is gold with a Navy blue and white outline.

#### 1986-87

The number on the front, back and sleeves of the home jersey is changed to white with a Navy blue and gold outline.

#### 1988-89

The lightning bolt on the helmet is changed from gold to white. It features a Navy blue and gold outline. The facemask on the helmet is changed from gold to Navy blue. The white strip on the Navy blue home jersey is removed, leaving a white lightning bolt outlined in Navy blue and gold. The lightning bolt on the shoulders of the road jersey is changed to white with a Navy blue and gold outline. It remains on a Navy blue strip. The lightning bolt on the pants is removed and replaced with a Navy blue strip outlined in white and gold.

**1990-91** The road pants are changed to Navy blue. They have a white stripe down each pant leg outlined in Navy blue and gold.

**1992-06** The white lightning bolt is returned to the pants. On the home white pants, it is outlined in Navy blue and gold and is in a blue strip down each pant leg. On the road Navy blue pants, there is just a white lightning bolt outlined in Navy blue and gold down each pant leg. There is no strip on the road pants.

#### 2007-08

The Chargers' new uniforms feature Navy blue jerseys and white pants for most home games, white jerseys and Navy pants for road games, and Powder blue jerseys with white pants for designated home games. On all the jerseys, the bolt has been moved down the sleeve, below the shoulder. The bolt is Gold and outlined in both powder blue and Navy. On the Navy and Powder blue jerseys, the bolt is in a white strip and on the white jerseys, the bolt is in a Navy blue strip. The numbers are now on the shoulder above the bolt. The front of all the jerseys have Chargers scripted across the front above the numbers and below the NFL shield. The team name, the numbers and the player's names all feature a new font. The home white pants feature a strip down the side of each pant leg with a curved bolt in a Navy strip to be worn with the Navy jerseys and a Powder blue strip to be worn with the Powder blue jerseys. The Navy pants feature the same bolt inside of a white strip down each pant leg. The helmet is changed to metallic-white that features a Gold bolt which is outlined in both Powder blue and Navy.



# TM

### **HEAD COACHES**



**Sid Gillman** 1960-69, '71 Reg. 86-53-6 (.614) Post. 1-4-0 (.200)



**Charlie Waller** 1969-1970 Reg. 9-7-3 (.553)



Harland Svare 1971-73 Reg. 7-17-2 (.308)



**Ron Waller** 1973 Reg. 1-5-0 (.167)



**Tommy Prothro** 1974-78 Reg. 21-39-0 (.350)



**Don Coryell** 1978-1986 Reg. 69-56-0 (.552) Post. 3-4-0 (.429)



**Al Saunders** 1986-88 Reg. 17-22-0 (.436)



**Dan Henning** 1989-1991 Reg. 16-32-0 (.333)



**Bobby Ross** 1992-96 Reg. 47-33-0 (.588) Post. 3-3-0 (.500)



**Kevin Gilbride** 1997-98 Reg. 6-16-0 (.273)



June Jones 1998 Reg. 3-7-0 (.300)



**Mike Riley** 1999-2001 Reg. 14-34-0 (.292)



Marty Schottenheimer 2002-06 Reg. 47-33, (.588) Post. 0-2-0 (.000)



Norv Turner 2007 Reg. 11-5 (.688) Post. 2-1 (.667)

### **ASSISTANT COACHES**

Adolph, Dave	1985, 95-96
Alexander, DelVaughn	1999-2000
Arnsparger, Bill	1992-94, 2002
Baker, Brian	1996
Banker, Mark	1999-2001
Barone, Clancy	2007

Bass, Tom
Bauer, Hank
Beightol, Larry
Bengtson, Phil
Braden, Marv
Bradlev. Bill

# HISTORY ,

Brewster, Tim	2002-04
Brown, Greg.	
Bugel, Joe	
Cameron, Cam	
Carmichael, Pete	
Cavanaugh, Mike	1997-98
Chryst, Geep	
Chryst, Paul.	
Chudzinski, Rob	
Clausen, Chuck	
Cochran, Red	1970
Coley, Max	1977
Cottrell, Ted	2007
Coury, Dick	
Croom, Sylvester	
Crosby, Steve.	
Crow, John	
Cunningham, Gunther	1985-1990
Davis, Al	1960-62
DeLeone, George	
Dickenson, Craig.	
Dixon, Tyrone	
Dunn, John	
Durden, Earnel	1974-1986
Dickson, George	1972-75
Falks, Frank	
Faulkner, Jack	
Feldman, Rudy	
Fox, John	
Friedgen, Ralph	1992-96
Gibbs, Alex	1990-91
Gibbs, Joe	
Gregg, Forrest	
Hackett, Walt	
Haluchak, Mike	
Hanifan, Jim	
Hastings, John	1997-2001
Henry, John "Jack"	1996, 2006-07
Herring, Hal	
Hodgson, Pat	
Holmes, Jerry.	
Houck, Hudson	
Hunter, Hal	
Hurd, Jeff	2007
Jackson, Bobby	1987-1991
Johnson, Mike	
Johnston, Harry	
Joiner, Charlie	
Jones, June.	
Lempa, Kevin	
Levy, Dave	1980-88
Lindsey, Dale	1992-96, 2002-03
Lofton, James	2002-07
Lundy, Lamar	
Lynn, Ron	
Macdermott, Bill	
Madden, Joe	
Madro, Joe	1960-1971
Manusky, Greg	2002-06
Mauck, Carl	
McClave, Andrew	
McDaniel, LeCharls.	
McKittrick, Bobb	
Misciagna, John	
Mora, (Jr.) Jim	1986-1991
Mudd, Howard	1974-76
Murphy, Dennis.	
Nicolau, Nick	
Noll, Chuck.	
INOII, CHUCK.	

Novak, Frank	1997-98
Nunnely, Wayne	
O'Leary, George	
Pagano, John.	
Painter, Dwain	
Pardee, Jack	
Pascale, Joe.	
Pasquale, Larry	
Perkins, Ray	
Perry, Rod	1997-2001
Phillips, Bum	
Phillips, Jim	
Phillips, Wade	2004-06
Priefer, Chuck	1992-96
Ramsdell, John	2006-07
Read, Bruce	1999-2001
Redding, Dave	
Redman, Rick	
Reilly, Jack	
Rhome, Jerry	
Rivera, Ron	
Ross, Kevin	
Sanford, Mike	
Saunders, Al	
Schiotz, Matt	
Schnelker, Bob	
Schottenheimer, Brian	
Sevier, Wayne	
Shaw, Willie	
Shelmon, Clarence	2002-07
Shelmon, Clarence	2002-07
	2002-07
Sheppard, Mike	
Sheppard, MikeShively, Doug	
Sheppard, Mike	
Sheppard, Mike	
Sheppard, Mike	
Sheppard, Mike. Shively, Doug. Simon, Matt. Simpson, Jackie Slater, Birt. Smith, Jerry. Stephens, Vernon	
Sheppard, Mike. Shively, Doug. Simon, Matt. Simpson, Jackie Slater, Birt. Smith, Jerry. Stephens, Vernon Stewart, Brian	
Sheppard, Mike. Shively, Doug. Simon, Matt. Simpson, Jackie Slater, Birt. Smith, Jerry. Stephens, Vernon Stewart, Brian Sullivan, Jerry.	
Sheppard, Mike. Shively, Doug. Simon, Matt. Simpson, Jackie Slater, Birt Smith, Jerry. Stephens, Vernon Stewart, Brian. Sullivan, Jerry. Taylor, Bones	
Sheppard, Mike. Shively, Doug. Simon, Matt. Simpson, Jackie Slater, Birt Smith, Jerry. Stephens, Vernon Stewart, Brian Sullivan, Jerry. Taylor, Bones Theder, Roger	
Sheppard, Mike Shively, Doug Simon, Matt Simpson, Jackie Slater, Birt Smith, Jerry Stephens, Vernon Stewart, Brian Sullivan, Jerry Taylor, Bones Theder, Roger Thomas, Johnny	
Sheppard, Mike. Shively, Doug. Simon, Matt. Simpson, Jackie. Slater, Birt. Smith, Jerry. Stephens, Vernon. Stewart, Brian. Sullivan, Jerry. Taylor, Bones. Theder, Roger. Thomas, Johnny. Tollner, Ted.	
Sheppard, Mike. Shively, Doug. Simon, Matt. Simpson, Jackie. Slater, Birt. Smith, Jerry. Stephens, Vernon. Stewart, Brian. Sullivan, Jerry. Taylor, Bones. Theder, Roger. Thomas, Johnny. Tollner, Ted. Turner, Nov.	
Sheppard, Mike. Shively, Doug. Simon, Matt. Simpson, Jackie. Slater, Birt. Smith, Jerry. Stephens, Vernon. Stewart, Brian. Sullivan, Jerry. Taylor, Bones. Theder, Roger. Thomas, Johnny. Tollner, Ted. Turner, Norv. Tyne, Phil.	
Sheppard, Mike. Shively, Doug. Simon, Matt. Simpson, Jackie. Slater, Birt. Smith, Jerry. Stephens, Vernon. Stewart, Brian. Sullivan, Jerry. Taylor, Bones. Theder, Roger. Thomas, Johnny. Tollner, Ted. Turner, Norv. Tyne, Phil. Vechiarella, Jim.	
Sheppard, Mike. Shively, Doug. Simon, Matt. Simpson, Jackie. Slater, Birt. Smith, Jerry. Stephens, Vernon. Stewart, Brian. Sullivan, Jerry. Taylor, Bones. Theder, Roger. Thomas, Johnny. Tollner, Ted. Turner, Norv. Tyne, Phil. Wechiarella, Jim. Wagstaff, Jim.	
Sheppard, Mike. Shively, Doug. Simon, Matt. Simpson, Jackie. Slater, Birt. Smith, Jerry. Stephens, Vernon. Stewart, Brian. Sullivan, Jerry. Taylor, Bones. Theder, Roger. Thomas, Johnny. Tollner, Ted. Turner, Norv. Tyne, Phil. Vechiarella, Jim. Wagstaff, Jim. Walsh, Bill.	
Sheppard, Mike. Shively, Doug. Simon, Matt. Simpson, Jackie. Slater, Birt. Smith, Jerry. Stephens, Vernon. Stewart, Brian. Sullivan, Jerry. Taylor, Bones. Theder, Roger. Thomas, Johny. Tollner, Ted. Turner, Nov. Tyne, Phil. Vechiarella, Jim. Wagstaff, Jim. Wagstaff, Jim. Wagstaff, Jim. Wagstaff, Jim.	
Sheppard, Mike. Shively, Doug. Simon, Matt. Simpson, Jackie. Slater, Birt. Smith, Jerry. Stephens, Vernon. Stewart, Brian. Sullivan, Jerry. Taylor, Bones. Theder, Roger. Thomas, Johnny. Tollner, Ted. Turner, Norv. Tyne, Phil. Vechiarella, Jim. Wagstaff, Jim. Wagstaff, Jim. Wampfler, Jerry. Weaver, Larrye.	
Sheppard, Mike. Shively, Doug. Simon, Matt. Simpson, Jackie. Slater, Birt. Smith, Jerry. Stephens, Vernon. Stewart, Brian. Sullivan, Jerry. Taylor, Bones. Theder, Roger. Thomas, Johnny. Tollner, Ted. Turner, Norv. Tyne, Phil. Wechiarella, Jim. Wagstaff, Jim. Wagstaff, Jim. Wampfler, Jerry. Weaver, Larrye. Weber, Chuck.	
Sheppard, Mike. Shively, Doug. Simon, Matt. Simpson, Jackie. Slater, Birt. Smith, Jerry. Stephens, Vernon. Stewart, Brian. Sullivan, Jerry. Taylor, Bones. Theder, Roger. Thomas, Johnny. Tollner, Ted. Turner, Norv. Tyne, Phil. Vechiarella, Jim. Wagstaff, Jim. Wagstaff, Jim. Wagstaff, Jim. Wagstaff, Jim. Wayster, Larrye. Weber, Chuck. White, Ed.	
Sheppard, Mike Shively, Doug Simon, Matt Simpson, Jackie Slater, Birt Smith, Jerry Stephens, Vernon Stewart, Brian Sullivan, Jerry Taylor, Bones Theder, Roger Thomas, Johnny Tollner, Ted Turner, Norv Tyne, Phil Vechiarella, Jim Wagstaff, Jim Wagstaff, Jim Wagstaff, Jim Wampfler, Jerry Weaver, Larrye Weber, Chuck White, Ed Wilson, Ollie	
Sheppard, Mike. Shively, Doug. Simon, Matt. Simpson, Jackie. Slater, Birt. Smith, Jerry. Stephens, Vernon. Stewart, Brian. Sullivan, Jerry. Taylor, Bones. Theder, Roger. Thomas, Johnny. Tollner, Ted. Turner, Nov. Tyne, Phil. Vechiarella, Jim. Wagstaff, Jim. Wagstaff, Jim. Wagstaff, Jim. Wagstaff, Jim. Waylsh, Bill. Wampfler, Jerry. Weaver, Larrye. Weber, Chuck. White, Ed. Wilson, Ollie. Wood, Willie.	
Sheppard, Mike Shively, Doug Simon, Matt Simpson, Jackie Slater, Birt Smith, Jerry Stephens, Vernon Stewart, Brian Sullivan, Jerry Taylor, Bones Theder, Roger Thomas, Johnny Tollner, Ted Turner, Norv Tyne, Phil Vechiarella, Jim Wagstaff, Jim Wagstaff, Jim Wagstaff, Jim Wampfler, Jerry Weaver, Larrye Weber, Chuck White, Ed Wilson, Ollie	
Sheppard, Mike. Shively, Doug. Simon, Matt. Simpson, Jackie. Slater, Birt. Smith, Jerry. Stephens, Vernon. Stewart, Brian. Sullivan, Jerry. Taylor, Bones. Theder, Roger. Thomas, Johnny. Tollner, Ted. Turner, Norv. Tyne, Phil. Vechiarella, Jim. Wagstaff, Jim. Wagstaff, Jim. Wagstaff, Jim. Wagstaff, Jim. Waysh, Bill. Wampfler, Jerry. Weaver, Larrye. Weber, Chuck. White, Ed. Wilson, Ollie. Wood, Willie. Wood, Willie. Wuehrmann, John. Yowarsky, Walt.	
Sheppard, Mike. Shively, Doug. Simon, Matt. Simpson, Jackie. Slater, Birt. Smith, Jerry. Stephens, Vernon. Stewart, Brian. Sullivan, Jerry. Taylor, Bones. Theder, Roger. Thomas, Johnny. Tollner, Ted. Turner, Norv. Tyne, Phil. Vechiarella, Jim. Wagstaff, Jim. Wagstaff, Jim. Wagstaff, Jim. Wampfler, Jerry. Weaver, Larrye. Weber, Chuck. White, Ed. Wilson, Ollie. Wood, Willie. Wuehrmann, John.	



### ALL-TIME ROSTER

<b>A</b>	1007.00
Abbott, Vince, K, Cal State Fullerton	
Ackerman, Rich, DE, Memphis	
Adams, Curtis, RB, Central Michigan	
Agajanian, Ben, K, New Mexico	-61, 1964
Aiu, Charles, G, Hawaii.	
Akin, Harold, T, Oklahoma State	
Aldridge, Lionel, DE, Utah State	
Ale, Arnold, LB, UCLA	
Alexander, Stephen, TE, Oklahoma	
Allen, Anthony, WR, Washington	
Allen, Chuck, LB, Washington	
Allen, Jeff, CB, California-Davis	
Allert, Ty, ILB, Texas	
Allison, Jim, RB, San Diego State.	
Alworth, Lance, FL, Arkansas.	
Anderson, Anthony, S, Grambling	
Anderson, Gary, RB, Arkansas	
Anderson, Ralph, TE, Cal State-Los Angeles	
Anderson, Rickey, RB, South Carolina State	
Andrews, Billy, LB, SE Louisiana	
Andrews, John, TE, Indiana	
Anno, Sam, LS, Southern California	
Anthony, Charles, LB, Southern California	
Appleton, Scott, DT, Texas	
Archer, David, QB, Iowa State	
Atkins, Dave, RB, Texas-El Paso	
Audick, Dan, G, Hawaii	. 1978-80
В	
	1070-72
Babich, Bob, LB, Miami, Ohio Baccaglio, Martin, DE, San Jose St	
Bacon, Coy, DE, Jackson State	
Bahr, Chris, K, Penn State	
Baker, John, LB, Mississippi State	
Baker, Mel, WR, Texas Southern	
Baker, Tony, RB, Iowa State	
Baldwin, Keith, DE, Texas A&M	
Ball, Dave, DE, UCLA	
Ball, Jason, C, New Hampshire	
Banks, Chip, OLB, Southern California	
Bansavage, Al, G, Southern California.	
Barnes, Ernie, G, North Carolina Central	
Barnes, Johnnie, WR, Hampton, Va	
Barnes, Lawrence, RB, Tennessee State	
Barnes, Pete, LB, Southern, La.	
Barrie, Sebastian, DT, Liberty	
Barry, Al, G, Southern California.	
Batteaux, Patrick, WR, Texas Christian	
Bauer, Hank, RB, California Lutheran.	
Bayless, Martin, S, Bowling Green	
Beauchamp, Joe, CB, Iowa State	
Beaudoin, Doug, S, Minnesota	
Beckett, Rogers, S, Marshall	
Beirne, Jim, WR, Purdue	
Bell, Eddie, WR, Idaho State	
Bell, Ricky, RB, Southern California	
Belotti, George, G, Southern California	
Bendross, Jesse, WR, Alabama	. 1984-85
Benirschke, Rolf, K, California-Davis	. 1977-86
Bennett, Darren, P, No College	. 1995-03
Bennett, Monte, DE, Kansas	
Bennett, Roy, CB, Jackson State	
Benson, Mitchell, DT, Texas Christian	1991

Benson, Thomas, ILB, Oklahoma	1986-87
Bernstine, Rod, TE-RB, Texas A&M	1987-92
Berry, Ed, CB, Utah State	1987
Berry, Reggie, S, Long Beach State	19/2-/4
Berti, Tony, T, Colorado	1995-97
Bethune, Bob, S, Mississippi State	1962
Bieniemy, Eric, RB, Colorado	1991-94
Billingsley, Ron, DT, Wyoming	1000
Bingham, Ryon, DT, Nebraska	2005-07
Binn, David, TE, California	
Bird, Steve, WR, Eastern Kentucky	1984
Blair, George, K, Mississippi	1961-64
Blaylock, Tony, CB, Winston-Salem State	
Boatright, Bon, DT, Oklahoma State	1974
Bobo, Hubert, LB, Ohio State	1960
Bogle, Phil, G, New Haven	2003
Bonner, Glen, RB, Washington	1974-75
Bordelon, Ben, G, Louisiana State	1997
Boston, David, WR, Ohio State	2003
Botchan, Ron, LB, Occidental	1960
Bouie, Kevin, RB, Mississippi	
Bradford, Paul, CB, Portland State	
Bradley, Carlos, LB, Wake Forest	1981-85
Bradley, Chuck, TE, Oregon	1975-76
Bradley, Freddie, RB, Sonoma State	1996
Brady, Jeff, LB, Kentucky	1993
Brandon, David, OLB, Memphis1987-	89, 1995
Brandt, David, C, Michigan	2004
Braxton, Hezekiah, RB, Virginia Union	1962
Brazley, Carl, DB, Western Kentucky Breaux, Don, QB, McNeese State	
Breedlove, Kevin, G, Georgia.	2002
Brees, Drew, QB, Purdue	2001-05
Brennan, Brian, WR, Boston College.	
Brew, Dorian, CB, Kansas.	1997
Briggs, Bob, DE, Heidelberg, Ohio	1968-70
Brilz, Darrick, G, Oregon.	1988
Brinson, Dana, RB, Nebraska	1989
Briscoe, Marlin, WR, Nebraska-Omaha	1975
Brittenum, Jon, QB, Arkansas	1968
Brock, Lou, CB, Southern California	1987
Brock, Stan, T, Colorado	1993-95
Brohm, Jeff, QB, Louisville	1994
Brooks, Billy, WR, Oklahoma	1981
Brooks, James, RB, Auburn	1981-83
Brooks, Michael, FS, North Carolina State	1989
Brown, Bob, DT, Arkansas-Pine Bluff	19/4
Brown, Booker, T, Southern California	19/5-//
Brown, Don, T, Santa Clara	1983
Brown, Donald, CB, Maryland Brown, Fakhir, CB, Grambling	
Brown, Gary, RB, Penn State	
Brown, Richard, LB, San Diego State	1000
Brown, Wilbert, G, Houston	
Browner, Keith, OLB, Southern California	
Brueckman, Charlie, LB, Pittsburgh	
Bruggers, Bob, LB, Minnesota	1968-71
Buchanon, Willie, CB, San Diego State	1979-82
Buford, Maury, P, Texas Tech	1982-84
Buford, Maury, P, Texas Tech Buncom, Frank, LB, Southern California	1962-67
Burgess, James, LB, Miami, Fla	1997-98
Burke, John, TE, Virginia Tech	1998
Burns, Leon, RB, Long Beach State	1971



Burton, Larry, W.R. Purdue
Bush, Lewis, LB, Washington State 1993-99   Busk, Karber, LB, Southern California 1987   Surker, FAbib, S, Robert Morris 2004   Busk, Marion, RB, Florida State 1989-93   Cotton, Craig, TE, Youngstown State 1977-73   Butler, Robb, S, Robert Morris 2004   Cotton, Craig, TE, Youngstown State 1989-93   Cotton, Craig, TE, Youngstown State 1987-80   Cotton, Craig, TE, Youngstown State 1997-00   Byrd, Gill, CB-S, San Jose State 1997-00   Byrd, Gill, CB-S, San Jose State 1997-00   Byrd, Gill, CB-S, San Jose State 1993-00   Crows, Terry, LB, Western Michigan 1993   Crows, Terry, LB, Western Michigan 1994-95   Crows, Terry, LB, Western Michigan 1994-96   Carlothe, Rodney, RB, Notre Dame 1994-95   Cotton, Craigh, Park, William & Rodney, Markus, CB, Michigan 2006-00   Carram, Pat, TE, Lakeland, Wis. 1975-78   Curram, Pat, TE, Terram, Pat, TE, Terra
Bustick, Robb. St. Robert Morris  Butts, Marion, RB, Florida State  1989-93  Byers, Scott, S, Long Beach State  1989-93  South Carolina State  1987-00  Byrd, Gill, CB-S, San Jose State  1987-00  Caffey, Lee Roy, LB, Texas &&M.  1972-  Caffey, Lee Roy, LB, Texas &&M.  1972-  Caffey, Lee Roy, LB, Texas State  1988-91  Campell, Jun, CB, West State  1988-92  Campell, Jon, OJB, New Mexico State  1988-93  Caravello, Joe, HB, Tulane  1988-93  Caravello, Joe, HB, Tulane  1988-90  Carley, Lohn, K. Notre Dame  1998-90  Carley, Lohn, K. Notre Dame  1998-91  Carley, Lohn, K. Notre Dame  1998-90  Carley, Lohn, K. Notre Dame  1998-91  Carley, Lond, HB, Tulane  1988-92  Carpellett, John, FB, Penn State  1988-93  Carpellett, John, FB, Penn State  1988-93  Carpellett, John, K. Notre Dame  1998-90  Carley, John, K. Notre Dame  1998-90  Carley, LB, Texas A&M.  1962-53  Carpenter, Ron, LB, Texas A&M.  1964-55  Carpenter, Ron, LB, Texas A&M.  1964-55  Carpenter, Ron, LB, Texas A&M.  1964-55  Carpenter, Ron, LB, Texas A&M.  1994-95  Carr, Levert, T. North Central Illinois  1996-96  Carr, Levert, T. North Central Illinois  1996-97  Carrington, Darren, S, Norther Mrizon  1991-94  Carson, Leonard, North Central Illinois  1991-94  Carson, Leonard, North Central Illinois  1991-95  Carson, Leonard, Norther Mrizon  1991-96  Carson, Leonard, DT, Auburn  2001-03  Carley, MR, Cal State-Sacramento  1972  Carter, Wire, WR, Cal State-Sacramento  1973-  Castille, Liuis, DE, Northwestern  2001-07  Chandler, Wes, WR, Florida  1994-97  Carter, Wire, WR, WK, Scholina  1994-97  Carley, Robert, RB, No College  1997, 2000  Chandler, WR, WR, Florida  1998-96  Carley, Robert, RB, No College  1997, 2001  Chandler, Wes, WR, Florida  1998-97  Carley, Robert, RB, No College  1997, 2001  Chandler, Wes, WR, Florida  1998-96  Carley, Robert, RB, No College  1997, 2001  Chander, Wes, WR, Florida  1998-97  Carley, Robert, RB, No College  1997, 2001  Chandler, Wes, WR, Florida  1998-96  Carley, Ger, Che, Ger, Ber, Ber, Ber, Ber, Ber, Ber, Ber, B
Butler, Robb, S, Robert Morris 2004   Cotton, Craig, TE, Youngstown State 1975   Byers, Scott, S, Long Beach State 1984   Syrum, Kenny, RB   South Carolina State 1997-00   Byrd. Gill, CB-S, San Jose State 1997-00   Covariant, TE, Tevas Southern 1998-91   Craver, Sarry, LB, Western Michigan 1993   Craver, Mary RB, Could, David, CB, San Jose State 1993-92   Crowaltie, Robert, WR, Florida State 2006-07   Comarbie, Jacob, QW, Stanford 2006   Campbell, Jeo, QLB, New Mexico State 1993   Carrian, Pat, TE, Lakeland, Wis 1975-78   Carrian, Jacob, John HB, Tulare 1994-95   Carrian, Pat, TE, Lakeland, Wis 1975-78   Carrey, John K, Notre Dame 1990-00   Carolan, Reg. TE, Idaho 1964-65   Carr, Levert, T, North Central Illinois 1969   Carr, Roger, WR, Louisiana State 2007-00   Carolan, Reg. TE, Idaho 1964-65   Carr, Levert, T, North Central Illinois 1969   Carr, Roger, WR, Louisiana State 2007-00   Carrian, Pat, Ru, Louisiana State 2007-00   Davis, Brian, CB, Nebraska 1993   Carriangho, Davis, Brian, CB, Nebraska 1994-97   Davis, Brian, CB, Nebraska 1994-97
Butts, Marion, RB, Florida State 1989-93 Eyers, Scott, S. Long Beach State 1984 Byrum, Kenny, RB, South Carolina State 1997-00 Caree, Asnor, RB, Fresso State 1997 Crews, Terry, LB, Western Michigan 1993 Crews, Terry, LB, Western Michigan 1994 Crews, Terry, LB, Western Michigan 1993 Crews, Terry, LB, Western Michigan 1993 Crews, Terry, LB, Western Michigan 1994 Crews, Terry, LB, Western Michigan 1994 Crews, Terry, LB, Western Michigan 1994 Crews, Terry, LB, Western Michigan 1993 Crews, Terry, LB, Western Michigan 1994 Crews, Terry, LB, Western Michigan 1993 Crews, LB, Western Michigan 1993 Crews, LB, Western Michigan 1993 Crews, LB, Cassan LB, LB, Cassan LB, LB, Cassan LB, LB, Cassan LB, Western Michigan 1994 Crews, Terry, LB, Western Michigan 1993 Crews, LB, Western Michigan 1994 Crews, Terry, L
Byers, Scott, S. Long Beach State   1984   South Carolina State   1997-00
Synuth, Kenny, RB
Synuth, Kenny, RB
South Carolina State   1997-00   Crittenden, Ray, WR, Virginia Tech   1997-00   Cromartie, Antonio, CB, Florida   2006-07   Cromartie, Antonio, CB, Florida   2006-07   Cromartie, Antonio, CB, Florida   1998-192   Caldwell, Reche, WR, Florida   2002-05   Campbell, Jim, LB, West Texas State   1996   Curran, Pat, TE, Lakeland, Wis   1975-78   Curran, Pat, TE, Lakeland, Wis   1975-78   Curran, Pat, TE, Lakeland, Wis   1975-79   Curran, Pat, TE, Lakeland
Cromartie, Antronio, C.R. Florida State   2006-07   Caffey, Lee Roy, L.B. Texas A&M   1972   Caldwell, Reche, W.R. Florida   2002-05   Camarillo, Greg, W.R. Stanford   2006   Campbell, Jim, L.B. West Texas State   1969   Campbell, Jim, L.B. West Texas State   1969   Campbell, Jim, L.B. West Texas State   1969   Carpbell, Jim, C.B. Hew Mexico State   1988-83   Cappelletti, John, F.B. Penn State   1988-83   Carpwell, Joe, H.B. Tulane   1989-90   Carralel, Joe, H.B. Tulane   1989-90   Carralel, Joe, H.B. Tulane   1989-90   Carrale, John, K. Notre Dame   1990-00   Carrale, Joe, R.C. L. L. West Texas A&M   1964-65   Carr, Levert, T. North Central Illinois   1969   Carr, Roger, W.R. Louisiana Tech   1983   Carr, Roger, W.R. Louisiana Tech   1983   Carrinon, Darren, S., Northern Arizona   1991-94   Carrinon, Darren, S., Northern Arizona   1991-94   Carrinon, Levent, B. San Diego State   1965   Carson, Kern HB. San Diego State   1965   Davis, Reuce RB. San Diego State   1965   Davis, Reuce RB. Regie, TE. Washington   1966   Davis, Reuce RB. Regie, TE. Washington   1966
Calfwey, Lee Roy, LB, Texas A&M. 1972 Calfwey, Reche, WR, Florida 2002-05 Campbell, Joe, DB, New Mexico State 1988-89 Cappelletti, John, FB, Penn State 1988-89 Cappelletti, John, FB, Penn State 1989-95 Cappelletti, John, FB, Penn State 1989-90 Carollo, Joe, HB, Tulane. 1989-90 Carollo, Rey, Te, Idaho 1960-61 Carollo, Joe, HB, Tulane. 1989-90 Carollo, Rey, TE, Idaho 1960-63 Carrey, John K, Notre Dame 1990-00 Carollan, Reg, TE, Idaho 1960-63 Carr, Levert, T, North Central Illinois. 1969-63 Carr, Levert, T, North Central Illinois. 1969-64 Carr, Levert, T, North Central Illinois 1969-64 Carr, Kern, HB, San Diego State 1965 Carr, Levert, T, Rorth Central Illinois 2009-04 Carson, Leonardo, DT, Auburn 2001-03 Carter, Mike, WR, Cal State-Sacramento 1972 Carter, Mike, WR, Cal State-Sacramento 1972 Carter, Mike, WR, Cal State-Sacramento 1975 Castillo, Luis, DE, Northwestern 2005-07 Castillo, Luis, DE, Northwestern 2005-07 Chandler, Scott, TE, Lowa 2007 Chandler, Scott, TE, Lowa 2007 Chandler, WR, WR, Wisconsin 2007 Chandler, WR, WR, WR, Wisconsin 2007 Chandler, WR, WR, Wisconsin 2007 Chandler, WR, WR, Wisconsin 2007 Chandler, WR, WR, Wisconsin 2007 Chards, WR, WR, Florida 1991-97 Clark, Mike, MT, Syrause 1994-97 Clark, Hole, WR, WR, Wisconsin 2007 Charder, WR, WR, WR, WR, WR, WR, WR, WR, WR, WR
Calfwey, Lee Roy, LB, Texas A&M. 1972 Calfwey, Reche, WR, Florida 2002-05 Campbell, Joe, DB, New Mexico State 1988-89 Cappelletti, John, FB, Penn State 1988-89 Cappelletti, John, FB, Penn State 1989-95 Cappelletti, John, FB, Penn State 1989-90 Carollo, Joe, HB, Tulane. 1989-90 Carollo, Rey, Te, Idaho 1960-61 Carollo, Joe, HB, Tulane. 1989-90 Carollo, Rey, TE, Idaho 1960-63 Carrey, John K, Notre Dame 1990-00 Carollan, Reg, TE, Idaho 1960-63 Carr, Levert, T, North Central Illinois. 1969-63 Carr, Levert, T, North Central Illinois. 1969-64 Carr, Levert, T, North Central Illinois 1969-64 Carr, Kern, HB, San Diego State 1965 Carr, Levert, T, Rorth Central Illinois 2009-04 Carson, Leonardo, DT, Auburn 2001-03 Carter, Mike, WR, Cal State-Sacramento 1972 Carter, Mike, WR, Cal State-Sacramento 1972 Carter, Mike, WR, Cal State-Sacramento 1975 Castillo, Luis, DE, Northwestern 2005-07 Castillo, Luis, DE, Northwestern 2005-07 Chandler, Scott, TE, Lowa 2007 Chandler, Scott, TE, Lowa 2007 Chandler, WR, WR, Wisconsin 2007 Chandler, WR, WR, WR, Wisconsin 2007 Chandler, WR, WR, Wisconsin 2007 Chandler, WR, WR, Wisconsin 2007 Chandler, WR, WR, Wisconsin 2007 Chards, WR, WR, Florida 1991-97 Clark, Mike, MT, Syrause 1994-97 Clark, Hole, WR, WR, Wisconsin 2007 Charder, WR, WR, WR, WR, WR, WR, WR, WR, WR, WR
Caffey, Lee Roy, LB, Texas A&M. 1972 Caldwell, Reche, WR, Florida 2002-05 Camaraillo, Greg, WR, Stanford 2006 Campbell, Jim, IB, West Texas State 1969 Campbell, Joe, OLB, New Mexico State 1988-89 Carpellett, John, FB, Penn State 1980-83 Caravello, Joe, HB, Tulane 1989-90 Carrey, John, K, Notre Dame 1990-00 Carre, Roger, WR, Louisiana Tech 1983-83 Caravello, Joe, HB, Tulane 1989-90 Carrey, John, K, Notre Dame 1990-00 Carr, Roger, WR, Louisiana Tech 1983-83 Carpenter, Ron, LB, Texas A&M. 1964-65 Carriy, Levent, T. North Central Illinois 1969 Carriy, Roger, WR, Louisiana Tech 1983 Carriy, Levent, T. North Central Illinois 1969 Carriy, Roger, WR, Louisiana Tech 1983 Carriy, Levent, T. North Central Illinois 1999-00 Carriy, Roger, WR, Louisiana Tech 1983 Carriy, Levent, RB, San Diego State 1995 Carson, Kern, HB, San Diego State 1995 Carswell, Robert, S, Clemson 2001-03 Carter, Mike, WR, Cal State-Sacramento 1972 Carter, Mike, WR, Cal State-Sacramento 1972 Carter, Wirgil, QB, Ringham Young 1975 Castllo, Luis, DE, Northwestern 2005-07 Castllo, Luis, DE, Northwestern 2005-07 Castllo, Luis, DE, Northwestern 2005-07 Chambers, Chris, WR, Wisconsin 2007 Chandler, Wes, WR, Florida 1981-87 Charles, Mike, NT, Syracus 1987-89 Charles, Mike, NT, Syracus 1987-89 Charles, Mike, NT, Syracus 1987-89 Clark, Greg, LB, Mikingan Abara 1994-97 Clark, Greg, LB, Alvandon 1981-87 Charles, Mike, NT, Syracus 1987-89 Clark, Howard, TE, Tenn-Chattanooga 1960-61 Clark, Wayne, QB, United States International 1970-73 Clark, Howard, TE, Tenn-Chattanooga 1960-61 Clark, Wayne, QB, United States International 1994-97 Clark, Greg, LB, Richasa 1994-97 Clark, Greg, LB, Richasa 1994-97 Clark, Howard, TE, Tenn-Chattanooga 1960-61 Clark, Howard, TE, Tenn-Chattanooga 1994-99 Clark, Greg
Caffey, Lee Roy, LB, Toxas A&M.         1972         Cummings, Joe, LB, Wyoming.         1996           Cardwell, Reche, WR, Florida         2002-05         Curran, Pat, TE, Lakeland, Wis.         1975-78           Campbell, Jim, LB, West Toxas State         1969         Curran, Pat, TE, Lakeland, Wis.         1975-78           Carpelletti, John, FB, Penn State         1980-83         Dale, Jeff, S, Louisiana State         1985-86           Carrey, John, K, Notre Dame         1990-00         Carolan, Polan, K, Notre Dame         1990-00           Carolan, Beg, TE, Idaho         1962-63         Davids, Brian, CB, Nebraska         1993           Carr, Levert, T, North Central Illinois         1969         Davis, Brian, CB, Nebraska         1993           Carr, Roger, WR, Louisiana Tech         1983         Davis, Brian, CB, Nebraska         1993           Carron, Levard, D, T, Aubrum         2001-02         Davis, Brianson, WR, Virginia         1974           Carron, Levardo, D, T, Aubrum         2001-02         Davis, Marison, WR, Virginia         1974           Carre, Virgi, QB, Brigham Young         1975         Davis, Saca, G, Arkansas         1994-97           Carter, Mike, WR, Cal State-Scramento         1972         Davis, Savin, See, Solando         1983-96           Castle, Eric, FS, Oregon         1993-00         Davis, Wayne, CB, Indiana
Carlowell, Reche, WR, Florida   2002-05
Camarillo, Greg, WR, Stanford   2006
Campbell, Jim, LB, West Texas State.   1969   Campbell, Joen, QLB, New Mexico State.   1988-89   Dale, Jeff, S, Louisiana State.   1985-86, 1988   Caravello, Joe, HB, Tulane.   1989-90   Dale, Jeff, S, Louisiana State.   1985-88   Caravello, Joe, HB, Tulane.   1999-00   Carolan, Reg, TE, Idaho.   1962-63   Carpel, John, K, Notre Dame.   1990-00   Carolan, Reg, TE, Idaho.   1964-65   Davis, Bruce, WR, Baylor.   1987   Carry Levert. Thorth Central Illinois.   1969   Davis, Buster, WR, Louisiana State.   2007   Carr, Levert. Thorth Central Illinois.   1969   Davis, Buster, WR, Louisiana State.   2007   Carr, Carry, Thorth Carolina Tech.   1983   Carry Levert. Thorth Central Illinois.   1969   Davis, Buster, WR, Louisiana State.   2007   Carr, Garson, Kern, HB, San Diego State.   1965   Davis, Isaac, G, Arkansas.   1994-97   Davis, Reugel, TE, Washington.   1997-97   Carter, Mike, WR, Cal State-Sacramento.   1972   Davis, Reugel, TE, Washington.   1999-00   Carter, Mike, WR, Cal State-Sacramento.   1972   Carter, Mike, WR, Cal State-Sacramento.   1972   Carter, Virgil, QB, Brigham Young.   1975   Davis, Reugel, TE, Washington.   1999-00   Carter, Mike, WR, Cal State-Sacramento.   1972   Davis, Reuben, DT, North Carolina.   1994-97   Davis, Sacry, Reuben, DT, North Carolina.   1994-97   Davis, Sacry, Reuben, DT, North Carolina.   1994-97   Davis, Reuben, DT, North Carolina.   1998-96   Davis, Wayne, CB, Indiana State.   1998-96   Davis, Wayne, CB, Indiana State.   1998-96   Davis, Wayne, CB, Indiana State.   1998-99   Davis, Wayne, CB, Indiana State.   1998-99   Davis, Wendell, TE, Temple.   1998-96
Campbell, Jim, LB, West Texas State.   1969   Campbell, Joen, QLB, New Mexico State.   1988-89   Dale, Jeff, S, Louisiana State.   1985-86, 1988   Caravello, Joe, HB, Tulane.   1989-90   Dale, Jeff, S, Louisiana State.   1985-88   Caravello, Joe, HB, Tulane.   1999-00   Carolan, Reg, TE, Idaho.   1962-63   Carpel, John, K, Notre Dame.   1990-00   Carolan, Reg, TE, Idaho.   1964-65   Davis, Bruce, WR, Baylor.   1987   Carry Levert. Thorth Central Illinois.   1969   Davis, Buster, WR, Louisiana State.   2007   Carr, Levert. Thorth Central Illinois.   1969   Davis, Buster, WR, Louisiana State.   2007   Carr, Carry, Thorth Carolina Tech.   1983   Carry Levert. Thorth Central Illinois.   1969   Davis, Buster, WR, Louisiana State.   2007   Carr, Garson, Kern, HB, San Diego State.   1965   Davis, Isaac, G, Arkansas.   1994-97   Davis, Reugel, TE, Washington.   1997-97   Carter, Mike, WR, Cal State-Sacramento.   1972   Davis, Reugel, TE, Washington.   1999-00   Carter, Mike, WR, Cal State-Sacramento.   1972   Carter, Mike, WR, Cal State-Sacramento.   1972   Carter, Virgil, QB, Brigham Young.   1975   Davis, Reugel, TE, Washington.   1999-00   Carter, Mike, WR, Cal State-Sacramento.   1972   Davis, Reuben, DT, North Carolina.   1994-97   Davis, Sacry, Reuben, DT, North Carolina.   1994-97   Davis, Sacry, Reuben, DT, North Carolina.   1994-97   Davis, Reuben, DT, North Carolina.   1998-96   Davis, Wayne, CB, Indiana State.   1998-96   Davis, Wayne, CB, Indiana State.   1998-96   Davis, Wayne, CB, Indiana State.   1998-99   Davis, Wayne, CB, Indiana State.   1998-99   Davis, Wendell, TE, Temple.   1998-96
Campbell, Joe, O.B., New Mexico State.         1988-89           Cappelletti, John, FB, Penn State         1980-83           Caravello, Joe, HB, Tulane.         1989-90           Carrolan, Reg, TE, Idaho.         1990-00           Carolan, Reg, TE, Idaho.         1962-63           Carpenter, Ron, LB, Texas A&M.         1964-65           Carr, Roger, WR, Louisiana Tech         1983           Carr, Roger, WR, Louisiana Tech         1983           Carrington, Darren, S, Northern Arizona         1991-94           Carson, Leonardo, DT, Auburn         2001-03           Carson, Leonardo, DT, Auburn         2001-03           Carter, Wilke, WR, Cal State-Sacramento         1975           Castle, Eric, FS, Oregon         1993-96           Castle, Eric, FS, Oregon         1993-96           Castle, Eric, FS, Oregon         1993-96           Chancey, Robert, BN, Wisconsin         2007           Chandler, Wes, WR, Florida         1993-96           Davis, Sammy, CB, Texas A&M.         2003-05           Castle, Eric, FS, Oregon         1993-96           Davis, Sammy, CB, Texas A&M.         2003-05           Castle, Eric, FS, Oregon         1993-96           Davis, Sammy, CB, Texas A&M.         2003-05           Castle, Eric, FS, Oregon
Cappelletti, John, FB, Penn State         1980-83           Caravello, Joe, HB, Tuliane.         1999-00           Carney, John, K, Notre Dame         1990-00           Carney, John, K, Notre Dame         1990-00           Carney, John, K, Notre Dame         1990-00           Carponter, Ron, LB, Texas A&M.         1964-65           Carr, Levert, T, North Central Illinois         1969           Carr, Carret, T, North Central Illinois         1969           Carr, Gare, WR, Louisiana Tech         1983           Carrent, Carren, S, Northern Arizona         1991-94           Carson, Kern, HB, San Diego State         1965           Carswell, Robert, S, Clemson         2001-02           Carswell, Robert, S, Clemson         2001-02           Carter, Virgil, QB, Brigham Young         1972           Castillo, Lius, DE, Northwestern         2005-07           Castillo, Lius, DE, Northwestern         2005-07           Castillo, Lius, DE, Northwestern         2007-07           Chambers, Chris, WR, Wisconsin         2007           Chandler, Scott, TE, Iowa         2007           Chandler, Scott, TE, Iowa         2007           Charles, Mike, NT, Syracuse         1997-90           Deurn, Fred, DE, Louisiana State         1965-86           Delun, Sam
Caravello, Joe, HB, Tulane.         1989-90           Carney, John, K, Notre Dame.         1990-00           Carolan, Reg, TE, Idaho         1962-63           Carpenter, Ron, LB, Texas A&M.         1964-65           Carr, Levert, T, North Central Illinois         1969           Carr, Coyer, WR, Louisiana Tech         1983           Carrington, Darren, S, Northern Arizona         1991-94           Carrington, Darren, S, Northern Arizona         1991-94           Carson, Kern, HB, San Diego State         1965           Carswell, Robert, S, Clemson         2001-02           Carter, Mike, WR, Cal State-Sacramento         1972           Carter, Virgil, QB, Brigham Young         1975           Castle, Eric, FS, Oregon         1993-96           Cassile, Duis, DE, Northwestern         2005-07           Castle, Eric, FS, Oregon         1993-96           Cassile, Jacques, DE, So. Conn. State         2003-07           Chancley, Robert, RB, No Gollege         1997-90           Chardler, Wes, WR, Florida         1981-87           Chardler, Wes, WR, Florida         1981-87           Chardler, Scott, TE, Iowa         2007           Chardler, See, RB, No Gollege         1997-200           Chardler, See, KW, Milliam & Mary         2001-09           C
Carrey, John, K, Notre Dame. 1990-00 Carolan, Reg, TE, Idaho 1962-63 Carpenter, Ron, LB, Texas A&M. 1964-65 Carr, Levert, T, North Central Illinois 1969 Carr, Roger, WR, Louisiana Tech 1983 Carri, Levert, T, North Central Illinois 1969 Carr, Roger, WR, Louisiana State 2007 Carr, Roger, WR, Louisiana State 2007 Carr, Roger, WR, Davisiana Tech 1991-94 Carson, Leonardo, DT, Auburn. 2001-03 Carswell, Robert, S, Clemson 2001-02 Carter, Mike, WR, Cal State-Sacramento 1977 Carter, Virgil, QB, Brigham Young 1977 Carter, Virgil, QB, Brigham Young 1979 Castillo, Luis, DE, Northwestern 2005-07 Castillo, Luis, DE, Northwestern 2005-07 Castillo, Luis, DE, Northwestern 2005-07 Chambers, Chris, WR, Wisconsin 2007 Chambers, Chris, WR, Wisconsin 2007 Chandler, Scott, TE, Iowa 2007 Chandler, Wes, WR, Florida 1981-87 Charles, Mike, NT, Syracuse 1987-89 Charles, Mike, NT, Syracuse 1987-89 Charles, Mike, NT, Syracuse 1987-89 Charles, Mike, NT, Syracuse 1988-85 Charles, Mike, NT, Syracuse 1987-89 Charles, Mike, NT, Syracuse 1988-85 Charles, Mike, NT, Syracuse 1987-89 Charles, Mike, SR, Celorado State 1995-86 Calaborne, Robert, WR, Minini, Ohio. 1960 Chorovich, Dick, DT, Mimini, Ohio. 1960 Chorovich, Dick, DT, Mimini, Ohio. 1960 Charles, Marker 1997-97 Clie
Carrey, John, K, Notre Dame. 1990-00 Carolan, Reg, TE, Idaho 1962-63 Carpenter, Ron, LB, Texas A&M. 1964-65 Carr, Levert, T, North Central Illinois 1969 Carr, Roger, WR, Louisiana Tech 1983 Carri, Levert, T, North Central Illinois 1969 Carr, Roger, WR, Louisiana State 2007 Carr, Roger, WR, Louisiana State 2007 Carr, Roger, WR, Davisiana Tech 1991-94 Carson, Leonardo, DT, Auburn. 2001-03 Carswell, Robert, S, Clemson 2001-02 Carter, Mike, WR, Cal State-Sacramento 1977 Carter, Virgil, QB, Brigham Young 1977 Carter, Virgil, QB, Brigham Young 1979 Castillo, Luis, DE, Northwestern 2005-07 Castillo, Luis, DE, Northwestern 2005-07 Castillo, Luis, DE, Northwestern 2005-07 Chambers, Chris, WR, Wisconsin 2007 Chambers, Chris, WR, Wisconsin 2007 Chandler, Scott, TE, Iowa 2007 Chandler, Wes, WR, Florida 1981-87 Charles, Mike, NT, Syracuse 1987-89 Charles, Mike, NT, Syracuse 1987-89 Charles, Mike, NT, Syracuse 1987-89 Charles, Mike, NT, Syracuse 1988-85 Charles, Mike, NT, Syracuse 1987-89 Charles, Mike, NT, Syracuse 1988-85 Charles, Mike, NT, Syracuse 1987-89 Charles, Mike, SR, Celorado State 1995-86 Calaborne, Robert, WR, Minini, Ohio. 1960 Chorovich, Dick, DT, Mimini, Ohio. 1960 Chorovich, Dick, DT, Mimini, Ohio. 1960 Charles, Marker 1997-97 Clie
Carolan, Reg, TE, Idaho         1962-63           Carpenter, Ron, LB, Texas A&M.         1964-65           Carr, Levert, T, North Central Illinois         1969           Carr, Levert, T, North Central Illinois         1969           Carr, Levert, T, North Central Illinois         1969           Carr, Geyer, WR, Louisiana State         2007           Carson, Kern, HB, San Diego State         1965           Carson, Leonardo, DT, Auburn         2001-03           Carter, Mike, WR, Cal State-Sacramento         1972           Carter, Mike, WR, Cal State-Sacramento         1972           Carter, Virgil, QB, Brigham Young         1975           Castillo, Luis, DE, Northwestern         2005-07           Castle, Eric, FS, Oregon         1993-96           Castle, Eric, FS, Oregon         1997-200           Cesaire, Jacques, DE, So. Conn. State         2003-07           Chambers, Chris, WR, Wisconsin         2007           Chambers, Chris, WR, Wisconsin         2007           Chardler, Scott, TE, Iowa         2007           Chardler, Sew, WR, Fl
Carpenter, Ron, LB, Texas A&M.         1964-65         Davis, Bruce, WR, Baylor.         1987           Carr, Levert, T, North Central Illinois.         1969         Davis, Buster, WR, Louisiana State.         2007           Carr, Roger, WR, Louisiana Tech         1983         Davis, Greg, K. The Citadel.         1997           Carrington, Darren, S, Northern Arizona         1991-94         Davis, Greg, K. The Citadel.         1997           Carson, Leonardo, DT, Auburn.         2001-03         Davis, Jakasa, G. Arkansas.         1994-97           Carswell, Robert, S, Clemson.         2001-02         Carter, Mike, WR, Cal State-Sacramento.         1972           Carter, Virgil, QB, Brigham Young         1975         Davis, Reuben, DT, North Carolina         1999-00           Castillo, Luis, DE, Northwestern         2005-07         Davis, Sammy, GB, Texas A&M.         2003-05           Castillo, Luis, DE, Northwestern         2005-07         Davis, Wendell, TE, Temple         1998-86           Castle, Eric, FS, Oregon.         1993-96         Davis, Wendell, TE, Temple         1998           Castle, Bric, FS, Oregon.         1997-2000         Davis, Wendell, TE, Temple         1998           Chandler, Scott, TE, Iowa         2007         Dean, Tick, LB, Long Beach State         1965-66           Charder, Wes, WR, Florida         1981-89         Del
Carr, Roger, WR, Louisiana Tech         1983           Carr, Roger, WR, Louisiana Tech         1983           Carrington, Darren, S, Northern Arizona         1991-94           Carson, Kern, HB, San Diego State         1965           Carson, Leonardo, DT, Auburn         2001-03           Carswell, Robert, S, Clemson         2001-03           Carter, Mike, WR, Cal State-Sacramento         1972           Carter, Virgil, QB, Brigham Young         1975           Castillo, Luis, DE, Northwestern         2005-07           Castle, Eric, FS, Oregon         1993-96           Cesaire, Jacques, DE, So. Conn. State         2003-07           Chancey, Robert, RB, No College         1997, 2000           Chancey, Robert, RB, No College         1997, 2000           Chandler, Scott, TE, Jowa         2007           Chardler, Wes, WR, Florida         1981-87           Chardler, Wise, MR, Florida         1981-87           Chickillo, Tony, NT, Miami, Fla         1984-85           Chorovich, Dik, DT, Miami, Ohio         1960           Clark, Greg, LB, Arizona State         1991           Delung, Steve, RG, Bartucky         2002           Chardler, Seout, K. Te, Solona         2007           Chancey, Robert, RB, No College         1997, 2000           Chardl
Carr, Roger, WR, Louisiana Tech         1983         Davis, Greg, K, The Citadel.         1997           Carrington, Darren, S, Northern Arizona         1991-94         Davis, Harrison, WR, Virginia         1974           Carson, Leonardo, DT, Auburn         2001-03         Davis, Isaar, G, Arkansas         1994-97           Carsen, Leonardo, DT, Auburn         2001-03         Davis, Reviben, DT, North Carolina         1998-97           Carter, Mike, WR, Cal State-Sacramento         1972         Carter, Mike, WR, Cal State-Sacramento         1972           Carter, Wirgil, QB, Brigham Young         1975         Davis, Reviben, DT, North Carolina         1994-97           Castle, Eric, FS, Oregon         1993-96         Cesaire, Jacques, DE, So. Conn. State         2005-07           Charles, KW, Wisconsin         2007         Davis, Wardell, TE, Temple         1996           Chandler, Scott, TE, Iowa         2007         Day, Tom, DE, North Carolina A&T         1967           Chardler, Wes, WR, Florida         1981-87         Degan, Dick, LB, Long Beach State         1955-81           Chardler, Wes, WR, Saracuse         1987-89         Delure, Steve, K, Colorado State         1988-85           Chardler, Wes, WR, Miami, Ohio         1906         Delice, Steve, DE, Tennessee         1965-61           Chorovich, Dick, DT, Miami, Ohio         1906         <
Carrington, Darren, S, Northern Arizona 1991-94 Carson, Kern, HB, San Diego State 1965 Carson, Leonardo, DT, Auburn 2001-02 Carter, Mike, WR, Cal State-Sacramento 1972 Carter, Virgil, QB, Brigham Young 1975 Castillo, Luis, DE, Northwestern 2005-07 Castillo, Luis, DE, Northwestern 2005-07 Castillo, Luis, DE, Northwestern 2003-05 Castillo, Luis, DE, Northwestern 2003-07 Davis, Reagie, TE, Washington 1994-09 Davis, Reagie, TE, Washington 1994-00 Davis, Reagie, TE, Washington 1994-00 Davis, Reagie, TE, Washington 1998-06 Davis, Wayne, CB, Indiana 5tate 1985-86 Davis, Wayne, CB, Indiana 5tate 1994-06 Delien, Steve, ME, Indiana 5tate 1994-96 Delien, Steve, ME, Colorado State 1995-10 Delica, Steve, DE, Tennessee 1965-66 Delurinert, Charles, DT, Vandana 1960-61, 1963 Deluca, Sam, G, South Carolina 1960-61, 1963 Deluca, Sam, G, Sou
Carrington, Darren, S, Northern Arizona 1991-94 Carson, Kern, HB, San Diego State 1965 Carson, Leonardo, DT, Auburn 2001-02 Carter, Mike, WR, Cal State-Sacramento 1972 Carter, Virgil, QB, Brigham Young 1975 Castillo, Luis, DE, Northwestern 2005-07 Castillo, Luis, DE, Northwestern 2005-07 Castillo, Luis, DE, Northwestern 2003-05 Castillo, Luis, DE, Northwestern 2003-07 Davis, Reagie, TE, Washington 1994-09 Davis, Reagie, TE, Washington 1994-00 Davis, Reagie, TE, Washington 1994-00 Davis, Reagie, TE, Washington 1998-06 Davis, Wayne, CB, Indiana 5tate 1985-86 Davis, Wayne, CB, Indiana 5tate 1994-06 Delien, Steve, ME, Indiana 5tate 1994-96 Delien, Steve, ME, Colorado State 1995-10 Delica, Steve, DE, Tennessee 1965-66 Delurinert, Charles, DT, Vandana 1960-61, 1963 Deluca, Sam, G, South Carolina 1960-61, 1963 Deluca, Sam, G, Sou
Carson, Kern, HB, San Diego State         1965           Carson, Leonardo, DT, Auburn         2001-03           Carswell, Robert, S, Clemson         2001-02           Carter, Mike, WR, Cal State-Sacramento         1972           Carter, Wirgil, QB, Brigham Young         1975           Castillo, Luis, DE, Northwestern         2005-07           Castillo, Luis, DE, Northwestern         2005-07           Castle, Eric, FS, Oregon         1993-96           Cesaire, Jacques, DE, So. Conn. State         2003-07           Chambers, Chris, WR, Wisconsin         2007           Chandler, Scott, TE, Iowa         2007           Chandler, Wes, WR, Florida         1981-87           Charles, Mike, NT, Syracuse         1987-89           Charles, Mike, NT, Syracuse         1987-89           Charles, Mike, NT, Syracuse         1987-89           Chrovich, Dick, DT, Miami, Ghio         1966-61           Christie, Steve, K, William & Mary         2001-03           Claiborne, Robert, WR, San Diego State         1992           Clark, Wayne, QB,         194-97           United States International         197-73           Clark, Wayne, QB,         194-94-97           United States International         1970-73           Clark, Wayne, QB,         194-
Carson, Leonardo, DT, Auburn.         2001-03         Davis, Mike, SS, Colorado         1987           Carswell, Robert, S, Clemson.         2001-02         Davis, Reggie, TE, Washinigton         1999-97           Carter, Mike, WR, Cal State-Sacramento         1972         Davis, Reggie, TE, Washinigton         1999-97           Carter, Virgil, QB, Brigham Young         1975         Davis, Sammy, CB, Texas A&M.         2003-05           Castile, Eric, FS, Oregon.         1993-96         Davis, Wayne, CB, Indiana State         1985-86           Castle, Eric, FS, Oregon.         1993-96         Davis, Wendell, TE, Temple         1998           Cesaire, Jacques, DE, So. Conn. State         2003-07         Day, Tom, DE, North Carolina A&T         1967           Chambers, Chris, WR, Wisconsin.         2007         Dean, Fred, DE, Louisiana Tech         1975-81           Chancler, Scott, TE, Iowa         2007         Dean, Fred, DE, Louisiana Tech         1975-81           Chandler, Wes, WR, Florida         1981-87         DeLong, Steve, DE, Tennessee         1965-61           Charles, Mike, NT, Syracuse         1987-89         DeLong, Steve, DE, Tennessee         1965-71           Charles, Mike, NT, Syracuse         1987-89         DeLong, Steve, DE, Tennessee         1965-71           Chickillo, Tony, NT, Miami, Fla.         1984-85         DeLong, St
Carswell, Robert, S, Clemson         2001-02         Davis, Reggie, TE, Washington         1999-00           Carter, Mike, WR, Cal State-Sacramento         1972         Davis, Reuben, DT, North Carolina         1994-97           Carter, Virgil, QB, Brigham Young         1975         Davis, Reuben, DT, North Carolina         1994-97           Castillo, Luis, DE, Northwestern         2005-07         Davis, Wayne, CB, Indiana State         1985-86           Castle, Eric, FS, Oregon         1993-96         Davis, Wendell, TE, Temple         1998           Cesaire, Jacques, DE, So. Conn. State         2003-07         Dean, Fred, DE, Louisiana Tech         1975-81           Chancey, Robert, RB, No College         1997, 2000         Deal, Fred, DE, Louisiana Tech         1975-81           Chandler, Scott, TE, Iowa         2007         Deal, Fred, DE, Louisiana Tech         1976-80           Chandler, Scott, TE, Iowa         2007         Deal, Fred, DE, Louisiana Tech         1976-80           Chandler, Scott, TE, Iowa         2007         Deal, Fred, DE, Louisiana Tech         1976-81           Chandler, Wes, WR, Florida         1981-87         Dela, G. Kerey, K. Colorado State         1986-66           Charley, Wes, WR, Florida         1981-87         Deluca, Sara, G. South Carolina         1965-71           Chatman, Jacce, RB, Eastern Washington         2002-04
Carter, Mike, WR, Cal State-Sacramento.         1972         Davis, Reuben, DT, North Garolina         1994-97           Carter, Virgil, QB, Brigham Young         1975         Davis, Sammy, CB, Texas A&M.         2003-05           Castille, Luis, DE, Northwestern         2005-07         Davis, Wayne, CB, Indiana State         1985-86           Castle, Eric, FS, Oregon         1993-96         Davis, Wendell, TE, Temple         1998           Cesaire, Jacques, DE, So. Conn. State         2003-07         Day, Tom, DE, North Carolina A&T         1967           Chambers, Chris, WR, Wisconsin         2007         Dean, Fred, DE, Louisiana Tech         1975-81           Chancler, Scott, TE, Iowa         2007         Degan, Dick, LB, Long Beach State         1965-66           Chandler, Wes, WR, Florida         1981-87         DeLine, Steve, K, Colorado State         1986-86           Charles, Mike, NT, Syracuse         1987-89         DeLong, Steve, DE, Tennessee         1965-61           Chickillo, Tony, NT, Miami, Fla.         1984-85         DeLong, Steve, DE, Tennessee         1965-71           Chorovich, Dick, DT, Miami, Ohio         1960         Dennis, AI, G, Grambling         1973           Christie, Steve, K, William & Mary         2001-03         Dennis, AI, G, Grambling         1973           Clark, Greg, LB, Arizona State         1991
Carter, Virgil, QB, Brigham Young 1975 Castillo, Luis, DE, Northwestern 2005-07 Castle, Eric, FS, Oregon. 1993-96 Cesaire, Jacques, DE, So. Conn. State 2003-07 Chambers, Chris, WR, Wisconsin 2007 Chambers, Chris, WR, Wisconsin 2007 Chancey, Robert, RB, No College 1997, 2000 Chandler, Scott, TE, Iowa 2007 Chandler, Wes, WR, Florida 1981-87 Charler, Mike, NT, Syracuse 1987-89 Charles, Mike, NT, Syracuse 1987-89 Chickillo, Tony, NT, Miami, Fla. 1984-85 Chorovich, Dick, DT, Miami, Ohio 1960 Claphan, Sam, T, Oklahoma 1981-87 Clark, Greg, LB, Arizona State 1991 Clark, Howard, TE, Tenn-Chattanoga 1960-61 Clark, Wayne, CB, United States International 1970-73 Clark, Wayne, QB, United States International 1960 Collert, Dany, CB, Florida State 2001-03 Cloy, Tay, CB, Florida State 2001-03 Cloyd, Tay, CB, Florida State 2001-03 Clopher, Sam, T, Oklahoma 1981-87 Clark, Ransas 1994-96, 1998 Clary, Jeromey, T, Kansas State 2007 Cline, Doug, LB, Clemson 1960 Colbert, Danny, CB, Florida State 1998-90 Cody, Tay, CB, Florida State 2001-03 Colbert, Danny, CB, Florida State 1997-77 Clory, Tay, CB, Florida State 2001-03 Clophert, Danny, CB, Florida State 1998-90 Dorsey, Larry, WR, Tennessee State 1998 Dorsey, Larry, WR, Tennessee State 1998-70 Dorsey, Larry, WR, Tennessee State 1996-71 Dorsey, Larry, WR, Tennessee State 1997 Dorsey, Larry, WR, Tennessee State 1998-71 Dorsey, Larry, WR, Tennessee State 1996-71
Carter, Virgil, QB, Brigham Young 1975 Castillo, Luis, DE, Northwestern 2005-07 Castle, Eric, FS, Oregon. 1993-96 Cesaire, Jacques, DE, So. Conn. State 2003-07 Chambers, Chris, WR, Wisconsin 2007 Chambers, Chris, WR, Wisconsin 2007 Chancey, Robert, RB, No College 1997, 2000 Chandler, Scott, TE, Iowa 2007 Chandler, Wes, WR, Florida 1981-87 Charler, Mike, NT, Syracuse 1987-89 Charles, Mike, NT, Syracuse 1987-89 Chickillo, Tony, NT, Miami, Fla. 1984-85 Chorovich, Dick, DT, Miami, Ohio 1960 Claphan, Sam, T, Oklahoma 1981-87 Clark, Greg, LB, Arizona State 1991 Clark, Howard, TE, Tenn-Chattanoga 1960-61 Clark, Wayne, CB, United States International 1970-73 Clark, Wayne, QB, United States International 1960 Collert, Dany, CB, Florida State 2001-03 Cloy, Tay, CB, Florida State 2001-03 Cloyd, Tay, CB, Florida State 2001-03 Clopher, Sam, T, Oklahoma 1981-87 Clark, Ransas 1994-96, 1998 Clary, Jeromey, T, Kansas State 2007 Cline, Doug, LB, Clemson 1960 Colbert, Danny, CB, Florida State 1998-90 Cody, Tay, CB, Florida State 2001-03 Colbert, Danny, CB, Florida State 1997-77 Clory, Tay, CB, Florida State 2001-03 Clophert, Danny, CB, Florida State 1998-90 Dorsey, Larry, WR, Tennessee State 1998 Dorsey, Larry, WR, Tennessee State 1998-70 Dorsey, Larry, WR, Tennessee State 1996-71 Dorsey, Larry, WR, Tennessee State 1997 Dorsey, Larry, WR, Tennessee State 1998-71 Dorsey, Larry, WR, Tennessee State 1996-71
Castillo, Luis, DE, Northwestern         2005-07         Davis, Wayne, CB, Indiana State         1985-86           Castle, Eric, FS, Oregon         1993-96         Davis, Wayne, CB, Indiana State         1998           Cesaire, Jacques, DE, So. Conn. State         2003-07         Day, Tom, DE, North Carolina A&T         1997           Chambers, Chris, WR, Wisconsin         2007         Dean, Fred, DE, Louisiana Tech         1975-81           Chandler, Scott, TE, Iowa         2007         DeJurnett, Charles, DT, San Jose St         1976-80           Chandler, Wes, WR, Florida         1981-87         DeLine, Steve, K, Colorado State         1988           Charles, Mike, NT, Syracuse         1987-89         DeLong, Steve, DE, Tennessee         1965-71           Chatman, Jesse, RB, Eastern Washington         2002-04         Deluca, Sam, G, South Carolina         1960-61, 1963           Chickillo, Tony, NT, Miami, Fla.         1984-85         Demaree, Chris, DE, Kentucky         2002           Chorovich, Dick, DT, Miami, Ohio         1960         Dennis, AI, G, Grambling         1973           Christie, Steve, K, William & Mary         2001-03         Dennis, AI, G, Grambling         1973           Clark, Greg, LB, Arizona State         1991         Dentine, Tim, CB, Sam Houston State         1900           Clark, Wayne, E, Boby, QB, Houston         1906
Castle, Eric, FS, Oregon         1993-96         Davis, Wendell, TE, Temple         1998           Cesaire, Jacques, DE, So. Conn. State         2003-07         Day, Tom, DE, North Carolina A&T         1967           Chambers, Chris, WR, Wisconsin         2007         Dean, Fred, DE, Louisiana Tech         1975-81           Chandler, Scott, TE, Iowa         2007         Degan, Dick, LB, Long Beach State         1965-66           Chandler, Wes, WR, Florida         1981-87         DeLine, Steve, K. Colorado State         1988           Charles, Mike, NT, Syracuse         1987-89         DeLong, Steve, DE, Tennessee         1965-71           Chickillo, Tony, NT, Miami, Fla.         1984-85         Deluca, Sam, G, South Carolina         1960-61, 1963           Christie, Steve, K, William & Mary         2001-03         Dennis, Al, G, Grambling         1973           Christie, Steve, K, William & Mary         2001-03         Dennis, Al, G, Grambling         1984           Claiborne, Robert, WR, San Diego State         1992         Denton, Tim, CB, Sam Houston State         2000           Clark, Greg, LB, Arizona State         1991         Diaz-Infante, David, G, San Jose State         1987           Clark, Wayne, QB,         United States International         1970-73         DiGiacomo, Curt, G, Arizona         1986           Clark, Willie, CB, Notre Dame
Cesaire, Jacques, DE, So. Conn. State         2003-07         Day, Tom, DE, North Carolina A&T         1967           Chambers, Chris, WR, Wisconsin.         2007         Dean, Fred, DE, Louisiana Tech         1975-81           Chancler, Robert, RB, No College.         1997, 2000         Degan, Dick, LB, Long Beach State         1965-66           Chandler, Scott, TE, Iowa         2007         DeJurnett, Charles, DT, San Jose St.         1976-80           Chandler, Wes, WR, Florida         1981-87         DeLine, Steve, K, Colorado State         1988           Charles, Mike, NT, Syracuse         1987-89         DeLong, Steve, DE, Tennessee         1965-71           Chatman, Jesse, RB, Eastern Washington         2002-04         Deluca, Sam, G, South Carolina         1960-61, 1963           Chickillo, Tony, NT, Miami, Fla.         1984-85         Demaree, Chris, DE, Kentucky         2002           Chorovich, Dick, DT, Miami, Ohio.         1960         Dennis, Al, G, Grambling         1973           Christie, Steve, K, William & Mary         2001-03         Dennis, Al, G, Grambling         1973           Clark, Geg, LB, Arizona State         1991         Detwiler, Chuck, S, Utah State         1907-72           Clark, Howard, TE, Tenn-Chattanooga         1960-61         Dicus, Chuck, WR, Arkansas         1971-72           Clark, Wayne, QB,         Dirack, Chuck
Chambers, Chris, WR, Wisconsin.         2007         Dean, Fred, DE, Louisiana Tech         1975-81           Chancey, Robert, RB, No College.         1997, 2000         Degan, Dick, LB, Long Beach State         1965-66           Chandler, Scott, TE, Iowa         2007         DeJurnett, Charles, DT, San Jose St.         1976-80           Chardler, Wes, WR, Florida         1981-87         DeLong, Steve, DE, Tennessee.         1965-71           Chatman, Jesse, RB, Eastern Washington         2002-04         DeLong, Steve, DE, Tennessee.         1965-71           Chickillo, Tony, NT, Miami, Fla.         1984-85         DeLong, Steve, DE, Tennessee.         1965-71           Chorovich, Dick, DT, Miami, Ohio.         1960-61         Demaree, Chris, DE, Kentucky         2002           Chorovich, Dick, DT, Miami, Ohio.         1960         Dennis, Al, G, Grambling         1973           Claiborne, Robert, WR, San Diego State         1992         Dennis, Mike, CB, Wyoming         1984           Clark, Greg, LB, Arizona State         1991         Detwiler, Chuck, S, Utah State         1907-72           Clark, Greg, LB, Arizona State         1991         Diaz-Infante, David, G, San Jose State         1987           Clark, Wayne, QB,         Diiac, Chuck, WR, Arkansas.         1971-72           Diran, Jeromey, T, Kansas State         2007         Diigleann, Kris, G, I
Chancey, Robert, RB, No College.         1997, 2000         Degan, Dick, LB, Long Beach State         1965-66           Chandler, Scott, TE, Iowa         2007         DeJurnett, Charles, DT, San Jose St.         1976-80           Charles, Mike, NT, Syracuse         1981-87         DeLine, Steve, K, Colorado State         1988           Charles, Mike, NT, Syracuse         1987-89         DeLong, Steve, DE, Tennessee.         1965-71           Chitstillo, Tony, NT, Miami, Fla.         1984-85         Deluca, Sam, G, South Carolina.         1960-61, 1963           Chorovich, Dick, DT, Miami, Ohio.         1960         Dennis, Al, G, Grambling         1973           Christie, Steve, K, William & Mary.         2001-03         Dennis, Ali, G, Grambling         1973           Clark, Greg, LB, Arizona State         1992         Detwiler, Chuck, S, Utah State         1900           Clark, Howard, TE, Tenn-Chattanooga         1960-61         Dicus, Chuck, WR, Arkansas.         1971-72           Clark, Wayne, QB, United States International         1970-73         Dicigacomo, Curt, G, Arizona         1986           Clark, Willie, CB, Notre Dame.         1994-96, 1998         Dimry, Charles, CB, Nevada-Las Vegas.         1998-99           Clark, Willie, CB, Notre Dame.         1994-96, 1998         Dimry, Charles, CB, Nevada-Las Vegas.         1998-99           Clark, Willie,
Chancey, Robert, RB, No College.         1997, 2000         Degan, Dick, LB, Long Beach State         1965-66           Chandler, Scott, TE, Iowa         2007         DeJurnett, Charles, DT, San Jose St.         1976-80           Charles, Mike, NT, Syracuse         1981-87         DeLine, Steve, K, Colorado State         1988           Charles, Mike, NT, Syracuse         1987-89         DeLong, Steve, DE, Tennessee.         1965-71           Chitstillo, Tony, NT, Miami, Fla.         1984-85         Deluca, Sam, G, South Carolina.         1960-61, 1963           Chorovich, Dick, DT, Miami, Ohio.         1960         Dennis, Al, G, Grambling         1973           Christie, Steve, K, William & Mary.         2001-03         Dennis, Ali, G, Grambling         1973           Clark, Greg, LB, Arizona State         1992         Detwiler, Chuck, S, Utah State         1900           Clark, Howard, TE, Tenn-Chattanooga         1960-61         Dicus, Chuck, WR, Arkansas.         1971-72           Clark, Wayne, QB, United States International         1970-73         Dicigacomo, Curt, G, Arizona         1986           Clark, Willie, CB, Notre Dame.         1994-96, 1998         Dimry, Charles, CB, Nevada-Las Vegas.         1998-99           Clark, Willie, CB, Notre Dame.         1994-96, 1998         Dimry, Charles, CB, Nevada-Las Vegas.         1998-99           Clark, Willie,
Chandler, Scott, TE, Iowa         2007         DeJurnett, Charles, DT, San Jose St.         1976-80           Chandler, Wes, WR, Florida         1981-87         DeLine, Steve, K, Colorado State         1988           Charles, Mike, NT, Syracuse         1987-89         DeLong, Steve, DE, Tennessee         1965-71           Chatman, Jesse, RB, Eastern Washington         2002-04         Deluca, Sam, G, South Carolina         1960-61, 1963           Chickillo, Tony, NT, Miami, Fla.         1984-85         Demaree, Chris, DE, Kentucky         2002           Chorovich, Dick, DT, Miami, Ohio.         1960         Dennis, AI, G, Grambling         1973           Christie, Steve, K, William & Mary.         2001-03         Dennis, AI, G, Grambling         1973           Clark, Greg, Robert, WR, San Diego State         1992         Denton, Tim, CB, Sam Houston State         2000           Clark, Greg, LB, Arizona State         1991         Diaz-Infante, David, G, San Jose State         1987           Clark, Howard, TE, Tenn-Chattanooga         1960-61         Dicus, Chuck, WR, Arkansas         1971-72           Clark, Wayne, QB,         Diidian, Kris, G, Indiana         2003-07           Dirack, Willie, CB, Notre Dame         1994-96, 1998         Dimry, Charles, CB, Nevada-Las Vegas         1998-99           Clark, Willie, CB, Notre Dame         1994-96, 1998 <td< td=""></td<>
Chandler, Wes, WR, Florida         1981-87         DeLine, Steve, K, Colorado State         1988           Charles, Mike, NT, Syracuse         1987-89         DeLong, Steve, DE, Tennessee.         1965-71           Chickillo, Tony, NT, Miami, Fla.         1984-85         Demaree, Chris, DE, Kentucky         2002           Chorovich, Dick, DT, Miami, Ohio.         1960         Demaree, Chris, DE, Kentucky         2002           Christie, Steve, K, William & Mary         2001-03         Dennis, Al, G, Grambling         1973           Claiborne, Robert, WR, San Diego State         1992         Denton, Tim, CB, Sam Houston State         2000           Claphan, Sam, T, Oklahoma         1981-87         Detwiler, Chuck, S, Utah State         1970-72           Clark, Greg, LB, Arizona State.         1991         Diaz-Infante, David, G, San Jose State         1987           Clark, Howard, TE, TennChattanooga         1960-61         Dicus, Chuck, WR, Arkansas         1971-72           Dirk, Wayne, QB,         Dicus, Chuck, WR, Arkansas         1971-72           United States International         1970-73         DiGacomo, Curt, G, Arizona         1986           Clark, Willie, CB, Notre Dame         1994-96, 1998         Dimy, Charles, CB, Nevada-Las Vegas         1998-99           Clary, Jenney, T, Kansas State         2007         Dingle, Adrian, DE, Clemson
Charles, Mike, NT, Syracuse         1987-89         DeLong, Steve, DE, Tennessee.         1965-71           Charman, Jesse, RB, Eastern Washington         2002-04         Deluca, Sam, G, South Carolina.         1960-61, 1963           Chickillo, Tony, NT, Miami, Fla.         1984-85         Demaree, Chris, DE, Kentucky         2002           Chorovich, Dick, DT, Miami, Ohio.         1960         Dennis, Al, G, Grambling         1973           Christie, Steve, K, William & Mary.         2001-03         Dennis, Mike, CB, Wyoming         1984           Claiborne, Robert, WR, San Diego State         1992         Denton, Tim, CB, Sam Houston State         2000           Clark, Greg, LB, Arizona State.         1991         Detwiler, Chuck, S, Utah State         1970-72           Clark, Greg, LB, Arizona State.         1991         Dicus, Chuck, WR, Arkansas.         1971-72           Clark, Wayne, QB,         Dicus, Chuck, WR, Arkansas.         1971-72           United States International         1970-73         DiGiacomo, Curt, G, Arizona         1986           Clark, Willie, CB, Notre Dame.         1994-96, 1998         Dimy, Charles, CB, Nevada-Las Vegas.         1998-99           Clary, Jeromey, T, Kansas State         2007         Dingle, Adrian, DE, Clemson.         2000-04           Clay, John, T, Missouri.         1988         Dixon, Al, TE, Iowa State<
Chatman, Jesse, RB, Eastern Washington         2002-04         Deluca, Sam, G, South Carolina         1960-61, 1963           Chickillo, Tony, NT, Miami, Fla.         1984-85         Demaree, Chris, DE, Kentucky         2002           Chorovich, Dick, DT, Miami, Ohio.         1960         Dennis, Al, G, Grambling         1973           Christie, Steve, K, William & Mary.         2001-03         Dennis, Mike, CB, Wyoming         1984           Claiborne, Robert, WR, San Diego State         1992         Denton, Tim, CB, Sam Houston State         2000           Claphan, Sam, T, Oklahoma         1981-87         Detwiler, Chuck, S, Utah State         1970-72           Clark, Greg, LB, Arizona State         1991         Diaz-Infante, David, G, San Jose State         1987           Clark, Wayne, QB,         Dicus, Chuck, WR, Arkansas.         1971-72           Dicus, LB, Clemson.
Chickillo, Tony, NT, Miami, Fla.         1984-85         Demaree, Chris, DE, Kentucky         2002           Chorovich, Dick, DT, Miami, Ohio.         1960         Dennis, AI, G, Grambling         1973           Christie, Steve, K, William & Mary.         2001-03         Dennis, AI, G, Grambling         1973           Clark, Greg, Robert, WR, San Diego State         1992         Denton, Tim, CB, Sam Houston State         2000           Claphan, Sam, T, Oklahoma         1981-87         Detwiler, Chuck, S, Utah State         1970-72           Clark, Greg, LB, Arizona State         1991         Diaz-Infante, David, G, San Jose State         1987           Clark, Howard, TE, Tenn-Chattanooga         1960-61         Dicus, Chuck, WR, Arkansas.         1971-72           Clark, Wayne, QB,         Dirigle, Chuck, WR, Arkansas.         1971-72           Dirigle, CB, Notre Dame         1994-96, 1998         Dimry, Charles, CB, Nevada-Las Vegas         1998-99           Clark, Willie, CB, Notre Dame         1994-96, 1998         Dimry, Charles, CB, Nevada-Las Vegas         1998-99           Clark, Jeromey, T, Kansas State         2007         Dingle, Adrian, DE, Clemson         2000-04           Clatterbuck, Bobby, QB, Houston         1960         Dixon, AI, TE, Iowa State         1984-01           Clay, John, T, Missouri,         1988         Dixon, Gerald, LB, Sout
Chickillo, Tony, NT, Miami, Fla.         1984-85         Demaree, Chris, DE, Kentucky         2002           Chorovich, Dick, DT, Miami, Ohio.         1960         Dennis, AI, G, Grambling         1973           Christie, Steve, K, William & Mary.         2001-03         Dennis, AI, G, Grambling         1973           Clark, Greg, Robert, WR, San Diego State         1992         Denton, Tim, CB, Sam Houston State         2000           Claphan, Sam, T, Oklahoma         1981-87         Detwiler, Chuck, S, Utah State         1970-72           Clark, Greg, LB, Arizona State         1991         Diaz-Infante, David, G, San Jose State         1987           Clark, Howard, TE, Tenn-Chattanooga         1960-61         Dicus, Chuck, WR, Arkansas.         1971-72           Clark, Wayne, QB,         Dirigle, Chuck, WR, Arkansas.         1971-72           Dirigle, CB, Notre Dame         1994-96, 1998         Dimry, Charles, CB, Nevada-Las Vegas         1998-99           Clark, Willie, CB, Notre Dame         1994-96, 1998         Dimry, Charles, CB, Nevada-Las Vegas         1998-99           Clark, Jeromey, T, Kansas State         2007         Dingle, Adrian, DE, Clemson         2000-04           Clatterbuck, Bobby, QB, Houston         1960         Dixon, AI, TE, Iowa State         1984-01           Clay, John, T, Missouri,         1988         Dixon, Gerald, LB, Sout
Chorovich, Dick, DT, Miami, Ohio.         1960         Dennis, Al, G, Grambling         1973           Christie, Steve, K, William & Mary.         2001-03         Dennis, Alk, G, Grambling         1984           Claiborne, Robert, WR, San Diego State         1992         Denton, Tim, CB, Sam Houston State         2000           Claphan, Sam, T, Oklahoma         1981-87         Detwiler, Chuck, S, Utah State         1970-72           Clark, Greg, LB, Arizona State.         1991         Diaz-Infante, David, G, San Jose State         1987           Clark, Howard, TE, Tenn-Chattanooga         1960-61         Dicus, Chuck, WR, Arkansas         1971-72           Clark, Wayne, QB,         Dilman, Kris, G, Indiana         2003-07           United States International         1970-73         DiGacomo, Curt, G, Arizona         1986           Clark, Willie, CB, Notre Dame         1994-96, 1998         Dimry, Charles, CB, Nevada-Las Vegas         1998-99           Clary, Jeromey, T, Kansas State         2007         Dingle, Adrian, DE, Clemson         2000-04           Clatterbuck, Bobby, QB, Houston         1960         Dixon, AI, TE, Iowa State         1984           Clay, John, T, Missouri,         1988         Dixon, Gerald, LB, South Carolina         1998-01           Clayton, Carey, C, Texas-El Paso         2001         Dobbins, Tim, LB, Iowa State
Christie, Steve, K, William & Mary.         2001-03         Dennis, Mike, CB, Wyoming.         1984           Claiborne, Robert, WR, San Diego State         1992         Denton, Tim, CB, Sam Houston State         2000           Clark, Greg, LB, Arizona State.         1991         Detwiler, Chuck, S, Utah State         1970-72           Clark, Howard, TE, Tenn-Chattanooga         1960-61         Dicus, Chuck, WR, Arkansas.         1971-72           Clark, Wayne, QB,         Dicus, Chuck, WR, Arkansas.         1971-72           United States International         1970-73         DiGiacomo, Curt, G, Arizona         1986           Clark, Willie, CB, Notre Dame.         1994-96, 1998         Dimry, Charles, CB, Nevada-Las Vegas.         1998-99           Clark, Jeromey, T, Kansas State         2007         Dingle, Adrian, DE, Clemson.         2000-04           Claty, John, T, Missouri,         1988         Dixon, Al, TE, Iowa State         1984           Clay, John, T, Missouri,         1988         Dixon, Gerald, LB, South Carolina         1998-01           Clayton, Carey, C, Texas-El Paso.         2001         Dobbins, Tim, LB, Iowa State         2006-07           Cline, Doug, LB, Clemson.         1966         Dodge, Dedrick, S, Florida State         1998           Cocazzo, Joe, G, Michigan         1993-97         Domres, Marty, QB, Columbia. <td< td=""></td<>
Claiborne, Robert, WR, San Diego State         1992         Denton, Tim, CB, Sam Houston State         2000           Claphan, Sam, T, Oklahoma         1981-87         Detwiler, Chuck, S, Utah State         1970-72           Clark, Greg, LB, Arizona State.         1991         Diaz-Infante, David, G, San Jose State         1987-72           Clark, Howard, TE, Tenn-Chattanooga         1960-61         Dicus, Chuck, WR, Arkansas         1971-72           Clark, Wayne, QB,         Dicus, Chuck, WR, Arkansas         1971-72           United States International         1970-73         DiGiacomo, Curt, G, Arizona         1986           Clark, Willie, CB, Notre Dame         1994-96, 1998         Dimry, Charles, CB, Nevada-Las Vegas         1998-99           Clary, Jeromey, T, Kansas State         2007         Dingle, Adrian, DE, Clemson         2000-04           Claty, John, T, Missouri         1988         Dixon, AI, TE, Iowa State         1984           Clay, John, T, Missouri         1988         Dixon, Gerald, LB, South Carolina         1998-01           Clay, Dong, LB, Clemson         1966         Dodge, Dedrick, S, Florida State         1998           Coan, Bert, RR, Kansas         1962         Doerger, Jerry, T, Wisconsin         1985           Coczzo, Joe, G, Michigan         1993-97         Domres, Marty, QB, Columbia         1960-71 </td
Claphan, Sam, T, Oklahoma         1981-87         Detwiler, Chuck, S, Utah State         1970-72           Clark, Greg, LB, Arizona State         1991         Diaz-Infante, David, G, San Jose State         1987           Clark, Howard, TE, Tenn-Chattanooga         1960-61         Dicus, Chuck, WR, Arkansas.         1971-72           Clark, Wayne, QB, United States International         1970-73         DiGiacomo, Curt, G, Arizona         1986           Clark, Willie, CB, Notre Dame         1994-96, 1998         Dimry, Charles, CB, Nevada-Las Vegas         1998-99           Clark, Jeromey, T, Kansas State         2007         Dingle, Adrian, DE, Clemson         2000-04           Clatterbuck, Bobby, QB, Houston         1960         Dixon, AI, TE, Iowa State         1984-01           Clay, John, T, Missouri,         1988         Dixon, Gerald, LB, South Carolina         1998-01           Clayton, Carey, C, Texas-El Paso         2001         Dobbins, Tim, LB, Iowa State         2006-07           Cline, Doug, LB, Clemson         1966         Dodge, Dedrick, S, Florida State         1998           Cocozzo, Joe, G, Michigan         1993-97         Domres, Marty, QB, Columbia         1969-71           Cody, Tay, CB, Florida State         2001-03         Donnel, Ben DE, Vanderbilt         1960-77
Clark, Greg, LB, Arizona State.       1991       Diaz-Infante, David, G, San Jose State.       1987         Clark, Howard, TE, Tenn-Chattanooga       1960-61       Dicus, Chuck, WR, Arkansas.       1971-72         Clark, Wayne, QB,       Dicus, Chuck, WR, Arkansas.       1971-72         Dielman, Kris, G, Indiana       2003-07         Discacomo, Curt, G, Arizona       1986         Clark, Willie, CB, Notre Dame.       1994-96, 1998       Dimry, Charles, CB, Nevada-Las Vegas.       1998-99         Clary, Jeromey, T, Kansas State       2007       Dingle, Adrian, DE, Clemson.       2000-04         Clatterbuck, Bobby, QB, Houston       1960       Dixon, AI, TE, Iowa State       1984         Clay, John, T, Missouri,       1988       Dixon, Gerald, LB, South Carolina       1998-01         Clayton, Carey, C, Texas-El Paso       2001       Dobbins, Tim, LB, Iowa State       2006-07         Cline, Doug, LB, Clemson       1966       Dodge, Dedrick, S, Florida State       1998         Cocazzo, Joe, G, Michigan       1993-97       Domres, Marty, QB, Columbia       1969-71         Cody, Tay, CB, Florida State       2001-03       Donnell, Ben DE, Vanderbilt       1960         Colbert, Danny, CB, Tulsa       1974-76       Dorsey, Larry, WR, Tennessee State       1976-77
Clark, Greg, LB, Arizona State.       1991       Diaz-Infante, David, G, San Jose State.       1987         Clark, Howard, TE, Tenn-Chattanooga       1960-61       Dicus, Chuck, WR, Arkansas.       1971-72         Clark, Wayne, QB,       Dicus, Chuck, WR, Arkansas.       1971-72         Dielman, Kris, G, Indiana       2003-07         Discacomo, Curt, G, Arizona       1986         Clark, Willie, CB, Notre Dame.       1994-96, 1998       Dimry, Charles, CB, Nevada-Las Vegas.       1998-99         Clary, Jeromey, T, Kansas State       2007       Dingle, Adrian, DE, Clemson.       2000-04         Clatterbuck, Bobby, QB, Houston       1960       Dixon, AI, TE, Iowa State       1984         Clay, John, T, Missouri,       1988       Dixon, Gerald, LB, South Carolina       1998-01         Clayton, Carey, C, Texas-El Paso       2001       Dobbins, Tim, LB, Iowa State       2006-07         Cline, Doug, LB, Clemson       1966       Dodge, Dedrick, S, Florida State       1998         Cocazzo, Joe, G, Michigan       1993-97       Domres, Marty, QB, Columbia       1969-71         Cody, Tay, CB, Florida State       2001-03       Donnell, Ben DE, Vanderbilt       1960         Colbert, Danny, CB, Tulsa       1974-76       Dorsey, Larry, WR, Tennessee State       1976-77
Clark, Howard, TE, TennChattanooga       1960-61       Dicus, Chuck, WR, Arkansas       1971-72         Clark, Wayne, QB,
Clark, Wayne, QB, United States International         1970-73         Dielman, Kris, G, Indiana         2003-07           Clark, Willie, CB, Notre Dame.         1994-96, 1998         Dimry, Charles, CB, Nevada-Las Vegas.         1998-99           Clary, Jeromey, T, Kansas State         2007         Dimple, Adrian, DE, Clemson.         2000-04           Clatterbruck, Bobby, QB, Houston         1960         Dixon, Al, TE, Iowa State         1984           Clay, John, T, Missouri.         1988         Dixon, Gerald, LB, South Carolina         1998-01           Clayton, Carey, C, Texas-El Paso.         2001         Dobbins, Tim, LB, Iowa State         2006-07           Cline, Doug, LB, Clemson.         1966         Dodge, Dedrick, S, Florida State         1998           Coan, Bert, RB, Kansas.         1962         Doerger, Jerry, T, Wisconsin         1985           Cocozzo, Joe, G, Michigan         1993-97         Domres, Marty, QB, Columbia.         1969-71           Cody, Tay, CB, Florida State         2001-03         Donnell, Ben DE, Vanderbilt.         1960           Colbert, Danny, CB, Tulsa         1974-76         Dorsey, Larry, WR, Tennessee State         1976-77
United States International         1970-73         DiGiacomo, Curt, G, Arizona         1986           Clark, Willie, CB, Notre Dame.         1994-96, 1998         Dimry, Charles, CB, Nevada-Las Vegas         1998-99           Clary, Jeromey, T, Kansas State         2007         Dingle, Adrian, DE, Clemson         2000-04           Clatterbuck, Bobby, QB, Houston         1960         Dixon, AI, TE, Iowa State         1984           Clay, John, T, Missouri.         1988         Dixon, Gerald, LB, South Carolina         1998-01           Clayton, Carey, C, Texas-El Paso         2001         Dobbins, Tim, LB, Iowa State         2006-07           Cline, Doug, LB, Clemson         1966         Dodge, Dedrick, S, Florida State         1998           Cocazzo, Joe, G, Michigan         1993-97         Domres, Marty, QB, Columbia         1969-71           Cody, Tay, CB, Florida State         2001-03         Donnell, Ben DE, Vanderbilt         1960           Colbert, Danny, CB, Tulsa         1974-76         Dorsey, Larry, WR, Tennessee State         1976-77
Clark, Willie, CB, Notre Dame.       1994-96, 1998       Dimry, Charles, CB, Nevada-Las Vegas.       1998-99         Clary, Jeromey, T, Kansas State       2007       Dingle, Adrian, DE, Clemson.       2000-04         Clatterbuck, Bobby, QB, Houston       1960       Dixon, Al, TE, Iowa State       1984         Clay, John, T, Missouri,       1988       Dixon, Gerald, LB, South Carolina       1998-01         Clayton, Carey, C, Texas-El Paso       2001       Dobbins, Tim, LB, Iowa State       2006-07         Cline, Doug, LB, Clemson       1966       Dodge, Dedrick, S, Florida State       1998         Coan, Bert, RB, Kansas       1962       Doerger, Jerry, T, Wisconsin       1985         Cocozzo, Joe, G, Michigan       1993-97       Domres, Marty, QB, Columbia       1969-71         Cody, Tay, CB, Florida State       2001-03       Donnell, Ben DE, Vanderbilt       1960         Colbert, Danny, CB, Tulsa       1974-76       Dorsey, Larry, WR, Tennessee State       1976-77
Clary, Jeromey, T, Kansas State       2007       Dingle, Adrian, DE, Clemson.       2000-04         Clatterbuck, Bobby, QB, Houston       1960       Dixon, Al, TE, Iowa State       1984         Clay, John, T, Missouri,       1988       Dixon, Gerald, LB, South Carolina       1998-01         Clayton, Carey, C, Texas-El Paso       2001       Dobbins, Tim, LB, Iowa State       2006-07         Cline, Doug, LB, Clemson.       1966       Dodge, Dedrick, S, Florida State       1998         Coan, Bert, RB, Kansas.       1962       Doerger, Jerry, T, Wisconsin       1985         Cocozzo, Joe, G, Michigan       1993-97       Domres, Marty, QB, Columbia.       1969-71         Cody, Tay, CB, Florida State       2001-03       Donnell, Ben DE, Vanderbilt.       1960         Colbert, Danny, CB, Tulsa       1974-76       Dorsey, Larry, WR, Tennessee State       1976-77
Clary, Jeromey, T, Kansas State       2007       Dingle, Adrian, DE, Clemson.       2000-04         Clatterbuck, Bobby, QB, Houston       1960       Dixon, Al, TE, Iowa State       1984         Clay, John, T, Missouri,       1988       Dixon, Gerald, LB, South Carolina       1998-01         Clayton, Carey, C, Texas-El Paso       2001       Dobbins, Tim, LB, Iowa State       2006-07         Cline, Doug, LB, Clemson.       1966       Dodge, Dedrick, S, Florida State       1998         Coan, Bert, RB, Kansas.       1962       Doerger, Jerry, T, Wisconsin       1985         Cocozzo, Joe, G, Michigan       1993-97       Domres, Marty, QB, Columbia.       1969-71         Cody, Tay, CB, Florida State       2001-03       Donnell, Ben DE, Vanderbilt.       1960         Colbert, Danny, CB, Tulsa       1974-76       Dorsey, Larry, WR, Tennessee State       1976-77
Clatterbuck, Bobby, QB, Houston       1960       Dixon, AI, TE, Iowa State       1984         Clay, John, T, Missouri,       1988       Dixon, Gerald, LB, South Carolina       1998-01         Clayton, Carey, C, Texas-El Paso       2001       Dobbins, Tim, LB, Iowa State       2006-07         Cline, Doug, LB, Clemson.       1966       Dodge, Dedrick, S, Florida State       1998         Coan, Bert, RB, Kansas.       1962       Doerger, Jerry, T, Wisconsin       1985         Cocozzo, Joe, G, Michigan       1993-97       Domres, Marty, QB, Columbia       1969-71         Cody, Tay, CB, Florida State       2001-03       Donnell, Ben DE, Vanderbilt       1960         Colbert, Danny, CB, Tulsa       1974-76       Dorsey, Larry, WR, Tennessee State       1976-77
Clay, John, T, Missouri,     1988     Dixon, Gerald, LB, South Carolina     1998-01       Clayton, Carey, C, Texas-El Paso     2001     Dobbins, Tim, LB, Iowa State     2006-07       Cline, Doug, LB, Clemson     1966     Dodge, Dedrick, S, Florida State     1998-01       Coan, Bert, RB, Kansas     1962     Doerger, Jerry, T, Wisconsin     1985-00       Cocozzo, Joe, G, Michigan     1993-97     Domres, Marty, QB, Columbia     1969-71       Cody, Tay, CB, Florida State     2001-03     Donnell, Ben DE, Vanderbilt     1960       Colbert, Danny, CB, Tulsa     1974-76     Dorsey, Larry, WR, Tennessee State     1976-77
Clayton, Carey, C, Texas-El Paso       2001       Dobbins, Tim, LB, Iowa State       2006-07         Cline, Doug, LB, Clemson       1966       Dodge, Dedrick, S, Florida State       1998         Coan, Bert, RB, Kansas       1962       Doerger, Jerry, T, Wisconsin       1985         Cocozzo, Joe, G, Michigan       1993-97       Domres, Marty, QB, Columbia       1969-71         Cody, Tay, CB, Florida State       2001-03       Donnell, Ben DE, Vanderbilt       1960         Colbert, Danny, CB, Tulsa       1974-76       Dorsey, Larry, WR, Tennessee State       1976-77
Cline, Doug, LB, Clemson.       1966       Dodge, Dedrick, S, Florida State       1998         Coan, Bert, RB, Kansas.       1962       Doerger, Jerry, T, Wisconsin       1985         Cocozzo, Joe, G, Michigan       1993-97       Domres, Marty, QB, Columbia.       1969-71         Cody, Tay, CB, Florida State       2001-03       Donnell, Ben DE, Vanderbilt.       1960         Colbert, Danny, CB, Tulsa       1974-76       Dorsey, Larry, WR, Tennessee State       1976-77
Coan, Bert, RB, Kansas.       1962       Doerger, Jerry, T, Wisconsin       1985         Cocozzo, Joe, G, Michigan       1993-97       Domres, Marty, QB, Columbia.       1969-71         Cody, Tay, CB, Florida State       2001-03       Donnell, Ben DE, Vanderbilt.       1960         Colbert, Danny, CB, Tulsa       1974-76       Dorsey, Larry, WR, Tennessee State.       1976-77
Coan, Bert, RB, Kansas.       1962       Doerger, Jerry, T, Wisconsin       1985         Cocozzo, Joe, G, Michigan       1993-97       Domres, Marty, QB, Columbia.       1969-71         Cody, Tay, CB, Florida State       2001-03       Donnell, Ben DE, Vanderbilt.       1960         Colbert, Danny, CB, Tulsa       1974-76       Dorsey, Larry, WR, Tennessee State.       1976-77
Cocozzo, Joe, G, Michigan         1993-97         Domres, Marty, QB, Columbia.         1969-71           Cody, Tay, CB, Florida State         2001-03         Donnell, Ben DE, Vanderbilt.         1960           Colbert, Danny, CB, Tulsa         1974-76         Dorsey, Larry, WR, Tennessee State.         1976-77
Cody, Tay, CB, Florida Štate         2001-03         Donnell, Ben DE, Vanderbilt         1960           Colbert, Danny, CB, Tulsa         1974-76         Dorsey, Larry, WR, Tennessee State         1976-77
Colbert, Danny, CB, Tulsa
Colbert, Ecvis, 1, Mabain
Colo Fred C Manufand 1060 Douglass Bobby OR Vancas 107E
Cole, Fred, G, Maryland
Coleman, Andre, WR-KR, Kansas State
Coleman, Ben, T, Wake Forest
Coleman, Ben, T, Wake Forest
Coleman, Ben, T, Wake Forest2000Dove, Jerome, CB, Colorado State1977-80Coleman, Leonard, S, Vanderbilt1988Downing, Eric, DT, Syracuse2004
Coleman, Ben, T, Wake Forest2000Dove, Jerome, CB, Colorado State1977-80Coleman, Leonard, S, Vanderbilt1988Downing, Eric, DT, Syracuse2004Coleman, Marco, DE, Georgia Tech1996-98Dragon, Oscar, RB, Arizona State1972
Coleman, Ben, T, Wake Forest2000Dove, Jerome, CB, Colorado State1977-80Coleman, Leonard, S, Vanderbilt1988Downing, Eric, DT, Syracuse2004Coleman, Marco, DE, Georgia Tech1996-98Dragon, Oscar, RB, Arizona State1972Collins, Jim, ILB, Syracuse1989Duckworth, Bob, WR, Arkansas1982-84
Coleman, Ben, T, Wake Forest 2000 Dove, Jerome, CB, Colorado State 1977-80 Coleman, Leonard, S, Vanderbilt 1988 Downing, Eric, DT, Syracuse 2004 Coleman, Marco, DE, Georgia Tech. 1996-98 Dragon, Oscar, RB, Arizona State 1972 Collins, Jim, ILB, Syracuse 1989 Duckworth, Bob, WR, Arkansas 1982-84 Conway, Curtis, WR, Southern California 2000-02 Dufek, Joe, QB, Yale 1985
Coleman, Ben, T, Wake Forest2000Dove, Jerome, CB, Colorado State1977-80Coleman, Leonard, S, Vanderbilt1988Downing, Eric, DT, Syracuse2004Coleman, Marco, DE, Georgia Tech1996-98Dragon, Oscar, RB, Arizona State1972Collins, Jim, ILB, Syracuse1989Duckworth, Bob, WR, Arkansas1982-84
Coleman, Ben, T, Wake Forest 2000 Dove, Jerome, CB, Colorado State 1977-80 Coleman, Leonard, S, Vanderbilt 1988 Downing, Eric, DT, Syracuse 2004 Coleman, Marco, DE, Georgia Tech. 1996-98 Dragon, Oscar, RB, Arizona State 1972 Collins, Jim, ILB, Syracuse 1989 Duckworth, Bob, WR, Arkansas 1982-84 Conway, Curtis, WR, Southern California 2000-02 Dufek, Joe, QB, Yale 1985



Duncan, Leslie, CB, Jackson State	1964-70
Dunlap, Leonard, CB, North Texas	
Duren, Clarence, S, California	
Dwight, Tim, WR, Iowa	
Dyal, Mike, TE, Texas A&I	
Dyer, Ken, WR, Arizona State	1968
Dykes, Donald, CB, SE Louisiana	1982
_	
E	1000.00
Early, Quinn, WR, Iowa	
East, Ron, DT, Montana State	
Edwards, Cid, RB, Tennessee State	
Edwards, Donnie, LB, UCLA	
Edwards, Glen, FS, Florida A&M	
Edwards, Vernon, DE, Southern Methodist	
Egloff, Ron, TE, Wisconsin	
Ehin, Chuck, DE-NT, Brigham Young	
Elder, Donnie, CB, Memphis	. 1990-91
Elko, Bill, NT, Louisiana State	. 1983-84
Ellis, Allan, CB, UCLA.	
Ellis, Ed, T, Buffalo	. 2001-03
Ellison, 'OMar, WR, Florida State	
Engel, Greg, C, Illinois.	
Enis, Hunter, QB, Texas Christian Erickson, Bernard, LB, Abilene Christian	
Erlandson, Tom, LB, Washington State	
Estes, Don, G, Louisiana State	
Evans, Larry, LB, Mississippi College	
Everett, Jim, QB, Purdue	
F	
Faison, Earl, DE, Indiana	
Farley, Dick, S, Boston University	
Farr, Miller, CB, Wichita State	. 1965-66
Farris, John, G, San Diego State	. 1965-66
Farris, John, G, San Diego State Faucette, Chuck, ILB, Maryland	. 1965-66 . 1987-88
Farris, John, G, San Diego State	. 1965-66 . 1987-88 1985
Farris, John, G, San Diego State	. 1965-66 . 1987-88 1985 . 1999-00
Farris, John, G, San Diego State Faucette, Chuck, ILB, Maryland Faulkner, Chris, TE, Florida Fazande, Jermaine, RB, Oklahoma Feasel, Greg, T, Abilene Christian	. 1965-66 . 1987-88 1985 . 1999-00 1987
Farris, John, G, San Diego State Faucette, Chuck, ILB, Maryland Falkner, Chris, TE, Florida Fazande, Jermaine, RB, Oklahoma Feasel, Greg, T, Abilene Christian Fellows, Mark, OLB, Montana State	. 1965-66 . 1987-88 1985 . 1999-00 1987 . 1985-86
Farris, John, G, San Diego State Faucette, Chuck, ILB, Maryland Faulkner, Chris, TE, Florida Fazande, Jermaine, RB, Oklahoma Feasel, Greg, T, Abilene Christian Fellows, Mark, OLB, Montana State Fenner, Lane, WR, Florida State.	. 1965-66 . 1987-88 1985 . 1999-00 1987 . 1985-86 1968
Farris, John, G, San Diego State Faucette, Chuck, ILB, Maryland Falkner, Chris, TE, Florida Fazande, Jermaine, RB, Oklahoma Feasel, Greg, T, Abilene Christian Fellows, Mark, OLB, Montana State	. 1965-66 . 1987-88 1985 . 1999-00 1987 . 1985-86 1968 . 1969-70
Farris, John, G, San Diego State Faucette, Chuck, ILB, Maryland Faulkner, Chris, TE, Florida Fazande, Jermaine, RB, Oklahoma Feasel, Greg, T, Abilene Christian Fellows, Mark, OLB, Montana State Fenner, Lane, WR, Florida State Ferguson, Eugene, T, Norfolk State	. 1965-66 . 1987-88 1985 . 1999-00 1987 . 1985-86 1968 1969-70 1960
Farris, John, G, San Diego State Faucette, Chuck, ILB, Maryland Faulkner, Chris, TE, Florida Fazande, Jermaine, RB, Oklahoma Feasel, Greg, T, Abilene Christian Fellows, Mark, OLB, Montana State Fenner, Lane, WR, Florida State. Ferguson, Eugene, T, Norfolk State Ferguson, Howard, RB, No College Ferguson, Keith, DE, Ohio State Ferguson, Kevin, TE, Virginia.	. 1965-66 . 1987-88 1985 . 1999-00 1987 . 1985-86 1968 . 1969-70 1960 . 1981-85 1987
Farris, John, G, San Diego State Faucette, Chuck, ILB, Maryland Faulkner, Chris, TE, Florida Fazande, Jermaine, RB, Oklahoma Feasel, Greg, T, Abilene Christian Fellows, Mark, OLB, Montana State Fenner, Lane, WR, Florida State. Ferguson, Eugene, T, Norfolk State Ferguson, Howard, RB, No College Ferguson, Keith, DE, Ohio State Ferguson, Kevin, TE, Virginia. Ferrante, Orlando, G, Southern California	. 1965-66 . 1987-88 1985 . 1999-00 1987 . 1985-86 1968 1969-70 1960 . 1981-85 1987 . 1960-61
Farris, John, G, San Diego State Faucette, Chuck, ILB, Maryland Faulkner, Chris, TE, Florida Fazande, Jermaine, RB, Oklahoma Feasel, Greg, T, Abilene Christian Fellows, Mark, OLB, Montana State Fenner, Lane, WR, Florida State Ferguson, Eugene, T, Norfolk State Ferguson, Howard, RB, No College Ferguson, Keith, DE, Ohio State Ferguson, Keith, DE, Ohio State Ferguson, Kevin, TE, Virginia Ferrante, Orlando, G, Southern California Fetherston, Jim, LB, California	. 1965-66 . 1987-88 1985 . 1999-00 1987 . 1985-86 1968 1960-70 1960 1981-85 1987 1987 . 1960-61 . 1968-69
Farris, John, G, San Diego State Faucette, Chuck, ILB, Maryland Faulkner, Chris, TE, Florida Fazande, Jermaine, RB, Oklahoma Feasel, Greg, T, Abilene Christian Fellows, Mark, OLB, Montana State Fenner, Lane, WR, Florida State Ferguson, Eugene, T, Norfolk State Ferguson, Howard, RB, No College Ferguson, Keith, DE, Ohio State Ferguson, Kevin, TE, Virginia Fernarte, Orlando, G, Southern California Fetherston, Jim, LB, California Fields, Floyd, S, Arizona State	. 1965-66 . 1987-88 1985 . 1999-00 1987 . 1985-86 1968 . 1969-70 1960 . 1981-85 1987 . 1960-61 . 1968-69 . 1991-93
Farris, John, G, San Diego State Faucette, Chuck, ILB, Maryland Faulkner, Chris, TE, Florida Fazande, Jermaine, RB, Oklahoma Feasel, Greg, T, Abilene Christian Fellows, Mark, OLB, Montana State Fenner, Lane, WR, Florida State Ferguson, Eugene, T, Norfolk State Ferguson, Howard, RB, No College Ferguson, Keith, DE, Ohio State Ferguson, Kevin, TE, Virginia Ferrante, Orlando, G, Southern California Fetherston, Jim, LB, California Fields, Floyd, S, Arizona State Figaro, Cedric, ILB, Notre Dame	. 1965-66 . 1987-88 1985 . 1999-00 1987 . 1985-86 1969-70 1960 . 1981-85 1987 . 1960-61 . 1968-69 . 1991-93 . 1988-90
Farris, John, G, San Diego State Faucette, Chuck, ILB, Maryland Faulkner, Chris, TE, Florida Fazande, Jermaine, RB, Oklahoma Feasel, Greg, T, Abilene Christian Fellows, Mark, OLB, Montana State Fenner, Lane, WR, Florida State. Ferguson, Eugene, T, Norfolk State Ferguson, Howard, RB, No College Ferguson, Keith, DE, Ohio State Ferguson, Kevin, TE, Virginia. Ferrante, Orlando, G, Southern California Fetherston, Jim, LB, California Fields, Floyd, S, Arizona State Figaro, Cedric, ILB, Notre Dame Finneran, Gary, DT, Southern California	.1965-66 1987-88 1985 1999-00 1987 1985-86 1968 1960 1960 1960-61 1991-93 1991-93 1998-90 1960
Farris, John, G, San Diego State Faucette, Chuck, ILB, Maryland Faulkner, Chris, TE, Florida Fazande, Jermaine, RB, Oklahoma Feasel, Greg, T, Abilene Christian Fellows, Mark, OLB, Montana State Fenner, Lane, WR, Florida State Ferguson, Eugene, T, Norfolk State Ferguson, Howard, RB, No College Ferguson, Keith, DE, Ohio State Ferguson, Kevin, TE, Virginia. Ferrante, Orlando, G, Southern California Fetherston, Jim, LB, California Fields, Floyd, S, Arizona State Figaro, Cedric, ILB, Notre Dame Finneran, Gary, DT, Southern California Fisk, Jason, DT, Stanford.	.1965-66 .1987-88 
Farris, John, G, San Diego State Faucette, Chuck, ILB, Maryland Faulkner, Chris, TE, Florida Fazande, Jermaine, RB, Oklahoma Feasel, Greg, T, Abilene Christian Fellows, Mark, O.LB, Montana State Fenguson, Eugene, T, Norfolk State Ferguson, Eugene, T, Norfolk State Ferguson, Howard, RB, No College Ferguson, Keith, DE, Ohio State Ferguson, Kevin, TE, Virginia Fernerane, Orlando, G, Southern California Fetherston, Jim, LB, California Fields, Floyd, S, Arizona State Figaro, Cedric, ILB, Notre Dame Finneran, Gary, DT, Southern California Fisk, Jason, DT, Stanford Fitzkee, Scott, WR, Penn State	.1965-66 1987-88 
Farris, John, G, San Diego State Faucette, Chuck, ILB, Maryland Faulkner, Chris, TE, Florida Fazande, Jermaine, RB, Oklahoma Feasel, Greg, T, Abilene Christian Fellows, Mark, OLB, Montana State Fenner, Lane, WR, Florida State. Ferguson, Eugene, T, Norfolk State Ferguson, Howard, RB, No College Ferguson, Keith, DE, Ohio State Ferguson, Kevin, TE, Virginia. Ferrante, Orlando, G, Southern California Fetherston, Jim, LB, California Fields, Floyd, S, Arizona State Figaro, Cedric, ILB, Notre Dame Finneran, Gary, DT, Southern California Fisk, Jason, DT, Stanford. Fitzkee, Scott, WR, Penn State FitzPatrick, James, T, Southern California	.1965-66 .1987-88
Farris, John, G, San Diego State Faucette, Chuck, ILB, Maryland Faukher, Chris, TE, Florida Fazande, Jermaine, RB, Oklahoma Feasel, Greg, T, Abilene Christian Fellows, Mark, OLB, Montana State Fenner, Lane, WR, Florida State Ferguson, Eugene, T, Norfolk State Ferguson, Howard, RB, No College Ferguson, Keith, DE, Ohio State Ferguson, Kevin, TE, Virginia Ferrante, Orlando, G, Southern California Fetherston, Jim, LB, California Fields, Floyd, S, Arizona State Figaro, Cedric, ILB, Notre Dame Finneran, Gary, DT, Southern California Fisk, Jason, DT, Stanford. Fitzkee, Scott, WR, Penn State FitzPatrick, James, T, Southern California Flanagan, Ed, C, Purdue	.1965-66 1987-88 1989-00 1987 .1985-86 1968-70 .1969-70 .1969-70 .1981-85 1987 .1960-61 .1991-93 .1988-90 1960 .2002-04 .1986-89 .1986-89 .1986-89 .1975-76
Farris, John, G, San Diego State Faucette, Chuck, ILB, Maryland Faulkner, Chris, TE, Florida Fazande, Jermaine, RB, Oklahoma Feasel, Greg, T, Abilene Christian Fellows, Mark, OLB, Montana State Fenner, Lane, WR, Florida State. Ferguson, Eugene, T, Norfolk State Ferguson, Howard, RB, No College Ferguson, Keith, DE, Ohio State Ferguson, Kevin, TE, Virginia. Ferrante, Orlando, G, Southern California Fetherston, Jim, LB, California Fields, Floyd, S, Arizona State Figaro, Cedric, ILB, Notre Dame Finneran, Gary, DT, Southern California Fisk, Jason, DT, Stanford. Fitzkee, Scott, WR, Penn State FitzPatrick, James, T, Southern California Flanagan, Ed, C, Purdue Fletcher, Chris, S, Temple	.1965-66 .1987-88
Farris, John, G, San Diego State Faucette, Chuck, ILB, Maryland Faukher, Chris, TE, Florida Fazande, Jermaine, RB, Oklahoma Feasel, Greg, T, Abilene Christian Fellows, Mark, OLB, Montana State Fenner, Lane, WR, Florida State Ferguson, Eugene, T, Norfolk State Ferguson, Howard, RB, No College Ferguson, Keith, DE, Ohio State Ferguson, Kevin, TE, Virginia Ferrante, Orlando, G, Southern California Fetherston, Jim, LB, California Fields, Floyd, S, Arizona State Figaro, Cedric, ILB, Notre Dame Finneran, Gary, DT, Southern California Fisk, Jason, DT, Stanford. Fitzkee, Scott, WR, Penn State FitzPatrick, James, T, Southern California Flanagan, Ed, C, Purdue	.1965-66 1987-88
Farris, John, G, San Diego State Faucette, Chuck, ILB, Maryland Faulkner, Chris, TE, Florida Fazande, Jermaine, RB, Oklahoma Feasel, Greg, T, Abilene Christian Fellows, Mark, OLB, Montana State Fenner, Lane, WR, Florida State Ferguson, Eugene, T, Norfolk State Ferguson, Howard, RB, No College Ferguson, Keith, DE, Ohio State Ferguson, Keith, DE, Ohio State Ferguson, Keith, DE, Ohio State Ferguson, Keyin, TE, Virginia. Ferrante, Orlando, G, Southern California Fetherston, Jim, LB, California Fields, Floyd, S, Arizona State Figaro, Cedric, ILB, Notre Dame Finneran, Gary, DT, Southern California Fisk, Jason, DT, Stanford. Fitzkee, Scott, WR, Penn State FitzPatrick, James, T, Southern California Flanagan, Ed, C, Purdue Fletcher, Chris, S, Temple Fletcher, Jamar, CB, Wisconsin	.1965-66 1987-88
Farris, John, G, San Diego State Faucette, Chuck, ILB, Maryland Faulkner, Chris, TE, Florida Fazande, Jermaine, RB, Oklahoma Feasel, Greg, T, Abilene Christian Fellows, Mark, OLB, Montana State Fenner, Lane, WR, Florida State Fernguson, Eugene, T, Norfolk State Ferguson, Howard, RB, No College Ferguson, Keith, DE, Ohio State Ferguson, Kevin, TE, Virginia Ferrante, Orlando, G, Southern California Fetherston, Jim, LB, California Fields, Floyd, S, Arizona State Figaro, Cedric, ILB, Notre Dame Finneran, Gary, DT, Southern California Fisk, Jason, DT, Stanford. Fitzkee, Scott, WR, Penn State FitzPatrick, James, T, Southern California Flanagan, Ed, C, Purdue Fletcher, Chris, S, Temple Fletcher, Terrell, RB, Wisconsin Fletck, Tom, QB, Washington Florence, Drayton, CB, Tuskegee.	.1965-66 .1987-88
Farris, John, G, San Diego State Faucette, Chuck, ILB, Maryland Faulkner, Chris, TE, Florida Fazande, Jermaine, RB, Oklahoma Feasel, Greg, T, Abilene Christian Fellows, Mark, OLB, Montana State Fenner, Lane, WR, Florida State Ferguson, Eugene, T, Norfolk State Ferguson, Howard, RB, No College Ferguson, Keith, DE, Ohio State Filds, Floyd, S, Arizona State Filds, James, D, Suthern California Filanagan, Ed, C, Purdue Fletcher, Chris, S, Temple Fletcher, Chris, S, Temple Fletcher, Terrell, RB, Wisconsin Flick, Tom, QB, Washington Florence, Drayton, CB, Tuskegee Flowers, Charlie, RB, Mississippi	.1965-66 1987-88
Farris, John, G, San Diego State Faucette, Chuck, ILB, Maryland Faulkner, Chris, TE, Florida Fazande, Jermaine, RB, Oklahoma Feasel, Greg, T, Abilene Christian. Fellows, Mark, O.I.B, Montana State Fenguson, Eugene, T, Norfolk State Ferguson, Eugene, T, Norfolk State Ferguson, Howard, RB, No College Ferguson, Keith, DE, Ohio State Ferguson, Kevin, TE, Virginia. Ferrante, Orlando, G, Southern California Fetherston, Jim, LB, California. Fields, Floyd, S, Arizona State Figaro, Cedric, ILB, Notre Dame Finneran, Gary, DT, Southern California Fisk, Jason, DT, Stanford. Fitzkee, Scott, WR, Penn State FitzPatrick, James, T, Southern California Flanagan, Ed, C, Purdue Fletcher, Jamar, CB, Wisconsin Fletcher, Jamar, CB, Wisconsin Fletcher, Terrell, RB, Wisconsin Florence, Drayton, CB, Tuskegee. Flowers, Charlie, RB, Mississispii Floyd, Eric, OL, Auburn	.1965-66 1987-88
Farris, John, G, San Diego State Faucette, Chuck, ILB, Maryland Faukher, Chris, TE, Florida Fazande, Jermaine, RB, Oklahoma Feasel, Greg, T, Abilene Christian Fellows, Mark, OLB, Montana State Fenner, Lane, WR, Florida State. Ferguson, Eugene, T, Norfolk State Ferguson, Howard, RB, No College Ferguson, Keith, DE, Ohio State Ferguson, Kevin, TE, Virginia. Ferrante, Orlando, G, Southern California Fetherston, Jim, LB, California Fields, Floyd, S, Arizona State Figaro, Cedric, ILB, Notre Dame Finneran, Gary, DT, Southern California Fisk, Jason, DT, Stanford. Fitzkee, Scott, WR, Penn State FitzPatrick, James, T, Southern California Flanagan, Ed, C, Purdue Fletcher, Chris, S, Temple Fletcher, Jamar, CB, Wisconsin Fletcher, Terrell, RB, Wisconsin Flick, Tom, QB, Washington Florence, Drayton, CB, Tuskegee. Flowers, Charlie, RB, Missispip Floyd, Eric, OL, Auburn Floyd, John, WR, NE Louisiana	.1965-66 .1987-88
Farris, John, G, San Diego State Faucette, Chuck, ILB, Maryland Faukher, Chris, TE, Florida Fazande, Jermaine, RB, Oklahoma Feasel, Greg, T, Abilene Christian Fellows, Mark, OLB, Montana State Fenner, Lane, WR, Florida State Fernguson, Eugene, T, Norfolk State Ferguson, Howard, RB, No College Ferguson, Keith, DE, Ohio State Ferguson, Kevin, TE, Virginia Ferrante, Orlando, G, Southern California Fetherston, Jim, LB, California Fields, Floyd, S, Arizona State Figaro, Cedric, ILB, Notre Dame Finneran, Gary, DT, Southern California Fisk, Jason, DT, Stanford. Fitzkee, Scott, WR, Penn State FitzPatrick, James, T, Southern California Fletcher, Chris, S, Temple Fletcher, Jamar, CB, Wisconsin Fletcher, Terrell, RB, Wisconsin Flick, Tom, QB, Washington Floyd, John, WR, NE Louisiana Floyd, Malcom, WR, Wyoming. 2004	.1965-66 1987-88
Farris, John, G, San Diego State Faucette, Chuck, ILB, Maryland Faulkner, Chris, TE, Florida Fazande, Jermaine, RB, Oklahoma Feasel, Greg, T, Abilene Christian Fellows, Mark, OLB, Montana State Fenner, Lane, WR, Florida State Ferguson, Eugene, T, Norfolk State Ferguson, Howard, RB, No College Ferguson, Keith, DE, Ohio State Figaro, Cedric, ILB, Notre Dame Filads, Floyd, Jan, DE, Stanford. Fitzkee, Scott, WR, Penn State FitzPatrick, James, T, Southern California Flanagan, Ed, C, Purdue Fletcher, Chris, S, Temple Fletcher, Chris, S, Temple Fletcher, Chris, S, Temple Fletcher, Chris, S, Temple Fletcher, Daw, WB, Wisconsin Flick, Tom, QB, Washington Florence, Drayton, CB, Tuskegee. Flowers, Charlie, RB, Mississippi Floyd, John, WR, NE Louisiana Floyd, Malcom, WR, Wyoming. 2004 Floyd, Victor, RB, Florida State.	.1965-66 1987-8819851985 1999-001987 1985-8619601960196019601960196019601960196019601960196019601960196019601960196019601960196019601960196019601960196019601960196019601979-801989
Farris, John, G, San Diego State Faucette, Chuck, ILB, Maryland Faukher, Chris, TE, Florida Fazande, Jermaine, RB, Oklahoma Feasel, Greg, T, Abilene Christian Fellows, Mark, O.I.B, Montana State Fenner, Lane, WR, Florida State Ferguson, Eugene, T, Norfolk State Ferguson, Eugene, T, Norfolk State Ferguson, Keith, DE, Ohio State Ferguson, Kevin, TE, Virginia Ferrante, Orlando, G, Southern California Fetherston, Jim, LB, California Fields, Floyd, S, Arizona State Figaro, Cedric, ILB, Notre Dame Finneran, Gary, DT, Southern California Fisk, Jason, DT, Stanford Fitzkee, Scott, WR, Penn State FitzPatrick, James, T, Southern California Flanagan, Ed, C, Purdue Fletcher, Chris, S, Temple Fletcher, Jamar, CB, Wisconsin Fletcher, Terrell, RB, Wisconsin Flick, Tom, QB, Washington Florence, Drayton, CB, Tuskegee Flowers, Charlie, RB, Mississippi Floyd, John, WR, NE Louisiana Floyd, John, WR, W, Wyoming. Floyd, Victor, RB, Florida State. Flutie, Darren, WR, Boston College	.1965-66 1987-88
Farris, John, G, San Diego State Faucette, Chuck, ILB, Maryland Faulkner, Chris, TE, Florida Fazande, Jermaine, RB, Oklahoma Feasel, Greg, T, Abilene Christian Fellows, Mark, OLB, Montana State Fenner, Lane, WR, Florida State Ferguson, Eugene, T, Norfolk State Ferguson, Howard, RB, No College Ferguson, Keith, DE, Ohio State Figaro, Cedric, ILB, Notre Dame Filads, Floyd, Jan, DE, Stanford. Fitzkee, Scott, WR, Penn State FitzPatrick, James, T, Southern California Flanagan, Ed, C, Purdue Fletcher, Chris, S, Temple Fletcher, Chris, S, Temple Fletcher, Chris, S, Temple Fletcher, Chris, S, Temple Fletcher, Daw, WB, Wisconsin Flick, Tom, QB, Washington Florence, Drayton, CB, Tuskegee. Flowers, Charlie, RB, Mississippi Floyd, John, WR, NE Louisiana Floyd, Malcom, WR, Wyoming. 2004 Floyd, Victor, RB, Florida State.	.1965-66 .1987-88

Fonoti, Toniu, G, Nebraska Fontenot, Al, DE, Baylor Ford, Fred, RB, Cal Poly-SLO Forsberg, Fred, LB, Washington Fortin, Roman, OL, San Diego State Fortune, Hosea, WR, Rice Foster, Gene, RB, Arizona State Fouts, Dan, QB, Oregon Fox, Tim, S, Ohio State Fox, Tim, S, Ohio State Frazier, Wayne, C, Auburn Frazier, Wayne, C, Auburn Frazier, Willie, TE, Arkansas-Pine Bluff Freitas, Jesse, QB, San Diego State Friesz, John, QB, Idaho Fritsch, Toni, K. No College Fuller, James, S, Portland State Fuller, Joe, CB, Northern Iowa Fuller, Mike, S, Auburn Fuller, Wilke, S, Auburn	
G	
Gaffney, Jeff, K, Virginia	1987
Gagliano, Bob, QB, Utah State	
Gaiter, Tony, WR-KR, Miami, Fla	
Gambol, Chris, T, Iowa	1988
Gannon, Chris, TE, SW Louisiana	
Gardner, Carwell, FB, Louisville	
Garmon, Kelvin, G, Baylor	
Garner, Bob, CB, Fresno State	
Garrett, Mike, RB, Southern California	
Garrison, Gary, SE, San Diego State	
Gates, Antonio, TE, Kent State	
Gay, Blenda, DE, Fayetteville State	1974
Gayle, Shaun, SS, Ohio State	
Gaylor, Trevor, WR, Miami, Ohio	
Gbaja-Biamila, Akbar, LB, San Diego State	
Gerela, Roy, K, New Mexico	
Gibson, Claude, CB, North Carolina State	
Gibson, Dennis, LB, Iowa State	
Gilbert, Gale, QB, California	
Gillett, Fred, LB, Cal State Los Angeles	1962
Gillette, Walker, WR, Richmond	
Gilliam, Dondre, WR, Millersville, Pa	
Gissinger, Andrew, T, Syracuse	
Glenn, Vencie, FS, Indiana State	
Gob, Art, LB, Pittsburgh	
Godfrey, Randall, LB, Georgia	
Goeas, Leo, T, Hawaii.	
Goebel, Joe, C, UCLA	1987
Goff, Mike, G, Iowa	2004-07
Goff, Willard, DE, West Texas State	
Gofourth, Derrel, G, Oklahoma State	
Gogan, Kevin, G, Washington	
Goode, Don, LB, Kansas	
Goodspeed, Joey, FB, Notre Dame	
Gordon, Cletis, CB, Jackson State	2006-07
Gordon, Darrien, CB, Stanford	
Gordon, Dick, WR, Michigan State	
Gordon, Dwayne, LB, New Hampshire	
Gordon, Ira, T, Kansas State	
Gouveia, Kurt, LB, Brigham Young Graham, DeMingo, G, Hofstra	
Graham, Jeff, WR, Ohio State	



	· ·
Graham, Kenny, S, Washington State	Holohan, Pete, TE, Notre Dame
Graham, Tom, LB, Oregon	Holt, Harry, TE, Arizona
Grannell, Dave, TE, Arizona State	Hoopes, Mitch, P, Arizona
Grant, Wes, DE, UCLA	Hoppes, Darrell, CB, Southern California
Grayson, David Jr., LB, Fresno State	Horn, Bob, MLB, Oregon State
Green, Mike, LB, Oklahoma State	Horn, Don, QB, San Diego State
Greene, Ken, S, Washington State	Horton, Bob, LB, Boston University
Greene, Tom, QB, Holy Cross	House, Kevin, CB, South Carolina
Gregor, Bob, S, Washington State	Houston, Bobby, LB, North Carolina State
Gregory, Steve, CB, Syracuse	Howard, Bob, CB, San Diego State
Griffin, Jim, DT, Grambling	Howard, Joey, T, Tennessee
Griggs, David, OLB, Virginia	Hubbert, Brad, RB, Arizona
Gross, George, DT, Auburn	Hudson, Bill, DT, Clemson
Grossman, Burt, DE, Pittsburgh. 1989-93	Hudson, Mike, S, Oklahoma State
Gruneisen, Sam, C, Villanova	Hudson, Richard, T, Memphis. 1962
Guendling, Mike, OLB, Northwestern	Huey, Gene, WR, Wyoming
Guthrie, Keith, NT, Texas A&M	Humiston, Mike, ILB, Weber State
	Humphrey, Deon, LB, Florida State
Н	Humphries, Stan, QB, NE Louisiana
Hadl, John, QB, Kansas	Hunter, Daniel, CB, Henderson State1986-87
Hagood, Rickey, NT, South Carolina	Hutcherson, Ken, LB, Livingston, Ala
Hall, Courtney, C, Rice	
Hall, Delton, S, Clemson	I-J
Hallen, Bob, G, Kent State	
	llesic, Hank, P, No College
Hamilton, Michael, LB, North Carolina A&T	Jackson, Bernard, CB, Washington State
Hand, Norman, DT, Mississippi	Jackson, Bob, FB, New Mexico State
Hand, Omari, DE, Tennessee2003	Jackson, Earnest, RB, Texas A&M
Harbaugh, Jim, QB, Michigan	Jackson, Greg, S, Louisiana State
Hardaway, Milton, T, Oklahoma State	Jackson, Jeff, LB, Auburn
Harden, Čedric, DE, Florida A&M	Jackson, John, OL, Eastern Kentucky
Hardison, Dee, DE, North Carolina	Jackson, Vincent, WR, Northern Colorado 2005-07
Hardwick, Nick, C, Purdue	Jacox, Kendyl, OL, Kansas State
Hardy, Kevin, DT, Notre Dame	Jacquet, Nate, WR-PR, San Diego State
Harmon, Ronnie, RB, Iowa	James, Lionel, RB-KR, Auburn
Harper, Dwayne, CB, South Carolina State 1994-98	James, Toran, LB, North Carolina A&T
Harrington, LaRue, RB, Norfolk State1980	Jammer, Quentin, CB, Texas
Harris, Dick, CB, McNeese State	Jefferson, John, WR, Arizona State
Harris, Derrick, FB, Miami, Fla	Jefferson, Shawn, WR, Central Florida 1991-95
Harris, James, QB, Grambling	Jeffrey, Neal, QB, Baylor
Harris, Margues, LB, Southern Utah 2005-07	Jenkins, DeRon, CB, Tennessee
Harris, Walter, S, Stanford	Jenkins, Keyvan, RB, Nevada-Las Vegas
Harrison, Lloyd, CB, North Carolina State	Jenkins, Ronney, RB-KR, Northern Arizona
Harrison, Rodney, S, Western Illinois	Jodat, Jim, RB, Carthage, Wis
Hart, Clinton, S, Central Florida CC	Johnson, AJ, CB, SW Texas State
Hartley, Frank, TE, Illinois	Johnson, Gary, DT, Grambling
Harvey, Richard, LB, Tulane	Johnson, James, LB, San Diego State
Haskins, Jon, LB, Stanford	Johnson, Leon, RB, North Carolina
Hatcher, Armon, S, Oregon State	Johnson, Pete, FB, Ohio State
Hawkins, Andy, OLB, Texas A&I	Johnson, Raylee, DE, Arkansas 1993-99, 2001-03
Hayden, Aaron, RB, Tennessee	Johnson, Trumaine, WR, Grambling
Hayes, Luther, SE, Southern California	Joiner, Charlie, WR, Grambling
Hayes, Tom, CB, San Diego State	Jonassen, Eric, T, Bloomsburg, Pa
Heiden, Steve, TE, South Dakota State	Jones, Anthony, TE, Wichita State
Henderson, Reuben, CB, San Diego State	Jones, Charlie, WR, Fresno State
Henderson, Wyatt, CB, Fresno State	Jones, Clint, RB, Michigan State
Hendrickson, Steve, HB-LB, California1990-94	Jones, Curtis, G, Missouri
Hendrix, David, S, Georgia Tech	Jones, Freddie, TE, North Carolina
Hendy, John, CB, Long Beach State	Jones, Deacon DE, South Carolina State 1972-73
Henning, Dan, QB, William & Mary	Jones, Harris, G, Johnson C. Smith
Herrmann, Mark, QB, Purdue	Jones, Leroy, DE, Norfolk State
Hill, Eric, LB, Louisiana State	Jones, Ray, CB, Southern, La
Hill, Jim, S, Texas A&I	Jones, Reggie, WR, Louisiana State
Hinkle, George, DT, Arizona	Jordan, Leander, T, Indiana, Pa
Hoey, George, CB, Michigan	Jue, Bhawoh, FS, Penn State2005-06
Holecek, John, LB, Illinois	
Holiday, Ron, WR, Pittsburgh1973	K
Holland, Jamie, WR, Ohio State	
	Kaeding, Nate, K, Iowa
Holmes, Robert, RB, Southern, La	Kaeding, Nate, K, Iowa



Kay, Bill, CB, Purdue	1984
Keathley, Michael, G, Texas Christian	
Keckin, Val, QB, Southern Mississippi	
Kelcher, Louie, DT, Southern Methodist	
Kelley, Mike, QB, Georgia Tech	
Kemp, Jack, QB, Occidental	
Kempinski, Charles, G, Mississippi	
Keys, Tyrone, DE, Mississippi State	
Kidd, John, P, Northwestern.	
Kiel, Terrence, S, Texas A&M	
Kinderman, Keith, RB, Florida State	
Kindig, Howard, DE, Cal State-Los Angeles	
King, David, CB, Auburn	
King, Linden, LB, Colorado State	
Kirk, Randy, LB, San Diego State	
Kirner, Gary, T, Southern California	
Klein, Bob, TE, Southern California	
Klotz, Jack, DT, Penn Military	
Kocourek, Dave, TE, Wisconsin	
Kompara, John, DT, South Carolina	
Kowalski, Gary, T, Boston College	
Kramer, Erik, QB, North Carolina State	
Krause, Ryan, TE, Nebraska-Omaha	
, , , ,	
L	
Lachey, Jim, T, Ohio State	1985-87
Ladd, Ernie, DT, Grambling	1961-65
Laing, Aaron, TE, New Mexico State	1994
Laird, Bruce, S, American International,	
Mass	1982-83
Lane, Bob, LB, Baylor	
Laraba, Bob, QB-LB, Texas Western	
Laslavic, Jim, MLB, Penn State 197	8, 1980-81
Lassiter, Kwamie, S, Kansas	2003
Latzke, Paul, C, Pacific	
Laufenberg, Babe, QB, Indiana	
Layne, George, FB, Texas Christian	
Lazetich, Pete, LB, Stanford	
Leaf, Ryan, QB, Washington State	
Leber, Ben, LB, Kansas State	
Lee, John, DT, Nebraska	
Lee, Lloyd, S, Dartmouth	
Lee, Mike, LB, Nevada-Las Vegas	
Lee, Shawn, DT, North Alabama	
Lekkerkerker, Cory, T, California-Davis	
Lenkaitis, Bill, G, Penn State	
Lenkaitis, Bill, G, Penn State Leonard, Jim, G, Santa Clara	1968-70
Leonard, Jim, G, Santa Clara	1968-70 1985-86
Leonard, Jim, G, Santa Clara	1968-70 1985-86 2003
Leonard, Jim, G, Santa Clara	1968-70 1985-86 2003 1971-74
Leonard, Jim, G, Santa Clara Leverette, Otis, DE, Alabama-Birmingham LeVias, Jerry, WR, Southern Methodist	1968-70 1985-86 2003 1971-74 1999-00
Leonard, Jim, G, Santa Clara. Leverette, Otis, DE, Alabama-Birmingham. LeVias, Jerry, WR, Southern Methodist. Lewis, Darryll, CB, Arizona Lewis, David, LB, Southern California.	1968-70 1985-86 2003 1971-74 1999-00 1982
Leonard, Jim, G, Santa Clara. Leverette, Otis, DE, Alabama-Birmingham. LeVias, Jerry, WR, Southern Methodist. Lewis, Darryll, CB, Arizona Lewis, David, LB, Southern California. Lewis, Nate, WR, Oregon Tech	1968-70 1985-86 2003 1971-74 1999-00 1982 1990-93
Leonard, Jim, G, Santa Clara. Leverette, Otis, DE, Alabama-Birmingham. LeVias, Jerry, WR, Southern Methodist. Lewis, Darryll, CB, Arizona Lewis, David, LB, Southern California.	1968-70 1985-86 2003 1971-74 1999-00 1982 1990-93
Leonard, Jim, G, Santa Clara.  Leverette, Otis, DE, Alabama-Birmingham.  LeVias, Jerry, WR, Southern Methodist.  Lewis, Darryll, CB, Arizona  Lewis, David, LB, Southern California.  Lewis, Nate, WR, Oregon Tech  Lewis, Terry, CB, Michigan State  Lilly, Sam, CB, Georgia Tech	1968-70 1985-86 2003 1971-74 1999-00 1982 1990-93 1985 1990
Leonard, Jim, G, Santa Clara. Leverette, Otis, DE, Alabama-Birmingham. LeVias, Jerry, WR, Southern Methodist. Lewis, Darryll, CB, Arizona Lewis, David, LB, Southern California Lewis, Nate, WR, Oregon Tech Lewis, Terry, CB, Michigan State	1968-70 1985-86 2003 1971-74 1999-00 1982 1990-93 1985 1990
Leonard, Jim, G, Santa Clara. Leverette, Otis, DE, Alabama-Birmingham. LeVias, Jerry, WR, Southern Methodist. Lewis, Darryll, CB, Arizona Lewis, David, LB, Southern California. Lewis, Nate, WR, Oregon Tech Lewis, Terry, CB, Michigan State Lilly, Sam, CB, Georgia Tech Lincoln, Keith, RB, Washington State.	1968-70 1985-86 2003 1971-74 1999-00 1982 1990-93 1985 1990
Leonard, Jim, G, Santa Clara. Leverette, Otis, DE, Alabama-Birmingham. LeVias, Jerry, WR, Southern Methodist. Lewis, Darryll, CB, Arizona Lewis, David, LB, Southern California. Lewis, Nate, WR, Oregon Tech Lewis, Terry, CB, Michigan State Lilly, Sam, CB, Georgia Tech Lincoln, Keith, RB, Washington State Little, Larry, G, Bethune-Cookman	1968-70 1985-86 2003 1971-74 1999-00 1982 1990-93 1985 1990 1-66, 1968 1967-68
Leonard, Jim, G, Santa Clara. Leverette, Otis, DE, Alabama-Birmingham. LeVias, Jerry, WR, Southern Methodist. Lewis, Darryll, CB, Arizona Lewis, David, LB, Southern California. Lewis, Nate, WR, Oregon Tech Lewis, Terry, CB, Michigan State Lilly, Sam, CB, Georgia Tech Lincoln, Keith, RB, Washington State. Little, Larry, G, Bethune-Cookman Loewen, Chuck, G-T,	1968-70 1985-86 2003 1971-74 1999-00 1982 1990-93 1995 1996 1-66, 1968 1967-68
Leonard, Jim, G, Santa Clara. Leverette, Otis, DE, Alabama-Birmingham. LeVias, Jerry, WR, Southern Methodist. Lewis, Darryll, CB, Arizona Lewis, David, LB, Southern California. Lewis, Nate, WR, Oregon Tech Lewis, Terry, CB, Michigan State Lilly, Sam, CB, Georgia Tech Lincoln, Keith, RB, Washington State Little, Larry, G, Bethune-Cookman Loewen, Chuck, G-T, South Dakota State London, Mike, LB, Wisconsin. Longley, Clint, QB, Abilene Christian	1968-70 1985-86 2003 1971-74 1999-00 1982 1990-93 1990 1-66, 1968 1967-68 0-82, 1984 1966 1976
Leonard, Jim, G, Santa Clara. Leverette, Otis, DE, Alabama-Birmingham. LeVias, Jerry, WR, Southern Methodist. Lewis, Darryll, CB, Arizona Lewis, David, LB, Southern California. Lewis, Nate, WR, Oregon Tech Lewis, Terry, CB, Michigan State Lilly, Sam, CB, Georgia Tech Lincoln, Keith, RB, Washington State Little, Larry, G, Bethune-Cookman Loewen, Chuck, G-T, South Dakota State London, Mike, LB, Wisconsin Longley, Clint, QB, Abilene Christian Lott, Andre, S, Tennessee	1968-70 1985-86 2003 1971-74 1995-00 1982 1990-93 1990 1-66, 1968 1967-68 0-82, 1984 1966 1976 2006
Leonard, Jim, G, Santa Clara. Leverette, Otis, DE, Alabama-Birmingham. LeVias, Jerry, WR, Southern Methodist. Lewis, Daryll, CB, Arizona Lewis, David, LB, Southern California. Lewis, Nate, WR, Oregon Tech Lewis, Terry, CB, Michigan State Lilly, Sam, CB, Georgia Tech Lincoln, Keith, RB, Washington State Little, Larry, G, Bethune-Cookman Loewen, Chuck, G-T, South Dakota State London, Mike, LB, Wisconsin Longley, Clint, QB, Abilene Christian Lott, Andre, S, Tennessee Loudd, Rommie, LB, UCLA	1968-70 1985-86 2003 1971-74 1999-00 1982 1990-93 1990 1-66, 1968 1967-68 1966 1966 1976 2006 1960
Leonard, Jim, G, Santa Clara. Leverette, Otis, DE, Alabama-Birmingham. LeVias, Jerry, WR, Southern Methodist. Lewis, Darryll, CB, Arizona Lewis, David, LB, Southern California. Lewis, Nate, WR, Oregon Tech Lewis, Terry, CB, Michigan State Lilly, Sam, CB, Georgia Tech Lincoln, Keith, RB, Washington State. Little, Larry, G, Bethune-Cookman Loewen, Chuck, G-T, South Dakota State. Longley, Clint, QB, Abilene Christian Lott, Andre, S, Tennessee Loudd, Rommie, LB, UCLA Lowe, Paul, RB, Oregon State.	1968-70 1985-86 2003 1971-74 1999-00 1982 1990-93 1985 1990 1-66, 1968 1967-68 0-82, 1984 1966 1966 1960 1960-68
Leonard, Jim, G, Santa Clara. Leverette, Otis, DE, Alabama-Birmingham. LeVias, Jerry, WR, Southern Methodist. Lewis, Darryll, CB, Arizona Lewis, David, LB, Southern California. Lewis, Nate, WR, Oregon Tech Lewis, Terry, CB, Michigan State Lilly, Sam, CB, Georgia Tech Lincoln, Keith, RB, Washington State. Lincoln, Keith, RB, Washington State. Loewen, Chuck, G-T, South Dakota State Loewen, Chuck, C-T, South Dakota State London, Mike, LB, Wisconsin. Longley, Clint, QB, Abilene Christian Lott, Andre, S, Tennessee Loudd, Rommie, LB, UCLA Lowe, Paul, RB, Oregon State Lowe, Woodrow, LB, Alabama	1968-70 1985-86 2003 1971-74 1999-00 1982 1990-93 1985 1990 1-66, 1968 1966 1976 1966 1976 1960 1960-68 1960-68
Leonard, Jim, G, Santa Clara. Leverette, Otis, DE, Alabama-Birmingham. LeVias, Jerry, WR, Southern Methodist. Lewis, Darryll, CB, Arizona Lewis, David, LB, Southern California. Lewis, Nate, WR, Oregon Tech Lewis, Terry, CB, Michigan State Lilly, Sam, CB, Georgia Tech Lincoln, Keith, RB, Washington State Lincoln, Keith, RB, Washington State Loewen, Chuck, G-T, South Dakota State London, Mike, LB, Wisconsin. Longley, Clint, QB, Abilene Christian Lott, Andre, S, Tennessee Loudd, Rommie, LB, UCLA Lowe, Paul, RB, Oregon State Lowe, Woodrow, LB, Alabama Luther, Ed, QB, San Jose State	1968-70 1985-86 2003 1971-74 1999-00 1982 1990-93 1985 1990 1-66, 1968 1966-68 1976 1960 1960-68 1960-68 1976-86 1980-84
Leonard, Jim, G, Santa Clara. Leverette, Otis, DE, Alabama-Birmingham. LeVias, Jerry, WR, Southern Methodist. Lewis, Darvill, CB, Arizona Lewis, David, LB, Southern California. Lewis, Nate, WR, Oregon Tech Lewis, Terry, CB, Michigan State Lilly, Sam, CB, Georgia Tech Lincoln, Keith, RB, Washington State Little, Larry, G, Bethune-Cookman Loewen, Chuck, G-T, South Dakota State London, Mike, LB, Wisconsin Longley, Clint, QB, Abilene Christian Lott, Andre, S, Tennessee Loudd, Rommie, LB, UCLA Lowe, Paul, RB, Oregon State Low, Woodrow, LB, Alabama Luther, Ed, QB, San Jose State Lyle, Keith, FS, Virginia	1968-70 1985-86 2003 1971-74 1999-00 1982 1990-93 1990 1-66, 1968 1967-68 1966 1966 2006 1960-68 1976-86 1980-84 2002
Leonard, Jim, G, Santa Clara. Leverette, Otis, DE, Alabama-Birmingham. LeVias, Jerry, WR, Southern Methodist. Lewis, Darryll, CB, Arizona Lewis, David, LB, Southern California. Lewis, Nate, WR, Oregon Tech Lewis, Terry, CB, Michigan State Lilly, Sam, CB, Georgia Tech Lincoln, Keith, RB, Washington State Lincoln, Keith, RB, Washington State Loewen, Chuck, G-T, South Dakota State London, Mike, LB, Wisconsin. Longley, Clint, QB, Abilene Christian Lott, Andre, S, Tennessee Loudd, Rommie, LB, UCLA Lowe, Paul, RB, Oregon State Lowe, Woodrow, LB, Alabama Luther, Ed, QB, San Jose State	1968-70 1985-86 2003 1971-74 1999-00 1982 1990-93 1990 1-66, 1968 1967-68 1966 1966 2006 1960-68 1976-86 1980-84 2002
Leonard, Jim, G, Santa Clara. Leverette, Otis, DE, Alabama-Birmingham. LeVias, Jerry, WR, Southern Methodist. Lewis, Darvill, CB, Arizona Lewis, David, LB, Southern California. Lewis, Nate, WR, Oregon Tech Lewis, Terry, CB, Michigan State Lilly, Sam, CB, Georgia Tech Lincoln, Keith, RB, Washington State Little, Larry, G, Bethune-Cookman Loewen, Chuck, G-T, South Dakota State London, Mike, LB, Wisconsin Longley, Clint, QB, Abilene Christian Lott, Andre, S, Tennessee Loudd, Rommie, LB, UCLA Lowe, Paul, RB, Oregon State Low, Woodrow, LB, Alabama Luther, Ed, QB, San Jose State Lyle, Keith, FS, Virginia	1968-70 1985-86 2003 1971-74 1999-00 1982 1990-93 1990 1-66, 1968 1967-68 1966 2006 1960 1960-68 1976-86 1980-84 2002

М	
Macek, Don, C, Boston College	1976-89
Mack, Cedric, CB, Baylor	
Mackey, John, TE, Syracuse	
MacKinnon, Jacque, TE, Colgate	1961-69
Maguire, Paul, LB-K, The Citadel	
Mahalic, Drew, LB, Notre Dame	
Malone, Mark, QB, Arizona State	
Manumaleuna, Brandon, TE, Arizona	
Markovich, Mark, C, Penn State	
Marsh, Frank, CB, Oregon State	
Martin, Blanche, RB, Michigan State Martin, David, CB, Villanova	
Martin, Larry, DT, San Diego State.	
Martin, Tony, WR, Mesa, Colo	
Marve, Eugene, LB, Saginaw Valley State	1997
Mathison, Bruce, QB, Nebraska	983-84, 1986
Matsos, Archie, LB, Michigan State	1966
Matthews. Bo. RB. Colorado	1974-79
Mattos, Grant, WR, Southern California	2003
Mauck, Carl, C, Southern Illinois	1971-74
May, Deems, TE, North Carolina	1992-96
May, Mark, G-T, Pittsburgh	
Mays, Jerry, RB, Georgia Tech	
McCall, Ron, LB, Weber State	1967-68
McCardell, Keenan, WR,	2004.06
Nevada-Las Vegas	
McClendon, Skip, DE, Arizona State	
McCoy, Lloyd, G, San Diego State	
McConkey, Phil, WR-PR, Navy	
McCrary, Fred, FB, Mississippi State	1999-02
McCrary, Gregg, TE, Clark, Ga	1978-80
McCree, Marlon, S, Kentucky	2006-07
McDonald, Dwight, WR, San Diego State	
McDougall, Gerry, RB, UCLA	
McEwen, Craig, HB, Utah	
McGarrahan, Scott, S, New Mexico	
McGee, Buford, RB, Mississippi	
McGee, Carl, LB, Duke	1973
McIntosh, Damion, T, Kansas State	
McKenzie, Raleigh, OL, Tennessee	
McKinney, Brandon, DT, Michigan State	
McKnight, Dennis, G-C, Drake	
McMahon, Jim, QB, Brigham Young	1989
McNeil, Charlie, CB, Compton JC	
McNeil, Ryan, CB, Miami, Fla	
McNeill, Marcus, T, Auburn	
McPherson, Miles, S, New Haven	1982-85
Means, Natrone, RB, N. Carolina 1993	-95, 1998-99
Merriman, Shawne, LB, Maryland	
Mendez, Mario, WR, San Diego State	
Mercer, Mike, K, Northern Arizona Metcalf, Eric, WR-KR, Texas	
Mialik, Larry, TE, Wisconsin.	
Micho, Bob, TE, Texas	
Mickell, Darren, DE, Florida	
Michiga I.e. DD Michigan	1000

 Mickles, Joe, RB, Mississippi
 1990

 Middleton, Frank, RB, Florida A&M
 1987

 Middleton, Rick, LB, Ohio State
 1976-78

 Middleton, Ron, TE, Auburn
 1995

 Mikolajewski, Pete, QB, Kent State
 1969

 Milburn, Glyn, RB, Stanford
 2001

 Millinchik, Joe, G, North Carolina State
 1993-94

 Milks, Jack, LB, San Diego State
 1968

 Miller, Anthony, WR, Tennessee
 1988-93

 Miller, Brett, T, Iowa
 1989



Miller, Doug, LB, South Dakota State	l P
Miller, Les, DE, Fort Hays State 1987-90, 1994	Page, Solomon, T, West Virginia
Miller, Pat, LB, Florida	Park, Ernest, G, McMurry, Tex
Miller, Paul, DT, Louisiana State	Parker, Andy, TE, Utah
Milligan, Hanik, S, Houston	Parker, Eric, WR, Tennessee
Mills, Jeff, LB, Nebraska	Parker, Vaughn, T, UCLA
Mills, Jim, G-T, Idaho	Parks, Billy, WR, Long Beach State
Mims, Chris, DE, Tennessee	Parrella, John, DT, Nebraska
Mitchell, Ed, G, Southern, La	Parris, Gary, TE, Florida State
Mitchell, Lydell, RB, Penn State 1978-79	Partee, Dennis K, Southern Methodist
Mitchell, Shannon, TE, Georgia	Partridge, Rick, P, Utah
Mix, Ron, T, Southern California	Patten, Joel, T, Duke
Moffett, Tim, WR, Mississippi	Pattillo, Darrell, CB-S, Long Beach State
Mohring, Michael, DT, Pittsburgh	Peelle, Justin, TE, Oregon
Mojsiejenko, Ralf, P-K, Michigan State	Pegram, Erric, RB, North Texas
Molden, Alex, CB, Oregon	Penn, Chris, WR, Tulsa
Montgomery, Mike, RB, Kansas State1971	Perretta, Ralph, G, Purdue
Montreuil, Mark, CB, Concordia, Quebec 1995-97	Perry, Jason, S, North Carolina State 1999-01
Mooney, Mike, T, Georgia Tech	Perry, Scott, CB, Williams, Mass
Moore, Fred, DT, Memphis	Peters, Volney, DT, Southern California
Moore, Mack, DE, Texas A&M	Petrich, Bob, DE, W. Texas State
Moreno, Moses, QB, Colorado State	Pettitt, Duane, DE, San Diego State
Moreno, Zeke, LB, Southern California	Philcox, Todd, QB, Syracuse
Morris, Mercury, RB, West Texas State	Phillips, Irvin, CB, Arkansas Tech
Morris, Wayne, RB, Southern Methodist	Phillips, Joe, DE, Southern Methodist
Moss, Roland, TE, Toledo	Phillips, Shaun, LB, Purdue
Mruczkowski, Scott, C, Bowling Green	Pinnock, Andrew, FB, South Carolina2003-07 Pippens, Jerrell, S, Nebraska2004-05
Muhammad, Calvin, WR,Texas Southern	Plummer, Gary, ILB, California
Muncie, Chuck, RB, California	Plump, Dave, WR, Fresno State
Munson, Bill, QB, Utah State	Plunkett, Sherman, T,
Murphy, Kevin, LB, Oklahoma1992	Maryland-Eastern Shore
Myrtle, Chip, LB, Maryland	Polk, Carlos, LB, Nebraska
	Pollard, Robert, DE, Texas Christian
N	Pope, Marquez, DB, Fresno State
Naanee, Legedu, TE-WR, Boise State	Post, Dick, RB, Houston
Neal, Lorenzo, FB, Fresno State	Powell, Jeff, RB, Tennessee
Nelson, Darrin, RB, Stanford	Preston, Ray, LB, Syracuse
Nelson, Derrie, LB, Nebraska	Price, Marcus, T, Louisiana State
Nery, Ron, DE, Kansas State	Price, Shawn, DT, Pacific
Neuheisel, Rick, QB, UCLA	Price, Stacey, LB, Arkansas State
Newell, Steve, WR, Long Beach State	Print, Bob, LB, Dayton
Nix, Doyle, CB, Southern Methodist	Prokop, Joe, P, Cal Poly-Pomona
Norman, Josh, TE, Oklahoma2002-03	Protz, Jack, LB, Syracuse
Norman, Pettis, TE, Johnson C. Smith 1971-73	Pupunu, Alfred, TE-HB, Weber State 1992-97, 1999
Norris, Trusse, WR, UCLA	
Norton, Don, WR, Iowa1960-66	Q-R
Nowak, Gary, T, Michigan State	Queen, Jeff, RB, Morgan State
	Raab, Marc, LS, Southern California
O/Dead Date CD District Version	Rachal, Latario, WR, Fresno State
O'Bard, Ron, CB, Brigham Young	Ray, Eddie, RB, Louisiana State
Oben, Roman, T, Louisville	Raymer, Cory, C, Wisconsin
Olander, Cliff, QB, New Mexico State	Rayner, Dave, K, Michigan State
Olivea, Shane, T, Ohio State	Redman, Rick, LB, Washington
Oliver, Jimmy, WR, Texas Christian	Reed, Robert, WR, Lambuth
Olshansky, Igor, DE, Oregon	Reese, Don, DE, Jackson State
O'Neal, Leslie, DE, Oklahoma State	Reeves, John, LB, Purdue
Orlando, Bo, FS, West Virginia	Reeves, Walter, TE, Auburn. 1996
Orr, Terry, HB, Texas	Rentz, Larry, CB, Florida
Osby, Vince, LB, Illinois	Reveiz, Fuad, K, Tennessee
Osgood, Kassim, WR, San Diego State	Ricardo, Benny, K, San Diego State1984
Owens, Artie, WR, West Virginia	Rice, Andy, DT, Texas Southern
Owens, Joe, DE, Alcorn A&M	Rice, Floyd, LB, Alcorn A&M
Owens, Terry, T, Jacksonville St., Ala 1966-75	Richard, Stanley, FS, Texas



Richards, David, T, UCLA	1988-92 <b>I</b>
Richey, Wade, K, Louisiana State	
Ricks, Mikhael, WR, Stephen F. Austin	
Ridge, Houston, DT, San Diego State	
Rivers, Philip, QB, North Carolina State	
Roberson, Bo, WR, Cornell	
Roberts, George, P, Virginia Tech	
Robinson, Derreck, DE, Iowa	
Robinson, Fred, DE, Miami, Fla.	
Robinson, Gerald, DE, Auburn	
Robinson, Jerry, WR, Grambling	
Roche, Brian, TE, San Jose State	
Rockford, Jim, CB, Oklahoma	
Rodenhauser, Mark, C, Illinois State	
Rodgers, Johnny, WR-RB, Nebraska	1977-78
Rogers, Don, C, South Carolina	1960-64
Rogers, Mel, LB, Florida A&M	1971, 1974
Rogers, Sam, LB, Colorado	2001
Rolling, Henry, LB, Nevada	1990-92
Rome, Tag, WR, NE Louisiana	1987
Romes, Charles, CB, North Carolina Central	1987
Rosado, Dan, G, Northern Illinois	
Ross, Kevin, S, Temple	
Ross, Micah, WR, Jacksonville	
Rossovich, Tim, LB, Southern California	
Rote, Tobin, QB, Rice	
Roundtree, Raleigh, T, South Carolina St	
Rouse, Curtis, G, Tennessee-Chattanooga	
Rowe, Dave, DT, Penn State	
Ruff, Orlando, LB, Furman	1999-02
Rush, Bob, C, Memphis	
Rusk, Reggie, S, Kentucky	
Russell, Booker, RB, SW Texas State	
NUSSEII, LEUI Idiu, ND, AI IZUI Id State	
S	
<b>S</b> Salave'a, Joe, DT, Arizona	2003
S	2003 1996
Salave'a, Joe, DT, Arizona	2003 1996 1971-73
Salave'a, Joe, DT, Arizona	2003 1996 1971-73 1991
Salave'a, Joe, DT, Arizona	2003 1996 1971-73 1991 2001-02
Salave'a, Joe, DT, Arizona	2003 1996 1971-73 1991 2001-02 1996-97
Salave'a, Joe, DT, Arizona	2003 1996 1971-73 1991 2001-02 1996-97 1969
Salave'a, Joe, DT, Arizona Salisbury, Sean, QB, Southern California Salter, Bryant, S, Pittsburgh Samuels, Chris, RB, Texas Sanchez, Davis, CB, Oregon Sapp, Patrick, LB, Clemson Sartin, Dan, C, Mississippi	2003 1996 1971-73 1991 2001-02 1996-97 1969 1995-96
Salave'a, Joe, DT, Arizona	2003 1996 1971-73 1991 2001-02 1996-97 1969 1995-96 1995,1992
Salave'a, Joe, DT, Arizona Salisbury, Sean, QB, Southern California Salter, Bryant, S, Pittsburgh Samuels, Chris, RB, Texas Sanchez, Davis, CB, Oregon Sapp, Patrick, LB, Clemson Sartin, Dan, C, Mississippi Sasa, Don, DT, Washington State Savage, Tony, NT, Washington State Sayers, Ron, RB, Nebraska-Omaha Scales, Dwight, WR, Grambling	2003 1996 1971-73 1991 2001-02 1996-97 1969 1995-96 1990, 1992 1969 1969
Salave'a, Joe, DT, Arizona Salisbury, Sean, QB, Southern California Salter, Bryant, S, Pittsburgh Samuels, Chris, RB, Texas Sanchez, Davis, CB, Oregon Sapp, Patrick, LB, Clemson Sartin, Dan, C, Mississippi Sasa, Don, DT, Washington State Savage, Tony, NT, Washington State Sayers, Ron, RB, Nebraska-Omaha Scales, Dwight, WR, Grambling Scarber, Sam, RB, New Mexico	
Salave'a, Joe, DT, Arizona Salisbury, Sean, QB, Southern California Salter, Bryant, S, Pittsburgh Samuels, Chris, RB, Texas Sanchez, Davis, CB, Oregon Sapp, Patrick, LB, Clemson Sartin, Dan, C, Mississippi Sasa, Don, DT, Washington State Savage, Tony, NT, Washington State Sayers, Ron, RB, Nebraska-Omaha Scales, Dwight, WR, Grambling Scarber, Sam, RB, New Mexico Scarpitto, Bob, DB, Notre Dame	2003 1996 1971-73 1991 2001-02 1996-97 1969 1969 1969 1969 1981-83 1975-76 1961
Salave'a, Joe, DT, Arizona Salisbury, Sean, QB, Southern California Salter, Bryant, S, Pittsburgh Samuels, Chris, RB, Texas Sanchez, Davis, CB, Oregon Sapp, Patrick, LB, Clemson Sartin, Dan, C, Mississippi Sasa, Don, DT, Washington State Savage, Tony, NT, Washington State Sayers, Ron, RB, Nebraska-Omaha Scales, Dwight, WR, Grambling Scarber, Sam, RB, New Mexico Scarpitto, Bob, DB, Notre Dame Schleicher, Maury, DE, Penn State	
Salave'a, Joe, DT, Arizona Salisbury, Sean, QB, Southern California Salter, Bryant, S, Pittsburgh Samuels, Chris, RB, Texas Sanchez, Davis, CB, Oregon Sapp, Patrick, LB, Clemson Sartin, Dan, C, Mississippi Sasa, Don, DT, Washington State Savage, Tony, NT, Washington State Sayers, Ron, RB, Nebraska-Omaha Scales, Dwight, WR, Grambling Scarber, Sam, RB, New Mexico Scarpitto, Bob, DB, Notre Dame Schleicher, Maury, DE, Penn State Schmedding, Jim, G, Weber State	
Salave'a, Joe, DT, Arizona Salisbury, Sean, QB, Southern California Salter, Bryant, S, Pittsburgh Samuels, Chris, RB, Texas Sanchez, Davis, CB, Oregon Sapp, Patrick, LB, Clemson Sartin, Dan, C, Mississippi Sasa, Don, DT, Washington State Savage, Tony, NT, Washington State Sayers, Ron, RB, Nebraska-Omaha Scales, Dwight, WR, Grambling Scarber, Sam, RB, New Mexico Scarpitto, Bob, DB, Notre Dame Schleicher, Maury, DE, Penn State Schmedding, Jim, G, Weber State. Schmidt, Henry, DT, Southern California	
Salave'a, Joe, DT, Arizona Salisbury, Sean, QB, Southern California Salter, Bryant, S, Pittsburgh Samuels, Chris, RB, Texas Sanchez, Davis, CB, Oregon Sapp, Patrick, LB, Clemson Sartin, Dan, C, Mississippi Sasa, Don, DT, Washington State Savage, Tony, NT, Washington State Sayers, Ron, RB, Nebraska-Omaha Scales, Dwight, WR, Grambling Scarber, Sam, RB, New Mexico Scarpitto, Bob, DB, Notre Dame Schleicher, Maury, DE, Penn State Schmidt, Henry, DT, Southern California Schwedes, Scott, WR, Syracuse	
Salave'a, Joe, DT, Arizona Salisbury, Sean, QB, Southern California Salter, Bryant, S, Pittsburgh. Samuels, Chris, RB, Texas. Sanchez, Davis, CB, Oregon. Sapp, Patrick, LB, Clemson. Sartin, Dan, C, Mississippi. Sasa, Don, DT, Washington State. Savage, Tony, NT, Washington State. Savage, Tony, NT, Washington State. Sayers, Ron, RB, Nebraska-Omaha. Scales, Dwight, WR, Grambling. Scarber, Sam, RB, New Mexico. Scarpitto, Bob, DB, Notre Dame. Schleicher, Maury, DE, Penn State. Schmedding, Jim, G, Weber State. Schmidt, Henry, DT, Southern California. Schwedes, Scott, WR, Syracuse. Scifres, Mike, P, Western Illinois.	
Salave'a, Joe, DT, Arizona Salave'a, Joe, DT, Arizona Salisbury, Sean, QB, Southern California Salter, Bryant, S, Pittsburgh. Samuels, Chris, RB, Texas. Sanchez, Davis, CB, Oregon Sapp, Patrick, LB, Clemson Sartin, Dan, C, Mississippi Sasa, Don, DT, Washington State. Savage, Tony, NT, Washington State Sayers, Ron, RB, Nebraska-Omaha Scales, Dwight, WR, Grambling Scarber, Sam, RB, New Mexico Scarpitto, Bob, DB, Notre Dame Schleicher, Maury, DE, Penn State Schmedding, Jim, G, Weber State. Schmidt, Henry, DT, Southern California Schwedes, Scott, WR, Syracuse Scifres, Mike, P, Western Illinois Scott, DeQuincy, DT,	
Salave'a, Joe, DT, Arizona Salisbury, Sean, QB, Southern California Salter, Bryant, S, Pittsburgh. Samuels, Chris, RB, Texas. Sanchez, Davis, CB, Oregon. Sapp, Patrick, LB, Clemson. Sartin, Dan, C, Mississippi. Sasa, Don, DT, Washington State. Savage, Tony, NT, Washington State. Savage, Tony, NT, Washington State. Sayers, Ron, RB, Nebraska-Omaha. Scales, Dwight, WR, Grambling. Scarber, Sam, RB, New Mexico. Scarpitto, Bob, DB, Notre Dame. Schleicher, Maury, DE, Penn State. Schmedding, Jim, G, Weber State. Schmidt, Henry, DT, Southern California. Schwedes, Scott, WR, Syracuse. Scifres, Mike, P, Western Illinois. Scott, DeQuincy, DT, Southern Mississippi.	
Salave'a, Joe, DT, Arizona Salave'a, Joe, DT, Arizona Salisbury, Sean, QB, Southern California Salter, Bryant, S, Pittsburgh Samuels, Chris, RB, Texas Sanchez, Davis, CB, Oregon Sapp, Patrick, LB, Clemson Sartin, Dan, C, Mississippi Sasa, Don, DT, Washington State Savage, Tony, NT, Washington State Sayers, Ron, RB, Nebraska-Omaha Scales, Dwight, WR, Grambling Scarber, Sam, RB, New Mexico Scarpitto, Bob, DB, Notre Dame Schleicher, Maury, DE, Penn State Schmedding, Jim, G, Weber State Schmedding, Jim, G, Weber State Schmidt, Henry, DT, Southern California Schwedes, Scott, WR, Syracuse Scifres, Mike, P, Western Illinois Scott, DeQuincy, DT, Southern Mississippi. Scott, Kevin, RB, Stanford.	
Salave'a, Joe, DT, Arizona Salisbury, Sean, QB, Southern California Salter, Bryant, S, Pittsburgh Samuels, Chris, RB, Texas Sanchez, Davis, CB, Oregon Sapp, Patrick, LB, Clemson Sartin, Dan, C, Mississippi Sasa, Don, DT, Washington State Savage, Tony, NT, Washington State Sayers, Ron, RB, Nebraska-Omaha Scales, Dwight, WR, Grambling Scarber, Sam, RB, New Mexico Scarpitto, Bob, DB, Notre Dame Schleicher, Maury, DE, Penn State Schmedding, Jim, G, Weber State Schmedding, Jim, G, Weber State Schmidt, Henry, DT, Southern California Schwedes, Scott, WR, Syracuse Scifres, Mike, P, Western Illinois Scott, DeQuincy, DT, Southern Mississippi Scott, Kevin, RB, Stanford. Seale, Sam, CB, Western State, Colo.	
Salave'a, Joe, DT, Arizona Salisbury, Sean, QB, Southern California Salter, Bryant, S, Pittsburgh. Samuels, Chris, RB, Texas. Sanchez, Davis, CB, Oregon. Sapp, Patrick, LB, Clemson. Sartin, Dan, C, Mississippi. Sasa, Don, DT, Washington State. Savage, Tony, NT, Washington State. Savage, Tony, NT, Washington State. Savage, Tony, NT, Washington State. Sayers, Ron, RB, Nebraska-Omaha. Scales, Dwight, WR, Grambling. Scarber, Sam, RB, New Mexico. Scarpitto, Bob, DB, Notre Dame. Schleicher, Maury, DE, Penn State. Schmedding, Jim, G, Weber State. Schmedding, Jim, G, Weber State. Schmidt, Henry, DT, Southern California. Schwedes, Scott, WR, Syracuse. Scifres, Mike, P, Western Illinois. Scott, DeQuincy, DT, Southern Mississippi. Scott, Kevin, RB, Stanford. Seale, Sam, CB, Western State, Colo. Searcey, Bill, G, Alabama	
Salave'a, Joe, DT, Arizona Salisbury, Sean, QB, Southern California Salter, Bryant, S, Pittsburgh Samuels, Chris, RB, Texas. Sanchez, Davis, CB, Oregon Sapp, Patrick, LB, Clemson Sartin, Dan, C, Mississippi Sasa, Don, DT, Washington State Savage, Tony, NT, Washington State Sayers, Ron, RB, Nebraska-Omaha Scales, Dwight, WR, Grambling Scarber, Sam, RB, New Mexico Scarpitto, Bob, DB, Notre Dame Schleicher, Maury, DE, Penn State Schmedding, Jim, G, Weber State. Schmidt, Henry, DT, Southern California Schwedes, Scott, WR, Syracuse Scifres, Mike, P, Western Illinois Scott, DeQuincy, DT, Southern Mississippi Scott, Kevin, RB, Stanford. Seale, Sam, CB, Western State, Colo. Searcey, Bill, G, Alabama Sears, Jim, S, Southern California	
Salave'a, Joe, DT, Arizona Salave'a, Joe, DT, Arizona Salisbury, Sean, QB, Southern California Salter, Bryant, S, Pittsburgh. Samuels, Chris, RB, Texas. Sanchez, Davis, CB, Oregon. Sapp, Patrick, LB, Clemson. Sartin, Dan, C, Mississippi. Sasa, Don, DT, Washington State. Savage, Tony, NT, Washington State. Savage, Tony, NT, Washington State. Sayers, Ron, RB, Nebraska-Omaha. Scales, Dwight, WR, Grambling. Scarber, Sam, RB, New Mexico. Scarpitto, Bob, DB, Notre Dame. Schleicher, Maury, DE, Penn State. Schmedding, Jim, G, Weber State. Schmidt, Henry, DT, Southern California. Schwedes, Scott, WR, Syracuse. Scifres, Mike, P, Western Illinois. Scott, DeQuincy, DT, Southern Mississippi. Scott, Kevin, RB, Stanford. Seale, Sam, CB, Western State, Colo. Searcey, Bill, G, Alabama. Sears, Jim, S, Southern California.	
Salave'a, Joe, DT, Arizona Salave'a, Joe, DT, Arizona Salisbury, Sean, QB, Southern California Salter, Bryant, S, Pittsburgh Samuels, Chris, RB, Texas Sanchez, Davis, CB, Oregon Sapp, Patrick, LB, Clemson Sartin, Dan, C, Mississippi Sasa, Don, DT, Washington State Savage, Tony, NT, Washington State Sayers, Ron, RB, Nebraska-Omaha Scales, Dwight, WR, Grambling Scarber, Sam, RB, New Mexico Scarpitto, Bob, DB, Notre Dame Schleicher, Maury, DE, Penn State Schmedding, Jim, G, Weber State. Schmidt, Henry, DT, Southern California Schwedes, Scott, WR, Syracuse Scifres, Mike, P, Western Illinois Scott, DeQuincy, DT, Southern Mississippi. Scott, Kevin, RB, Stanford. Seale, Sam, CB, Western State, Colo. Searcey, Bill, G, Alabama Sears, Jim, S, Southern California Seay, Mark, WR, Long Beach State	
Salave'a, Joe, DT, Arizona Salisbury, Sean, QB, Southern California Salter, Bryant, S, Pittsburgh. Samuels, Chris, RB, Texas. Sanchez, Davis, CB, Oregon Sapp, Patrick, LB, Clemson Sartin, Dan, C, Mississippi Sasa, Don, DT, Washington State. Savage, Tony, NT, Washington State Sayers, Ron, RB, Nebraska-Omaha Scales, Dwight, WR, Grambling. Scarber, Sam, RB, New Mexico Scarpitto, Bob, DB, Notre Dame Schleicher, Maury, DE, Penn State Schmedding, Jim, G, Weber State. Schmedding, Jim, G, Weber State. Schmidt, Henry, DT, Southern California Schwedes, Scott, WR, Syracuse Scifres, Mike, P, Western Illinois Scott, DeQuincy, DT, Southern Mississippi Scott, Kevin, RB, Stanford. Seale, Sam, CB, Western State, Colo. Searcey, Bill, G, Alabama Sears, Jim, S, Southern California Seau, Junior, LB, Southern California Seau, Junior, LB, Southern California Seay, Mark, WR, Long Beach State Selawski, Gene, T, Purdue	
Salave'a, Joe, DT, Arizona Salisbury, Sean, QB, Southern California Salter, Bryant, S, Pittsburgh Samuels, Chris, RB, Texas. Sanchez, Davis, CB, Oregon Sapp, Patrick, LB, Clemson Sartin, Dan, C, Mississippi Sasa, Don, DT, Washington State. Savage, Tony, NT, Washington State Sayers, Ron, RB, Nebraska-Omaha Scales, Dwight, WR, Grambling. Scarber, Sam, RB, New Mexico Scarpitto, Bob, DB, Notre Dame Schleicher, Maury, DE, Penn State Schmedding, Jim, G, Weber State. Schmidt, Henry, DT, Southern California Schwedes, Scott, WR, Syracuse Scifres, Mike, P, Western Illinois Scott, DeQuincy, DT, Southern Mississippi. Scott, Kevin, RB, Stanford. Seale, Sam, CB, Western State, Colo. Searcey, Bill, G, Alabama Sears, Jim, S, Southern California Seau, Junior, LB, Southern California Seay, Mark, WR, Long Beach State Selawski, Gene, T, Purdue	
Salave'a, Joe, DT, Arizona Salave'a, Joe, DT, Arizona Salisbury, Sean, QB, Southern California Salter, Bryant, S, Pittsburgh. Samuels, Chris, RB, Texas. Sanchez, Davis, CB, Oregon. Sapp, Patrick, LB, Clemson. Sartin, Dan, C, Mississippi. Sasa, Don, DT, Washington State. Savage, Tony, NT, Washington State Sayers, Ron, RB, Nebraska-Omaha Scales, Dwight, WR, Grambling. Scarber, Sam, RB, New Mexico. Scarpitto, Bob, DB, Notre Dame Schleicher, Maury, DE, Penn State. Schmedding, Jim, G, Weber State. Schmidt, Henry, DT, Southern California Schwedes, Scott, WR, Syracuse Scifres, Mike, P, Western Illinois Scott, DeQuincy, DT, Southern Mississippi. Scott, Kevin, RB, Stanford. Seale, Sam, CB, Western State, Colo. Searcey, Bill, G, Alabama Sears, Jim, S, Southern California Seau, Junior, LB, Southern California Seay, Mark, WR, Long Beach State Selawski, Gene, T, Purdue. Selmon, Dewey, MLB, Oklahoma Shaw, Bobby, WR, California	
Salave'a, Joe, DT, Arizona Salave'a, Joe, DT, Arizona Salisbury, Sean, QB, Southern California Salter, Bryant, S, Pittsburgh Samuels, Chris, RB, Texas Sanchez, Davis, CB, Oregon Sapp, Patrick, LB, Clemson Sartin, Dan, C, Mississippi Sasa, Don, DT, Washington State Savage, Tony, NT, Washington State Sayaers, Ron, RB, Nebraska-Omaha Scales, Dwight, WR, Grambling Scarber, Sam, RB, New Mexico Scarpitto, Bob, DB, Notre Dame Schleicher, Maury, DE, Penn State Schmedding, Jim, G, Weber State Schmeidt, Henry, DT, Southern California Schwedes, Scott, WR, Syracuse Scifres, Mike, P, Western Illinois Scott, DeQuincy, DT, Southern Mississippi Scott, Kevin, RB, Stanford. Seale, Sam, CB, Western State, Colo. Searcey, Bill, G, Alabama Sears, Jim, S, Southern California Seay, Mark, WR, Long Beach State Selawski, Gene, T, Purdue Selmon, Dewey, MLB, Oklahoma Shaw, Bobby, WR, California	
Salave'a, Joe, DT, Arizona Salave'a, Joe, DT, Arizona Salisbury, Sean, QB, Southern California Salter, Bryant, S, Pittsburgh. Samuels, Chris, RB, Texas. Sanchez, Davis, CB, Oregon. Sapp, Patrick, LB, Clemson. Sartin, Dan, C, Mississippi. Sasa, Don, DT, Washington State. Savage, Tony, NT, Washington State Sayers, Ron, RB, Nebraska-Omaha Scales, Dwight, WR, Grambling. Scarber, Sam, RB, New Mexico. Scarpitto, Bob, DB, Notre Dame Schleicher, Maury, DE, Penn State. Schmedding, Jim, G, Weber State. Schmidt, Henry, DT, Southern California Schwedes, Scott, WR, Syracuse Scifres, Mike, P, Western Illinois Scott, DeQuincy, DT, Southern Mississippi. Scott, Kevin, RB, Stanford. Seale, Sam, CB, Western State, Colo. Searcey, Bill, G, Alabama Sears, Jim, S, Southern California Seau, Junior, LB, Southern California Seay, Mark, WR, Long Beach State Selawski, Gene, T, Purdue. Selmon, Dewey, MLB, Oklahoma Shaw, Bobby, WR, California	

Shelton, Anthony, CB, Tennessee State	1990-91
Shelton, Anthony, Cb, Termessee State	1075 07
Shields, Billy, T, Georgia Tech	19/5-83
Sienkiewicz, Troy, G, New Mexico State	1995-98
Sievers, Eric, TE, Maryland	1301-00
Siler, Brandon, LB, Florida	2007
Simien, Tracy, LB, Texas Christian	
Character Wine C. Tanan Tank	100
Simmons, King, S, Texas Tech	1987
Simmons, Tony, DE, Tennessee	1985. 1987
Simpson, Antoine, DT, Houston	
Sims, Wes, G, Oklahoma	2005
Singleton, Ron, T, Grambling	1976
Skow, Jim, DE, Nebraska	
Slater, Mark, C, Minnesota	1978
Slaughter, Webster, WR, San Diego State	
Slovacek, Emil, T, Stephen F. Austin	1987
Smith, Billy Ray, LB, Arkansas	1983-97
Smith Charlie DD Litab State	1075
Smith, Charlie, RB, Utah State	
Smith, Dave, RB, Utah	1970
Smith, Elliot, CB, Alcorn State	1980
Smith, Elliot, CD, Alcon State	
Smith, Johnny Ray, CB, Lamar	1984
Smith, Lucious, CB, Cal State Fullerton	] 984-85
Smith, Neil, DE, Nebraska	2000
Smith, Ron, S, Wisconsin	1973
Smith, Ron, WR, San Diego State	
Smith, Russ, RB, Miami, Fla	196/-/
Smith, Sherman, RB, Miami, Ohio	1983
Smoot, Ray, G, Louisiana State	
Snipes, Angelo, OLB, West Georgia	1986-87
Snowden, Cal, DE, Indiana	1977-73
Speights, Dick, WR, Wyoming	
Spencer, Jimmy, CB, Florida	1998-99
Spencer, Tim, RB, Ohio State	
Spencer, Todd, RB, Southern California	
Caralas Darras DD VD Vancas Chata	
SDI Oles, Dallell, KB-KK, Kallsas State	2005. 2007
Sproles, Darren, RB-KR, Kansas State	2005, 2007
Stadnik, John, C, W. Illinois	1987
Stadnik, John, C, W. Illinois	1987
Stadnik, John, C, W. Illinois	
Stadnik, John, C, W. Illinois . Staggs, Jeff, LB, San Diego State. Stanley, Walter, WR, Mesa, Colo Steels, Anthony, RB, Nebraska. Stein, Bob, LB, Minnesota.	
Stadnik, John, C, W. Illinois . Staggs, Jeff, LB, San Diego State . Stanley, Walter, WR, Mesa, Colo Steels, Anthony, RB, Nebraska . Stein, Bob, LB, Minnesota . Stephens, Tremayne, RB, North Carolina St	
Stadnik, John, C, W. Illinois . Staggs, Jeff, LB, San Diego State . Stanley, Walter, WR, Mesa, Colo Steels, Anthony, RB, Nebraska . Stein, Bob, LB, Minnesota . Stephens, Tremayne, RB, North Carolina St Stephenson, Kay, QB, Florida .	
Stadnik, John, C, W. Illinois. Staggs, Jeff, LB, San Diego State. Stanley, Walter, WR, Mesa, Colo Steels, Anthony, RB, Nebraska Stein, Bob, LB, Minnesota. Stephens, Tremayne, RB, North Carolina St Stephenson, Kay, QB, Florida Stewart, Wayne, TE, California.	
Stadnik, John, C, W. Illinois. Staggs, Jeff, LB, San Diego State. Stanley, Walter, WR, Mesa, Colo Steels, Anthony, RB, Nebraska Stein, Bob, LB, Minnesota. Stephens, Tremayne, RB, North Carolina St Stephenson, Kay, QB, Florida Stewart, Wayne, TE, California.	
Stadnik, John, C, W. Illinois Staggs, Jeff, LB, San Diego State. Stanley, Walter, WR, Mesa, Colo Steels, Anthony, RB, Nebraska Stein, Bob, LB, Minnesota Stephens, Tremayne, RB, North Carolina St Stephenson, Kay, QB, Florida Stewart, Wayne, TE, California. Still, Bryan, WR, Virginia Tech	
Stadnik, John, C, W. Illinois. Staggs, Jeff, LB, San Diego State. Stanley, Walter, WR, Mesa, Colo Steels, Anthony, RB, Nebraska. Stein, Bob, LB, Minnesota. Stephens, Tiemayne, RB, North Carolina St Stephenson, Kay, QB, Florida. Stewart, Wayne, TE, California. Still, Bryan, WR, Virginia Tech. Stoltenberg, Bryan, C, Colorado.	
Stadnik, John, C, W. Illinois . Staggs, Jeff, LB, San Diego State. Stanley, Walter, WR, Mesa, Colo Steels, Anthony, RB, Nebraska. Stein, Bob, LB, Minnesota. Stephens, Tremayne, RB, North Carolina St Stephenson, Kay, QB, Florida. Stewart, Wayne, TE, California. Still, Bryan, WR, Virginia Tech. Stoltenberg, Bryan, C, Colorado. Stratton, Mike, LB, Tennesee.	
Stadnik, John, C, W. Illinois . Staggs, Jeff, LB, San Diego State. Stanley, Walter, WR, Mesa, Colo Steels, Anthony, RB, Nebraska. Stein, Bob, LB, Minnesota. Stephens, Tremayne, RB, North Carolina St Stephenson, Kay, QB, Florida. Stewart, Wayne, TE, California. Still, Bryan, WR, Virginia Tech. Stoltenberg, Bryan, C, Colorado. Stratton, Mike, LB, Tennesee.	
Stadnik, John, C, W. Illinois . Staggs, Jeff, LB, San Diego State . Stanley, Walter, WR, Mesa, Colo Steels, Anthony, RB, Nebraska . Stein, Bob, LB, Minnesota . Stephens, Tremayne, RB, North Carolina St Stephenson, Kay, QB, Florida . Stewart, Wayne, TE, California . Still, Bryan, WR, Virginia Tech . Stoltenberg, Bryan, C, Colorado . Stratton, Mike, LB, Tennesee . Stringert, Hal, CB, Hawaii	
Stadnik, John, C, W. Illinois. Staggs, Jeff, LB, San Diego State. Stanley, Walter, WR, Mesa, Colo Steels, Anthony, RB, Nebraska Stein, Bob, LB, Minnesota. Stephens, Tremayne, RB, North Carolina St Stephenson, Kay, QB, Florida Stewart, Wayne, TE, California. Still, Bryan, WR, Virginia Tech. Stoltenberg, Bryan, C, Colorado. Stratton, Mike, LB, Tennesee. Stringert, Hal, CB, Hawaii. Strozier, Art, TE, Kansas State	1987 1966-71, 1974 1992 1985, 1987 1975 1998-99 1996 1974 1975-86 1975-86
Stadnik, John, C, W. Illinois. Staggs, Jeff, LB, San Diego State. Stanley, Walter, WR, Mesa, Colo Steels, Anthony, RB, Nebraska Stein, Bob, LB, Minnesota. Stephens, Tremayne, RB, North Carolina St Stephenson, Kay, QB, Florida Stewart, Wayne, TE, California. Still, Bryan, WR, Virginia Tech. Stoltenberg, Bryan, C, Colorado. Stratton, Mike, LB, Tennesee. Stringert, Hal, CB, Hawaii. Strozier, Art, TE, Kansas State	1987 1966-71, 1974 1992 1985, 1987 1975 1998-99 1996 1974 1975-86 1975-86
Stadnik, John, C, W. Illinois Staggs, Jeff, LB, San Diego State. Stanley, Walter, WR, Mesa, Colo Steels, Anthony, RB, Nebraska. Stein, Bob, LB, Minnesota. Stephens, Tremayne, RB, North Carolina St Stephenson, Kay, QB, Florida. Stebentr, Wayne, TE, California. Still, Bryan, WR, Virginia Tech. Stoltenberg, Bryan, C, Colorado. Stratton, Mike, LB, Tennesee. Stringert, Hal, CB, Hawaii. Strozier, Art, TE, Kansas State. Strozier, Wilbur, TE, Georgia.	
Stadnik, John, C, W. Illinois. Staggs, Jeff, LB, San Diego State. Stanley, Walter, WR, Mesa, Colo Steels, Anthony, RB, Nebraska. Stein, Bob, LB, Minnesota. Stephens, Tiemayne, RB, North Carolina St Stephenson, Kay, QB, Florida. Stewart, Wayne, TE, California. Still, Bryan, WR, Virginia Tech. Stoltenberg, Bryan, C, Colorado. Stratton, Mike, LB, Tennesee. Stringert, Hal, CB, Hawaii. Strozier, Wilbur, TE, Georgia. Sullivan, John, SS, California.	
Stadnik, John, C, W. Illinois Staggs, Jeff, LB, San Diego State. Stanley, Walter, WR, Mesa, Colo Steels, Anthony, RB, Nebraska Stein, Bob, LB, Minnesota Stephens, Tremayne, RB, North Carolina St Stephenson, Kay, QB, Florida Stewart, Wayne, TE, California Still, Bryan, WR, Virginia Tech Stoltenberg, Bryan, C, Colorado Stratton, Mike, LB, Tennesee Stringert, Hal, CB, Hawaii Strozier, Art, TE, Kansas State Strozier, Wilbur, TE, Georgia. Sullivan, John, SS, California Sullivan, Kent, P, California Lutheran.	1987 1966-71, 1974 1985, 1987 1985, 1987 1975 1998-95 1967 1976-95 1975-86 1970-71 1988 1988
Stadnik, John, C, W. Illinois Staggs, Jeff, LB, San Diego State. Stanley, Walter, WR, Mesa, Colo Steels, Anthony, RB, Nebraska Stein, Bob, LB, Minnesota Stephens, Tremayne, RB, North Carolina St Stephenson, Kay, QB, Florida Stewart, Wayne, TE, California Still, Bryan, WR, Virginia Tech Stoltenberg, Bryan, C, Colorado Stratton, Mike, LB, Tennesee Stringert, Hal, CB, Hawaii Strozier, Art, TE, Kansas State Strozier, Wilbur, TE, Georgia. Sullivan, John, SS, California Sullivan, Kent, P, California Lutheran.	1987 1966-71, 1974 1985, 1987 1985, 1987 1975 1998-95 1967 1976-95 1975-86 1970-71 1988 1988
Stadnik, John, C, W. Illinois. Staggs, Jeff, LB, San Diego State. Stanley, Walter, WR, Mesa, Colo Steels, Anthony, RB, Nebraska. Stein, Bob, LB, Minnesota. Stephens, Tremayne, RB, North Carolina St Stephenson, Kay, QB, Florida. Stewart, Wayne, TE, California. Still, Bryan, WR, Virginia Tech. Stoltenberg, Bryan, C, Colorado. Stratton, Mike, LB, Tennesee. Stringert, Hal, CB, Hawaii. Strozier, Art, TE, Kansas State. Strozier, Wilbur, TE, Georgia. Sullivan, John, SS, California. Sullivan, Kent, P, California Lutheran. Swayne, Harry, T, Rutgers.	1987 1966-71, 1974 1985, 1987 1988-95 1996-95 1996-95 1996-95 1975-86 1975-86 1986-95 1988 1988
Stadnik, John, C, W. Illinois Staggs, Jeff, LB, San Diego State. Stanley, Walter, WR, Mesa, Colo Steels, Anthony, RB, Nebraska Stein, Bob, LB, Minnesota Stephens, Tremayne, RB, North Carolina St Stephenson, Kay, QB, Florida Stethenson, Kay, QB, Florida Still, Bryan, WR, Virginia Tech Stoltenberg, Bryan, C, Colorado Stratton, Mike, LB, Tennesee Stringert, Hal, CB, Hawaii Strozier, Art, TE, Kansas State Strozier, Wilbur, TE, Georgia. Sullivan, John, SS, California Sullivan, Kent, P, California Lutheran. Swayne, Harry, T, Rutgers. Sweeney, Walt, G, Syracuse	1987 1966-71, 1974 1997 1985, 1987 1998-95 1996-95 1996-95 1977 1970-71 1988 1988 1998 1991-96
Stadnik, John, C, W. Illinois Staggs, Jeff, LB, San Diego State. Stanley, Walter, WR, Mesa, Colo Steels, Anthony, RB, Nebraska Stein, Bob, LB, Minnesota Stephens, Tremayne, RB, North Carolina St Stephenson, Kay, QB, Florida Stewart, Wayne, TE, California Still, Bryan, WR, Virginia Tech Stoltenberg, Bryan, C, Colorado. Stratton, Mike, LB, Tennesee Stringert, Hal, CB, Hawaii Strozier, Art, TE, Kansas State Strozier, Wilbur, TE, Georgia. Sullivan, John, SS, California Sullivan, Kent, P, California Lutheran. Swayne, Harry, T, Rutgers. Sweeney, Walt, G, Syracuse	1987 1966-71, 1974 1997 1985, 1987 1998-95 1996-95 1996-95 1977 1970-71 1988 1988 1998 1991-96
Stadnik, John, C, W. Illinois Staggs, Jeff, LB, San Diego State. Stanley, Walter, WR, Mesa, Colo Steels, Anthony, RB, Nebraska. Stein, Bob, LB, Minnesota. Stephens, Tremayne, RB, North Carolina St Stephenson, Kay, QB, Florida. Stethenson, Kay, QB, Florida. Still, Bryan, WR, Virginia Tech. Stoltenberg, Bryan, C, Colorado. Stratton, Mike, LB, Tennesee. Stringert, Hal, CB, Hawaii. Strozier, Art, TE, Kansas State. Strozier, Wilbur, TE, Georgia. Sullivan, John, SS, California Sullivan, Kent, P, California Lutheran. Swayne, Harry, T, Rutgers. Sweeney, Walt, G, Syracuse. Sweet, Joe, WR, Tennessee State.	1987 1966-71, 1974 1997 1985, 1987 1998-95 1996-95 1996-95 1977 1970-71 1988 1986 1991 1991-96 1991-96
Stadnik, John, C, W. Illinois. Staggs, Jeff, LB, San Diego State. Stanley, Walter, WR, Mesa, Colo Steels, Anthony, RB, Nebraska. Stein, Bob, LB, Minnesota. Stephens, Tiemayne, RB, North Carolina St Stephenson, Kay, QB, Florida. Stewart, Wayne, TE, California. Still, Bryan, WR, Virginia Tech. Stoltenberg, Bryan, C, Colorado. Stratton, Mike, LB, Tennesee. Stringert, Hal, CB, Hawaii. Strozier, Art, TE, Kansas State. Strozier, Wilbur, TE, Georgia. Sullivan, John, SS, California Lutheran. Swayne, Harry, T, Rutgers. Sweeney, Walt, G, Syracuse. Sweet, Joe, WR, Tennessee State. Swift, Michael, CB, Austin Peay.	
Stadnik, John, C, W. Illinois Staggs, Jeff, LB, San Diego State. Stanley, Walter, WR, Mesa, Colo Steels, Anthony, RB, Nebraska. Stein, Bob, LB, Minnesota. Stephens, Tremayne, RB, North Carolina St Stephenson, Kay, QB, Florida. Stethenson, Kay, QB, Florida. Still, Bryan, WR, Virginia Tech. Stoltenberg, Bryan, C, Colorado. Stratton, Mike, LB, Tennesee. Stringert, Hal, CB, Hawaii. Strozier, Art, TE, Kansas State. Strozier, Wilbur, TE, Georgia. Sullivan, John, SS, California Sullivan, Kent, P, California Lutheran. Swayne, Harry, T, Rutgers. Sweeney, Walt, G, Syracuse. Sweet, Joe, WR, Tennessee State.	
Stadnik, John, C, W. Illinois. Staggs, Jeff, LB, San Diego State. Stanley, Walter, WR, Mesa, Colo Steels, Anthony, RB, Nebraska. Stein, Bob, LB, Minnesota. Stephens, Tiemayne, RB, North Carolina St Stephenson, Kay, QB, Florida. Stewart, Wayne, TE, California. Still, Bryan, WR, Virginia Tech. Stoltenberg, Bryan, C, Colorado. Stratton, Mike, LB, Tennesee. Stringert, Hal, CB, Hawaii. Strozier, Art, TE, Kansas State. Strozier, Wilbur, TE, Georgia. Sullivan, John, SS, California Lutheran. Swayne, Harry, T, Rutgers. Sweeney, Walt, G, Syracuse. Sweet, Joe, WR, Tennessee State. Swift, Michael, CB, Austin Peay.	1987 1966-71, 1974 1995, 1987 1985, 1987 1998-95 1966-71 1996-95 1997 1975-86 1986 1993 1991-96 1993-97 1997-97
Stadnik, John, C, W. Illinois. Staggs, Jeff, LB, San Diego State. Stanley, Walter, WR, Mesa, Colo Steels, Anthony, RB, Nebraska. Stein, Bob, LB, Minnesota. Stephens, Tiemayne, RB, North Carolina St Stephenson, Kay, QB, Florida. Stewart, Wayne, TE, California. Still, Bryan, WR, Virginia Tech. Stoltenberg, Bryan, C, Colorado. Stratton, Mike, LB, Tennesee. Stringert, Hal, CB, Hawaii. Strozier, Art, TE, Kansas State. Strozier, Wilbur, TE, Georgia. Sullivan, John, SS, California Lutheran. Swayne, Harry, T, Rutgers. Sweeney, Walt, G, Syracuse. Sweet, Joe, WR, Tennessee State. Swift, Michael, CB, Austin Peay. Sykes, John, RB, Morgan State.	1987 1966-71, 1974 1995, 1987 1985, 1987 1998-95 1966-71 1996-95 1997 1975-86 1986 1993 1991-96 1993-97 1997-97
Stadnik, John, C, W. Illinois Staggs, Jeff, LB, San Diego State. Stanley, Walter, WR, Mesa, Colo. Steels, Anthony, RB, Nebraska Stein, Bob, LB, Minnesota Stephens, Tremayne, RB, North Carolina St. Stephenson, Kay, QB, Florida Stewart, Wayne, TE, California. Still, Bryan, WR, Virginia Tech Stoltenberg, Bryan, C, Colorado Stratton, Mike, LB, Tennesee Stringert, Hal, CB, Hawaii Strozier, Art, TE, Kansas State Strozier, Wilbur, TE, Georgia. Sullivan, John, SS, California Sullivan, Kent, P, California Lutheran. Swayne, Harry, T, Rutgers. Sweeney, Walt, G, Syracuse Sweet, Joe, WR, Tennessee State Swift, Michael, CB, Austin Peay Sykes, John, RB, Morgan State	1987 1966-71, 1974 1985, 1987 1988-95 1998-95 1996-95 1975-86 1970-71 1988 1988 1991-96 1991-96 1991-97 1997-1997
Stadnik, John, C, W. Illinois Staggs, Jeff, LB, San Diego State. Stanley, Walter, WR, Mesa, Colo Steels, Anthony, RB, Nebraska. Stein, Bob, LB, Minnesota. Stephens, Tiemayne, RB, North Carolina St. Stephenson, Kay, QB, Florida Stetynenson, Kay, QB, Florida Still, Bryan, WR, Virginia Tech Stoltenberg, Bryan, C, Colorado. Stratton, Mike, LB, Tennesee Stringert, Hal, CB, Hawaii Strozier, Art, TE, Kansas State Strozier, Art, TE, Kansas State Strozier, Wilbur, TE, Georgia. Sullivan, John, SS, California Sullivan, Kent, P, California Lutheran. Swayne, Harry, T, Rutgers. Sweeney, Walt, G, Syracuse Sweet, Joe, WR, Tennessee State Swift, Michael, CB, Austin Peay Sykes, John, RB, Morgan State  T Tanner, John, LB, Tennesee State	1987 1966-71, 1974 1997 1985, 1987 1998-95 1996-95 1997 1997 1996-95 1997 1970-71 1988 1986 1997 1991-96 1963-73 1975 1975 1975
Stadnik, John, C, W. Illinois. Staggs, Jeff, LB, San Diego State. Stanley, Walter, WR, Mesa, Colo Steels, Anthony, RB, Nebraska Stein, Bob, LB, Minnesota. Stephens, Tremayne, RB, North Carolina St Stephenson, Kay, QB, Florida. Stewart, Wayne, TE, California. Still, Bryan, WR, Virginia Tech Stoltenberg, Bryan, C, Colorado. Stratton, Mike, LB, Tennesee. Stringert, Hal, CB, Hawaii. Strozier, Art, TE, Kansas State. Strozier, Wilbur, TE, Georgia. Sullivan, John, SS, California. Sullivan, John, SS, California Lutheran. Swayne, Harry, T, Rutgers. Sweeney, Walt, G, Syracuse. Sweet, Joe, WR, Tennessee State. Swift, Michael, CB, Austin Peay. Sykes, John, RB, Morgan State.  T Tanner, John, LB, Tennesee State. Tanner, John, LB, Tennesee State. Tanner, John, LB, Tennesee State.	1987 1966-71, 1974 1996-71, 1974 1998-99 1998-99 1996-99 1996-99 1997 1975-80 1998-99 1998-99 1998-99 1998-99 1998-99 1998-99 1998-99 1998-99 1998-99 1998-99 1998-99 1998-99 1998-99 1998-99 1998-99 1998-99 1998-99 1998-99 1998-99 1998-99 1998-99 1998-99 1998-99 1998-99 1998-99 1998-99 1998-99 1998-99 1998-99 1998-99 1998-99 1998-99 1998-99 1998-99 1998-99 1998-99 1998-99 1998-99 1998-99 1998-99 1998-99 1998-99 1998-99 1998-99 1998-99 1998-99 1998-99 1998-99 1998-99 1998-99 1998-99 1998-99 1998-99 1998-99 1998-99 1998-99 1998-99 1998-99 1998-99 1998-99 1998-99 1998-99 1998-99 1998-99 1998-99 1998-99 1998-99 1998-99 1998-99 1998-99 1998-99 1998-99 1998-99 1998-99 1998-99 1998-99 1998-99 1998-99 1998-99 1998-99 1998-99 1998-99 1998-99 1998-99 1998-99 1998-99 1998-99 1998-99 1998-99 1998-99 1998-99 1998-99 1998-99 1998-99 1998-99 1998-99 1998-99 1998-99 1998-99 1998-99 1998-99 1998-99 1998-99 1998-99 1998-99 1998-99 1998-99 1998-99 1998-99 1998-99 1998-99 1998-99 1998-99 1998-99 1998-99 1998-99 1998-99 1998-99 1998-99 1998-99 1998-99 1998-99 1998-99 1998-99 1998-99 1998-99 1998-99 1998-99 1998-99 1998-99 1998-99 1998-99 1998-99 1998-99 1998-99 1998-99 1998-99 1998-99 1998-99 1998-99 1998-99 1998-99 1998-99 1998-99 1998-99 1998-99 1998-99 1998-99 1998-99 1998-99 1998-99 1998-99 1998-99 1998-99 1998-99 1998-99 1998-99 1998-99 1998-99 1998-99 1998-99 1998-99 1998-99 1998-99 1998-99 1998-99 1998-99 1998-99 1998-99 1998-99 1998-99 1998-99 1998-99 1998-99 1998-99 1998-99 1998-99 1998-99 1998-99 1998-99 1998-99 1998-99 1998-99 1998-99 1998-99 1998-99 1998-99 1998-99 1998-99 1998-99 1998-99 1998-99 1998-99 1998-99 1998-99 1998-99 1998-99 1998-99 1998-99 1998-99 1998-99 1998-99 1998-99 1998-99 1998-99 1998-99 1998-99 1998-99 1998-99 1998-99 1998-99 1998-99 1998-99 1998-99 1998-99 1998-99 1998-99 1998-99 1998-99 1998-99 1998-99 1998-99 1998-99 1998-99 1998-99 1998-99 1998-99 1998-99 1998-99 1998-99 1998-99 1998-99 1998-99 1998-99 1998-99 1998-99 1998-99 1998-99 1998-99 1998-99 1998-99 1998-99 1998-99 1998-99 1998-99 1998-99
Stadnik, John, C, W. Illinois. Staggs, Jeff, LB, San Diego State. Stanley, Walter, WR, Mesa, Colo Steels, Anthony, RB, Nebraska Stein, Bob, LB, Minnesota. Stephens, Tremayne, RB, North Carolina St Stephenson, Kay, QB, Florida. Stewart, Wayne, TE, California. Still, Bryan, WR, Virginia Tech Stoltenberg, Bryan, C, Colorado. Stratton, Mike, LB, Tennesee. Stringert, Hal, CB, Hawaii. Strozier, Art, TE, Kansas State. Strozier, Wilbur, TE, Georgia. Sullivan, John, SS, California. Sullivan, John, SS, California Lutheran. Swayne, Harry, T, Rutgers. Sweeney, Walt, G, Syracuse. Sweet, Joe, WR, Tennessee State. Swift, Michael, CB, Austin Peay. Sykes, John, RB, Morgan State.  T Tanner, John, LB, Tennesee State. Tanner, John, LB, Tennesee State. Tanner, John, LB, Tennesee State.	1987 1966-71, 1974 1996-71, 1974 1998-99 1998-99 1996-99 1996-99 1997 1975-80 1998-99 1998-99 1998-99 1998-99 1998-99 1998-99 1998-99 1998-99 1998-99 1998-99 1998-99 1998-99 1998-99 1998-99 1998-99 1998-99 1998-99 1998-99 1998-99 1998-99 1998-99 1998-99 1998-99 1998-99 1998-99 1998-99 1998-99 1998-99 1998-99 1998-99 1998-99 1998-99 1998-99 1998-99 1998-99 1998-99 1998-99 1998-99 1998-99 1998-99 1998-99 1998-99 1998-99 1998-99 1998-99 1998-99 1998-99 1998-99 1998-99 1998-99 1998-99 1998-99 1998-99 1998-99 1998-99 1998-99 1998-99 1998-99 1998-99 1998-99 1998-99 1998-99 1998-99 1998-99 1998-99 1998-99 1998-99 1998-99 1998-99 1998-99 1998-99 1998-99 1998-99 1998-99 1998-99 1998-99 1998-99 1998-99 1998-99 1998-99 1998-99 1998-99 1998-99 1998-99 1998-99 1998-99 1998-99 1998-99 1998-99 1998-99 1998-99 1998-99 1998-99 1998-99 1998-99 1998-99 1998-99 1998-99 1998-99 1998-99 1998-99 1998-99 1998-99 1998-99 1998-99 1998-99 1998-99 1998-99 1998-99 1998-99 1998-99 1998-99 1998-99 1998-99 1998-99 1998-99 1998-99 1998-99 1998-99 1998-99 1998-99 1998-99 1998-99 1998-99 1998-99 1998-99 1998-99 1998-99 1998-99 1998-99 1998-99 1998-99 1998-99 1998-99 1998-99 1998-99 1998-99 1998-99 1998-99 1998-99 1998-99 1998-99 1998-99 1998-99 1998-99 1998-99 1998-99 1998-99 1998-99 1998-99 1998-99 1998-99 1998-99 1998-99 1998-99 1998-99 1998-99 1998-99 1998-99 1998-99 1998-99 1998-99 1998-99 1998-99 1998-99 1998-99 1998-99 1998-99 1998-99 1998-99 1998-99 1998-99 1998-99 1998-99 1998-99 1998-99 1998-99 1998-99 1998-99 1998-99 1998-99 1998-99 1998-99 1998-99 1998-99 1998-99 1998-99 1998-99 1998-99 1998-99 1998-99 1998-99 1998-99 1998-99 1998-99 1998-99 1998-99 1998-99 1998-99 1998-99 1998-99 1998-99 1998-99 1998-99 1998-99 1998-99 1998-99 1998-99 1998-99 1998-99 1998-99 1998-99 1998-99 1998-99 1998-99 1998-99 1998-99 1998-99 1998-99 1998-99 1998-99 1998-99 1998-99 1998-99 1998-99 1998-99 1998-99 1998-99 1998-99 1998-99 1998-99 1998-99 1998-99 1998-99 1998-99 1998-99 1998-99 1998-99 1998-99 1998-99 1998-99 1998-99 1998-99 1998-99 1998-99 1998-99
Stadnik, John, C, W. Illinois. Staggs, Jeff, LB, San Diego State. Stanley, Walter, WR, Mesa, Colo Steels, Anthony, RB, Nebraska. Stein, Bob, LB, Minnesota. Stephens, Tremayne, RB, North Carolina St Stephenson, Kay, QB, Florida. Stewart, Wayne, TE, California. Still, Bryan, WR, Virginia Tech. Stoltenberg, Bryan, C, Colorado. Stratton, Mike, LB, Tennesee. Stringert, Hal, CB, Hawaii. Strozier, Art, TE, Kansas State. Strozier, Wilbur, TE, Georgia. Sullivan, John, SS, California. Sullivan, John, SS, California. Sullivan, Kent, P, California Lutheran. Swayne, Harry, T, Rutgers. Sweeney, Walt, G, Syracuse. Sweet, Joe, WR. Tennessee State Swift, Michael, CB, Austin Peay. Sykes, John, RB, Morgan State.  T Tanner, John, LB, Tennesee State Tanuvasa, Maa, DT, Hawaii. Tate, Franklin, LB, North Carolina Central.	1987 1966-71, 1974 1992 1985, 1987 1998-99 1996 1996 1975 1975 1975 1988 1988 1988 1989 1999 1999 1999 199
Stadnik, John, C, W. Illinois Staggs, Jeff, LB, San Diego State. Stanley, Walter, WR, Mesa, Colo Steels, Anthony, RB, Nebraska Stein, Bob, LB, Minnesota Stephens, Tremayne, RB, North Carolina St Stephenson, Kay, QB, Florida Stewart, Wayne, TE, California. Still, Bryan, WR, Virginia Tech Stoltenberg, Bryan, C, Colorado Stratton, Mike, LB, Tennesee Stringert, Hal, CB, Hawaii Strozier, Art, TE, Kansas State Strozier, Wilbur, TE, Georgia. Sullivan, John, SS, California Sullivan, Kent, P, California Lutheran. Swayne, Harry, T, Rutgers Sweeney, Walt, G, Syracuse Sweet, Joe, WR, Tennessee State Swift, Michael, CB, Austin Peay Sykes, John, RB, Morgan State  T Tanner, John, LB, Tennessee State Tanuvasa, Maa, DT, Hawaii Tate, Franklin, LB, North Carolina Central Taylor, Aaron, OL, Notre Dame	1987 1966-71, 1974 1992 1985, 1987 1998-99 1996-99 1996 1977 1975-86 1970-71 1988 1988 1993 1991-96 1997 1975 1975 1975 1975 1975
Stadnik, John, C, W. Illinois. Staggs, Jeff, LB, San Diego State. Stanley, Walter, WR, Mesa, Colo Steels, Anthony, RB, Nebraska. Stein, Bob, LB, Minnesota. Stephens, Tremayne, RB, North Carolina St Stephenson, Kay, QB, Florida. Stewart, Wayne, TE, California. Still, Bryan, WR, Virginia Tech. Stoltenberg, Bryan, C, Colorado. Stratton, Mike, LB, Tennesee. Stringert, Hal, CB, Hawaii. Strozier, Art, TE, Kansas State. Strozier, Wilbur, TE, Georgia. Sullivan, John, SS, California. Sullivan, John, SS, California. Sullivan, Kent, P, California Lutheran. Swayne, Harry, T, Rutgers. Sweeney, Walt, G, Syracuse. Sweet, Joe, WR. Tennessee State Swift, Michael, CB, Austin Peay. Sykes, John, RB, Morgan State.  T Tanner, John, LB, Tennesee State Tanuvasa, Maa, DT, Hawaii. Tate, Franklin, LB, North Carolina Central.	1987 1966-71, 1974 1992 1985, 1987 1998-99 1996-99 1996 1977 1975-86 1970-71 1988 1988 1993 1991-96 1997 1975 1975 1975 1975 1975
Stadnik, John, C, W. Illinois Staggs, Jeff, LB, San Diego State. Stanley, Walter, WR, Mesa, Colo. Steels, Anthony, RB, Nebraska Stein, Bob, LB, Minnesota Stephens, Tremayne, RB, North Carolina St. Stephenson, Kay, QB, Florida Still, Bryan, WR, Virginia Tech Stoltenberg, Bryan, C, Colorado Stratton, Mike, LB, Tennesee Stringert, Hal, CB, Hawaii Strozier, Art, TE, Kansas State Strozier, Art, TE, Kansas State Strozier, Wilbur, TE, Georgia. Sullivan, John, SS, California Sullivan, Kent, P, Celifornia Lutheran. Swayne, Harry, T, Rutgers Sweeney, Walt, G, Syracuse Sweet, Joe, WR, Tennessee State Swift, Michael, CB, Austin Peay Sykes, John, RB, Morgan State  T Tanner, John, LB, Tennesee State Tanuvasa, Maa, DT, Hawaii Tate, Franklin, LB, North Carolina Central Taylor, Jessie, RB, Cincinnati	1987 1966-71, 1974 1997 1988-95 1988-96 1997 1998-96 1997 1997 1998-96 1997 1998-96 1998 1998 1998 1998 1998 1998 1997 1997
Stadnik, John, C, W. Illinois Staggs, Jeff, LB, San Diego State. Stanley, Walter, WR, Mesa, Colo. Steels, Anthony, RB, Nebraska. Stein, Bob, LB, Minnesota. Stephens, Tiemayne, RB, North Carolina St. Stephenson, Kay, QB, Florida Still, Bryan, WR, Virginia Tech Stoltenberg, Bryan, C, Colorado. Stratton, Mike, LB, Tennesee Stringert, Hal, CB, Hawaii Strozier, Art, TE, Kansas State Strozier, Art, TE, Kansas State Strozier, Wilbur, TE, Georgia. Sullivan, John, SS, California Lutheran. Swayne, Harry, T, Rutgers. Sweeney, Walt, G, Syracuse Sweet, Joe, WR, Tennessee State Swift, Michael, CB, Austin Peay Sykes, John, RB, Morgan State  T Tanner, John, LB, Tennesee State Tanuvasa, Maa, DT, Hawaii Tate, Franklin, LB, North Carolina Central Taylor, Aaron, OL, Notre Dame Taylor, Jessie, RB, Cincinnati Taylor, John, LB, Hawaii	
Stadnik, John, C, W. Illinois. Staggs, Jeff, LB, San Diego State. Stanley, Walter, WR, Mesa, Colo Steels, Anthony, RB, Nebraska. Stein, Bob, LB, Minnesota. Stephens, Tremayne, RB, North Carolina St Stephenson, Kay, QB, Florida. Stewart, Wayne, TE, California. Still, Bryan, WR, Virginia Tech. Stoltenberg, Bryan, C, Colorado. Stratton, Mike, LB, Tennesee. Stringert, Hal, CB, Hawaii. Strozier, Art, TE, Kansas State. Strozier, Wilbur, TE, Georgia. Sullivan, John, SS, California. Sullivan, John, SS, California. Swayne, Harry, T, Rutgers. Sweeney, Walt, G, Syracuse. Sweet, Joe, WR, Tennessee State. Swift, Michael, CB, Austin Peay. Sykes, John, RB, Morgan State.  T Tanner, John, LB, Tennesee State Tanuvasa, Maa, DT, Hawaii. Tate, Franklin, LB, North Carolina Central Taylor, Jessie, RB, Cincinnati Taylor, John, LB, Hawaii. Taylor, John, LB, Hawaii. Taylor, John, LB, Hawaii.	1987 1966-71, 1974 1992 1985, 1987 1998-99 1996 1996 1997 1975 1975 1988 1988 1988 1996 1997 1977 1977 1988 1988 1998 1991 1977 1977
Stadnik, John, C, W. Illinois Staggs, Jeff, LB, San Diego State. Stanley, Walter, WR, Mesa, Colo. Steels, Anthony, RB, Nebraska. Stein, Bob, LB, Minnesota. Stephens, Tiemayne, RB, North Carolina St. Stephenson, Kay, QB, Florida Still, Bryan, WR, Virginia Tech Stoltenberg, Bryan, C, Colorado. Stratton, Mike, LB, Tennesee Stringert, Hal, CB, Hawaii Strozier, Art, TE, Kansas State Strozier, Art, TE, Kansas State Strozier, Wilbur, TE, Georgia. Sullivan, John, SS, California Lutheran. Swayne, Harry, T, Rutgers. Sweeney, Walt, G, Syracuse Sweet, Joe, WR, Tennessee State Swift, Michael, CB, Austin Peay Sykes, John, RB, Morgan State  T Tanner, John, LB, Tennesee State Tanuvasa, Maa, DT, Hawaii Tate, Franklin, LB, North Carolina Central Taylor, Aaron, OL, Notre Dame Taylor, Jessie, RB, Cincinnati Taylor, John, LB, Hawaii	1987 1966-71, 1974 1992 1985, 1987 1998-99 1996 1996 1997 1975 1975 1988 1988 1988 1996 1997 1977 1977 1988 1988 1998 1991 1977 1977
Stadnik, John, C, W. Illinois. Staggs, Jeff, LB, San Diego State. Stanley, Walter, WR, Mesa, Colo Steels, Anthony, RB, Nebraska. Stein, Bob, LB, Minnesota. Stephens, Tremayne, RB, North Carolina St Stephenson, Kay, QB, Florida. Stewart, Wayne, TE, California. Still, Bryan, WR, Virginia Tech. Stoltenberg, Bryan, C, Colorado. Stratton, Mike, LB, Tennesee. Stringert, Hal, CB, Hawaii. Strozier, Art, TE, Kansas State. Strozier, Wilbur, TE, Georgia. Sullivan, John, SS, California. Sullivan, John, SS, California. Swayne, Harry, T, Rutgers. Sweeney, Walt, G, Syracuse. Sweet, Joe, WR, Tennessee State. Swift, Michael, CB, Austin Peay. Sykes, John, RB, Morgan State.  T Tanner, John, LB, Tennesee State Tanuvasa, Maa, DT, Hawaii. Tate, Franklin, LB, North Carolina Central Taylor, Aaron, OL, Notre Dame. Taylor, Jessie, RB, Cincinnati. Taylor, John, LB, Hawaii. Taylor, Ken, CB, Oregon State. Taylor, Kitrick, WR, Washington State.	1987 1966-71, 1974 1997 1988-99 1998-99 1998-99 1998-99 1977 1978-99 1998-99 1998-99 1999 1999 1999 1999
Stadnik, John, C, W. Illinois Staggs, Jeff, LB, San Diego State. Stanley, Walter, WR, Mesa, Colo. Steels, Anthony, RB, Nebraska Stein, Bob, LB, Minnesota Stephens, Tremayne, RB, North Carolina St. Stephenson, Kay, QB, Florida Stetynenson, Kay, QB, Florida Still, Bryan, WR, Virginia Tech Stoltenberg, Bryan, C, Colorado Stratton, Mike, LB, Tennesee Stringert, Hal, CB, Hawaii Strozier, Art, TE, Kansas State Strozier, Wilbur, TE, Georgia. Sullivan, John, SS, California Sullivan, Kent, P, California Lutheran. Swayne, Harry, T, Rutgers. Sweeney, Walt, G, Syracuse Sweet, Joe, WR, Tennessee State Swift, Michael, CB, Austin Peay Sykes, John, RB, Morgan State  T Tanner, John, LB, Tennesee State Tanuvasa, Maa, DT, Hawaii Tate, Franklin, LB, North Carolina Central Taylor, Aaron, OL, Notre Dame Taylor, Jessie, RB, Cincinnati Taylor, Jessie, RB, Cincinnati Taylor, Jessie, RB, Cincinnati Taylor, Jessie, RB, Cincinnati Taylor, Ken, CB, Oregon State. Taylor, Sammie, WR, Grambling	1987 1966-71, 1974 1997 1988-95 1998-95 1996-95 1997 1997-96 1977 1975-86 1970-71 1988 1988 1998 1991 1991 1997 1997 19
Stadnik, John, C, W. Illinois Staggs, Jeff, LB, San Diego State. Stanley, Walter, WR, Mesa, Colo Steels, Anthony, RB, Nebraska. Stein, Bob, LB, Minnesota. Stephens, Tiemayne, RB, North Carolina St Stephenson, Kay, QB, Florida Still, Bryan, WR, Virginia Tech Stoltenberg, Bryan, C, Colorado. Stratton, Mike, LB, Tennesee Stringert, Hal, CB, Hawaii Strozier, Art, TE, Kansas State Strozier, Art, TE, Kansas State Strozier, Wilbur, TE, Georgia. Sullivan, John, SS, California Julivan, Kent, P, California Lutheran. Swayne, Harry, T, Rutgers. Sweeney, Walt, G, Syracuse Sweet, Joe, WR, Tennessee State Swift, Michael, CB, Austin Peay Sykes, John, RB, Morgan State  T Tanner, John, LB, Tennesee State Tanuvasa, Maa, DT, Hawaii Tate, Franklin, LB, North Carolina Central Taylor, Aaron, OL, Notre Dame Taylor, Jessie, RB, Cincinnati Taylor, John, LB, Hawaii Taylor, Ken, CB, Oregon State Taylor, Kitrick, WR, Washington State Taylor, Sammie, WR, Grambling Taylor, Sammie, WR, Grambling Taylor, Sammie, WR, Grambling	1987 1966-71, 1974 1997 1985, 1987 1998-95 1996-95 1997 1997 1997 1998-95 1997 1998-95 1997 1998-95 1997 1998-95 1997 1998-95 1998-95 1998-95 1998-95 1998-95 1998-95 1998-95 1998-95 1998-95 1998-95 1998-95 1998-95 1998-95 1998-95 1998-95 1998-95 1998-95 1998-95 1998-95 1998-95 1998-95 1998-95 1998-95 1998-95 1998-95 1998-95 1998-95 1998-95 1998-95 1998-95 1998-95 1998-95 1998-95 1998-95 1998-95 1998-95 1998-95 1998-95 1998-95 1998-95 1998-95 1998-95 1998-95 1998-95 1998-95 1998-95 1998-95
Stadnik, John, C, W. Illinois Staggs, Jeff, LB, San Diego State. Stanley, Walter, WR, Mesa, Colo. Steels, Anthony, RB, Nebraska Stein, Bob, LB, Minnesota Stephens, Tremayne, RB, North Carolina St. Stephenson, Kay, QB, Florida Stetynenson, Kay, QB, Florida Still, Bryan, WR, Virginia Tech Stoltenberg, Bryan, C, Colorado Stratton, Mike, LB, Tennesee Stringert, Hal, CB, Hawaii Strozier, Art, TE, Kansas State Strozier, Wilbur, TE, Georgia. Sullivan, John, SS, California Sullivan, Kent, P, California Lutheran. Swayne, Harry, T, Rutgers. Sweeney, Walt, G, Syracuse Sweet, Joe, WR, Tennessee State Swift, Michael, CB, Austin Peay Sykes, John, RB, Morgan State  T Tanner, John, LB, Tennesee State Tanuvasa, Maa, DT, Hawaii Tate, Franklin, LB, North Carolina Central Taylor, Aaron, OL, Notre Dame Taylor, Jessie, RB, Cincinnati Taylor, Jessie, RB, Cincinnati Taylor, Jessie, RB, Cincinnati Taylor, Jessie, RB, Cincinnati Taylor, Ken, CB, Oregon State. Taylor, Sammie, WR, Grambling	1987 1966-71, 1974 1997 1985, 1987 1998-95 1996-95 1997 1997 1997 1998-95 1997 1998-95 1997 1998-95 1997 1998-95 1997 1998-95 1998-95 1998-95 1998-95 1998-95 1998-95 1998-95 1998-95 1998-95 1998-95 1998-95 1998-95 1998-95 1998-95 1998-95 1998-95 1998-95 1998-95 1998-95 1998-95 1998-95 1998-95 1998-95 1998-95 1998-95 1998-95 1998-95 1998-95 1998-95 1998-95 1998-95 1998-95 1998-95 1998-95 1998-95 1998-95 1998-95 1998-95 1998-95 1998-95 1998-95 1998-95 1998-95 1998-95 1998-95 1998-95 1998-95



Tensi, Steve, QB, Florida State	1965-66 I	Weldon, Casey, QB,
Thaxton, Galand, LB, Wyoming		Welker, Wes, WR, Te
Thaxton, James, TE, Tennessee State		Wells, Robert, T, Joh
Thelwell, Ryan, WR, Minnesota		
		Wenzel, Ralph, G, Sa
Thigpen, Yancey, WR, Winston-Salem State		Wersching, Ray, K, C
Thomas, Bob, K, Notre Dame		West, Jeff, P, Cincinr
Thomas, Bob, RB, Arizona State		Westmoreland, Dick
Thomas, Cornell, DE, West Georgia	1994	North Carolina
Thomas, Duane, RB, West Texas State	1972	Wheeler, Dwight, G,
Thomas, Jesse, S, Michigan State	1960	Whelihan, Craig, QB
Thomas, Jewerl, RB, San Jose State		White, Andre, TE, Flo
Thomas, Johnny, CB, Baylor		White, Ed, G, Califor
Thomas, Lee, DE, Jackson State		White, Lee, RB, Web
Thomas, Mike, RB, Nevada-Las Vegas		White, Ray, LB, Syra
		. , , ,
Thompson, Aundra, WR, East Texas State		White, Reggie, DT, N
Thompson, Broderick, T, Kansas		Whitehead, Bud, S, I
Thompson, Tommy, RB, Southern Illinois		Whitehurst, Charlie,
Thornton, George, DT, Alabama		Whitley, Curtis, C, Cl
Thrift, Cliff, LB, E. Central Oklahoma		Whitman, Josh, TE, I
Tipton, Dave, DE, Stanford	. 1974-75	Whitmyer, Nat, CB, 1
Tolbert, Jim, S, Lincoln, Mo	-71, 1976	Wilcher, Mike, LB, N
Tolliver, Billy Joe, QB, Texas Tech	. 1989-90	Wiley, Marcellus, DE
Tomlinson, LaDainian, RB,		Wilhelm, Matt, LB, C
Texas Christian	2001-07	Wilkerson, Doug, G,
Toth, Tom, T, Western Michigan.		North Carolina
Tovar, Steve, LB, Ohio State		Williams, Al, WR, Ne
Trapp, Richard, WR, Florida		Williams, Clarence, F
Travenio, Herb, K, Texas College		Williams, Dave, WR,
Tucker, Jyles, LB, Wake Forest		Williams, Eric, LB, Sc
Tuckett, Phil, WR, Weber State		Williams, Gerome, S,
Tuinei, Van, DE, Arizona	1997	Williams, Henry, CB,
Tuipulotu, Peter, RB, Brigham Young	1992	Williams, Jamal, DT,
Turner, John, DB, Miami, Fla	1984	Williams, Jeff, T, Rho
Turner, Michael, RB, Northern Illinois	. 2004-07	Williams, Jerrol, OLB
Turner, Nate, WR, Nevada-Las Vegas		Williams, Lee, DE, Be
Turner, Scott, CB, Illinois		Williams, Lester, NT,
Tuthill, James, K, Cal Poly-San Luis Obispo		Williams, Mike, CB, L
Tyler, Maurice, S, Morgan State		Williams, Sam, S, Cal
lyler, Maurice, J, Morgan State	15/5	Williams, Sammy, T,
U-V		
	1005	Williams, Tom, DT, C
Umphrey, Rich, G, Colorado		Wilson, Earl, DE, Ker
Unitas, Johnny, QB, Louisville		Wilson, Jerry, S, Sou
Unrein, Terry, NT, Colorado State		Wilson, Karl, DE, Lou
Usher, Darryl, WR-KR, Illinois	1989	Wilson, Walter, WR,
VanBuren, Courtney, T, Arkansas-Pine Bluff	. 2003-04	Winslow, Kellen, TE,
Van Raaphorst, Dick, K, Ohio State	. 1966-67	Winter, Blaise, DE, S
Vanhorse, Sean, CB, Howard	. 1992-94	Withrow, Cal, C, Ken
Vanover, Tamarick, WR, Florida State	2002	Withrow, Cory, C, W
Vertefeuille, Brian, G, Idaho State		Wojcik, Greg, DT, So
Vlasic, Mark, QB, Iowa		Womble, Royce, FL,
Volek, Billy, OB, Fresno State		Wood, Dick, QB, Aut
Voich, billy, QB, Fresho State	. 2000 07	Wood, Mike, K, SW
VA/		
Wassan Danie D Cal Chata Nasthaidea	100/	Woodard, Ken, LB, T
Wagner, Bryan, P, Cal State Northridge	1994	Woodcock, John, DE
Walczak, Mark, TE, Arizona1		Woods, Don, RB, Ne
Walker, Derrick, TE, Michigan		Wright, Ernie, T, Ohio
Walker, Jeff, G, Memphis		Wyatt, Kevin, CB, Ar
Walker, Wayne, WR, Texas Tech		
Wallace, Henry, CB, Pacific	1960	
Waller, Ron, RB, Maryland		Young, Andre, S, Lou
Walters, Danny, CB, Arkansas		Young, Duane, TE, M
Ware, Timmie, WR, Southern California		Young, Glen, LB, Syr.
Warren, Jim, DB, Illinois.		Young, Lonnie, S, Mi
Washington, Joe, RB, Oklahoma		Young, Rickey, RB, Ja
Washington, Russ, T, Missouri		Young, Wilbur, DE, V
		Zacharv. Ken. RB. Ok
Watts, Ted, S. Texas Tech		,
Webb, Jimmy, DT, Mississippi State		Zandofsky, Mike, G,
Weddle, Eric, S, Utah	∠UU/	Zeman, Bob, S, Wisc

Weldon, Casey, QB, Florida State	1997
Welker, Wes, WR, Texas Tech	
Wells. Robert. T. Johnson C. Smith	
Wenzel, Ralph, G, San Diego State	
Wersching, Ray, K, California	1973-76
West, Jeff, P, Cincinnati	1976-79
Westmoreland, Dick, CB,	
North Carolina A&T	1007.05
Wheeler, Dwight, G, Clemson	
Whelihan, Craig, QB, Pacific	1995-98
White, Andre, TE, Florida A&M	
White, Ed, G, California	
White Lee DD Weber Chate	
White, Lee, RB, Weber State	
White, Ray, LB, Syracuse	19/1-/3
White, Reggie, DT, North Carolina A&T	1992-94
Whitehead, Bud, S, Florida State	1961-68
Whitehurst, Charlie, QB, Clemson	
Whitley, Curtis, C, Clemson.	1992-94
Whitman, Josh, TE, Illinois.	
Whitmyer, Nat, CB, Washington	1966-67
Wilcher, Mike, LB, North Carolina	1991
Wiley, Marcellus, DE, Columbia	
Wilhelm, Matt, LB, Ohio State	2003-07
Wilkerson, Doug, G,	
North Carolina Central	1971-84
Williams, Al, WR, Nevada	
Williams, Clarence, RB, South Carolina	
Williams Davis WD Washington	
Williams, Dave, WR, Washington	1972
Williams, Eric, LB, Southern California	
Williams, Gerome, S, Houston	1997-98
Williams, Henry, CB, San Diego State	1983
Williams, Jamal, DT, Oklahoma State	
Williams, Jeff, T, Rhode Island	1981
Williams, Jerrol, OLB, Purdue	
Williams, Lee, DE, Bethune-Cookman	1984-90
TAPID I - NITAR - FI	
Williams, Lester, N.I. Miami, Fla	1986
Williams, Lester, NT, Miami, Fla	
Williams, Mike, CB, Louisiana State	1975-82
Williams, Mike, CB, Louisiana State	1975-82 1974-75
Williams, Mike, CB, Louisiana State Williams, Sam, S, California Williams, Sammy, T, Oklahoma	1975-82 1974-75 2002
Williams, Mike, CB, Louisiana State Williams, Sam, S, California Williams, Sammy, T, Oklahoma	1975-82 1974-75 2002
Williams, Mike, CB, Louisiana State Williams, Sam, S, California Williams, Sammy, T, Oklahoma. Williams, Tom, DT, California-Davis.	1975-82 1974-75 2002 1970-71
Williams, Mike, CB, Louisiana State Williams, Sam, S, California Williams, Sammy, T, Oklahoma. Williams, Tom, DT, California-Davis. Wilson, Earl, DE, Kentucky	1975-82 1974-75 2002 1970-71 1985-87
Williams, Mike, CB, Louisiana State Williams, Sam, S, California Williams, Sammy, T, Oklahoma. Williams, Tom, DT, California-Davis. Wilson, Earl, DE, Kentucky Wilson, Jerry, S, Southern, La.	1975-82 1974-75 2002 1970-71 1985-87 2002-05
Williams, Mike, CB, Louisiana State Williams, Sam, S, California Williams, Sammy, T, Oklahoma. Williams, Tom, DT, California-Davis. Wilson, Earl, DE, Kentucky. Wilson, Jerry, S, Southern, La. Wilson, Karl, DE, Louisiana State	1975-82 1974-75 2002 1970-71 1985-87 2002-05 1987-88
Williams, Mike, CB, Louisiana State Williams, Sam, S, California Williams, Sammy, T, Oklahoma. Williams, Tom, DT, California-Davis. Wilson, Earl, DE, Kentucky. Wilson, Jerry, S, Southern, La. Wilson, Karl, DE, Louisiana State Wilson, Walter, WR, East Carolina.	1975-82 1974-75 2002 1970-71 1985-87 2002-05 1987-88
Williams, Mike, CB, Louisiana State Williams, Sam, S, California Williams, Sammy, T, Oklahoma. Williams, Tom, DT, California-Davis. Wilson, Earl, DE, Kentucky Wilson, Jerry, S, Southern, La. Wilson, Karl, DE, Louisiana State Wilson, Walter, WR, East Carolina. Wirslow, Kellen, TE, Missouri.	1975-82 1974-75 2002 1970-71 1985-87 2002-05 1987-88 1990
Williams, Mike, CB, Louisiana State Williams, Sam, S, California Williams, Sammy, T, Oklahoma. Williams, Tom, DT, California-Davis. Wilson, Earl, DE, Kentucky Wilson, Jerry, S, Southern, La. Wilson, Karl, DE, Louisiana State Wilson, Walter, WR, East Carolina. Wirslow, Kellen, TE, Missouri.	1975-82 1974-75 2002 1970-71 1985-87 2002-05 1987-88 1990
Williams, Mike, CB, Louisiana State Williams, Sam, S, California Williams, Sammy, T, Oklahoma. Williams, Tom, DT, California-Davis. Wilson, Earl, DE, Kentucky Wilson, Jerry, S, Southern, La. Wilson, Karl, DE, Louisiana State Wilson, Walter, WR, East Carolina. Winslow, Kellen, TE, Missouri. Winter, Blaise, DE, Syracuse 1986-8	1975-82 1974-75 2002 1970-71 1985-87 2002-05 1987-88 1990 1979-87 7, 1992-94
Williams, Mike, CB, Louisiana State Williams, Sam, S, California Williams, Sammy, T, Oklahoma. Williams, Tom, DT, California-Davis. Wilson, Earl, DE, Kentucky. Wilson, Jerry, S, Southern, La. Wilson, Karl, DE, Louisiana State Wilson, Walter, WR, East Carolina. Winslow, Kellen, TE, Missouri. Winter, Blaise, DE, Syracuse. 1986-8 Withrow, Cal, C, Kentucky.	1975-82 1974-75 2002 1970-71 1985-87 2002-05 1987-88 1990 1979-87 7, 1992-94 1970
Williams, Mike, CB, Louisiana State Williams, Sam, S, California Williams, Samm, T, Oklahoma. Williams, Tom, DT, California-Davis. Wilson, Earl, DE, Kentucky. Wilson, Jerry, S, Southern, La. Wilson, Karl, DE, Louisiana State Wilson, Walter, WR, East Carolina. Winslow, Kellen, TE, Missouri. Winter, Blaise, DE, Syracuse	1975-82 1974-75 2002 1970-71 1985-87 2002-05 1987-88 1990 1979-87 7, 1992-94 1970 2006-07
Williams, Mike, CB, Louisiana State Williams, Sam, S, California Williams, Sammy, T, Oklahoma. Williams, Tom, DT, California-Davis. Wilson, Earl, DE, Kentucky Wilson, Jerry, S, Southern, La. Wilson, Karl, DE, Louisiana State Wilson, Walter, WR, East Carolina. Winslow, Kellen, TE, Missouri. Winter, Blaise, DE, Syracuse Withrow, Cal, C, Kentucky Withrow, Cory, C, Washington State Wojcik, Greg, DT, Southern California	1975-82 1974-75 2002 1970-71 1985-87 2002-05 1987-88 1990 1979-87 7, 1992-94 1970 2006-07 1972-73
Williams, Mike, CB, Louisiana State Williams, Sam, S, California Williams, Samm, T, Oklahoma. Williams, Tom, DT, California-Davis. Wilson, Earl, DE, Kentucky. Wilson, Jerry, S, Southern, La. Wilson, Karl, DE, Louisiana State Wilson, Walter, WR, East Carolina. Winslow, Kellen, TE, Missouri. Winter, Blaise, DE, Syracuse	1975-82 1974-75 2002 1970-71 1985-87 2002-05 1987-88 1990 1979-87 7, 1992-94 1970 2006-07 1972-73
Williams, Mike, CB, Louisiana State Williams, Sam, S, California Williams, Sam, S, California Williams, Tom, DT, California-Davis. Wilson, Earl, DE, Kentucky Wilson, Jerry, S, Southern, La. Wilson, Karl, DE, Louisiana State Wilson, Walter, WR, East Carolina. Winslow, Kellen, TE, Missouri. Winter, Blaise, DE, Syracuse Withrow, Cal, C, Kentucky Withrow, Cory, C, Washington State Wojcik, Greg, DT, Southern California Womble, Royce, FL, North Texas.	1975-82 1974-75 
Williams, Mike, CB, Louisiana State Williams, Sam, S, California Williams, Sam, T, Oklahoma. Williams, Tom, DT, California-Davis. Wilson, Earl, DE, Kentucky. Wilson, Jerry, S, Southern, La. Wilson, Karl, DE, Louisiana State Wilson, Walter, WR, East Carolina. Winslow, Kellen, TE, Missouri. Winter, Blaise, DE, Syracuse	1975-82 1974-75 
Williams, Mike, CB, Louisiana State Williams, Sam, S, California Williams, Sam, T, Oklahoma. Williams, Tom, DT, California-Davis. Wilson, Earl, DE, Kentucky. Wilson, Jerry, S, Southern, La. Wilson, Karl, DE, Louisiana State Wilson, Walter, WR, East Carolina. Winslow, Kellen, TE, Missouri. Winter, Blaise, DE, Syracuse Withrow, Cal, C, Kentucky. Withrow, Cory, C, Washington State. Wojcik, Greg, DT, Southern California Womble, Royce, FL, North Texas. Wood, Dick, QB, Auburn. Wood, Mike, K, SW Missouri	1975-82 1974-75 2002 1970-71 1985-87 2002-05 1990 1979-87 7, 1992-94 1970 2006-07 1960 1962 1962 1962 1979-80
Williams, Mike, CB, Louisiana State Williams, Sam, S, California Williams, Sammy, T, Oklahoma. Williams, Tom, DT, California-Davis. Wilson, Earl, DE, Kentucky. Wilson, Jerry, S, Southern, La. Wilson, Karl, DE, Louisiana State Wilson, Walter, WR, East Carolina. Winslow, Kellen, TE, Missouri. Winter, Blaise, DE, Syracuse Withrow, Cal, C, Kentucky. Withrow, Cory, C, Washington State Wojcik, Greg, DT, Southern California Womble, Royce, FL, North Texas. Wood, Dick, QB, Auburn Wood, Mike, K, SW Missouri. Woodard, Ken, LB, Tuskegee	1975-82 1974-75 2002 1970-71 1985-87 2002-05 1990 1979-87 7, 1992-94 1970 2006-07 1960 1962 1962 1988-89
Williams, Mike, CB, Louisiana State Williams, Sam, S, California Williams, Sam, S, California Williams, Tom, DT, California-Davis. Wilson, Earl, DE, Kentucky Wilson, Jerry, S, Southern, La. Wilson, Karl, DE, Louisiana State Wilson, Walter, WR, East Carolina. Winslow, Kellen, TE, Missouri. Winter, Blaise, DE, Syracuse Withrow, Cal, C, Kentucky Withrow, Cory, C, Washington State Wojcik, Greg, DT, Southern California Womble, Royce, FL, North Texas. Wood, Dick, QB, Auburn Wood, Mike, K, SW Missouri Woodard, Ken, LB, Tuskegee Woodcock, John, DE, Hawaii.	1975-82 1974-75 
Williams, Mike, CB, Louisiana State Williams, Sam, S, California Williams, Sam, S, California Williams, Tom, DT, California-Davis. Wilson, Earl, DE, Kentucky Wilson, Jerry, S, Southern, La. Wilson, Karl, DE, Louisiana State Wilson, Walter, WR, East Carolina. Winslow, Kellen, TE, Missouri. Winter, Blaise, DE, Syracuse Withrow, Cal, C, Kentucky Withrow, Cory, C, Washington State Wojcik, Greg, DT, Southern California Womble, Royce, FL, North Texas. Wood, Dick, QB, Auburn Wood, Mike, K, SW Missouri Woodard, Ken, LB, Tuskegee Woodcock, John, DE, Hawaii. Woods, Don, RB, New Mexico.	1975-82 1974-75 
Williams, Mike, CB, Louisiana State Williams, Sam, S, California Williams, Sam, S, California Williams, Tom, DT, California-Davis. Wilson, Earl, DE, Kentucky Wilson, Jerry, S, Southern, La. Wilson, Karl, DE, Louisiana State Wilson, Walter, WR, East Carolina. Winslow, Kellen, TE, Missouri. Winter, Blaise, DE, Syracuse Withrow, Cal, C, Kentucky Withrow, Cory, C, Washington State Wojcik, Greg, DT, Southern California Womble, Royce, FL, North Texas. Wood, Dick, QB, Auburn Wood, Mike, K, SW Missouri Woodard, Ken, LB, Tuskegee Woodcock, John, DE, Hawaii.	1975-82 1974-75 
Williams, Mike, CB, Louisiana State Williams, Sam, S, California Williams, Sam, S, California Williams, Tom, DT, California-Davis. Wilson, Earl, DE, Kentucky Wilson, Jerry, S, Southern, La. Wilson, Walter, WR, East Carolina Winslow, Kellen, TE, Missouri. Winter, Blaise, DE, Syracuse Withrow, Cal, C, Kentucky Withrow, Cory, C, Washington State Wojcik, Greg, DT, Southern California Womble, Royce, FL, North Texas. Wood, Dick, QB, Auburn Wood, Mike, K, SW Missouri Woodard, Ken, LB, Tuskegee Woodcock, John, DE, Hawaii Woods, Don, RB, New Mexico Wright, Ernie, T, Ohio State	1975-82 1974-75 
Williams, Mike, CB, Louisiana State Williams, Sam, S, California Williams, Sam, S, California Williams, Tom, DT, California-Davis. Wilson, Earl, DE, Kentucky Wilson, Jerry, S, Southern, La. Wilson, Karl, DE, Louisiana State Wilson, Walter, WR, East Carolina. Winslow, Kellen, TE, Missouri. Winter, Blaise, DE, Syracuse Withrow, Cal, C, Kentucky Withrow, Cory, C, Washington State Wojcik, Greg, DT, Southern California Womble, Royce, FL, North Texas. Wood, Dick, QB, Auburn Wood, Mike, K, SW Missouri Woodard, Ken, LB, Tuskegee Woodcock, John, DE, Hawaii. Woods, Don, RB, New Mexico.	1975-82 1974-75 
Williams, Mike, CB, Louisiana State Williams, Sam, S, California Williams, Sam, S, California Williams, Tom, DT, California-Davis. Wilson, Earl, DE, Kentucky Wilson, Earl, DE, Louisiana State Wilson, Karl, DE, Louisiana State Wilson, Walter, WR, East Carolina. Winslow, Kellen, TE, Missouri. Winter, Blaise, DE, Syracuse Wihtrow, Cal, C, Kentucky Withrow, Cory, C, Washington State Wojcik, Greg, DT, Southern California Womble, Royce, FL, North Texas. Wood, Dick, QB, Auburn Wood, Mike, K, SW Missouri Woodard, Ken, LB, Tuskegee Woodcock, John, DE, Hawaii. Woods, Don, RB, New Mexico. Wright, Ernie, T, Ohio State 196 Wyatt, Kevin, CB, Arkansas.	1975-82 1974-75 
Williams, Mike, CB, Louisiana State Williams, Sam, S, California Williams, Sam, S, California Williams, Tom, DT, California-Davis. Wilson, Earl, DE, Kentucky Wilson, Jerry, S, Southern, La. Wilson, Karl, DE, Louisiana State Wilson, Walter, WR, East Carolina. Winslow, Kellen, TE, Missouri. Winter, Blaise, DE, Syracuse Withrow, Cal, C, Kentucky Withrow, Cory, C, Washington State Wojcik, Greg, DT, Southern California Womble, Royce, FL, North Texas. Wood, Dick, QB, Auburn Wood, Mike, K, SW Missouri Woodard, Ken, LB, Tuskegee Woodcock, John, DE, Hawaii. Woods, Don, RB, New Mexico. Wright, Ernie, T, Ohio State 196 Wyatt, Kevin, CB, Arkansas.	1975-82 1974-75 
Williams, Mike, CB, Louisiana State Williams, Sam, S, California Williams, Sam, S, California Williams, Tom, DT, California-Davis. Wilson, Earl, DE, Kentucky Wilson, Jerry, S, Southern, La. Wilson, Karl, DE, Louisiana State Wilson, Walter, WR, East Carolina Winslow, Kellen, TE, Missouri. Winter, Blaise, DE, Syracuse 1986-8 Withrow, Cal, C, Kentucky Withrow, Cory, C, Washington State Wojcik, Greg, DT, Southern California Womble, Royce, FL, North Texas. Wood, Dick, QB, Auburn Wood, Mike, K, SW Missouri Woodard, Ken, LB, Tuskegee Woodcock, John, DE, Hawaii Woods, Don, RB, New Mexico Wright, Ernie, T, Ohio State 196 Wyatt, Kevin, CB, Arkansas.	1975-82 1974-75 
Williams, Mike, CB, Louisiana State Williams, Sam, S, California Williams, Sam, S, California Williams, Tom, DT, California-Davis. Wilson, Earl, DE, Kentucky Wilson, Jerry, S, Southern, La. Wilson, Walter, WR, East Carolina Winslow, Kellen, TE, Missouri. Winter, Blaise, DE, Syracuse Withrow, Cal, C, Kentucky Withrow, Cory, C, Washington State Wojcik, Greg, DT, Southern California Womble, Royce, FL, North Texas. Wood, Dick, QB, Auburn Wood, Mike, K, SW Missouri Woodard, Ken, LB, Tuskegee Woodcock, John, DE, Hawaii Woods, Don, RB, New Mexico. Wright, Ernie, T, Ohio State Wyatt, Kevin, CB, Arkansas.  Y-Z Young, Andre, S, Louisiana Tech Young, Duane, TE, Michigan State	1975-82 1974-75 
Williams, Mike, CB, Louisiana State Williams, Sam, S, California Williams, Sam, S, California Williams, Tom, DT, California-Davis. Wilson, Earl, DE, Kentucky Wilson, Jerry, S, Southern, La. Wilson, Karl, DE, Louisiana State Wilson, Walter, WR, East Carolina Winslow, Kellen, TE, Missouri. Winter, Blaise, DE, Syracuse 1986-8 Withrow, Cal, C, Kentucky Withrow, Cory, C, Washington State Wojcik, Greg, DT, Southern California Womble, Royce, FL, North Texas. Wood, Dick, QB, Auburn Wood, Mike, K, SW Missouri Woodard, Ken, LB, Tuskegee Woodcock, John, DE, Hawaii Woods, Don, RB, New Mexico Wright, Ernie, T, Ohio State 196 Wyatt, Kevin, CB, Arkansas.	1975-82 1974-75 
Williams, Mike, CB, Louisiana State Williams, Sam, S, California Williams, Sam, S, California Williams, Tom, DT, California-Davis. Wilson, Earl, DE, Kentucky Wilson, Earl, DE, Kentucky Wilson, Karl, DE, Louisiana State Wilson, Walter, WR, East Carolina Winslow, Kellen, TE, Missouri. Winter, Blaise, DE, Syracuse Wihtrow, Cal, C, Kentucky Withrow, Cory, C, Washington State Wojcik, Greg, DT, Southern California Womble, Royce, FL, North Texas. Wood, Dick, QB, Auburn Wood, Mike, K, SW Missouri Woodard, Ken, LB, Tuskegee Woodcock, John, DE, Hawaii Woods, Don, RB, New Mexico Wright, Ernie, T, Ohio State Wyatt, Kevin, CB, Arkansas.  Y-Z Young, Andre, S, Louisiana Tech Young, Glen, LB, Syracuse	1975-82 1974-75 2002 1970-71 1985-87 2002-05 1987-88 1990 1979-87 1970 1960 1962 1979-80 1962 1979-80 1988-89 1984-82 1986
Williams, Mike, CB, Louisiana State Williams, Sam, S, California Williams, Sam, S, California Williams, Tom, DT, California-Davis. Wilson, Earl, DE, Kentucky Wilson, Earl, DE, Kentucky Wilson, Karl, DE, Louisiana State Wilson, Walter, WR, East Carolina. Winslow, Kellen, TE, Missouri. Winter, Blaise, DE, Syracuse Wihtrow, Cal, C, Kentucky Withrow, Cory, C, Washington State Wojcik, Greg, DT, Southern California Womble, Royce, FL, North Texas. Wood, Dick, QB, Auburn Wood, Mike, K, SW Missouri Woodard, Ken, LB, Tuskegee Woodcock, John, DE, Hawaii. Woods, Don, RB, New Mexico. Wright, Ernie, T, Ohio State Wyatt, Kevin, CB, Arkansas  Y-Z Young, Andre, S, Louisiana Tech Young, Glen, LB, Syracuse Young, Lonnie, S, Michigan State	1975-82 1974-75 
Williams, Mike, CB, Louisiana State Williams, Sam, S, California Williams, Sam, S, California Williams, Som, DT, California-Davis. Wilson, Earl, DE, Kentucky Wilson, Jerry, S, Southern, La. Wilson, Karl, DE, Louisiana State Wilson, Walter, WR, East Carolina. Winslow, Kellen, TE, Missouri. Winter, Blaise, DE, Syracuse 1986-8 Withrow, Cal, C, Kentucky Withrow, Cay, C, Washington State Wojcik, Greg, DT, Southern California Womble, Royce, FL, North Texas. Wood, Dick, QB, Auburn Wood, Mike, K, SW Missouri Woodard, Ken, LB, Tuskegee Woodcock, John, DE, Hawaii. Woods, Don, RB, New Mexico. Wright, Ernie, T, Ohio State 196 Wyatt, Kevin, CB, Arkansas.  Y-Z Young, Andre, S, Louisiana Tech Young, Clan, LB, Syracuse Young, Lonnie, S, Michigan State Young, Rickey, RB, Jackson State	1975-82 1974-75 2002 1970-71 1985-87 2002-05 1987-88 1990 1970 2006-07 1962 1962 1962 1962 1974-80 0-67, 1972 1986 1986 1986 1986 1985-96 1995-96 1995-96
Williams, Mike, CB, Louisiana State Williams, Sam, S, California Williams, Sam, S, California Williams, Tom, DT, California-Davis. Wilson, Earl, DE, Kentucky Wilson, Jerry, S, Southern, La. Wilson, Karl, DE, Louisiana State Wilson, Walter, WR, East Carolina Winslow, Kellen, TE, Missouri. Winter, Blaise, DE, Syracuse Withrow, Cory, C, Washington State Wojcik, Greg, DT, Southern California Womble, Royce, FL, North Texas. Wood, Dick, QB, Auburn Wood, Mike, K, SW Missouri Woodard, Ken, LB, Tuskegee Woodcock, John, DE, Hawaii Woods, Don, RB, New Mexico Wright, Ernie, T, Ohio State Wyatt, Kevin, CB, Arkansas.  Y-Z Young, Andre, S, Louisiana Tech Young, Duane, TE, Michigan State Young, Circhy, RB, Jackson State Young, Rickey, RB, Jackson State Young, Wilbur, DE, William Penn, Iowa	1975-82 1974-75 
Williams, Mike, CB, Louisiana State Williams, Sam, S, California Williams, Sam, S, California Williams, Tom, DT, California-Davis. Wilson, Earl, DE, Kentucky Wilson, Earl, DE, Kentucky Wilson, Karl, DE, Louisiana State Wilson, Walter, WR, East Carolina Winslow, Kellen, TE, Missouri. Winter, Blaise, DE, Syracuse 1986-8 Withrow, Cal, C, Kentucky Withrow, Cory, C, Washington State Wojcik, Greg, DT, Southern California Womble, Royce, FL, North Texas Wood, Dick, QB, Auburn Wood, Mike, K, SW Missouri Woodard, Ken, LB, Tuskegee Woodcock, John, DE, Hawaii Woods, Don, RB, New Mexico Wright, Ernie, T, Ohio State Wyatt, Kevin, CB, Arkansas  Y-Z Young, Andre, S, Louisiana Tech Young, Duane, TE, Michigan State Young, Connie, S, Michigan State Young, Rickey, RB, Jackson State Young, Wilbur, DE, William Penn, Iowa Zachary, Ken, RB, Oklahoma State	1975-82 1974-75 2002 1970-71 1985-87 2002-05 1987-88 1990 1979-87 7, 1992-94 1970 1960 1962 1978-80 1962 1988-89 1984-82 1974-80 1986 1986 1986
Williams, Mike, CB, Louisiana State Williams, Sam, S, California Williams, Sam, S, California Williams, Tom, DT, California-Davis. Wilson, Earl, DE, Kentucky Wilson, Jerry, S, Southern, La. Wilson, Karl, DE, Louisiana State Wilson, Walter, WR, East Carolina Winslow, Kellen, TE, Missouri. Winter, Blaise, DE, Syracuse Withrow, Cory, C, Washington State Wojcik, Greg, DT, Southern California Womble, Royce, FL, North Texas. Wood, Dick, QB, Auburn Wood, Mike, K, SW Missouri Woodard, Ken, LB, Tuskegee Woodcock, John, DE, Hawaii Woods, Don, RB, New Mexico Wright, Ernie, T, Ohio State Wyatt, Kevin, CB, Arkansas.  Y-Z Young, Andre, S, Louisiana Tech Young, Duane, TE, Michigan State Young, Circhy, RB, Jackson State Young, Rickey, RB, Jackson State Young, Wilbur, DE, William Penn, Iowa	1975-82 1974-75 2002 1970-71 1985-87 2002-05 1987-88 1990 1979-87 7, 1992-94 1970 1960 1962 1978-80 1962 1988-89 1984-82 1974-80 1986 1986 1986
Williams, Mike, CB, Louisiana State Williams, Sam, S, California Williams, Sam, S, California Williams, Tom, DT, California-Davis. Wilson, Earl, DE, Kentucky Wilson, Earl, DE, Kentucky Wilson, Karl, DE, Louisiana State Wilson, Walter, WR, East Carolina Winslow, Kellen, TE, Missouri. Winter, Blaise, DE, Syracuse 1986-8 Withrow, Cal, C, Kentucky Withrow, Cory, C, Washington State Wojcik, Greg, DT, Southern California Womble, Royce, FL, North Texas Wood, Dick, QB, Auburn Wood, Mike, K, SW Missouri Woodard, Ken, LB, Tuskegee Woodcock, John, DE, Hawaii Woods, Don, RB, New Mexico Wright, Ernie, T, Ohio State Wyatt, Kevin, CB, Arkansas  Y-Z Young, Andre, S, Louisiana Tech Young, Duane, TE, Michigan State Young, Connie, S, Michigan State Young, Rickey, RB, Jackson State Young, Wilbur, DE, William Penn, Iowa Zachary, Ken, RB, Oklahoma State	1975-82 1974-75 



### ALL-TIME COLLEGES

Abilene Christian
Alabama4
Alabama-Birmingham 1
Alcorn A&M
Alcorn State
American International Mass 1
Arizona 10
Arizona State
Arizona.         10           Arizona State         11           Arkansas.         11           Arkansas-Pine Bluff.         3
Arkansas-Pine Bluff
Arkansas State 1
Arkansas State
Auburn
Austin Peav 1
Austin Peay
Bethune-Cookman
Bloomsberg, Pa
Boise State
Boise State 1 Boston College 5 Boston University 2
Boston College
Boston University
Bowling Green
Brigham Young 6
Buffalo
California
California-Davis 4
Calli Offila Luti lefall
Cal Poly-Pomona
Cal Poly-San Luis Obispo
Cal State-Fullerton 2
Cal State-Fullerton
Cal State-Northridge. 1 Cal State-Sacramento. 1
Cal State-Sacramento 1
Carthage, Wis.
Central Florida
Central Florida CC
Central Michigan
Central Oklahoma
Cincinnati
Circum German
ciarry ca
Clemson
Colgate
Colorado8
Colorado State
Colorado State 6 Columbia 2 Compton Junior College 1
Compton Junior College
Concordia, Quebec
Cornell
Dartmouth
Dayton
Drake         1           Duke         2           East Carolina         1
Duke
East Carolina
East Texas State
Eastern Kentucky2
Eastern Washington
Fayetteville State
Florida 10
Florida A&M
Florida State
Fort Hays State
Fresno State
Furman1
Georgia
Grambling         13           Hampton, Va.         1           Hawaii         7           Heidelberg, Ohio         1           Handarroe State, Ark         1
Hawaii 7
Haidalbara Obio
Heidelberg, Ohio
TICHUCISUH State, AIN
Horstra
Holy Cross
Houston6
Howard
Idaho3
Idaho.       3         Idaho State       2
Illinois
Idaho.

Indiana, Pa	1
Indiana State	2
lowa 1	ī
lowa State	
Jackson State	7
Jacksonvilla	í
Jacksonville	i
Johnson C. Smith	
Kansas	ā
Kansas State	n
Kent State	
Ventudes	2
Kentucky Lakeland, Wis	0
Lakeidilu, Wis	1
Lamar	1
Lambuth	1
Liberty	1
Lincoln, Mo	1
Livingston, Ala	1
Long Beach State	9
Louisiana-Lafayette	1
Louisiana-Monroe	4
Louisiana State	.5
Louisiana State	3
Louisville	4
Maine	1
Marshall	2
Maryland	8
Marshall Maryland Maryland-Eastern Shore.	1
McMurray, Tex.	1
McNeese State	3
McNeese State	9
Mesa, Colo.	2
Miami, Fla	9
Miami, Ohio	4
Michigan	6
Michigan State	
Millersville, Pa	
Minnesota	6
Mississippi	1
Mississippi College	5
	4
Montana Ctato	2
Montana State	2
Morgan State	2
Navy	1
Nebraska	.5
Nebraska-Omaha	3
Nevada	3
Nevada-Las Vegas	6 2 2
New Hampshire	2
New Haven	2
New Mexico	5
New Mexico State	5
No College	5
Norfolk State	3
North Alahama	1
North Carolina	9
North Carolina North Carolina A&T North Carolina Central	5
North Carolina Central	4
North Carolina State	9
North Central Illinois	1
Morth Toyas	
INUILII IEXAS	3
North Texas	3
Northern Arizona	3
Northern Arizona	3 1
Northern Arizona	3 1 2
Northern Arizona	3 1
Northern Arizona Northern Colorado. Northern Illinois Northern Iowa Northwestern	3 1 2 1 4
Northern Arizona           Northern Colorado.           Northern Illinois           Northern Illinois           Northern Iowa           Northwestern           Notre Dame         1	3 1 2 1 4
Northern Arizona           Northern Colorado.           Northern Illinois           Northern Illowa           Northwestern           Notre Dame         1           Occidental         1	3 1 2 1 4 .1 2
Northern Arizona           Northern Colorado.           Northern Illinois           Northern Illinois           Northern Illinois           Northwestern           Notre Dame         1           Occidental         0hio State.	3 1 2 1 4 .1 2.6
Northern Arizona           Northern Colorado.           Northern Illinois           Notre Dame           1 Occidental           Ohio State.         1           Oklahoma         1	3 3 1 2 1 4 1 2 6 2
Northern Arizona           Northern Colorado.           Northern Illinois           Northern Illowa           Northern Illowa           Northwestern           Notre Dame         1           Occidental         0hio State.           Oklahoma         1           Oklahoma State         1	3 3 1 2 1 4 .1 2 6 .2 9
Northern Arizona           Northern Colorado           Northern Illinois           Northern Ilwa           Northwestern           Notre Dame         1           Occidental         0           Ohio State         1           Oklahoma         1           Oklahoma State         0           Oregon         1	331214126299
Northern Arizona           Northern Colorado           Northern Illinois           Northern Ilwa           Northwestern           Notre Dame         1           Occidental         0           Ohio State         1           Oklahoma         1           Oklahoma State         0           Oregon         1	3312141262995
Northern Arizona Northern Colorado. Northern Illinois Northern Ill	33121412629951
Northern Arizona           Northern Colorado           Northern Illinois           Northern Ilwa           Northwestern           Notre Dame         1           Occidental         0           Ohio State         1           Oklahoma         1           Oklahoma State         0           Oregon         0           Oregon State         0           Oregon Tech         9           Pacific         0	331214126299514
Northern Arizona           Northern Colorado.           Northern Illinois           Northern Illinois           Northern Illinois           Northern Illinois           Northern Illinois           Northern Illinois           Notre Dame           1 Occidental           Ohio State.         1           Oklahoma         1           Oklahoma         1           Oregon.         0           Oregon State         0           Oregon Tech         Pacific.           Penn Military         Penn Military	3312141262995141
Northern Arizona           Northern Colorado           Northern Illinois           Northern Ilwa           Northwestern           Notre Dame         1           Occidental         0           Ohio State         1           Oklahoma         1           Oklahoma State         0           Oregon         0           Oregon State         0           Oregon Tech         9           Pacific         0	331214126299514

Portland State	2
Purdue	13
Rhode Island	1
Rice	3
	=
Richmond.	2
Robert Morris	1
Rutgers	1
Rutgers. Saginaw Valley State. Sam Houston State. San Diego State.	1
Sam Houston State	1
	33
	1
San Jose State Santa Clara SE Louisiana Senoma State	7
Canta Clara	2
Odilia Cidia	4
SE LOUISIANA	2
JUHUHA JEALE	1
South Carolina	8
South Carolina State	5
South Dakota State	3
Southorn California	37
Southern Connecticut State	1
Court on Illinois	
Southern Illinois	2
Southern, La	
Southern, La Southern Methodist	7
Solithern Mississinni	2
Southern Utah	1
	10
Stephen F. Austin.	
CW Missouri	. 1
SW Missouri	
SW Texas State	2 15
Syracuse	
Temple	3
Tennessee	14
Tennessee-Chattanoona	2
Tennessee State	7
Toyas	8
Texas	
Texas A&I	3
Texas. Texas A&I. Texas A&M. Texas Christian	9
Texas Christian	9
Texas College	1
Texas College Texas-El Paso	2
Texas Southern	. 4
Toyas State	1
Texas State	7
Texas recii	
lexas Western	1
IOIEGO	1
Tulane	2
IIIISA	3
Tuskegee	2
UCI A	13
United States International	ī
Utah	6
UldII	
Utah State	6
Vanderbilt	2
Villanova	2
Virginia Tech	7
Virginia Tech	4
Virginia Union	1
Wake Forest	3
Washington	12
Washington	12
wasiiiigtori State	
Weber State	Е
West Chester	1
West Cheorgia.	2
West lexas state	4
West Virginia	3
Western Illinois	
Western Kentucky	. 1
Worters Michigan	
Western Michigan	2
Western State, Colo. Wichita State William & Mary. William Penn, Iowa	1
Wichita State	2
William & Mary	2
William Penn, Ìowa	1
Williams, Mass	. 1
Williams, Mass Winston-Salem State	
Wisconsin	11
Wyoming	
	-
	7
Yale	7 1





### **GENERAL INFORMATION**

LaDainian Tomlinson joins NBC Sunday Night Football sideline reporter Andrea Kremer for a few minutes during the Chargers' 2007 preseason opener against the Seattle Seahawks.

Photo: Mike Nowak



### 2008 NFL REGULAR-SEASON SCHEDULE

WEEK 1	WEEK 4
Thursday, September 4	Sunday, September 28
Washington Redskins @ N.Y. Giants 4:00 p.m.	Byes: Detroit, Indianapolis, Miami, New England, N.Y. Giants,
Sunday, September 7	Seattle
Detroit Lions @ Atlanta Falcons	Atlanta Falcons @ Carolina Panthers 10:00 a.m.
Cincinnati Bengals @ Baltimore Ravens 10:00 a.m.	Cleveland Browns @ Cincinnati Bengals 10:00 a.m.
Seattle Seahawks @ Buffalo Bills 10:00 a.m.	Houston Texans @ Jacksonville Jaguars 10:00 a.m.
N.Y. Jets @ Miami Dolphins 10:00 a.m.	Denver Broncos @ Kansas City Chiefs 10:00 a.m.
Kansas City Chiefs @ New England Patriots 10:00 a.m.	San Francisco 49ers @ New Orleans Saints 10:00 a.m.
Tampa Bay Buccaneers @ New Orleans Saints 10:00 a.m.	Arizona Cardinals @ N.Y. Jets 10:00 a.m.
St. Louis Rams @ Philadelphia Eagles 10:00 a.m.	Green Bay Packers @ Tampa Bay Buccaneers 10:00 a.m.
Houston Texans @ Pittsburgh Steelers 10:00 a.m.	Minnesota Vikings @ Tennessee Titans 10:00 a.m.
Jacksonville Jaguars @ Tennessee Titans10:00 a.m.	San Diego Chargers @ Oakland Raiders 1:05 p.m.
Carolina Panthers @ San Diego Chargers 1:15 p.m.	Buffalo Bills @ St. Louis Rams 1:05 p.m.
Dallas Cowboys @ Cleveland Browns 1:15 p.m.	Washington Redskins @ Dallas Cowboys1:15 p.m.
Arizona Cardinals @ San Francisco 49ers 1:15 p.m.	Philadelphia Eagles @ Chicago Bears 5:15 p.m.
Chicago Bears @ Indianapolis Colts	Monday, September 29
Monday, September 8	Baltimore Ravens @ Pittsburgh Steelers 5:30 p.m.
Minnesota Vikings @ Green Bay Packers 4:00 p.m.	
Denver Broncos @ Oakland Raiders 7:15 p.m.	WEEK 5
	Sunday, October 5
WEEK 2	Byes: Cleveland, N.Y. Jets, St. Louis, Oakland
Sunday, September 14	San Diego Chargers @ Miami Dolphins 10:00 a.m.
Chicago Bears @ Carolina Panthers10:00 a.m.	Tennessee Titans @ Baltimore Ravens 10:00 a.m.
Tennessee Titans @ Cincinnati Bengals 10:00 a.m.	Kansas City Chiefs @ Carolina Panthers 10:00 a.m.
Green Bay Packers @ Detroit Lions 10:00 a.m.	Chicago Bears @ Detroit Lions
Buffalo Bills @ Jacksonville Jaguars 10:00 a.m.	Atlanta Falcons @ Green Bay Packers 10:00 a.m.
Oakland Raiders @ Kansas City Chiefs 10:00 a.m.	Indianapolis Colts @ Houston Texans 10:00 a.m.
Indianapolis Colts @ Minnesota Vikings10:00 a.m.	Seattle Seahawks @ N.Y. Giants
N.Y. Giants @ St. Louis Rams	Washington Redskins @ Philadelphia Eagles 10:00 a.m.
New Orleans Saints @ Washington Redskins 10:00 a.m.	Tampa Bay Buccaneers @ Denver Broncos 1:05 p.m.
San Francisco 49ers @ Seattle Seahawks 1:05 p.m.	Buffalo Bills @ Arizona Cardinals 1:15 p.m.
Atlanta Falcons @ Tampa Bay Buccaneers1:05 p.m.	Cincinnati Bengals @ Dallas Cowboys1:15 p.m.
San Diego Chargers @ Denver Broncos 1:15 p.m.	New England Patriots @ San Francisco 49ers 1:15 p.m.
Miami Dolphins @ Arizona Cardinals 1:15 p.m.	Pittsburgh Steelers @ Jacksonville Jaguars 5:15 p.m.
Baltimore Ravens @ Houston Texans 1:15 p.m.	Monday, October 6
New England Patriots @ N.Y. Jets 1:15 p.m.	Minnesota Vikings @ New Orleans Saints 5:30 p.m.
Pittsburgh Steelers @ Cleveland Browns 5:15 p.m.	
Monday, September 15	WEEK 6
Philadelphia Eagles @ Dallas Cowboys 5:30 p.m.	Sunday, October 12
	Byes: Buffalo, Kansas City, Pittsburgh, Tennessee
WEEK 3	Chicago Bears @ Atlanta Falcons
Sunday, September 21	Miami Dolphins @ Houston Texans
Kansas City Chiefs @ Atlanta Falcons 10:00 a.m.	Baltimore Ravens @ Indianapolis Colts 10:00 a.m.
Oakland Raiders @ Buffalo Bills 10:00 a.m.	Detroit Lions @ Minnesota Vikings 10:00 a.m.
Tampa Bay Buccaneers @ Chicago Bears10:00 a.m.	Oakland Raiders @ New Orleans Saints 10:00 a.m.
Carolina Panthers @ Minnesota Vikings 10:00 a.m.	Cincinnati Bengals @ N.Y. Jets
Miami Dolphins @ New England Patriots10:00 a.m.	Carolina Panthers @ Tampa Bay Buccaneers 10:00 a.m.
Cincinnati Bengals @ N.Y. Giants 10:00 a.m.	St. Louis Rams @ Washington Redskins 10:00 a.m.
Houston Texans @ Tennessee Titans 10:00 a.m.	Jacksonville Jaguars @ Denver Broncos 1:05 p.m.
Arizona Cardinals @ Washington Redskins 10:00 a.m.	Dallas Cowboys @ Arizona Cardinals 1:15 p.m.
New Orleans Saints @ Denver Broncos 1:05 p.m.	Philadelphia Eagles @ San Francisco 49ers 1:15 p.m.
Detroit Lions @ San Francisco 49ers 1:05 p.m.	Green Bay Packers @ Seattle Seahawks1:15 p.m.
St. Louis Rams @ Seattle Seahawks 1:05 p.m.	New England Patriots @ San Diego Chargers . 5:15 p.m.
Cleveland Browns @ Baltimore Ravens 1:15 p.m.	Monday, October 13
Jacksonville Jaguars @ Indianapolis Colts 1:15 p.m.	N.Y. Giants @ Cleveland Browns 5:30 p.m.
Pittsburgh Steelers @ Philadelphia Eagles 1:15 p.m.	
Dallas Cowboys @ Green Bay Packers 5:15 p.m.	
Monday, September 22	
N V lote @ San Diogo Chargore 5-30 n m	I .

N.Y. Jets @ San Diego Chargers . . . . . . . . . 5:30 p.m.

# GENERAL INFORMATION

WEEK 7 Sunday, October 19 Byes: Arizona, Atlanta, Jacksonville, Philadelphia San Diego Chargers @ Buffalo Bills
Cleveland Browns @ Washington Redskins 1:15 p.m. Seattle Seahawks @ Tampa Bay Buccaneers 5:15 p.m. <b>Monday, October 20</b> Denver Broncos @ New England Patriots 5:30 p.m.
WEEK 8 Sunday, October 26 Byes: Chicago, Cincinnati, Denver, Green Bay, Houston, Minnesota San Diego Chargers vs. New Orleans Saints at London, England
Oakland Raiders @ Baltimore Ravens. 10:00 a.m. Arizona Cardinals @ Carolina Panthers. 10:00 a.m. Tampa Bay Buccaneers @ Dallas Cowboys 10:00 a.m. Washington Redskins @ Detroit Lions 10:00 a.m. Buffalo Bills @ Miami Dolphins. 10:00 a.m. St. Louis Rams @ New England Patriots 10:00 a.m. Kansas City Chiefs @ N.Y. Jets 10:00 a.m. Kansas City Chiefs @ N.Y. Jets 10:00 a.m. Cleveland Browns @ Jacksonville Jaguars 10:00 a.m. Cleveland Browns @ Jacksonville Jaguars 10:05 p.m. N.Y. Giants @ Pittsburgh Steelers. 1:15 p.m. Seattle Seahawks @ San Francisco 49ers 1:15 p.m. Monday, October 27 Indianapolis Colts @ Tennessee Titans 5:30 p.m.
WEEK 9 Sunday, November 2 Byes: San Diego, Carolina, New Orleans, San Francisco N.Y. Jets @ Buffalo Bills
WEEK 10 Thursday, November 6 Byes: Baltimore, Dallas, Tampa Bay, Washington Denver Broncos @ Cleveland Browns . 5:15 p.m. Sunday, November 9 New Orleans Saints @ Atlanta Falcons . 10:00 a.m. Tennessee Titans @ Chicago Bears . 10:00 a.m. Jacksonville Jaguars @ Detroit Lions . 10:00 a.m. Cincinnati Bengals @ Houston Texans . 10:00 a.m. Seattle Seahawks @ Miami Dolphins . 10:00 a.m. Green Bay Packers @ Minnesota Vikings . 10:00 a.m.

	· · · · · · · · · · · · · · · · · · ·
ı	Buffalo Bills @ New England Patriots 10:00 a.m.
	St. Louis Rams @ N.Y. Jets
	Carolina Panthers @ Oakland Raiders 1:05 p.m.
	Kansas City Chiefs @ San Diego Chargers 1:15 p.m.
	Indianapolis Colts @ Pittsburgh Steelers 1:15 p.m.
	N.Y. Giants @ Philadelphia Eagles 5:15 p.m.
	Monday, November 10
	San Francisco 49ers @ Arizona Cardinals5:30 p.m.
	,
	WEEK 11
	Thursday, November 13
	N.Y. Jets @ New England Patriots 5:15 p.m.
	Sunday, November 16
	Denver Broncos @ Atlanta Falcons 10:00 a.m.
	Detroit Lions @ Carolina Panthers10:00 a.m.
	Philadelphia Eagles @ Cincinnati Bengals10:00 a.m.
	Chicago Bears @ Green Bay Packers
	Houston Texans @ Indianapolis Colts 10:00 a.m.
	Tennessee Titans @ Jacksonville Jaguars 10:00 a.m.
	New Orleans Saints @ Kansas City Chiefs 10:00 a.m.
	Oakland Raiders @ Miami Dolphins
	Baltimore Ravens @ N.Y. Giants
	Minnesota Vikings @ Tampa Bay Buccaneers 10:00 a.m.
	St. Louis Rams @ San Francisco 49ers 1:05 p.m.
	Arizona Cardinals @ Seattle Seahawks 1:05 p.m.
	San Diego Chargers @ Pittsburgh Steelers 1:15 p.m.
	Dallas Cowboys @ Washington Redskins * 5:15 p.m.
	Monday, November 17
	Cleveland Browns @ Buffalo Bills
	WEEK 12
	Thursday, November 20
	Cincinnati Bengals @ Pittsburgh Steelers5:15 p.m.
	Sunday, November 23
	Carolina Panthers @ Atlanta Falcons 10:00 a.m.
	Philadelphia Eagles @ Baltimore Ravens 10:00 a.m.
	Houston Texans @ Cleveland Browns 10:00 a.m.
	San Francisco 49ers @ Dallas Cowboys 10:00 a.m.
	Tampa Bay Buccaneers @ Detroit Lions 10:00 a.m.
	Minnesota Vikings @ Jacksonville Jaguars 10:00 a.m.
	Buffalo Bills @ Kansas City Chiefs 10:00 a.m.
	New England Patriots @ Miami Dolphins 10:00 a.m.
	Chicago Bears @ St. Louis Rams 10:00 a.m.
	N.Y. Jets @ Tennessee Titans
	Oakland Raiders @ Denver Broncos 1:05 p.m.
	N.Y. Giants @ Arizona Cardinals 1:15 p.m.
	Washington Redskins @ Seattle Seahawks 1:15 p.m.
	Indianapolis Colts @ San Diego Chargers * 5:15 p.m.
	Monday, November 24
	Green Bay Packers @ New Orleans Saints 5:30 p.m.
	MEEK 12
	WEEK 13
	Thursday, November 27
	Tennessee Titans @ Detroit Lions
	Seattle Seahawks @ Dallas Cowboys 1:15 p.m.
	Arizona Cardinals @ Philadelphia Eagles 5:15 p.m.
	San Francisco 49ers @ Buffalo Bills
	Baltimore Ravens @ Cincinnati Bengals 10:00 a.m.
	Indianapolis Colts @ Cleveland Browns
	Carolina Panthers @ Green Bay Packers 10:00 a.m. Denver Broncos @ N.Y. Jets
	Miami Dolphins @ St. Louis Rams
	New Orleans Saints @ Tampa Bay Buccaneers 10:00 a.m. N.Y. Giants @ Washington Redskins 10:00 a.m.
	Atlanta Falcons @ San Diego Chargers 1:05 p.m.
	Pittsburgh Steelers @ New England Patriots 1:15 p.m.
	Kansas City Chiefs @ Oakland Raiders 1:15 p.m. Chicago Bears @ Minnesota Vikings * 5:15 p.m.
-	Chicago Bears @ Millinesota Mikings
	( antinuad navt nage



### 2008 NFL Regular-Season Schedule, continued

T TM	
Monday, December 1 Jacksonville Jaguars @ Houston Texans	5:30 p.m.
WEEK 14 Thursday, December 4	
Oakland Raiders @ San Diego Chargers	5:15 p.m.
Sunday, December 7	
Washington Redskins @ Baltimore Ravens	
Jacksonville Jaguars @ Chicago Bears	
Minnesota Vikings @ Detroit Lions	
Houston Texans @ Green Bay Packers	
Cincinnati Bengals @ Indianapolis Colts	
Atlanta Falcons @ New Orleans Saints	
Philadelphia Eagles @ N.Y. Giants	
Cleveland Browns @ Tennessee Titans	. 10:00 a.m.
Miami Dolphins vs. Buffalo Bills	
at Toronto, Canada	
Kansas City Chiefs @ Denver Broncos	
N.Y. Jets @ San Francisco 49ers	
St. Louis Rams @ Arizona Cardinals	
Dallas Cowboys @ Pittsburgh Steelers	
New England Patriots @ Seattle Seahawks * <b>Monday, December 8</b>	5:15 p.III.
Tampa Bay Buccaneers @ Carolina Panthers	E.30 p.m
lampa bay buccaneers @ carolina i antriers	J.JU p.III.
WEEK 15	
Thursday, December 11	
New Orleans Saints @ Chicago Bears	5:15 p.m.
Sunday, December 14	
San Diego Chargers @ Kansas City Chiefs	. 10:00 a.m.
Tampa Bay Buccaneers @ Atlanta Falcons	
Pittsburgh Steelers @ Baltimore Ravens	
Denver Broncos @ Carolina Panthers	
Washington Redskins @ Cincinnati Bengals	
Tennessee Titans @ Houston Texans	
Detroit Lions @ Indianapolis Colts	
Green Bay Packers @ Jacksonville Jaguars	
San Francisco 49ers @ Miami Dolphins	
Buffalo Bills @ N.Y. Jets	
Seattle Seahawks @ St. Louis Rams	
Minnesota Vikings @ Arizona Cardinals	
New England Patriots @ Oakland Raiders	
N.Y. Giants @ Dallas Cowboys *	5:15 p.m.
Monday, December 15	E.20 n ==
Cleveland Browns @ Philadelphia Eagles	ɔ:ɔu þ.i∏.

WEEK 16	
Thursday, December 18	
Indianapolis Colts @ Jacksonville Jaguars	5:15 p.m.
Saturday, December 20	
Baltimore Ravens @ Dallas Cowboys	5:15 p.m.
Sunday, December 21	
Cincinnati Bengals @ Cleveland Browns	10:00 a.m.
New Orleans Saints @ Detroit Lions	10:00 a.m.
Miami Dolphins @ Kansas City Chiefs	10:00 a.m.
Atlanta Falcons @ Minnesota Vikings	10:00 a.m.
Arizona Cardinals @ New England Patriots	10:00 a.m.
Carolina Panthers @ N.Y. Giants	10:00 a.m.
San Francisco 49ers @ St. Louis Rams	
Pittsburgh Steelers @ Tennessee Titans	
Philadelphia Eagles @ Washington Redskins	
Buffalo Bills @ Denver Broncos	
Houston Texans @ Oakland Raiders	
N.Y. Jets @ Seattle Seahawks	
San Diego Chargers @ Tampa Bay Buccaneer	s *5:15 p.m.
Monday, December 22	
Green Bay Packers @ Chicago Bears	5:30 p.m.
Green Bay Packers @ Chicago Bears	5:30 p.m.
Green Bay Packers @ Chicago Bears  WEEK 17	5:30 p.m.
Green Bay Packers @ Chicago Bears  WEEK 17 Sunday, December 28	
Green Bay Packers @ Chicago Bears  WEEK 17 Sunday, December 28 St. Louis Rams @ Atlanta Falcons	10:00 a.m.
Green Bay Packers @ Chicago Bears	10:00 a.m. 10:00 a.m.
Green Bay Packers @ Chicago Bears	10:00 a.m. 10:00 a.m. 10:00 a.m.
Green Bay Packers @ Chicago Bears	10:00 a.m. 10:00 a.m. 10:00 a.m. 10:00 a.m.
Green Bay Packers @ Chicago Bears	10:00 a.m. 10:00 a.m. 10:00 a.m. 10:00 a.m. 10:00 a.m.
Green Bay Packers @ Chicago Bears	10:00 a.m. 10:00 a.m. 10:00 a.m. 10:00 a.m. 10:00 a.m. 10:00 a.m.
Green Bay Packers @ Chicago Bears	10:00 a.m. . 10:00 a.m. . 10:00 a.m. . 10:00 a.m. . 10:00 a.m. . 10:00 a.m. . 10:00 a.m.
Green Bay Packers @ Chicago Bears	10:00 a.m. 10:00 a.m. 10:00 a.m. 10:00 a.m. 10:00 a.m. 10:00 a.m. 10:00 a.m.
Green Bay Packers @ Chicago Bears	. 10:00 a.m. 10:00 a.m. 10:00 a.m. 10:00 a.m. 10:00 a.m. 10:00 a.m. 10:00 a.m. 10:00 a.m.
Green Bay Packers @ Chicago Bears	10:00 a.m. 10:00 a.m. 10:00 a.m. 10:00 a.m. 10:00 a.m. 10:00 a.m. 10:00 a.m. 10:00 a.m. 10:00 a.m.
Green Bay Packers @ Chicago Bears	10:00 a.m. 10:00 a.m. 10:00 a.m. 10:00 a.m. 10:00 a.m. 10:00 a.m. 10:00 a.m. 10:00 a.m. 10:00 a.m. 10:00 a.m.
Green Bay Packers @ Chicago Bears	10:00 a.m. 10:00 a.m.
Green Bay Packers @ Chicago Bears	10:00 a.m. 10:00 a.m.

\*Sunday night game in Week 17 TBD

Seattle Seahawks @ Arizona Cardinals............. 1:15 p.m. Washington Redskins @ San Francisco 49ers.....1:15 p.m.

### 2008 NFL POSTSEASON SCHEDULE

Saturday, January 3	AFC and INFC WIID CARD PIBYOTTS (INBC)
Sunday, January 4	AFC and NFC Wild Card Playoffs (CBS and FOX)
Saturday, January 10	AFC and NFC Divisional Playoffs (CBS and FOX)
Sunday, January 11	AFC and NFC Divisional Playoffs (CBS and FOX)
Sunday, January 18	AFC and NFC Championship Games (CBS and FOX)
Sunday, February 1	Super Bowl XLIII in Tampa, Florida (NBC)
Sunday, February 8	AFC-NFC Pro Bowl in Honolulu, Hawaii (NBC)

<sup>\*</sup>Sunday night games in Weeks 11-16 subject to change



### 2008 NFL PRESEASON SCHEDULE

DATE	GAME	KICKOFF TIME	NETWORK
Sunday, August 3	Indianapolis vs. Washington (Canton, OH) Hall of Fame Game	5:00 p.m.	NBC
	FIRST WEEK -		
	ANG CONTRACTOR		
Thursday, August 7	NY Giants at Detroit	4:00 p.m.	
	Baltimore at New England	4:30 p.m.	
	NY Jets at Cleveland	4:30 p.m.	ECD11
	New Orleans at Arizona	5:00 p.m.	ESPN
	Kansas City at Chicago	5:00 p.m.	
Friday, August 8	Philadelphia at Pittsburgh	4:30 p.m.	
	Seattle at Minnesota	5:00 p.m.	
Saturday, August 9	Buffalo at Washington	4:00 p.m.	
Saturday, August 5	Atlanta at Jacksonville	4:30 p.m.	
	Indianapolis at Carolina	4:30 p.m.	
	Tampa Bay at Miami	4:30 p.m.	
	Denver at Houston	5:00 p.m.	
	St. Louis at Tennessee	5:00 p.m.	
	Dallas at San Diego	7:00 p.m.	CBS
Monday, August 11	Cincinnati at Green Bay	5:00 p.m.	ESPN
Date TBD	San Francisco at Oakland	Time TBD	
Date IBD	Sali Fialicisco al Oakialio	TILLIE TRD	
	SECOND WEEK —		
Thursday, August 14	Pittsburgh at Buffalo (Toronto)	4:30 p.m.	
	Carolina at Philadelphia	5:00 p.m.	FOX
Friday, August 15	Oakland at Tennessee	5:00 p.m.	FOX
Saturday, August 16	Washington at NY Jets	4:00 p.m.	
January, Magast 20	Indianapolis at Atlanta	4:30 p.m.	
	Miami at Jacksonville	4:30 p.m.	
	Minnesota at Baltimore		
		4:30 p.m.	
	Arizona at Kansas City	5:00 p.m.	
	Houston at New Orleans	5:00 p.m.	
	San Diego at St. Louis	5:00 p.m.	CBS
	Chicago at Seattle	6:00 p.m.	
	Dallas at Denver	6:00 p.m.	
	Green Bay at San Francisco	6:00 p.m.	
Sunday, August 17	Detroit at Cincinnati	4:35 p.m.	
	New England at Tampa Bay	5:00 p.m.	NFLN
Monday, August 18	Cleveland at NY Giants	5:00 p.m.	ESPN
	THIRD WEEK		
Thursday, August 21	San Francisco at Chicago	5:00 p.m.	FOX
Friday, August 22	Philadelphia at New England	4:30 p.m.	
	Tennessee at Atlanta	4:30 p.m.	
	Houston at Dallas	5:00 p.m.	CBS
	Green Bay at Denver	6:00 p.m.	
Saturday, August 23	Cleveland at Detroit	1:00 p.m.	
Jululuay, August 23	NY Giants at NY Jets	4:00 p.m.	
		'	
	Jacksonville at Tampa Bay	4:30 p.m.	
	Kansas City at Miami	4:30 p.m.	
(All Times Design)	Washington at Carolina	4:30 p.m.	Continued sout =
(All Times Pacific)			Continued next p

419



Saturday, August 23 (cont.)	New Orleans at Cincinnati Pittsburgh at Minnesota Baltimore at St. Louis Arizona at Oakland	4:35 p.m. 5:00 p.m. 5:00 p.m. 6:00 p.m.	CBS
Sunday, August 24	Buffalo at Indianapolis	5:00 p.m.	NFLN
Monday, August 25	Seattle at San Diego	5:00 p.m.	ESPN
	FOURTH WEEK		
Thursday, August 28	Detroit at Buffalo NY Jets at Philadelphia Jacksonville at Washington Cincinnati at Indianapolis New England at NY Giants Atlanta at Baltimore Carolina at Pittsburgh Chicago at Cleveland Miami at New Orleans Minnesota at Dallas St. Louis at Kansas City Tampa Bay at Houston Tennessee at Green Bay	3:30 p.m. 3:30 p.m. 4:00 p.m. 4:00 p.m. 4:00 p.m. 4:30 p.m. 4:30 p.m. 4:30 p.m. 5:00 p.m. 5:00 p.m. 5:00 p.m. 5:00 p.m.	NBC
Friday, August 29	Denver at Arizona Oakland at Seattle <b>San Diego at San Francisco</b>	7:00 p.m. 7:00 p.m. <b>7:00 p.m.</b>	CBS

### **FUTURE SCHEDULES**

	2009		
	Home	Away	
Intraconference by Division	Baltimore	Cleveland	
	Cincinnati	Pittsburgh	
Interconference by Division	Philadelphia	Dallas	
	Washington	N.Y. Giants	
Intraconference by Position	AFC East	AFC South	

### **NFL BLACKOUT POLICY**

For a home game to be aired locally, the game must be sold out 72 hours in advance of kickoff. If the game is not a sellout by the 72-hour cutoff, any station with a signal penetrating a 75-mile radius from the game site will be blacked out and the carrying network will air an alternate game.

	Chargers Regular-Season Streaks						
Consecutive Victories							
Most	15	Nov.	27, 1960	_	Dec.	3,	1961
At Home	10	Nov.	13, 1960	_	Dec.	17,	1961
Start of Season	11	Sept.	10, 1961	_	Nov.	19,	1961
Consecutive Losses*							
Most	11	Sept.	3, 2000	_	Nov.	19,	2000
		Sept.	21, 1975	_	Nov.	30,	1975
At Home	6	Sept.	21, 1975	_	Nov.	16,	1975
On Road	11	Oct.	6, 1985	_	Oct.	26,	1986
Start of Season	11	Sept.	3, 2000	_	Nov.	19,	2000
		Sept.	21, 1975	_	Nov.	30,	1975

### GENERAL INFORMATION

### NFL PUBLIC RELATIONS CONTACTS



National Football League, 280 Park Ave., New York, NY 10017. Tel: {212} 450-2000. Joe Browne, Exec VP Communications & Public Affairs; Greg Aiello, Sr. VP Public Relations; Brian McCarthy, VP Corporate Communications; Vince Casey, Dir. Football Information; Leslie Hammond, Dir. Media Services; Mike Signora, Dir. Media Relations and International Communications; Corry Rush, AFC Information Mgr.; Randall Liu, NFC Information Mgr.



### **Arizona Cardinals**

Mark Dalton, Chris Melvin, Mike Helm, Nate LoCascio 8701 S. Hardy Drive Tempe, AZ 85284-2800 (602) 379-0101 Fax (602) 379-1821

### Atlanta Falcons

Reggie Roberts,Frank Kleha, Ted Crews, Matt Conti 4400 Falcon Parkway Flowery Branch, GA 30542 (770) 965-3115 Fax (770) 965-2766

### **Baltimore Ravens**

Kevin Byrne, Chad Steele, Marisol Renner, Patrick Gleason 1 Winning Drive Owings Mills, MD 21117 (410) 701-4000 Fax (410) 701-4100

### **Buffalo Bills**

Scott Berchtold, Chris Jenkins, Matt Heidt, Dominick Rinelli One Bills Drive Orchard Park, NY 14127 (716) 648-1800 Fax (716) 648-3202

### **Carolina Panthers**

Charlie Dayton, Deedee Mills, Steven Drummond, Colin Murray 800 South Mint Street Charlotte, NC 28202-1502 (704) 358-7000 Fax (704) 358-7615

### Chicago Bears

Jim Christman, Mike Corbo, Cary Dohman 1000 Football Drive Lake Forest, IL 60045 (847) 295-9657 Fax (847) 615-2387

### Cincinnati Bengals Jack Brennan, PJ Combs,

Jack Brennan, PJ Combs, Inky Moore One Paul Brown Stadium Cincinnati, OH 45202-3492 (513) 621-3550 Fax (513) 455-8740

### Cleveland Browns

Bill Bonsiewicz, Ken Mather, Amy Palcic 76 Lou Groza Blvd. Berea, OH 44017-0146 (440) 891-5000 Fax (440) 891-5089

### **Dallas Cowboys**

Rich Dalrymple, Scott Agulnek, Jancy Briles One Cowboys Parkway Irving, TX 75063 (972) 556-9959 Fax (972) 556-9918

### **Denver Broncos**

Jim Saccomano, Patrick Smyth, Dave Gaylinn, Rebecca Villanueva 13655 Broncos Parkway Englewood, CO 80112 (303) 649-9000 Fax (303) 649-0562

### **Detroit Lions**

Matt Barnhart, Deanna Caldwell, Ben Manges 222 Republic Drive Allen Park, MI 48101 (313) 216-4000 Fax (313) 216-4226

### **Green Bay Packers**

Jeff Blumb, Sarah Quick, Adam Woullard 1265 Lombardi Avenue Green Bay, WI 54304 (920) 569-7500 Fax (920) 569-7201

### **Houston Texans**

Tony Wyllie, Kevin Cooper, Zac Emmons Two Reliant Park Houston, TX 77054 (832) 667-2004 FAX: (832) 667-2188

### Indianapolis Colts

Craig Kelley, Vernon Cheek, Justin Dickens 7001 West 56th Street Indianapolis, IN 46254 (317) 297-2658 Fax (317) 388-0982

### Jacksonville Jaguars

Dan Edwards, Ryan Robinson, Hunter Robinson, Alisa Abbott One Stadium Place Jacksonville, FL 32202 (904) 633-6000 Fax 1904) 633-6055

### Kansas City Chiefs

Bob Moore, Pete Moris, Brad Kuhbander One Arrowhead Drive Kansas City, MO 64129 (816) 920-9300 Fax (816) 923-4719

### **Miami Dolphins**

Harvey Greene, Neal Gulkis, Fitz Ollison 7500 SW 30th Street Davie, FL 33314 (954) 452-7010 Fax (954) 452-7055

### Minnesota Vikings

Bob Hagan, Tom West, Jeff Anderson 9520 Viking Drive Eden Prairie, MN 55344 (952) 828-6500 Fax (952) 828-6540

#### **New England Patriots**

Stacey James, Casey O'Connell Gillette Stadium Foxborough, MA 02035 (508) 543-8200 Fax (508) 543-9053

#### **New Orleans Saints**

Greg Bensel, Ricky Zeller, Doug Miller 5800 Airline Drive Metairie, LA 70003 (504) 731-1799 Fax (504) 731-1888

### **New York Giants**

Peter John-Baptiste, Avis Roper Giants Stadium East Rutherford, NJ 07073 (201) 935-8111 Fax (201) 935-8493

### **New York Jets**

Bruce Speight, David Tratner, Jared Winley, Meghan Gilmore 1000 Fulton Avenue Hempstead, NY 11550 (516) 560-8157 Fax (516) 560-8197

### **Oakland Raiders**

Mike Taylor 1220 Harbor Bay Parkway Alameda, CA 94502 (510) 864-5000 Fax (510) 864-5160

### Philadelphia Eagles

Derek Boyko, Bob Lange, Ryan Nissan One NovaCare Way Philadelphia, PA 19145 (215) 463-2500 Fax (215) 339-6745

### Pittsburgh Steelers

Dave Lockett, Burt Lauten 3400 South Water Street Pittsburgh, PA 15203 (412) 432-7800 Fax (412) 432-7878

### St. Louis Rams

Rick Smith, Artis Twyman, Ryan Anderson One Rams Way St. Louis, MO 63045 (314) 982-7267 Fax (314) 770-9261

### San Diego Chargers

Bill Johnston, Scott Yoffe, Jamaal LaFrance, Jen Rojas 4020 Murphy Canyon Rd. San Diego, CA 92123 (858) 874-4500 Fax (858) 292-2760

### San Francisco 49ers

Aaron Salkin, Jason Jenkins, Ryan Moore, Kyle McRae 4949 Centennial Blvd. Santa Clara, CA 95054 (408) 562-4949 Fax (408) 727-2760

### Seattle Seahawks

Dave Pearson, Lane Gammel Virginia Mason Athletic Complex 12 Seahawks Way Renton, WA 98056 (425) 203-8000 Fax (425) 203-8027

### **Tampa Bay Buccaneers**

Jeff Kamis, Jason Wahlers, Derek Cuculich, Dan Berglund One Buccaneer Place Tampa, FL 33607 (813) 870-2700 Fax (813) 387-6317

### **Tennessee Titans**

Robbie Bohren, Dwight Spradlin, Jared Puffer 460 Great Circle Road Nashville, TN 37228 (615) 565-4000 Fax (615) 565-4105

### **Washington Redskins**

Zack Bolno, William Norman, Shelby Morrison, Brian Hosmer 21300 Redskin Park Drive Ashburn, VA 20147 (703) 726-7000 Fax (703) 726-7086



### CHARGERS RADIO NETWORK

In 2005, the Chargers signed a five-year partnership with Clear Channel Communications (thru 2009) and Rock 105.3 FM became the new flagship station for all San Diego Chargers games, including preseason, regular season and postseason. The partnership includes an enhanced programming and promotional relationship with all seven Clear Channel stations in San Diego.

Josh Lewin calls the play-by-play, former Chargers player and coach Hank Bauer handles the color commentary and former Chargers linebacker Jim Laslavic reports from the sidelines during home games. Fans outside of San Diego can tune into the Chargers Radio Network, which includes AM570 KLAC in Los Angeles, KTMQ 103.3 FM in San Bernardino, Temecula and Riverside; KNWQ 1140 AM in Palm Springs; KNWZ 970 AM in the Coachella Valley; KXO 1230 AM in the Imperial Valley and Yuma, Arizona; KSPA 1510 AM in Ontario, Rancho Cucamonga and the Inland Empire; KWDJ 1360 AM in Ridgecrest; KGEO 1230 AM in Bakersfield; KNWH 1250 AM in the Yucca Valley; KOSS 1380 AM in Palmdale and Lancaster, ESPN Radio 1100 AM in Las Vegas, Nevada; and Sirius Satellite Radio.



JOSH LEWIN

Josh Lewin became the radio play-by-play voice of the Chargers in July 2005. He has been the television play-by-play announcer for the MLB Texas Rangers since 2002. Since 1996. Josh has broadcast baseball. divisional playoffs, championship series, NFL and NHL games for FOX Sports. From 1998-01, Josh called Detroit Tigers games on Fox Sports Net Detroit and Chicago Cubs games on WGN-TV in 1997. He broadcast Baltimore Orioles games on radio from 1995-96. Josh's NFL experience also includes playby-play on the SportsUSA Radio Network. He has broadcast Conference USA Football, CCHA Hockey. college basketball at Michigan State and SMU, and the Big 12 Basketball Tournament. Josh began his broadcasting career at the age of 16 with the Rochester Red Wings, the Baltimore Orioles Triple-A team in the International League. In 1994, he was the sports director at the Orioles' flagship station, WBAL. Josh graduated from Northwestern in 1990 and has written two books, "Getting in the Game" and "You Never Forget Your First." Josh and his wife. Dana. have a daughter, Kelsey, and a son, Coby.



HANK BAUER

Former Chargers running back, special teams captain and coach. Hank Bauer handles color commentary on the team's radio broadcasts. He signed a new fivevear contract in July 2005. Bauer has been with the Chargers for more than 400 games as a player, coach and broadcaster. A member of the Chargers 40th Anniversary All-Time Team, Bauer played seven seasons for the Chargers. He was a team captain who was voted Most Inspirational Player in 1978 and Special Teams Player of the Year in 1980 and 1981. Bauer scored 21 touchdowns during his career and set an NFL record with 52 special teams tackles in 1981, before a broken neck forced him off the field in 1983. Following his retirement. Bauer spent four seasons (1983-86) as the Chargers special teams coach. In 1987, he accepted a job as a sports anchor at News 8 in San Diego and remained there until March 2003. Bauer graduated cum laude from California Lutheran University in 1976 with a degree in physical education. In September 2003, Bauer was inducted into Cal Lutheran's first Hall of Fame class.

### **GENERAL INFORMATION**



Former Chargers linebacker Jim Laslavic is in his third season as the sideline reporter for all home games. This is Jim's second-stint on the Chargers radio broadcast team. From 1989-97, he served as a color analyst while anchoring the pregame and halftime shows. "Laz" is a native of Etna, Pennsylvania and a graduate of Penn State University where he played for legendary coach Joe Paterno. After graduating from Penn State, the Detroit Lions selected him in the third round of the 1973 NFL Draft with the 71st overall selection. In 1978, he was traded to the Chargers for a fifth and sixth-round draft pick and he spent the 1978-81 seasons in San Diego. Laz spent his 10th and final NFL season with the Green Bay Packers in 1982. From 1983-89, he was the weekend sports anchor and a reporter at KFMB-TV (CBS) in San Diego. In 1989, he became the sports director at San Diego's NBC affiliate, KNSD-TV.



JIM LASLAVIC

Over the past 17 years, Laz has covered Super Bowls, the World Series and the Olympic Games. He resides in Coronado with his wife, Susan, and their two children, Hayley and James.

### CHARGERS EN ESPAÑOL

In March 2007, the Chargers signed a new threeyear partnership with the Uniradio Group for Spanish Radio broadcast rights. XHFG 107.3 FM is the flagship station for all Chargers games in Spanish. The Chargers' Spanish Radio broadcast is simulcast in Los Angeles on KWKW 1330 AM. In 2008, the Spanish Radio team added a new member when Adrian Garcia Marquez was hired to team up with Jorge Villanueva.



### **JORGE VILLANUEVA**

Jorge Villanueva is in his 16th season as the Spanish voice of the Chargers. He is also a sports anchor on KBNT-TV (Channel 17) Univision in San Diego. Villanueva has 24 years of experience in sports journalism. His play-by-play experience includes soccer, baseball and boxing. Villanueva handles the Spanish play-by-play for the Holiday Bowl and the NCAA's Bowl Championship Series. He spent the 2001-03 seasons as the football play-by-play voice for the USC Trojans and the 1994-96 seasons with the San Diego State Aztecs. In 2004, Villanueva received an invitation to join the American Sportscasters Association.



### **ADRIAN GARCIA**

Since 2005, Garcia has been the play-by-play voice and the pre and post-game host for FOX en Espanol's coverage of Major League Baseball's regular season and the World Series. His football play-by-play experience includes three seasons (2000-02) of broadcasting Sunday Night and Monday Night Football on ESPN Deportes and ESPN International and four seasons (2003-06) as the Spanish Radio voice of USC Trojan football. Garcia also hosted ESPN's NFL Primetime en Espanol and NFL Films en Espanol. Garcia has worked as a reporter for ESPN, Fox Sports Net and ESPN Radio, and has been a sports anchor for Telemundo, Univision and Telefutura. His play-by-play experience includes covering the 2004 Olympic Games in Athens, Greece, and baseball for the Los Angeles Angels of Anaheim (2005-06) the Boston Red Sox (2001) and the Oakland A's (2000).



### QUALCOMM STADIUM

Qualcomm Stadium, the stadium that the Chargers have called home since 1967, underwent an expansion in 1997 that included the addition of 11,500 seats, a club level, 37 new suites and a new west-end Jumbotron screen.

The centerpiece of the renovated stadium is the Chargers Club level. Chargers season ticket holders who purchase seats on the former loge level of the stadium enjoy amenities exclusive to Club members. The 7,800 Club seats are wider, padded and come equipped with an attached drink holder. To enhance the Club experience, members have wait service at their seats, featuring a menu complete with a variety of food specialties. Members also enjoy the comfort of four fan-friendly lounges where they can relax in an air-conditioned setting before, during and after the game. Restrooms on the Club level also have been upgraded.

The former Jack Murphy Stadium was renamed Qualcomm Stadium after the Qualcomm Corporation contributed \$18 million for naming rights. Additionally, the total number of parking spaces at the stadium was increased to 19,000, including 461 handicapped

spaces, making the parking lot at Qualcomm Stadium the second-largest in the National Football League. There was a significant increase in restroom capacity at the stadium, with the number of women's facilities almost doubled and the men's restroom capacity increased by 33 percent.

San Diego Stadium was originally built in 1967 as a home for the Chargers at a cost of \$27 million. It was dedicated at a Chargers-Lions game on August 20, 1967, before a crowd of 45,988. The 1997 renovation marks the second major facelift to occur at the stadium. Originally built to a capacity of 52,000, the stadium was expanded in 1984 to increase seating capacity to 60,100. The most recent renovation increased the seating capacity at the stadium to approximately 70,000.

The team played before its first-ever sellout crowd on December 3, 1967, when 52,661 turned out to see the Chargers battle the Oakland Raiders. On January 14, 2007, the Chargers played before the biggest home crowd in team history when 68,810 fans filled the stadium for a playoff game against the New England Patriots.



Photo: Mike Nowak

# CHARGERS







Qualcomm Stadium

Gate G

and at Gate B on game days

Open Monday - Sunday, 10am - 7pm (619) 641-6053







