

Show off your CLICATION PRIDE



Visit shop.Chargers.com for all your Game Day Essentials

2013 SCHEDULE

<u>PRESEASON</u>			<u>OPPONENT</u>	KICKOFF	TV
Thur.	Aug.	8	SEATTLE	7:00 p.m.	CBS
Thur.	Aug.	15	at Chicago	5:00 p.m.	ESPN
Sat.	Aug.	24	at Arizona	7:00 p.m.	CBS
Thur.	Aug.	29	SAN FRANCISCO	7:00 p.m.	CBS
REGUL	AR SEA	<u>ISON</u>			
Mon.	Sept.	9	HOUSTON	7:20 p.m.	ESPN
Sun.	Sept.	15	at Philadelphia	10:00 a.m.	CBS
Sun.	Sept.	22	at Tennessee	10:00 a.m.	CBS
Sun.	Sept.	29	DALLAS	1:25 p.m.	FOX
Sun.	Oct.	6	at Oakland	1:25 p.m.	CBS
Mon.	Oct.	14	INDIANAPOLIS	5:40 p.m.	ESPN
Sun.	Oct.	20	at Jacksonville	10:00 a.m.	CBS
Sun.	Oct.	27	BYE		
Sun.	Nov.	3	at Washington	10:00 a.m.	CBS
Sun.	Nov.	10	DENVER	1:25 p.m.	CBS
Sun.	Nov.	17	at Miami*	10:00 a.m.	CBS
Sun.	Nov.	24	at Kansas City*	10:00 a.m.	CBS
Sun.	Dec.	1	CINCINNATI*	1:25 p.m.	CBS
Sun.	Dec.	8	N.Y. GIANTS*	1:25 p.m.	FOX
Thur.	Dec.	12	at Denver	5:25 p.m.	NFLN
Sun.	Dec.	22	OAKLAND*	1:25 p.m.	CBS
Sun.	Dec.	29	KANSAS CITY*	1:25 p.m.	CBS

All times Pacific. **Home games in BOLD.**

Home games will be subject to local blackout rules and will be shown locally if they are sold out 72 hours prior to kickoff. Dates and times are subject to change.

Log on to Chargers.com for season tickets and all the latest information on the Chargers.

Rock 105.3 FM and XTRA Sports 1360 AM are the flagship radio stations for all San Diego Chargers games, including preseason, regular season and postseason. Pulsar 107.3 FM XHFG is the Spanish flagship radio station for all Chargers games. Log on to Chargers.com for a complete listing of affiliate stations outside of the San Diego market.

^{*}Denotes flex scheduling and games subject to time change.

TABLE OF CONTENTS

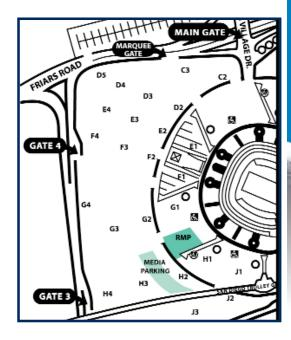
2013 Schedule1Game-Day Information3Directory4
OWNERSHIP, COACHING & ADMINISTRATION Alex G. Spanos 6 Dean A. Spanos 7 Michael A. Spanos 9 A.G. Spanos 9 John Spanos 10 Jeanne Bonk 10 Ed McGuire 11 Jeremiah T. Murphy 11 Mark Fabiani 11 Tom Telesco 12 Mike McCoy 13 Assistart Coaches 14 Player Personnel 22 Football Staff 25 Administration 26
PLAYERSVeterans & Returning Players33Draft Choices110Undrafted Rookies & First-Year Players113Rosters120
2012 IN REVIEWFinal NFL Standings124Regular-Season Stats125Game-by-Game Team Stats126Game-by-Game Opponent's Stats127Takeaway-Giveaway Ratio128Starting Lineups128Chargers Record When128Participation Chart129Game Summaries130
RECORDS Individual Records

1960 – 2012	161
HISTORY	
Series Results	216
Preseason Results	
Quarterbacks Records as Starters	
Starting Quarterbacks by Year	
Postseason History	
NFL Honors San Diego Chargers Honors	
Chronology	
Draft History	
Draft Picks by School	
Trade History	
History of the Chargers Uniform	
Head Coaches	
Assistant Coaches	
All-Time Colleges	
All-Time Numerical Roster	
The Name real Roster	
GENERAL INFORMATION	
2013 NFL Regular-Season Schedule	
2013 NFL Postseason Schedule	
2013 NFL Preseason Schedule	
Chargers en Español	
Qualcomm Stadium	
	T 1011
MISCELLANEOUS RECORDS & INFORMA 2013-14 Important Dates	
Chargers National TV Night Games	
Overtime Games	
Chargers Greatest Comeback Wins	
Chargers in the "Power Blues"	
Chargers' Regular-Season Streaks	
Chargers 10 Largest Margins of Victory	
Top 10 Home & Road Attendance Figures Regular-Season Seat Sales and Attendance .	
Top 10 Warmest & Coldest Games	
Offensive & Defensive Rankings by Year	
Top 10 Offensive & Defensive Performances	
Ticket Information	
The Last Time	
Training Camp Information	
Postseason Results	

GAME-DAY INFORMATION

GAME-DAY MEDIA PARKING: Media attending Chargers home games have been assigned reserved areas to park at Qualcomm Stadium. Please refer to the map here or on the back of your assigned parking permit. Media should enter the parking lot through the main gate, located off of Friars Rd. at Mission Village Drive. Please remember you must park in your assigned area and display your parking permit at all times. As a reminder, parking is limited and is being provided as a courtesy to working media.

MEDIA ENTRANCE: All credentialed media must enter at Gate H and are subject to a search procedure. Please be prepared to open all cases and bags for inspection by stadium security personnel. All items will be inspected and tagged for security purposes. Please make sure your bags are identifiable and limit carry-in items to only what is necessary. Remove any security tags from prior games.



The public relations department of the San Diego Chargers serves as liaison between the team and the public and media. Please contact us with all requests for information or game credentials.

San Diego Chargers Public Relations Department

Bill Johnston, Director of Public Relations Scott Yoffe, Assistant Director of Public Relations Jennifer Rojas, Corporate Communications Coordinator Jamaal LaFrance, Media Relations Coordinator P.O. Box 609609 San Diego, CA 92160-9609 OFFICE: (858) 874-4500 FAX: (858) 292-2760

Chargers.com and Chargersmedia.com

Chargers.com features the latest news on the San Diego Chargers, including player features. The site also includes player bios, rosters, the depth chart, transactions and more. It is the quickest and easiest way to find the latest information on the San Diego Chargers.

Chargersmedia.com allows the media exclusive access to press releases, a downloadable version of the team's media guide, feature clips, etc. as well as the ability to request game credentials. Credential requests must be submitted by the sports director, sports editor or photo editor to be considered.

Press Will Call

Press Will Call is located at Gate H and opens four hours prior to kickoff.

Media Telephones

Media wishing to obtain a dedicated phone line in the press box should contact Gary Brashear of San Diego Sports Communications at (619) 281-1500.

Press Box

The telephone number in the Qualcomm Stadium press box is (619) 641-5160. The press box is equipped with WiFi technology. Contact the Chargers' PR staff for additional support.

Ticket Information

The Chargers ticket office at Qualcomm Stadium is located at Gate C. For information, call the Chargers ticket office at 1-877-CHARGERS or TicketMaster at (800) 745-3000.

The Media Guide is a publication of the San Diego Chargers. Copyright © 2013 San Diego Chargers. Chargers Editorial Offices: 4020 Murphy Canyon Road, San Diego, CA 92123, (858) 874-4500.

DIRECTORY

	Alex G. Spanos
	•
	Dean A. Spanos
	ve OfficerA.G. Spanos
	erationsJohn Spanos
	al OfficerJeanne M. Bonk
	ninistration—Player Finance
Executive Assistant to the CEO	PLAYER PERSONNEL
Gonoral Managor	PLAYER PERSONNEL
	JoJo Wooden
	Randy Mueller
	Bryan Cox
	Tom McConnaughey
College Scouts	. Donovan Beidelschies, Regis Eller, Chris Hobbs, Jim Jauch, Paul Skansi
Pro and College Scout	Travis Lash
	Patrick Ryan
	Tricia Campanella
Executive Assistant to Football Opera	ations Kate Korson
	COACHING
	Mike McCoy
	Ken Whisenhunt
	John Pagano
	Joe Barry
	Joe D'Alessandris
	Fred Graves
3	Jason Michael
2	Ron Milus
3	Frank Reich
•	Ollie Wilson
-	
	Rick Lyle
	Byron Storer
3	
	Nick Sirianni
Coaching Administrative Assistant	Mark Ridgley
	FOOTBALL STAFF
	James Collins
	Damon Mitchell, Marco Zucconi
Assistant Athletic Trainer—Physical T	herapist Ryan Juarez
	Brian Duddy
	ns
	Matt LeValley
Director of Player Engagement	Arthur Hightower

OWNERSHIP, COACHING & ADMINISTRATION

Equipment Manager	Bob Wick
Assistant Equipment Manager—Field Manager	Chris Smith
Equipment Assistant	Kevin Duddy
Team Doctors Dr. Christopher Wahl, Dr. Catherine Robertso	
Dr. Calv	in Wong, Dr. Jerry Hizon

	Dr. Calvin Wong, Dr. Jerry Hizon
ADMINISTRATIO	ON .
Controller	
Assistant Controller.	
Tax Manager	
Accounting Manager	
Payroll/Human Resources Manager	
Accounts Payable	
Accounts Receivable	
Senior Vice President—Chief Marketing Officer	
Executive Assistant	
Manager, Suite Services.	
Managers, Premium Seating Sales Wes Bado	
Vice President of Marketing Partnerships	
Senior Manager, Marketing Partnerships & Broadcasting	
Senior Manager, Corporate Sales	
Manager, Corporate Sales	
Manager, Client Services	
Coordinator, Marketing Partnerships	
Senior Director of Ticket Sales & Services	
Senior Manager, Ticket Sales	
Account Executives	
Inside Sales Executive	3
Club Seat Services Coordinator	
CRM/Database Administrator	
Director of Ticket Operations.	
Ticket Operations Manager	
Ticket Operations Assistant	
Director of Guest Services	
Guest Services Manager	
Club Seat Services Manager	
Guest Services Representatives	
	oanne Hernandez, Kelcie Hoover, James Navarra
Director of Digital Media	
Senior Manager, Digital Content	
Managing Editor, Chargers.com	3
Producer, Chargers.com	
Director of Public Relations	Bill Johnston
Assistant Director of Public Relations	
Corporate Communications Coordinator	Jennifer Rojas
Media Relations Coordinator	Jamaal LaFrance
Director of Public Affairs & Corporate/Community Relations	Kimberlev Lavton
Community Relations Assistant	
Director of Player Outreach	
Director of Security	
Director of Stadium/Game Operations & Special Events	
Senior Manager, Game Operations and Brand Development	
Stadium Operations Manager	
Director of Business Operations	
Business Operations Assistant	
Receptionist	
Facilities Coordinator	
Head Staff Assistant	· · · · · · · · · · · · · · · · · · ·
Staff Assistant	JayJay Maniquis

ALEX G. SPANOS

Owner

Alex Spanos and his wife Faye are shining examples of how the American spirit of hard work and determination can pay off for those willing to follow their dreams.

In 1951 at the age of 27, Alex Spanos decided he could no longer support his growing family on \$40 per week working in his father's bakery. So he borrowed \$800, purchased a used

catering truck and set out on his own by providing catering and support services for the migrant farm workers in California's Central Valley.

From those humble beginnings, Spanos' tireless work ethic built one of the leading real estate and development companies in the industry, and today he is the patriarch of one of the most accomplished and philanthropic families in the United States.

A.G. Spanos Companies builds multi-family housing and master planned com-

munities and is one of the nation's largest family-owned builders. Alex Spanos' personal commitment to quality and integrity is now carried on by his family in the daily operation and management of the San Diego Chargers as well as the companies that bear his name.

Spanos made family part of his formula for business success. The A.G. Spanos organization, including the Chargers, is a family-run operation. Spanos' amazing journey and his passion for giving back is outlined in his autobiography, "Sharing the Wealth: My Story," a compelling first-hand account of the events and decisions in his life that became his basic fundamentals. for success.

His success in the construction and development industry allowed him to pursue many dreams, including purchasing the Chargers on Aug. 1, 1984. Alex turned over the day-to-day

operations of the Chargers to his oldest son, Dean, in 1994. Today he enjoys retirement and watching sons, Dean and Michael, along with grandsons, A.G. and John, guide the Chargers' organization to success.

Spanos' community spirit and generosity are renowned. Few can match the benevolence and philanthropy that Alex and Fave have shown

through their support of deserving institutions and community-service efforts. San Diegans have Spanos to thank for the huge economic windfall of two Super Bowls and a Republican National Convention to San Diego. In addition to the millions of dollars donated by Spanos and the Chargers Community Foundation. which he established, the Spanos family has delivered more than \$11 million to help San Diego's youth by Chargers Owner Alex Spanos and his wife Faye will Supporting education as



celebrate 65 years of marriage in 2013. Spanos well as health and fitness purchased the team in 1984.

In 2008 the President of the Republic of Greece, Mr. Karolos Papoulias, awarded Spanos the Medal of the Commander of the Order of Honor. The honor came in recognition of his many contributions to the birthplace of his

programs.

These acts of caring demonstrate the commitment of a man whose rags-to-riches story has been an inspiring example for others. Though his life has taken him places he never dreamed possible, Spanos continues to reside in his hometown of Stockton, California.

Alex and Faye are celebrating 65 years of marriage in 2013. And they will celebrate with their four children – Dean, Dea, Alexis, Michael and their spouses – 15 grandchildren, and four great grandsons.



DEAN A. SPANOS

Chairman of the Board — President

The Chargers have become one of the NFL's most successful and respected franchises under the leadership of Chairman of the Board-President Dean Spanos.

Spanos has provided the direction, resources and environment to build and maintain consistent success. The Chargers won 94 games (playoffs included) during the past nine seasons (2004-12), including five AFC West championships (2004, 2006-09) and three playoff games. Only four teams won more games during that span.

Most recently, Spanos has overseen one of the largest transition periods in franchise history. In January, he hired new Tom Telesco and Mike McCoy to serve as the team's new general manager and head coach, respectively, completing a transition from one of the oldest front offices in the NFL to the youngest. Telesco (40), McCoy (40) and Chief Executive Officer A.G. Spanos (35) are the youngest such trio in the league.

The additions of Telesco and McCoy have brought new energy and optimism to the organization and its fan base.

Spanos became President of the Chargers early in 1994, the same year the team culminated its most memorable season in team history with an appearance in Super Bowl XXIX.

Spanos' leadership is felt throughout the National Football League as well as all Spanos corporate entities. As a member of the Management Council Executive Committee (CEC), he played an integral role in negotiating the NFL's current labor agreement prior to the 2011 season. He serves as chairman of the NFL's Business Ventures Committee, which has oversight regarding various league commercial activities, including consumer products, sponsorship, events, marketing and new business initiatives. He also serves on the League's International and Legislative Committees.

In addition, as president of the A.G. Spanos Companies, Dean and his brother, Michael, oversee all construction operations nationwide.

Spanos' commitment to San Diego and the team is undeniable. He has dedicated a decade of hard work and millions of dollars to develop a plan to give San Diegans a modern Super Bowl-quality stadium and secure a long-term home for their football team. The reason for this bond: Dean, his wife Susie, and their two sons, A.G. and John, proudly have called San Diego home for more than 28 years.

Spanos' efforts to build a special relationship between the team and its fans have helped the Chargers become one of San Diego's most popular and talked-about institutions. These efforts were acknowledged in 2006 when the Chargers were named the League's most fan-friendly team by FansVoice.com. Nothing grabs the attention of San Diegans like the Chargers, whose games have become the highlight of weekends during the season. Television ratings of games are unsurpassed while day-to-day news of the team dominates local talk shows and newscasts.

TRADITION OF GIVING

Spanos has continued the long-standing tradition of community service and support that was established by his father Alex Spanos and the Chargers.

Examples of the family's commitment to San Diego and the community are everywhere. When Dean and his family as well as the entire Chargers community were shaken by the sudden passing of former Chargers linebacker Junior Seau in 2012, he and his wife Susie hosted a "Celebration of Life" for Seau in Qualcomm Stadium. The event was seen and heard live by more than 150,000 San Diegans, making it possible for a grieving community to come together, heal and pay tribute to one of San Diego's native sons.

The Spanos family is recognized as one of pro football's most philanthropic families and one of Southern California's most active and caring contributors. Their financial and emotional support of youth sports and education in San Diego is unmatched

In 2010, the Association of Fundraising Professionals recognized Spanos and the Chargers as San Diego's Outstanding Philanthropic Corporation, one of the most prestigious awards for community service.

"I'm fortunate to be in a position to help people and organizations that need and deserve our support. My family is proud to be a part of the San Diego community," Spanos said upon receipt of the honor.

The Chargers Community Foundation continues to be a leader in assisting schools, honoring volunteers, supporting youth sports and aiding critical causes important to the community. The Foundation and the Spanos family have provided more than \$11 million to support a wide range of services and resources for programs directly affecting youth and families in San Diego county.

The Foundation's largest ongoing program, Chargers Champions, was created in 1999 specifically to help San Diego County's schools and students. The program has provided nearly \$5 million in direct assistance to local schools, teachers and students.

The focus of Chargers Champions is to improve the fitness levels of students in the county. It provides grants directly to San Diego County schools for fitness, nutrition and athletic programs on area campuses.

Although examples of Spanos' largesse are too many to count, a number of efforts stand out. In 2000 local student-athletes received a giant boost when the Spanos family and Chargers Community Foundation supplied the initial funding to organize the first-ever freshman football and girls volley-ball programs in the 16 San Diego City high schools. This major public-private partnership created more than 1,000 extracurricular opportunities for students.

Youth football in San Diego has known no greater champion than the Spanos family and the Chargers. Their support of the California Interscholastic Federation's (CIF) annual high school football championship games allows the games to be played in Qualcomm Stadium. The Alex Spanos All-Star Classic, the longest-running high school all-star football game in California, is another example of their support. This devotion to youth football led the national Pop Warner organization to name the Chargers its 2007 NFL Team of the Year.

In 2007, when wildfires ravaged San Diego County for the second time in five years, Spanos jumped to the forefront with a \$1 million donation to aid affected families and the recovery effort. He made an identical \$1 million contribution immediately following the wildfires that hit the community in 2003.

Spanos also is a staunch supporter of San Diego's Police, Fire and Sheriff's departments. Thanks to his generosity, Critical Communications Centers have been upgraded and mobile command units for the Police department have been purchased. Spanos' financial support enabled local agencies to purchase wildfire fighting gear as well as other fire-fighting equipment. And in response to an increase in child abduction

Dean Spanos, cont.

cases, Spanos hosted and paid for critical law enforcement training classes for the Sheriff's department.

Spanos continues to be a major force in San Diego's business and civic communities. He has been a top contributor to Rady Children's Hospital, the San Diego Blood Bank, the Huntington's Disease Society of America, San Diego State University's Campanile Foundation, University of San Diego, STAR/PAL, the San Diego Police Foundation, the San Diego Hall of Champions and the San Diego High School Sports Association.

Dean and Alex Spanos secured Super Bowl XXXII (1998) for the City of San Diego, a huge economic benefit for the community. Super Bowl XXXVII in January 2003 brought more than \$300 million to the San Diego economy and marked the second time in five years that the San Diego region enjoyed the financial windfall of hosting a Super Bowl.

COMMUNITY HONORS

Honors for their generosity come frequently to Dean and Susie. They received the 2012 Herb Klein Spirit of San Diego Award from the San Diego Regional Chamber of Commerce at the organization's annual awards dinner. In 2011 the Salvation Army recognized Spanos and the Chargers' dedication to helping San Diego's homeless citizens during their annual Golden Bells ceremony. In 2010 the American Diabetes Association honored Spanos at its annual Fathers of the Year Dinner. In 2007, the local Salvation Army named Dean and Susie as their Most Valuable Philanthropists.

In 2006 President George W. Bush appointed Spanos as a Board of Trustees member of the John F. Kennedy Center for the Performing Arts. That same year he was the honored recipient of the Golden Achievement Award from the Boys & Girls Clubs of San Diego and Junior Achievement of San Diego inducted him into its Hall of Fame for his community leadership and specifically for his support of youth education initiatives.

The Warner Award, the top honor of the national Pop Warner football organization, was bestowed on him for his commitment to youth football and its Little Scholars education initiative in 2005. The San Diego Chapter of the National Football Foundation also presented Spanos with its highest honor, the Distinguished American Award. In 2004, the Police Historical Society presented him with their first Cota Award for community philanthropy and support of law enforcement. Dean and Susie received the Harold Leventhal Community Service Award in 2003, the top national award of the Huntington's Disease Society of America.

Spanos has the unique distinction of being a second-generation recipient of the renowned Ellis Island Medal of Honor, so honored in 2002, 16 years after his father was similarly honored. He was also inducted into the DeMolay International Alumni Hall of Fame in 2002. DeMolay International is an organization dedicated to preparing young men to lead successful and productive lives.

In 2001, the San Diego Hall of Champions Sports Museum presented Dean and Susie with its Community Champions Award, the Hall's most distinguished award.

BUSINESSMAN AND FAMILY MAN

Dean Alexander Spanos was born in Stockton, California. He earned varsity letters in football and golf at Lincoln High School in Stockton. Dean later received Lincoln High School's Hall of Fame Award, which honors alumni whose contributions and accomplishments are representative of the school. He was recognized for his achievements in the areas of business and athletics. Spanos continued his golfing career at the University of the Pacific in Stockton, graduating in 1972 with a degree in business administration. He maintains close ties with his alma mater, having served as a regent at the university.

An avid golfer since his college years, Dean has been on the winning team in five Pro-Am tournaments, including back to-back wins in 1990 at the Bob Hope Chrysler Classic and the

AT&T National Pro-Am at Pebble Beach with partner Hubert Green. He successfully defended his title at the Hope Classic in 1991. Spanos' first win came with Green at the 1985 Bing Crosby Pro-Am at Pebble Beach, where he was awarded the "Most Valuable Amateur" trophy for supplying the most help to his professional partner. Later that year, his second win came in the 1985 Senior Players Reunion Pro-Am in Dallas, where he teamed with San Diego native Billy Casper.

Susie received the prestigious Celebration of Life Award in 2011 from the American Cancer Society. She is a spokeswoman for the NFL's cancer campaign and is a breast cancer survivor. She also was honored as a "Woman of Dedication" by the Salvation Army in 2001 and has been named the Woman of the Year by the San Diego Leukemia Society for her philanthropic work in the community.

Susie works with and serves on the boards of many charitable organizations in San Diego, including the San Diego Women's Foundation. She is a trustee at the Mingei Museum and an advisory member of Las Patronas, one of San Diego's leading non-profit organizations. Susie has been a driving force in supporting the San Diego Blood Bank and its umbilical cord blood program, helping the Chargers' annual blood drive become one of the most successful in the nation.

Dean and Susie's eldest son A.G. is the Chargers' executive vice president – chief executive officer. Previously he spent three years as the team's executive officer and five years as the team's director of marketing programs and business development. A.G. is a graduate of the business school at the University of Southern California. Prior to joining the Chargers full-time in 2001, he interned in the NFL Europe office in London and at the NFL office in New York. As a freshman, A.G. attended Tufts University in Medford, Mass., where he was a member of the football team. In high school, he earned six varsity letters as a two-sport athlete (basketball and football) at La Jolla Country Day School.

Son John was recently elevated to executive vice president of football operations for the Chargers. Previously he was the director of college scouting for five seasons after serving as assistant director as well as a pro and college scout. John graduated from Wake Forest University with a degree in business in 2002. He also interned one summer and later worked one year at the NFL Management Council's office in New York. While at The Bishop's School in La Jolla, John earned nine varsity letters in a variety of sports – football, basketball and golf – and played on three championship teams. John and his wife Jodie reside in La Jolla.

EXECUTIVE STAFF



CHERI PEDERSEN
Executive Assistant
to the President



MICHAEL A. SPANOS

Executive Vice President

Michael A. Spanos became executive vice president of the Chargers in 1995. In that capacity, he assists in financial and management matters pertaining to the team. Michael joins his brother, President Dean Spanos, in steering the direction of the organization and has provided invaluable advice in the ongoing effort to bring a new stadium to the San Diego region.

As president of the A.G. Spanos Companies, Michael is responsible for the planning and development activities of the organization around the country. He monitors and oversees the office divisions in the states where the company builds and develops. His responsibilities also extend to the

areas of property management, land acquisition, as well as to the preparation of all plans for any future direction and growth of the company's construction and land development activities. From the company headquarters in Stockton, Michael travels regularly across the country to monitor and manage building projects in several states.

Born in Stockton, California in 1959, he attended Lincoln High School and graduated from the University of the Pacific, where he earned a bachelor's degree in business administration. In 1989, Michael was appointed to the Board of Regents at the University of the Pacific, where he served for five years. Michael continues to contribute both his time and resources to the development of several projects involving youth sports and education. He and his wife, Helen, have five children and reside in Stockton.



A.G. SPANOS

Executive Vice President — Chief Executive Officer

A.G. Spanos oversees all day-to-day business operations of the San Diego Chargers, including marketing, sales, public relations and community relations. He also represents the organization at all NFL and ownership meetings.

Spanos was named executive vice president—chief executive officer in July 2011 after serving three years as executive vice president—executive officer (2008-10) and five seasons as the team's director of marketing programs and business development (2003-07).

The Chargers' bond with their fans and the San Diego community is always top of mind for Spanos, and the 2013 off-season yielded several key examples. In an effort to drive attendance, build a stronger home-field advantage and help minimize local television blackouts, Spanos spearheaded a rescaling of the stadium's ticket prices and lowered the price of nearly 10,000 season seats. From 2008-12, the Chargers were one of just five NFL teams that didn't raise ticket prices in that five-year period. Twenty-seven of the NFL's 32 teams raised prices, including many more than once.

It was the second time in three years that Spanos lowered ticket prices. His decision to lower the price of 6,500 seats going into the 2011 season proved successful as it provided Chargers fans with more of the most affordable NFL tickets in the country while also easing the path to additional sellouts and live local telecasts.

A prime example of Spanos' out-of-the-box thinking took place in June when the team designated Monday, June 10 "Thank You San Diego Day." On that day the entire organization ventured out in groups throughout the county, spending an afternoon thanking fans and San Diegans for their support while sharing the team's excitement for the coming season. The event drew rave reviews from the local citizenry as well as local and national media outlets, further cementing the bond between the team and its fans.

Spanos has led several initiatives that have created more value for season ticket holders. To reward and thank the

Chargers' most loyal customers whom he refers to as the team's "life blood," Spanos has created the most attractive list of benefits ever available, including exclusive events with the team at Training Camp and Qualcomm Stadium, exclusive fan forums with players and key personnel, behind-the-scenes tours, and once-in-a-lifetime prize packages and opportunities.

Spanos also works closely with the team's customer service, stadium and security partners continually searching for ways to enhance Chargers fans' game-day experience and the team's Fan Conduct Program. Fan behavior is a strategic priority for the NFL and the Chargers organization. During the NFL's unannounced stadium security checks of all 32 venues in 2011, the Chargers had the most outstanding review and ranked first among all teams in the League's "Fan Conduct Best Practices" audit.

In an effort to quench Chargers fans unending thirst for information about their team, Spanos created the organization's first digital media department. The department has been instrumental in providing an endless supply of unique content available only on the team's official website, while expanding the Chargers' social media footprint.

One of Spanos' first big-picture decisions involved the development and introduction of the Chargers' new logo and marks in 2007, including new uniforms. Six years later in 2013, he helped implement some minor tweaks designed to enhance the color scheme of the uniforms. Spanos also coordinated efforts with the stadium concessionaire to launch the opening of the Chargers Team Store at Qualcomm Stadium and he has worked closely with the merchandise partners who supply the store as well as the team's Online Pro Shop at Chargers.com.

Spanos has continued the Chargers' long-standing tradition of community support and involvement. In 2002, he founded "Chargers Auction," which offers official Chargers merchandise and team-worn memorabilia online. To date the endeavor has raised more than \$530,000 for charity. Spanos has served on the Executive Committee and the Board of Directors for the San Diego Hall of Champions Sports Museum and he is a Trustee for the San Diego Sports Commission. He also serves on the Board of Directors for the San Diego Regional Chamber of Commerce and the San Diego Police Foundation.

Continued next page

A.G. Spanos, cont.

In 2013, Spanos is a Co-Chair for the annual Celebration of Courage & Hope Gala for the Alzheimer's Association.

Most recently in 2012, A.G. accepted several community honors on behalf of the Spanos family and the Chargers. He accepted the Make-A-Wish Foundation's Wish-Granting Partner of the Year Award as well as the President's Merit Award from the California State Athletic Director's Association. The Rotary Club of San Diego also presented Spanos and the Chargers with its Heilbron Award, given to companies "that exemplify the pay it forward spirit – that give of themselves and their professional expertise to advance the well-being and success of others in the community."

In June 2010, in recognition of his achievements in business and community leadership, Spanos was named one of the "Top 40 Under 40" Greek Americans by Greek America Magazine. Before joining the Chargers full-time in 2001, Spanos assisted the director of strategic planning for NFL Europe's London office, analyzing market research for the entire league. While a student at the University of Southern California, he also spent one summer at the NFL office in New York assisting the business operations department.

Spanos has risen through the ranks of football operations for the Chargers. In 2013, his 18th NFL season and 16th with

the Chargers, he was promoted into his current role as Exec-

utive Vice President of Football Operations after serving previously as a pro and college scout (2003-05), assistant direc-

tor of college scouting (2006-07) and director of college

scouting (2008-12). He works closely with team President

Dean Spanos in overseeing the football operations of the Chargers, while continuing to play a role in player personnel,

evaluation of pro and college players, as well as assisting in

Spanos first started working for the Chargers in 1995.

While in high school, he worked summers as an assistant in the team's football operations office. From 1998-00 he

worked under the direction of Ed McGuire, who schooled him

player contract negotiations and managing the salary cap.



2013 MEDIA GUIDE

Spanos earned a Bachelor's degree in marketing from the Marshall School of Business at USC. He spent one summer completing an internship at KFMB-TV in San Diego as a production manager. He played football as a freshman at Tufts University in Medford, Mass.

Spanos was born in Stockton, Calif., and currently resides in La Jolla. A.G. is the oldest son of team President Dean Spanos and his wife Susie. He attended La Jolla Country Day School in La Jolla where he lettered in football and basketball.

EXECUTIVE STAFF



YOLANDA TYUS Executive Assistant to the CEO



JOHN SPANOS

Executive Vice President of Football Operations

in contract negotiations and managing the salary cap.

From 2001-03, Spanos served two stints in the NFL's Management Council office in New York, learning a wide range of league procedures, including reviewing new player contracts and assisting in the League's salary cap reconciliation process

In recognition of his achievement in Business and Community Leadership, Spanos was named one of the "Top 40 Under 40" Greek Americans by Greek America Magazine in June 2010

Spanos was born in Stockton, California. He attended The Bishop's School in La Jolla where lettered in football as a wide receiver and defensive back, basketball and golf. He was a member of three CIF championship teams. After Bishop's, Spanos attended Wake Forest University, graduating with a degree in business. In 2008, he was invited to participate in the NFL's Executive Education Program at the Stanford Business School in Palo Alto. California.

John and his wife, Jodie, reside in La Jolla.



JEANNE M. BONK

Executive Vice President — Chief Financial Officer

Bonk joined the Chargers in 1991 as CFO and oversees the team's day-to-day financial operations. She is also a member of the negotiating team for a new stadium in San Diego.

Bonk gained business and accounting experience with the international accounting firm Price Waterhouse (1983-91) and was a senior audit manager when she joined the Chargers. Bonk graduated with honors from the University of San

Diego in 1983 with a Bachelors in Business Administration. She majored in accounting and is a Certified Public Accountant.

Born in Covina, Calif., Bonk attended Mater Dei High School in Santa Ana and was inducted into the Mater Dei High School Ring of Honor in 2011. She is a member of the American Institute of CPAs and the California Society of CPAs. She sits on the San Diego Diocesan Finance Council and the San Diego Humane Society's Audit Committee. Bonk previously chaired the Finance Committee of Cathedral Catholic High School for six years.

Jeanne and her husband, Jim, reside in Bonita, Calif.



ED McGUIRE

Executive Vice President of Football Administration—Player Finance

In his 26th NFL season and 16th with the Chargers, Ed McGuire has enjoyed a steady ascent since joining the team in 1998. He most recently was named Executive Vice President of Football Administration—Player Finance in January 2013. McGuire serves as the club's chief negotiator and manages the salary cap, while overseeing compliance of NFL and Collective Bargaining Agreement rules. He has been a member of the NFL Player Insurance Trust since 2002.

McGuire's previous roles with the Chargers include coordinator of football operations (1998-00), vice president of football operations (2000-06), executive vice president of football operations (2007) and executive vice president of football operations—assistant general manager (2008-12).

In 2004, he negotiated an eight-year contract extension for 2006 NFL MVP and two-time NFL rushing champion, LaDainian Tomlinson. At the time, the deal was the largest

contract ever signed by a running back in NFL history. And in 2009, McGuire negotiated Philip Rivers' six-year, \$92 million contract extension, the largest player contract negotiated in team history.

McGuire joined the Chargers after serving as the senior manager of labor operations for the NFL's Management Council from 1996-98. He was the league's manager of player personnel from 1991-96 and originally joined the NFL in 1987 as a player personnel analyst. McGuire also worked in the personnel department for the United States Football League from 1984-86.

During his tenure in the National Football League office, McGuire became a leading expert on the NFL's salary cap and Collective Bargaining Agreement, which was created in 1993 between the NFL and the NFL Players' Association.

Born in Riverhead, New York, McGuire graduated with a degree in athletic administration in 1984 from St. John's University in Jamaica, New York. He played football and baseball at Riverhead High School.

McGuire and his wife, Jane, have two children—son Kevin and daughter Shannon—and reside in Rancho Bernardo.



JEREMIAH T. MURPHY

Executive Vice President

with a degree in business from Bernard Baruch College in New York City in 1966. He is a member of the American Institute of CPAs and the California Society of CPAs, and worked from 1971-82 as a senior partner at Bowman and Company, a Stockton. California CPA firm.

Murphy was born in New York, N.Y. He, his wife, Sandra, and their son, Gregory, reside in Stockton. Daughter, Tara, resides in San Diego, as does daughter, Lisa Stevenson, her husband, Mark, and Murphy's two granddaughters, Alisha and Morgan.

Although he retired in 2009, Murphy remains as an advisor to the Spanos Companies' Board of Directors and works on special projects for the team. Murphy has been a highly-respected leader in the Spanos organization since 1982.

A retired captain in the U.S. Air Force, Murphy graduated



MARK FABIANI

Special Counsel to the President

Mark Fabiani joined the Chargers in 2002. His primary function is to work with the greater San Diego community to explore opportunities for a new state-of-the-art football stadium in the San Diego region.

Since joining the Chargers, Fabiani and his La Jolla-based firm, Fabiani & Lehane LLC, has taken the lead in working with taxpayers and fans to create a publicly-acceptable solution to the stadium issue. He also has managed the grassroots effort to solicit ideas from the community.

In 2000, Fabiani served as the deputy campaign manager for communications and strategy for former Vice President Al Gore's presidential campaign — the closest presidential election in modern history. He was responsible for coordinating the campaign's communications and media strategies and tactics,

including the Vice President's post-election Florida vote count effort. Fabiani also served as the campaign's chief spokesperson, appearing daily on national television broadcasts.

Prior to serving under Gore, Fabiani held the position of special counsel to President Bill Clinton from 1994 through the '96 presidential campaign. Fabiani provided legal, communications and political counsel to the President and First Lady of the United States on allegations and investigations of White-water and other related matters. As part of his duties Fabiani produced and communicated the legal, legislative, and political responses to inquiries from the media, Capitol Hill and investigative agencies. In this role, Fabiani also served as the White House's principle spokesperson before the national media, appearing regularly on major news shows.

Fabiani's experience with complex problem resolution also includes four years of service as deputy mayor of Los Angeles and chief of staff to Los Angeles Mayor Tom Bradley. In that post, he managed political strategy, media relations, policy analysis and an executive staff of 129 for the mayor. Fabiani

Continued next page

Mark Fabiani, cont.

directed day-to-day interaction between the mayor's office and the media, general managers of city departments, the City Council, and the city's principle private sector companies and public sector institutions.

Fabiani, who graduated cum laude from Harvard Law School in 1982, also has served in senior positions at the United States Department of Justice and the Department of Housing and Urban Development. As a deputy assistant attorney general at the Justice Department, he was responsible for policy development for the Attorney General. As deputy assistant



secretary at HUD, Fabiani implemented the federal government's Empowerment Zone Initiative for urban revitalization.

Fabiani's firm, Fabiani & Lehane LLC, provides strategic advice and tactical execution to companies and individuals facing complex financial, marketing, communications and legal challenges.

Fabiani was born in Ellwood City, Pennsylvania. He earned a bachelor's degree in philosophy from the University of Redlands. Fabiani and his family have resided in the San Diego area since 1996.

TOM TELESCO

General Manager 19th NFL Season, 1st season with Chargers

On January 9, 2013, Chargers President Dean Spanos named former Indianapolis Colts Vice President of Football Operations, Tom Telesco, the team's new general manager. Telesco is overseeing all aspects of football operations and player personnel decisions for the Chargers.

"We set out to find the right person to bring about positive change for the San Diego Chargers," said Spanos at the time of his hiring. "It was a tough decision, but in the end, all signs pointed to Tom. He is highly respected among his NFL peers. His work ethic is extraordinary. He is honest, humble, engaging and an excellent communicator. And, most important, he knows how to build a winning football team.

"Now that we have this critical piece in place, our goal is land the right coach to lead the team back to where it belongs: in the playoffs and to a Super Bowl championship."

Telesco, 40, is the youngest general manager in Chargers history. He spent the last 15 seasons with the Colts, serving in a variety of capacities, including vice president of football operations (2012), director of player personnel (2006-11), director of pro scouting (2004-05), pro scout (2001-03) and area scout (1998-00).

In Indianapolis, Telesco was a part of the decision-making process that brought quarterback Andrew Luck to the Colts with the No. 1 overall pick in the 2012 NFL Draft. Luck led the Colts to a record of 11-5 during his rookie season and a berth in the AFC Wild Card Playoffs. The Colts went from 2-14 to 11-5 in a span of one year as their roster went through a complete overhaul. At the end of the 2012 season, the roster featured 36 new players from the end of the previous year.

Telesco's tenure with the Colts was one of the most successful eras of the franchise's history that also included a move into a new stadium, Lucas Oil Stadium, which played host to Super Bowl XLVI on Feb. 5, 2012. From 1998-12, the Colts went 154-86 and appeared in the playoffs 12 times, winning eight division titles, while finishing second four times. Those 12 postseason appearances included a victory over Chicago in Super Bowl XLI following the 2006 season and a loss to New Orleans in Super Bowl XLIV after the '09 season. Indianapolis' 154 wins from 1998-12 were the second-most in the NFL during that span (New England, 168).

"I'm thrilled that Tom has been named the general manager of the Chargers," said former Bills and Colts General Man-

ager Bill Polian. "He is a first-rate executive, a first-rate football man and a first-rate person. I've had the pleasure of working with him for over 20 years. I can assure you and assure all Chargers fans that he will do a great job for them."

"I had the privilege of working with Tom for seven years in Indianapolis," said former Buccaneers and Colts Head Coach Tony Dungy. "He is a great football man but also a great person. He understands the game. He knows what good players look like. He is just very adept at identifying them and finding them. More than that I think he understands what makes a good organization. I think he is going to be fantastic for the Chargers. I'm excited for Tom and excited for the Chargers organization."

Telesco's first season in Indianapolis (1998) coincided with the Colts drafting of another quarterback with the first overall pick in the NFL Draft, Peyton Manning. Since that time, he was involved in a number of successful drafts with the Colts that included the selections of four-time Pro Bowl running back Edgerrin James, five-time Pro Bowl wide receiver Reggie Wayne and seven-time Pro Bowl outside linebacker Dwight Freeney.

A native of Buffalo, New York, Telesco worked as a summer intern at the Bills' training camps during the 1991-94 seasons. At the same time, he played wide receiver at John Carroll University in Ohio where he was a starter for the school's Ohio Athletic Conference championship team in 1994. Telesco graduated in '95 with a degree in business management, the same year he landed his first NFL job as a scouting assistant with the Carolina Panthers. He spent three years with the Panthers, including 1997 as an area scout before joining the Colts in '98.

Telesco and his wife, Larah, have three children: daughter Elena and sons Thomas and Nicholas.



On April 12, Tom Telesco and Mike McCoy threw out the ceremonial first pitch before a Padres-Rockies game at Petco Park. Photo: San Diego Padres

Tom Telesco's Experience

1995-96 — Scouting Assistant, Carolina Panthers

L997 — Area Scout, Carolina Panthers

1998-00 — Area Scout, Indianapolis Colts 2001-03 — Pro Scout, Indianapolis Colts 2004-05 — Director of Pro Scouting, Indianapolis Colts

2006-11 — Director of Player Personnel, Indianapolis Colts

2012 — Vice President of Football Operations, Indianapolis Colts

2013 — General Manager, San Diego Chargers



MIKE McCOY

Head Coach 16th NFL Season, 1st season with Chargers

On Jan. 15, 2013, Chargers President Dean Spanos introduced former Denver Broncos Offensive Coordinator Mike McCoy as the 15th head coach in team history.

"We set out to find the right man to lead the San Diego Chargers on the field and that man is Mike McCoy," Spanos said. "Mike has all of the qualities we were looking for in a head coach and a leader. He has a very structured vision about how to build and run a football team. Mike and (new General Manager) Tom (Telesco) think very much alike and share very similar beliefs. Mike has shown he has one of the most innovative minds in football. He has a track record of building offenses and maximizing the abilities of his players. He's a devout family man and understands the value of building and maintaining a family environment here. Mike is energetic, enthusiastic, forward-thinking, and a team builder. Bottom line, he's a leader. And he's charismatic. I know our fans will enjoy getting to know Mike and watching what he does with the Chargers."

McCoy, 41, comes to the Chargers from Denver, where he helped the Broncos to their second-highest win total in franchise history as they went 13-3 and entered the playoffs as the No. 1 seed in the AFC. The Broncos won 11 straight games to end the regular season, the second-longest streak in team history, and became only the seventh Super Bowl-era team to win their final 11 contests.

"I've known Mike for many years and believe he is a tremendous coach," said Broncos coach John Fox. "We spent nearly a decade coaching together, beginning in Carolina when he was an assistant working with the quarterbacks. He's going to make an excellent head coach and is certainly qualified for the position. Mike understands offenses in this league. Beyond that, he's got a great football mind. His preparation and detail—his level of organization—is very strong."

With McCoy at the helm of the Broncos' offense, quarter-back Peyton Manning threw a team-record 37 touchdown passes, while posting the second-best season of his career in yards (4,659) and completion percentage (68.6%). The Broncos ranked fourth in the NFL in total offense and their passing game featured a pair of standout receivers in Demaryius Thomas and Eric Decker, who combined to become the youngest receiving duo in NFL history to each top 1,000 yards and 10 touchdowns. Thomas led the way with 1,434 yards and 10 scores on 94 catches, while Decker scored 13 times while hauling in 85 passes for 1,064 yards. Injuries hampered Denver's running backs corps during the season but the group was resilient and combined to rush for 1,832 yards and 12 touchdowns.

"Mike's a good leader," said Manning. "He's had some good coaches that have been mentors to him; different coaches that he's worked with in his years in the NFL that I think he's incorporated some of their leadership philosophies and his own philosophy."

The 2011 season was a storybook one in Denver as McCoy helped the Broncos reach the AFC Divisional Playoffs after winning their first AFC West title since 2005. The Broncos upset the heavily-favored Pittsburgh Steelers in the Wild Card Playoffs at Sports Authority Field with quarterback Tim Tebow throwing an 80-yard touchdown pass to Thomas on the first play of overtime. The success of the '11 season was particular-

ly satisfying for McCoy, who had completely revamped Denver's offense into a read-option attack that meshed with Tebow's playing style and the Broncos went on to lead the NFL with a franchise-record 2,632 yards on the ground.

A couple of other Broncos' players who starred while playing under McCoy included wide receiver Brandon Lloyd and running back Willis McGahee. Lloyd led the NFL in receiving yards (1,448) in 2010 and earned his first Pro Bowl selection, while also becoming just the fourth wide receiver in team history to receive Associated Press All-Pro honors and McGahee rushed for 1,199 yards in 2011 to earn his second-career Pro Bowl selection.

McCoy came to Denver after the '08 season, becoming Denver's offensive coordinator and quarterbacks coach. In his first season with the Broncos, quarterback Kyle Orton set career highs in every major passing category and two Broncos offensive players, wide receiver Brandon Marshall and left tackle Ryan Clady, earned Pro Bowl honors. Marshall caught 101 passes that season, tied for third in the NFL, and set an NFL record with 21 catches in a game against Indianapolis, while Clady added first-team Associated Press All-Pro honors to his Pro Bowl selection. Running back Knowshon Moreno also shined under McCoy, earning All-Rookie honors after leading the league's rookies in rushing yards, total yards from scrimmage and total touchdowns.

McCoy played quarterback at Long Beach State and the University of Utah before signing with the Broncos as an undrafted free agent in 1995. He ended up spending his rookie season on the practice squad in Green Bay and then had stops with NFL Europe's Amsterdam Admirals, his hometown San Francisco 49ers and the Philadelphia Eagles before concluding his playing career with the Canadian Football League's Calgary Stampeders in 1999.

McCoy transitioned into coaching a year later, joining the Carolina Panthers as an offensive assistant in 2000. Four weeks into his first season with the Panthers however, he was elevated to quarterbacks coach and helped Steve Beuerlein to a 3,730-yard season that ranked seventh in the NFL. McCoy would end up spending nine seasons in Carolina, serving as wide receivers coach (2001), quarterbacks coach (2002-08) and passing game coordinator (2007-08). The Panthers totaled three playoff appearances, two division titles, two NFC Championship Game appearances and a berth in Super Bowl XXXVIII (2003) during McCoy's nine years on the staff

McCoy's main student in Carolina was quarterback Jake Delhomme, a Pro Bowl pick in 2005 who passed for more than 3,000 yards four times under his watch. Delhomme enjoyed his best season for the Panthers in 2004, registering personal bests in passing yards (3,886) and touchdown passes (29), totals that both ranked second in Panthers' history. A year later, the Panthers went 11-5 and advanced to the NFC Championship Game behind Delhomme, who earned his first Pro Bowl nod after ranking fourth in the NFL with 24 touchdown passes. McCoy did some of his best coaching with the Panthers in 2007 when the team went a franchise-best 12-4 in the regular season and earned a first-round bye in the playoffs. Injuries forced the Panthers to start four different quarterbacks (none for more than three games in a row) during that '07 season and Carolina became the first NFL team in 10 years to win at least one game with four different starters at guarterback (Delhomme, David Carr, Matt Moore and Vinny Testaverde).

Mike McCoy, cont.

McCoy is the second-youngest active head coach in the NFL and the second-youngest in team history. Al Saunders was 39 years old when he became head coach in 1986.



A native of San Francisco, McCoy and his wife, Kellie, have a daughter, Liv, and a son, Luke.

Mike McCoy's Coaching Experience

2000 — Offensive Assistant & Quarterbacks, Carolina Panthers

2001 — Wide Receivers, Carolina Panthers

2002-06 — Quarterbacks, Carolina Panthers

2007-08 — Quarterbacks & Passing Game Coordinator, Carolina Panthers

2009 — Offensive Coordinator & Quarterbacks, Denver Broncos

2010-12 — Offensive Coordinator, Denver Broncos

2013 — Head Coach, San Diego Chargers

COACHING ASSISTANT



MARK RIDGLEY

ASSISTANT COACHES



KEN WHISENHUNT

Offensive Coordinator 26th NFL Season 1st season with Chargers

Former Arizona Cardinals Head Coach Ken Whisenhunt is the Chargers new offensive coordinator for 2013.

A former NFL tight end and H-Back with the Atlanta Falcons, Washington Redskins and New York Jets, Whisenhunt, spent the last six seasons as the head coach of the Cardinals (2007-12). He won a franchise-record 49 games during his time in Arizona and went 4-2 in the postseason, including an appearance in Super Bowl XLIII after a team-record 12-win season in 2008.

Prior to becoming a head coach, Whisenhunt spent 10 NFL seasons as an assistant coach, including six as a tight ends coach (Baltimore 1997-98, New York Jets 2000 and Pittsburgh 2001-03), one as a special teams coach (Cleveland 1999) and three as an offensive coordinator (Pittsburgh 2004-06). At the conclusion of his second season with the Steelers (2005), Whisenhunt won a Super Bowl ring as Pittsburgh defeated Seattle, 21-10, in Super Bowl XL. The Steelers drafted quarterback Ben Roethlisberger in Whisenhunt's first season as offensive coordinator (2004) and he helped coach "Big Ben" into one of the NFL's top signal-callers.

Whisenhunt worked with another star quarterback in Arizona in Kurt Warner, who helped lead the Cardinals to their Super Bowl appearance and back-to-back NFC West titles in 2008-09, their first division title since 1975 and their first back-to-back division crowns since 1974-75. He and Warner spent three seasons together (2007-09) during which Warner passed for 11,753 yards and 83 touchdowns, including a team-record 30 touchdowns and 4,583 yards (second in team history) in 2008. That '08 squad scored a Cardinals' record 427 points, one year after the 2007 squad set a franchise record with 32 pass-

ing touchdowns and 404 points, second-most in team history.

Whisenhunt's first three seasons in Arizona produced records of 8-8 (2007), 9-7 (2008) and 10-6 (2009) as he became the first Cardinals coach to go .500 or better in his first three seasons with the team. The Cardinals were one of the NFL's best home teams under Whisenhunt as they combined to go 33-18 at University of Phoenix Stadium, including 3-0 in the playoffs. They were .500 or better in each of his six seasons as head coach, the longest such streak in franchise history. The Cardinals won an NFL-record four games in overtime in 2011 to improve Whisenhunt's record in OT contests to 7-2.

A native of Augusta, Georgia, Whisenhunt played quarter-back and tight end at Georgia Tech from 1980-84. In 1985, the Falcons drafted him in the 12th round and he played nine seasons in the NFL, including four with the Falcons (1985-88), two with the Washington Redskins (1989-90) and three with the New York Jets (1991-93). He played in 74 games during his career and caught 62 passes for 601 yards and six scores.

He earned a degree in civil engineering from Georgia Tech and entered the coaching field in 1995, spending two seasons as the special teams and tight ends coach at Vanderbilt. After two years in Nashville, he landed his first NFL coaching job with Baltimore in 1997.

Whisenhunt is an avid golfer. A native of Augusta, Ga., he worked the 18th hole manual scoreboard as a teenager at the Masters golf tournament, the PGA's first major of the year. He's played the course on a number of occasions, including May 2008 when he shot an even par 72 that included an eagle on the par-4 11th hole. Whisenhunt contemplated a career in professional golf and after retiring as a player in 1993, he spent a year away from football and played golf extensively, including competing in the '94 U.S. Mid-Amateur at the Hazeltine National Golf Club in Chaska, Minn. Whishenhunt's best career score is a 65 and he has made two holes in one during his lifetime. He also technically had a third, but it went for a three on his scorecard after his original tee shot went in the water for a penalty.

Whisenhunt and his wife, Alice, have a son, Kenneth, Jr., and a daughter, Mary Ashley.

Ken Whisenhunt's Coaching Experience

1995-96 — Special Teams & Tight Ends, Vanderbilt

1997-98 — Tight Ends, Baltimore Ravens 1999 — Special Teams, Cleveland Browns

2000 — Tight Ends, New York Jets

2001-03 — Tight Ends, Pittsburgh Steelers

2004-06 — Offensive Coordinator, Pittsburgh Steelers

2007-12 — Head Coach, Arizona Cardinals

2013 — Offensive Coordinator, San Diego Chargers



JOHN PAGANO

Defensive Coordinator 18th NFL Season 12th season with Chargers

The longest-tenured assistant on the Chargers' coaching staff, 2013 will mark Pagano's 12th season with the Chargers and his second as defensive coordinator.

During his first season as defensive coordinator, the Bolts improved from 16th in the NFL in total defense in 2011 to ninth in '12. The team made its biggest leap in its run defense, improving 14 spots from 20th in 2011 to sixth in '12.

The Chargers scored a total of seven defensive touch-downs in 2012, second in the NFL to Chicago (12), and two shy of the team record set by the 1961 squad that returned nine interceptions for touchdowns. The 2012 Chargers returned five interceptions and two fumbles for scores. The Chargers also increased their sack total, going from 32 in 2011 to 38 in 2012, including a team-record-tying 11-sack performance in a Dec. 23 win against the New York Jets.

San Diego's defense received big performances from a number of young players in 2012. Kendall Reyes, the team's second-round pick in 2012, finished the year third on the

OWNERSHIP, COACHING & ADMINISTRATION

team with 5.5 sacks, while Corey Liuget, the squad's top pick in the 2011 draft, finished the year second on the squad with seven. For the season, Reyes paced the defensive line with 19 quarterback pressures and 15 quarterback hits, while Liuget ended the year as the defensive line's leader in sacks, tackles (61), tackles for loss (15) and passes defensed (9).

Pagano originally joined the Chargers in 2002 as the team's quality control coach for the defense and moved his way up the ranks, first as an assistant linebackers coach, then as the outside linebackers coach and linebackers coach before moving into the coordinator's role last season.

In 2010, the Chargers had the NFL's No. 1 ranked defense and the squad was second in the league in sacks. Since Pagano first started working with the team's linebackers in 2005, a player from that group led the team in tackles and sacks every season, including Shaun Phillips who paced the squad in 2012 with 9.5. Pagano also worked closely with Shawne Merriman, who led the NFL in sacks in 2006, was selected to play in three Pro Bowls and won the NFL's Defensive Rookie of the Year Award in 2005.

Pagano was born and raised in Boulder, Colo. An all-state line-backer at Fairview High School, he played at Mesa State from 1985-88, earning a degree in business marketing. His older brother, Chuck, is the head coach of the Indianapolis Colts.

Both John and Chuck played for their father, Sam, who spent 26 years as the head coach at Fairview High. Sam also coached internationally in Taiwan, Germany, France and Italy.

Pagano and his wife, Kimberly, have two sons, Jagger and Brody.

John Pagano's Coaching Experience

1989 — Assistant Coach, Mesa State College

1990-91 — Graduate Assistant, University of Nevada-Las Vegas

1992-93 — Asst. Coach, Overland High School, Aurora, Colorado

1994 — Graduate Assistant, Louisiana Tech

1995 — Graduate Assistant, University of Mississippi

1996-97 — Defensive Assistant, New Orleans Saints

1998-01 — Defensive Assistant, Indianapolis Colts

2002-04 — Defensive Asst.-Quality Control, San Diego Chargers

2005-06 — Asst. Linebackers-Quality Control, San Diego Chargers

2007-08 — Outside Linebackers, San Diego Chargers 2008-11 — Linebackers, San Diego Chargers

2012-13 — Defensive Coordinator, San Diego Chargers



KEVIN SPENCER

Special Teams Coordinator 23rd NFL Season 1st season with Chargers

In January, the Chargers hired Spencer, a long-time NFL special teams coach to man the same post in San Diego.

NFL Special Teams Coach of the Year in 2003 as chosen by the league's special teams coaches, Spencer has spent the last 15 seasons coaching NFL special teams, including stops in Indianapolis (1998-01), Pittsburgh (2002-06) and Arizona (2007-12). He won a Super Bowl championship with the Steelers after the 2005 season (Super Bowl XL) and an NFC Championship with Cardinals in 2008. In Indianapolis, rookie Terrence Wilkins returned two punts and a kickoff for touchdowns while working under Spencer, including one of each in 1999 that led to Wilkins' selection to a number of NFL All-Rookie teams. In Pittsburgh, Spencer worked with Antwaan Randle-El, who set a team record with four punt returns for touchdowns

during their five seasons together. And in Arizona, Spencer worked with Patrick Peterson, who tied the NFL record with four punt return touchdowns during his rookie season, becoming only the fourth player in league history with four punt return scores in a season. Peterson also had four punt returns of 80-plus yards, the first player in NFL history to do so, and his 99-yard punt return for a touchdown in overtime during a game against the St. Louis Rams was the second-longest punt return in NFL history. Return specialist LaRod Stephens-Howling also had outstanding success under Spencer. In 2010, Stephens-Howling led the NFL with 1,542 kickoff return yards and scored on returns of 102 and 96 yards.

A native of Queens, New York, Spencer played football and lacrosse at Springfield (Mass.) College. He earned his bachelor's degree from Springfield and a Master's from Cortland State in 1976. He entered the coaching field as a graduate assistant at Cortland State in 1975 and spent the next 16 seasons on the college and high school levels, including five years as the head coach at Wesleyan (Conn.) University. Spencer began his NFL coaching career with the Cleveland Browns in 1991 and spent time with the Browns (1991-94) and Oakland Raiders (1995-97) before joining the Indianapolis Colts in '98.

Spencer and his wife, Rosemarie, have two sons, Timothy and Jack.

Kevin Spencer's Coaching Experience

1975-76 — Graduate Assistant, SUNY-Cortland

1976-79 — Assistant Coach, Detroit Country Day High School

1979-80 — Graduate Assistant, Cornell University

1980-81 — Head Coach, Gilman School

1981-85 — Head Freshman Coach, Ithaca College 1986 — Offensive Coordinator, Ithaca College

1987-91 — Head Coach, Wesleyan University 1991-94 — Coaching Assistant, Cleveland Browns 1995 — Special Teams, Oakland Raiders

1996 — Assistant Linebackers, Oakland Raiders

1997 — Defensive Assistant, Oakland Raiders

1998-01 — Special Teams, Indianapolis Colts

2002-06 — Special Teams, Pittsburgh Steelers 2007-12 — Special Teams, Arizona Cardinals

2013 — Special Teams, San Diego Chargers



JOE BARRY

Linebackers 12th NFL Season 2nd season with Chargers

A longtime NFL linebackers coach and former defensive coordinator for the Detroit Lions, Barry will coach his second season with the Chargers in 2013.

In Barry's first season, the Chargers racked up 38 sacks, 21 of which were tallied by the team's linebackers, including a team-leading 9.5 by Shaun Phillips. The linebackers also picked off four of the team's 14 passes in 2012, two of which were returned for touchdowns by Demorrio Williams, who became the first Bolts linebacker since 1979 to return two picks for scores in the same season. Inside linebackers Takeo Spikes and Donald Butler ranked second and third on the team in tackles with 99 and 94, respectively.

A native of Boulder, Colo., Barry attended Fairview High School, the same high school as Chargers defensive coordinator John Pagano. He played at Fairview for Pagano's father, Sam, who was the head coach. Barry then spent the 1989-90 seasons at the University of Michigan before transferring to the University of Southern California, where he earned varsity letters in 1992 and '93. He graduated from USC in 1994 with a degree in communications.

Barry morphed into coaching the following year, landing a graduate assistant's job at USC in 1995. He spent five seasons coaching collegiately before landing his first NFL position as a quality control coach with the San Francisco 49ers in 2000. A year later, he was named linebackers coach for the Tampa Bay Buccaneers and in 2002, he won a Super Bowl ring with the Bucs as they defeated the Oakland Raiders, 48-21, in Super Bowl XXXVII in San Diego. The title capped off a season in which the Buccaneers led the NFL in total and scoring defense, and in which linebacker Derrick Brooks was named NFL Defensive Player of the Year.

Barry and his wife, Chris, have two daughters, Camryn and Lauren, and twin sons, Nick and Sam.

Joe Barry's Coaching Experience

Grad. Assistant, Defensive Line, Southern California 1996-98 Linebackers, Defensive Ends, Northern Arizona

1999 Linebackers, Nevada-Las Vegas 2000

Defensive Quality Control, San Francisco 49ers

2001-06 — Linebackers, Tampa Bay Buccaneers

2007-08 — Defensive Coordinator, Detroit Lions

Linebackers, Tampa Bay Buccaneers

2010-11 — Linebackers, Southern California

2012-13 — Linebackers, San Diego Chargers



JOE D'ALESSANDRIS

Offensive Line 6th NFL Season 1st season with Chargers

In January, the Chargers gained 36 years of coaching experience when they selected D'Alessandris to coach the offensive line.

A former collegiate guard from Western Carolina, D'Alessandris spent the last 36 years as a coach in the NFL, college, the Canadian Football League and the World League. This will mark his 35th year in 37 years of coaching that he will have worked with the offensive line.

D'Alessandris joins the Chargers from Buffalo where he tutored the Bills' offensive line from 2010-12, including a 2011 season in which the Bills led the league in fewest sacks allowed (23). The Bills started eight different offensive line combinations in '11 and the 23 sacks allowed was the thirdfewest in team history during a 16-game season. The play of the offensive line paid large dividends in the Bills' running game as they ranked fifth in the NFL in average yards per carry in 2011 and fourth in 2012.

D'Alessandris' first NFL job came in Kansas City (2008-09) when he served as the Chiefs' assistant offensive line coach. Under his watch in 2009, quard Brian Waters was voted to his first-career Pro Bowl and Jamaal Charles recorded his first-career 1,000 yard season.

A native of Aliguippa, Pa., D'Alessandris earned four letters and started three years at guard for Western Carolina. Team MVP and a team captain as a senior, he graduated in 1977 and earned a master's degree two years later, both degrees from Western Carolina. It is also where he began his coaching career as a graduate assistant during the 1977 and '78 seasons. It led to his first full-time job as the offensive line coach at Livingston University in 1979. He then spent the next 29 years between Livingston, Memphis, Tennessee-Chattanooga, Ottawa of the Canadian Football League, Birmingham of the World League, Samford, Texas A&M, Memphis of the Canadian Football League, the University of Pittsburgh, Duke and Georgia Tech.

In 2010, he was inducted into the Beaver County (Pa.) Sports Hall of Fame and the Center High School Hall of Fame.

D'Alessandris and his wife, Toni, have three children, Anna, who's married to Allen Thomas, Kelly and Emily.

Offensive Line, University of Pittsburgh

Offensive Line & Asst. Head Coach, Samford University

Offensive Line, Memphis (Canadian Football League)

Joe D'Alessandris' Coaching Experience

Graduate Assistant, Western Carolina 1977-78 1979-82

Offensive Line, Livingston University

1983 Offensive Coordinator & Off. Line, Livingston University 1984-85 — Offensive Line, Memphis

1986-87 Offensive Coordinator & Offensive Line, University of Tennessee-Chattanooga

Offensive Line, University of Tennessee-Chattanooga Offensive Line, Ottawa (Canadian Football League) 1988-89 1990 1991-92 — Offensive Line, Birmingham (World League)

1996 1997-01 — Offensive Line, Duke University 2002-07 — Offensive Line, Georgia Tech

1994

1995

2008-09 — Assistant Offensive Line, Kansas City Chiefs

Offensive Line, Texas A&M

2010-12 — Offensive Line, Buffalo Bills

Offensive Line, San Diego Chargers

FRED GRAVES

Wide Receivers 12th NFL Season 1st season with Chargers

A former halfback and split end at the University of Utah, the Chargers hired Graves to coach wide receivers in January.

Graves has spent the last 37 years coaching college and professionally, including 36 years coaching wide receivers. At his most recent stop in Carolina (2011-12), Steve Smith topped 1,000 yards both seasons under Graves, his first 1,000-yard campaigns since 2008. A five-time Pro Bowl selection, including 2011, Smith caught 152 passes for 2,568 yards and 11 touchdowns in two seasons while working under Graves.

A native of Los Angeles, Graves coached a total of 26 years on the collegiate level, including 19 years (1982-00) as the

wide receivers coach at his alma mater, the University of Utah. He moved on to the NFL in 2001 when the Buffalo Bills tabbed him to coach their receivers. Eric Moulds and Peerless Price both delivered 1,000-yard seasons for the Bills under Graves and Moulds put together the first 100-recep-

OWNERSHIP, COACHING & ADMINISTRATION

tion season in team history. In 2002, Moulds, Price and rookie Josh Reed combined to catch 231 passes for 3,053 yards and 21 scores for the Bills.

After three seasons in Buffalo (2001-03), Graves spent a year in Cleveland (2004) and one in Detroit (2005). Graves did not coach in 2006, but returned to the NFL in '07 with the Tennessee Titans, spending four seasons coaching a group that included Justin Gage, Kenny Britt and Nate Washington.

Graves played at Utah from 1969-71 and led the Utes with 45 catches as a senior. He graduated with a degree in business and entered the coaching ranks in 1975 as the tight ends and wide receivers coach at Northeast Missouri State. He split time between NE Missouri State, Western Illinois and New Mexico State before starting his 19-year stretch at Utah.

Graves and his wife, Michele, have a daughter Amber; son Marcus, and two grandchildren, Tenille and Isaiah.

Fred Graves' Coaching Experience

1975-76 — Tight Ends & Wide Receivers, NE Missouri State University 1977-78 — Tight Ends & Wide Receivers, Western Illinois University

1979-81 — Tight Ends & Wide Receivers, New Mexico State University 1982-89 — Wide Receivers, University of Utah

- Running Backs, University of Utah 1991-93 — Wide Receivers, University of Utah

 Asst. Head Coach & Wide Receivers, University of Utah 1994

1995-97 — Offensive Coordinator & Wide Receivers, University of Utah

1998-00 — Asst. Head Coach & Wide Receivers, University of Utah

2001-03 - Wide Receivers, Buffalo Bills

- Wide Receivers, Cleveland Browns

- Wide Receivers, Detroit Lions 2007-10 — Wide Receivers, Tennessee Titans

2011-12 — Wide Receivers, Carolina Panthers

 Wide Receivers, San Diego Chargers 2013



DON JOHNSON

Defensive Line 9th NFL Season 5th season with Chargers

Johnson returns to the Chargers for his fifth season to tutor a young defensive line that ranked sixth in the NFL against the run in 2012

Two players who stood out from the '12 squad were defensive ends Corey Liuget and Kendall Reyes. Reyes was the team's second-round pick in '12 and he finished the year third on the team with 5.5 sacks, while Liuget, the top pick in the 2011 draft, finished the year second on the squad with seven sacks. Reves paced the defensive line in 2012 with 19 quarterback pressures and 15 quarterback hits, while Liuget ended the year as the defensive line's leader in sacks, tackles (61), tackles for loss (15) and passes defensed (9).

In 2010, Johnson helped the Chargers lead the NFL in total defense. The Bolts ranked second in the league in sacks and

fourth in run defense. Defensive tackle Antonio Garay enjoyed a breakout season, earning Pro Bowl alternate recognition after setting career highs and leading the defensive line in tackles, sacks, tackles for loss and quarterback hits.

Johnson came to San Diego from Chicago, where he was a mentor to two-time Pro Bowl defensive tackle Tommie Harris and helped the Bears to the 2006 NFC title a berth in Super Bowl XLI.

Johnson began his quest to become an NFL coach when he participated in the NFL's Minority Internship Coaching Program with the San Francisco 49ers in 1997 and '98.

A native of Newark, N.J., Johnson played linebacker at Butler Community College and Jersey City State in the mid-1970s. He earned a tryout with the New York Jets and later played for the USFL's New Jersey Generals.

Johnson has spent 26 years as a high school and college basketball official, including eight at the NCAA Division I level. He was the president of the Orange County (Calif.) Basketball Officials Association for four years and the California Basketball Officials Association for two.

Johnson and his wife, Deborah, have two daughters, Denise and Leanna, and a son, Don, Jr. Their son, Duane, died in an automobile accident in 2002.

Don Johnson's Coaching Experience

1976-82 — Assistant Coach, Santa Ana Valley High School

1984-85 — Linebackers, Jersey City State

 Assistant Coach, Santa Ana Valley High School 1987-90 - Off. Line and Off. Coordinator, Riverside CC 1991-92 — Offensive Line, Cal State Fullerton

1993-94 — Off. Line and Off. Coordinator, Riverside CC

1995-99 — Def. Ends and Special Teams, University of Nevada

Interior Defensive Line, UCLA

2001-04 — Defensive Line and Recruiting Coordinator, UCLA

2005-06 — Defensive Line, Chicago Bears

2007-08 — Defensive Tackles, Oakland Raiders 2009-13 — Defensive Line, San Diego Chargers

2013 MEDIA GUIDE | 17



KENT JOHNSTON

Strength & Conditioning 21st NFL Season 1st season with Chargers

Johnston joined the Chargers in 2013 from Cleveland, where he spent the last three seasons heading up the Browns' strength and conditioning program. The 1997 Strength and Conditioning Coach of the Year by the Professional Football Strength and Conditioning Coaches Society and a 2005 inductee into the Strength and Conditioning Hall of Fame in York, Pa., Johnston began his NFL career with the Tampa Bay Buccaneers (1987-91). He then spent seven seasons in Green

Bay (1992-98) during which time the Packers won three NFC Central titles, went to the playoffs six times and played in two Super Bowls, winning Super Bowl XXXI after the 1996 season.

In 1999, Johnston followed former Packers Head Coach Mike Holmgren to Seattle, where he spent five seasons (1999-03) and worked with a team that made two playoff appearances. Johnston worked two more years as the strength and conditioning coach at the University of Alabama (2004-05) before leaving football to work in the non-profit and business sectors. In 2010, he returned to the NFL with the Browns.

A native of Mexia, Texas, Johnston graduated from Stephen F. Austin University and earned a master's in physical education from Alabama in 1984. He began coaching high school football in Teague, Texas in 1978 and continued to coach in high school and college, including a four-year stint at Alabama from 1983-86, until he joined the Buccaneers in 1987.

Johnston and his wife, Pam, have four sons: Kody, Kole, Clay and Cade.

Kent Johnston's Coaching Experience

1980 – Strength & Conditioning, Northwestern St. University
 1981 – Strength & Conditioning, University of La-Monroe
 1983-84 – Graduate Assistant, University of Alabama

1985-86 — Strength & Conditioning, University of Alabama 1987-91 — Strength & Conditioning, Tampa Bay Buccaneers 1992-98 — Strength & Conditioning, Green Bay Packers 1999-03 — Strength & Conditioning, Seattle Seahawks

2004-05 — Strength & Conditioning, University of Alabama 2010-12 — Strength & Conditioning, Cleveland Browns

2013 — Strength & Conditioning, Cleveland Browns
2013 — Strength & Conditioning, San Diego Chargers



JASON MICHAEL

Tight Ends 8th NFL Season 3rd season with Chargers

A former national champion quarterback at Western Kentucky, Michael has demonstrated great rapport with future Hall of Fame tight end Antonio Gates, who became the Chargers' all-time leader in receptions and touchdown catches during Michael's first two seasons in San Diego. Gates had another solid season in 2012, tying for the team lead with seven touchdown catches, while Michael helped mold Ladarius Green, whom the Chargers drafted in the fourth round in '12.

Michael began his coaching career as a graduate assistant at the University of Tennessee where he worked with the Volunteers' defense (secondary) and special teams. He made NFL inroads as a quality control coach with the Oakland Raiders in 2005, and in 2006 he served as the quarterbacks coach and quality control with the New York Jets when Chad Pennington won NFL Comeback Player of the Year honors. Michael has since coached quarterbacks and tight ends. In 2007, while handling tight ends for the Jets, Chris Baker was the team's third-leading receiver. In 2010 when he coached quarterbacks for the San Francisco 49ers, a trio of signal callers combined to pass for more than 3,600 yards and 19 touchdowns. And during his first year with the Chargers, Antonio Gates led the team with 64 catches.

Michael was born in Portsmouth, Ohio and graduated from Lawrence County High School in Louisa, Kentucky. He quarterbacked the Hilltoppers to the 2002 NCAAI-AA championship with a 34-14 win over McNeese State, and was named the school's Male Athlete of the Year in 2003. Michael graduated from WKU with a degree in civil engineering technology while being named a I-AA Athletic Directors Academic All-Star and a second-team Verizon Academic All-District IV honoree.

Michael is married, Jamie.

Jason Michael's Coaching Experience

2003-04 — Graduate Assistant, University of Tennessee

2005 — Quality Control, Oakland Raiders

2006 — Quality Control, Quarterbacks, New York Jets

2007 — Tight Ends, New York Jets

2008 — Tight Ends, University of Tennessee

2009-10 — Offensive Assistant & Quarterbacks, San Francisco 49ers

2010 — Quarterbacks, San Francisco 49ers 2011-13 — Tight Ends, San Diego Chargers



RON MILUS

Secondary 14th NFL Season 1st season with Chargers

In January 2013, the Chargers hired former Denver secondary coach Ron Milus to coach their secondary.

Milus spent the last two seasons (2011-12) in Denver. In 2012, the Broncos had one of the NFL's top defensive units and they led the league in allowing the fewest yards per pass play (6.4). Denver ranked second in the NFL in total defense

and third against the pass en route to winning the AFC West with a 13-3 record and earning the top seed in the AFC playoffs. Cornerback Chris Harris returned two of his three interceptions for touchdowns and veteran corner Champ Bailey was selected to the Pro Bowl for the 12th time in his career.

Milus' most recent stint with the Broncos was the second of his career. In 2000, he broke into the NFL coaching ranks as the defensive backs coach for the Broncos. A cornerback and return specialist at the University of Washington in the mid-1980s, Milus started coaching at Lincoln High School in his hometown of Tacoma, Washington in 1988. He spent three years coaching defensive backs at Lincoln, earned a graduate assistant's position working with the outside line-backers at Washington in 1991 and then spent the 1992-98 seasons as the defensive backs coach for the Huskies, who made two Rose Bowl appearances during his tenure. The

Huskies led the nation with 22 interceptions in 1993 and

they led the Pac-10 with 16 in 1995. In 1999, Milus spent a year coaching defensive backs at Texas A&M before joining the Broncos a year later.

Milus' first stint in Denver lasted three years (2000-02) and he subsequently coached defensive backs in Arizona (2003), the New York Giants (2004-05), St. Louis (2006-08) and Carolina (2009-10) before returning to Denver in 2011. Among

the highlights from his first stop in Denver, the secondary accounted for 21 interceptions in 2000, its highest total since 1987. In 2001, cornerback Deltha O'Neal earned Pro Bowl honors after tying for third in the NFL with nine interceptions, most on the team and third-most in Broncos history.

OWNERSHIP, COACHING & ADMINISTRATION

Milus and his wife, Sandra, have two sons: Ryan and Bobby. Ryan runs track at Arizona State and Bobby is a sophomore cornerback at Mesa (Az.) Junior College.

Ron Milus' Coaching Experience

Defensive Backs, Lincoln High School 1988-90 — Graduate Assistant, University of Washington 1991 1992-98 — Defensive Backs, University of Washington 1999 Defensive Backs, Texas A&M University 2000-01 — Defensive Backs, Denver Broncos

2002 Nickel Backs, Denver Broncos 2003

Defensive Backs, Arizona Cardinals

2004-05 — Secondary, New York Giants 2006-07 — Assistant Secondary, St. Louis Rams

2008 Secondary, St. Louis Rams

2009-10 — Secondary, Carolina Panthers 2011-12 — Secondary, Denver Broncos

Secondary, San Diego Chargers



FRANK REICH

Quarterbacks 22nd NFL Season 1st season with Chargers

A former NFL quarterback Reich is in his first year as the Chargers' quarterbacks coach.

He spent the previous seven seasons coaching with the Indianapolis Colts and Arizona Cardinals after earning a coaching internship with the Colts in 2006. After two seasons (2006-07) as an intern, the Colts promoted him to offensive assistant in '08, working with their wide receivers and guarterbacks. Reich worked with a talented cast that included quarterback Peyton Manning and wide receivers Reggie Wayne and Pierre Garcon. He spent the 2012 season as the wide receivers coach for the Arizona Cardinals where he worked with six-time Pro Bowl pass-catcher Larry Fitzgerald.

A third-round pick of the Buffalo Bills in 1985, Reich played 14 NFL seasons, including 10 with Buffalo (1985-94), one with Carolina (1995), one with the New York Jets (1996), and two with Detroit (1997-98). He retired in 1998

Reich was involved in two of the greatest comeback victories in football history, one as a collegian and the other as a pro. During his senior season at the University of Maryland in 1984, Reich led the Terrapins to a 42-40 win over the University of Miami in a game that his squad trailed 31-0. At the time, it was the largest deficit ever overcome in a college game. Nine seasons later as the backup quarterback for the Buffalo Bills (1992), Reich started for an injured Jim Kelly in an AFC Wild Card Playoff game against Houston and rallied the Bills from a 35-3 deficit in the third quarter to a 41-38 win over the Oilers. To this day, it is still the greatest comeback in NFL history.

A native of Freeport, N.Y., Reich grew up in Lebanon, Pa., where his father was a high school coach. His younger brother, Joe, is currently the head coach at Wingate (N.C.) University.

Reich and his wife, Linda, have three children.

Frank Reich's Coaching Experience

2006-07 — Coaching Intern, Indianapolis Colts 2008-11 — Offensive Assistant, Indianapolis Colts 2012 Wide Receivers, Arizona Cardinals

2013 Quarterbacks, San Diego Chargers



OLLIE WILSON

Running Backs 23rd NFL Season 11th season with Chargers

Embarking on his 23rd season of coaching running backs in the National Football League, Wilson has helped develop a deep stable of top-flight ballcarriers. His most recent protégé is Ryan Mathews, the team's leading rusher each of the past two seasons. Injuries slowed Mathews in 2012, but he rushed for a team-leading and career-high 1,091 yards under Wilson in 2011. Mathews has also become an adept passcatcher, pulling in 89 catches over the last two seasons.

Since 2008, the Chargers have scored 68 touchdowns on the ground while averaging more than 1,650 yards per season, including a high of 1,864 yards in 2011.

A native of Worcester, Mass., Wilson played football, basketball, baseball and ran track at Doherty High School. He attended Springfield College and was an honorable mention All-America wide receiver. He earned bachelor's and master's degrees in physical education and made inroads to the NFL by participating in the league's Minority Coaching Internship Program with both the Houston Oilers and Falcons.

Wilson began his NFL coaching career with the Falcons in 1991. In six seasons (1991-96), Wilson coached three 1,000yard rushers, including the late Craig "Ironhead" Heyward, a Pro Bowl pick in 1995. During his second stretch in Atlanta, the Falcons rushed for an NFL-best 13,994 yards and set several team rushing records, including single-season rushing yards (2,939 in 2006) and touchdowns (23 in 2002).

Wilson is married to Nadine.

Ollie Wilson's Coaching Experience

Wide Receivers, Springfield College

1975-82 — Offensive Coordinator, Northeastern University 1983-90 — Running Backs, University of California-Berkeley

1991-96 — Running Backs, Atlanta Falcons

1997-01 — Running Backs, San Diego Chargers

2002-07 — Running Backs, Atlanta Falcons

2008-13 — Running Backs, San Diego Chargers



CRAIG AUKERMAN

Assistant Special Teams 4th NFL Season 1st season with Chargers

Aukerman joins the Chargers in 2013 after spending two seasons with the Jacksonville Jaguars, including 2012 season as their assistant special teams coach.

The Jaguars had a star in rookie punter Bryan Anger, who led all NFL rookies and ranked sixth in the NFL with a 47.8-yard punting average and a 40.8-yard gross average that was the league's seventh-highest. Aukerman spent the 2011 season as a defensive staff assistant for the Jaguars and he worked primarily with the team's linebackers. Jacksonville ranked sixth in the NFL in total defense in '11 and was led by linebacker Paul Posluszny, who led the Jags with a career-high 192 tackles, including nine for loss, and Daryl Smith, who was second on the team with 166 stops, including a franchise-record 15 for loss.

A native of McComb, Ohio, Aukerman was a two-time NAIA All-America at the University of Findlay (Ohio) where he lined up at defensive back and wide receiver, while also contributing on special teams during a career that spanned the 1995-98 seasons. He graduated in 1999 with a degree in elementary education and a year later began coaching as the school's wide receivers coach.

Aukerman spent the next 10 seasons coaching collegiately before making a leap to the NFL in 2010 when he was hired as a defensive assistant with the Denver Broncos. He spent one year with the Broncos where he worked on the same staff as Chargers Head Coach Mike McCoy.

Aukerman and his wife, Summer, have two sons, Cayden and Bryce.

Craig Aukerman's Coaching Experience

Wide Receivers, University of Findlay

2001-02 Graduate Assistant, Miami (Ohio) University

2003-04 -Linebackers & Special Teams Coord., Western Ky. Univ.

2005-08 — Linebackers & co-Special Teams Coord., Miami (Ohio) Univ.

Linebackers, Kent State

2010 Defensive Assistant, Denver Broncos

2011 Defensive Assistant, Jacksonville Jaguars

2012 Assistant Special Teams, Jacksonville Jaguars 2013

Assistant Special Teams, San Diego Chargers



ANDREW DEES

Assistant Offensive Line 2nd NFL Season 1st season with Chargers

Dees joins Joe D'Alessandris to coach the Chargers' offensive line after the two worked together in Buffalo in 2012.

A former tight end, offensive tackle and team captain who earned a degree in child and family studies from Syracuse,

Dees is an alumnus of the NFL's Minority Fellowship Internship Program, having spent time working in camps with Buffalo (2000), Miami (2004), Pittsburgh (2005), New Orleans (2006) and Philadelphia (2007). Dees also spent time as a player with both the Cincinnati Bengals (1992) and Seattle Seahawks (1993), but did not appear in any games.

A native of Babylon, N.Y., Dees entered the coaching field as the offensive and defensive line coach at St. John the Baptist High School in West Islip, N.Y. in 1996 and moved up to the college ranks at Wagner College in '97. He spent the 1997-11 seasons in college football until joining the Bills in 2012.

Dees and his wife, Kimberly, have a son, Drew, and a daughter, Kara.

Andrew Dees' Coaching Experience

1996 Offensive & Def. Line, St. John the Baptist High School

1997 Graduate Assistant & Tight Ends, Wagner College 1998-00 -Offensive Line & Recruiting, Stony Brook University

2001-05 -Tight Ends, University of Buffalo

2006 Tight Ends, Temple University

Tight ends & Offensive Tackles, Temple University 2007

2008-10 — Offensive Line, Temple University

2011 Running Backs & Recruiting, University of Massachusetts

2012 Assistant Offensive Line, Buffalo Bills

2013 Assistant Offensive Line, San Diego Chargers



RICK LYLE

Assistant Strength & Conditioning 8th NFL Season 1st season with Chargers

Lyle joins the Chargers after spending the previous four seasons as the assistant strength and conditioning coach with the Cleveland Browns. He is a former NFL player with a Super Bowl title on his resume. Lyle played with Cleveland (1994-95), Baltimore (1996), the New York Jets (1997-01) and New England (2002-03), winning a championship with the Patriots in his final season. Certified as a strength and conditioning specialist by the National Strength and Conditioning Association in 2010, Lyle began coaching in 2006 as the assistant strength and conditioning coach and nutrition coordinator for the Jets.

Lyle was born in Monroe, La., and grew up in Kansas City, Mo. He was a football, track and wrestling standout at Hickman Mills (Mo.) High School, where he was a two-time state champion in the shot put. He also finished fifth in the state tournament as a heavyweight wrestler. Lyle went to the University of Missouri and starred along the Tigers' defensive line, tallving 18 career sacks, including a team-leading eight during his senior season. He also competed in track and field at Missouri, earning All-America honors in the shot put. Lyle graduated from Missouri with a degree in parks, recreation and tourism, and he joined the Browns in 1994 as an undrafted college free agent, spending two years with the Browns before they moved to Baltimore in 1996 and became the Ravens.

Lyle and his wife, Laura, have two daughters, Haley and Audrey.

Rick Lyle's Coaching Experience

Assistant Strength & Conditioning, Nutrition Coord., New York Jets

2009-12 — Assistant Strength & Conditioning, Cleveland Browns Assistant Strength & Conditioning, San Diego Chargers



BYRON STORER

Assistant Linebackers 7th NFL Season 2nd season with Chargers

A California native and former fullback and special teams standout with the Tampa Bay Buccaneers, Storer moves into the role of assistant linebackers coach in 2013 after spending the 2012 season as a special teams assistant.

Return specialist Micheal Spurlock closed out '12 in spectacular fashion with punt and kickoff return touchdowns against the New York Jets and Oakland Raiders in the Chargers' final two games. It marked the first time in team history a player returned a punt and a kickoff for scores in successive weeks. The Chargers coverage teams were also outstanding in 2012 as Mike Scifres posted a 40.6-yard net average, second in team history, and the Chargers' kickoff coverage ranked third in the league for opponent's average drive start.

OWNERSHIP, COACHING & ADMINISTRATION

Storer came to the Chargers from Tampa Bay, where he spent two seasons as the Buccaneers' assistant special teams coach after concluding a three-year playing career. From 2007-09, Storer played in 16 games for the Buccaneers while making six starts.

A native of Modesto, Calif., Storer played linebacker and fullback at Catholic High. He attended the University of California where he was a three-time All-Pac-10 special teams performer, who also played fullback. Storer earned a degree in mass communications.

Storer is married, Ashley

Byron Storer's Coaching Experience

Assistant Special Teams, Tampa Bay Buccaneers 2012 Special Teams Assistant, San Diego Chargers

2013 Assistant Linebackers, San Diego Chargers



GREG WILLIAMS

Assistant Secondary 5th NFL Season 5th season with Chargers

A former NFL Europe, XFL and Arena League wide receiver and defensive back, Williams now shares his expertise as an assistant with the secondary. He spent the last four seasons assisting with the team's linebackers and a player from that position led the team in sacks in all four of Williams' seasons, including 2012 when Shaun Phillips paced the squad with 9.5.

A native of Bolingbrook, Ill., Williams graduated from Bolingbrook High before moving on to the University of North Carolina where he excelled as a wide receiver and defensive back. He played in four bowl games as a Tar Heel and two of his college squads finished their respective seasons ranked in the Top-10. After graduating with a degree in sociology, Williams went to training camp with the Chicago Bears and New York Giants before playing in NFLE, the XFL and the AFL.

Williams made the move to coaching in 2003 as an intern at Arizona State. He landed his first full-time job as an assistant at the College of DuPage in Glen Ellyn, Ill. in 2004 and his first NFL job when he came to work for the Chargers in 2009.

Williams and wife, Valarie, have a son, Junior David, who was born in June 2012.

Greg Williams' Coaching Experience

2004-05 — Assistant Coach, College of DuPage

2006-07 — Def. Backs and Recruiting Coord., Arkansas Tech Univ. 2008

Secondary and Def. Graduate Asst., Univ. of Pittsburgh

2009-12 — Assistant Linebackers, San Diego Chargers Assistant Secondary, San Diego Chargers



NICK SIRIANNI

Quality Control—Offense 5th NFL Season 1st season with Chargers



5th NFL Season 1st season with Chargers

Grimm joined the Chargers after spending the last four seasons as an offensive quality control coach with the Arizona Cardinals.

A native of Fairfax, Va., Grimm played in 16 games as a backup linebacker and special teams player at Virginia Tech from 2003-06.

Grimm is a second-generation NFL coach. His father, Russ, was a Hall of Fame offensive lineman with the Washington Redskins from 1981-91 and spent the last 21 years as an assistant coach in Washington, Pittsburgh and Arizona. His brother, Cody, also played at Virginia Tech and was a seventh-round draft pick by Tampa Bay in in 2010 who still plays safety for the Buccaneers.

Grimm was an outside linebacker and long snapper at Oakton High School in Vienna, Virginia. He also earned all-district honors while playing for the school's state championship lacrosse team. Grimm graduated from Virginia Tech with a degree in apparel, housing and resource management.

Sirianni joined the Chargers from Kansas City, where he spent the last four seasons, including 2012 as the Chiefs' wide receivers coach and 2009-11 as a quality control coach. In 2010, he worked with the Chiefs' quarterbacks and helped Matt Cassel achieve All-Pro honors.

A native of Jamestown, N.Y., Sirianni won three NCAA Division III National Championships (2000-02) was a wide receiver at the University of Mount Union in Alliance, Ohio. A three-year starter, he earned All-Ohio Athletic Conference honors as a senior after a career-high 13 touchdown catches. Sirianni spent one season (2005) playing arena football in the Atlantic Indoor Football League with the Canton Legends before transitioning into coaching. He coached defensive backs at Mt. Union during the 2004-05 seasons and helped lead the Purple Raiders to another national title in 2005.

Sirianni's brother, Jay, is the head coach at their alma mater, Central High School in Jamestown, N.Y. They won state championships in 2008 and '09. And brother Mike is the head coach at Washington and Jefferson College in Washington, Pa. A four-time conference coach of the year, Mike's .816 winning percentage (93-21) is fifth among all active NCAA football coaches (all levels) with at least five years of experience. Sirianni and wife, Brett, were married in Missouri in June 2013.

PLAYER PERSONNEL



JOJO WOODEN

Director of Player Personnel 17th NFL Season 1st season with Chargers

Wooden joined the Chargers in 2013 and will oversee the team's pro and college scouting departments.

He spent the last 16 seasons with the New York Jets (1997-12), including the last six as the team's assistant director, player personnel. He originally joined the Jets in 1997 and served previously as a pro personnel assistant (1997-98),

pro scout (1999-00), senior pro scout/AFC (2001-02), assistant director of pro scouting (2003) and director of pro scouting (2004-06).

Wooden started two seasons at outside linebacker at Syracuse. The Orangemen went to five bowl games during his time with the team posted back-to-back 10-2 seasons during his junior and senior seasons, finishing both years ranked nationally in the Top-10. After graduating, Wooden went to training camp with the Arizona Cardinals in 1993.

Wooden is a native of Hartford, Connecticut, and earned a degree in sociology from Syracuse. He is married, Sarah, and the couple has two daughters.

Wooden's older brother, Terry, played nine seasons in the NFL as a linebacker, including one each with Oakland and Kansas City, and seven with Seattle. He's currently a college scout for the New Orleans Saints.



DENNIS ABRAHAM

Director of Pro Scouting 18th NFL Season 13th season with Chargers

Dennis Abraham coordinates the procurement of players during free agency, while also scouting and evaluating players in the NFL and Canadian Football League. During the season,

in addition to his role in player personnel, Abraham handles advance scouting of upcoming Chargers opponents.

Abraham spent five years in the personnel department for the Buffalo Bills, helping prepare the defensive game analysis for the coaches. He also served as the Bills' training camp coordinator from 1998-00.

Born in Buffalo, New York, Abraham attended Akron Central (N.Y.) High School, competing in football, basketball and baseball. He then played center and tackle at Baldwin-Wallace College in Berea, Ohio, graduating in 1993 with a degree in sports management. In 2012, Abraham was inducted onto the Wall of Fame at Akron Central.

Abraham and wife, Amy, have two sons, D.J. and Dustyn.



KEVIN KELLY

Director of College Scouting 13th NFL Season 1st season with Chargers

Kelly joins the Chargers from the New York Jets, where he spent 2012 as a personnel scout. Prior to that, he spent three seasons (2009-11) as an area scout with the Indianapolis Colts and eight seasons as an area scout with the Cleveland Browns (2001-08).

Kelly went to school at Indiana University, where he earned

a bachelor's degree in economics and a master's in sports marketing and management. He began his college playing career as a linebacker at Miami in 1983 when the Hurricanes won the national championship. He transferred to Indiana where he played from 1984-87, captaining the Hoosiers' 1987 Peach Bowl team.

After graduating, Kelly spent 12 seasons in the coaching ranks before becoming a scout. He started as a defensive graduate assistant at Indiana (1989-92) before coaching the defensive line at Lake Forest College in 1993, linebackers at John Carroll University in 1994, defensive coordinator at Case Western University in 1995 and head coach at St. Viator High School in Illinois from 1996-00.

Kelly and his wife Allison have two sons, Ryan and Payton, and a daughter, Abigail.



RANDY MUELLER

Senior Executive 28th NFL Season 6th season with Chargers

Randy Mueller scouts top player prospects throughout the country. He has 26 years of NFL experience, including two seasons as general manager of the New Orleans Saints

(2000-01) and three with Miami (2005-07). During his first season as GM of the Saints, Mueller was named NFL Executive of the Year by *The Sporting News*. In between the Saints and Dolphins, he worked as an analyst at ESPN (2002-04).

Mueller spent 17 years with the Seattle Seahawks, joining the club in 1983 as a pro personnel assistant. In 1990 he was named pro personnel director and in '95 he was promoted to vice president of football operations.

A native of St. Maries, Idaho, Mueller played quarterback at Linfield College in McMinnville, Oregon. As a senior, he led the Wildcats to the NAIA Division II National Championship and was named MVP of the title game.

Mueller and his wife, Lori, have a daughter, Riley.



MIKE BIEHL

Assistant Director of College Scouting 16th NFL Season 13th season with Chargers

OWNERSHIP, COACHING & ADMINISTRATION

Mike Biehl was promoted to assistant director of college scouting in April 2008 after serving as a college scout from '01. He scouts the Midwest region of the country and handles other key player assignments. Biehl spent the 1998-00 seasons working in the personnel department for the Buffalo Bills.

Biehl was born in Champaign, Illinois. He attended Paxton (III.) HS, where he played baseball and basketball, and he graduated from Illinois State University with a bachelor's degree in finance and a master's in sports management.

Mike and wife, Kim, have a son, Nathan, and a daughter, Kendall, and they make their home in Tolono, Illinois.



BRYAN COX

Assistant Director of Pro Scouting 10th NFL Season 10th season with Chargers

Cox was promoted to assistant director of pro scouting in

2011 and scouts all NFL players and pro free agents, including those from the Arena and Canadian Football Leagues. He also assists in the advance scouting of upcoming opponents.

Cox originally joined the Chargers as a scouting intern in 2004. He was named a pro and college scouting assistant in '05 and promoted to pro scout in '06.

Cox was born in San Diego and attended La Costa Canyon High School where he was an all-league wide receiver and defensive back. He was elected captain and named team MVP as a senior. Cox graduated from San Diego State in 2003 with a degree in business administration.



TOM McCONNAUGHEY

National Scout 17th NFL Season 16th season with Chargers

McConnaughey primarily scouts the West for the Chargers. He worked for National Football Scouting in 1997 as an area scout in the northwest before being hired by the Chargers.

McConnaughey played wide receiver at Spokane Falls Community College, the University of Oregon and Central Arkansas from 1975-79. Enshrined in the Northwest Athletic Association of Community Colleges and Spokane CC Halls of Fame, he was all-conference at Spokane Falls and Central Arkansas.

McConnaughey signed with the New Orleans Saints in 1981 as a rookie free agent. He was released in Sept. and signed with the New York Jets in '82. Released by the Jets before the '82 season, he signed with the USFL's New Jersey Generals and was a starting wide receiver from 1983-84. He signed with the Philadelphia Eagles in '84, but was released after camp. He signed with the Minnesota Vikings in 1985, but was placed on injured reserve, ending his playing career.

McConnaughey was a science teacher and coach in Washington state for 11 years, including nine seasons as the head football coach at Federal Way High. He also coached receivers for three seasons Spokane CC and Central Arkansas.

McConnaughey was born in Amarillo, Texas and now resides in Federal Way. Wife, Sheri, is a recreation administrator for senior programs for the City of Tukwila. They have a son, Donny, and a daughter, Monica, who is an outside hitter for the volleyball team at Lincoln Memorial University (LMU) in Harrogate, Tennessee.



DONOVAN BEIDELSCHIES

College Scout 9th NFL Season 1st season with Chargers

Beidelschies joined the Chargers from Cleveland in May 2013 and will work as the team's Northeast college scout. He spent eight seasons in Cleveland, including 2010-12

as a college area scout. He spent two seasons as a team operations coordinator (2005-06), two as a player personnel assistant—college scout (2007-08) and one as a scout (2009).

Before he joined the Browns, Beidelschies was an assistant football coach, special teams coordinator and travel coordinator at Thiel College in Greenville, Pa. from 2001-04. In 2000, he was an assistant coach at Allegheny College.

Beidelschies played football at Heidelberg College, graduating in 2000 with a degree in history and secondary education. He earned a master's degree in higher education administration from Youngstown State University in 2004.

A native of Tiffin, Ohio, Beidelschies and his wife, Michelle, have two daughters, Meagan and Leah.



REGIS ELLER

College Scout 7th NFL Season 6th season with Chargers

Eller became a college scout for the Chargers in May 2011. Originally the team's Northeast regional scout, he was

re-assigned to the Mid-Atlantic region in 2013.

From 2008-10, Eller was the administrative assistant in the coaching department.

Prior to coming to the Chargers, Eller was an intern line-backers coach for the Minnesota Vikings in 2005. He also coached football for Breck High School in Minneapolis, where he attended and played linebacker. He later played linebacker at Northwestern University in 1999-00.

A native of Minneapolis, his father Carl Eller played 16 NFL seasons, all but one with the Minnesota Vikings, and was inducted into the Pro Football Hall of Fame in 2004.



CHRIS HOBBS

College Scout 10th NFL Season 10th season with Chargers

In 2013, Hobbs was promoted to college scout. He will scout California, Oregon and Washington, and will also represent the



Previously, he was an executive assistant-player personnel, scouting NFL practice squad players, college players who independently submitted scouting tapes, prospects from the AFL and non-drafted prospects in the western region. During games, he assists the video department in providing the coaching staff with still photos, and during the NFL Combine, he is a group leader for the defensive linemen's drills.

Hobbs was an intern with the Chargers in 2000 and joined the team full-time in '05. Born in Hollywood, Calif., he attended North Hollywood High and graduated from Pacific with a degree in sports management and a minor in business.



JIM JAUCH

College Scout 22nd NFL Season 16th season with Chargers

Jauch (pronounced "yalk") returned to the Chargers in 2010 to scout colleges in the Southeast region of the United States.

He was the Chargers' Midwest scout from 1992-03.

Jauch was the Associate Director of College and Pro Scouting in Cleveland from 2004-07. He was elevated to Associate Director of Pro Personnel in 2008.

A native of Iowa City, Jauch was a defensive back at the University of North Carolina. He then enjoyed a four-year stint in the CFL with stops in Calgary (1989), Edmonton (1990) and Hamilton (1991-92). Jauch's father, Ray, is a former CFL head coach who spent 14 seasons in Edmonton, Saskatchewan and Winnipeq. He also coached the Washington Federals of the USFL.

Jauch and his wife Shaunea have a daughter, Sienna, and reside in Charlotte, North Carolina.



PAUL SKANSI

College Scout 23rd NFL Season 14th season with Chargers

Skansi joined the Chargers in 2000 and scouts the Southwest. An honorable mention All-America and All-Pac-10 receiver at the University of Washington, Skansi was the Huskies' all-time leading receiver (138 rec., 1,723 yards). He was drafted

by Pittsburgh in the fifth round in 1983 and spent his rookie season with the Steelers. After his release in '84, he signed with Seattle and from 1984-91 caught 166 passes for 1,950 yards and 10 touchdowns for the Seahawks. In 1992, he concluded his playing career with the CFL's Ottawa Rough Riders.

Skansi, who has a degree in sociology, returned to his alma mater as an assistant wide receivers coach in 1994. In '95, he coached wide receivers at Idaho and in '99 he followed head coach Chris Tormey to Nevada.

A native Gig Harbor, Wash., Skansi and wife, Stephanie, have two daughters, Taylor, a junior at the University of Montana, and Madison, a high school freshman who is competing in soccer, volleyball and tennis.

The Skansis reside in Poulsbo, Wash.



TRAVIS LASH

Pro and College Scout 8th NFL Season 8th season with Chargers Lash works with both the college and pro personnel departments, researching, preparing information and evaluating players for the college draft and free agency.

He joined the Chargers in 2006 as a scouting intern after two years as a staff assistant in the USD Athletic Department.

Lash is a native of San Diego and attended La Jolla Country Day High School. He graduated from the University of San Diego with a degree in Communication and Business in 2007. Lash is married to the former Jaclyn Adler.



TRICIA CAMPANELLA

Coordinator of Football Administration

Campanella is responsible for a variety of tasks in the Chargers' football operations department, which includes pro and college scouting, while providing administrative assistance to General Manager Tom Telesco and Assistant GM, Ed McGuire.

Campanella spent the previous eight years as an executive assistant where her responsibilities included preparing player and

staff contracts, helping to coordinate player payroll and acting as the team's representative to the NFL players insurance plan.

A native of San Diego, Campanella graduated from Valhalla High School and San Diego State University. Prior to joining the Chargers, she worked in the football office at San Diego State.

FOOTBALL OPERATIONS STAFF



PATRICK RYAN Scouting Assistant



KATE KORSON Executive Assistant to Football Operations

FOOTBALL STAFF



JAMES COLLINS

Head Athletic Trainer 26th NFL Season 18th season with Chargers

Collins heads the NFL Athletic Training Staff of the Year as selected by the Professional Athletic Trainers Society in 2009.

Born in Lothian, Maryland, Collins was an aviation physiology technician in the U.S. Navy from 1980-84. He played basketball at Morris Brown College and earned a degree in physical education from San Diego State.

Collins was a Chargers intern '86 and promoted to asstistant athletic trainer in '87. He also worked as an orthopedic tech and surgical assistant for the OASIS Medical Group. In 1991, Collins was hired as an assistant in Denver and spent five seasons with the Broncos. He later spent a season with the World League's London Monarchs ('95) and the '96-98 seasons in Philadelphia before re-joining the Chargers in '99.

Collins is a member of the National Athletic Trainer's Association and serves on the NFL's Injury and Safety Panel. In

2005, he was named to the NATA Hall of Fame selection committee. He was formerly the AFC's representative for the Professional Football Athletic Trainers Society. In 2004, Collins was honored as a "Distinguished Alumnus" by San Diego State's Exercise and Nutritional Sciences Department.

In 2012, Collins helped coordinate the opening of the San Diego Chargers Courage House at Casa de Amparo, a safehouse for abused kids. In 2013, he was selected to the executive board at Casa de Amparo as a liaison to the Chargers.

James and his wife, Patricia, have one son, James T. III, a senior at Creighton University.

ATHLETIC TRAINING STAFF



DAMON MITCHELL Assistant Athletic Trainer



MARCO ZUCCONI Assistant Athletic Trainer



RYAN JUAREZ Assistant Athletic Trainer— PhysicalTherapist



BRIAN DUDDY

Director of Video Operations 24th NFL Season 24th season with Chargers

Director of video operations since 1998, Duddy's department is responsible for filming and editing practice and game footage for review by players and coaches using the XOS Thunder Digital Editing System.

Duddy's career includes three seasons as a staff assistant (1992-94) and three as a video assistant (1995-97). He was a

staff assistant for the coaches during the team's 1994 AFC Championship season. He originally joined the team as a training camp ball boy in 1990.

Duddy was born in San Diego and attended Mira Mesa High.

VIDEO OPERATIONS STAFF



JASON NEGUS Assistant Director of Video Operations



MATT LeVALLEY Video Assistant



ARTHUR HIGHTOWER

Director of Player Engagement9th NFL Season
9th season with Chargers

Hightower assists players off the field and helps prepare them for life after football. He oversees programs in continuing education, life skills, financial and career education/planning and career internships. He serves on the NFL's player development continuing education, financial education and player engagement steering committees. In 2007, he received the NFL's Winston-Shell Award for commitment and dedication to developing unique and innovative ideas and solutions.

Hightower spent three years as assistant director of professional development at the NCAA headquarters in Indianapolis. He also worked as a student-athlete academic counselor at the University of Houston and the University of Maine.

Hightower was a free safety at Florida A&M University, where he was named Male Scholar Athlete of the Year during his junior season. He graduated from FAMU, magna cum laude, with a degree in graphic arts and printing management.

Hightower earned a master's degree in physical education with a concentration in sports administration from Florida State University in 1998. He worked as an NCAA national office intern from 1997-98 in the education services group.

Hightower was born in Fort Lauderdale, Florida and graduated from Brighton High School in Rochester, New York. He and his wife have two daughters and a son.



BOB WICK

Equipment Manager 35th NFL Season 3th season with Chargers

Chargers Equipment Manager since 2000, Wick received the Whitey Zimmerman Memorial Award as NFL Equipment Manager of the Year in 2009.

He joined the team as a ball boy and equipment assistant during training camp in 1979, spending three seasons as an equipment assistant before being named assistant equipment manager in '83. Wick worked as an equipment assistant with the San Diego Clippers from 1978-80, and is the equipment liaison for the Holiday and Poinsettia Bowls, which are both played in Qualcomm Stadium. He also has worked the 2007, '08 and '10 Pro Bowls.

2013 MEDIA GUIDE

Wick was born in San Diego and graduated from Mt. Miguel High School in 1978. He earned an associate degree in business administration from Grossmont College in 1981 and studied finance at San Diego State from 1982-85.

Wick is an avid collector of sports memorabilia. He and his wife, Debbie, have two daughters, Chloe and Courtney, and a son, Robert. Wick is a former coach and board member for Scripps Ranch Softball. In 2011, he was selected to coach the league's 14-and-under all-star team.

EQUIPMENT STAFF



CHRIS SMITH Assistant Equipment Manager—Field Manager



KEVIN DUDDY Equipment Assistant

MEDICAL STAFF



DR. CHRISTOPHER WAHL Team Doctor



DR. CATHERINE ROBERTSON Team Doctor



DR. MATTHEW MEUNIER Team Doctor



DR. CALVIN WONG Team Doctor



DR. JERRY HIZON Team Doctor

ADMINISTRATION



MARSHA WELLS

Controller

Wells joined the Chargers in 1996 after working 16 years for the A.G. Spanos organization. She joined the company in

'80 in Las Vegas and relocated to San Diego in '87, assuming the duties of chief financial officer/property management.

She graduated with a degree in accountancy from Northern Illinois University in 1976 and a master's in business administration from the University of Nevada-Las Vegas, in '82. A Certified Public Accountant and member of the American Institute of CPAs, Wells garnered three years (1976-79) of public accounting experience with the firm Peat, Marwick, Mitchell and Co., in Decatur, Illinois.

She was born in Beardstown, Ill., and attended Rushville High School. Wells is single and resides in Coronado.

ACCOUNTING STAFF



RICH ALEXANDER Assistant Controller



AMY MYERS Tax Manager



CHRYSTAL LEE Accounting Manager



SANDY CORDEAU Payroll/Human Resources Manager



GRACE PARRA Accounts Payable



LESLEY PARKER Accounts Receivable



KEN DERRETT

Senior Vice President – Chief Marketing Officer

Derrett was elevated to senior vice president-chief marketing officer in 2010. He joined the Chargers in 2001 and is responsible for all of the team's marketing and sales functions. During his tenure, the team has experienced significant growth in premium seat sales, sponsorships and broadcast revenue and merchandise sales.

Derrett was the senior VP for global marketing partnerships for the NBA from 1999-01 He joined the NBA in 1995 and was named managing director of NBA Canada in 1996.

Derrett was the manager of sport and entertainment properties at Labatt Breweries of Canada from 1988-95. He managed Labatt's interests with the NFL, Toronto Blue Jays, Canadian Olympic Association, Hockey Canada, Canadian Curling Association and the Commonwealth Games. In addition, he managed several strategic relationships for the company including SkyDome, TSN and the Canadian Country Music Association. Derrett also worked for the CFL from 1978-88, developing the annual business and operations plan for the Grey Cup Championship.

OWNERSHIP, COACHING & ADMINISTRATION

Derrett currently serves on the board of directors and marketing committee for the San Diego Tourism Authority. He is on the marketing committee for the the partnership council of the American Cancer Society and held a similar post for the 2008 U.S. Open Golf Championship.

A native of Winnipeg, Manitoba, Derrett received his Bachelor of Commerce in Sports Administration from Laurentian University in Sudbury, Ontario. In 2008, he received an honorary doctorate in sports administration from the school and in 2010, he was acknowledged as one of 50 Distinguished Graduates of the University.

Derrett and his wife, Denise, have two children, Amy and Trevor. Amy is a recent graduate of UCLA's school of Engineering and Trevor is a senior at the University of Arizona where he is a student-manager for the Wildcats men's basketball team.

EXECUTIVE STAFF



CHELSEA DURAN
Executive Assistant



DENNY O'LEARY

Vice President of Marketing Partnerships

O'Leary joined the Chargers in 2002 and was promoted to vice president of marketing partnerships in 2010. He manages the strategic development and daily operations of the team's corporate sales and services department.

Through the sale of team-controlled inventory such as tele-

vision, radio, signage, promotional platforms and hospitality, O'Leary has managed a team that has consistently seen success with retention of corporate clients as well as the addition of new corporate partners. In addition, O'Leary has developed a department infrastructure that focuses on sponsor activation, brand equity and return on partnership investment.

Locally, O'Leary serves on the board of directors for the Make-A-Wish Foundation.

Prior to the Chargers, O'Leary worked with the Denver Broncos, Integrated Sports International, the Utah Grizzlies of the IHL and the NBA's Los Angeles Clippers.

O'Leary was born in St. Louis, Missouri. He graduated from Indiana University in 1990 with a degree in economics.

He and wife, Kari, have two daughters, Kaitlyn and Kylie, and a son, Ryan.

MARKETING STAFF



S. BRANDON WARD Senior Manager, Marketing Partnerships & Broadcasting



CHRIS LEE Senior Manager, Corporate Sales



JOHN WERBECK Manager, Corporate Sales



JENNIFER STAKIW Manager, Client Services



RACHELLE CULLUM Coordinator, Marketing Partnerships



LISA SIMMONS Charger Girls Director





TODD POULSEN

Senior Director of **Ticket Sales & Services**

Poulsen joined the Chargers in 2003 and is responsible for ticket sales and services, ticket operations and the day-today supervision of the team's ticket office.

He came to San Diego from the NBA's Los Angeles Clippers where he spent six years (1998-03), including three as their director of sales. During his tenure, the Clippers were fifth in the NBA in new season ticket sales and set franchise records for overall group sales revenue, attendance and sellouts.

From 1994-98, Poulsen was an account executive for the Minnesota Timberwolves. He led the department in season ticket sales and overall revenue.

Poulsen was born in Salt Lake City, Utah. He graduated from Utah State University with a degree in marketing and from the University of Redlands with a master's in management. Poulsen



N 2013 MEDIA GUIDE

and his wife, Marilyn, have two daughters, Morgan and Madeline, and live in San Diego.

TICKET SALES STAFF



STEVE PANKOWSKI Senior Manager Ticket Sales



GUILLERMO MORALES Account Executive



ASHTON O'HALLORAN Account Executive



ASHI FY RAINS Inside Sales Executive



RACHEL BOOKS Club Seat Services Coordinator



JOSE VIRGEN CRM/Database Administrator



MICHAEL L. DOUGHERTY

Director of **Ticket Operations**

Dougherty oversees all aspects of the ticket office, including season ticket accounts, Club level accounts and singlegame ticket sales. He is in his 19th season with the Chargers.

Dougherty, who worked for the San Diego Padres from 1991-94, was born in Pasadena, Calif. He attended Arcadia (Calif.) HS and earned a degree in communications from the University of the Pacific in 1988.

Mike and his wife, Shannon, live in La Costa. They have daughters Brittany and Mikaela, and sons, Connor and Daniel.

TICKET OPERATIONS STAFF



KRIS MOERSCHEL Ticket Operations Manager



RETSY PYLE Ticket Operations Assistant



SHIRLEY WEINMANN

Director of **Guest Services**

Weinmann returned to the Chargers in 2006 after previously working for the team from 1997-02 as the suite services manager and executive suites coordinator. From 2002-06, she was the premium seating services manager at STAPLES Center in Los Angeles, home of the Lakers, Clippers, Kings, Sparks and special events including the NBA All-Star Game and the Grammys.

A native of San Diego (Mt. Carmel High School), Weinmann

graduated with a degree in business economics and a minor in sports management from the University of California-Santa Barbara, where she played on the women's volleyball team for four years. She also earned a master's of business administration from National University.

Weinmann and her husband, Chris, reside in San Diego.

GUEST SERVICES STAFF



JIM CWALINSKI **Guest Services** Manager



MEKAELA BERRY Club Seat Services Manager



JANET CARROLL **Guest Services** Representative



ADAM HARRIS Guest Services Representative



BARBIE HENDRIX Guest Services Representative



JOANNE HERNANDEZ Guest Services Representative



KFI CIF HOOVER **Guest Services** Representative



JAMES NAVARRA **Guest Services** Representative

PREMIUM SEAT SALES STAFF



MARISSA EGGERS Manager, Suite Services



WES BADOREK Manager, Premium Seating Sales



GREG LYNCH Manager, Premium Seating Sales



QUINTON OWENS Manager, Premium Seating Sales



DUSTIN SMALLEY Manager, Premium Seating Sales



NICOLETTA RUHL

Director of Digital Media

Ruhl is in her second season as director of digital media. The digital media department was created in 2012 to revamp the Chargers' presence in digital space. Its goals are to increase online revenue and grow the Chargers audience within Chargers controlled digital media such as Chargers.com, Chargers social media sites and Chargers mobile applications.

Ruhl joined the Chargers in Sept. 2009 as manager of business development after spending the previous seven months as the web/marketing coordinator at MakingOf, Inc. in San Francisco. Prior to that she held jobs as a production coordinator with the NFL Network in Mt. Laurel, N.J., in 2006 and '07, as a production assistant/coordinator at Red Line Films in New York in 2007 and as a baseball division assistant at Creative Artists Agency in New York from 2007-09.

Ruhl attended Yale University in New Haven, Conn., where she played water polo and was an All-lvy League swimmer. She also worked for the school's radio and TV network for three years as an anchor, broadcaster and sideline reporter. Ruhl earned a degree in American studies in 2006. Along the way, she completed internships with the CBS affiliate, KFMB-TV in San Diego, the National Football League's sales and marketing department and with ESPN.

Ruhl was born in Stockton, Calif. She attended Lincoln High School where she was an All-America swimmer and a varsity water polo player.

DIGITAL MEDIA STAFF



JOEL PRICE Senior Manager, Digital Content



RICKY HENNE Managing Editor, Chargers.com



JORDAN BEANE Producer, Chargers.com



BILL JOHNSTON

Director of Public Relations

Johnston is in his 24th season as director of public relations and his 35th with the team. He is responsible for managing the public image and overall communications strategy for the Chargers. This includes media relations and all organizational messaging. He is the team's primary liaison with the NFL's broadcast partners as well as local and national media outlets.

Johnston has been invited to serve on the NFL's Public Relations Staff at the last three Super Bowls, serving as facilities coordinator of the National Media Center.

Johnston joined the Chargers in March, 1979 while attending San Diego State University. He earned a degree in journalism in 1981 and was named public relations assistant that year. He served as assistant director of public relations (1984-87) and director of community relations (1988-89). He also oversaw the team's community relations and public affairs from 1990-00.

Johnston was born in La Mesa, California, and attended Helix High School. He is on the board of directors of the Huntington's Disease Society of America, San Diego. He and his daughter, Hayley, were named National Fundraisers of the Year in 2013 and he was also honored by the national HDSA



N 2013 MEDIA GUIDE

in October 2008 for his support of the organization. While serving as president of the board, the San Diego Chapter was named the national HDSA Chapter of the Year in 2005 and '07. An avid runner, Johnston has run the San Diego Rock 'n' Roll Marathon 13 times and raised more than \$600,000 to cure Huntington's Disease.

Johnston and his wife, Ramona, have a son, Jared, and a daughter, Hayley.

PUBLIC RELATIONS STAFF



SCOTT YOFFE Assistant Director of Public Relations



JENNIFER ROJAS Corporate Communications Coordinator



JAMAAL LaFRANCE Media Relations Coordinator



MIKE NOWAK Team Photographer



KIMBERLEY LAYTON

Director of Public Affairs & Corporate/Community Relations

Layton is in her 14th season as Director of Corporate and Community Relations for the team. She is responsible for expanding the Chargers' outreach and impact in the community by creating programs and initiatives to enhance the Chargers' corporate, business, charitable and youth football relationships. She also oversees the Chargers Community Foundation, which has provided more than \$11million in benefits to San Diego's youth and educational communities since its inception. Layton has received numerous awards for her work on behalf of the team's community initiatives, including the Community Service Award presented by the High School Sports Association and the Contributor to Amateur Football Award from the San Diego Chapter of the

National Football Foundation and College Hall of Fame.

Prior to joining the team, Layton worked in state and local government for 12 years, entering the political arena in 1988. She served as chief of staff for Assemblywoman Lucy Killea from 1989-95. In '95, she was appointed Assistant Director for the City's Dept. of Intergovernmental Relations, and in 1996 she was promoted to Director. In 1998, Layton was appointed as Chief of Staff for Mayor Susan Golding. Layton is a graduate of San Diego High School. She earned her degree from the University of California at Irvine and is married to Farrell Layton.

COMMUNITY RELATIONS STAFF



CHASE HARTMAN Community Relations Assistant



DICK LEWIS

Director of Player Outreach

Lewis was named director of player outreach in 2012 after spending 26 years as director of security.

His began a weekly tradition of taking players and coaches to serve meals to the homeless and expanded the program

by incorporating teens and young adults currently receiving drug rehabilitation treatment at the McAllister Institute. He also takes players to visit hospitals and police dispatch centers, and he helps them become mentors to troubled teens. In 2010, the Salvation Army honored Lewis with its Partners in Mission Award for his dedication to helping the homeless.

Lewis joined the Chargers full-time in 1989 upon retirement from the San Diego Police Department as a patrol officer. He was a member of the department's school task force and an assistant to the Chief of Police for community relations. Highly regarded for his work in keeping a lid on racial tension and gang activities during the '70s and '80s, Lewis was honored by the San Diego Police Museum in February 2010 during Black History Month.

OWNERSHIP. COACHING & ADMINISTRATION

From 1955-68, Lewis was a hospital corpsman in the U.S. Navy serving with the Marines. He performed two 13-month tours in Southeast Asia during the Vietnam War, earning numerous accolades, including a Purple Heart, a Vietnam Service Medal, and three National Defense & Good Conduct Awards.

Born in Bay City, Texas, Lewis attended Hilliard High

School. He earned bachelor's and doctorate degrees in law from Cabrillo Pacific University.

He is the lead vocalist in "Time Out," an R&B band featuring members of the team's security staff.

Lewis resides in Ramona with his daughter, Roshaun and grandson, Jeremy.



BILL STETSON

Director of Security

Stetson joined the Chargers as director of security in 2012 after a 30-year career in the San Diego Police Department.

Stetson became a patrol officer for the SDPD in 1982 at the young age of 21 and rose through the ranks. He began his

career at the Central Division, serving Downtown San Diego and Logan Heights areas. He also served as a SWAT officer before becoming a detective in 1989. He served on a variety of squads, including vice, narcotics and the Violent Crime Task Force. He later became a patrol sergeant and then a detective sergeant, where he served on internal affairs and homicide.

Stetson finished his career at the Department as a lieutenant in the Southeast Division where his final assignment was the gangs division.

Stetson was born in Sacramento, Calif. and attended Del Campo High School. He also attended Sacramento State before moving to San Diego and attending San Diego State. Bill and his wife Cyndi have a daughter, Kelli, and a son, Jackson. They reside in Escondido.



SEAN O'CONNOR

Director of Stadium/ **Game Operations & Special Events**

In his 25th season with the Chargers, O'Connor is responsible for all aspects of stadium operations, including parking, security, game presentation, entertainment, BoltVision, audio, scoreboard operations and fan interactive areas. He also coordinates special events and acts as the team's liaison with management and concessionaire of Qualcomm Stadium. O'Connor has worked for the NFL at the last 14 Super Bowls. In 2012, he coordinated the Junior Seau memorial tribute at Qualcomm Stadium attended by an estimated 20,000 fans. Before joining the Chargers, he was the director of sales and an account executive with the San Diego Sockers of the Major Indoor Soccer League.

O'Connor was born in Buffalo, New York, and attended St. Joseph's Collegiate Institute in Buffalo. He graduated with a degree in business administration from the University of San Diego in 1982 where he played wide receiver for the Toreros. Sean and his wife, Meghann, have sons, Liam and Quinn.

STADIUM OPERATIONS & EVENTS STAFF



KEVIN DALY Senior Manager, Game Operations and Brand Development



TOM CARSON Stadium Operations Manager



JOHN HINEK

Director of **Business Operations**

Hinek celebrated 40 years with the Chargers in 2012. He originally joined the team as a ball boy in 1973 and now coordinates team travel and is the facilities coordinator for the team's practice complex. Hinek also serves as the Chargers' training camp coordinator, a role he has held since 1978.

From 2000-04, Hinek oversaw operations at Qualcomm Stadium and he was the team's director of college scouting from 1990-94.

His father, Frank, is the former equipment manager of the Oakland Raiders (1960-62) and brother, Bronco, was the San Francisco 49ers' equipment manager from 1984-97.

Hinek was born in Milwaukee, Wisconsin, and grew up in Alameda, California. He attended San Diego State University and graduated with honors in physical education.

Hinek has two daughters, Camille and Jacquelyn. He married the former Shelly Moore in June, 2013.

BUSINESS OPERATIONS STAFF



IOHN LEATHERWOOD GEORGETTE ROGERS **Business Operations** Assistant



Receptionist



CHLICK SANDLISKY Facilities Coordinator




PAUL CHAPMAN Head Staff Assistant



ΙΔΥ ΙΔΥ ΜΔΝΙΟΙ ΙΙς Staff Assistant

SUPPORT STAFF



GEORGE PERNICANO Minority Owner



MONSIGNOR DAN DILLABOUGH Team Chaplain



TERRELL FLETCHER Team Chaplain

2013-14 IMPORTANT DATES

Viia	6 –	If a Drafted Rookie has not signed with his club by this date, he may not be traded to any other club in 2013.

Aug. 27 – Rosters cut down to maximum of 75 players on Active List by 1 p.m. (PT).

Aug. 31 – Rosters cut down to maximum of 53 players on Active/Inactive List by 6 p.m. (PT).

Sept. 1 – At 9 a.m. (PT), clubs may establish a Practice Squad of eight players by signing free agents who do not have an accrued season of free-agency credit or who were on the Active/Inactive List for less than nine regular-season games during their only Accrued Season(s). A player cannot participate on the Practice

Squad for more than three seasons.

Sept. 5-9 - NFL Kickoff Weekend.

Sept. 24 – Priority on multiple waiver claims is now based on 2013 standings.

Oct. 29 – All trading ends at 1 p.m. (PT).

Oct. 30 – Players with at least four previous pension credits are subject to the waiver system for the remainder of regular season and postseason.

Nov. 12 – By 1 p.m. (PT), clubs must sign their Draft Choices and any Unrestricted and Restricted Free Agents to whom June 1 tender was made. If still unsigned after this date, players are prohibited from playing in NFL in 2013.

Dec. 30 – Clubs may begin signing free agent players for the 2014 season.

Jan. 4-5 – Wild Card Playoffs

Jan. 5 – Assistant coaches under contract to playoff clubs that have byes in the Wild Card weekend may be interviewed for head coaching positions through the conclusion of the Wild Card games.

Jan. 11-12 – Divisional Playoffs

Jan. 12 – Assistant coaches under contract to playoff clubs that won their Wild Card games may be interviewed for head coaching positions through the conclusion of Divisional Playoff games.

Jan. 19 – AFC and NFC Championship Games

Jan. 26 – An assistant coach, whose team is participating in the Super Bowl and has previously interviewed for another head coaching job may have a second interview with such club no later than the Sunday preceding the Super Bowl.

Jan. 26 – AFC-NFC Pro Bowl, Honolulu, Hawaii

Feb. 2 – Super Bowl XLVIII, MetLife Stadium, New York-New Jersey

Feb. 19-25 – NFL Scouting Combine begins, Lucas Oil Stadium, Indianapolis, Indiana March 3 – Deadline for clubs to designate franchise or transition players is 1 p.m. PT.


March 11 - Free agency begins at 1 p.m. PT



VETERANS & RETURNING PLAYERS

One of the most prolific quarterback-tight end combinations in NFL history, Philip Rivers and Antonio Gates have connected on an NFL record 56 touchdowns.

Photo: Mike Nowak



84

DANARIO ALEXANDER

Wide Receiver 6-5, 217 4th NFL Season 2nd with Chargers Free Agent - '12 Missouri Marlin HS Marlin, Tex.

One of the feel-good stories to come out of San Diego in 2012 was the arrival of wide receiver Danario Alexander. Cast aside by his former team after a couple of injury shortened seasons, the Chargers took a chance on the lanky pass-catcher and he rewarded them with one of the best half-seasons in recent memory.

Alexander played in 10 games for the Chargers and quickly became one of Philip Rivers' favorite targets. He teamed with Malcom Floyd to give the Bolts a pair of six-foot-five receivers who could stretch the field. Alexander caught 37 passes for 658 yards and seven touchdowns, which tied for most on the team and were the third-most in the NFL by any player after Nov. 1.

Alexander grew up in Marlin, Texas where he idolized the Dallas Cowboys and their talented trio of Troy Aikman, Emmitt Smith and Michael Irvin. He paid particular close attention to Irvin and NFL great Randy Moss and patterned his game after them.

At Marlin High School, Alexander was a three-sport standout in football, baseball and track & field. He entered high school as a 5-9, 105 pound freshman and blossomed into a 6-5, 215 pounder by his senior year.

An outstanding senior year at Marlin High led Alexander to the University of Missouri, where he had an up and down career. Alexander endured three surgeries to his left knee before exploding as a senior and posting one of the best seasons in NCAA Football Bowl Subdivision (formerly Division I-A) history. He finished his senior campaign in 2009 with 113 catches for an NCAA-leading 1,781 yards and 14 touchdowns. His yardage total was ninth-most all-time at the FBS level, while his receptions tied for 18th and his yards per game average ranked 20th.

Despite an outstanding senior season, the NFL Draft came

TRANSACTION HISTORY: Signed with St. Louis as undrafted rookie, Aug. 22, 2010...waived Sept. 4...re-signed to Rams' practice squad Sept. 6...signed to active roster Oct. 12... waived Aug. 27, 2012...signed with Chargers, Oct. 22...re-signed with Chargers, April 25, 2013.

2012: Caught five passes for career-high 134 yards, including career-long 80-yard touchdown on third play of game Nov. 11 at Tampa Bay...two second-half touchdowns (8 and 21 yards) and led team with seven catches for 96 yards Nov. 18 at Denver...game-high 102 yards on six receptions Dec. 2 vs. Cincinnati...led team with two touchdown catches (39 and 15 yards) in 34-24 win at Pittsburgh Dec. 9...targeted team-high 11 times vs. Steelers...37-yard touchdown catch gave Chargers 17-14 third-quarter lead in Dec. 23 win at New York Jets.. closed out season with 34-yard touchdown catch for 24-7 third-quarter lead Dec. 30 vs. Oakland...was seventh touchdown catch over final eight games. 2011: First-career 100yard game (122 yards) Sept. 19 vs. New York Giants, including season-long 68-yard catch and 19-yard touchdown...teamhigh 91 yards on six catches Oct. 16 at Green Bay...second touchdown of season (25 yards) Dec. 18 vs. Cincinnati. 2010: Spent Weeks 1-5 on practice squad...NFL debut Oct. 17 vs. San Diego and led Rams with four catches for 72 yards, including 38-yard touchdown...season-high 99 yards on six catches in first-career start Dec. 26 vs. San Francisco.

and went without Alexander hearing his name called, partly due to a knee injury he suffered at the Senior Bowl and a subsequent fourth operation on his left knee. He ended up signing late as an undrafted free agent with the in-state St. Louis Rams but was way behind in his NFL development. Alexander started the season on the Rams' practice squad, but he worked hard and earned a promotion to the active roster in mid-October. He even was given the nickname "DX Missile." Coincidentally, his first NFL game came on Oct. 17, 2010 against the Chargers and Alexander caught a 38-yard touchdown pass in the game to help lead the Rams to a 20-17 victory.

Alexander spent two injury-shortened years with the Rams and when he suffered a hamstring injury in 2012, the team opted to part ways with the Texas native.

Alexander spent the next several months recovering and had a few NFL tryouts, including one with the Chargers in mid-October. After the tryout, he found himself at the airport on his way back to St. Louis when his agent called and told Alexander that the Chargers wanted to sign him. He put pen to paper on Oct. 22 and the rest of the season was one of storybook proportion.

Alexander studied sociology at Missouri. After he is done playing football, he wants to return to school for a graduate degree and possibly attend medical school to study orthopedics.

One of Alexander's closest friends is Philadelphia Eagles wide receiver and former Missouri teammate, Jeremy Maclin. For the last two years, Alexander has hosted a football camp in his hometown of Marlin, Tex. Maclin and a number of NFL stars, including Chargers teammates Eddie Royal and Mike Willie, lent their expertise at his 2013 camp in June.

Away from football, Alexander enjoys spending time with his family and playing golf.

COLLEGE: All-America as senior after leading nation in receiving with 113 catches for 1,781 yards...finished career with 191 catches for 2,778 yards and 22 touchdowns in four seasons at Missouri.



In April, Alexander took batting practice before a San Diego Padres game at Petco Park and he hit two home runs during his turn in the cage. In May, Alexander threw out the first pitch before a game against St. Louis. Photo: San Diego Padres

PERSONAL: Honorable mention all-state and first-team alldistrict wide receiver as senior at Marlin (Tex.) High School...

state champion triple jumper with best of 49.9...district champion and second in state in long jump with best of 24.6.

Regula	ar Season		Receiving				
Year	Team	G-S	NoYds.	Avg.	Long	TD	Single-game Highs
2010	St. Louis	8-2	20-306	15.3	46	1	Receptions — 7 (2 times) Last: at Pittsburgh Dec. 9, 2012
2011	St. Louis	10-4	26-431	16.6	68	2	Receiving Yards — 134 at Tampa Bay Nov. 11, 2012
2012	San Diego	10-6	37-658	17.8	80t	7	Receiving Long — 80t at Tampa Bay Nov. 11, 2012
	Totals	28-12	83-1,395	16.8	80t	10	Receiving TDs — 2 (2 times) Last: at Pittsburgh Dec. 9, 2012

2012 Game-By-Game Receiving													
Date	Opp. N	o.	Yds	Avg.	Lg 1	ΓD	TDs						
	at Cle	0	0	0.0	0	0							
11/01	KC	3	61	20.3	30	0							
11/11	at TB*	5	134	26.8	80t	1	80						
	at Den			13.7	21t	2	8, 21						
11/25	Bal*	5	74	14.8	26	0							
12/02	Cin*	6	102	17.0	28	0							
12/09	at Pit	7	88	12.6	39t	2	39, 15						
12/16	Car*	0	0	0.0	0	0							
12/23	at NYJ*	3	69	23.0	37t	1	37						
12/30	at Oak*	1	34	34.0	34t	1	34						
	Totals	36	624	17.3	80t	6							
Not on	Poster-	a/1	\cap 1c \cap	ak 9/1	16 vc	Тωг	9/23						

vs. Atl., 9/30 at K.C., 10/7 at N.O., 10/15 vs. Den.) Ari., 11/13 at Cle., 11/20 vs. Sea., 11/27 vs. Ari.) * Denotes starter

2011 Game-By-Game Receiving											
Opp.	No.	Yds	Avg.	Lg '	TD	TDs					
at NYG	3	122	40.7	68	1	19					
at GB	6	91	15.2	32	0						
at Dal*	2	9	4.5	6	0						
at SF	1	10	10.0	10	0						
						25					
SF*	3	36	12.0	13	0]						
Totals	26	431	16.6	68	2						
	Opp. I at NYG Bal Was at GB at Dal* at SF at Sea Cin* at Pit* SF* Totals	Opp. No. at NYG 3 Bal 2 Was 3 at GB 6 at Dal* 2 at Sea 1 at Sea 1 at Pit* 2 SF* 3 Totals 26	Opp. No. Yds at NYG 3 122 Bal 2 28 Was 3 46 at GB 6 91 at SF 1 10 at SF 1 12 Cin* 3 52 at Pit* 2 25 SF* 3 36 Totals 26 431	Opp. No. Vds Avg. at NYG 3 122 40.7 Bal 2 28 14.0 Was 3 46 15.2 at GB 6 91 15.2 at Dal* 2 9 4.5 at SF 1 10 10.0 at Sea 1 12 12.0 Cin* 3 52 17.3 at Pit* 2 25 12.5 SF* 3 36 12.0 Totals 26 431 16.6	Opp. Vo. Yds Avg. Lg at NYG 3 122 40.7 68 Bal 2 28 14.0 15 Was 3 26 15.2 32 at GB 6 91 15.2 32 at Dal* 2 9 4.5 6 at SF 1 10 10.0 10 at Sea 1 12 12.0 12 Cin* 3 25 17.3 25 st Pit* 2 25 12.5 16 SF* 3 36 12.0 13 Totals 26 431 16.6 68	Opp. Vo. Yds Avg. Lg TD at NYG 3 122 40.7 68 1 Bal 2 28 14.0 15 0 Was 3 46 15.2 32 0 at GB 6 91 15.2 32 0 at Dal* 2 9 4.5 6 0 at SF 1 10 10.0 10 0 at Sea 1 12 12.0 12 0 Cin* 3 55 17.3 25t 1 sF* 3 36 12.0 13 0 Totals 26 431 16.6 68 2					

2010 0	iame-By	-Gar	ne Re	ceiving	ı		
Date	Opp.	No.	Yds	Avg.	Lg	TD	TDs
10/17	SD	4	72	18.0	38t	1	38
10/24	at TB	1	6	6.0	6	0	
11/28	at Den	4	95	23.8	45	0	
12/5	at Ari	2	20	10.0	16	0	
12/12	at NO	0	0	0.0	0	0	
12/19	KC	0	0	0.0	0	0	
12/26	SF*	6	99	16.5	46	0	
1/2	at Sea [*]	3	14	4.7	10	0	
	Totals	20	306	15.3	46	1	

Practice Squad: (9/12 vs. Ari., 9/19 at Oak. 9/26 vs. Was., 10/3 vs. Sea., 10/10 at Det.) Not on Roster: (9/10 at Oak, 9/16 vs. Ten., 9/23 Inactive: (9/11 vs. Phi., 10/30 vs. N.O., 11/6 at Inactive: (10/31 vs. Car., 11/14 at SF, 11/21 vs. Atl.)

COLIN BAXTER

Center 6-3.310 2nd NFL Season 3rd with Chargers Free Agent - '12 Arizona Peninsula HS Rolling Hills, Calif.

Baxter gives the Chargers an experienced interior lineman who can play both center and guard as well as contributing on special teams.

The 6-3, 310-pounder has long been known as a tough, hard-nosed competitor. As a child, he was thrown out of a little league baseball game for mowing over a catcher with a shoulder-first slide into home. In high school, he was a force both on the football field and the wrestling mat, where he posted a 37-7 record as a senior. And at Arizona, Baxter started 49-straight games, playing the last half of his senior season with a torn meniscus in his right knee. Only surgery, which would prepare him for the NFL, prevented him from playing in his final collegiate game, the 2010 Alamo Bowl.

Baxter likes classic cars. In high school, he drove a 1964 Ford Galaxie that he and his grandfather worked on while Baxter was a teen.



TRANSACTION HISTORY: Signed as undrafted rookie, July 28, 2011...waived Sept. 3...claimed by New York Jets, Sept. 4 ...waived Oct. 25...signed to Chargers' practice squad Oct. 28...signed to active roster Nov. 19...waived Aug. 31, 2012... re-signed Dec. 4.

2012: Signed to active roster Dec. 4 and saw special teams action in last four games. **2011:** Took over for injured Jets center Nick Mangold Week 2 vs. Jacksonville and started Weeks 3-4 at Oakland and Baltimore...saw special teams action for Chargers in five games late in season.

COLLEGE: Second-team All-Pac-10 and recipient of school's Tedy Bruschi Award for exemplary leadership and overall winning effort in 2010...was second-team all-confer-

ence in 2009 and honorable mention in '08...co-captain and team's offensive MVP as well in '09...named to Sporting News' Freshman All-America and Pac-10 All-Freshman squads in '07...honorable mention Academic All-Pac-10 in '07...finished career with 49 consecutive starts...missed final game, 2010 Alamo Bowl vs. Oklahoma State after having surgery on his right knee in Dec. 2010...played both center and left quard... redshirted in 2006...played at Arizona from 2007-10... majored in regional development.

PERSONAL: Born in San Pedro, Calif....first-team All-CIF and league defensive player of year at Peninsula High in Rolling Hills, Calif....heavyweight wrestler whose team won CIF Central Division title during senior year in 2005...also lettered in track (discus).

Games Played-Started: 2011 (3-2, New York Jets); 2011 (5-0, San Diego); 2012 (4-0, San Diego); Total (12-2).



BRONT BIRD

Inside Linebacker 6-4, 250 2nd NFL Season 3rd with Chargers Free Agent - '12 Texas Tech Permian HS Odessa, Tex.

One of the Chargers' toughest cuts at the end of training camp in 2012 was the decision to waive Bird. The former Texas Tech Red Raider and graduate of the famed Permian High School in Odessa, Texas, had an outstanding camp and preseason, but he ultimately became a victim of the numbers game.

Unsure of his NFL future, Bird moved to Williston, North Dakota and entered the private sector, overseeing a wastewater treatment business that he started with several current and former teammates. He also spent time in his native Texas, where he is part-owner of the Right Cross Boxing Gym.

Then in late November when injuries began to deplete the team's linebacking corps, Bird received a call from the Chargers and within a day he was back in San Diego on the practice field. Bird played in the Chargers' final five games and he contributed with a couple of big performances in two late-season wins. His first career interception off Pittsburgh's Ben Roethlisberger helped seal a Dec. 9 win that was the Chargers' first ever regular-season win in the Steel City, and his career-high seven-tackle effort against Oakland helped the Bolts close out the 2012 season with a 24-21 win over their arch rivals.

TRANSACTION HISTORY: Signed three-year contract, July 28, 2011...waived Sept. 3...re-signed to practice squad Sept. 5...signed to active roster Oct. 31...waived Aug. 31, 2012...re-signed to active roster, Nov. 28.

2012: First-career interception off Pittsburgh's Ben Roethlisberger in fourth quarter helped set up Bolts' final touchdown in 34-24 win at Pittsburgh Dec. 9 that was team's first-ever regular-season win in Steel City...outstanding all-around effort in Dec. 30 win vs. Oakland with career-high seven tackles, including one for loss, two passes defensed and two stops on special teams. **2011:** Spent Weeks 1-6 on practice squad...season-high four tackles in reserve role on NBC Sunday Night Football Dec. 18 vs. Baltimore...injured knee Dec. 24 vs. Detroit and placed on "Reserve-Injured" list Dec. 27.


COLLEGE: Honorable mention All-Big 12 and first-team Academic All-Big 12 in 2010...tied for 16th in nation with 71 solo tackles...led team with 106 total tackles as senior...played in 45 career games, registering 235 career tackles, three sacks, 14.5 tackles for loss and three interceptions...played at Texas Tech from 2007-10...majored in energy commerce.

PERSONAL: Born in Odessa, Tex....first-team all-district wide receiver and safety at Permian High in Odessa, Tex....father, Lee Royce, and grandfather both played college basketball.

Regular	Season								Pass	Fumbles		Special Teams
Year	Team	G-S	TackAsst.	Total	Sacks-Yds.	IntYds.	Long	TD	Def.	ForRec.	TFL	Tackles
2011	San Diego	9-0	5-2	7	0-0	0-0	0	0	1	0-0	1	8
2012	San Diego	5-0	7-8	15	0-0	1-0	0	0	4	0-0	1	5
	Totals	14-0	12-10	22	0-0	1-0	0	0	5	0-0	2	13

Single-game Highs

Tackles — 7 vs. Oakland Dec. 30, 2012 Interceptions — 1 at Pittsburgh Dec. 9, 2012



41

CORNELIUS BROWN

Cornerback 5-11, 198 2nd NFL Season 1st with Chargers Free Agent - '13 Texas-El Paso Forest Brook HS Houston, Tex.

In April, the Chargers added to their depth in the secondary with the acquisition of the former Bears and Colts cornerback.

There was some familiarity with Brown as he played in 10 games in Indianapolis in 2010 when Chargers General Manag-

er Tom Telesco was the Colts' director of player personnel. Brown played well for the Colts, collecting 16 tackles and three passes defensed, along with nine stops on special teams.

TRANSACTION HISTORY: Signed with Chicago as undrafted rookie, April 30, 2010...waived Sept. 4...signed to Indianapolis' practice squad Sept. 6...signed to Colts' active roster, Nov. 1... waived-injured Aug. 29, 2011...signed with Chicago June 15,

2012...waived Aug. 31...signed with Chargers, April 9, 2013.

2010: Began season on Indianapolis' practice squad... moved to active roster for final 10 games...NFL debut Nov.

RETURNING PLAYERS

1 vs. Houston...season-high for tackles on defense and two on special teams in 34-24 win over Jacksonville Dec. 19...six stops in Jan. 8 Wild Card Playoff loss to New York Jets.

COLLEGE: Three-time honorable mention All-Conference USA and named to Conference USA Commissioner's Academic Honor Roll...broke up 24 career passes, tied for second in school history...MVP of 2010 Texas vs. Nation All-Star Game at Sun Bowl after returning fumble 35 yards for touchdown for first score of game...finished career with 129 tackles, seven interceptions, five tackles for loss, two forced fumbles and two blocked kicks...played at Texas El-Paso from 2006-09...communications major.

PERSONAL: Born in Houston. Tex...all-district and all-area wide receiver and cornerback at Forest Brook High School in Houston...lettered two years in basketball and four in track and field...regional qualifier in 4x100 and 4x200 meter relays.

Regular	Season								Pass	Fumbles		Special Teams
Year	Team	G-S	TackAsst.	Total	Sacks-Yds.	IntYds.	Long	TD	Def.	ForRec.	TFL	Tackles
2010	Indianapolis	10-0	12-4	16	0-0	0-0	0	0	3	0-0	0	9
Postsea	ison								Pass	Fumbles		Special Teams
Year	Team	G-S	TackAsst.	Total	Sacks-Yds.	IntYds.	Long	TD	Def.	ForRec.	TFL	Tackles
2010	Indianapolis	1-0	1-3	4	0-0	0-0	Ω	Ω	Ω	0-0	Ω	7

Single-game Highs

Tackles - 4 vs. Jacksonville Dec. 19, 2010



RONNIE BROWN

Running Back 6-0, 223 9th NFL Season 2nd with Chargers UFA (Philadelphia) - '12 **Auburn** Cartersville HS Cartersville, Ga.

Brown returned to the Chargers in March, agreeing to a new one-year contract. The ninth-year pro played in 14 games for the Bolts in 2012 and he was utilized primarily for his strength as a third-down back, tying for second on the team with 49 receptions, good for 371 yards.

In 2005, Miami selected Brown with the second overall pick in the NFL Draft. He played six seasons in Miami, rushing for 4,815 yards and 36 touchdowns, while catching 184 passes for 1,491 yards and a pair of scores. He still ranks third on the Dolphins' all-time list for rushing yards and touchdowns, and is tied with Hall of Fame running back Larry Csonka for the second-most 100-yard rushing games in team history. From 2005-07, Brown averaged better than 4.0 yards per carry for the Dolphins, becoming the team's first back to do so for three-straight seasons since 1983-85. He posted his only 1,000-yard season in 2006, rushing for 1,008 yards, and he was selected for the Pro Bowl in 2008 after scoring a career-high 10 touchdowns.

A native of Cartersville, Ga., Brown was the state's 2A Player of the Year in football as a senior at Cartersville High. He also was a stellar baseball player who was drafted by Major League Baseball's Seattle Mariners in the 50th round of the 2000 draft. Brown bypassed the major leagues to attend Auburn where he became a two-time All-SEC pick.

In Sept. 2010, Brown started the Ronnie Brown Project and a campaign entitled **APROJECT** "23 Ways to Stop Youth Violence." It was a project with one main goal: to stop violence in schools. His target was middle and high school students in Miami-Dade and Broward Counties in Florida, and Brown worked closely with the Jason Taylor Foundation, Teen Truth Live and the Miami-Dade Violence Intervention Project to make the program a success.

Brown was a communications major at Auburn. During his junior year, he interned at the Auburn Network, editing and producing highlight films. Brown and his wife, Taylor, his college sweetheart, still attend Auburn football games when the schedule permits.

In March, the couple celebrated the birth of their first child, son Dillon Rhys.

Brown's hobbies include traveling, bowling and movies.

TRANSACTION HISTORY: First-round pick by Miami (2), April 23, 2005...signed with Dolphins Aug. 16...re-signed with Miami, July 30, 2010...contract expired March 11, 2011...signed with Philadelphia, Aug. 3...contract expired March 13, 2012...signed with Chargers, June 11, 2012...resigned with Chargers, March 21, 2013.

2012: Topped 5,000-career rushing yards Oct. 15 vs. Denver to become 119th player in NFL history to reach 5,000 yards... played in 100th career game Nov. 11 at Tampa Bay...17-yard run on 3rd-and-13 helped set up touchdown for 20-3 lead in 34-24 win at Pittsburgh Dec. 9, Chargers' first-ever regularseason win in Steel City. 2011: Scored lone touchdown of season on four-yard run Nov. 7 vs. Chicago. 2010: Started all 16 games for first time in career...led Dolphins with 200 carries...one-yard touchdown run Nov. 14 vs. Tennessee moved him into third on Dolphins' all-time touchdowns list. 2009: Team-high 136 yards and two touchdowns on 24 carries Sept. 21 vs. Indianapolis...fourth-career multi-touchdown game...115 rush yards Oct. 4 vs. Buffalo for 15th-career 100-yard game, tying Larry Csonka for second on Dolphins' all-time list...moved past Mercury Morris and into third place on Dolphins' all-time list during Oct. 25 game vs. New Orleans...threw one-yard touchdown pass out of Wildcat formation to tight end Joey Haynos Nov. 8 at New England...suffered foot injury Nov. 15 vs. Tampa Bay and placed on "Reserve-Injured" list Nov. 18. 2008: First-career Pro

Bowl selection...AFC Offensive Player of Week after rushing for career-high four touchdowns on 17 carries and 113 yards, and throwing 19-yard touchdown pass to tight PROBOWL end Anthony Fasano to key 38-13 win Sept. 21 at New England...added 100-yard efforts vs. San Diego Oct. 5 (125 yards) and against Oakland Nov. 16

Continued next page



(101 yards). 2007: Racked up 100 rushing yards in four straight games with 112 yards Sept. 23 at New York Jets, 134 yards Sept. 30 vs. Oakland, 114 yards Oct. 7 at Houston and 101 yards Oct. 14 at Cleveland...scored three touchdowns, two rushing, one receiving, and combined for seasonhigh 211 yards at Jets...totaled 207 yards following week against Raiders for second-highest two-game tally in team history... suffered torn ACL in right knee Oct. 21 vs. Patriots and placed on "Reserve-Injured" list Oct. 24. 2006: Led Dolphins with 1,008 yards rushing for first-career 1,000-yard season... scored two touchdowns on ground in Sept. 7 season opener at Philadelphia...posted four 100-yard games, including season-high 157 yards in 31-13 win at Chicago Nov. 5...inactive Weeks 13-15 (hand) but closed season with back-to-back 100 yard rush games, including 110 yards Dec. 25 vs. New York Jets and 115 yards Dec. 31 at Indianapolis. **2005:** First-career NFL touchdown and 100-yard game with 132 yards Sept. 25 vs. Carolina...first-career touchdown catch (23 yards) Dec. 4 vs. Buffalo... career-long 65-yard touchdown run Oct. 21 vs. Kansas City.

COLLEGE: Second-team All-SEC as junior and senior...2004 semifinalist for Doak Walker Award as nation's top running back...'03 Pat Sullivan Award as team's top offensive player after team-leading 1,008 yards rushing and 13 touchdowns... SEC and Coaches Offensive Player of Week after 224-yards and three TDs vs. Mississippi in '03...MVP of 2004 Capital One Bowl after 184 yards and two touchdowns vs. Penn State... SEC All-Freshman...finished career with 2,707 yards rushing and 28 touchdowns on 573 carries, while catching 58 passes for 668 yards and two scores... redshirted in 2000... played at Auburn from 2001-04...communications degree.

PERSONAL: Born in Cartersville, Ga...state 2A Player of Year as running back and free safety at Cartersville High.

Regular Season Rushing Receiving Passing Sack-																	
Year	Team	G-S	NoYds.	Avg.	Long	TD	NoYds.	Avg.	Long	TD	A-C	Pct.	Yds	TD	INT	Lost	Rat.
2005	Miami	15-14	207-907	4.4	65t	4	32-232	7.3	38	1	0-0	.000	0	0	0	0-0	0.0
2006	Miami	13-12	241-1,008	4.2	47	5	33-276	8.4	24	0	1-0	.000	0	0	0	0-0	39.6
2007	Miami	7-7	119-602	5.1	60	4	39-389	10-0	43	1	0-0	.000	0	0	0	0-0	0.0
2008	Miami	16-13	214-916	4.3	62t	10	33-254	7.7	39	0	3-2	.667	41	1	0	1-8 1	.49.3
2009	Miami	9-9	147-648	4.4	45	8	14-98	7.0	27	0	6-2	.333	22	1	0	1-9 8	84.7
2010	Miami	16-16	200-734	3.7	51	5	33-242	7.3	24	0	2-0	.000	0	0	0	0-0	39.6
2011	Philadelphia	a 16-2	42-136	3.2	15	1	0-0	0.0		0	0-0	.000	0	0	0	0-0	0.0
2012	San Diego	14-1	46-220	4.8	21	0	49-371	7.6	25	0	0-0	.000	0	0	0	0-0	0.0
	Totals	106-74	1,216-5,171	4.3	65t	37	233-1,862	8.0	43	2	12-4	.333	63	2	0	2-17	91.3
Postse	eason		Rushing				Receiving					Pas	sing			Sack-	
Year	Team	G-S	NoYds.	Avg.	Long	TD	NoYds.	Avg.	Long	TD	A-C	Pct.	Yds	TD	INT	Lost	Rat.

6-43

7.2

23

1

Ω

Regular-Season Single-game Highs

2009

Miami

Rushing Attempts — 29 at Chicago Nov. 5, 2006 Rushing Yards — 157 at Chicago Nov. 5, 2006 Rushing Long — 65t vs. Kansas City Oct. 21, 2005 Rushing TDs — 4 at New England Sept. 21, 2008

1-1

12-19

16

	ushing					Receivi				
Date Opp N	loYds	Avg.	Lg	TD	TDs	NoYds	Avg.	Lg	TD	TDs
09/10 at Oak	5-5	1.0	4	0		5-26	5.2	7	0	
09/16 Ten	4-8	2.0	3	0		4-26	6.5	8	0	
09/23 Atl	In	active								
09/30 at KC	0-0	0.0	0	0		3-50	16.7	21	0	
10/07 at NO	2-27	13.5	21	0		5-47	9.4	11	0	
10/15 Den	3-13	4.3	6	0		3-23	7.7	12	0	
10/28 at Cle	4-17	4.3	7	0		7-85	12.1	25	0	
11/01 KC	6-38	6.3	10	0		5-35	7.0	9	0	
11/11 at TB	4-18	4.5	16	0		3-6	2.0	5	0	
11/18 at Den	4-9	2.3	5	0		2-6	3.0	5	0	
11/25 Bal	2-17	8.5	13	0		4-22	5.5	8	0	
12/02 Cin	0-0	0.0	0	0		4-27	6.8	14	0	
12/09 at Pit	2-17	8.5	17	0		1-7	7.0	7	0	
12/16 Car	ln	active								
12/23 at NYJ	5-31	6.2	9	0		2-8	4.0	5	0	
12/30 Oak	5-20	4.0	6	0		1-3	3.0	3	0	
TOTALS	46	5-220	4.8	21	0	49	9-371	7.6	25	0

	2011 Date	Opp N	lushing		١a	TD	TDc	ceivi	ng Avg.	١a	TD	TDe
		at StL	4-7	1.8	8	0	103	0-0	0.0	-9	0	103
	- / .					-					-	
		at Atl	3-10	3.3	11	0		0-0	0.0		0	
(9/25	NYG	3-6	2.0	3	0		0-0	0.0		0	
]	.0/02	SF	3-15	5.0	15	0		0-0	0.0		0	
]	.0/09	at Buf	0-0	0.0		0		0-0	0.0		0	
]	.0/16	at Was	0-0	0.0		0		0-0	0.0		0	
]	.0/30	Dal	1-4	4.0	4	0		0-0	0.0		0	
]	1/07	Chi	1-4	4.0	4t	1	4	0-0	0.0		0	
]	.1/13	Ari	1-4	4.0	4	0		0-0	0.0		0	
]	.1/20	at NYG	1-6	6.0	6	0		0-0	0.0		0	
]	1/27	NE	0-0	0.0		0		0-0	0.0		0	
]	2/01	at Sea	2-11	5.5	7	0		0-0	0.0		0	
]	2/11	at Mia	3-4	1.3	4	0		0-0	0.0		0	
]	2/18	NYJ	6-18	3.0	8	0		0-0	0.0		0	
]	2/24	at Dal	8-33	4.1	10	0		0-0	0.0		0	
(01/01	Was	6-14	2.3	9	0		0-0	0.0		0	
1	OTAL	.S	42	-136	3.2	15	1	0-0	0.0		0	

Receptions — 9 at Cleveland Oct. 14, 2007 Receiving Yards — 99 at New York Jets Sept. 23, 2007 Receiving Long — 43 at New York Jets Sept. 23, 2007 Receiving TDs -1 (2 times) Last: at New York Jets Sept. 23, 2007

0-0 .000 0 0 0 0-0 0.0

_ (,	
2010 Rushing	Receiving
Date Opp NoYds Avg. Lg TD TDs	NoYds Avg. Lg TD TDs
09/12 at Buf 13-65 5.0 17 1 1	2-20 10.0 16 0
09/19 at Min 13-80 6.2 51 0	
	2-(-1) -0.5 5 0
	4-29 7.3 12 0
	1-2 2.0 2 0
	2-20 10.0 15 0
	1-7 7.0 7 0
11/07 at Bal 9-59 6.6 14 1 12	
11/14 Ten 12-11 0.9 6 1 2	
	3-19 6.3 9 0
	0-0 0.0 0
	2-27 13.5 24 0
12/12 at NYJ 16-55 3.4 10 0	0-0 0 0
12/19 Buf 10-39 3.9 9 1 6	
12/26 Det 12-37 3.1 15 1 1	
	3-39 13.0 20 0
TOTALS 200-734 3.7 51 5	33-242 7.3 24 0
2009 Rushing	Doseiving
	Receiving
Date Opp NoYds Avg. Lg TD TDs	

2009 Date Opp 09/13 at At 09/21 Ind 09/27 at SE 10/04 Buf 10/12 NYJ 10/25 NO 11/01 at NV 11/08 at NE 11/15 TB	10-43 24-136 18-75 20-115 21-74 16-48 /J11-27 E 15-48 12-82	4.3 5.7 4.2 5.8 3.5 3.0 2.5 3.2 6.8	14 19 12 38 13 8t 13 16 45	0 2 0 2 2 1 0 0	14, 3 1, 4 1, 2 8	Receivii NoYds 3-10 0-0 3-40 0-0 3-14 0-0 1-2 2-16 2-16	Avg. 3.3 13.3 0.0 4.7 0.0 2.0 8.0 8.0	9 0 27 10 2 9 11	0 0 0 0 0 0 0 0	TDs
TOTALS	147-648	4.4	45	8		14-98	7.0	27	0	

2008		Rushing		Receiving								
Date	Орр	NoYds	Avg.	Lg	TD	TDs	NoYds	Avg.	Lg	TD	TDs	
09/07	NYJ	6-23	3.8	7	0		3-28	9.3	13	0		
09/14	at Ari	11-25	2.3	11	1	1	2-19	9.5	13	0		
09/21	at NE	17-113	6.6	62t	4	2, 15, 5, 62	1-9	9.0	9	0		
10/05	SD	24-125	5.2	13	1	5	1-8	8.0	8	0		

		VETERANS & RETORNING LEATERS			
Rushing	Receiving	Rushing	Receiving		
Date Opp NoYds Avg. Lg TD TDs	NoYds Avg. Lg TD TDs	Date Opp NoYds Avg. Lg TD TDs	NoYds Avg. Lg TD TDs		
		10/08 at NE 17-39 2.3 7 1 2			
10/19 Bal 13-27 2.1 13 0	1-1 1.0 1 0	10/15 at NYJ 22-127 5.8 26 1 1	0-0 0.0 0		
10/26 Buf 14-43 3.1 12 0	1-5 5.0 5 0	10/22 GB 15-59 3.9 15 0	5-63 12.6 18 0		
11/02 at Den 20-59 3.0 30 1 2	3-30 10.0 18 0	11/05 at Chi 29-157 5.4 27 0	2-33 16.5 24 0		
11/09 Sea 10-39 3.9 16t 1 16	4-27 6.8 10 0	11/12 KC 25-89 3.6 12 1 1	1-(-3) -3.0 -3 0		
11/16 Oak 16-101 6.3 21 0	1-11 11.0 11 0	11/19 Min 11-5 0.5 6 0	0-0 0.0 0		
11/13 NE 10-37 3.7 9 0	1-10 10.0 10 0	11/23 at Det 15-68 4.5 17 0	1-5 5.0 5 0		
11/30 at StL 15-48 3.2 7 1 3	0-0 0.0 0	12/25 NYI 18-110 6.1 17 0	3-15 5.0 8 0		
12/07 at Buf 16-70 4.4 11 0	2-18 9.0 15 0	12/31 at Ind 21-115 5.5 47 0	1-10 10.0 10 0		
12/14 SF 10-67 6.7 18 0	1-9 9.0 9 0	TOTALS 241-1008 4.2 47 5	33-276 8.4 24 0		
12/21 at KC 8-32 4.0 18 0	5-21 4.2 10 0	Inactive: 12/03 vs. Jax, 12/10 vs. NE & 12	2/17 at Buf		
12/28 at NYJ 11-57 5.2 23 0	4-15 3.8 5 0				
TOTALS 214-916 4.3 62t 10	33-254 7.7 39 0	2005 Rushing	Receiving		
		Date Opp NoYds Avg. Lg TD TDs	NoYds Avg. Lg TD TDs		
2007 Rushing	Receiving	09/11 Den 22-57 2.6 15 0	1-4 4.0 4 0		
Date Opp NoYds Avg. Lg TD TDs	NoYds Avg. Lg TD TDs	09/18 at NYJ 12-35 2.9 9 0	1-5 5.0 5 0		
09/09 at Was 11-32 2.9 12 0	6-40 6.7 15 0	09/25 Car 23-132 5.7 58 1 1	3-15 5.0 10 0		
09/16 Dal 11-33 3.0 12 0	2-36 18.0 24 0	10/09 at Buf 17-97 5.7 28 0	6-19 3.2 8 0		
09/23 at NYJ 23-112 4.9 13 2 1,2	6-99 16.5 43 1 22	10/16 at TB 9-22 2.4 8t 1 8			
09/30 Oak 15-134 8.9 60 1 9		10/01 100 000 110 000 1 00			
	6-73 12.2 23 0	10/21 KC 8-95 11.9 65t 1 65	2-15 7.5 13 0		
10/07 at Hou 23-114 5.0 22 1 3	6-73 12.2 23 0 5-39 7.8 21 0	10/30 at NO 23-106 4.6 35 0			
			2-15 7.5 13 0		
10/07 at Hou 23-114 5.0 22 1 3	5-39 7.8 21 0	10/30 at NO 23-106 4.6 35 0	2-15 7.5 13 0 2-12 6.0 9 0		
10/07 at Hou 23-114 5.0 22 1 3 10/14 at Cle 19-101 5.3 15 0	5-39 7.8 21 0 9-69 7.7 14 0	10/30 at NO 23-106 4.6 35 0 11/06 Atl 12-67 5.6 15 0 11/13 NE 14-64 4.6 16 0	2-15 7.5 13 0 2-12 6.0 9 0 2-11 5.5 6 0		
10/07 at Hou 23-114 5.0 22 1 3 10/14 at Cle 19-101 5.3 15 0 10/21 NE 17-76 4.5 19 0	5-39 7.8 21 0 9-69 7.7 14 0 5-33 6.6 12 0	10/30 at NO 23-106 4.6 35 0 11/06 Atl 12-67 5.6 15 0 11/13 NE 14-64 4.6 16 0 11/20 at Cle 12-56 4.7 11 0	2-15 7.5 13 0 2-12 6.0 9 0 2-11 5.5 6 0 4-28 7.0 23 0 1-2 2.0 2 0		
10/07 at Hou 23-114 5.0 22 1 3 10/14 at Cle 19-101 5.3 15 0 10/21 NE 17-76 4.5 19 0 TOTALS 119-602 5.1 60 4	5-39 7.8 21 0 9-69 7.7 14 0 5-33 6.6 12 0 39-389 10.0 43 1	10/30 at NO 23-106 4.6 35 0 11/06 Atl 12-67 5.6 15 0 11/13 NE 14-64 4.6 16 0 11/20 at Cle 12-56 4.7 11 0 11/27 @ Oak 15-58 3.9 14 1 1	2-15 7.5 13 0 2-12 6.0 9 0 2-11 5.5 6 0 4-28 7.0 23 0 1-2 2.0 2 0 2-23 11.5 15 0		
10/07 at Hou 23-114 5.0 22 1 3 10/14 at Cle 19-101 5.3 15 0 10/21 NE 17-76 4.5 19 0 TOTALS 119-602 5.1 60 4 2006 Rushing	5-39 7.8 21 0 9-69 7.7 14 0 5-33 66 12 0 39-389 10.0 43 1 Receiving	10/30 at NO 23-106 4.6 35 0 11/06 Atl 12-67 5.6 15 0 11/13 NE 14-64 4.6 16 0 11/20 at Cle 12-56 4.7 11 0 11/27 @ Oak 15-58 3.9 14 1 1 12/04 Buf 9-22 2.4 7 0	2-15 7.5 13 0 2-12 6.0 9 0 2-11 5.5 6 0 4-28 7.0 23 0 1-2 2.0 2 0 2-23 11.5 15 0 2-30 15.0 23t 1 23		
10/07 at Hou 23-114 5.0 22 1 3 10/14 at Cle 19-101 5.3 15 0 10/21 NE 17-76 4.5 19 0 TOTALS 119-602 5.1 60 4 2006 Rushing Date Opp NoYds Avg. Lg TD TDs	5-39 7.8 21 0 9-69 7.7 14 0 5-33 66 12 0 39-389 10.0 43 1 Receiving NoYds Avg. Lg TD TDs	10/30 at NO 23-106 4.6 35 0 11/06 Atl 12-67 5.6 15 0 11/13 NE 14-64 4.6 16 0 11/20 at Cle 12-56 4.7 11 0 11/27 @ Oak 15-58 3.9 14 1 1 12/04 Buf 9-22 2.4 7 0 12/11 at SD 11-30 2.7 9 0	2-15 7.5 13 0 2-12 6.0 9 0 2-11 5.5 6 0 4-28 7.0 23 0 1-2 2.0 2 0 2-23 11.5 15 0 2-30 15.0 23t 1 23 0-0 0.0 0		
10/07 at Hou 23-114 5.0 22 1 3 10/14 at Cle 19-101 5.3 15 0 10/21 NE 17-76 4.5 19 0 TOTALS 119-602 5.1 60 4 2 2006 Rushing Date Opp NoYds Avg. Lg TD TDs 09/07 at Pit 15-30 2.0 8 2 2,5	5-39 7.8 21 0 9-69 7.7 14 0 5-33 6.6 12 0 39-389 10.0 43 1 Receiving NoYds Avg. Lg TD TDs 3-32 10.7 13 0	10/30 at NO 23-106 4.6 35 0 11/06 Atl 12-67 5.6 15 0 11/13 NE 14-64 4.6 16 0 11/20 at Cle 12-56 4.7 11 0 11/27 @ Oat 15-58 3.9 14 1 1 12/04 Buf 9-22 2.4 7 0 12/11 at SD 11-30 2.7 9 0 12/18 NYJ 12-45 3.8 12 0	2-15 7.5 13 0 2-12 6.0 9 0 2-11 5.5 6 0 4-28 7.0 23 0 1-2 2.0 2 0 2-23 11.5 15 0 2-30 15.0 23t 1 23		
10/07 at Hou 23-114 5.0 22 1 3 10/14 at Cle 19-101 5.3 15 0 10/21 NE 17-76 4.5 19 0 TOTALS 119-602 5.1 60 4 2006 Rushing Date Opp NoYds Avg. Lg TD TDs 09/07 at Pit 15-30 2.0 8 2 2,5 09/17 Buf 15-70 4.7 14 0	5-39 7.8 21 0 9-69 7.7 14 0 5-33 66 12 0 39-389 10.0 43 1 Receiving NoYds Avg. Lg TD TDs 3-32 10.7 13 0 6-52 8.7 20 0	10/30 at NO 23-106 4.6 35 0 11/06 Atl 12-67 5.6 15 0 11/13 NE 14-64 4.6 16 0 11/20 at Cle 12-56 4.7 11 0 11/27 @ Oak 15-58 3.9 14 1 1 12/04 Buf 9-22 2.4 7 0 12/11 at SD 11-30 2.7 9 0 12/18 NYJ 12-45 3.8 12 0 12/24 Ten Inactive	2-15 7.5 13 0 2-12 6.0 9 0 2-11 5.5 6 0 4-28 7.0 23 0 1-2 2.0 2 0 2-23 11.5 15 0 2-30 15.0 23t 1 23 0-0 0.0 0 2-11 5.5 8 0		
10/07 at Hou 23-114 5.0 22 1 3 10/14 at Cle 19-101 5.3 15 0 10/21 NE 17-76 4.5 19 0 TOTALS 119-602 5.1 60 4 2006 Rushing Date Opp NoYds Avg. Lg TD TDs 09/07 at Pt 15-30 2.0 8 2 2,5 09/17 Buf 15-70 4.7 14 0 09/24 Ten 26-90 3.5 27 0	5-39 7.8 21 0 9-69 7.7 14 0 5-33 6.6 12 0 39-389 10.0 43 1 Receiving NoYds Avg. Lg TD TDs 3-32 10.7 13 0 6-52 8.7 20 0 2-10 5.0 5 0	10/30 at NO 23-106 4.6 35 0 11/06 Atl 12-67 5.6 15 0 11/13 NE 14-64 4.6 16 0 11/20 at Cle 12-56 4.7 11 0 11/27 @ Oak 15-58 3.9 14 1 1 12/04 Buf 9-22 2.4 7 0 12/11 at SD 11-30 2.7 9 0 12/18 NYJ 12-45 3.8 12 0 12/24 Ten Inactive 01/01 at NE 8-21 2.6 6 0	2-15 7.5 13 0 2-12 6.0 9 0 2-11 5.5 6 0 4-28 7.0 23 0 1-2 2.0 2 0 2-23 11.5 15 0 2-30 15.0 23t 1 23 0-0 0.0 0 2-11 5.5 8 0 2-13 6.5 7 0		
10/07 at Hou 23-114 5.0 22 1 3 10/14 at Cle 19-101 5.3 15 0 10/21 NE 17-76 4.5 19 0 TOTALS 119-602 5.1 60 4 2006 Rushing Date Opp NoYds Avg. Lg TD TDs 09/07 at Pit 15-30 2.0 8 2 2,5 09/17 Buf 15-70 4.7 14 0	5-39 7.8 21 0 9-69 7.7 14 0 5-33 66 12 0 39-389 10.0 43 1 Receiving NoYds Avg. Lg TD TDs 3-32 10.7 13 0 6-52 8.7 20 0	10/30 at NO 23-106 4.6 35 0 11/06 Atl 12-67 5.6 15 0 11/13 NE 14-64 4.6 16 0 11/20 at Cle 12-56 4.7 11 0 11/27 @ Oak 15-58 3.9 14 1 1 12/04 Buf 9-22 2.4 7 0 12/11 at SD 11-30 2.7 9 0 12/18 NYJ 12-45 3.8 12 0 12/24 Ten Inactive	2-15 7.5 13 0 2-12 6.0 9 0 2-11 5.5 6 0 4-28 7.0 23 0 1-2 2.0 2 0 2-23 11.5 15 0 2-30 15.0 23t 1 23 0-0 0.0 0 2-11 5.5 8 0		

CHARGERS NATIONAL TV NIGHT GAMES										
		(Total Night		43-43, .500;	Home N	light Games:	31-25, .554)			
Day	Date	Opponent	W-L	Score	Day	Date	Opponent	W-L	Score	
Mon.	10/12/70	Green Bay	L	20-22	Sun.	11/16/97	Oakland	L	13-38	
Mon.	11/15/71	St. Louis	W	20-17	Sun.	11/30/97	Denver	L	28-38	
Mon.	11/13/72	Cleveland	L	17-21	Sun.	11/29/98	Denver	L	16-3	
Mon.	12/15/75	N.Y. Jets	W	24-16	Sun.	10/29/00	Oakland	L	13-1	
Mon.	12/04/78	Chicago	W	40-17	Mon.	10/27/03	Miami*	L	10-2	
Thu.	10/25/79	at Oakland	L	22-45	Sat.	01/08/05	N.Y. Jets^	L	OT 17-2	
Mon.	12/17/79	Denver	W	17-7	Sun.	09/25/05	N.Y. Giants	W	45-2	
Sun.	10/26/80	at Dallas	L	31-42	Mon.	10/10/05	Pittsburgh	L	22-2	
Thu.	11/20/80	at Miami	W	OT 27-24	Sun.	12/04/05	Oakland	W	34-1	
Mon.	12/22/80	Pittsburgh	W	26-17	Mon.	09/11/06	at Oakland	W	27-	
Mon.	09/07/81	at Cleveland	W	44-14	Sun.	10/08/06	Pittsburgh	W	23-1	
Mon.	11/16/81	at Seattle	L	23-44	Sun.	11/19/06	at Denver	W	35-2	
Mon.	12/21/81	Oakland	W	23-10	Sun.	12/17/06	Kansas City	W	20-	
Mon.	11/22/82	at L.A. Raiders	L	24-28	Sun.	09/16/07	at New England	L	14-3	
Mon.	12/20/82	Cincinnati	W	50-34	Sun.	11/11/07	Indianapolis	W	23-2	
Mon.	09/12/83	at Kansas City	W	17-14	Mon.	12/24/07	Denver	W	23-	
Mon.	10/31/83	Washington	L	24-27	Mon.	09/22/08	New York Jets	W	48-2	
Thu.	12/01/83	L.A. Raiders	L	10-42	Sun.	10/12/08	New England	W	30-1	
Mon.	09/24/84	at L.A. Raiders	L	30-33	Sun.	10/26/08	at New Orleans+	L	32-3	
Mon.	10/29/84	Seattle	L	0-24	Sun.	11/23/08	Indianapolis	L	20-2	
Mon.	12/03/84	Chicago	W	20-7	Thu.	12/04/08	Oakland .	W	34-	
Mon.	10/28/85	at L.A. Raiders	L	21-34	Sun.	12/28/08	Denver	W	52-2	
Sun.	12/08/85	Pittsburgh	W	54-44	Sat.	01/03/09	Indianapolis^	W	OT 23-1	
Mon.	10/06/86	at Seattle	Ĺ	7-33	Sun.	01/11/09	at Pittsburgh^^	Ĺ	24-3	
Thu.	11/20/86	L.A. Raiders	L	10-42	Mon.	09/14/09	at Oakland	W	24-2	
Sun.	11/15/87	L.A. Raiders	W	16-14	Sun.	10/04/09	at Pittsburgh	Ĺ	28-3	
Sun.	11/06/88	L.A. Raiders	Ĺ	3-13	Mon.	10/19/09	Denver	Ĺ	23-3	
Sun.	11/12/89	L.A. Raiders	W	14-12	Fri.	12/25/09	at Tennessee	W	42-1	
Sun.	11/25/90	Seattle	Ľ	OT 10-13	Mon.	09/13/10	at Kansas City	Ľ	14-2	
Sun.	12/01/91	L.A. Raiders	Ĺ	7-9	Mon.	11/22/10	Denver	W	35-1	
Sun.	11/29/92	L.A. Raiders	W	27-3	Sun.	11/28/10	at Indianapolis	W	36-1	
Sun.	11/14/93	Chicago	L	13-16	Thu.	12/16/10	San Francisco	W	34-	
Mon.	11/29/93	at Indianapolis	W	31-0	Mon.	10/31/11	at Kansas City	L	OT 20-2	
Sun.	12/12/93	Green Bay	L	13-20	Thu.	11/10/11	Oakland	L	17-2	
Mon.	12/27/93	Miami	W	45-20	Mon.	12/05/11	at Jacksonville	W	38-1	
Sun.	09/04/94	at Denver	W	37-34	Sun.	12/03/11	Baltimore	W	34-]	
Suri. Mon.	12/05/94	L.A. Raiders		17-24		09/10/12	at Oakland	W	22-]	
	10/09/95		L	0T 29-23	Mon. Sun.				24-3	
Mon.		at Kansas City	L			10/07/12	at New Orleans	L		
Sun.	11/05/95	Miami	L	14-24	Mon.	10/15/12	Denver	L	24-3	
Mon.	11/27/95	Oakland	W	12-6	Thu.	11/01/12	Kansas City	W	31-1	
Mon.	10/21/96	Oakland	L	14-23		Wild Card Playo				
Mon.	11/11/96	Detroit	W	27-21		C Divisional Playo				
Sun.	12/01/96	New England	L	7-45			na's Sun Devil Stadium d	ue to San D	iego wildtire	
Sun.	12/22/96	Denver	W	16-10	+ At Lo	ondon, England				
Thu.	10/16/97	at Kansas City	L	3-31						



VINCENT BROWN

Wide Receiver 5-11, 190 3rd NFL Season 3rd with Chargers Draft 3A-'11 San Diego State Rancho Cucamonga HS Rancho Cucamonga, Calif.

Vincent Brown was off to a lightning-fast start in 2012 when in an instant, his season suddenly came to an end.

It happened that fast.

Brown opened the '12 preseason with a big effort against Green Bay, leading all receivers with four catches for 81 yards. Then just nine days later in the third quarter of the team's second preseason game against Dallas, Brown caught an 18-yard touchdown pass to give the Bolts a 10-7 lead, but while being tackled from behind after making the catch, Brown suffered a broken left ankle. Initially, there was hope of a return in 2012 but the injury took longer than expected to heal and Brown was lost for the season. His speed and athleticism were sorely missed.

Brown worked hard to rehabilitate his ankle and actually was able to return to practice late in the '12 season. With those reps and a full offseason under his belt, he is excited about the prospects of returning to the level that prompted the Chargers to select the former San Diego State Aztec in the third round in the 2011 NFL Draft.

As a rookie, Brown averaged an impressive 17.3 yards per catch, despite being thrown right into the action as a result of the NFL Lockout. He finished his rookie season with 19

catches for 329 yards and the Chargers were looking forward to big things in 2012.

When the Chargers drafted Brown, he became the 14th former Aztec drafted by the team, and the first since quarterback Jesse Freitas in 1974. A two-time All-Mountain West Conference pick, Brown left school as the third all-time leading receiver in San Diego State history with 209 catches and 3,110 yards.

Brown studied philosophy at San Diego State and became the first member of his family to graduate from college when he earned his degree in May 2012. He completed his coursework at the conclusion of his rookie season with the Chargers and while doing so, co-authored an article that appeared in the Journal of the Philosophy of Sport in September 2012.

So excited were San Diegans that Brown was selected by his hometown team that in Sept. 2011, he and teammate Shareece Wright were invited to throw out the first pitch before a Padres game at Petco Park.

Nicknamed V.J., Brown enjoys cooking, playing cards and dominoes, listening to music and playing the drums. He is a very talented drummer who learned to play when he was six years old.

TRANSACTION HISTORY: Third-round pick (82), April 29, 2011...signed July 29, 2011.

2012: Placed on "Injured-Reserve" Sept. 5 with designation for possible return but did not return to field. **2011:** First NFL catch on third-down helped sustain field goal drive during Oct. 2 win vs. Miami...later 20-yarder on 3rd-and-15 kept third-quarter touchdown drive moving...first-career start Nov. 6 vs. defending Super Bowl Champion Green Bay Packers... first-career touchdown (30 yards) Nov. 10 vs. Oakland...two series later, second apparent TD (33 yarder) taken away by instant replay reversal...22-yard touchdown catch Dec. 5 in ESPN Monday Night Football game at Jacksonville gave Bolts 17-14 second-quarter lead.

COLLEGE: First-team All-Mountain West Conference as senior...second-team as junior...fifth in school history with 23 career TD catches...school's fourth-best receiving season (1,342 yards) as senior, leading school to first bowl win since 1969...school's first 1,000-yard receiver since 2002 and 12th all-time...tied school-record with 13-career 100-yard games...led MWC and sixth in nation (104.0 yards per game) in 2010...led conference with 5.3 catches per game...90-yard touchdown catch vs. Utah in '10 was third-longest in school history...19.6 ypc avg. as senior ranked fourth in school annals...finished career with 3,957 all-purpose yards...played at San Diego State from 2007-10...philosophy degree.

PERSONAL: Born in Upland, Calif....two-time All-Baseline League at Rancho Cucamonga (Calif.) High...All-CIF Southern Section and team MVP as senior...lettered as track sprinter.

Regula	ar Season		Receiving			
Year	Team	G-S	NoYds.	Avg.	Long	TD
2011	San Diego	14-4	19-329	17.3	31	2
2012	San Diego	0-0	"Reserv	/e-Injure	d"	

Single-game Highs

 $\label{eq:Receiving Long} \begin{array}{l} \text{Receiving Yards} - 5 \text{ vs. Oakland Nov. } 10,2011 \\ \text{Receiving Yards} - 97 \text{ vs. Oakland Nov. } 10,2011 \\ \text{Receiving Long} - 31 \text{ vs. Green Bay Nov. } 6,2011 \\ \text{Receiving TDs} - 1 \text{ (2 times) Last: at Jacksonville Dec. } 5,2011 \\ \text{Receiving Long TD} - 30 \text{ vs. Oakland Nov. } 10,2011 \\ \end{array}$

2011 Game-By-Game Receiving										
Date	Opponent	No.	Yards	Avg.	Long	TD	TDs			
09/11	Minnesota	In	active							
09/18	at New England	In	active							
09/25	Kansas City	0	0	0.0	0	0				
10/02	Miami	2	26	13.0	20	0				
10/09	at Denver	0	0	0.0	0	0				
10/23	at New York Jets	0	0	0.0	0	0				
10/31	at Kansas City	0	0	0.0	0	0				
11/06	Green Bay	4	79	19.8	31	0				
11/10	Oakland	5	97	19.4	30t	1	30			
11/20	at Chicago	1	8	8.0	8	0				
11/27	Denver	3	50	16.7	30	0				
12/05	at Jacksonville	1	22	22.0	22t	1	22			
12/11	Buffalo	0	0	0.0	0	0				
12/18	Baltimore	1	13	13.0	13	0				
12/24	at Detroit	2	34	17.0	27	0				
01/01	at Oakland	0	0	0.0	0	0				
	TOTALS	19	329	17.3	31	2				



DEON BUTLER

Wide Receiver 5-10, 182 4th NFL Season 1st with Chargers Free Agent - '13 **Penn State Hylton HS** Woodbridge, Va.

The Chargers added speed to the squad in April when they signed former Seattle Seahawk Deon Butler.

A native of Woodbridge, Va., Butler enrolled at Penn State as a walk-on cornerback and left the State College, Pa. campus as the Nittany Lions' all-time leading receiver. He made an immediate impact, setting a freshman record with nine touchdown catches. The Seahawks drafted him in the third-round in 2009, trading away three picks to move up in the draft to make that selection, and Butler played in all 16 games as a rookie. A year later, he set career highs with 36 catches, 385 yards and four touchdowns, but he suffered a broken leg after catching a two-yard touchdown pass late in a December game against NFC West rival San Francisco. That injury ended up costing Butler the remainder of the 2010 season and most of the 2011 season while he recovered. Butler was released at the end of training camp in 2012, but the Seahawks re-signed him late in the season as injuries depleted their wide receivers corps and Butler was on the roster when Seattle traveled to

TRANSACTION HISTORY: Third-round pick (91) by Seattle, April 26, 2009...signed July 24...waived Aug. 31, 2012... re-signed with Seattle, Dec. 15...waived Dec. 24 and resigned Dec. 28...contract expired March 12, 2013...signed with Chargers, April 9.

2012: Saw lone game action Dec. 23 vs. Seattle but did not record any statistics...inactive for Wild Card and Divisional Playoff games. **2011:** Began season on "Physically Unable to Perform" list while recovering from broken leg that ended 2010 season...saw action final five games and had two catches Dec. 18 at Chicago and Dec. 24 vs. San Francisco. **2010:** First NFL touchdown catch (13 yards) for 14-6 lead in 31-6 win over San Francisco in Sept. 12 season opener... 22-yard touchdown catch for Seahawks' first points of game in 23-20 win at Chicago's Soldier Field Oct. 17... career-long 63-yard touchdown catch in 36-18 win at Arizona Nov. 14...suffered broken leg while catching two-yard touchdown pass late in Dec. 12 loss at San Francisco... placed on "Reserve-Injured" list Dec. 14. **2009:** NFL debut in

Washington to face his hometown team, the Redskins, in the 2012 NFC Wild Card Playoffs. Even though Butler was inactive for the game, it was special to be at FedEx Field for a playoff game against the team he grew up rooting for.

Butler, whose given name is Vincent Deon, was a crime, law and justice major at Penn State where he took the first steps toward a career in forensic science. He's currently enrolled in PSU's



graduate program for cyber security, which Butler hopes will one day land him a job with the Department of Homeland Security.

Though Butler's birth name is Vincent, he began going by Deon after a sportswriter covering him in high school called him "Neon Deon," a nod toward former NFL All-Pro cornerback Deion Sanders. Deon, however, was not the only talented athlete in the Butler family. His brother, Lee, was a guard for the basketball team at the University of Miami (Fla.) during the 2004-05 and 2005-06 seasons.

He enjoys mystery novels, playing basketball and riding jet skis.

Sept. 13 season-opener vs. St. Louis...season-high 34 yards receiving on three catches Dec. 13 at Houston.

COLLEGE: Honorable mention All-Big Ten as redshirt sophomore in 2006...third-team Freshman All-America and Freshman All-Big Ten by Sporting News and honorable mention All-Big Ten pick...school's all-time leading receiver with 179 catches...second in school history in yards (2,771) and third in touchdown catches (22)...school record 216 yards in '06 game vs. Northwestern...set freshman school records in 2005 for season receptions (37), yards (691) and touchdowns (nine)...redshirted in 2004...played at Penn State from 2005-08...crime, law and justice major.

PERSONAL: Born in Fairfax, Va....all-state wide receiver led Hylton High School in Woodbridge, Va. to 2003 Class AAA state title...also earned all-metro, all-district and all-area honors while serving as team captain...selected to play in 2004 VHSL All-Star Game...lettered four years in basketball and as senior sprinter on track and field squad.

Regula	ar Season		Receiving		Spec. Tm			
Year	Team	G-S	NoYds.	Avg.	Long	TD	Tackles	
2009	Seattle	16-0	15-175	11.7	32	0	2	
2010	Seattle	13-8	36-385	10.7	63t	4	0	
2011	Seattle	5-0	6-51	8.5	15	0	0	
2012	Seattle	1-0	0-0	0.0	0	0	0	
Totals		35-8	57-611	10.7	63t	4	2	

Single-game Highs

Receptions — 5 (2 times) Last: at San Francisco Dec. 12, 2010 Receiving Yards — 68 at San Francisco Dec. 12, 2010 Receiving Long — 63t at Arizona Nov. 14, 2010 Receiving TDs -1 (4 times) Last: at San Francisco Dec. 12, 2010

Additional Statistics: Rushing — 2010: 1-2; Kickoff Returns — 2009: 1-16

2011 Game-By-Game Receiving											
Date	Opp.	No.	Yds	Avg.	Lg	TD	TDs				
12/01	Phi.	0	0	0.0	0	0					
12/12	STL	1	8	8.0	8	0					
12/18	at Chi	2	19	9.5	15	0					
12/24	SF	2	13	6.5	7	0					
01/01	at Ari	1	11	11.0	11	0					
	Totals	6	51	8.5	15	0					
Inactive: $11/13$ vs. Bal, $11/20$ at STL, $11/27$ vs. Was											

2010 Game-By-Game Receiving											
Date	Opp.	No.	Yds	Avg.	Lg 1	ΓD	TDs				
09/12	SF	1	13	13.0	13t	1	13				
09/19	at Den	5	50	10.0	20	0					
09/26	SD	0	0		0	0					

Date	Орр.	No.	Yds	Avg.	Lg 1	ΓD	TDs
10/03	at STL	2	20	10.0	14	0	
10/17	at Chi	4	47	11.8	22t	1	22
10/24	Агі	3	41	13.7	26	0	
10/31	at Oak	1	4	4.0	4	0	
11/07	NYG	3	5	1.7	7	0	
11/14	at Ari	4	66	16.5	63t	1	63
11/21	at NO	2	19	9.5	11	0	
11/28	KC	2	9	4.5	6	0	
12/05	Car	4	43	10.8	20	0	
12/12	at SF	5	68	13.6	43	1	2
	Totals	36	385	10.7	63t	4	
InjRe	s.: 12/19	9 vs. A	Atl., 12	/26 at	TB, 1,	/2 v	s. STI
-							

2009 Game-By-Game Receiving												
Date Opp. No. Yds Avg. Lg TD TDs												
09/13	STL	1	7	7.0	7	0						
	at SF					0						
	Chi											
	Det											
11/15	at Ari	3	26	8.7	11	0						
12/06	SF	1	32	32.0	32	0						
	at Hou											
12/20	TB	3	30	10.0	17	0						
12/27	at GB	1	15	15.0	15	0						
	Totals					0						
	tches: 1											
10/18 vs. Ari. 11/1 at Dal., 11/22 at Min.,												
11/29 at STL, 1/3 vs. Ten.												



DONALD BUTLER

Inside Linebacker 6-1, 242 4th NFL Season 4th with Chargers Draft 3 – '10 Washington Del Campo HS Fair Oaks, Calif.

Donald Butler has quickly evolved into one of San Diego's top defensive players. He was well on his way to a second-consecutive 100-tackle season in 2012 when his year was cut short by a groin injury, one that resulted in his missing four games late in the year. Despite the injury, Butler still accumulated 94 tackles, third among Chargers defenders.

Butler was one of the team's top feel-good stories in 2011. A former third-round pick from 2010 whom the Chargers traded up 12 spots to select, the Bolts were looking for big things from the former Washington Husky as a rookie. But one afternoon during an early training camp practice, Butler tore his left Achilles tendon during a pass rush drill and his rookie season ended before it began.

Butler spent all of 2010 rehabilitating and when 2011 arrived, the door of opportunity swung wide open. Butler paid

close attention and took copious notes from veteran inside linebacker Takeo Spikes, who had signed as a free agent that July. The two ended up starting side-by-side and Butler's repaired Achilles held up as he and Spikes ranked 1-2 on the team in tackles with 119 and 102, respectively. By the time the '11 season concluded, Butler had started all 16 games and he was the only Chargers defender to hang a number in every statistical defensive category.

Butler studied construction management at Washington. His mom, Janet Rice, is a single parent who has worked for the Oakland (Calif.) Housing Authority for a number of years. Her



career path is what spurred an interest in Donald in the business side of construction. For two years while he was in college, he interned with the Walsh Construction Co. in Tacoma, Wash.

TRANSACTION HISTORY: Third-round pick (79), April 23, 2010...signed July 13.

2012: AFC Defensive Player of Week after Chargers' 37-20 win at Kansas City Sept. 30...intercepted botched pointafter try after K.C. had cut deficit to 20-6 late in second quarter, and two series later, intercepted pass that skipped off arms of tight end Tony Moeaki and returned it 21 yards for touchdown and 27-6 advantage...Nov. 1 vs. Chiefs, led team with 15 tackles, including season-high 10 solos...almost single-handedly ended K.C.'s first three drives of night.. ended first with forced fumble on 3rd-and-15 that was recovered by Quentin Jammer, then ended second and third drives with tackles for no gain on consecutive 3rd-and-1 plays...inactive Games 12-14 & 16 (groin). 2011: Two tackles for loss and two quarterback hits, one of which resulted in interception by Marcus Gilchrist Oct. 2 vs. Miami...first-career interception Oct. 9 off Denver's Kyle Orton...early in Oct. 23 contest at New York Jets, stripped ball from tight end Dustin Keller after catch and returned fumble 37 yards for touch-down and 7-0 lead...season-high 11 tackles vs. Jets...season-high three tackles for loss Nov. 27 vs. Denver. **2010:** Placed on "Reserve-Injured" Aug. 31 (Achilles).

COLLEGE: Honorable mention All-America by *Sports Illustrated*, second-team All-Pac-10, co-captain and team Defensive Player of Year after career and team-high 94 tackles as senior...KING-TV's Most Improved Player on defense as junior and team's Defensive Player of Week after 2008 Washington State game...Academic All-Pac-10 in 2007...Travis Spring Most Outstanding Freshman for defense in '06...played at Washington from 2006-09...construction management and business major.

PERSONAL: Born in Sacramento, California...honorable mention All-Metro by *Sacramento Bee* at Del Campo High School in Fair Oaks, Calif.

Regular Year	Season Team	G-S	TackAsst.	Total	Sacks-Yds.	IntYds.	Long	TD	Pass Def.	Fumbles ForRec.	TFL	Special Teams Tackles
2010	San Diego		Reserve-Injured		Suchs Tus.		Long		D C	ron nee.		idenies
2011	San Diego	16-16	78-24	102	2-17	1-2	2	0	1	2-1	10	1
2012	San Diego	12-12	56-38	94	3-12	1-21	21t	1	5	1-0	8	0
	Totals	28-28	134-62	196	5-29	2-23	21t	1	6	3-1	18	1

Single-game Highs

Tackles — 16 vs. Atlanta Sept. 23, 2012

Sacks — 1 (5 times) Last: at New York Jets Dec. 23, 2012

Interceptions — 1 (2 times) Last: at Kansas City Sept. 30, 2012 Interception Return Long — 21t at Kansas City Sept. 30, 2012



JEROMEY CLARY

Guard-Tackle 6-6, 320 7th NFL Season 8th with Chargers Draft 6A - '06 Kansas State Mansfield HS Mansfield, Tex.

The second-longest tenured player on the Chargers' offensive line, Jeromey Clary switched from tackle to guard in 2013 and he has excelled.

Clary started 14 games in 2012 and 46 of the last 48 games at right tackle, but with the arrival of top draft choice D.J. Fluker, the coaches have asked Clary to slide over to guard and serve as a mentor for the rookie right tackle.

Clary was the Chargers' winner of the Ed Block Courage Award in 2010 after recovering from a serious ankle injury in 2009 that required surgery. He came back from the injury and played every snap during the 2010 and '11 seasons and in July 2011, the Chargers rewarded him with a new four-year contract.

Clary became a starter late in the 2007 season. A reserve for most of the year, the coaches inserted him into the starting lineup at right tackle in early December to give the team's

TRANSACTION HISTORY: Sixth-round pick by Chargers (187), April 30, 2006...signed July 25, 2006...waived Sept. 2, and re-signed to practice squad, Sept. 4...re-signed one-year contracts Jan. 16, 2007, March 25, 2008, March 16, 2009 and April 15, 2010...signed July 30, 2011.

2012: Helped Chargers rush for season-high 148 yards and two touchdowns in Sept. 16 win over Tennessee...injured knee on third play of Cincinnati game Dec. 2 and inactive for games Dec. 9 at Pittsburgh and Dec. 16 vs. Carolina... returned to starting lineup for Dec. 23 win at New York Jets. **2011:** Joined Nick Hardwick as only linemen to start all 16 games...pitched in toward season-high 206-yard rushing day Oct. 9 at Denver...part of offensive line that earned **Madden Protectors Award** after not allowing any sacks in 26 pass plays and helping to block for 153 rush yards and touchdown in season-ending win at Oakland. 2010: Offensive line blocked for 180 yards rushing and allowed just one sack in 22 pass plays in 41-10 win vs. Arizona Oct. 3...entire offensive line earned **Madden Most Valuable Protectors Award** after season-high 207-yard rushing performance in 31-0 win Dec. 12 vs. Kansas City. 2009: Game Ball from coaches after 135-yard rush game with no sacks allowed Oct. 25 at Kansas City... Game Ball Nov. 22 in Denver... blocked for season-high 203 yards rushing and allowed no sacks before leaving game late with ankle injury...placed on "Reserve-Injured" Nov. 25. 2008: Offensive line allowed no sacks in 306-yard, three-touchdown passing game Oct. 12 vs. New England...in fourth quarter Dec. 14 at Kansas City, line gave Philip Rivers time to go 19 of 25 with two touchstruggling running game a spark. Over the final five games, the Chargers rushed for 880 yards, scored eight touchdowns and went 5-0. Clary's ascencion into the starting lineup helped the Bolts capture the AFC West title en route to a berth in the AFC Championship Game.

Clary has now spent the better part of the last five full seasons in the Chargers' starting-11. During that time, the Bolts have averaged 1,657 rushing yards per season and scored 68 rushing touchdowns. Furthermore, Clary and his mates along the offensive line have given Philip Rivers time to pass for more than 3,500 yards and 25 touchdowns in each of those five seasons.

Clary and his wife, Breanna, have two sons, Cannon and JJ. Clary likes country music. His favorite artist is The Zac Brown Band. His hobbies include golf and spending time with his family at San Diego's beaches and amusement parks.

downs for 22-21 win after trailing 21-10...blocked for team-record 289 rush yards in AFC West-clinching win over Denver Dec. 28...previous mark of 287 set in 1963...offensive line keyed 167-yard rush night in Jan. 5 Wild Card Playoff win vs. Indianapolis...Bolts scored game-tying field goal late in fourth quarter and game-winning touchdown on 22yard run in overtime. 2007: First-career start in Lambeau Field at right tackle Week 3...moved into starting lineup Dec. 2 at Kansas City and had key role in 191-yard rushing day as Bolts broke 10-10 tie at half with rushing touchdowns of 31 and 28 yards...blocked for 274-yard rush game vs. Detroit Dec. 16, second in team history...also allowed no sacks vs. Lions...offensive line allowed one sack in 31 pass plays in Wild Card win over Tennessee Jan. 6...no sacks allowed in Jan. 13 Divisional Playoff win at Indianapolis... offensive line had perfect blocks as Billy Volek scored gamewinning touchdown on one-yard quarterback sneak. 2006: Spent entire season on practice squad.

COLLEGE: Second-team All-Big 12 as junior and senior... 2006 East-West Shrine Game invitee...three-time (2003-05) Academic All-Big 12...K-State Lineman of Year as junior and senior...Lifter of Year, Scholar-Athlete of Year and Paul Coffman Award for outstanding leadership, attitude and improvement as senior, and team's Outstanding Offensive Lineman... played at Kansas State from 2002-05...psychology degree.

PERSONAL: Born in Norfolk, Neb....all-region, all-area, all-district and academic all-state at Mansfield (Texas) High... Offensive MVP as senior...Coca-Cola All-Star Game invitee.

Games Played-Started: 2007 (16-6, San Diego); **2008** (16-16, San Diego); **2009** (10-10, San Diego); **2010** (16-16, San Diego); **2011** (16-16, San Diego); **2012** (14-14, San Diego); **70tal** (88-78).

Postseason Games Played-Started: 2007 (3-3, San Diego); 2008 (2-2, San Diego); Total (5-5).

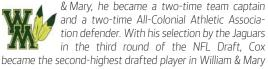


DEREK COX

Cornerback 6-1, 195 5th NFL Season 1st with Chargers UFA (Jacksonville) – '13 William & Mary Rose HS Greenville, N.C.

The Chargers made a key signing during the early stages of March's free agency period with the addition of former Jacksonville Jaguars cornerback Derek Cox to a four-year deal. A third-round pick of the Jaguars in 2009, Cox racked up a team-leading 12 interceptions over the last four seasons (2009-12), more than double the total of the Jaguars' next-closest defender.

A native of Greenville, N.C., Cox was a state champion football and baseball player at Rose High School. At William



became the second-highest drafted player in William & Mary history. He's the first former Tribesman to play for the Chargers since kicker Steve Christie (2001-03).

As a rookie, Cox didn't wait long to make an impression on Jaguars fans. On the first possession of his first-career game in the 2009 season opener, Cox intercepted then-Indianapolis quarterback Peyton Manning in the end zone, and on the second possession of the game, he recovered a fumble by running back Joseph Addai. Cox was only the second Jacksonville rookie to open the season as the team's starting cornerback and he started all 16 games, leading the team with four picks. As a second-year player in 2010, Cox was limited to 13 games and 11 starts, but again led the squad with four interceptions. He appeared in just six games in 2011, but returned to start 12 of 12 games played in 2012 and once again led the Jaguars with four interceptions.

Cox has a fraternal twin sister, Shannon, a brother, Travis, who played football at East Carolina and two other siblings,

a teammate of Derek's in Jacksonville. Cox's parents have been married for 44 years and still reside in Greenville. His mom, Claudette, is a retired school teacher, and his father, Lyman, still runs his own construction and renovations business.

In Jacksonville, Cox was one of the Jaguars' most-active players in the community. A member of the Ebony Expression Gospel Choir, he recorded a public service announcement for the Jacksonville Children's Chorus to encourage kids to get

sister, Alisha, and oldest brother, Lyman. Travis' teammate at

ECU was former Jaguars quarterback David Garrard, who was

In Jacksonville, Cox was one of the Jaguars most-active players in the community. A member of the Ebony Expression Gospel Choir, he recorded a public service announcement for the Jacksonville Children's Chorus to encourage kids to get involved in chorus, and he served as a spokesperson for the Jacksonville Food Bank. Cox also supported causes and events that dealt with homelessness, prostate cancer awareness, and the prevention of teen pregnancy and HIV/AIDS. Earlier this year, he was invited to speak about teamwork and leadership at the FBI's office in Jacksonville as part of Black History Month.

Cox and the former Julie Dewberry were married this in July in Charlottesville, Virginia. They met in college. Dewberry graduated from the George Mason University School of Law while Cox was beginning his NFL career with the Jaguars. They both enjoy music and Dewberry taught Cox to play the piano. The couple owns two dogs, a Yorkshire Terrier named Rambo and a Rottweiler puppy named George.

Cox, who collects and enjoys reading self-help and self-improvement books, envisions a career in business after his NFL playing days come to an end. In February 2013, he participated in the NFL's Business Management and Entrepreneurial Program at the Wharton School of the University of Pennsylvania.

TRANSACTION HISTORY: Third-round pick (73) by Jacksonville, April 26, 2009...signed four-year contract with Jaguars, July 31...contract expired March 12, 2013...signed with Chargers, March 15.

2012: Inactive Weeks 1-2 (hamstring)...interception and team-high three passes defensed vs. Chicago's Jay Cutler Oct. 7...interception Oct. 21 at Oakland to become 11th Jaquar with picks in consecutive games...inactive Oct. 28 at Green Bay (back)...outstanding all-around effort Nov. 18 at Houston with interception in overtime, season-high 15 tackles, including 14 unassisted, and two passes defensed... injured hamstring Nov. 25 vs. Tennessee and inactive Dec. 2 at Buffalo... first-career forced fumble Dec. 9 vs. New York Jets...team-high three passes defensed and interception off Tom Brady Dec. 23 vs. New England. **2011:** Injured ribs in Sept. 11 season-opener vs. Tennessee and inactive Sept. 18 at New York Jets...missed games 4-6 (groin)...season-ending knee injury Nov. 20 at Cleveland and placed on "Reserve-Injured" list Nov. 25. 2010: Career-high two interceptions off Dallas' Jon Kitna Oct. 31...tied team record and first Jaquars player since 2006 with two picks in game...seasonhigh nine tackles Nov. 21 at Cleveland...interceptions off Tennessee's Kerry Collins Dec. 5 and Washington's Rex Grossman Dec. 26. 2009: End zone interception off Indianapolis' Peyton Manning during first series of first NFL game Sept. 13...closed out second series by recovering Joseph Addai fumble...interceptions Oct. 4 vs. Tennessee, Dec. 13 vs. Miami and Jan. 3 at Cleveland

COLLEGE: Second-team All-Colonial Athletic Association pick as senior and third-team as junior...two-time team captain...2008-09 president of school's student-athlete advisory council...recipient of 2008 Leadership Award from Alpha Kappa Alpha sorority...four return touchdowns as senior (two interception and two punt returns)...finished career with 172 tackles and nine interceptions...redshirted in 2004...played at William & Mary from 2005-08...marketing degree.

PERSONAL: Born in Greenville, N.C....helped Rose High School in Greenville to 2003 4-A state title as DB, WR, PR and KR...returned five punts and one kickoff for touchdowns as senior...10 interceptions as junior...center fielder on school's state champion baseball team.

Regular Season **Fumbles Special Teams** Pass Tackles Year Team G-S Tack.-Asst. Total Sacks-Yds. Int.-Yds. Long TD Def. For.-Rec. TFL 2009 Jacksonville 16-16 56-20 0-0 0 0 76 4-6 0-1 2010 13-11 36-16 52 0-0 4-14 0 9 0-0 Jacksonville 14 1 1 2011 Jacksonville 6-6 12-4 16 0-0 0-0 0 0 10 0-00 0 2012 Jacksonville 12-11 49-10 59 0-0 4-18 16 0 16 1-0 3 0 47-44 153-50 203 12-38 47 1-1 Totals Ω - Ω 16 \cap

Single-game Highs

Tackles — 15 at Houston Nov. 18, 2012 Interceptions — 2 at Dallas Oct. 31, 2010 Interception Return Long — 16 at Houston Nov. 18, 2012



53

PHILLIP DILLARD

Inside Linebacker 6-2, 250 2nd NFL Season 2nd with Chargers Free Agent – '12 Nebraska Jenks Jenks, Okla.

VETERANS & RETURNING PLAYERS

Late last season the Chargers signed Dillard to their practice squad and the former fourth-round pick of the New York Giants will have a chance to showcase his skills as he competes for a roster spot in 2012.

Dillard, whose brother, Gabe Lynn, is a starting cornerback at the University of Oklahoma, played for the Sooners' longtime rival, the University of Nebraska where he was a second-team all-conference pick as a senior in 2009. He finished that '09 season with a career-high 83 tackles, second on the team and just two behind Ndamukong Suh, who went on to become the

second overall pick in the 2010 NFL Draft by the Detroit Lions.

Dillard played in seven games for the Giants as a rookie and was mostly relegated to special teams. After being released in 2011, he spent time on the Carolina Panthers' practice squad and in 2012, he played for the UFL's Omaha Nighthawks.

Dillard patterned his game after recently retired Baltimore Ravens All-Pro linebacker Ray Lewis and he wore Lewis' No. 52 while a collegian at Nebraska.

A sociology major in college, Dillard has aspirations of a post-football career in law enforcement.

TRANSACTION HISTORY: Fourth-round pick by New York Giants (115), April 24, 2010...signed June 23...waived Sept. 3, 2011...signed to Carolina's practice squad, Nov. 8...re-signed with Panthers Jan. 3, 2012...waived May 11...signed to Chargers' practice squad, Dec. 13...released Dec. 14...re-signed to practice squad Dec. 19...re-signed with Chargers, Dec. 31.

2012: Played for UFL's Omaha Nighthawks. **2011:** Spent final eight weeks of season on Carolina's practice squad. **2010:** Played in seven games and tallied four special teams tackles.

COLLEGE: Second-team All-Big 12 as senior in 2009 after career-high 83 tackles...received team's Tom Novak Award

for courage and determination despite all odds in '09...keyed 10-3 win over rival Oklahoma in 2009 with sack and drive-killing interception...finished career with 173 total tackles, 3.5 sacks, 15 tackles for loss and six passes defensed...medical redshirt in 2006 due to torn ACL...played at Nebraska in 2005 and from 2007-09...sociology major.

PERSONAL: Born in Paola, Kansas...two-time all-state line-backer at Jenks (Okla.) High School...led team to Class 6A state runner-up finish as senior in 2004...named Jim Thorpe Association Oklahoma Defensive Player of Year as junior in '03...invited to play in 2005 U.S. Army All-American Game in San Antonio prior to enrolling at Nebraska.

Regular	Season								Pass	Fumbles		Special Teams
Year	Team	G-S	TackAsst.	Total	Sacks-Yds.	IntYds.	Long	TD	Def.	ForRec.	TFL	Tackles
2010	New York Giants	7-0	0-0	Ω	0-0	0-0	ñ	Ω	Ω	0-0	Ω	4



BRANDYN DOMBROWSKI

Guard 6-5, 323 4th NFL Season 6th with Chargers Free Agent - '08 San Diego State Green Valley HS Las Vegas, Nev.

A former undrafted free agent from San Diego State who's been with the team since 2008, Dombrowski battled a foot injury that kept him from the field last season.

Now recovered, the versatile Dombrowski will look to earn a spot on the offensive line. His versatility will be key as he's taken snaps with the Bolts at right guard, right tackle and left tackle.

Dombrowski's father, Ken, is a former defensive tackle who played for the CFL's Hamilton

Tiger Cats and Calgary Stampeders, and the USFL's Pittsburgh Maulers.

Dombrowski has lent his personal time to support efforts that benefit the local military, specifically the Marine Corps-Law Enforcement Foundation (MCLEF) and the Armed Forces YMCA. He also hosted a fundraiser to help the Pop Warner youth football team in the San Diego suburb of Alpine to purchase new helmets for their teams.

TRANSACTION HISTORY: Signed two-year contract, May 2, 2008...waived Aug. 30 and re-signed to practice squad, Sept. 1...signed two-year contract with Chargers, Jan. 26, 2009 and one-year contracts, July 30, 2011 and April 13, 2012... due to reserve list, 2012 contract rolls over to 2013.

2012: Spent season on "Reserve-Non-Football Illness due to foot ailment. **2011:** Spelled Marcus McNeill at left tackle when he was injured early in Nov. 10 contest against Oakland...also started Nov. 20 at Chicago and Nov. 27 vs. Denver at left tackle for McNeill...inactive Dec. 5 at Jacksonville. **2010:** Started Weeks 1-5 at left tackle. **2009:** Started Weeks 2-3 at right guard for injured Louis Vasquez...started Weeks 11-16 and Wild Card at right tackle for injured Jeromey Clary...first-career

road start at right tackle at Cleveland Dec. 6...in third quarter, replaced injured McNeill at left tackle and threw key block to open hole for 31-yard touchdown run by Darren Sproles on first play...**Game Ball** Dec. 25 at Tennessee as offensive line allowed just one sack in 29 pass plays and blocked for 166 rush yards. **2008:** Spent season on practice squad.

COLLEGE: Started 35 games in four seasons at right and left guard...redshirted in 2003...played at San Diego State from 2004-07...majored in criminal justice.

PERSONAL: Born in Buffalo, N.Y...prepped at Chaparral High in Las Vegas and Green Valley High in Henderson, Nev. as senior...team's outstanding offensive lineman as senior.

Games Played-Started: 2009 (16-8, San Diego); 2010 (16-5, San Diego); 2011 (15-2, San Diego); Total (47-15).

Postseason Games Played-Started: 2009 (1-1, San Diego).

CHARGERS OVERTIME GAMES 14-20 overall (.412) Opponent W-L W-L Date Score Toss Date Opponent Score Toss 10/12/75 L.A. Rams 10-13 W 10/15/00 at Buffalo 24-27 L L 11/30/75 at Denver L 10-13 L 11/27/05 at Washington W 23-17 W 12/05/76 San Francisco W 13-7 W 10/14/01 at New England L 26-29 W 11/12/78 Kansas City W 29-23 12/02/01 at Seattle L 10-13 L 09/14/80 Oakland W 30-24 10/20/02 at Oakland 27-21 L W W 27-24 11/20/80 at Miami W 11/17/02 San Francisco 20-17 W W W 10/25/81 17-20 30-27 at Chicago 12/01/02 Denver L L W L L 01/02/82 at Miami* W 41-38 12/29/02 28-31 W Seattle L 09/25/83 Cleveland 24-30 09/28/03 at Oakland 31-34 W 11/18/84 Miami W 34-28 W 12/26/04 at Indianapolis L 31-34 L 01/08/05 N.Y. Jets^ L.A. Raiders 11/10/85 W 40-34 W L 17-20 W 24-30 at Denver 12/09/07 at Tennessee W 11/17/85 L W 23-17 W 11/20/86 L.A. Raiders 31-37 L 01/03/09 Indianapolis^ W 23-17 \// 11/01/87 Cleveland W 27-24 10/31/11 at Kansas City L 20-23 W L 11/25/90 Seattle L 10-13 W 11/27/11 Denver L 13-16 10/20/91 Cleveland L 24-30 W 11/25/12 Baltimore L 13-16 W 12/08/91 at Kansas City L 17-20 L ^ AFC Wild Card Playoff * AFC Divisional Playoff 10/09/95 at Kansas City 23-29 L The team that has won the toss has won on the first pos-11/21/99 Chicago 20-23 L session 11 times. San Diego has won six of those.



KING DUNLAP

Tackle 6-9, 330 6th NFL Season 1st with Chargers UFA (Philadelphia) - '13 Auburn Brentwood Academy Brentwood, Tenn.

In March, the Chargers landed one of the NFL's biggest free agents, literally, when they signed 6-9, 330-pound tackle, King Dunlap, to a two-year contract.

The former Philadelphia Eagle spent the majority of his first five seasons as a reserve before moving into the starting lineup in 2012, opening 12 games for the Eagles.

Dunlap's father, King Dunlap IV, is a former defensive tackle who played collegiately at Tennessee State before the Baltimore



Colts picked him in the fifth round of the 1969 NFL Draft. His mother, Robin, is a former track star who also competed at Tennessee State, while his younger sister, Victo-

ria, is a starting forward for the WNBA's Seattle Storm. Victoria

also played collegiately at Kentucky where she was an All-America and the SEC Player of the Year who also competed in the high jump for the Wildcats' track and field team.

Dunlap, who loves roller coasters, finds the only downside to being 6-9 is that he's too tall to ride most of them. He hit his big growth spurt in the eighth grade, going from 5-11 to 6-5. He played middle linebacker as a youth before shifting to the defensive line and ultimately to the offensive line.

Dunlap, whose full name, King David Dunlap V, was derived from the Bible's King David, has two sons, King VI and Jaylen, and a daughter, Kayla. Lifelong friend and former University of Alabama linebacker, Darren Mustin, is the godfather to son, King Dunlap VI.

TRANSACTION HISTORY: Seventh-round pick (230) by Philadelphia, April 27, 2008...signed June 17...contract expired March 13, 2012...re-signed April 4...contract expired March 12, 2013...signed with Chargers, March 14.


2012: Started Games 1-2, 7-8 and 10-16 at left tackle... injured hamstring Sept. 16 vs. Baltimore and inactive for Arizona (Sept. 23) and New York Giants (Sept. 30) games... played but did not start Games 5-6...started Week 9 vs. Dallas at right tackle...starting LT during Eagles' season-high rush totals of 221 yards at New Orleans and 204 yards at Carolina...helped pass protect as starting LT during Dec. 9 win at Tampa Bay when Eagles passed for season-high 381 yards. **2011:** Blocked 45-yard field goal attempt by San Francisco's David Akers Oct. 2...started at left tackle Oct. 9 at Buffalo... inactive Oct. 16 vs. Washington (back)...first-career start at left guard Nov. 13 vs. Arizona...joined Jonathan Ogden (Baltimore, 1996) and Ben Jefferson (Cleveland, 1990) as tallest NFL players to ever line up at guard (per Stats, Inc.)...inactive for New York Giants (Nov.

20) and New England (Nov. 27) games (concussion). **2010:** First-career NFL start at left tackle for injured Jason Peters Oct. 17 vs. Atlanta...inactive for Indianapolis (Nov. 7) and Washington games (Nov. 15) with knee injury...first NFL start at right tackle for injured Winston Justice Dec. 12 at Dallas. **2009:** First NFL game played Sept. 13 at Carolina...took over Oct. 18 vs. Oakland at left tackle for injured Peters. **2008:** Placed on "Reserve-Injured" Aug. 30 with ankle injury and missed season.

COLLEGE: Played in 48 games during career with 20 starts... starting left tackle as junior and senior...SEC Lineman of Week following 2006 game vs. Tulane...redshirted in 2003...played at Auburn from 2004-07...earned degree in adult education.

PERSONAL: Born in Nashville, Tennessee...Mr. Football Lineman of Year and all-state choice as two-way lineman as senior at Brentwood (Tenn.) Academy...led school to Division II Class 3A title game as senior...lettered in basketball.

Games Played-Started: 2008 ("Reserve-Injured", Philadelphia); 2009 (12-0, Philadelphia); 2010 (14-5, Philadelphia); 2011 (12-2, Philadelphia); 2012 (14-12, Philadelphia); Total (52-19).



LARRY ENGLISH

Outside Linebacker 6-2, 255 5th NFL Season 5th with Chargers Draft 1 – '09 Northern Illinois Marmion Military Academy Aurora, Ill.

The Chargers' first-round pick from the 2009 NFL Draft is looking toward taking another step forward in his pro career.

English played in 14 games last season, the most he's appeared in since his rookie year. He played in all 16 games with two starts in 2009, but he was limited to just 13 games and two starts during the 2010-11 seasons while struggling to recover from a broken foot.

As a collegian at Northern Illinois, English was a two-time winner of the Vern Smith Leadership Award as the top player in the Mid-American Conference. He became only the second defensive player in MAC history to win the award once, and more impressively, he became only the fourth player ever to win it twice. English left Northern Illinois as the school's all-time leader in sacks (31.5) and tackles for loss (63). An honor roll student, he was also one of only 30 students nationwide to be

nominated to receive the Lowe's Senior CLASS Award for excellence in Classroom, Character, Community and Competition.

English has battled asthma since early childhood. As an adult, it has steered him toward a partnership with the American Lung Association and his LEAD (Leading Education to Athletes for their Dreams) Foundation, which he created with the help of his mother, Susan. English has hosted a number of events and programs, including a benefit concert and all-star gala in San Diego, a football camp and a one-on-one reading and mentorship program in his hometown of Aurora, Ill. English also helped create a program called Open Airways that helps schools diagnose asthma in students.

English's uncle, Charles Richardson, lettered as fullback at Wisconsin in 1972.

TRANSACTION HISTORY: First-round pick (16), April 25, 2009...signed Aug. 2.

2012: Shared sack with Donald Butler during Sept. 30 win at Kansas City...six-yard sack during Bolts' Dec. 23 win at New York Jets...inactive Nov. 1 vs. Kansas City and Nov. 25 vs. Baltimore. **2011:** Career-high two sacks in Oct. 2 win over Miami ...broke foot Oct. 23 at New York Jets...placed on "Reservelnjured" Oct. 26. **2010:** Career-high 1.5 sacks and two tackles for loss in 31-0 win over Kansas City Dec. 12. **2009:** First-career sacks in back-to-back games vs. Pittsburgh and Denver, Oct. 4 and 19...**Game Ball** after season-high seven tackles and six quarterback hits vs. Washington Jan. 3.

COLLEGE: Three-time first-team All-Mid-American Confer-

ence...MAC Player of Week vs. Tennessee and Kent State in 2008...MAC and team-leading 10.5 sacks as junior to rank 11th in nation, including school-record five sacks vs. Idaho... tied school record with 12 sacks and set school mark with four forced fumbles as soph...also set school record with six tackles for loss in '06 game vs. Temple...played in 50 games with 47 starts at defensive end...finished career with 237 tackles, 63 tackles for loss, 31.5 sacks, eight forced fumbles and four fumble recoveries...medical redshirt in 2004...played at Northern Illinois from 2005-08...honor roll student major-ed in liberal arts and sciences.

PERSONAL: Born in Aurora, Ill....highly-decorated line-backer and fullback at Marmion Military Academy in Aurora...lettered in basketball and track (discus).

Regular Year 2009	Season Team San Diego	G-S 16-2	TackAsst. 23-11	Total 34	Sacks-Yds. 2-8	IntYds. 0-0	Long ()	TD 0	Pass Def.	Fumbles ForRec.	TFL 3	Special Teams Tackles
2010	San Diego	8-2	7-4	11	3-28	0-0	0	0	0	0-0	4	5
2011	San Diego	5-0	5-2	7	2-10	0-0	0	0	0	0-0	2	0
2012	San Diego	14-0	5-6	11	1.5-9.5	0-0	0	0	0	0-1	2	1
	Totals	43-4	40-23	63	8.5-55.5	0-0	0	0	0	1-2	11	9
Postsea	son								Pass	Fumbles		Special Teams
Year	Team	G-S	TackAsst.	Total	Sacks-Yds.	IntYds.	Long	TD	Def.	ForRec.	TFL	Tackles
2009	San Diego	1-0	0-1	1	0-0	0-0	0	0	0	0-0	0	1

Single-game Highs

Tackles — 7 vs. Washington Jan. 3, 2010 Sacks — 2 vs. Miami Oct. 2, 2011



MALCOM FLOYD

Wide Receiver 6-5, 225 8th NFL Season 10th with Chargers Free Agent - '04 Wyoming River City HS Sacramento, Calif.

The veteran member of the Chargers' receiving corps, Floyd is the team's reigning Offensive Player of the Year.

Floyd was on his way to a 1,000-yard season in 2012 when his campaign was cut short by two games as result of an ankle injury. He still managed to lead the team with a career-high 56 catches and score five touchdowns.

He'll again pair with Danario Alexander to give the Chargers a formidable pair of six-foot-five field stretchers in San Diego's new offense headed up by Offensive Coordinator Ken Whisenhunt and Head Coach Mike McCoy.

The Chargers love Floyd's big-play ability and in September 2012, just days after the team's third game of the year, he signed a three-year contract extension that goes through the 2015 season and will most likely allow him to finish his career in Lightning Bolts.

A mainstay in the Chargers' offensive lineup since 2008, Floyd's totals the last five seasons include 208 catches for 3,628 yards and 21 touchdowns. His 17.4 yards per catch average during the most-recent five-year stretch is the third-highest in the NFL. Only Vincent Jackson (18.3) and DeSean Jackson (17.5) have averaged more yards per catch during that time.

Floyd performed a rather impressive feat in 2011 when 41 of his 43 catches went for first downs. The 95.3 percent clip was the second-highest in NFL history (min. 32 catches). Only Henry Ellard, who totaled 71 first downs on 74 catches (95.9%) for the Washington Redskins in 1994, posted a high-

TRANSACTION HISTORY: Signed with Chargers, April 30, 2004...waived Sept. 5 and signed to practice squad Sept. 7, 2004...signed to active roster Dec. 11, 2004...waived Sept. 3, 2005 and re-signed to practice squad Sept. 5, 2005...signed to active roster Dec. 7, 2005...signed one-year contracts March 7, 2007, March 25, 2008, May 15, 2009 and June 8, 2010...agreed to two-year contract, Aug. 6, 2011...signed three-year contract extension through 2015, Sept. 26, 2012.

2012: Rodney Culver Memorial Award as team's Offensive Player of Year...six yard touchdown catch for 10-3 second-quarter lead in Monday Night Football season-opener in Oakland...also made spinning 23-yard catch against sideline during TD drive and had game-long 25-yard catch in fourth quarter...game and season-high 109 yards Sept. 16 vs. Tennessee...set up first touchdown of game with 27yard catch followed by 14-yarder on 3rd-and-8...later added catches of 22 and 16 yards during touchdown drive that put Bolts up 24-3...went over 100 yards on 19-yard catch during TD drive that put Bolts up 31-10...second 100-yard game of season (108) on Sunday Night Football Oct. 7 at New Orleans...set up Chargers' first touchdown of night with 39-yard catch followed by 32-yarder on 3rd-and-9...also helped set up field goal by drawing 25-yard pass interference penalty to six-yard line...13-yard touchdown catch in fourth quarter gave Bolts 17-6 lead over Kansas City in Nov. 1 win...three-yard touchdown catch capped 17play drive for 20-3 lead in third quarter during Dec. 9 win at Pittsburgh. 2011: Sept. 18 at New England had two long third-down catches (23 and 36 yards) to set up early touchdown, but injured hip while making second catch and left er percentage. Floyd's first 23 catches of the season all went for first downs and his first catch that didn't result in a first down wasn't until Dec. 11. Floyd finished 2011 with a careerhigh 856 yards and a career-best 19.9-yard average, which was the highest in the league among players with more than 800 yards receiving. It was also the ninth highest average in team history among players with at least 40 catches.

An undrafted free agent from a heralded class in 2004, Floyd is one of the team's most popular players. He's a second generation NFL wide receiver who followed in the footsteps of his older brother, Malcolm, who played wide receiver for the Houston Oilers, Tennessee Titans and St. Louis Rams in the mid '90s. The elder Floyd is currently the head football coach at C.K. McClatchy High School in Sacramento, Calif.

Floyd's mother, Leataata, still resides in Sacramento where she volunteers as a mentor, tutor, counselor and ambassador, who teaches Polynesian dancing after school each day at one of the poorest schools in the city. In 2012, the Sacramento School District paid tribute to Floyd by changing the name of the school where she has given so much of her time from Jedediah Smith Elementary to Leataata Floyd Elementary.

Floyd and his wife, Daphne, have two sons, Maiu and Malc. In his spare time, Malcom enjoys playing basketball and spending time grilling out with his family. An all-conference hoopster in high school, Floyd's team won the school's intramural championship while he was an undergrad at Wyoming.

contest...100 yards on three catches Oct. 9 at Denver...closed out first half with 42-yard touchdown catch for 23-10 lead...late fourth quarter 38-yard catch on 3rdand-10 set up field goal for 29-24 lead...reinjured hip Oct. 31 at Kansas City and inactive next four games... returned to starting lineup Dec. 5 at Jacksonville and caught seasonlong 52-yard touchdown pass in third quarter en route to 108-yard night...14-yard catch on 2nd-and-18 Dec. 11 vs. Buffalo was first of year that didn't go for first down, ending streak of 23 straight first-down catches to open season...capped year with 127-yard performance, including 43yard touchdown, catch in 38-26 win at Oakland. 2010: Season-long touchdown catch (54 yards) in 38-13 win vs. Jacksonville Sept. 19...career-high 213 yards Oct. 10 at Oakland...fourth-best single-game performance in team history and best since 1985...team-record 154 yards in first half... effort included 41-yard touchdown catch...injured hamstring Oct. 17 at St. Louis and inactive next three games...reinjured hamstring and inactive Weeks 14-15...first-career multi-TD game (17 and 9 yards) in Dec. 12 win vs. Kansas City...41-yard catch, despite pass interference, led to field goal in 33-28 win at Denver Jan. 2. 2009: 24-yard catch on 3rd-and-12 and 38-yard pass interference penalty drawn three plays later helped Chargers to 7-3 lead in key win Dec. 13 at Dallas... **Game Ball** after Christmas Night game in Tennessee...52-yard touchdown catch in second quarter called back by penalty away from play...in third quarter, drew pass interference in end zone to set up touchdown on next play...later in third quarter, 21-yard catch on 3rd-and-13 led to touchdown for 35-10 lead... **Game Ball** after 140 yards on nine catches vs. Washington Jan. 3...included six-yard catch on 4th down to sustain touchdown drive and 50-yarder during field goal

march. 2008: Season-long 49-yard touchdown catch Week 6 NBC Sunday Night Football game vs. New England... Chargers Alumni Offensive Player of Month (November)...Dec. 14 at Kansas City, helped Chargers overcome 21-10 fourthquarter deficit...started comeback with four-yard touchdown catch with 1:13 remaining...during drive, had all five of his catches in game (67 yards)... diagnosed with collapsed lung following game and spent night in hospital before being inactive Weeks 15-16 and Wild Card Playoffs vs. Indianapolis Jan. 5. 2006: Chargers Alumni Player of Week after seasonlong 46-yard touchdown catch in third quarter of 49-41 win at Cincinnati Nov. 12...first-career 100-yard game (109 yards) at Bengals...late fourth quarter 12-yard tiptoe catch along boundary on 3rd-and-9 kept touchdown drive alive for final

points in win...inactive Week 13 at Denver (ankle) and placed on injured-reserve Dec. 14. 2005: Practice squad Weeks 1-12 and inactive Weeks 13-16. 2004: First-career touchdown catch (13 yards) from Philip Rivers Jan. 2 vs. Kansas City...was also Rivers' first touchdown pass.

COLLEGE: Honorable mention All-Mountain West Conference as senior...first-team All-MWC as soph...186 career catches for 2,411 yards and 14 touchdowns...redshirted in 1999...played at Wyoming from 2000-03...health sciences major.

PERSONAL: Born in Sacramento, Calif....all metro and offensive MVP of league at River City High in Sacramento... first-team all-league in basketball.

Receiv	ring	R	egular Seasor	1		S	pecial Teams		Postseason			
Year	Team	G-S	NoYds.	Avg.	Long	TD	Tackles	G-S	NoYds.	Avg.	Long	TD
2004	San Diego	4-2	3-49	16.3	27	1	0	1-0	0-0	0.0	0	0
2005	San Diego	0-0	0-0	0.0	0	0	0	n/a				
2006	San Diego	12-0	15-210	14.0	46t	3	1	n/a				
2007	San Diego	6-1	7-97	13.9	25	0	0	n/a				
2008	San Diego	13-2	27-465	17.2	49t	4	3	1-0	0-0	0.0	0	0
2009	San Diego	16-9	45-776	17.5	53	1	1	1-1	3-30	10.0	19	0
2010	San Diego	11-9	37-717	19.4	55	6	0	n/a				
2011	San Diego	12-9	43-856	19.9	52t	5	0	n/a				
2012	San Diego	14-14	56-814	14.5	39	5	0	n/a				
	Totals	88-46	233-3,984	17.1	55	25	5	3-1	3-30	10.0	19	0

Single-game Highs

Receptions — 9 vs. Washington Jan. 3, 2010 Receiving Yards — 213 at Oakland Oct. 10, 2010 Receiving Long — 55 at Oakland Oct. 10, 2010

Receiving TDs — 2 vs. Kansas City Dec. 12, 2010 Receiving Long TD — 54t vs. Jacksonville Sept. 19, 2010

2012 0	2012 Game-By-Game Receiving							
Date	Opp. N	۷o.	Yds	Avg.	Lg '	TD	TDs	
09/10	at Oak*	4	66	16.5	25	1	6	
09/16	Ten*	6	109	18.2	27	0		
09/23	Atl*	3	52	17.3	28	0		
	at KC*			11.5	21	0		
10/07	at NO*	5	108	21.6	39	0		
10/15	Den*	5	60	12.0	25	0		
10/28	at Cle*	4	43	10.8	14	0		
11/01	KC*	4	48	12.0	16	1	13	
11/11	at TB*	6	63	10.5	22	1	3	
11/18	at Den*	4	67	16.8	38	0		
11/25	Bal*	4	65	16.3	21t	1	21	
12/02	Cin*	4	61	15.3	24	0		
12/09	at Pit*	3	10	3.3	4	1	3	
12/16	Car*	2	39	19.5	30	0		
12/23	at NYJ	F	eserve	e-Injure	ed			
12/30	Oak	F	eserve	e-Injure	ed .			
	Totals	56	814	14.5	39	5		

2011 G	iame-By-	Gai	me Red	eiving	ı				
Date	Opp. N	ο.	Yds	Avg.	Lg 1	ΓD	TDs		
09/11	Min*	3	45	15.0	16	0			
09/18		2	59	29.5	36	0			
09/25	KC	2	28	14.0	17	0			
10/02	Mia*	2	26	13.0	15	0			
10/09	at Den*	3	100	33.3	42t	1	42		
	at NYJ*	2	36	18.0	28	0			
10/31	at KC	5	107	21.4	39	0			
12/05	at Jac*	4	108	27.0	52t	1	52		
12/11		2	29	14.5	15	0			
12/18	Bal	5	96	19.2	28t	1	28		
12/24	at Det*	6	95	15.8	30	1	11		
01/01	at Oak*	7	127	18.1	43t	1	43		
	Totals 43 856 19.9 52t 5								
Inactive: (11/6 vs. G.B., 11/10 vs. Oak., 11/20									

2010 Gamo-By-Gamo Pocoiving

at Chi., 11/27 vs. Den.)

LUIU C	unic by	uui	iic itc	cerving	,		
Date	Opp. N	lo.	Yds	Avg.	Lg 1	ΓD	TDs
09/13	at KC*	3	48	16.0	22	0	
09/19	Jac*	3	95	31.7	54t	1	54
09/26	at Sea*	6	97	16.2	25	1	3
10/03	Агі*	2	45	22.5	31	0	
10/10	at Oak*	8	213	26.6	55	1	41
10/17	at STL*	2	15	7.5	12	0	
11/22	Den*	2	24	12.0	18	1	6

2010, 0	cont.						
Date	Opp.	No.	Yds	Avg.	Lg	TD	TDs
11/28	at Ind	0	0	0.0	0	0	
12/05	Oakl*	5	72	14.4	24	0	
12/12	KC*	4	51	12.8	18	2	17,9
01/02	at Den	2	57	28.5	41	0	
	Totals	37	717	19.4	55	6	

Inactive: (10/24 vs. N.E., 10/31 vs. Ten., 11/7 at Hou., 12/16 vs. S.F., 12/26 at Cin.)

2009 6	iame-By-	Gar	ne Re	reivino	1		
Date	Opp. N					TD	TDs
09/14	at Oak	1	17	17.0	17	0	
09/20	Bal	1	45	45.0	45	0	
09/27	Mia	2	65	32.5	47	0	
10/04	at Pit				0	0	
10/19			51		20		
10/25	at KC	2	9	4.5	6	1	3
11/01	Oak*	2	64	32.0	53	0	
	at NYG*	2	29	14.5			
11/15				15.0			
	at Den*	4	38	9.5	17	0	
11/29	KC	3	85	28.3	53	0	
12/06	at Cle*	3	30	10.0	15	0	
	at Dal*	3	40	13.3	24	0	
12/20	Cin*	4	63	15.8	20	0	
12/25	at Ten*	3	55	18.3	22	0	
01/03	Was*	9	140	15.6	50	0	
	Totals	45	776	17.2	53	1	
01/17	NYJ*+	3	30	10.0	19	0	

3000 6	n	-					
	iame-B						
Date	Opp.	No.	Yds	Avg.	Lg '	ΓD	TDs
10/12	NE*	3	75	25.0	49t	1	49
10/19	at Buf	4	65	16.3	23	1	14
	at NO	1	21	21.0	21	0	
11/09	KC*	4	76	19.0	31	1	5
11/16	at Pit	2	29	14.5	15	0	
11/23	Ind	2	54	27.0	31	0	
11/30	Atl	5	59	11.8	18	0	
12/04	Oak	1	19	19.0	19	0	
12/14	at KC	5	67	13.4	19	1	4
	Totals	27	465	17.2	49t	4	
Inactiv	e: (10/5	at Mi	a., 12/2	21 at T.	B., 12,	/28	

vs. Den., 1/3 vs. Ind.) **No Catches:** (9/7 vs. Car., 9/14

2007 Game-By-Game Receiving									
Date	Opp.	No.	Yds	Avg.	Lg	TD	TDs		
09/16	at NE	1	19	19.0	19	0			
09/23	at GB	1	25	25.0	25	0			
09/30	KC	3	28	9.3	17	0			
10/14	Oak	2	25	12.5	16	0			
	Totals	. 7	97	13.9	25	0			

Inactive: (10/28 vs. Hou., 11/4 at Min., 11/11 vs. Ind., 11/18 at Jac., 11/25 vs. Bal., 12/2 at K.C., 12/9 at Ten., 12/16 vs. Det., 12/24 vs. Den., 12/30 at Oak., 1/6 vs. Ten.+, 1/13 vs. at Ind.+, 1/20 at N.E.+) **No Catches:** (9/9 vs. Chi., 10/7 at Den.)


2	006 0	iame-By	/-Gar	ne Re	ceiving	ı		
D)ate	Opp.	No.	Yds	Avg.	Lg 1	ΓD	TDs
0	9/17	Ten	1	9	9.0	9	0	
1	0/01	at Bal	1	31	31.0	31t	1	31
1	.0/08	Pit	2	18	9.0	9t	1	9
1	0/22	at KC	1	19	19.0	19	0	
1	0/29	STL	1	5	5.0	5	0	
1	1/05	Cle	2	8	4.0	6	0	
1	1/12	at Cin	5	109	21.8	46t	1	46
1	1/19	at Den	1	7	7.0	7	0	
1	2/03	at Buf	1	4	4.0	4	0	
		Totals	15	210	14.0	46t	3	

Inactive: (12/10 vs. Den.) No Catches: (9/11 at Oak., 10/15 at S.F., 11/26 vs. Oak.)

Reserve-Injured: (12/17 vs. K.C., 12/24 at Sea., 12/31 vs. Ari., 1/14 vs. N.E.+)

- * Denotes starter
- + Denotes postseason game

at Den., 9/22 vs. N.Y.J., 9/28 at Oak., 1/11 at Pit.+)



DWIGHT FREENEY

Outside Linebacker 6-1, 268 12th NFL Season 1st with Chargers

UFA (Indianapolis) - '13 Syracuse **Bloomfield HS** Bloomfield, Conn.

The Chargers bolstered their defense this offseason by signing seven-time Pro Bowl outside linebacker Dwight Freeney from the Indianapolis Colts.

Freeney spent his first 11 professional seasons in Indianapolis, helping the Colts to a Super Bowl title after the 2006 season (Super Bowl XLI). A native of Bloomfield, Connecticut, where he set a state record for career sacks, Freeney was the Colts' first pick in the 2002 NFL Draft (11th overall) after an All-America career at Syracuse. It concluded with him being named the Big East Conference's co-Defensive Player of the Year after he led the nation with 17.5 sacks as a senior. Freeney didn't waste any time making his presence felt in the NFL. He earned All-Rookie honors in 2002 after setting a franchise record with 13 sacks, second all-time among rookies to the 14.5 recorded by Tennessee's Jevon Kearse in 1999.

Besides seven Pro Bowl selections, Freeney was named All-Pro four times, he was selected to the NFL's all-Decade Team for the 2000s in 2009 and the Kansas City Committee of 101 named him its Defensive Player of the Year in 2005. He racked up a Colts-record 107.5 sacks, becoming the 26th player in NFL history with more than 100 career sacks. Freeney and Robert Mathis combined to give the Colts a devastating one-two punch as they became the first defensive end tandem from the same team to be named to three consecutive Pro Bowls (2008-10) since 1970. Freeney's ledger includes sacks against 53 different quarterbacks and 27 of the NFL's 32 teams. At the end of the 2012 season, he had the fifth-most sacks among active players, ranking behind only Atlanta's John Abraham (122.0), Minnesota's Jared Allen (117.0), Chicago's Julius Peppers (111.5) and Dallas' DeMarcus Ware (111.0). Freeney is the only player in Colts history to post seven double-digit sack seasons, including a franchise-record and NFL-leading 16 in 2004, when he became the first player in team history to win the league's sack title. He set a franchise record by recording at least one sack in ninestraight games over the 2008-09 seasons and owns the threehighest single-season sack marks in Colts history.

Freeney's career totals heading into 2013 include 163 games played, 143 starts, 378 tackles, 44 forced fumbles, 14 passes defensed and three interceptions.

Including his Super Bowl appearance, Freeney has played and started 17 postseason games during his career.

As a high schooler, Freeney didn't start with ambitions of becoming one of the NFL's best players. His older brother, Hugh, played quarterback at Bloomfield, but Freeney started his athletic career as a goalie for the school's soccer team. Both of

TRANSACTION HISTORY: First-round pick by Indianapolis (11th overall), April 20, 2002...signed July 29...re-signed July July 13, 2007...contract expired March 12, 2013...signed with Chargers May 20.

2012: Injured ankle in first quarter of Sept. 9 season opener at Chicago...Inactive Sept. 16 at Minnesota and Sept. 23 vs. Jacksonville...first-career sack vs. Green Bay in Oct. 7 return from injury...career sack No. 103.5 as Aaron Rodgers became 51st different quarterback he'd sacked...Nov. 4 vs. Miami sacked Ryan Tannehill and recorded 44th-career forced fumble on play...Colts' lone sack in Dec. 23 playoff-

Freeney's parents, Hugh, Sr. and Joy, were Jamaican natives and that was the game he'd primarily been exposed to as a child. It was only after some good-natured ribbing from classmates about his soccer uniform that Freeney opted for a move to the gridiron as a sophomore. He ended up a four-sport star for the Warhawks, lettering in football, basketball, baseball and soccer. He led the football team to a state title in 1997 and even though football was the sport that ultimately led to a professional career, Freeney was an excellent center fielder and power hitter for the baseball team. He hit one of the longest home runs in school history, clearing a road that runs behind the school's baseball field. With his legacy cast, Freeney returned to Connecticut in 2007 for Dwight Freeney Day, which included the retirement of the No. 44 uniform he wore as a prep.

Freeney's success on the field catapulted him into an array of opportunities off the field, including the nonprofit world and the entertainment industry.

He oversees the Dwight Freeney Foundation, which has hosted a number of events. They include a football camp, a FanFest designed to thank Colts fans, as well as a program that provided Thanksqiving meals for needy families through Indianapolis' Boys and Girls Clubs. Freeney also raised funds for charities in his home state of Connecticut through events that included a celebrity golf classic.

Freeney's celebrity status has led to red carpet invitations for a wide variety of events from the ESPY's to the Grammy Awards. His star quality and easy-going nature have taken him to events that range from album release parties to fundraisers for Pediatric AIDS. Freeney has been a frequent quest and contributor for numerous sports television shows, including ESPN's "Rome is Burning", The NFL Network's "Total Access" and FOX Sports Net's "Best Damn Sports Show Period." Freeney also was featured on ESPN's Monday Night Football Countdown's "Unmasked," in 2012 and he was a quest on the popular daytime talk show, "Dr. Phil." His other screen credits include an appearance on Fox's highest rated reality series, "Hell's Kitchen," and he starred in NBC's hit Sunday Night Football commercial with Faith Hill. Freeney's popularity also has led to appearances on the covers of Sports Illustrated and The Sporting News, while he was featured as Ebony's hottest bachelor of 2008 and has been written about in People Magazine, Men's Health and USA Today.

Freeney is of Jamaican heritage. He enjoys cooking, particularly Caribbean and Jamaican food. Freeney's other hobbies include golf and bowling.

clinching win at Kansas City as Brady Quinn became his 53rd-career sack victim...sack vs. Houston in Dec. 30 season finale raised career total to 107.5, fifth-most among active players...raised career sack total vs. Houston to 17.5, his most vs. any one opponent...also gave him 5.5 sacks vs. Schaub, third-most vs. any guarterback during career. **2011:**

Pro Bowl...season-high two sacks and forced fumble that was returned 47 yards for touchdown by teammate Jamaal Anderson Sept. 25 vs. Pittsburgh...tied season-high with two sacks, including PROBOWL 100th of career, Dec. 11 vs. Baltimore.





2010: Pro Bowl...Colts Ed Block Courage Award...All-AFC by Pro Football Weekly/ Professional Football Writers of America (PFW/PFWA) after seventh-career 10-plus sack season...two sacks and two forced fum-

bles Sept. 19 vs. New York Giants...first sack-forced fumble returned one yard for touchdown by teammate Fili Moala...was 21st career multi-sack game and seven with multiple forced fumbles...AFC Defensive Player of Week after two sacks and forced fumble Nov. 1 vs. Houston.

2009: Pro Bowl...All-Pro by Associated Press (first-team), Sporting News, Sports Illustrated and PFW/PFWA...named to NFL's All-Decade Team (2000-09)...tied for third in NFL with 13.5 sacks, second-most NFL with 13.5 sacks, second-most




for season in team history...sack in each of first eight games of season, tying teammate Robert Mathis' NFL record...season-high two sacks, forced fumble and season-high six quarterback pressures Sept. 27 at Arizona...first-quarter sack Nov. 8 vs. Houston marked team-record ninth-straight game (dating to 2008 season finale) with sack...matched season high with two sacks Dec. 27 vs. New York Jets...recorded sack vs. Saints quarterback Drew Brees in Super Bowl XLIV Feb. 7. 2008: Pro Bowl...AFC Defensive



Player of Month (November) for games that included two sacks, forced fumble and four pressures Nov. 9 at Pittsburgh, two sacks Nov. 16 vs. Houston and sack forced fumble and four pressures Nov. 30 at Cleve-

land... sack-forced fumble vs. Browns was returned 37 yards for touchdown by Mathis...two sacks and three pressures in Jan. 3 Wild Card Playoff loss at Chargers. 2007: Sack and two forced fumbles Sept. 30 vs. Denver... AFC Defensive Player of Week after two sacks, including one for safety, and two forced fumbles Oct. 22 vs. Jacksonville...safety was Colts' first since 2000...injured foot Nov. 11 at San Diego and played on "Reserve-Injured" list Nov. 14. 2006: AFC Defensive Player of Week after tying career high with three sacks (fifth time in career) and three forced fumbles (second time in career) Dec. 18 vs. Cincinnati... two sacks and forced fumble in Jan. 6 Wild Card Playoffs vs. Kansas City...fumble recovery in Feb 4 Super Bowl XLI victory over

Chicago. 2005: Pro Bowl...All-Pro by Associated Press (first-team), Sporting News and PFW/PFWA... PRO BOWL PFW/PFWA...AII-AFC by Defensive Player of Year by Kansas City Committee of 101...AFC Defensive Player





Pittsburgh in AFC Divisional Playoffs. 2004: **Pro Bowl**...named all-star starter for first time in career after leading NFL with franchiserecord 16 sacks...All-Pro by Associated

Press (first-team), Sports Illustrated, Sporting News, College and Pro Football Newsweekly and PFW/PFWA ...AII-AFC by PFW/PFWA...NFL Alumni Pass Rusher of Year...two-sack games Oct. 24 vs. Jacksonville and Nov. 8 vs. Minnesota...AFC Defensive Player of Month (December/ January) that included three-sack games Dec. 5 vs. Tennessee, Dec. 12 at Houston and two-sack game Dec. 19 vs.

Baltimore. 2003: Pro Bowl...first Colt named to Pro Bowl since 1987 (Duane Bickett) and team's first all-star lineman since 1977 (Ernie Barnes & John Dutton)... Associated Press All-Pro (second-team) and Football



Digest...All-AFC by PFW/PFWA...first-career touchdown on fumble recovery and 19-yard return Sept. 28 at New Orleans...AFC Defensive Player of Week after season-high three sacks and two forced fumbles Nov. 2 at Miami...batted down two-point conversion attempt Dec. 7 at Tennessee to preserve 29-27 win...forced fumble in Jan. 4 Wild Card Playoff win vs. Denver. 2002: PFW/PFWA All-Rookie after teamrecord 13 sacks, second-most all-time by NFL rookie...also led team with nine forced fumbles and 36 pressures...firstcareer sack Sept. 22 at Houston...AFC Defensive Player of Week after sack and three forced fumbles in first-career start Nov. 10 at Philadelphia...two sacks for first-career multi-sack game Nov. 17 vs. Dallas...recorded 12th and 13th sacks and ninth forced fumble Dec. 29 vs. Jacksonville...sack and seven stops in first-career playoff game, Jan. 4 Wild Card vs. New York Jets.

COLLEGE: All-America, All-Big East and co-Big East Defensive Player of Year as senior after leading nation with school-record 17.5 sacks...tied conference record with four Big East Player of Week awards in 2001...set NFL record with 11 forced fumbles and three recoveries as senior in '01...BCSFootball.com second-team All-America, first-team All-Big East and All-ECAC (Eastern College Athletic Conference) as junior...started 22 of 39 career games played and tallied 34 sacks (second in school history), 104 tackles,, 14 forced fumbles, 51 tackles for loss, 43 pressures and six passes defensed...played at Syracuse from 1998-01...information studies and technology degree.

PERSONAL: Born in Bloomfield, Conn....All-America, All-Central Connecticut West and team captain at Bloomfield High School.

Regular	Season								Pass	Fumbles		Special Teams
Year	Team	G-S	TackAsst.	Total	Sacks-Yds.	IntYds.	Long	TD	Def.	ForRec.	TFL	Tackles
2002	Indianapolis	16-8	43-4	47	13-92	0-0	Ō	0	1	9-1	13	0
2003	Indianapolis	15-13	38-3	41	11-89	0-0	0	0	1	4-2	11	0
2004	Indianapolis	16-16	39-8	47	16-120	0-0	0	0	3	4-0	16	0
2005	Indianapolis	16-13	37-2	39	11-71.5	0-0	0	0	3	6-0	11	0
2006	Indianapolis	16-16	35-10	45	5.5-35.5	0-0	0	0	2	4-0	6	0
2007	Indianapolis	9-9	29-5	34	3.5-15.5	0-0	0	0	0	4-0	4	0
2008	Indianapolis	15-14	23-7	30	10.5-78.5	0-0	0	0	0	4-0	11	0
2009	Indianapolis	14-9	24-7	31	13.5-95.5	0-0	0	0	1	1-0	14	0
2010	Indianapolis	16-16	21-4	25	10-74.0	0-0	0	0	2	5-0	10	0
2011	Indianapolis	16-15	13-6	19	8.5-87.5	0-0	0	0	0	2-0	9	0
2012	Indianapolis	14-14	11-9	20	5-24	0-0	0	0	1	1-0	5	0
	Totals	163-143	313-65	378	107.5-783	0-0	0	0	14	44-3	110	0
Postsea	son								Pass	Fumbles		Special Teams
Year	Team	G-S	TackAsst.	Total	Sacks-Yds.	IntYds.	Long	TD	Def.	ForRec.	TFL	Tackles
2002	Indianapolis	1-1	7-0	7	1-5	0-0	0	0	0	0-0	1	0
2003	Indianapolis	3-3	8-0	8	1-0	0-0	0	0	0	1-0	1	0
2004	Indianapolis	2-2	2-0	2	1-9	0-0	0	0	0	0-0	1	0
2005	Indianapolis	1-1	1-0	1	1-4	0-0	0	0	1	0-0	1	0
2006	Indianapolis	4-4	4-1	5	2-18	0-0	0	0	0	1-1	2	0

Postseason (cont.) **Fumbles Special Teams** Pass Tackles Year Team G-S Tack.-Asst. Total Sacks-Yds. Int.-Yds. Long TD Def. For.-Rec. TFL 2-14 2008 Indianapolis 1-1 0-0 2-0 2009 3-3 8 1-7 0-0 0 0 0 0 Indianapolis 4-4 0-01 2010 Indianapolis 1-1 3-1 4 0-0 0-0 0 0 0 0-00 0 2012 Indianapolis 1-1 0-0 0 0-0 0-0 0 0 0 0-0 0 0 Totals 17-17 37 9-57 0-0 n 7-1 31-6 \cap 1 \cap

Regular-Season Single-game Highs

Tackles — 7 (6 times) Last: vs. Houston Nov. 8, 2009 Sacks — 3 (3 times) Last: vs. Cincinnati Dec. 18, 2006 Forced Fumbles — 3 (2 times) Last: vs. Cincinnati Dec. 18, 2006

Postseason Single-game Highs

Tackles - 7 vs. New York Jets Jan. 4, 2003 Sacks - 2 (2 times) Last: at San Diego Jan. 3, 2009

Freeney's Career Sacks by Opponent

rieei	iey	s career sacks by Opponer
17.5	_	Houston
13.0	_	Tennessee
10.0	_	Jacksonville
7.0	_	Cleveland
6.5	_	Cincinnati
5.5	_	Pittsburgh
5.0	_	Miami
4.0	_	Baltimore, Dallas
3.0	_	Minnesota, New England, N.Y.

3.0 — Minnesota, New England, N.Y. Jets, Carolina
2.5 — Arizona, Denver, Kansas City

2.0 — Buffalo, Carolina, N.Y. Giants, San Diego, San Francisco
1.0 — Green Bay, Oakland, Philadelphia, St. Louis, Seattle
0.5 — Tampa Bay
0.0 — Atlanta, Detroit, Indianapolis, New Orleans, Washington

Freeney's Career Sacks by Down

VETERANS & RETURNING PLAYERS

⊥st –	-	32.5
2nd –	-	31.0
3rd –	-	43.0
4th –	-	1.0
Total –	-	107.5



59

ANDREW GACHKAR

Inside Linebacker 6-3, 240 3rd NFL Season 3rd with Chargers Draft 7 – '11 Missouri Blue Valley West HS Overland Park, Kan.

A seventh-round draft pick in 2011, Andrew Gachkar has done exactly what he needed to do to make the team: excel on special teams. Gachkar tied for the team lead with 12 special teams tackles as a rookie and as a second-year player he tied for fourth. He's also gained valuable experience in limited time as a reserve linebacker. That experience again bodes well for the former Missouri Tiger as he heads into his third NFL season.

Gachkar overcame a life-threatening ailment to even be able to play football. In 2007, after his freshman year at Missouri, he was diagnosed with Thoracic Outlet Syndrome. He had developed a blood clot because his collarbone and rib cage were too close together to allow proper blood flow through his veins. As a result, he underwent major surgery to remove

TRANSACTION HISTORY: Seventh-round pick (234), April 30, 2011...signed July 28.

2012: First-career sack Dec. 16 vs. Carolina...season-high six tackles in Dec. 30 season finale vs. Oakland. **2011:** Season-high three special teams tackles Oct. 23 at New York Jets...two special teams stops each at Kansas City Oct. 31 and vs. Denver (Nov. 27) and Baltimore (Dec. 18).

one of his ribs, and a second surgery after another clot developed. Gachkar spent more than 20 hours in surgery and nearly a month in the hospital and he lost 30 pounds. The surgeries initially put his football future in doubt, but Gachkar was diligent in his rehabilitation and he made it back for the 2008 season without missing a game.

Gachkar left Missouri as a first-team All-Big 12 choice. He led one of the most improved defenses in the nation in 2010 with a team-best 81 tackles, while also leading the Tigers in interceptions, forced fumbles, fumble recoveries and blocked kicks.

Gachkar and his high school sweetheart, Lauren Nuckolls, were married in Missouri in March 2013.

COLLEGE: Honorable mention All-Big 12 by league's coaches as senior...Missorui's Special Teams Player of Year as freshman in 2007...finished career with 208 tackles, 13 tackles for loss, four sacks, four forced fumbles, five recoveries and two interceptions...played at Missouri from 2007-10...civil engineering major.

PERSONAL: Born in Overland Park, Kan....RB and LB at Blue Valley West HS in Overland Park.

Regular	Season								Pass	Fumbles		Special Teams
Year	Team	G-S	TackAsst.	Total	Sacks-Yds.	IntYds.	Long	TD	Def.	ForRec.	TFL	Tackles
2011	San Diego	16-0	2-0	2	0-0	0-0	0	0	0	0-0	0	12
2012	San Diego	16-0	8-5	13	1-6	0-0	0	0	0	0-0	2	8
	Totals	32-0	10-5	15	1-6	0-0	0	0	0	0-0	2	20

Single-game Highs

Tackles — 6 vs. Oakland Dec. 30, 2012 Sacks — 1 vs. Carolina Dec. 16, 2012



ANTONIO GATES

Tight End 6-4, 255 11th NFL Season 11th with Chargers

Free Agent - '03 **Kent State Central HS** Detroit, Mich.

Antonio Gates is one of the NFL's top tight ends of all time. In 2012 the future Hall of Famer became the franchise's all-time leader for career touchdown catches. He enters 2013 with 83 career scores.

In 2012, Gates tied for the team lead with seven touchdown catches, while ranking second in receptions and yards. It was the ninth year in a row that he totaled at least seven touchdown catches. Gates and guarterback Philip Rivers have been on the opposite end of 56 touchdown catches, the most in NFL history between a quarterback-tight end tandem.

In 2013, the NFL Network ranked Gates at No. 73 on their list of the top 100 players in the NFL. It was a list that was compiled in voting by players.

In addition to leading the team in touchdown catches, Gates holds team records for receptions (642) and consecutive games with a touchdown catch (tied, nine), and he ranks third in receiving yards (8,321). Both of the players who rank ahead of him in terms of yards are Hall of Fame wide receivers, Charlie Joiner (9,203) and Lance Alworth (9,584). Gates has a chance to pass both in 2013, needing 883 yards to pass Joiner and 1,264 to pass Alworth.

Besides his position as the preeminent tight end in franchise history, Gates is beloved in the San Diego community. He has given back since he arrived as a free agent basketball phenom from Kent State University and continues to do so. His signature Shop with a Charger event is one of the most popular holiday events in town as Gates hosts homeless, neglected and abused children to a special night that includes



a Christmas shopping spree. He is also the honorary chairman for the Shoot to Huntington's Disease Cure HD, which raises much-needed research funds for the Huntington's Dis-

ease Society of America. And he works closely with Promises2Kids, an organization that offers support to San Diego's foster youth community.

Gates' route to the NFL has been well-chronicled. When he signed with the Chargers in 2003, he had not played football since his senior season at Central High School in Detroit. He began his collegiate career at Michigan State under the

assumption that he could play both football and basketball, but when the football coach relented, Gates chose to focus on hoops and decided it was best to leave the East Lansing campus. An up-and-down start to his basketball career sent him to three different schools before he finally found a home at Kent State, where in two seasons he helped lead the Golden Flashes to back-to-back Mid-American Conference championships and the Elite Eight of the 2002 NCAA Tournament. Gates ended his career as the sixth-leading scorer in school history and in Feb. 2010, he returned to the Kent, Ohio, campus to have his No. 44 jersey retired by the school.

Gates now heads into 2013, his 11th NFL season, with several additional milestones in sight. He has scored 498 career points and needs just two more to become the sixth player and the third non-kicker to score at least 500 for his career. And his 642 career catches rank fifth all-time among tight ends. With 21 more, he'll pass Hall of Fame tight end Ozzie Newsome (662) for the fourth-most catches by a player in their position group in league history.

Gates is a member of the NFL's All-Decade Team (2000-09), he's one of the Chargers' 50 Greatest Players of All-Time, an eight-time Pro Bowl all-star and a three-time first-team All-Pro.

Gates' paternal grandfather, Henry Hank, was a professional boxer in the 1950s and '60s. who fought 97 profes-

sional bouts as a middleweight and light heavyweight, winning 62 of them. His 1962 fight against Joey Giardello was



voted the Fight of the Year by Ring Magazine. Old photos show a striking resemblance between Gates and his grandfather, and many in the family believe that Gates inherited his athletic ability from him.

Had Gates not opted for a career in athletics, he might have tried his hand as a firefighter. A couple of years ago, a group of firefighters attended a training camp practice and one of the most enamored players was Gates. He told several of them that long ago he'd dreamed of being a firefighter so several weeks later, the assistant San Diego fire chief returned to Chargers Park and presented Gates with a SDFD firefighters jacket with his own name and number.

TRANSACTION HISTORY: Signed with Chargers, May 2, 2003...signed six-year contract Aug. 22, 2005...signed new six-year contract through 2015, July 28, 2010.

2012: Caught 600th career pass Sept. 23 vs. Atlanta... became fifth tight end and 59th player in NFL history with 600 career catches...Oct. 15 vs. Denver caught two touchdown passes in first half for 15th-career multi-TD game...led team with 81 yards receiving to raise career yardage total to 8,007 and move past Ozzie Newsome for fourth-most yards by tight end in NFL history...touchdown catches were 50th and 51st of his career thrown by Philip Rivers...80th-career touchdown catch Nov. 11 at Tampa Bay...tied Lance Alworth's franchise record with 81st-career touchdown catch Dec. 16 vs. Carolina...became Chargers' all-time leader with 82nd-career touchdown catch (34 yards) for 24-14 lead in Dec. 23 win at New York Jets...83rd-career touchdown in Dec. 30 season finale vs. Oakland moved him into

tie with Alworth for second-most total touchdowns in team history. **2011: Pro Bowl**...caught eight passes Week 1 vs. Minnesota to move past LaDainian Tomlinson and into third place on team's all-time receptions list...inactive Weeks 3-5 (foot)... first touchdown catch of season Oct. 23 at NY Jets...70th-career TD catch to join Tony Gonzalez as only tight ends in NFL history with at least 70 scoring catches...finished game with five catches (542 career) and moved past Kellen Winslow (541) for second-most in team history...set up third quarter touchdown Dec. 5 at Jacksonville with seven-yard catch on 3rd-and-4 play, and at same time passed Gary Garrison for third on team's all-time receiving yardage list...earlier in game, kept another touchdown drive alive with 23-yard catch on 2nd-and-20 play...Dec. 11 vs. Buffalo, scored first touchdown of game, and during drive passed Garrison (7,562) for fourth on team's all-time list for career scrimmage yards...caught second touchdown pass in third quarter, 75th of his career to become 27th player

overall and only second tight end (Gonzalez) in NFL history with 75 career TD catches...marked 14th-career multitouchdown game and first of 2011...Dec. 24 in hometown of Detroit, Mich., caught team-record 587th career pass for six yards on 4th-and-5 in fourth quarter to pass Charlie Joiner (586) for all-time lead...Jan. 1 at Oakland, scored Chargers' first points on season-long 38-yard touchdown catch on 3rd-and-9...ignited next scoring drive with 37-yard catch and contributed to third-quarter TD drive with nineyard catch on 3rd-and-4, followed by 16-yarder that put him at season-high 106 for game. 2010: Pro Bowl...second-team Associated Press All-Pro...led team with 10 touchdown catches...60th career touchdown catch Sept. 13 at Kansas City...Sept. 19 vs. Jacksonville, passed Steve Jordan (6,307) for seventh in NFL receiving yards by tight end...nine-yard touchdown in second guarter was 61st of career, breaking tie with Jerry Smith for the third most touchdowns by tight end in NFL history...later in second guarter, second touchdown catch (62) put him into tie with Shannon Sharpe for second among tight ends...12-yard touchdown pass in fourth quarter at Seattle Sept. 26 was 63rd-career, second-most all-time among NFL tight ends... seventh-straight game with touchdown, second-longest in team history...vs. Seattle passed Lance Alworth (493) for fourth-most catches in team history...two touchdowns Oct. 3 vs. Arizona, eighth-straight game with touchdown catch, one shy of Alworth's team record...caught 500th career pass vs. Cardinals to become seventh tight end in NFL history with at least 500 catches and fastest tight end in NFL history to reach 500...12 points vs. Arizona put him into sixth on team's all-time scoring list...19-yard touchdown catch in second guarter Oct. 10 at Oakland was team-record-tying ninth-straight game with touchdown (Alworth, 1963)... injured foot Oct. 17 at St. Louis...Oct. 24 vs. New England, passed Winslow (6,741) for sixth-most yards by tight end in NFL history...touchdown catch in fourth quarter was eighth of season, extending league record of consecutive seasons with at least eight to seven...18th-career 100-yard game Oct. 31 vs. Tennessee, tying John Jefferson for seventhmost in team history...41st touchdown catch from Philip Rivers vs. Tennessee set new team record for quarterbacktight end combo...Dan Fouts & Winslow (40) held previous mark...missed first-career game due to injury (foot) Nov. 7 at Houston...placed on "Reserve-Injured" Dec. 30...did not play in Pro Bowl due to injury (foot). 2009: Pro Bowl Starter...second-team All-Pro by Associated Press and first-team by Sports Illustrated...Chargers co-Offensive Player of Year ...led team with 79 receptions and ranked second with career-high 1,157 yards...14.6 yards per catch average led all NFL tight ends...teamed with Vincent Jackson (1,167 yards) for Chargers' first 1,000-yard receiving duo since 1985, and combined to give Chargers most yards by receiving duo since 1980...Oct. 24 at Pittsburgh, 124 yards and first two touchdowns of season...first touchdown on 3rd-and-goal, plus catches of 26 on 3rd-and-8 and 16 on 3rd-and-15 during drive...over 100 yards on second touchdown...drew 26-yard pass interference penalty on separate touchdown drive... Game Ball after 118-yard, two-touchdown game vs. Kansas City Nov. 29...touchdowns were 54th and 55th of career, third-most all-time among tight ends...Dec. 13 at Dallas on receiving end of Philip Rivers' 100th career touchdown pass... Game Ball after career-high 167 yards at Cleveland Dec. 6...catches of 56 and 18 yards during drive when LaDainian Tomlinson scored 150th career touchdown...Dec. 25 at Tennessee, on receiving end of 36yard touchdown that gives him new season career-high for yards and puts Rivers over 4,000 yards for season...moves into tie with Gary Garrison for second-most touchdown catches in team annals (58)...59th career touchdown catch Jan. 3 vs. Washington for second on team touchdown receptions list. 2008: Pro Bowl selection...48th-career touchdown catch late second quarter vs. New Orleans in London to move past Charlie Joiner for third-most touchdowns in team history...game-winning touchdown catch (eight yards) with 6:55 left in fourth quarter vs. Kansas City Nov. 9... Chargers Alumni co-Offensive Player of Month (December)...season-high two touchdowns Dec. 21 at Tampa Bay were 50th and 51st of career... fastest tight end in NFL history to 50 (92 gms), beating Jerry Smith (100)...over 5,000 career yards on first touchdown... second-fastest to 5,000 yards (Winslow, 69 gms)...two onehanded catches in Tampa Bay game...team-high eight catches in Jan. 5 Wild Card overtime win vs. Indianapolis...did not play in Pro Bowl (ankle). 2007: Pro Bowl starter...All-AFC by Pro Football Weekly and Professional Football Writers of America...17-yard halfbackoption touchdown catch from Tomlinson in 14-3 Opening Day win vs. Chicago... Game Ball after 113 yards and touchdown Oct. 7 vs. Denver...touchdowns of 49 and 31 yards vs. Houston Oct. 28...over 4,000 career receiving yards in Texans' game (68th career)...third-fastest tight end in NFL history to 4,000 behind Winslow (58 games) and Mike Ditka (67)...two touchdown catches vs. Baltimore Nov. 25 (41 and 42 yards) to crack top-five on team's touchdown reception list...game-tying touchdown (two yards) with :09 left in fourth quarter of overtime win at Tennessee Dec. 9...in overtime, 11-yard catch on 3rd-and-4 of game-winning touchdown drive...toe injury in Wild Card vs. Tennessee...played in Divisional Playoffs and Championship Game with injured toe, but did not play in Pro Bowl. 2006: Pro Bowl...first-team All-Pro by Associated Press, Sporting News, USA Today Sports Weekly, Pro Football

ANTONIO GATES' ALL-PRO HONORS







Associated Press AP First-Team All-Pro (2004-06)

AP Second-Team All-Pro (2009-10)















USA Today Sports Weekly All-Pro (2005-06)







SI and SI.com All-Pro (2004-06)





Football Digest All-Pro (2004)



Weekly and Professional Football Writers of America, Sports Illustrated, SportsIllustrated.com, and ESPN.com ...All-AFC by PFW and PFWA...NFL.com All-Interview...

...All-AFC by PFW and PFWA...NFL.com All-Interview... second-longest career touchdown (57 yards) at San Francisco Oct. 15 ...19-yard touchdown catch from Tomlinson in 21-14 win vs. Oakland Nov. 26... Chargers Alumni Player of Week after 104 yards and two TDs Dec. 10 vs. Denver... first-career 100-yard game and touchdowns vs. Broncos... leading receiver in Jan. 14 AFC Playoffs vs. New England. 2005: Pro Bowl starter...first-team All-Pro by Associated Press, Sporting News, Sports Illustrated and Sportslllustrated.com, ESPN.com, Pro Football Weekly and Professional Football Writers of America, and USA Today Sports Weekly... Chargers co-Offensive Player of Year...Pro Football Weekly Midseason All-Pro...tied team record for catches by tight end (89) and yards (1,101) were most by Bolts' tight end since '83 (Winslow)...second tight end in NFL history (Todd Christensen, '83) with 1,100-yard, 10 touchdown season...23 touchdown catches between 2004-05, most ever by tight end over two-year span...did not play Week 1 vs. Dallas (roster exemption)... Chargers Alumni Player of Week after tying career-high with three touchdowns and season-high 10 catches and 145 yards Oct. 30 vs. Kansas City...132 yards week later at New York Jets...27-yard touchdown catch for 14-3 lead over Buffalo Nov. 20, but injured foot in third guarter and did not return... started following week at Washington and 24-yard catch on first play of overtime immediated preceded game-winning 41-yard touchdown run...123 yards vs. Miami Dec. 11 to raise season total to new career-high of 997...career-high 13 catches vs. Dolphins, including eight-yard touchdown with :15 left in fourth quarter. 2004: Pro Bowl starter... first-team All-Pro by Associated Press, Football Digest, Sporting News, Sports Illustrated and SportsIllustrated.com...second-team All-Pro by College & Pro Football Newsweekly...All-NFL, All-AFC and All-Pro second-team by Pro Football Weekly and Professional Football Writers of America...NFL Alumni Association Tight End of **Year...Chargers Offensive Player of Year...**season-high 123 yards in Week 1 at Houston... Chargers Alumni Player of Week after season-high three touchdowns vs. New Orleans Nov. 7...first Chargers receiver with three touchdown catches in game since '97 (Tony Martin vs. Baltimore) and first threetouchdown game by Bolts tight end since '83 (Winslow vs. Kansas City)...10th and 11th touchdowns in fourth quarter at Kansas City Nov. 28 to set new single-season mark for tight ends (Winslow and Willie Frazier, 10)...eight scores in four games tied Wes Chandler for most by Charger in fourgame stretch...career-long 72-yard touchdown in AFC Westclinching win at Cleveland Dec. 19...12th touchdown of season tied NFL record for tight ends...set tight end singleseason touchdown record with 13th at Indianapolis Dec. 26...one-yard touchdown catch with :11 left in fourth quarter forced overtime in Wild Card vs. N.Y. Jets...made 21 and 44-yard catches during drive...12-yard touchdown from Peyton Manning for 28-7 lead in second quarter of 38-27 Pro Bowl win Feb. 13. 2003: First-career touchdown Nov. 9 vs. Minnesota from Doug Flutie... season-high 117 yards vs. Green Bay Dec. 14, including season-long 48-yard catch... first 100-yard receiving game by Chargers rookie since Wayne Walker at Washington (1989).

COLLEGE: Honorable mention Associated Press All-America as senior after averaging 20.6 points per game and 7.7 rebounds per game...first-team All-Mid-American Conference and runner-up for MAC Player of Year...sixth in school history with 1,216 points...spent first college semester at Michigan State...transferred to Eastern Michigan in Spring '99, averaging 10.2 ppg and 7.4 rpg...attended College of Sequoias in 2000-01 but did not play...qeneral studies major.

PERSONAL: Born in Detroit, Mich....led Detroit Central High to Class A state championship as senior ...first-team all-state in football and basketball.

Regula	r Season		Receiving			S	pecial Teams		Postseason			
Year	Team	G-S	NoYds.	Avg.	Long	TD	Tackles	G-S	NoYds.	Avg.	Long	TD
2003	San Diego	15-11	24-389	16.2	48	2	4	n/a				
2004	San Diego	15-15	81-964	11.9	72t	13	0	1-1	6-89	14.8	44	1
2005	San Diego	15-15	89-1,101	12.4	38	10	0	n/a				
2006	San Diego	16-16	71-924	13.0	57t	9	0	1-1	6-61	10.2	19	0
2007	San Diego	16-16	75-984	13.1	49t	9	0	3-2	6-60	10.0	23	0
2008	San Diego	16-16	60-704	11.7	34	8	0	2-2	13-146	11.2	30	0
2009	San Diego	16-16	79-1,157	14.6	56	8	0	1-1	8-93	11.6	23	0
2010	San Diego	10-10	50-782	15.6	48t	10	0	n/a				
2011	San Diego	13-13	64-778	12.2	38t	7	0	n/a				
2012	San Diego	15-15	49-538	11.0	34t	7	0	n/a				
	Totals	147-143	642-8.321	13.0	72t	83	4	8-7	39-449	11.5	44	1

Regular-Season Single-game Highs

Receptions — 13 vs. Miami Dec. 11, 2005 Receiving Yards — 167 at Cleveland Dec. 6, 2009 Receiving Long — 72t at Cleveland Dec. 19, 2004 Receiving TDs — 3 (2 times) Last: vs. Kansas City Oct. 30, 2005

Receiving Long TD — 72t at Cleveland Dec. 19, 2004

Postseason Single-game Highs

Receptions — 8 (2 times) Last: vs. New York Jets, Jan. 17, 2010 Receiving Yards — 93 vs. New York Jets, Jan. 17, 2010 Receiving Long — 44 vs. New York Jets, Jan. 8, 2005 Receiving TDs — 1 vs. New York Jets, Jan. 8, 2005 Receiving Long TD — 1t vs. New York Jets, Jan. 8, 2005

Receptions by	Opponent	(incl.	playoffs
---------------	----------	--------	----------

Opponent	Games	No.	Yards	Avg.	Long	TD	
Arizona	2	11	200	18.2	33t	3	
Atlanta	3	12	129	10.8	23	0	
Baltimore	6	19	268	14.1	37	2	
Buffalo	4	23	290	12.6	27t	4	
Carolina	3	15	153	10.2	24t	2	
Chicago	3	13	170	13.1	26	2	
Cincinnati	4	16	163	10.2	27	1	
Cleveland	5	13	275	21.2	72t	1	
Dallas	1	4	44	11.0	14t	1	
Denver	17	65	821	12.6	34	6	
Detroit	3	7	66	9.4	16	0	
Green Bay	3	24	326	13.6	48	1	
Houston	2	11	215	19.5	49t	2	
Indianapolis	7	33	293	8.9	30	1	
Jacksonville	5	24	282	11.8	29	5	
Kansas City	16	83	1,054	12.7	35t	13	

Opponent	Games	No.	Yards	Avg.	Long	TD
Miami	4	19	199	10.5	25	1
Minnesota	3	12	139	11.6	26	1
New England	7	29	348	12.0	38	3
New Orleans	3	14	171	12.2	30	4
New York Giants	2	11	159	14.5	29	1
New York Jets	7	35	476	13.6	44	4
Oakland	20	80	1,098	13.7	38t	11
Philadelphia	2	15	150	10.0	20	1
Pittsburgh	7	32	404	12.6	30t	4
St. Louis	2	7	78	11.1	27	0
San Francisco	1	5	78	15.6	57t	1
Seattle	2	9	172	19.1	38	1
Tampa Bay	3	9	117	13.0	33	3
Tennessee	6	27	381	14.1	48t	4
Washington	2	4	51	12.8	24	1
Totals	155	681	8,770	12.9	72t	84

2012 Game-By-Game Receiving	2008 Game-By-Game Receiving (cont.)	VETERANS & RETURNING PLAYERS 2004 Game-By-Game Receiving
Date Opp. No. Yds Avg. Lg TD TDs 9/10 at Oak* 4 43 10.8 17 0	Date Opp. No. Yds Avg. Lg TD TDs 09/28 at Oak* 5 58 11.6 20 1 9	Date Opp. No. Yds Avg. Lg TD TDs 09/12 at Hou* 8 123 15.4 29 0
9/16 Ten INA 9/23 Atl* 3 22 7.3 14 0 9/30 at KC* 3 59 19.7 33 0	10/05 at Mia* 1 12 12.0 12 0 10/12 NE* 4 35 8.8 22 1 1 10/19 at Buf* 4 55 13.8 19 0	09/19 NYJ* 4 39 9.8 14 0 09/26 at Den* 4 30 7.5 10 0 10/03 Ten* 7 57 8.1 12 1 11
10/7 at NO* 3 19 6.3 13 0 10/15 Den* 6 81 13.5 23 2 15,11	10/19 8t But 4 55 13.8 15 0 10/26 at NO* 6 96 16.0 30 1 12 11/09 KC* 8 66 8.3 15 1 8	10/10 Jax* 8 93 11.6 29 2 1,11 10/17 at Atl* 6 80 13.3 23 0
10/28 at Cle* 2 14 7.0 9 0 11/1 KC* 3 43 14.3 21 1 14	11/16 at Pit* 2 10 5.0 6 0 11/23 Ind* 3 28 9.3 13 0	10/24 at Car* 7 61 8.7 14 0 10/31 Oak* 5 63 12.6 29 2 5,1
11/11 at TB* 4 57 14.3 33 1 13 11/18 at Den* 2 17 8.5 13 0 11/25 Bal* 2 13 6.5 11 0	11/30 Atl* 3 27 9.0 11 0 12/04 Oak* 0 0 0.0 0 0 12/14 at KC* 7 78 11.1 23 0	11/07 NO* 5 56 11.2 29 3 12,7,2 11/21 at Oak* 8 101 12.6 28 1 11 11/28 at KC* 7 92 13.1 27 2 18,11
12/2 Cin* 6 49 8.2 19 0 12/9 at Pit* 3 31 10.3 14 0	12/21 at TB* 4 43 10.8 15t 2 15, 5 12/28 Den* 3 49 16.3 34 0	12/05 Den* 3 31 10.3 13 0 12/12 TB* 1 17 17.0 17 0
12/16 Car* 4 31 7.8 9t 1 9 12/23 at NYJ* 2 44 22.0 34t 1 34 Totals 47 523 11.1 34t 6	Totals 60 704 11.7 34 8 01/03 Ind*+ 8 87 10.9 30 0 01/11 at Pit*+ 5 59 11.8 21 0	12/19 at Cle* 1 72 72.0 72t 1 72 12/26 at Ind* 7 49 7.0 20 1 4 01/02 KC INA
2011 Game-By-Game Receiving	Totals 13 146 11.2 30 0	Totals 81 964 11.9 72t13 01/08 NYJ*+ 6 89 14.8 44 1 1
Date Opp. No. Yds Avg. Lg TD TDs 09/11 Min* 8 74 9.3 15 0 09/18 at NE* 0 0 0 0	2007 Game-By-Game Receiving Date Opp. No. Yds Avg. Lg TD TDs 09/09 Chi* 9 107 11.9 19 1 17	2003 Game-By-Game Receiving Date Opp. No. Yds Avg. Lg TD TUS
09/25 KC INA 10/02 Mia INA	09/16 at NE* 7 77 11.0 22 1 12 09/23 at GB* 11 113 10.3 26 0	09/07 at KC INA 09/14 Den 0 0 0.0 0 0 CF
10/09 at Den INA 10/23 at NYJ* 5 54 10.8 18 1 2 10/31 at KC* 4 73 18.3 27 0	09/30 KC* 6 79 13.2 27 0 10/07 at Den* 7 113 16.1 34 1 9 10/14 Oak* 3 58 19.3 28 0	09/14 Den 0 0 0.0 0 0 0 0 0 0 0 0 0 0 0 0 0 0 0
11/06 GB* 8 96 12.0 19 1 11 11/10 Oak* 5 54 10.8 22 0	10/14 Oak 3 36 19.3 26 0 10/28 Hou* 3 92 30.7 49t 2 49,31 11/04 at Min* 1 10 10.0 10 0	Date Opp. No. Yds Avg. Lg TD TUS TUS O9/07 at KC INA 09/14 Den 0 0 0.0 0 0 0 0 0 0 09/12 Bal 0 0 0.0 0 0 0 0 0 09/12 Bal 0 0 0.0 0 0 0 0 0 09/12 Bal 0 0 0 0.0 0 0 0 0 09/12 Bal 0 0 0 0.0 0 0 0 09/12 Bal 0 0 0 0.0 0 0 0 09/12 Bal 0 0 0 0.0 0 0 0 0 0 0 0 0 0 0 0 0 0 0
11/20 at Chi* 4 63 15.8 26 1 8 11/27 Den* 6 49 8.2 17 1 6 12/05 at Jax* 6 70 11.7 23 0	11/11 Ind* 3 26 8.7 14 0 11/18 at Jax* 4 54 13.5 24t 1 24 11/25 Bal* 6 105 17.5 35t 2 35,25	11/02 at Chi* 0 0 0.0 0 0 0 0 11/09 Min* 3 55 18.3 26 1 4 11/16 at Den* 0 0 0.0 0 0
12/11 Buf* 7 68 9.7 17 2 9,2 12/18 Bal* 2 31 15.5 20 0	12/02 at KC* 1 -1 -1.0 -1 0 12/09 at Ten* 6 57 9.5 17 1 2	11/23 Cin* 1 12 12.0 12 0 11/30 KC* 3 49 16.3 18t 1 18
12/24 at Det* 4 40 10.0 16 0 01/01 at Oak* 5 106 21.2 38t 1 38 Totals 64 778 12.2 38t 7	12/16 Det* 1 8 8.0 8 0 12/24 Den* 1 24 24.0 24 0 12/30 at Oak* 6 62 10.3 21 0	12/07 at Det* 2 18 9.0 10 0 12/14 GB* 5 117 23.4 48 0 12/21 at Pit* 5 64 12.8 20 0
2010 Game-By-Game Receiving	Totals 75 984 13.1 49t 9 01/06 Ten*+ 2 15 7.5 16 0	12/28 Oak* 2 36 18.0 28 0 Totals 24 389 16.2 48 2
Date Opp. No. Yds Avg. Lg TD TDs	01/13 at Ind+ 2 28 14.0 23 0	* Denotes starter
09/13 at KC* 5 76 15.2 34 1 3	01/20 at NE*+ 2 17 8.5 9 0 Totals 6 60 10.0 23 0	+ Denotes postseason game
09/13 at KC* 5 76 15.2 34 1 3 09/19 Jax* 5 57 11.4 26 2 9,4 09/26 at Sea* 7 109 15.6 28 1 12 10/03 Ari* 7 144 20.6 33t 2 33,26	Totals 6 60 10.0 23 0 2006 Game-By-Game Receiving	+ Denotes postseason game 100-Yard Receiving Games (18) Date Opp. W-L NoYds. TD
09/19 Jax* 5 57 11.4 26 2 9,4 09/26 at Sea* 7 109 15.6 28 1 12 10/03 Ari* 7 144 20.6 33t 2 33,26 10/10 at Oak* 5 92 18.4 28 1 19 10/17 at STL* 2 12 6.0 9 0	Totals 6 60 10.0 23 0 2006 Game-By-Game Receiving Date Opp. No. Yds Avg. Lg TD TDs 09/11 at Oak* 2 26 13.0 22 1 4	100-Yard Receiving Games (18) Date Opp. W-L NoYds. TD 12/14/03 GB L 5-117 0 09/12/04 at Hou W 8-123 0
09/19 Jax* 5 57 11.4 26 2 9,4 09/26 at Sea* 7 109 15.6 28 1 12 10/03 Ari* 7 144 20.6 33t 2 33,26 10/10 at Oak* 5 92 18.4 28 1 19 10/17 at STL* 2 12 6.0 9 0 10/24 NE* 4 50 12.5 26 1 4 10/31 Ten* 5 123 24.6 48t 1 48 11/07 at Hou INA	Totals 6 60 10.0 23 0 2006 Game-By-Game Receiving Date Opp. No. Yds Avg. Lg TD TDs 09/11 at Oak* 2 26 13.0 22 1 4 09/17 Ten* 4 55 13.8 28 0 10/01 at Bal* 4 41 10.3 18 0 10/08 Pit* 3 55 18.3 22t 1 22	100-Yard Receiving Games (18) Date Opp. W-L NoYds. TD 12/14/03 GB L 5-117 0 09/12/04 at Hou W 8-123 0 11/21/04 at Oak W 8-101 1 10/02/05 at NE W 6-108 0 10/30/05 KC W 10-145 3
09/19 Jax* 5 57 11.4 26 2 9,4 09/26 at Sea* 7 109 15.6 28 1 12 10/03 Ari* 7 144 20.6 33t 2 33,26 10/10 at Oak* 5 92 18.4 28 1 19 10/17 at STL* 2 12 6.0 9 0 10/24 NE* 4 50 12.5 26 1 4 10/31 Ten* 5 123 24.6 48t 1 48 11/07 at Hou INA 11/12 Den INA 11/28 at Ind* 4 46 11.5 18 0	Totals 6 60 10.0 23 0 2006 Game-By-Game Receiving Date Opp. No. Yds Avg. Lg TD TDs 09/11 at Oak* 2 26 13.0 22 1 4 09/17 Ten* 4 55 13.8 28 0 10/01 at Bal* 4 41 10.3 18 0 10/08 Pit* 3 55 18.3 22t 1 22 10/15 at SF* 5 78 15.6 57t 1 57 10/22 at KC* 9 63 7.0 21 1	100-Yard Receiving Games (18) Date Opp. W-L NoYds. TD 12/14/03 GB L 5-117 0 09/12/04 at Hou W 8-123 0 11/21/04 at Oak W 8-101 1 10/02/05 at NE W 6-108 0 10/30/05 KC W 10-145 3 11/06/05 at NYJ W 8-132 0 12/11/05 Mia L 13-123 1
09/19 Jax* 5 57 11.4 26 2 9,4 09/26 at Sea* 7 109 15.6 28 1 12 10/03 Ari* 7 144 20.6 33t 2 33,26 10/10 at Oak* 5 92 18.4 28 1 19 10/17 at STL* 2 12 6.0 9 0 10/24 NE* 4 50 12.5 26 1 4 10/31 Ten* 5 123 24.6 48t 1 48 11/07 at Hou INA 11/22 Den INA 11/128 at Ind* 4 46 11.5 18 0 12/05 Oak* 6 73 12.2 24 1 4 12/16 SF INA	Totals 6 60 10.0 23 0 2006 Game-By-Game Receiving Date Opp. No. Yds Avg. Lg TD TDs 09/11 at Oak* 2 26 13.0 22 1 4 09/17 Ten* 4 55 13.8 28 0 10/01 at Bal* 4 41 10.3 18 0 10/08 Pit* 3 55 18.3 22t 1 22 10/15 at SF* 5 78 15.6 57t 1 57 10/22 at KC* 9 63 7.0 21 1 1 10/29 STL* 5 66 13.2 27 0 11/05 Cle* 2 22 11.0 15 0 11/12 at Cin* 5 69 13.8 27 0	100-Yard Receiving Games (18) Date
09/19 Jax* 5 57 11.4 26 2 9,4 09/26 at Sea* 7 109 15.6 28 1 12 10/03 Ari* 7 144 20.6 33t 2 33,26 10/10 at Oak* 5 92 18.4 28 1 9 10/17 at STL* 2 12 6.0 9 0 0 1 4 1 1 4 4 1 1 4 1 4 1 4 1 4 1 4 4 1 4 1 4 4 4 1 1 4 1 4 1 4 1 4 1 4 1 4 1 4 1 4 1 4 1 4 1 4 1 4 1 1 2 1 4 1 1 4 1 1	Totals 6 60 10.0 23 0 2006 Game-By-Game Receiving Date Opp. No. Yds Avg. Lg TD TDs 09/17 at Oak* 2 26 13.0 22 1 4 09/17 Ten* 4 55 13.8 28 0 10/01 at Bal* 4 41 10.3 18 0 10/08 Pit* 3 55 18.3 22t 1 22 10/15 at SF* 5 78 15.6 57t 1 57 10/22 at KC* 9 63 7.0 21 1 1 10/29 STL* 5 66 13.2 27 0 11/12 at Cin* 5 69 13.8 27 0 11/19 at Den* 5 48 9.6 17 0 11/26 Oak* 6 <td< th=""><th>100-Yard Receiving Games (18) Date Opp. W-L NoYds. TD 12/14/03 GB L 5-117 0 09/12/04 at Hou W 8-123 0 11/21/04 at Oak W 8-101 1 10/02/05 at NE W 6-108 0 10/30/05 KC W 10-145 3 11/06/05 at NYJ W 8-132 0 12/11/05 Mia L 13-123 1 12/10/06 Den W 7-104 2 09/23/07 at GB L 11-113 0 10/07/07 at Den W 7-113 1 11/125/07 Bal W 6-105 2 10/04/09 at Pit L 9-124 2</th></td<>	100-Yard Receiving Games (18) Date Opp. W-L NoYds. TD 12/14/03 GB L 5-117 0 09/12/04 at Hou W 8-123 0 11/21/04 at Oak W 8-101 1 10/02/05 at NE W 6-108 0 10/30/05 KC W 10-145 3 11/06/05 at NYJ W 8-132 0 12/11/05 Mia L 13-123 1 12/10/06 Den W 7-104 2 09/23/07 at GB L 11-113 0 10/07/07 at Den W 7-113 1 11/125/07 Bal W 6-105 2 10/04/09 at Pit L 9-124 2
09/19 Jax* 5 57 11.4 26 2 9,4 09/26 at Sea* 7 109 15.6 28 1 12 10/03 Ari* 7 144 20.6 33t 2 33,26 10/10 at Oak* 5 92 18.4 28 1 19 10/17 at STI* 2 12 6.0 9 0 10/24 NE* 4 50 12.5 26 1 4 10/31 Ten* 5 123 24.6 48t 1 48 11/07 at Hou INA 11/22 Den INA 11/28 at Ind* 4 6 6 11.5 18 0 12/05 Oak* 6 73 12.2 24 1 4 12/16 SF INA 12/26 at Cin INA 01/02 at Den IR Totals 50 782 15.6 48t 10	Totals 6 60 10.0 23 0 2006 Game-By-Game Receiving Date Opp. No. Yds Avg. Lg TD TDs 09/11 at Oak* 2 26 13.0 22 1 4 09/17 Ten* 4 55 13.8 28 0 10/01 at Bal* 4 41 10.3 18 0 10/08 Pit* 3 55 18.3 22t 1 22 10/15 at SF* 5 78 15.6 57t 1 57 10/22 at KC* 9 63 7.0 21 1 1 10/29 STL* 5 66 13.2 27 0 11/19 at Cin* 5 69 13.8 27 0 11/19 at Den* 5 48 9.6 17 0 11/26 Oak*	100-Yard Receiving Games (18) Date Opp. W-L NoYds. TD 12/14/03 GB L 5-117 0 09/12/04 at Hou W 8-123 0 11/21/04 at Oak W 8-101 1 10/02/05 at NE W 6-108 0 10/30/05 KC W 10-145 3 11/06/05 at NYJ W 8-132 0 12/11/05 Mia L 13-123 1 12/10/06 Den W 7-104 2 09/23/07 at GB L 11-113 0 10/07/07 at Den W 7-113 1 11/25/07 Bal W 6-105 2 10/04/09 at Pit L 9-124 2 11/29/09 KC W 7-118 2 12/06/09 at Cle W 8-167 0 09/26/10 at Sea L 7-109 1
O9/19 Jax* 5 57 11.4 26 2 9,4	Totals 6 60 10.0 23 0 2006 Game-By-Game Receiving Date Opp. No. Yds Avg. Lg TD TDs 09/17 at Oak* 2 26 13.0 22 1 4 09/17 Ten* 4 55 13.8 28 0 10/01 at Bal* 4 41 10.3 18 0 10/08 Pit* 3 55 18.3 22t 1 2 10/15 at SF* 5 78 15.6 57t 1 57 10/22 at KC* 9 63 7.0 21 1 1 10/29 STL* 5 66 13.2 27 0 11/12 at Cin* 5 69 13.8 27 0 11/19 at Cin* 5 69 13.8 27 0 11/19 12/03 at Bul* 7 <td< th=""><th>100-Yard Receiving Games (18) Date Opp. W-L NoYds. TD 12/14/03 GB L 5-117 0 09/12/04 at Hou W 8-123 0 11/21/04 at Oak W 8-101 1 10/02/05 at NE W 6-108 0 10/30/05 KC W 10-145 3 11/06/05 at NYJ W 8-132 0 12/11/05 Mia L 13-123 1 12/10/06 Den W 7-104 2 09/23/07 at GB L 11-113 0 10/07/07 at Den W 7-113 1 11/25/07 Bal W 6-105 2 10/04/09 at Pit L 9-124 2 11/29/09 KC W 7-118 2 12/06/09 at Cle W 8-167 0 09/26/10 at Sea L 7-109 1 10/03/10 Ari W 7-144 2 10/31/10 Ten W 5-123 1</th></td<>	100-Yard Receiving Games (18) Date Opp. W-L NoYds. TD 12/14/03 GB L 5-117 0 09/12/04 at Hou W 8-123 0 11/21/04 at Oak W 8-101 1 10/02/05 at NE W 6-108 0 10/30/05 KC W 10-145 3 11/06/05 at NYJ W 8-132 0 12/11/05 Mia L 13-123 1 12/10/06 Den W 7-104 2 09/23/07 at GB L 11-113 0 10/07/07 at Den W 7-113 1 11/25/07 Bal W 6-105 2 10/04/09 at Pit L 9-124 2 11/29/09 KC W 7-118 2 12/06/09 at Cle W 8-167 0 09/26/10 at Sea L 7-109 1 10/03/10 Ari W 7-144 2 10/31/10 Ten W 5-123 1
O9/19 Jax* 5 57 11.4 26 2 9,4	Totals 6 60 10.0 23 0 2006 Game-By-Game Receiving Date Opp. No. Yds Avg. Lg TD TDs 09/17 Ten* 4 55 13.0 22 1 4 09/17 Ten* 4 55 13.8 28 0 10/01 at Bal* 4 41 10.3 18 0 10/08 Pit* 3 55 18.3 22t 1 22 10/15 at SF* 5 78 15.6 57t 1 57 10/22 at KC* 9 63 7.0 21 1 1 10/25 STL* 5 66 13.2 27 0 11/19 at Cin* 5 69 13.8 27 0 11/19 at Den* 5 48 9.6 17 0 11/26 Oak*	100-Yard Receiving Games (18)
O9/19 Jax* 5 57 11.4 26 2 9,4	Totals 6 60 10.0 23 0 2006 Game-By-Game Receiving Date Opp. No. Yds Avg. Lg TD TDs 09/17 Ten* 4 55 13.0 22 1 4 09/17 Ten* 4 55 13.8 28 0 10/01 at Bal* 4 41 10.3 18 0 10/16 pit* 3 55 18.3 22t 1 2 10/12 at SF* 5 78 15.6 57t 1 57 10/22 at KC* 9 63 7.0 21 1 1 10/29 STL* 5 66 13.2 27 0 11/12 0 1 1 0 1 1 0 11/12 at Cin* 5 69 13.8 27 0 11/19 1 1 0 1	100-Yard Receiving Games (18)
O9/19 Jax* 5 57 11.4 26 2 9,4	Totals 6 60 10.0 23 0 2006 Game-By-Game Receiving Date Opp. No. Yds Avg. Lg TD TDs 09/17 Ten* 4 55 13.0 22 1 4 09/17 Ten* 4 55 13.8 28 0 10/01 at Bal* 4 41 10.3 18 0 10/08 Pit* 3 55 18.3 22t 1 22 10/15 at SF* 5 78 15.6 57 1 57 10/22 at KC* 9 63 7.0 21 1 1 10/29 STL* 5 66 13.2 27 0 11/12 at Cin** 5 69 13.8 27 0 11/19 at Den* 5 48 9.6 17 0 11/26 Oak* 6	100-Yard Receiving Games (18)
09/19 Jax* 5 5 57 11.4 26 2 9,4 09/26 at Sea* 7 109 15.6 28 1 12 10/03 Ari* 7 144 20.6 33t 2 33,26 10/10 at Oak* 5 92 18.4 28 1 19 10/17 at STL* 2 12 6.0 9 0 10/24 NE* 4 50 12.5 26 1 4 10/31 Ten* 5 12.3 24.6 48t 1 48 11/07 at Hou INA 11/12 Den INA 11/12 Den INA 11/12 KC INA 12/16 SF INA 12/16 SF INA 12/16 at Cin Ol/102 at Den IR 10/102 at Den IR 10/103 at Den IR 10/104 at Oak* 5 83 16.6 25 0 09/27 Mia* 5 64 12.8 19 0 10/04 at Pit* 9 124 13.8 30t 2 3,30 10/19 Den* 5 70 14.0 21 0 10/25 at KC* 5 55 11.0 25 0 11/01 Oak* 3 49 16.3 30 0 11/08 at NYG* 5 67 13.4 29 0 11/15 Phi* 7 78 11.1 20 0 11/12 at Den* 3 41 13.7 24 0	Totals 6 60 10.0 23 0 2006 Game-By-Game Receiving Date Opp. No. Yds Avg. Lg TD TDs 09/17 Ten* 4 55 13.0 22 1 4 09/17 Ten* 4 55 13.8 28 0 10/01 at Bal* 4 41 10.3 18 0 10/18 at SF* 5 78 15.6 57t 1 57 10/22 at KC* 9 63 7.0 21 1 1 10/29 STL* 5 66 13.2 27 0 11/12 at Cin* 5 69 13.8 27 0 11/19 at Den* 5 69 13.8 27 0 11/19 at Den* 5 48 96 17 0 11/26 0ak* 6 81 13.5 27 1 19<	100-Yard Receiving Games (18)
19 19 19 18 26 2 9,4	Totals 6 60 10.0 23 0 2006 Game-By-Game Receiving Date Opp. No. Yds Avg. Lg TD TDs 09/17 Ten* 4 55 13.0 22 1 4 09/17 Ten* 4 55 13.8 28 0 10/01 at Bal* 4 41 10.3 18 0 10/02 at SF* 5 78 15.6 57 1 57 10/22 at KC* 9 63 7.0 21 1 1 10/29 STL* 5 66 13.2 27 0 11/12 at Cin* 5 66 13.2 27 0 11/12 at Cin* 5 69 13.8 27 0 11/12 at Cin* 5 68 13.5 27 1 19 12/10 be*	100-Yard Receiving Games (18)
19 19 19 18 19 19 19 19	Totals 6 60 10.0 23 0 2006 Game-By-Game Receiving Date Opp. No. Yds Avg. Lg TD TDs 09/11 at Oak* 2 26 13.0 22 1 4 09/17 Ten* 4 55 13.8 28 0 10/01 at Bal* 4 41 10.3 18 0 10/08 Pit* 3 55 18.3 22t 1 22 10/15 at SF* 5 78 15.6 57t 1 57 10/22 at KC* 9 63 7.0 21 1 1 10/29 STL* 5 66 13.2 27 0 11/05 Cle* 2 22 11.0 15 0 11/12 at Cin* 5 69 13.8 27 0 11/12 at Cin* 5 69 13.8 27 0 11/19 at Den* 5 48 96 17 0 11/10 Den* 7 104 14.9 26 2 12, 7 12/17 KC* 1 7 7.0 7 0 12/24 at Sea* 2 63 31.5 38 0 12/31 Ari* 4 56 14.0 33t 1 33 Totals 71 924 13.0 57t 9 01/14 NE*+ 6 61 10.2 19 0 2005 Game-By-Game Receiving Date Opp. No. Yds Avg. Lg TD TDs 09/11 Dal Roster Exempt 09/12 by Game 6 80 13.3 24 0 09/25 NYG* 6 92 15.3 23 1 14 10/10 at Dah* 6 80 13.3 24 0 10/10 Pit* 5 61 12.2 20 1 11 10/16 at Oak* 2 17 85 16 0 11/23 at Phi* 8 72 9.0 16 1 8 10/33 KC* 10 145 14.5 35t 3 19,20,35 11/20 at NF* 6 108 18.0 38 0 11/20 at NF* 8 72 9.0 16 1 8 10/33 KC* 10 145 14.5 35t 3 19,20,35 11/20 at NF* 8 72 9.0 16 1 8 10/30 KC* 10 145 14.5 35t 3 19,20,35 11/20 at NF* 8 132 16.5 29 0 11/20 Buf* 5 77 15.4 27t 1 27	100-Yard Receiving Games (18)
19 19 19 18 26 2 9, 4	Totals 6 60 10.0 23 0 2006 Game-By-Game Receiving Date Opp. No. Yds Avg. Lg TD TDs 09/17 1 at Oak* 2 26 13.0 22 1 4 14 09/17 Ten* 4 55 13.8 28 0 10/01 at Bal* 4 41 10.3 18 0 10/08 Pit* 3 55 18.3 22t 1 22 10/15 at SF* 5 78 15.6 57t 1 57 10/22 at KC* 9 63 7.0 21 1 1 10/29 STL* 5 66 13.2 27 0 11/05 Cle* 2 22 11.0 15 0 11/105 Cle* 5 69 13.8 27 0 11/19 at Den* 5 48 9.6 17 0 11/19 at Den* 5 48 9.6 17 0 11/19 at Den* 7 104 14.9 26 2 12,7 12/21 Ten* 11 12/10 Den* 7 104 14.9 26 2 12,7 12/21 Ten* 12 12/21 Ten* 12 </th <th> 100-Yard Receiving Games (18) </th>	100-Yard Receiving Games (18)
19/19 Jax* 5 57 11.4 26 2 9,4	Totals 6 60 10.0 23 0 2006 Game-By-Game Receiving Date Opp. No. Yds Avg. Lg TD TDs 09/11 at Oak* 2 26 13.0 22 1 4 09/17 Ten* 4 55 13.8 28 0 10/01 at Bal* 4 41 10.3 18 0 10/08 Pit* 3 55 18.3 22t 1 22 10/15 at SF* 5 78 15.6 57t 1 57 10/22 at KC* 9 63 7.0 21 1 1 10/29 STL* 5 66 13.2 27 0 11/05 Cle* 2 22 11.0 15 0 11/12 at Cin* 5 69 13.8 27 0 11/19 at Den* 5 48 9.6 17 0 11/19 at Den* 5 48 9.6 17 0 11/19 at Den* 7 104 14.9 26 2 12,7 12/14 At Sea* 2 63 31.5 38 0 12/31 Ari* 4 56 14.0 33t 1 33	100-Yard Receiving Games (18)



MARCUS GILCHRIST

Cornerback-Safety 5-10, 198 3rd NFL Season 3rd with Chargers Draft 2A – '11 Clemson Andrews HS High Point, N.C.

A second-round pick in the 2011 NFL Draft, the Chargers will take advantage of Marcus Gilchrist's experience at safety after he spent the majority of his first two seasons as the team's nickel corner.

Gilchrist played in all 16 games last season and he made four starts. His 76 tackles were third-most among the secondary and fifth-most on the team. He also collected his first sack and broke up five passes.

As a rookie, Gilchrist won the team's nickel job right out of training camp and he earned his first start just four games into the season. Not surprisingly, that day's opponent, the Miami Dolphins, went right after the rookie corner, but Gilchrist intercepted the first pass thrown in his direction and his defense helped the Chargers to a victory.

Gilchrist came to the Chargers from Clemson University where he was a star among stars. Four of his defensive teammates were selected in the 2011 NFL Draft. According to the

Tigers' coaches though, it was Marcus' football IQ that made him stand out, along with an impressive showing at the NFL combine where he posted a 38-inch vertical leap and put up 26 bench-press repetitions at 225 pounds, second-most among all defensive backs.

Gilchrist had toughness and discipline instilled at home at an early age from his father, Ronny, a retired United States Marine. Ronny played sports and boxed in the service. He had Marcus doing push-ups and sit-ups at an early age, 200 a day when



he started playing youth sports, and more as he got older. Marcus' mother, LaJeune, was also the daughter of a coach.

One of Gilchrist's passions is collecting shoes. He owns more than 200 pairs of shoes, including a number of different varieties of Nike's Air Jordan, named for future NBA Hall of Famer, Michael Jordan.

TRANSACTION HISTORY: Second-round pick (50), April 29, 2011...signed July 28, 2011.

2012: Fourth-quarter 11-yard tackle for loss set stage for aborted punt in season opener at Oakland...field goal on ensuing possession gave Bolts 22-6 lead...season-high nine tackles Dec. 2 vs. Cincinnati...first-career sack on 3rd-and-8 in second quarter at Pittsburgh Dec. 9...led to punt and Bolts scored touchdown on ensuing possession to take 10-0 lead en route to first-ever regular-season win in Steel City. **2011:** Made first-career start and recorded first NFL interception on first pass thrown in his direction in first quarter Oct. 2 vs. Miami...later broke up pass in end zone in third quarter to prevent touchdown and force field goal try...40-yard return following throwback from Patrick Crayton on punt return Nov. 10 vs. Oakland...sealed Dec. 11 win over Buffalo (37-10) with late fourth-quarter interception.

COLLEGE: Honorable mention All-ACC as senior...won team's strength training award during Spring prior to senior

campaign...started at cornerback as senior and free safety as junior...tied school-record by playing in 53 games... school-record 50 total returns as senior...finished career with 211 tackles, three forced fumbles, one interception, 19 passes defensed, five tackles for loss, one sack and six quarterback pressures...averaged 25.1 yards on kickoff returns and 9.7 yards on punt returns...played at Clemson from 2007-10...management major.

PERSONAL: Born in High Point, N.C....*USA Today* All-America as senior at Andrews High in High Point...all-state and all-conference as junior...played in 2006 U.S. Army All-American Bowl as senior and Shrine Bowl as junior...Piedmont-Triad AAA Defensive Player of Year and Scholar-Athlete by North Carolina High School Athletic Association as junior after 10 interceptions and eight touchdowns (four kickoff returns, two punt returns and two interceptions)...four-year letterman and conference player of year in basketball as senior...three-year letterwinner in track...member of state-champion 4x200 team.

Regular	ılar Season Team G-S TackAsst. Total Sacks-Yds. IntYds. Long TD						Pass	Fumbles		Special Teams		
Year	Team	G-S	TackAsst.	Total	Sacks-Yds.	IntYds.	Long	TD	Def.	ForRec.	TFL	Tackles
2011	San Diego	14-4	21-5	26	0-0	2-22	21	0	2	0-0	0	6
2012	San Diego	16-4	48-28	76	1-7	0-0	0	0	5	0-0	3	4
	Totals	30-8	69-33	102	1-7	2-22	21	0	7	0-0	3	10

 Regular Season
 Kickoff Returs

 Year
 Team
 No.-Yds.
 Avg.
 Long
 TD

 2011
 San Diego
 3-46
 15.3
 20
 0

Single-game Highs

Tackles — 9 vs. Cincinnati Dec. 2, 2012 Sacks — 1 at Pittsburgh Dec. 9, 2012

Interceptions — 1 (2 times) Last: vs. Buffalo Dec. 11, 2011



RICHARD GOODMAN

Wide Receiver-Kick Returner 6-0, 192 3rd NFL Season 4th with Chargers Free Agent – '10 Florida State St. Thomas Aquinas HS Ft. Lauderdale, Fla.

Richard Goodman, or "Goody" as he's known by teammates, is raising the bar in San Diego. He's been the team's featured kick returner the last two seasons and he set the franchise record for the longest kickoff return in team history when he brought back a kick 105 yards for a touchdown in the 2011 season finale against Oakland. Goodman was in the midst of another big year in 2012 when he was felled by a hamstring injury while returning the opening kickoff during the Bolts' Oct. 28 game in Cleveland. The injury ended a franchise-record streak for Goodman of seven straight games (dating back to 2011) in which he had at least one return of 30 yards or longer.

Before the injury, Goodman was averaging 27.6 yards per return for the season, same as his career average. Had he played the full 2012 season, Goodman most likely would have attained the necessary 75 returns to qualify for the team's all-time kickoff return average record (25.3), set by Leslie "Speedy" Duncan. Through a rigorous rehabilitation program, Goodman's hamstring has completely healed and with another solid season and 24 more kickoff returns, he should easily take over the franchise mark in 2013.

A gym rat, Goodman loves to work out. He plays football with a chip on his shoulder after almost being overlooked to play at a major college. As a prep at powerhouse St. Thomas

Aquinas High School in Ft. Lauderdale, Fla., Goodman didn't even play until his senior year. By then, most of the major colleges had doled out their scholarship offers, but when he began to beat some of the top prep recruits in the state during the playoffs his senior season, colleges began to take notice. Florida State was one of the first to offer a scholarship and the sincerity of former coach Bobby Bowden is what led Goodman to Tallahassee to play for the Seminoles.

One of Goodman's childhood heroes was Michael Irvin, another alum of St. Thomas Aquinas. The two men grew up in the same area and Goodman has tried to train, compete and approach the game the same way that the Hall of Fame receiver did during his illustrious career. Goodman's best friend is another St. Thomas alum, Chicago Bears safety Major Wright.

Goodman is the oldest of four children who was raised by a single mom with help from his paternal grandmother, Olinthia, who passed in 1998. Now that he's grown, Goodman has ambitions of starting a foundation to assist single moms. Goodman has a teardrop tattooed below his right eye in memory of his late grandmother and another on his left forearm that's a tribute to his mother.

In his spare time, Goodman works to elevate his game and become a better person off the field.

TRANSACTION HISTORY: Signed two-year contract, May 10, 2010...waived Sept. 4 and re-signed to practice squad, Sept. 6...signed to active roster, Oct. 13...waived Nov. 6 and resigned to practice squad, Nov. 10...placed on practice squad-lnjured, Dec. 1...re-signed Feb. 11, 2011 and March 28, 2012.

2012: Season-long 39-yard kickoff return Oct. 15 vs. Denver marked seventh-straight game (dating back to 2011) with return of 30 yards or longer...injured hamstring on opening kickoff of following game Oct. 28 at Cleveland, ending streak ...placed on "Reserve-Injured" Oct. 30. 2011: AFC Special Teams Player of Week after team-record 105-yard kickoff return touchdown Jan. 1 at Oakland...first-career NFL score... finished game with 215 kickoff return yards, third-most in game in team history. 2010: Practice squad Weeks 1-5...

signed to active roster before Oct. 17 game at St. Louis....two special teams tackles vs. Rams...first-career catch (25 yards) and two more special teams stops Oct. 24 vs. New England.

COLLEGE: Career totals of 54 catches for 602 yards and three touchdowns...recovery of onside kick preserved 12-6 win at Colorado in 2007...fractured fibula in eighth game of 2007 season vs. Duke...redshirted entire '08 season while recovering... played at Florida State from 2005-09...degree in social science.

PERSONAL: Born in Ft. Lauderdale, Florida... all-county at city's St. Thomas Aquinas High...career-high three interceptions in 2004 state championship game.

Regula	ar Season		Receiving			S	pecial Teams	Kickoff Returns		
Year	Team	G-S	NoYds.	Avg.	Long	TD	Tackles	NoYds. Av	g. Long	TD
2010	San Diego	3-0	1-25	25.0	25	0	5	0-0 0	.0 0.	0
2011	San Diego	16-0	0-0	0.0	0	0	5	34-936 27	.5 105t	1
2012	San Diego	7-0	0-0	0.0	0	0	2	18-497 27	.6 39	0
	Totals	26-0	1-25	25.0	25	0	10	52-1,433 27	.6 105t	1

Regular-Season Single-game Highs

Kickoff Returns — 6 (2 times) Last: at Oakland Jan. 1, 2012 Kickoff Return Yards — 215 at Oakland Jan. 1, 2012 Kickoff Return Long — 105t at Oakland Jan. 1, 2012 Kickoff Return TDs — 1 at Oakland Jan. 1, 2012



LADARIUS GREEN

Tight End 6-6, 240 2nd NFL Season 2nd with Chargers Draft 4 – '12 Louisiana-Lafayette Booker T. Washington HS Pensacola, Fla.

For Ladarius Green, the Chargers' fourth-round pick in the 2012 NFL Draft, his rookie season was an opportunity to watch, learn, spend time in meetings with, and train alongside a future Hall of Fame tight end in Antonio Gates.

Green played in just four games as a rookie, showing flashes of what's to come with four catches for 56 yards. Now in his second pro season, the door of opportunity is wide open as he'll have a chance to see more playing time in the Chargers' new offensive system.

Green came from the University of Louisiana-Lafayette where he was a three-time All-Sun Belt League choice. The 6-6, 240-pounder caught 149 passes for 2,201 yards and 22 touchdowns during his career with the Ragin' Cajuns and his 22 touchdown catches were the second-most in school history behind NFL free agent wide receiver Brandon Stokley. Green played his final college game against San Diego State in the 2011 New Orleans Bowl and his five-catch.

121-yard with a touchdown effort left an impression on the local fan base.

Green excelled in the classroom at ULL, earning a degree in finance in just three-and-a-half years. He aspires to one day pursue a career in investment banking.

Both of Green's parents, Shannon and Walter, served in the Army and Green was born in Berlin, Germany, while his parents were serving.

Despite his 6-6 frame, Green's nickname is "Pee Wee." It is a moniker he was given as a high school junior when he stood just 5-10. Even though he hit a major growth spurt shortly thereafter and shot up to his present height, the name had stuck and teammates still refer to him as Pee Wee.

Green's first cousin is former Chargers guard Tyronne Green. They were teammates during Ladarius' rookie season in San Diego.

TRANSACTION HISTORY: Fourth-round pick (110), April 28, 2012...signed May 11.

2012: First-career catch went for season-long 31 yards on 3rd-and-6 play in Chargers' Sept. 16 win over Tennessee... season-high three catches Nov. 18 at Denver.

COLLEGE: First-team All-Sun Belt as junior and senior, and second-team as sophomore...also named to All-Louisiana College Football's first team...invited to 2012 Senior Bowl... in final college game vs. rival Louisiana-Monroe, tied school

record with 13 catches, good for 136 yards and two touch-downs...also recovered onside kick with 2:05 left in fourth quarter to set up game-winning touchdown drive... 91-yard catch in 2009 was third-longest in Sun Belt history and fourth in school history...Team MVP as sophomore in '09 after ranking third in conference in yards per game and yards per catch...played at Louisiana-Lafayette from 2008-11.

PERSONAL: Born in Berlin, Germany...all-area tight end at Booker T. Washington High in Pensacola...selected to play in 2007 Pensacola All-Star Classic.


Regula	r Season		Receiving		Special Team			
Year	Team	G-S	NoYds.	Avg.	Long	TD	Tackles	
2012	San Diego	4-0	4-54	14.0	31	0	0	

Regular-Season Single-game Highs

Receptions — 3 at Denver Nov. 18, 2012 Receiving Yards — 31 vs. Tennessee Sept. 16, 2012 Receiving Long — 31 vs. Tennessee Sept. 16, 2012

CHARGERS GREATEST COMEBACK WINS

Date	Opponent	Trailed by:	Final Score
Nov. 12, 2006	at Cincinnati	21 in third quarter (7-28)	49-41
Dec. 14, 2008	at Kansas City	18 in third quarter (3-21)	22-21
Sept. 4, 1994	at Denver	18 in second quarter (6-24)	37-34
Nov. 22, 1998	Kansas City	17 in fourth quarter (17-34)	38-37
Nov. 19, 2006	at Denver	17 in third quarter (7-24)	35-27
Jan. 8, 1995	Miami	15 in third quarter (6-21)	22-21
Dec. 9, 2007	at Tennessee	14 in fourth quarter (3-17)	23-17 (OT)
Nov. 18, 1984	Miami	14 in fourth quarter (14-28)	34-28 (OT)
Nov. 13, 1994	at Kansas City	13 in third quarter (0-13)	14-13
Dec. 17, 1989	at Kansas City	13 in second quarter (0-13)	20-13
Nov. 8, 1987	at Indianapolis	13 in third quarter (0-13)	16-13
Sept. 10, 1960	Dallas Texans	13 in fourth guarter (7-20)	21-20



CHRIS GRONKOWSKI

Fullback 6-2, 245 4th NFL Season 1st with Chargers Free Agent – '13 Arizona Williamsville HS Williamsville, N.Y.

In April, the Chargers signed former Denver Broncos full-back Chris Gronkowski.

A University of Arizona alum, Gronkowski has appeared in 35 career games, including 14 for Denver last season.

Gronkowski is the older brother of New England's Rob Gronkowski and the younger brother of Cleveland's Dan Gronkowski. The three brothers are the first trio from one family to play in the NFL since Brian, Gary and Rich Baldinger

all play Gronkov was a

all played in the league in 1992. The Gronkowski's great-grandfather, Ignatius, was a member of the United States

Olympic Cycling Team that competed in Paris in 1924, and their father, Gordon, played offensive line at Syracuse.

Besides playing for Chargers Head Coach Mike McCoy last season in Denver, Gronkowski also has history with Chargers General Manager Tom Telesco. He began his career with Dallas as an undrafted free agent in 2010. Waived by the Cowboys prior to the 2011 season, Gronkowski was claimed by Indianapolis, where Telesco was the Colts' Director of Player Personnel. The Colts traded Gronkowski to the Broncos in May 2012.

A native of Williamsville, New York, Gronkowski began his collegiate career at the University of Maryland and later transferred to Arizona. He played baseball for the Wildcats in 2006 and joined the football team in 2007.

TRANSACTION HISTORY: Signed with Dallas as undrafted rookie, April 30, 2010...waived Sept. 3, 2011...claimed by Indianapolis, Sept. 4...traded to Denver, May 23, 2012...contract expired, March 12, 2013...signed with Chargers, April 23.

2012: Lone catch of season (11 yards) Sept. 23 vs. Houston. **2011:** Four special teams tackles in seven games before going on "Reserve-Injured" Oct. 25 with pectoral injury. **2010:** First NFL start and first-career touchdown catch (1 yard) to give Cowboys 14-10 lead over Chicago Sept. 19... season-high three catches vs. Bears.

COLLEGE: Played in 26 games with 15 starts, catching 12 passes for 218 yards and three touchdowns...began career as redshirt at Maryland in 2005...transferred to Arizona and was reserve on baseball team in 2006...played football from 2007-09...second-team Academic All-Pac-10 as accounting major.

PERSONAL: Born in Amherst, N.Y....lettered three years in football and baseball at Williamsville (N.Y.) High School...all-league and All-Western New York on gridiron...


Regula	r Season		Rushing				Receiving			Spe	cial Teams
Year	Team	G-S	NoYds.	Avg.	Long	TD	NoYds.	Avg.	Long	TD	Tackles
2010	Dallas	14-7	5-17	3.4	8	0	7-35	5.0	12	1	0
2011	Indianapolis	7-0	0-0	0.0	0	0	0-0	0.0	0	0	4
2012	Denver	14-0	0-0	0.0	0	0	1-11	11.0	11	0	4
	Totals	35-7	5-17	3.4	8	0	8-46	5.8	12	1	8

Additional Statistics

Kickoff Returns — 2010 (2-23, 11.5 avg., 13 Long); 2012 (1-0); Total (3-23, 7.7 avg, 13 Long)

Single-game Highs

Rushing Attempts — 3 at Philadelphia Jan. 2, 2011
Rushing Yards — 9 at Philadelphia Jan. 2, 2011
Rushing Long — 8 at Washington Sept. 12, 2010
Receptions — 3 vs. Chicago Sept 19, 2010
Receiving Yards — 13 vs. Chicago Sept. 19, 2010
Receiving Long — 12 vs. Washington Dec. 19, 2010
Receiving Touchdowns — 1 vs. Chicago Sept. 19, 2010



NICK HARDWICK

Center 6-4, 305 10th NFL Season 10th with Chargers Draft 3B - '04 Purdue Lawrence North HS Indianapolis, Ind.

The Chargers' Lineman of the Year in 2011 and 2012, and a member of the Chargers 50th Anniversary All-Time Team, Hardwick has long been a steadying force as the senior member of the team's offensive line.

Hardwick was one of only two linemen to start every game last season on a line that saw three different starting left tackles, and two different starters at both left guard and right tackle. He now heads into his 10th NFL season in 2013 having started 50 straight games at center and a total of 119 for his career.

Hardwick had one of his best seasons as a pro in 2012, though for a time he contemplated stepping away from the game and from the only city he's played in as a professional. After the 2011 season ended, Hardwick became an unrestricted free agent, he had recently become a new father, and he had just watched one of his best friends and linemates left guard Kris Dielman - retire after suffering a serious concussion. All three factors led Hardwick to ponder whether he wanted to continue playing football, and if he did, whether he wanted to play it in San Diego or make a fresh start elsewhere. But when the dust settled just prior to the start of free agency, Hardwick decided that home is where the heart is, and he opted to sign a new three-year contract with the Chargers. It was a big decision for Hardwick and his family, but having the chance to continue his career in the same city where he started lifted a huge burden from the shoulders of he and his wife, Jayme.

With all the accolades, it's hard to believe that just four seasons ago in 2009, Hardwick suffered an ankle injury so severe that it nearly ended his career. He missed 13 games that season, but returned in time for a late-season push to the playoffs and he hasn't missed a game since. Charged with calling out the blocking schemes and making changes at the line of scrimmage, Hardwick shares a close bond with quarterback Philip Rivers.

When Hardwick returned from the ankle injury and started all 16 games for the NFL's No. 1 ranked offense in 2010, teammates honored him with a share of the team's Emil Karas Memorial Award as its most inspirational player.

A Pro Bowl selection in 2006, Hardwick has been a starter since his rookie season (2004). The Chargers have rushed for at least 1,700 yards in all but one season that he has started at least 12 games, including a team-record 2,578 yards in '06.

Hardwick grew up in Indianapolis. As a youth, he played hockey on an international traveling team and was a standout prep wrestler. With wrestling as a possible ticket to fulfill his dreams of becoming a Marine aviator, Hardwick went to Purdue on a Marine Corps ROTC Scholarship. One of his father's cousins, Joe McCormick, was a former Air Force pilot and he inspired Hardwick to acquire his pilot's license before he turned 18. He earned the money to pay for his flying lessons by collecting golf balls at a local driving range. But Hardwick's

mission was altered after former Chargers quarterback Drew Brees led the Boilermakers to the 2001 Rose Bowl. Hardwick saw the excitement it generated on the Purdue campus,

and the following fall he decided to walk on to the school's football team. A year after earning a spot as a scout team defensive tackle, he became the Boilermakers' starting center and earned all-conference honors.

Hardwick maintains close ties to his alma mater where Jayme also competed as a member of the school's women's soccer team. In 2007, he endowed an annual football scholarship that is given to a walk-on player who earns it, just as Hardwick did. And in 2008, Purdue presented him with the Drew Brees Mental Attitude Award, presented by the Joe Tiller/Northwest Indiana Chapter of the National Football Foundation. Hardwick became the fourth former Boilermaker to receive the award.

Owner of a management degree from Purdue, Hardwick is the Chargers' union representative and he guided the players through the NFL Lockout in 2011. He sharpened his business acumen when he attended the NFL's Business and Entrepreneurial Program at the Wharton School at the University of Pennsylvania in 2009. It is a special program where NFL players and front office employees spend a week learning a broad range of business topics from some of the country's most well-known educators.

In December 2011, the Hardwicks became first-time parents. Hudson Harold Hardwick, was born the night before the Chargers' nationally-televised game against the Baltimore Ravens and the next night, NBC showed America a picture of baby Hudson during the broadcast of the game.

Hardwick has been involved in a number of charitable causes throughout his career, but his main devotion is to the

Marine Corps-Law Enforcement Foundation (MCLEF), an organization that raises money to provide



advanced education for the children of Marines and law enforcement officers killed in the line of duty.

In his free time, Hardwick enjoys reading, drawing and spending time at the beach with his family.

TRANSACTION HISTORY: Third-round pick (66), April 24, 2004...signed July 29...signed six-year contract, June 16, 2006 and three-year deal, March 14, 2012.

2012: Helped Chargers rush for season-high 148 yards and two touchdowns in Sept. 16 win over Tennessee...anchored line that didn't allow any sack yards in 42 passing plays, while Philip Rivers threw three touchdown passes in Dec. 9 win at Pittsburgh for Chargers' first-ever regular-season win in Steel City. **2011:** Chargers' Lineman of Year...Pro Bowl third-alternate...anchored line in season-high 206-yard

rushing day Oct. 9 at Denver...part of offensive line that earned **Madden Protectors Award** after not allowing any sacks in 26 pass plays and helping to block for 153 rush yards and touchdown in season-ending win at Oakland. **2010: Chargers' co-Most Inspirational Player**...offensive line blocked for 180 rush yards and allowed just one sack in 41-10 win vs. Arizona Oct. 3...offensive line named **Madden Most Valuable Protectors** after season-high 207 yards rushing in 31-0 win vs. Kansas City Dec. 12. **2009:** Injured left ankle Week 1 at Oakland and inactive next 13 games... returned for Dec. 25 win at Tennessee and helped Chargers rush for 166

yards. 2008: Pro Bowl third-alternate...inactive Weeks 1-3 (foot)...Week 14 at Kansas City, left in 3Q (concussion), but started following week when Rivers threw career-high four touchdowns in 41-24 win at Tampa Bay... anchored teamrecord 289-yard rushing performance in AFC West-clinching win vs. Denver Dec. 28...blocked for 167-yard rush night in Jan. 5 Wild Card win vs. Indianapolis as Bolts scored game-winning touchdown on 22-yard run in overtime. 2007: USA Today Sports Weekly All-NFL and USA Today All-Joe...Pro Bowl second-alternate...Oct. 7 at Denver, offensive line cleared way for 214 yards rushing... injured foot Oct. 14 vs. Oakland and inactive Weeks 7-10...returned Nov. 25 vs. Baltimore... anchored 191-yard rush effort in 24-10 win at Kansas City Dec. 2, including touchdowns of 31 and 28 yards in third and fourth quarters to break 10-10 tie...blocked for 274 yard rush game, then second in team history, with no sacks Dec. 16 vs. Detroit...no sacks in Jan. 13 Divisional Playoff win at Indianapolis and offensive line had perfect blocks as Billy Volek scored game-winning touchdown on one-yard quarterback sneak in fourth quarter. **2006: Pro Bowl**...241 rush yards and three touchdowns



with no sacks in 40-7 win vs. Tennessee Sept. 17...150 yards rushing Week 3 vs. Baltimore, which was ranked No. 1 in NFL vs. run and surrendering 34.3 rush ypg coming into contest...216 rush yards Oct. 29 vs. St. Louis...offensive line named

Chargers Alumni Players of Week after Nov. 19 win at Denver...anchored 265-yard rush game, then fifth-best in team history, in 20-9 win over Kansas City Dec. 17. 2005: Paved way for 268 yards rushing, then third in team history, and no sacks in ESPN Sunday Night Football game Sept. 25 vs. New York Giants...no sacks and 183 rush yards Oct. 2 at New England to end Patriots' NFL-record 21-game home win streak...injured ankle Oct. 16 vs. Oakland and inactive Weeks 7-9...returned Week 10 vs. Buffalo...created running lanes for 202-yard rush effort, including game-winning touchdown run in overtime, at Washington Week 11...line blocked for 206 rush yards in 26-17 win at Indianapolis Dec. 18. 2004: ESPN.com All-Rookie...injured knee Oct. 3 vs. Tennessee and inactive Weeks 5-6...starting offensive line Chargers Alumni Players of Week following Nov. 28 win at Kansas City...injured ankle in Wild Card vs. N.Y. Jets...returned for one play and but suffered knee injury and didn't return.

COLLEGE: Second-team All-Big Ten...Purdue Pit Bull Award for tenacity and intensity as senior...Academic All-Big Ten as junior...walk-on in 2001 and earned scholarship in 2002... played at Purdue from 2001-03...economics degree.

PERSONAL: Born in Franklin, Indiana...three wrestling letters at Lawrence North High in Indianapolis...member of state championship wrestling team...played football as freshman.

Games Played-Started: 2004 (14-14, San Diego); 2005 (13-13, San Diego); 2006 (16-16; San Diego); 2007 (12-12; San Diego); 2008 (13-13, San Diego); 2009 (3-3, San Diego); 2010 (16-16, San Diego); 2011 (16-16, San Diego); 2012 (16-16, San Diego) Total (119-119).

Postseason Games Played-Started: 2004 (1-1, San Diego); 2006 (1-1, San Diego); 2007 (3-3; San Diego); 2008 (2-2, San Diego); 2009 (1-1, San Diego); Total (8-8).

CHARGERS IN POWER BLUES



The Chargers' "Power Blue" / powder blue jerseys first reappeared in 1994 during the NFL's 75th Anniversary Season. Since then, the Chargers have worn their alternate jersey 24 times, posting a 14-10 record in those games. The team redesigned its uniform in 2007, introducing a new version of the powder blue alternate jersey, and the team is 9-5 in the most current version. From 1994-06, Chargers wore their "Throwback" jerseys, modeled after uniforms worn by 1963 AFL Championship squad, 10 times and posted a 5-5 record.

Philip Rivers

Date 10/09/94 12/05/94 10/29/00 11/03/02 09/21/03 10/10/04 10/10/05 11/20/05 10/08/06 11/05/06 10/14/07	Opponent Kansas City Los Angeles Raiders Oakland New York Jets Baltimore Jacksonville Pittsburgh Buffalo Pittsburgh Cleveland Oakland	L L W L W W	20-6 17-24 13-15 13-44 10-24 34-21 22-24 48-10 23-13 32-25 28-14	Date 10/12/08 12/04/08 01/03/09 09/14/09 10/19/09 11/29/09 12/05/10 12/16/10 11/27/11 10/15/12	Opponent New England Oakland Indianapolis at Oakland Denver Kansas City Oakland San Francisco Denver Baltimore Denver	W/L W W W L W L W L	Score 30-10 34-7 23-17 OT 24-20 23-34 43-14 13-28 34-7 13-16 OT 34-14 24-35
11/11/07	Indianapolis	W	23-21	11/25/12	Baltimore	L	13-16 OT



MIKE HARRIS

Tackle 6-5, 318 2nd NFL Season 2nd with Chargers

Free Agent - '12 UCLA **Duarte HS** Duarte, Calif.

One of the gutsiest performances of the 2012 season was turned in by an undrafted rookie from UCLA. Mike Harris exceeded all expectations as he performed at one of the NFL's most-challenging positions.

A former right tackle at UCLA, the 6-5, 318-pounder wasn't even one of the team's most sought after undrafted free agents. But when injuries kept incumbent starter Jared Gaither off the field during training camp, Harris became the "next man

up." He performed well in Gaither's absence and slowly began to earn the confidence of his teammates and the coaching staff. And when the 2012 season opener in Oakland arrived, Harris was tabbed as the team's starting left tackle.

Harris had his ups and downs as a rookie but he ended up playing in 15 games with nine starts and that experience will give him a leg up on the competition as he heads into his second professional season.

TRANSACTION HISTORY: Signed May 14, 2012

2012: First-career start on ESPN's Monday Night Football Sept. 10 at Oakland...started Games 1-3, 6, 9-12 and 15 at left tackle...helped Chargers rush for season-high 148 yards and two touchdowns in Sept. 16 win over Tennessee...inactive Dec. 9 at Pittsburgh due to ankle injury.

COLLEGE: Started 42 career games at right tackle...offensive recipient of Captain Don Brown Memorial Award as team's most improved player in 2008...redshirted in 2007...played at UCLA from 2008-11...history major...Athletic Director's Honor Roll (Fall 2007).

PERSONAL: Born in Oakland, Calif....CIF Southern Section Mid-Valley Team and Lineman of Year in Montview League as senior at Duarte (Calif.) High...second-team all-league as junior ...member of 1,000-pound Weightlifting Club...lettered four years as basketball center and three years in track and field.

Games Played-Started: 2012 (15-9, San Diego).



MELVIN INGRAM

Outside Linebacker 6-2, 265 2nd NFL Season 2nd with Chargers Draft 1 – '12 South Carolina Richmond County HS Rockingham, N.C.

The Chargers' defense suffered a major blow in May when Ingram, the team's first-round draft pick in 2012 and a projected starter at outside linebacker, suffered a torn ACL in his left knee.

Ingram was coming off a rookie campaign in which he racked up 18 quarterback pressures, tied for second-most on the squad, along with 12 special teams tackles, which tied for the team lead. He played in all 16 games, made two starts and gained valuable experience while working amidst a veteran-laden group of fellow linebackers.

Ingram's marriage to the Chargers was a match that drew much excitement as he was still on the board when the Bolts held the 18th choice in the first round of the 2012 NFL Draft. There had been knocks about his 30 1/2 inch reach, short by NFL standards, but Ingram had been a jack-of-alltrades at the University of South Carolina. He posted the fourth-most sacks in school history and the fifth-most tackles for loss on his way to being named just the third consensus first-team All-America in school history, and the first since 1984. Ingram was a team captain as a senior and a key cog on a Gamecocks squad that ranked third in the nation in total defense and 11th in scoring D. He was also part of a resurgence at South Carolina that peaked when the Gamecocks won a school-record 11 games in his final season, including a 30-13 win over Nebraska in the Capital One Bowl on New Year's Day.

Once he arrived in San Diego, it didn't take long to silence the naysayers about whether his reach would hinder his ability to make plays on the professional level. During the first quarter of

his first NFL game, a preseason contest against the Green Bay Packers, Ingram pressured reigning NFL MVP Aaron Rodgers into a hurried throw that was intercepted by one of Ingram's teammates. It was a big moment against a quarterback who threw 45 touchdowns and only six interceptions the entire previous season and it would be a sign of things to come.

For Ingram's family back in Rockingham, North Carolina, his success was hardly a surprise. His father, George Melvin Ingram, Jr., predicted that his infant son would one day play in the NFL prior to his premature passing from a massive heart attack in 1998. Raised by his mom, Nancy, and two older sisters, Ingram became a cult hero in Rockingham where the football star and three-year starter at point guard for the school's basketball team earned the nickname "SupaMelvin."

So gifted was Ingram that he once walked out of a high school math class so he could go to the school's gym to break the hang-clean record in his school clothes. After a brief warmup, he did so with a lift of 380 pounds, five more than the previous school record. And prior to the 2006 Shrine Bowl All-Star Game featuring the top high school seniors from North and South Carolina, Ingram threw the fastest pass during a pregame carnival, posting the fastest throws with both his left and right hands. In addition to his athletic feats, Ingram has no problem doing a standing back-flip, he can spin a football in his hand, he can dunk one over a crossbar, he can dunk a basketball with ease and he can throw a football more than 70 yards without taking a step.

TRANSACTION HISTORY: First-round pick (18), April 26, 2012...signed May 11.

2012: In first regular-season game Sept. 10 at Oakland, ended Raiders' first series with forced fumble that was recovered by Antwan Barnes...was later key figure in aborted play that resulted in 25-yard loss, leading to punt and touchdown on ensuing possession for 10-3 lead...and late in fourth quarter, onside kick recovery enabled Chargers to close out 22-14 victory...team-high three quarterback pressures and first career sack Oct. 28 at Cleveland... first NFL start Nov. 18 at Denver's Sports Authority Field... team and season-high four special teams tackles in Dec. 30 season finale vs. Oakland.


COLLEGE: Associated Press and consensus first-team All-America as senior...first-team All-SEC by AP and coaches... three-time SEC Player of Week in 2011 following Georgia, Vanderbilt and Auburn games...tied school record with 10 sacks in 2011, third-most in SEC and 13th-most in nation, in addition to 15 tackles for loss, third in school history and fifth in conference...led team and ranked third in SEC with nine sacks as junior...finished career with 109 tackles, 21.5 sacks, 30.5 tackles for loss and two interceptions...redshirted in 2008...played at South Carolina in 2007 and from 2009-11...degree in African-American studies.

PERSONAL: Born in Hamlet, N.C....All-Mid Southern Conference and all-region linebacker and wide receiver as senior at Richmond County High in Rockingham, N.C....returned fumble for touchdown in 2006 Shrine Bowl

Regular	Season								Pass	Fumbles		Special Teams
Year	Team	G-S	TackAsst.	Total	Sacks-Yds.	IntYds.	Long	TD	Def.	ForRec.	TFL	Tackles
2012	San Diego	16-2	18-11	29	1-6	0-0	0	0	5	2-0	5	12

Single-game Highs

Tackles — 4 vs. Atlanta Sept. 23, 2012 Sacks — 0.5 (2 times) Last: at New York Jets Dec. 23, 2012



JARRET JOHNSON

Outside Linebacker 6-3, 260 11th NFL Season 2nd with Chargers UFA (Baltimore) - '12 Alabama Chiefland HS Cedar Key, Fla.

Jarret Johnston plays perhaps one of the most unremarkable positions in football. A strong-side linebacker in a 3-4 defense, it's a position where you're unlikely to load up the stat sheets with staggering numbers, but in the defensive scheme, Johnson is one of the most important players for its success. And few have ever played the position as well as Johnson has for 10 NFL seasons.

Johnson came to the Chargers in 2012 as one of the NFL's top-rated free agents. Listed as the 14th-best available free agent by Sl.com, he signed a four-year contract with the Chargers last March.

Johnson brought stability to the strong-side 'backer position for the Chargers, as well as a tremendous work ethic that was ingrained in him during nine seasons with the 2012 Super Bowl Champion Baltimore Ravens. Johnson served as a valued mentor for fellow strong-side linebacker, Melvin Ingram, the Chargers' top pick in last season's NFL Draft, and he finished his first season in San Diego with 47 tackles and 1.5 sacks. But more importantly, Johnson's consistency and effort helped the Bolts rank ninth in the NFL in total defense and sixth against the run.

Johnson's durability is one of the traits that made him so attractive to the Chargers. He left Baltimore having played in a team-record 129-straight regular-season games, including 80 consecutive starts. Nicknamed "J.J." and "Double-J" by his former teammates in Baltimore, Johnson epitomized the term "blue-collar player" during his nine seasons wearing the Ravens' purple and black.

Johnson, wife Anna, and daughter, Molly-Caroline, reside in Niceville, Fla., close to Eglin Air Force Base. Johnson has long been a supporter of our nation's armed forces and with San Diego's large population of Marines and Navy personnel along with the team's outreach to area installations, Johnson felt right at home.

Johnson is an avid outdoorsman who loves to boat, hunt and fish. He comes from a family with a long and trying legacy of men who made a living as commercial crabbers and fish-

TRANSACTION HISTORY: Fourth-round pick (109) by Baltimore, April 27, 2003...signed with Ravens, July 26...resigned with Ravens March 17, 2006, March 6, 2007 and Oct. 10, 2009...contract expired March 13, 2012...signed with Chargers, March 17.

2012: Made 100th-career start Oct. 7 vs. New Orleans... helped seal Nov. 1 win vs. Kansas City with fourth-quarter end zone sack and strip of Matt Cassel that was recovered by Shaun Phillips for touchdown and 24-6 lead...streak of 90-consecutive starts ended Nov. 18 in Denver when team opened game in nickel package...ended NFL's second-longest streak of consecutive starts among active linebackers...inactive Dec. 2 vs. Cincinnati (back)...ended streak of 140 consecutive games played, which was fourth-longest among active linebackers...first missed game since rookie season (Dec. 21, 2003 at Cleveland), which was only other missed game during his career...returned to lineup week later and made key play during Dec. 9 win at Pittsburgh, Chargers' first-ever victory in Steel City...in third quarter on

ermen. Beginning with his great-grandfather, all of the men in the Johnson family worked on the water, including his father, Ludwig, who was tragically lost at sea when Jarret was just two weeks shy of his eighth birthday. Johnson grew up fishing with his father and his death took a severe emotional toll. It also left his mother, Aida, alone to take care of Johnson and his sister, Mary Beth, with no job and no insurance. She returned to nursing school and made ends meet working a job as an emergency response technician. The only drawback was that the job required her to drive nearly 150 miles each day to and from work. To aid the family after Ludwig's death, one of Jarret's dad's best friends, Harry Rogers, who had worked on oil rigs up in Alaska, relocated to Florida to help Aida and provide Johnson with a father figure. Several years later with life more stable, Aida moved the family to Chiefland, Fla., where Johnson launched his football career at Chiefland High School. It set Johnson on a path in which he would become the first male in the family to not work as a fisherman.

For a long time, Johnson resented the water, but a couple of years ago while visiting Rogers in Florida as he was fighting a losing battle with cancer, Johnson stumbled upon an old book that contained some of his father's old fishing logs. He discovered that his father not only fished for a living, but worked as a fishing guide, a fireman, and he even wrote a fishing report for the local newspaper. This discovery and all that the books contained helped provide Johnson with some closure and it rekindled an interest in fishing and being on the water.

Johnson again lives on the water in Niceville where he owns a 22-foot Pathfinder fishing boat and has aspirations of one day becoming a commercial fishing guide. He recently purchased a large boat and name it "Hot Spur," in honor of his great grandfather, a Danish immigrant whose first fishing boat went by the same name.

And even though Johnson enjoys hunting and fishing, he has a Chocolate Labrador Retriever and has been a spokesperson for the Humane Society and several campaigns aimed at stopping animal abuse.

first play after touchdown had given Bolts 20-3 lead, he drove Steelers tight end backwards into end zone and turned attempted pass into lateral fumble that Quentin Jammer dove on for touchdown and 27-3 lead. 2011: USA Today All-Joe...AFC Defensive Player of Week after fumble recovery and return 26 yards in 34-17 win over NY Jets Oct. 2...started franchise-record 74th-straight game Nov. 20 vs. Cincinnati. **2010:** Played in 100th-consecutive game Sept. 26 vs. Cleveland...tied team lead with seven stops to go with sack and forced fumble in 30-24 win over New Orleans Dec. 19...helped hold Saints to 27 yards rushing, fifth-fewest allowed in franchise history... played in 112thstraight game to set new Ravens record Dec. 26 at Cleveland. 2009: Set career-highs with six sacks and two interceptions...career-best two sacks Sept. 13 vs. Kansas City...sack in 100th career game Oct. 11 vs. Cincinnati...interception and eight yard return Dec. 7 at Green Bay...pick and pass defensed in 31-7 win over Chicago Dec. 20 as defense held Jay Cutler to franchise-record-low 7.9 passer rating... first-career playoff sack in Divisional round Jan. 16 at Indi-

VETERANS & RETURNING PLAYERS

anapolis. 2008: Forced fumble, fumble recovery and 1.5 sacks in 36-7 win over Philadelphia Nov. 23. 2007: Careerhigh 94 tackles in first year as full-time starter despite playing most of season with broken thumb...career-best 11 tackles and forced fumble in 20-13 win over NY Jets Sept. 16...season-high five quarterback hits and pass defensed in 22-3 win over St. Louis Oct. 14. 2006: Saw action at defensive end, outside linebacker and middle linebacker with halfsack during 27-0 win over Pittsburgh Nov. 26. 2005: 2005 Extra Effort Award from Ravens Roost No. 7 (Haggerstown, Md.) for Raven who worked hardest and provided extra-effort on field...first-career sack and forced fumble in 16-13 overtime win vs. Steelers Nov. 20. 2004: First-career interception and six-yard touchdown return in Jan. 2 season finale vs. Miami. 2003: Started first career

game as left defensive end Nov. 30 vs. San Francisco and broke up pass which led to interception.

COLLEGE: Only two-time team captain in Crimson Tide history...first-team All-SEC as junior and senior, while gaining second-team honors as sophomore...finished career with 190 tackles, 23 sacks and 25 tackles for loss...left school ranked second in sacks and tied for second in tackles for loss...only Derrick Thomas (52) had more sacks...played at Alabama from 1999-2002...public relations major.

PERSONAL: Born in Homestead, Fla...second-team all-state defensive end and tackle as junior at Chiefland (Fla.) High after leading team to state title game.

Regular	Season								Pass	Fumbles		Special Teams
Year	Team	G-S	TackAsst.	Total	Sacks-Yds.	IntYds.	Long	TD	Def.	ForRec.	TFL	Tackles
2003	Baltimore	15-1	9-9	18	0-0	0-0	0	0	1	0-0	0	0
2004	Baltimore	16-0	17-13	30	0-0	1-6	6t	1	1	0-1	0	0
2005	Baltimore	16-12	37-24	61	1.5-4	0-0	0	0	2	1-0	2	0
2006	Baltimore	16-2	23-12	35	1.5-16.5	0-0	0	0	2	0-0	2	6
2007	Baltimore	16-16	59-35	94	2-19	0-0	0	0	2	2-0	2	0
2008	Baltimore	16-16	46-36	82	5-32	0-0	0	0	4	2-1	5	0
2009	Baltimore	16-16	49-21	70	6-45	2-8	8	0	4	1-0	6	0
2010	Baltimore	16-16	50-27	77	1.5-10	0-0	0	0	2	2-0	2	0
2011	Baltimore	16-16	40-16	56	2.5-20.5	0-0	0	0	3	1-1	3	0
2012	San Diego	15-14	22-25	47	1.5-10	0-0	0	0	2	1-0	2	0
	Totals	158-109	352-218	570	21.5-157	3-14	8	1	23	10-3	24	6

Postsea	son								Pass	Fumbles		Special Teams
Year	Team	G-S	TackAsst.	Total	Sacks-Yds.	IntYds.	Long	TD	Def.	ForRec.	TFL	Tackles
2003	Baltimore	1-0	0-1	1	0-0	0-0	0	0	0	0-0	0	0
2006	Baltimore	1-0	2-0	2	0-0	0-0	0	0	0	0-0	0	0
2008	Baltimore	3-3	6-0	6	0-0	0-0	0	0	0	1-0	0	0
2009	Baltimore	2-2	7-1	8	1-4	0-0	0	0	0	0-0	1	0
2010	Baltimore	2-2	2-2	4	0-0	0-0	0	0	0	0-0	0	0
2011	Baltimore	2-2	3-3	6	0-0	0-0	0	0	0	0-0	0	0
	Totals	11-9	20-7	27	1-4	0-0	0	0	0	1-0	1	0

Single-game Highs

Single-gaine rigis

Tackles — 11 vs. New York Jets Sept. 16, 2007

Sacks — 2 vs. Kansas City Sept. 13, 2009

Interceptions — 1 (3 times) Last: vs. Chicago Dec. 20, 2009

Interception Return Long — 8 at Green Bay Dec. 7, 2009

Interception Return Touchdowns — 1 vs. Miami Jan. 2, 2005

Postseason Single-game Highs

Tackles — 5 at Indianapolis Jan. 16, 2010 Sacks — 1 at Indianapolis Jan. 16, 2010

CHARGERS REGULAR-SEASON STREAKS

Consecutive Victories

Most (15) At Home (10) Start of Season (11) Nov. 27, 1960—Dec. 3, 1961 Nov. 13, 1960—Dec. 17, 1961 Sept. 10, 1961—Nov. 19, 1961

Consecutive Losses*

Most (11)

At Home (6) On Road (11) Start of Season (11) Sept. 3, 2000—Nov. 19, 2000 Sept. 21, 1975—Nov. 30, 1975 Sept. 21, 1975—Nov. 16, 1975 Oct. 6, 1985—Oct. 26, 1986 Sept. 3, 2000—Nov. 19, 2000 Sept. 21, 1975—Nov. 30, 1975

^{*} Chargers went 14 games (12 losses, 2 ties) without victory on road, 1970-72.



THOMAS KEISER

Outside Linebacker 6-4, 260 3rd NFL Season 1st with Chargers Free Agent - '13 Stanford North Allegheny HS Wexford, Pa.

Keiser joined the Chargers from Carolina in May. He spent his first two seasons with the Panthers, joining them as an undrafted rookie free agent from Stanford in 2011. Keiser made the final cut as a rookie, and in just his second NFL game against Detroit, he racked up two sacks against Lions quarterback Matthew Stafford. He finished his rookie season on the active roster, adding two more sacks and an interception. In 2012, Keiser played in just four games before being placed on the "Reserve-Injured" list Nov. 14 due to a left elbow injury.

At Stanford, Keiser was an honorable mention all-Pac-10 defensive end-outside linebacker. He was also a member of the Stanford Conservative Society, a group that provided venues for conservatives, libertarians, and moderates to meet, mingle, discuss their views, listen to prominent political leaders, and occasionally work on community service projects – such as their annual "Christmas Cards for Soldiers" event. A science, technology and society major with an interest in politics and current events, Keiser served in a leadership capacity, acting as a vice president and financial officer for the group.

TRANSACTION HISTORY: Signed with Carolina as undrafted rookie, July 30, 2011...waived Sept. 4...re-signed to Panthers' practice squad, Sept. 6...signed to active roster, Nov. 8...waived May 13, 2013...signed with Chargers, May 17.

2012: Shared late fourth-quarter sack with Dwan Edwards in 35-27 win Sept. 16 vs. New Orleans...Oct. 21 vs. Dallas, suffered hyperextended left elbow...inactive next three games... placed on "Reserve-Injured" Nov. 14. **2011:** Spent first eight weeks on practice squad...two sacks vs. Detroit's Matthew Stafford Nov. 20 in just second NFL game...12-yard sack and interception off Josh Johnson that led to touchdown Dec. 4 at Tampa Bay...sack vs. Bucs quarterback Josh Freeman Dec. 24.

COLLEGE: Honorable mention All-Pac-10 in 2009...Sporting News first-team Freshman All-America and honorable mention All-Pac-10 in 2008...played in 38 career games with 27 starts, totaling 109 tackles, 31.5 tackles for loss, 19.5 sacks, interception, three forced fumbles and six passes defensed...redshirted in 2007...played at Stanford from 2008-10...science, technology and society major.

PERSONAL: Born in Holidaysburg, Pa...prepped at North Allegheny High School in Wexford, Pa.


Regular	Season								Pass	Fumbles		Special Teams
Year	Team	G-S	TackAsst.	Total	Sacks-Yds.	IntYds.	Long	TD	Def.	ForRec.	TFL	Tackles
2011	Carolina	8-0	8-1	9	4-25	1-9	9	0	0	0-0	4	1
2012	Carolina	4-0	1-1	2	0.5-1	0-0	0	0	0	0-0	1	0
	Totals	12-0	9-2	11	4.5-26	1-9	9	0	0	0-0	5	1

Single-game Highs

Tackles — 3 at Detroit Nov. 20, 2011 Sacks — 2 at Detroit Nov. 20, 2011 Interceptions — 1 at Tampa Bay Dec. 4, 2011

CHARGERS' 10 LARGEST MARGINS OF VICTORY Date Opponent Score Margin Nov. 2, 1963 at New York Jets 53-7 +46

Sept. 17, 1961 Oakland 44-0 +44 1964 Boston* 51-10 +41 Jan. 5, Dec. 14, 1969 Buffalo 45-6 +39 2007 41-3 +38 Oct. 7, at Denver Nov. 20. 2005 Buffalo 48-10 +38 Dec. 22, 1963 58-20 +38 Denver Dec. 16, 2007 Detroit 51-14 +37 Oct. 19. 1980 New York Giants 44-7 +37 Oct. 29, 1961 37-0 +37 Denver * AFL Championship



COREY LIUGET

Defensive End 6-2, 300 3rd NFL Season 3rd with Chargers Draft 1 – '11 Illinois Hialeah HS Miami, Fla.

Corey Liuget made tremendous strides in his second NFL season in 2012. He assembled a campaign that earned him the team's defensive player of the year award, but many thought his season should have ended with a trip to Honolulu to represent the AFC in the Pro Bowl.

The source of Liuget's breakout season actually traced back to the end of his rookie year. The team's first-round pick in the 2011 NFL Draft, Liuget had to grow up in a hurry as the NFL Lockout wiped out what would have been his first offseason. Instead of working out with teammates and studying with coaches, Liuget was forced to go it alone. Then when the lockout ended and the season rolled around, injuries hammered the Chargers' defensive line and the young rookie was pressed into immediate duty. Liuget ended up playing in 15 games with 13 starts. By season's end though, his weight had ballooned to 327 pounds, due in large part to an extended visit from his mom, Lorene, and her home cooking. Rather than continuing to pack on pounds, Liuget made a decision to travel back to Florida where he could train at his alma mater, Hialeah High School in Miami, with former coaches Gary Sanchez, Alex Terry and Steve Smith. The move paid dividends as Liuget lowered his weight to 300 pounds and it set the wheels in motion for his breakthrough season. Liuget went on to lead San Diego's defensive line in sacks (7), tackles (61), tackles for loss (15) and passes defensed (9) in 2012, and his nine passes defensed were second in the NFL among defensive linemen behind Houston's J.J. Watt's 15. Liuget's improved conditioning also contributed to a strong finish to the season as he tallied five sacks in the team's last six games, including a career-high two in the Chargers' Dec. 23 win over the New York Jets.

Work ethic is one trait that was drilled into Liuget at an early age. His father, DeJa, was killed while visiting Corey's grandmother in Haiti in 1993. It left Lorene to raise Corey and his four older brothers and sisters as a single parent in Miami's housing projects. When her kids were young, Lorene enlisted their help to make ends meet. She would boil peanuts, make candy apples, conch fritters and sweet potato pies, which Corey and his brothers and sisters would sell. It worked and it taught all of the kids about work ethic and discipline.

Liuget went on to have a standout career at Hialeah High.

Liuget went on to have a standout career at Hialeah High. Despite hailing from a close-knit family that tops 100 in number and a strong recruiting push from the big in-state schools, he opted to chart his own path and enroll at the University of Illinois. After a couple of years in Champaign, Ill. though, Liuget grew homesick and contemplated returning home after his sophomore season. Some tough love from his mom persuaded him to stick it out and instead of moping over the situation, Liuget used it as motivation. He lost 25 pounds between his sophomore and junior seasons, and feeling re-invigorated, had a career year for the Fighting Illini in 2010. Liuget then chose to leave school a year early and apply for the NFL Draft. The Chargers loved the toughness, tenacity and relentless approach to the game that he showed and made

him their first-ever first-round pick from Illinois.
Liuget appreciates living in San Diego, a city



with a strong military history, as his two older sisters, Ideidre and Latronika, both serve our country in the Army.

This year, Liuget took a vacation to the Dominican Republic and the 6-2, 300-pounder learned to surf and scuba dive.

TRANSACTION HISTORY: First-round pick (18), April 28, 2011...agreed to contract, Aug. 4, 2011.

2012: Chargers Defensive Player of Year (David Griggs Memorial Award)...USA Today All-Joe...Sept. 30 at Kansas City, ended Chiefs' second drive of game with tackle for loss and forced fumble that was recovered by Shaun Phillips... Bolts scored touchdown on ensuing possession to take 17-0 lead...team-leading three passes defensed and first sack of season Oct. 7 at New Orleans...third-down sack and pair of passes defensed Oct. 28 at Cleveland...sack, two tackles for loss and overtime pass defensed Nov. 25 vs. Baltimore...season-high two sacks in Dec. 23 win at New York Jets...fourth-down sack late in game was team's 11th, tying franchise mark. 2011: Led team with two tackles for loss in first-career game Sept. 11 vs. Minnesota...helped close out NBC Sunday Night Football win over Baltimore Dec. 18 with late fourth-quarter sack.

COLLEGE: Honorable mention All-America by *Pro Football Weekly* and second-team All-Big Ten as junior in 2010...also team captain and Fighting Illini Outstanding defensive lineman...ranked seventh in Big Ten in tackles for loss (12.5) and eighth in sacks (4.5) in '10...Big Ten Defensive Player of Week after 1.5 tackles for loss vs. Fresno State...finished career with 125 tackles, 8.5 sacks, 25.5 tackles for loss, two forced fumbles, three fumble recoveries and 13 quarterback hurries ...played at Illinois from 2008-10...left school after junior season...sociology major.

PERSONAL: Born in Miami, Florida...first-team all-state and all-area at Hialeah (Fla.) High...also wrestled...invited to play in 2008 Offense-Defense All-American game in Miami.

Regular	Season								Pass	Fumbles		Special Teams
Year	Team	G-S	TackAsst.	Total	Sacks-Yds.	IntYds.	Long	TD	Def.	ForRec.	TFL	Tackles
2011	San Diego	15-13	18-8	26	1-3	0-0	0	0	3	1-1	5	0
2012	San Diego	16-16	42-19	61	7-56	0-0	0	0	9	1-1	15	0
	Totals	31-29	60-27	87	8-59	0-0	0	0	12	7-7	20	0

Single-game Highs

Tackles — 7 (2 times) Last: vs. Baltimore Nov. 25, 2012 Sacks — 2 at New York Jets Dec. 23, 2012



RYAN MATHEWS

Running Back 6-0, 220 4th NFL Season 4th with Chargers Draft 1 – '10 Fresno State West HS Bakersfield, Calif.

Ryan Mathews, the ninth-ranked rushing leader in franchise history, has recovered from two broken collarbones and he has his sights set on big goals for 2013.

Mathews 2012 season featured its ups and downs as it was marred by the two fluke injuries. He had reported to camp bulked up and in outstanding shape, having trained hard in the team's offseason program. He was looking forward to big things in his third NFL season, but on the third play of the Chargers' first preseason game, Mathews suffered a fractured right collarbone. The injury caused him to miss the rest of the preseason and the first two weeks of the regular season. Mathews went on to play in 12 games, starting nine, but in the second quarter of the Chargers' Dec. 16 game against Carolina, Mathews fractured his left collarbone and his 2012 season came to an end.

Mathews made a significant ascent from year one to year two of his NFL career. The first-round pick in 2010 racked up more than 1,500 yards in 2011, capping the year with an invitation to play in the Pro Bowl, along with a nod as the team's offensive player of the year. Mathews rushed for 1,091 yards and added 455 as a pass-catcher to become just the 14th player in team history to top 1,500 total yards from scrimmage. He was originally tabbed a second-alternate for the Pro Bowl, but when two players ahead of him pulled out of the game, his invitation to Hawaii arrived. It was a deserving honor for a player who ranked seventh in the NFL in scrimmage yards, 10th in rushing yards and seventh in yards per carry. Mathews really found his legs late in the 2011 season, rushing for over 100 yards in three-straight games. During that same stretch, he put together a string of fivestraight games in which he had at least one run of 20 yards or longer. Only two other players in franchise history, Natrone Means and Paul Lowe, had similar streaks.

Mathews' path to the NFL was a difficult one. He was raised by a single mother, Tricia, who gave birth when she was just 16. With her own mother battling a drug addiction, Tricia turned to relatives to find a place to live and raise Ryan. Unfortunately, she ran out of options and ultimately settled on the backseat of a 1969 Oldsmobile Cutlass Supreme. Their story is both heartbreaking and inspiring. After several months of living in the car, bathing and washing Ryan's clothes at a public park and feeding him from a Riverside, Calif. soup kitchen, Tricia found a stable home with her grandmother, Glenna, in nearby Tehachapi.

With a roof over her head, Tricia found work while her grandmother looked after young Ryan. Tricia worked up to three jobs a day to save money and support her son. After years of saving and living with Ryan's grandmother, Tricia had saved enough money to move them to Bakersfield, where Ryan enrolled at West High School. It was there that Tricia landed a well-paying job, but one of the drawbacks was that it included extensive travel. At the time, the Mathews household had grown by one as Ryan's best friend, Dante, had moved in with them to escape a home rife with drug use. With Tricia away working, Ryan and Dante often had the apartment to themselves and as a result, Ryan's academics began a steady slide.

Things became particularly bad following a 235-yard, sixtouchdown performance by Mathews in the league championship game his junior year. With a D-average and on the verge of being ineligible for his senior year, Mathews was challenged by both his mother and Fresno State Head Coach Pat Hill, who had heavily recruited the young back. It was a crossroads for the budding star. His mother's plea carried the most weight as she reminded him of the sacrifices she made to raise him and it had a profound effect. Mathews fulfilled a promise to buckle down in school. He maintained his eligibility and proceeded to put together a 3,396-yard, 44-touchdown senior season that had coaches calling from across the country.

Despite the attention, Mathews stayed true to his commitment to Coach Hill. A classic downhill runner with a blend of power and speed, Mathews broke out as a junior at Fresno State, rushing for a school-record and NCAA-leading 1,808 yards and 19 touchdowns. He tallied 17 runs of at least 20 yards and enjoyed some of his best days against the nation's top defenses, including a 234-yard, three-touchdown performance against Boise State. Mathews became the only player in the nation to rush for more than 100 yards against three Top-25 teams in 2009, doing so against No. 5 Cincinnati, No. 6 Boise St. and No. 14 Wisconsin.

Eager to make amends for his mother's sacrifices and his own misdeeds, Mathews applied for early entry to the 2010 NFL Draft. Ironically, one of his childhood heroes was LaDainian Tomlinson and Mathews secretly hoped to be drafted by the Chargers. Unbeknownst, the Chargers were so smitten with Mathews that they traded up 16 spots to select him with the 12th overall pick in the first round. And coincidentally, he became the first running back selected by the Chargers in the first round since Tomlinson in 2001.

Mathews and his mom now oversee the Trish and Ryan Mathews Door of Hope Chest Foundation. They have partnered with the Salvation Army and assist homeless women and children transition to independent liv-

ing. Mathews serves as a spokesperson for the Chargers-Kaiser Permanente Bolts to KAISER PERMANENTE the Q, a 5k run whose proceeds go toward the Salvation

Army Door of Hope Chest.

Mathews is also working with Shock Doctor, a company that specializes in football protection products. Mathews serves as an ambassador and product development advisor.

In his free time, Mathews is a big video gamer. One of his favorite games is World of Warcraft. Last January, Mathews received an invitation to visit Blizzard Entertainment's head-quarters in Irvine, Calif. to tour the facilities and meet the game's development team.

In addition to his passion for video games, Mathews enjoys spending time with his two dogs, Goose and Maverick, and watching Quentin Tarantino films. A freakishly talented wakeboarder, Mathews also likes to spend time on the water at the wheel of his MasterCraft ski boat.

TRANSACTION HISTORY: First-round pick (12), April 22, 2010...signed Aug. 2.

2012: Inactive Weeks 1-2 (collarbone)...first rushing touchdown of season (13 yards) and totaled 139 yards of total offense Oct. 7 at New Orleans...season-high 95 yards rushing Oct. 28 at Cleveland...moved past Mike Garrett and into 10th place on team's all-time rushing yardage list Nov. 11 at Tampa Bay...passed Gary Anderson for ninth on team's alltime rushing list Nov. 18 at Denver...injured collarbone Dec. 16 vs. Carolina and placed on "Reserve-Injured" list Dec. 18.

2011: Pro Bowl... Rodney Culver Memorial Award as Chargers' Offensive Player of Year... caught 50 passes and combined with Mike Tobert for 104 catches, secondmost by any running back tandem...sea- PRO BOWL son-high 73 yards receiving Week 1 vs.



Minnesota...two rushing touchdowns Sept. 25 vs. Kansas City and Dec. 18 vs. Baltimore, tied for most in game at Qualcomm Stadium ...career-long 42-yard catch on 2ndand-18 during third-quarter touchdown drive Oct. 2 vs. Miami...back-to-back games of identical 149 scrimmage yards in wins over Chiefs and Dolphins...career-high 137 yards rushing and career-long 39-yard carry Nov. 27 vs. Denver...third 100-yard game in three career outings vs. Broncos...31-yard touchdown run Dec. 5 at Jacksonville tied career-long scoring run...112 yards on 13 carries vs. Jags, averaging 8.6 yards per carry, highest in game with at least 10 rush attempts...37-yard run Dec. 11 vs. Buffalo marked third-straight game with run of 30 yards or longer... over 100 yards third-straight game vs. Bills, team's longest streak since 2007...topped 1,000 yards for season in 34-14 win Dec. 18 vs. Ravens on NBC Sunday Night Football. 2010: Combined with Tolbert as first running back duo in franchise history with at least seven rushing touchdowns each...also franchise's first rushing duo to each top 600 yards since 1993...injured ankle Sept. 19 vs. Jacksonville...inactive Sept. 26 at Seattle...first-career touchdown (15 yards) Oct. 3 vs. Arizona...season-best 120 yards and three touchdowns (27, 12 and season-long 31) in 33-28 win at Denver Jan. 2.

COLLEGE: Second-team Associated Press and Sports Illustrated All-America and first-team All-Western Athletic Conference in 2009...second-most career yards and carries (534) in school history...school-record 11 total and nine-straight 100-yard rush games in '09...third (vs. Boise State '09) and fourth (San Jose State '09) best rushing games in school history...WAC Offensive Player of Week following '09 Boise State, San Jose State and Utah State games...led nation's freshman in '07 with 14 touchdowns and 6.0 ypc avg... played at Fresno State from 2007-09...general studies major.

PERSONAL: Born in Riverside, Calif...led nation in rushing as senior at West High in Bakersfield, Calif. with 3,396 yards and 44 touchdowns...second-team All-America and firstteam all-state in '06...CIF Champions in '05.

TD

0

0

0

0

Regula	ar Season		Rushing	Receiving					
Year	Team	G-S	NoYds.	Avg.	Long	TD	NoYds.	Avg.	Long
2010	San Diego	12-9	158-678	4.3	31t	7	22-145	6.6	17
2011	San Diego	14-14	222-1,091	4.9	39	6	50-455	9.1	42
2012	San Diego	12-9	184-707	3.8	31	1	39-252	6.5	24
	Totals	38-32	564-2,476	4.4	39	14	111-852	7.7	42

Single-game Highs

Rushing Attempts — 26 (2x) Last: vs. Balt Dec. 18, 2011 Rushing Yards — 137 vs. Denver Nov. 27, 2011 Rushing Long — 39 vs. Denver Nov. 27, 2011 Rushing Touchdowns — 3 at Denver Jan. 2, 2011 Rushing Long Touchdown — 31t (2x) Last: at Jax Dec. 5, 2011 Receptions — 7 at New England Sept. 18, 2011 Receiving Yards — 68 vs. Miami Oct. 2, 2011 Receiving Long — 42 vs. Miami Oct. 2, 2011

2012 Date		Rushing NoYds		۱a	TD	TDc		ceivir	ng Avg.	۱a	TD	TDc
	at Oak		active	Ly	טו	נטו	IVC	Ius	Avy.	Ly	טו	נעוו
,												
09/16			active									
09/23	Atl	10-44	4.4	7	0			5-32	6.4	11	0	
		14-61	4.4	14	0			2-21	10.5	13	0	
10/07	at NO	12-80	6.7	18	1	13		5-59	9.8	14	0	
10/15	Den	22-74	3.4	13	0			4-19	4.8	9	0	
10/28	at Cle	24-95	4.0	11	0			2-9	4.5	6	0	
11/01	KC	13-67	5.2	31	0			2-5	2.5	6	0	
11/11	at TB	17-54	3.2	10	0			5-22	4.4	8	0	
11/18	at Den	15-47	3.1	11	0			4-36	9.0	24	0	
11/25	Bal	19-72	3.8	10	0			3-16	5.3	9	0	
12/02	Cin	9-26	2.9	6	0			3-25	8.3	10	0	
12/09	at Pit	25-65	2.6	9	0			0-0	0.0	0	0	
12/16	Car	4-22	5.5	9	0			3-8	2.7	9	0	
12/23	at NYJ	Rese	ve-Inju	red								
12/30	Oak	Rese	ve-Inju	ired								
TOTAL	.S	184	i-707	3.8	31	1		39	9-252	6.5	24	0

2011		Rushing					Receivin	ıg				
Date	Орр	NoYds	Avg.	Lg	TD	TDs	NoYds	Avg.	Lg	TD	TDs	
09/11	Min	12-45	3.8	21	0		3-73	24.3	37	0		
09/18	at NE	12-64	5.3	14	1	10	7-62	8.9	14	0		
09/25	KC	21-98	4.7	14	2	2, 4	4-51	12.8	24	0		
10/02	Mia	16-81	5.1	20	0		5-68	13.6	42	0		
10/09	at Den	24-125	5.2	36	0		1-7	7.0	7	0		
10/23	at NYJ	13-39	3.0	9	0		4-26	6.5	9	0		
10/31	at KC	13-59	4.4	18	0		6-55	9.2	14	0		
11/06	GB	Ina	active									
11/10	Oak	6-34	5.7	16	0		3-23	7.7	19	0		
11/20	at Chi	13-37	2.8	23	0		2-14	7.0	10	0		

2011 (cont.)						Receivin				
Date Opp	NoYds	Avg.	Lg	TD	TDs	NoYds	Avg.	Lg	TD	TDs
11/27 Den	22-137	6.2	39	0		1-5	5.0	5	0	
12/05 at Jax	13-112	8.6	31t	1	31	3-2			0	
12/11 Buf	20-114	5.7	37	0		6-34	5.7	10	0	
12/18 Bal	26-90	3.5	24	2	1,3	2-19	9.5	13	0	
12/24 at Det	11-58	5.3	11	0		3-16	5.3	8	0	
01/01 at Oal										
TOTALS	222-	1,091	4.9	39	6	50)-455	9.1	42	0
2010	Rushing					Receivin				
Date Opp				TD	TDs	NoYds				TDs
09/13 at KC	20-78	3.9		0		1-2	2.0		0	
09/19 Jax		5.2	15	0		2-29	14.5	17	0	
09/26 at Sea		active								
10/03 Ari				_	15	1-13	13.0		0	
10/10 at Oal				0		1-0	0.0	0	0	
10/17 at STL						3-12			-	
10/24 NE				0		2-7		4	0	
10/31 Ten				_	7	3-11			-	
11/07 at Ho			11	0		2-18	9.0	13	0	
11/22 Den		active								
11/28 at Ind		active								
12/05 Oak										
12/12 KC					15	1-6	6.0		0	
12/16 SF				0		0-0	0.0		_	
12/26 at Cin					23	3-28			0	
01/02 at Der					27, 12, 31			16	0	
TOTALS	158-678	4.3	31t	7		22-145	6.6	17	0	



LE'RON McCLAIN

Fullback 6-0, 260 7th NFL Season 2nd with Chargers UFA (Kansas City) - '12 Alabama **Tuscaloosa County HS** Northport, Ala.

Tough and dependable, Le'Ron McClain gave the Chargers a little bit of everything after signing a three-year contract in 2012. A two-time All-Pro, McClain helped pave the way for a 1,461-yard season from the team's running backs.

In six NFL seasons, the Alabama native has missed only one game during his career due to injury and he hasn't had a fumble in the last four seasons (2009-12). McClain carried only 14 times last season but he has proven he can shoulder a bigger load, having rushed for career highs of 902 yards and 10 touchdowns for Baltimore in 2008.

McClain maintains close ties to his native state and in 2011 when an EF4 tornado touched down in Tuscaloosa, he became one of the area's leading philanthropists.

McClain has been an active community participant since entering the NFL. In 2007, he created the Learning Minds Foundation, which emphasizes smart work, self-discipline, focus, teamwork and respect. One element of the Foundation is an All-Star Football Camp that he hosts annually in his

hometown of Northport. In 2009, McClain served as a spokesperson for KaBOOM!, a nonprofit that aims to provide accessible playgrounds for children across America. In recognition of his efforts in the community, the Baltimore Orioles invited McClain to throw out the first pitch before a game against the Texas Rangers in April 2009.

McClain is also the CEO for I.E. Entertainment, a production company that specializes in hosting charity events. And he's the creator and host of the "Beyond the Jersey," a reality show about the budding NFL superstar.

In 2012, McClain returned to school at the University of Alabama to complete his classwork in Human Environmental Services. He received his diploma, walking with classmates during graduation ceremonies in May.

McClain has a daughter named Alex. His hobbies include basketball, fishing, movies, reading and shopping. His younger brother, Ronday is a starting running back at Concordia (Ala.) College. He'll be a senior in 2013.

TRANSACTION HISTORY: Fourth-round pick by Baltimore (137), April 29, 2007...signed with Ravens, July 30...re-signed with Baltimore, June 9, 2010...contract expired March 11, 2011...signed with Kansas City, Aug. 4, 2011...contract expired March 13, 2012...signed with Chargers, March 17.

2012: Season-high four catches in Week 1 win at Oakland Sept. 10...season-high 19 yards rushing, including seasonlong 17-yard run during Sept. 16 win vs. Tennessee. **2011:** Scored on one-yard touchdown run Oct. 23 at Oakland. 2010: Season-long 19-yard catch Oct. 24 at Buffalo...inactive (ankle) Dec. 5 vs. Pittsburgh. 2009: Pro Bowl starter



chise history, Dec. 13 vs. Detroit... scored touchdown on four-yard run in AFC Wild Card game at New England Jan. 10, while helping Ravens rush for postseason franchise-record 234

and second-team All-Pro by Associated

Press...scored touchdown and helped

Ravens rush for 308 yards, second in fran-

vards and four scores. 2008: Pro Bowl...firstteam AP All-Pro...career-high two touchdowns Sept. 21 vs. Cleveland...season-long 25-yard catch Sept. 29 at Pittsburgh...careerhigh 139 yards rushing, including career-long 82-yard scoring run Dec. 20 at Dallas...posted



second two-TD game Dec. 28 vs. Jacksonville to tie career high.. .led team with 75 yards and touchdown in Jan. 4 Wild Card win at Miami. 2007: First-career touchdown on 13-yard catch Nov. 25 at San Diego.

COLLEGE: Team captain as senior...helped Crimson Tide rush for 3,310 yards his final two seasons...career totals include 37 carries for 170 yards and two touchdowns and 48 catches for 405 yards and eight scores...played at Alabama from 2003-06.

PERSONAL: Born in Ft. Wayne, Indiana...all-state running back and linebacker at Tuscaloosa County (Ala.) High...rushed for 2,078 yards and 36 touchdowns his final two seasons.

Regula	ar Season		Rushing				Receiving				Special Teams
Year	Team	G-S	NoYds.	Avg.	Long	TD	NoYds.	Avg.	Long	TD	Tackles
2007	Baltimore	16-11	8-18	2.3	4	0	9-55	6.1	13t	1	12
2008	Baltimore	16-16	232-902	3.9	82t	10	19-123	6.5	25	1	0
2009	Baltimore	16-14	46-180	3.9	20	2	21-141	6.7	19	0	1
2010	Baltimore	15-13	28-85	3.0	16	0	21-134	6.4	19	0	0
2011	Kansas City	16-9	15-51	3.4	12	1	14-82	5.9	14	1	0
2012	San Diego	16-9	14-42	3.0	17	0	8-29	3.6	12	0	0
	Totals	95-72	343-1,278	3.7	82t	13	92-564	6.1	25	3	13
Postse	eason		Rushing				Receiving				Special Teams
Year	Team	G-S	NoYds.	Avg.	Long	TD	NoYds.	Avg.	Long	TD	Tackles
2008	Baltimore	3-3	32-90	2.6	11	1	0-0	0.0	0	0	0
2009	Baltimore	2-2	6-11	1.8	4	1	1-(-4)	-4.0	-4	0	0
2010	Baltimore	2-0	1-1	1.0	1	0	0-0	0.0	0	0	0
	Totals	7-5	39-102	2.6	11	2	1-(-4)	-4.0	-4	0	0

VETERANS & RETURNING PLAYERS

Regular-Season Single-game Highs

Rushing Attempts — 25 (2 times) Last: vs. Jacksonville Dec. 28, 2008 Rushing Yards — 139 at Dallas Dec. 20, 2008 Rushing Long — 82t at Dallas Dec. 20, 2008 Rushing Touchdowns — 2 (2 times) Last: vs. Jacksonville Dec. 28, 2008

Receptions — 4 vs. Green Bay Dec. 18, 2011

Postseason Single-game Highs

Rushing Attempts — 19 at Miami Jan. 4, 2009 Rushing Yards — 75 at Miami Jan. 4, 2009 Rushing Long — 11 at Miami Jan. 4, 2009

Receiving Yards — 35 vs. Buffalo Oct. 24, 2010 Receiving Long — 25 at Pittsburgh Sept. 29, 2008 Receiving Touchdowns — 1 (3 times) Last: vs. Denver Nov. 13, 2011 Receiving Long Touchdown - 13t at San Diego Nov. 25, 2007

Rushing Touchdowns — 1 (2 times) Last: at New England Jan. 10, 2010 Rushing Long Touchdown — 8t vs. Miami Jan. 4, 2009



ROBERT MEACHEM

Wide Receiver 6-2.215 7th NFL Season 2nd with Chargers UFA (New Orleans) - '12 Tennessee Washington HS Tulsa, Okla.

Robert Meachem is looking forward to 2013. He came to San Diego in 2012 from New Orleans, where he was a firstround pick in 2007 and a Super Bowl champion with the Saints following the 2009 season. He has an impressive resume that includes 155 career catches, 2,476 yards (16.0 avg.) and 25 touchdowns.

Meachem was raised in Tulsa, Okla., where he owns an 8.5acre farm that his grandfather, Leon, passed down to Robert when he was born. Meachem learned to ride horses and rope calves before he turned six and it provided a safe haven from Tulsa's notoriously violent streets. Meachem's dad, Robert, was an accomplished calf roper himself and they traveled to rodeos in California, Nevada, Texas and Louisiana. Meachem's very first horse was named "Little Man."

Meachem's other love was basketball. When his father built a regulation-height basket on their farm, Meachem would shoot baskets from the back of his horse. As an eighth grader, he led his AAU team to a national title and in the ninth grade, he faced a team that featured LeBron James and dunked over the Miami Heat star early in the contest. His success on the hardwood continued as he led Tulsa's Booker T. Washington High School to back-to-back state titles following the 2001 and '02 seasons. Meachem still plays basketball during the offseason and he has a vast collection of more than 100 pairs of Air Jordan sneakers.

Football, however, was Meachem's ticket to success. A Parade All-America as a prep, he blossomed into a collegiate All-American at Tennessee and opted to leave school after his junior season.

Meachem has a spiritual side. It comes from his late sister, Tammie, who was 12 years older and helped raise him as a child. She taught him about tough love and helped him develop into a young man. Tammie suffered from severe asthma and a non-related skin disease and passed when Meachem was just in seventh grade.

Meachem and his wife, Shea, have three daughters, Adrianna, Ryli and Harlan. The family has been very active in the community, hosting Christmas toy drives in New Orleans while also running the Follow Your Dreams Foun-DREAMS

dation, whose mission is to help youth get involved in community activities

and to help provide them with avenues to participate in sports, music lessons and cultural activities. Meachem awards college scholarships and he hosts a football camp in Tulsa that is only open to kids who participate in his Read 60 Program, a literacy program that encourages young people ages 8-18 to take 60 minutes each day to read.

One of Meachem's distant cousins is former Chargers wide receiver and kick returner, Eric Metcalf.

His hobbies include traveling and going to the movies.

TRANSACTION HISTORY: First-round choice by New Orleans (27th overall), April 28, 2007...signed with Saints, July 25, 2007...re-signed with Saints, Sept. 5, 2009...contract expired, March 13, 2012...signed with Chargers, March 15.

2012: Season-long 46-yard catch on 3rd-and-8 set up Chargers' first score of season Sept. 10 win at Oakland...season-high two touchdowns (15 and 44 yards) in return to New Orleans Oct. 7 on NBC's Sunday Night Football...first touchdown catch came on 3rd-and-6 play, while second marked 150th career reception. 2011: Team-high 119 yards, including season-long 67-yard touchdown catch, Dec. 4 vs. Detroit...set postseason career highs with four catches and 111 yards, including 56-yard scoring catch in Wild Card Playoffs vs. Detroit. 2010: Tied career high with two touchdown catches Nov. 21 vs. Seattle...helped set up game-winning touchdown in Nov. 25 Thanksgiving game at Dallas with season-long 55-yard catch late in fourth quarter...first 100-yard game of season Dec. 5 at Cincinnati included 55yard touchdown catch and 42-yarder during fourth-quarter

game-winning touchdown drive...career-high 10 catches for 101 yards Dec. 27 at Atlanta. 2009: Led Saints with careerhigh 10 touchdowns...career-long 41-yard run and 27-yard scoring catch Nov. 15 at St. Louis...first-career two-TD game Nov. 22 at Tampa Bay...late in second quarter Dec. 6 at Washington, stripped ball from safety Kareem Moore after interception, recovered ball in mid air and returned it 44 yards for touchdown that tied game at 17-17...finished Redskins game with eight catches for career-high 142 yards, including 53-yard touchdown catch that tied game with just over minute remaining in fourth quarter...Saints won game, 33-30, in overtime...set up game-winning field goal with 12-yard catch to Minnesota 22 in Jan. 24 NFC Championship Game. 2008: First-career NFL catch was good for 19-yard touchdown Sept. 14 at Washington... career-long 74-yard catch Sept. 21 at Denver...two catches Sept. 28 at San Francisco, one good for 52 yards and other for 47-yard touchdown...first-career rushing touchdown on 20-yard reverse Dec. 21 at Detroit. **2007:** Inactive for all 16 games.

COLLEGE: Sporting News and Football Writers Association first-team All-America and All-SEC as junior in 2006 after school-record 1,298 yards and 11 touchdowns...finished career with 125 catches for 2,140 yards and 17 touchdowns...sixth player in school history with more than 2,000 yards receiving and left school ranked fifth in scoring catch-

es...redshirted in 2003...played at Tennessee from 2004-06...communications major.

PERSONAL: Born in Tulsa, Okla....all-state receiver at Booker T. Washington High in Tulsa.

Regula	Regular Season		Receiving			Rushing				Kickoff Returns				
Year	Team	G-S	NoYds.	Avg.	Long	TD	NoYds.	Avg.	Long	TD	NoYds.	Avg.	Long	TD
2008	New Orleans	14-3	12-289	24.1	74	3	1-20	20.0	20t	1	1-9	9.0	9	0
2009	New Orleans	16-7	45-722	16.0	54t	9	6-82	13.7	41	0	6-148	24.7	42	0
2010	New Orleans	16-7	44-638	14.5	55	5	4-14	3.5	8	0	0-0	0.0	0	0
2011	New Orleans	16-8	40-620	15.5	67t	6	4-18	4.5	8	0	0-0	0.0	0	0
2012	San Diego	15-3	14-207	14.8	46	2	1-(-6)	-6.0	-6	0	0-0	0.0	0	0
	Totals	77-28	155-2,476	16.0	74	25	16-128	8.0	41	1	7-157	22.4	42	0

Postseason			Receiving				Rushing				Kickoff Retur	ns		
Year	Team	G-S	NoYds.	Avg.	Long	TD	NoYds.	Avg.	Long	TD	NoYds.	Avg.	Long	TD
2009	New Orleans	3-0	4-25	6.3	12	0	1-4	4.0	4	0	0-0	0.0	0	0
2010	New Orleans	1-0	3-29	9.7	11	0	0-0	0.0	0	0	3-70	23.3	27	0
2011	New Orleans	2-0	7-130	18.6	56t	1	0-0	0.0	0	0	0-0	0.0	0	0
	Totals	6-0	14-184	13.1	56t	1	1-4	4.0	4	1	3-70	23.3	27	0

Regular-Season Single-game Highs

Receptions — 10 at Atlanta Dec. 27, 2010 Receiving Yards — 142 at Washington Dec. 6, 2009 Receiving Long — 74 at Denver Sept. 21, 2008

Receiving Touchdowns -2 (3 times) Last: at New Orleans Oct. 7, 2012 Receiving Long Touchdown -67t vs. Detroit Dec. 4, 2011

Postseason Single-game Highs

 $\begin{array}{l} \text{Receptions} - 4 \text{ vs. Detroit Jan. 7, 2012} \\ \text{Receiving Yards} - 111 \text{ vs. Detroit Jan. 7, 2012} \\ \text{Receiving Long} - 56 \text{t vs. Detroit Jan. 7, 2012} \\ \text{Receiving Touchdowns} - 1 \text{ vs. Detroit Jan. 7, 2012} \\ \end{array}$

2012 0	iame-By	-Gar	ne Re	ceiving	ı		
Date	Opp.	No.	Yds	Avg.	Lg	TD	TDs
09/10	at Oak	2	49	24.5	46	0	
09/16	Ten*	0	0	0.0	0	0	
09/23				10.8	19	0	
	at KC				0	0	
	at NO*				44t	2	15, 44
10/15	Den*	3	30	10.0	12	0	
	at Cle		0	0.0	0	0	
11/01	KC	Ir	nactive	5			
	at TB			8.0	8	0	
11/18	at Den	1	10	10.0	10	0	
11/25	Bal	0	0	0.0	0	0	
12/02	Cin	0	0	0.0	0	0	
12/09	at Pit	0	0	0.0	0	0	
12/16	Car	0	0	0.0	0	0	
12/23	at NYJ	0	0	0.0	0	0	
12/30	at Oak	0	0	0.0	0	0	
	Totals	14	207	14.8	46	2	

2011 Game-By-Game Receiving												
Date	Opp. I	۷o.	Yds	Avg.	Lg 1	ΓD	TDs					
09/08		5	70	14.0	31t	1	31					
09/18	Chi	4	10	2.5	6	1	4					
09/25		5	51	10.2	16	1	2					
10/02	at Jac*	4	59	14.8	25	0						
10/09	at Car	4	38	9.5	14	0						
10/16	at TB	1	23	23.0	23	0						
10/23	Ind	2	27	13.5	18	0						
10/30	at STL	2	12	6.0	8	0						
11/06	TB*	0	0	0.0	0	0						
	at Atl	2	69	34.5	36	1	33					
11/28	NYG	0	0	0.0	0	0						
12/04	Det*	3	119	39.7	67t	1	67					
12/11	at Ten*	1	15	15.0	15	0						
12/18	at Min*	2	22	11.0	13	0						
12/26	Atl*	3	75	25.0	41	1	24					
01/01		2	30	15.0	16	0						
	Totals	40	620	15.5	67t	6						
01/07	Det+	4	111	27.8	56t	1	56					
	at SF+	3	19	6.3	8	0						
•	Totals	7	130	18.6	56t	1						

2010 0	iame-B	y-Gar	ne Re	ceiving	ı		
Date	Орр.	No.	Yds	Avg.	Lg T	ΓD	TDs
09/09	Min*	3	33	11.0	26	0	
09/20		0	0		0	0	
09/26		1		5.0		0	
10/03	Car	2	16	8.0	9	0	
10/10	at Ari	4	57	14.3	35t	1	35
10/17	at TB	4	71	17.8	42t	1	42
10/24	Cle*	2	31	15.5	29	0	
10/31	Pit*	6	76	12.7	50	0	
	at Car				13	0	
11/21	Sea	3	50	16.7	32t	2	3,32
	at Dal					0	
12/05	at Cin	3	106	35.3	52t	1	52
12/12	STL	0	0	0.0	0	0	
12/19	at Bal	2	17	8.5	12	0	
12/27	at Atl*	10	101	10.1	25	0	
01/02	TB*	1	5	5.0	5	0	
	Totals	44	638	14.5	55	5	
01/08	at Sea	+ 3	29	9.7	11	0	

2009 Game-By-Game Receiving Date Opp. No. Yds Avg. Lg TD TDs													
Date													
09/13			51				39						
	at Phi					0							
	at Buf				0	0							
10/04		1		19.0	19	0							
10/18	NYG*	2	70	35.0	36t	1	36						
10/25	at Mia			0.0		0							
11/02	Atl	2	47	23.5	30	0							
11/08	Car*	5	98	19.6	54t	1	54						
11/15	at STL	1	27	27.0	27t	1	27						
11/22	at TB*	2	10	5.0	6t	2	4,6						
11/30		5					38						
12/06	at Was*	8	142	17.8	53t	1	53						
12/13	at Atl	4	57	14.3	42	0							
12/19	Dal	5	43	8.6	15	0							
12/27	TB*	5	66	13.2	30t	1	30						
01/03	at Car	2	12	6.0	12	0							
	Totals	45	722	16.0	54t	9							
01/16	Ari+	0	0		0	0							
01/24	Min+	2	19	9.5	12	0							
02/07	at Ind+			3.0	6	0							
, ,	Totals	4	25	6.3	12	0							

2008 G Date TDs	iame-By- Opp. N					ΓD	
09/07	TB	- 1	nactive	j			
09/14	at Was	1	19	19.0	19t	1	19
09/21	at Den			43.0	74	0	
09/28	SF	2	99	49.5	52	1	47
10/06	Min		31	15.5	21	0	
10/12		0		0.0		0	
10/19	at Car	1	9	9.0	9	0	
10/26		0	0	0.0		0	
	at Atl		nactive	,			
11/16	at KC	0	0	0.0		0	
11/24		0	0	0.0		0	
11/30	at TB	1	9	9.0	9	0	
12/07	Atl	0	0	0.0		0	
12/11	at Chi*	0	0	0.0		0	
	at Det*	0	0	0.0		0	
12/28	Car	3	36	12.0	15	1	7
Totals	12 2	89	24.1	74	3		
* Deno	tes starte	г					

* Denotes starter

+ Denotes postseason game



DAVID MOLK

Center 6-1, 300 2nd NFL Season 2nd with Chargers Draft 7A – '12 Michigan Lemont Township HS Lemont, III.

While most of the playing time during his rookie season was spent on special teams, Molk gained valuable experience working with Pro Bowl center Nick Hardwick both on the practice field and in meetings.

Molk joined the Chargers from the University of Michigan where he won the 2011 Rimington Award as the nation's best center. He was a finalist for the Rimington Award in 2010, a consensus first-team All-America in '11 and a first-team All-Big Ten pick his final two seasons in Ann Arbor. When Molk did win the Rimington Award, he became only the second Wolverines player to win the award and he was the school's first outright winner.

At Michigan, Molk became a starter during his redshirt freshman year and he didn't miss a start until his final collegiate game. During warmups for the 2012 Sugar Bowl, Molk felt a pop in his foot and coaches opted to sit the fifth-year senior. As he watched the offense struggle on the first series due in part to a couple of errant snaps, Molk put himself into

TRANSACTION HISTORY: Seventh-round pick (226), April 28, 2012...signed May 9.

2012: Took over at right guard for injured Louis Vasquez Nov. 18 at Denver...injured thumb Dec. 2 vs. Cincinnati... placed on "Reserve-Injured" Dec. 4 and missed final four games.

COLLEGE: Earned 2011 Big Ten Conference Rimington-Pace Offensive Lineman of Year Award...team captain as senior... helped Michigan rank second in Big Ten and 13th nationally in rushing in '11 as Wolverines had two 1,000-yard rushers in same season for first time since 1975...also key in team allowing third-fewest sacks in conference...cowinner of Hugh R. Rader Memorial Award as team's top

the game for the second series and he didn't miss a snap the rest of the way as the Wolverines rallied for a 23-20 win over Virginia Tech.

Molk, who was a three-time Athlete of the Year by the National Strength and Conditioning Association, drew raves at the '12 NFL Combine after posting the most bench-press reps among centers at 225 pounds (41).

Molk is a special talent who plays football and lives life with a never-say-die attitude. It's a mantra that came from losing his mom, Gail, to breast cancer when he was just in the seventh grade. She had battled cancer for 12 years and in its final stages it had reached her brain.



Before her passing though, Molk scored a touchdown during the final game she ever saw him play and after crossing the goal line, he ran right from the end zone to her seat above the field and presented her with the ball. Today that same ball still sits in the living room of the Molk family home in Lemont, III.

offensive lineman in 2010...started all 13 games as team set school record for total offensive yards (6,011)...earned team's sophomore award for toughness and work ethic during Michigan's 2009 spring drills...recipient of 2008 Iron Wolverine Award as best all-around conditioned lineman... started 41 career games... redshirted in 2007...played at Michigan from 2008-11...sport management major.

PERSONAL: Born in Palos Hills, Ill....team captain and fouryear starter at Lemont Township (III.) High...first-team allstate as senior...two-time all-area and All-Suburban Prairie Conference...selected to play in 2007 East-West All-America Game in Orlando. Fla.

Games Played-Started: 2012 (12-0, San Diego).

TOP 10 HOME & ROAD ATTENDANCE FIGURES Date Opponent Attendance Date Opponent Attendance 12/28/08 12/13/09 at Dallas 90,552 Denver 69,131 09/22/08 New York Jets^ 68,922 11/27/05 at Washington 84,930 11/06/11 68,908 10/26/08 at New Orleans* 83,226 Green Bay 12/20/09 68,889 11/01/70 80,047 Cincinnati at Cleveland 11/15/09 10/15/72 Philadelphia 68,879 at Miami 80,010 10/24/10 New England 68.836 10/09/95 at Kansas City 79.288 01/14/07 New England+ 68.810 12/23/12 at New York Jets 79.088 10/12/08 New England 68,704 10/23/11 at New York Jets 79,088 10/19/09 Denver^ 68,615 11/19/72 at Kansas City 79,011 10/15/12 Denver^ 68,604 09/07/81 at Cleveland^ 78,904 * at London, England (Wembley Stadium) + AFC Divisional Playoff game ^ Monday Night Football ^ Monday Night Football



JONAS MOUTON

Inside Linebacker 6-2, 240 3rd NFL Season 3rd with Chargers Draft 2B - '11 Michigan Venice HS Los Angeles, Calif.

For nearly two years, Jonas Mouton was chomping at the bit to take the field. He finally got his chance late in 2012 and played in three of the team's final five games.

An inside linebacker, Mouton was the second of the team's two second-round picks in 2011. A promising training camp and first preseason though was derailed when a shoulder injury sent Mouton to the "Reserve-Injured" list. Behind his teammates in practice and experience, Mouton patiently waited for his opportunity and he made his long-awaited NFL debut last December against Cincinnati.

Prior to his being drafted, Mouton was the Big Ten Confer-

ence's top tackler (117) as a fifth-year senior at Michigan in 2010. He recorded an impressive 264 total tackles as a three-year starter for the Wolverines and the Los Angeles native was a second-team All-Big Ten choice in 2010, also receiving the Wolverines' Roger Zatkoff Award as the team's top linebacker.

Mouton came from Venice High School, where he was one of school's best-ever players. On the first snap of his first-ever high school game, Mouton knocked out a player from rival Carson High. And in college he was given the nickname "The Assassin" after several of the Wolverines' foes met a similar fate.

TRANSACTION HISTORY: Second-round pick (61), April 29, 2011...signed July 28, 2011.

2012: NFL debut Dec. 2 vs. Cincinnati. **2011:** Injured shoulder during preseason...placed on "Reserve-Injured" list Sept. 22.

COLLEGE: Selected as game captain three times during senior season, including finale vs. rival Ohio State...final

career totals include 44 games played and 34 starts, 264 tackles, 18 tackles for loss (-56 yards), three sacks (-28 yards), four interceptions, three fumble recoveries and seven passes defensed...redshirted as freshman in 2006... played at Michigan from 2007-10...qeneral studies degree.

PERSONAL: Born in Los Angeles, Calif....Army All-America Bowl participant after stellar career at Venice (Calif.) High.

Regu	Regular Season								Pass	Fumbles		Special Teams
Year	Team	G-S	TackAsst.	Total	Sacks-Yds.	IntYds.	Long	TD	Def.	ForRec.	TFL	Tackles
2012	San Diego	3-0	1-1	2	0-0	0-0	0	0	0	0-0	0	1

Single-game Highs

Tackles — 1 (2 times) Last: vs. Carolina Dec. 16, 2012

REGULAR-SEASON SEAT SALES AND ATTENDANCE

Se	ason Seat	Average	Total	Se	ason Seat	Average	Total	Se	eason Seat	Average	Total
Year	Sales	Attendance	Attendance	Year	Sales	Attendance	Attendance	Year	Sales	Attendance	Attendance
1960	n/a	15,665	109,656	1978	32,186	47,328	378,623	1996	52,500	57,544	460,355
1961	9,138	27,859	195,014	1979	43,600	50,841	406,725	1997	48,447	58,238	465,906
1962	10,104	21,987	153,908	1980	49,675	51,191	409,530	1998	51,500	59,590	476,718
1963	8.828	27.356	191.491	1981	49,675	51,458	411,661	1999	46,000^	59,625	476,999
1964	10,492	24,237	169,656	1982	49,675	50,062	200,248	2000	43,000^	54,182	433,459
1965	11,309	28,915	202,402	1983	49,675	46,243	369,944	2001	46,000^	59,356	474,844
1966	16,316	26,531	185,712	1984	56,600	51,136	409,085	2002	45,000^	61,872	494,973
1967	24,301	39,616	277,311	1985	51,300	51,953	415,626	2003*	45,000^	59,879	419,151
1968	22,301	43,313	303,188	1986	49,014	51,826	414,611	2004	45,000^	60,683	485,462
1969	23,904	46,311	324,178	1987	48,114	53,097	371,676	2005	51,000^	66,240	529,916
1970	27,940	45,078	315,549	1988	40,328	43,425	347,400	2006	56,821^	66,379	531,031
1971	30,045	49,647	347,530	1989	38,124	47,054	376,434	2007	63,000^	65,502	524,019
1972	37,144	52,271	366,035	1990	40,026	49,134	393,071	2008	60,500^	68,138	545,107
1973	40,341	43,726	306,079	1991	38,217	48,293	386,341	2009	53,500^	67,543	540,345
1974	30,174	36,876	258,135	1992	36,040	46,966	375,725	2010	51,600^	65,530	524,241
1975	22,926	32,959	230,714	1993	47,550	59,447	475,578	2011	48,700^	65,393	523,143
1976	20,467	37,106	259,739	1994	44,442	59,980	479,842	2012	46,000^	59,965	479,716
1977	21,847	43,975	307,826	1995	51,500	58,697	469,575				

^{*}Based on seven home games in 2003. Oct. 5 game was moved to Arizona's Sun Devil Stadium due to San Diego wildfires. ^Based on season ticket equivalent.



NICK NOVAK

Kicker 6-0, 198 6th NFL Season 4th with Chargers Free Agent - '12 Maryland Albemarle HS Charlottesville, Va.

The trials and tribulations of Nick Novak's NFL career are the kind that would discourage most, but the San Diego native has an intense desire to succeed and he's become a shining star for the Chargers. His dedication and perseverance were rewarded this March when the Chargers signed the hometown kid to a new four-year contract that will keep him in San Diego through 2016.

Novak originally linked up with the Chargers in 2010. It was a chance for a fresh start. In 2009, with no opportunities to kick for a team and the country mired in a financial crisis, Novak spent the year at his alma mater, the University of Maryland, cold-calling alumni looking for donations. Though he ended up losing a close training camp competition to Nate Kaeding, the NFL's most-accurate kicker of all-time, his stint with the Chargers put him back on football's radar screen. The Chargers had been the sixth team Novak had spent time with after brief stints in Chicago, Dallas, Washington, Arizona and Kansas City. After the Chargers let him go, Novak caught on with the Florida Tuskers of the fledgling UFL. It was a positive career move. He hit 15 of 18 field goals for the Tuskers and was named the league's Special Teams MVP. Later that same season, the Chargers actually attempted to re-sign Novak after Kaeding suffered a groin injury, but the UFL's rules and stipulations prevented the Bolts from doing so. In 2011, a seventh team—the New York Jets—signed him, but again he lost a close competition, this time to veteran Nick Folk.

Disappointed, Novak returned to San Diego to live and train. He happened to be having lunch with former NFL kicker Michael Husted the day of the Chargers' 2011 season opener against Minnesota when Kaeding injured his knee on the game's opening kickoff. Just days later, Novak got the call he long waited for. The Chargers called and wanted to sign him as the team's replacement for Kaeding.

Novak went on to enjoy a storybook season for the Chargers. A career 63.3-percent field goal kicker prior to 2011, he made his first 12 field goals for the Bolts, including two in a three-point win over Kansas City, four in a 10-point win over Miami and five in a five-point win at Denver that included a then career-long 51-yarder and a clutch 35 yarder with just 24 seconds left in the fourth quarter. Novak finished the season making 27 of 34, while setting team records for field goals of 40 (12) and 50 (4) yards or longer.

The 2012 season was a virtual instant replay for Novak. Healthy, Kaeding returned to the roster and edged out Novak in another close training camp battle. It was so close in fact that some thought Novak might have won the job after hitting a game-winning 45-yard field goal as time expired in the team's third preseason game at Minnesota.

TRANSACTION HISTORY: Signed with Chicago, April 29, 2005 ...waived Aug. 29...claimed by Dallas, Aug. 30 and waived Sept. 3 ...signed with Washington, Sept. 13 and waived Nov. 5... signed with Arizona, Dec. 2...re-signed with Cardinals, April 4, 2006... waived Aug. 28...signed with Washington, Oct. 11...waived Dec. 4...re-signed with Chicago, Feb. 9, 2007...waived Aug. 27...signed with Kansas City, Jan. 11, 2008...waived Oct. 21...signed with Chargers, April 29, 2010...waived Sept. 4...signed with New York Jets, Feb. 9, 2011...waived Aug. 30... signed with Chargers, Sept.

Again Novak was disappointed at his release, but he continued to train. Then just two days before the Chargers' fourth game of the 2012 season, Kaeding injured his groin in practice and within a couple hours, Novak had returned to Chargers Park, signed a contract and boarded a plane to fly with the team to Kansas City. Two days later inside Arrowhead Stadium, Novak went 3-for-3 on field goal tries, hitting from 24, 47 and 45 yards, and he helped the Bolts to a 37-20 win and a 3-1 start to the season.

Within weeks of Novak's re-joining the team, the Chargers released Kaeding and officially handed him the job. He responded by going 18-of-20 for the season, including a perfect 18-18 from inside 50 yards. His 90-percent conversion rate was the third-highest for a season in team history. Novak also helped the Chargers rank among the league leaders in drive starts following kickoffs. Opponents began their drives at the 20.4-yard line, third best in the NFL, as 22 of his 62 kickoffs went for touchbacks.

Novak is one of the team's most active community participants. He regularly visits area schools to speak on important topics, including bullying. He's hosted free kicking clinics. In

2011, he lent his name and his right leg to the American Cancer Society in honor of a family friend, Annie Arth, who died of ovarian and breast cancer in 2005, Novak



helped raise more than \$7,500 for ACS, contributing \$100 for every made field goal, a total that was matched by both the Chargers and his agent. Last season, Novak steered his financial contributions toward the Chloe Nichols Foundation, which provides college scholarships for students involved in creative arts, while also bringing attention to the serious medical warnings and possible side effects of prescription drugs.

Novak was born in San Diego, which makes his story even more fascinating. He lived here until he was 13, when his parents relocated to work at the University of Virginia. One of Novak's close friends growing up was Kellen Winslow, Jr., son of the Chargers' Hall of Fame tight end by the same name. The two share the same godmother.

Novak went to the University of Maryland after a stellar high school football and soccer career in Virginia. He was a scholarathlete for the Terrapins and twice beat Philip Rivers and North Carolina State with late fourth-quarter kicks.

In 2011, Novak participated in the NFL Business Management and Entrepreneurial Program at the Harvard Business School.

Novak's mom, Julie, a nurse at the Health Science Center at the University of Texas-San Antonio, was recently inducted into the American Academy of Nursing. His dad, Bob, also works in healthcare as an audiologist, working with wounded veterans.

13...released Aug. 27, 2012...re-signed Sept. 29... signed new four-year contract with Chargers, March 12, 2013.

2012: Hit from 24, 47 and 45 in season debut during 37-20 win Sept. 30 at Kansas City...32nd career field goal Oct. 15 vs. Denver to move into tie with Ray Wersching for seventh on team's career field goals list...two field goals, including 51-yarder, to move into tie with Steve Christie (42) for sixth on team's all-time list Dec. 9 at Pittsburgh...51-yard



effort was only sixth of 50 yards or longer in history of Heinz Field...second 51-yarder of season in 27-17 win Dec. 23 at N.Y. Jets. **2011:** Career-high five field goals, including 51-yarder, in 29-24 win at Denver Oct. 9...touchbacks on seven of eight kickoffs vs. Broncos...52-yarder Nov. 6 vs. Green Bay...career-long 53-yarder Nov. 27 vs. Denver...45yard field goal Dec. 18 on NBC Sunday Night Football vs. Baltimore was team-record 11th make from 40 yards or longer...51-yard field goal Jan. 1 at Oakland was teamrecord fifth of season from 50+ yards. 2008: Season-high four field goals Sept. 28 vs. Denver. 2006: Season-long 47yarder Nov. 5 vs. Dallas. 2005: Game-winning 39-yard field goal for Washington vs. Seattle Oct. 2.

COLLEGE: Jim Tatum Award as top ACC senior student-athlete...honorable mention All-ACC in 2004...ACC all-time leader and fifth in NCAA (393 career points) at graduation...first-team All-ACC in '03 and '02...school-record 125 points as soph...finished career 80 of 107 on FGs and 153 of 159 on PATs...redshirted in 2000...played at Maryland from 2001-04...degree in kinesiology.

PERSONAL: Born in San Diego...two-time all-state kicker at Albemarle High in Charlottesville, Va....won soccer prep state championship on teams with twin brother, Chris.

Regular Season												
Year	Team	G-S	FG-Att.	Pct.								
2005	Washington	5-0	5-7	.714								
2005	Arizona	5-0	3-3	100.0								
2006	Washington	6-0	5-10	.500								
2008	Kansas City	6-0	6-10	.600								
2011	San Diego	15-0	27-34	.794								
2012	San Diego	13-0	18-20	.900								
	Totals	50-0	64-84	.762								

				Special reams
PAT-Att.	Pct.	Pts.	Long	Tackles
15-15	100.0	30	40	0
0-0	0.0	9	35	0
10-10	100.0	25	47	0
7-7	100.0	25	43	2
41-42	.976	122	53	0
33-33	100.0	87	51	1
106-107	.991	298	53	3

Single-game Highs

Points - 17 at Denver Oct. 9, 2011 Field Goals — 5 at Denver Oct. 9, 2011

Field Goal Attempts — 5 (2 times) Last: at Kansas City Oct. 31, 2011

Long — 53 vs. Denver Nov. 27, 2011

 ${\it Longest\ Attempt-55\ at\ Chicago\ Nov.\ 20,\ 2011}$

PATs — 5 (3 times) Last: at Oakland Jan. 1, 2012

PAT Attempts — 5 (4 times) Last: at Oakland Jan. 1, 2012

Field	Goal	Accuracy	

Year	Team	1-19	20-29	30-39	40-49	50÷	Total
2005	Was	0-0	1-1	3-5	1-1	0-0	5-7
2005	Ari	1-1	0-0	2-2	0-0	0-0	3-3
2006	Was	0-0	1-1	1-3	3-6	0-0	5-10
2008	KC	0-0	3-3	1-3	2-3	0-1	6-10
2011	SD	0-0	11-11	4-5	8-11	4-7	27-34
2012	SD	1-1	5-5	6-6	4-4	2-4	18-20
	Totals	2-2	21-21	17-24	18-25	6-12	64-84

Year	Team	1-19	20-29	30-39	40-49	50+	Total
2005	Was	0-0	1-1	3-5	1-1	0-0	5-7
2005	Ari	1-1	0-0	2-2	0-0	0-0	3-3
2006	Was	0-0	1-1	1-3	3-6	0-0	5-10
2008	KC	0-0	3-3	1-3	2-3	0-1	6-10
2011	SD	0-0	11-11	4-5	8-11	4-7	27-34
2012	SD	1-1	5-5	6-6	4-4	2-4	18-20
	Totals	2-2	21-21	17-24	18-25	6-12	64-84

2012 0	iame-By-0	Game		PAT	•		FG		
Date	Орр.	Pts.	M	Α	BK	M	Α	BK	Yardages
09/30	at KC	13	4	4	0	3	3	0	24G, 47G, 45G
10/07	at NO	6	3	3	0	1	2	0	20G, 55N
10/15	Den	6	3	3	0	1	1	0	32G
10/28	at Cle	6	0	0	0	2	2	0	43G, 31G
11/01	KC	7	4	4	0	1	1	0	25G
11/11	at TB	6	3	3	0	1	1	0	34G
11/18	at Den	3	3	3	0	0	0	0	
11/25	Bal	7	1	1	0	2	2	0	47G, 30G
12/02	Cin	7	1	1	0	2	3	0	20G, 19G, 54N
12/09	at Pit	10	4	4	0	2	2	0	51G, 39G
12/16	Car	1	1	1	0	0	0	0	
12/23	at NYJ	9	3	3	0	2	2	0	51G, 27G
12/30	Oak	6	3	3	0	1	1	0	30G
	TOTALS	87	33	33	0	18	20	0	

5
G

TOTALS 122 41 42 1 27 34 0

Surface/					
Condition	1-19 20-29	30-39	40-49	50+	Total
Home	1-1 12-12	7-11	9-13	2-5	31-42
Away	1-1 9-9	10-13	9-12	4-7	33-42
Outdoors	2-2 19-19	17-22	18-24	6-11	62-78
ndoors	0-0 2-2	0-2	0-1	0-1	2-6
Grass	2-2 18-18	17-22	17-23	5-10	59-75
Turf	0-0 3-3	0-2	1-2	1-2	5-9
Home Away Dutdoors ndoors Grass	1-1 12-12 1-1 9-9 2-2 19-19 0-0 2-2 2-2 18-18	7-11 10-13 17-22 0-2 17-22	9-13 9-12 18-24 0-1 17-23	2-5 4-7 6-11 0-1 5-10	31- 33- 62- 2- 59-

2008 Game-By-Game				PAT	Г		FG		
Date	Орр.	Pts.	M	Α	BK	M	Α	BK	Yardages
09/07	at NE	4	1	1	0	1	1	0	40G
09/14	Oak		0	0	0	0	0	0	
09/21	at Atl	2	2	2	0	0	1	0	32WR
09/28	Den	15	3	3	0	4	5	0	23G, 21G, 48WR, 43G, 33G
10/05	at Car	0	0	0	0	0	0	0	
10/19	Ten	4	1	1	0	1	3	0	39WL, 50RU, 26G
	TOTALS	25	7	7	0	6	10	0	

2006 G	iame		PAT	•		FG			
Date	Орр.	Pts.	M	Α	BK	M	Α	BK	Yardages
10/15	Ten	2	2	2	0	0	0	0	
10/22	at Ind	2	2	2	0	0	2	0	49LU, 35WL
11/05	Dal	8	2	2	0	2	3	0	28G, 49WR, 47G
11/12	at Phi	3	0	0	0	1	2	0	48WR, 32G
11/19	at TB	5	2	2	0	1	1	0	45G
11/26	Car	5	2	2	0	1	2	0	37WL, 42G
	TOTALS	25	10	10	0	5	10	0	

2005 G	ame-By-Ga	me (Ari)		PAT			FG		
Date	Орр.	Pts.	M	Α	BK	M	Α	BK	Yardages
12/04	at SF	9	0	0	0	3	3	0	30G, 35G, 19G
12/11	Was	0	0	0	0	0	0	0	
12/18	at Hou	0	0	0	0	0	0	0	
12/24	Phi	0	0	0	0	0	0	0	
01/01	at Ind	0	0	0	0	0	0	0	
	TOTALS	9	0	0	0	3	3	0	

2005 G	ame-By-Ga	me (Wa	ıs)	PAT			FG		
Date	Орр.	Pts.	M	Α	BK	M	Α	BK	Yardages
09/19	at Dal	2	2	2	0	0	0	0	
10/02	Sea	8	2	2	0	2	3	1	39B, 40G, 39G
10/09	at Den	7	1	1	0	2	3	1	34G, 38B, 36G
10/16	at KC	3	3	3	0	0	0	0	
10/23	S.F.	10	7	7	0	1	1	0	27G
	TOTALS	30	15	15	0	5	7	2	





RICH OHRNBERGER

Center-Guard 6-2, 300 5th NFL Season 1st with Chargers UFA (Arizona) - '13 Penn State East Meadow HS East Meadow, N.Y.

The Chargers added an experienced center and guard to their rotation when they inked Ohrnberger, a former Arizona Cardinal, to a one-year deal in March.

The 6-2, 300-pounder from Penn State has played in 18 career games and started four. He was drafted by the New England Patriots in the fourth round of the 2009 NFL Draft following a collegiate career during which he was a two-time All-Big Ten choice and a third-team All-America selection as a senior. Ohrnberger played in five games his first two seasons with the Patriots, seeing limited time at right guard and on special teams. He spent the 2011 season on Reserve-Injured with the Patriots due to a head injury and was released in February 2012. He signed with Arizona on Aug. 1, 2012 and

played in 13 games, making two starts at both right guard and center. He suffered a knee injury on Dec. 9 against Seattle and was again placed on Reserve-Injured on Dec. 10.

Ohrnberger's reputation for comedy and off-color humor dates back to his college days at Penn State. He has become somewhat of a cult figure on twitter for his off-color tweets and is followed by more than 26,000 fans on



the social media site @ohrnberger. While at Penn State, Ohrnberger once impersonated a teammate during a media conference call and he performed a live stand-up comedy routine at the Hollywood Improv during team activities leading up to the Nittany Lions appearance in the 2009 Rose Bowl.

TRANSACTION HISTORY: Fourth-round pick (123) by New England, April 26, 2009...signed June 16...waived Sept. 4, 2010...re-signed to Patriots' practice squad, Sept. 6...signed to active roster, Sept. 29...waived Feb. 22, 2012...signed with Arizona, Aug. 1...contract expired March 12, 2013...signed with Chargers, March 22.

2012: Took over at right guard for injured Adam Snyder Oct. 21 at Minnesota...started for Snyder Oct. 29 vs. San Francisco and Nov. 4 at Green Bay...started at center for injured Lyle Sendlein Dec. 2 at New York Jets and Dec. 9 at Seattle...injured knee vs. Seahawks and placed on "Reserve-Injured" Dec. 10. **2011:** Missed entire season after being placed on injured-reserve Sept. 3 due to head injury. **2010:** Spent first three weeks of season on practice squad...inactive for 11 games but made season debut Dec. 26 at Buffalo...saw time at right quard in Jan. 2 season finale at Miami...inactive for divisional

playoffs Jan. 16 vs. Jets. **2009:** NFL debut vs. Jets Nov. 22 as reserve right guard...played Dec. 6 at Miami and Dec. 20 at Buffalo...inactive for Jan. 10 playoff game vs. Baltimore.

COLLEGE: First-team All-Big Ten and third team All-America by Associated Press as senior...second-team all-conference as junior...started 35 career games...redshirted in 2004...played at Penn State from 2005-08...human development and family studies major.

PERSONAL: Born in Syosset, N.Y....2003 New York AA Player of Year and recipient of Thorp Award as most outstanding player in Nassau County after not allowing sack as senior at East Meadow (N.Y.) High School...also two-time all-conference, all-county, all-metro and All-Long Island selection as well as two-year team captain...served as team's punter and lettered in lacrosse.

Games Played-Started: 2009 (3-0, New England); 2010 (2-0, New England); 2011 (0-0, "Reseve-Injured" New England); 2012 (13-4, Arizona); Total (18-4).



JOHNNY PATRICK

Cornerback 5-11, 190 3rd NFL Season 1st with Chargers W (New Orleans) - '13 Louisville DeLand HS DeLand, Fla.

The Chargers claimed former New Orleans Saints corner-back Johnny Patrick off waivers in late February.

A third-round pick of the Saints in 2011, Patrick played in nine games as a rookie and 14 games last season.

The 24-year-old Patrick is a native of DeLand, Florida. Besides football, he played basketball and ran track as a prep, posting the district's fastest times in the 100 and 200 meter sprints. He signed with the University of Louisville as a wide receiver, but after a slow start to his college career, he switched to cornerback and in his first start as a true freshman against North Carolina State, Patrick recorded an interception against the Wolfpack.

TRANSACTION HISTORY: Third-round pick by New Orleans (88), April 29, 2011...signed four-year contract with Saints, July 28...waived Feb. 19, 2013...claimed by Chargers, Feb. 20.

2012: Lone start in Sept. 9 season opener vs. Washington... injured right leg in second quarter while breaking up pass near goal line and inactive following week at Carolina...season-high five tackles in Nov. 11 win vs. Atlanta and again in Dec. 30 season finale vs. Panthers. **2011:** Season-high five stops Dec. 26 vs. Atlanta...saw action in Wildcard Playoffs vs. Detroit and Divisional Playoffs at San Francisco.

Patrick spent the remainder of his Louisville career on defense, earning first-team All-Big East honors as a senior. He went on to finish his career with 171 tackles, 22 passes defensed, nine interceptions and two blocked field goals. More importantly, he earned his degree in justice administration, becoming his family's first college graduate. Patrick also continued his track and field career at Louisville, competing as a sprinter during his freshman and sophomore seasons.

Patrick credits a lot of his success in life to his father, Johnnie, who basically raised him as a single parent.

In his free time, Patrick enjoys fishing, bowling, watching movies and playing video games.

COLLEGE: First-team All-Big East after five interceptions, including touchdown return, as senior...finished career with 171 tackles, nine interceptions, 22 passes defensed, one sack, two blocked field goals and blocked punt recovery in end zone for touchdown...redshirted in 2006...played at Louisville from 2007-10...justice administration major.

PERSONAL: Born in DeLand, Fla...started prep career at Deltona (Fla.) High School and transferred to DeLand High as senior...combined for 17 touchdowns as senior...state finalist in 100-meter dash with time of 10.59.

Regular	Season								Pass	Fumbles		Special Teams
Year	Team	G-S	TackAsst.	Total	Sacks-Yds.	IntYds.	Long	TD	Def.	ForRec.	TFL	Tackles
2011	New Orleans	9-0	7-1	8	0-0	0-0	0	0	0	0-0	0	1
2012	New Orleans	15-1	16-5	21	0-0	0-0	0	0	3	0-0	0	5
	Totals	24-1	23-6	29	0-0	0-0	0	0	3	0-0	0	6

Single-game Highs

Tackles - 5 (3 times) Last: Dec. 30, 2012 vs. Carolina



JOHN PHILLIPS

Tight End 6-5, 251 5th NFL Season 1st with Chargers UFA (Dallas) - '13 Virginia **Bath County HS** Hot Springs, Va.

In March, the Chargers signed former Dallas Cowboys tight end John Phillips to a three-year deal.

Phillips is a 6-5, 251-pounder who can do all things required of the tight end, block and catch the football, as well as contribute on special teams. In four seasons with the Cowboys, he caught 30 passes for 218 yards and a pair of touchdowns, while racking up 22 tackles on special teams.

Phillips is a native of Hot Springs, Virginia, a small-town in the middle of the Allegheny Mountains, about 200 miles southwest of Washington D.C. Hot Springs doesn't have a

TRANSACTION HISTORY: Sixth-round pick (208) by Dallas, April 26, 2009...signed with Cowboys, July 29...contract expired, March 12, 2013...signed with Chargers, March 14.

2012: Season-high three catches, including one-yard touchdown catch Oct. 28 vs. New York Giants. 2011: Season-high three special teams tackles Oct. 23 vs. St. Louis... first regular-season touchdown catch (12 yards) Dec. 11 vs. Giants. 2010: Injured right ACL during Aug. 8 Hall of Fame Game vs. Cincinnati in Canton, Ohio...four catches for 60 yards vs. Bengals before being hurt...placed on "Reserve-Injured" list Aug. 31 and missed regular season. 2009: NFL debut Sept. 13 at Tampa Bay...first-career catch Nov. 1 vs. Seattle...career-long 23-yard catch in Dec. 19 win over previously undefeated New Orleans Saints...first career touchstoplight and Phillips grew up enjoying hunting and fishing in its rural environment. He's hunted since childhood, pursuing everything from deer, turkey, bobcats and even bears. He also enjoys fly fishing in the rivers of Bath County and bass fishing from his cousin's boat.

One of Phillips' closest friends is St. Louis Rams defensive end Chris Long, who was the No. 2 overall selection in the 2008 NFL Draft. In college, Phillips and Long shared a house with retired New York Giant Chris Swinton, New England's Rasi Dowling and Chicago's Nate Collins.

down catch (one yard) for first points of game in 34-14 win over Philadelphia in Jan. 9 Wild Card Playoffs.

COLLEGE: Team captain and first-team All-ACC as senior after 48-catch season, second-best by tight end in school history...finished career with 69 catches for 670 yards and five touchdowns...played at Virginia from 2005-08...earned degree in sociology.

PERSONAL: Born in Lowmoor, Va....two-time first-team allstate, and All-Roanoke Times and region defensive player of year as senior at Bath County High School in Hot Springs, Va...all-district basketball and baseball player, adding allstate honors on baseball diamond.

TD

0 0

Regulai	r Season		Receiving			S	pecial Teams	Kickoff Return	ıs		
Year	Team	G-S	NoYds.	Avg.	Long	TD	Tackles	NoYds.	Avg.	Long	T
2009	Dallas	16-4	7-62	8.9	23	0	1	0-0	0.0	Ō	
2010	Dallas	R	eserve-Injured	1							
2011	Dallas	16-7	15-101	6.7	12t	1	15	2-26	13.0	16	
2012	Dallas	16-7	8-55	6.9	19	1	6	1-20	20.0	20	
	Totals	48-18	30-218	7.3	23	2	22	3-46	15.3	20	
Postsea	ason		Receiving			S	pecial Teams				
Year	Team	G-S	NoYds.	Avg.	Long	TD	Tackles				

1t

1

Regular-Season Single-game Highs

2009 Dallas

Receptions — 4 at Arizona Dec. 4, 2011

Receiving Yards — 40 at New Orleans Dec. 19, 2009

2-1

Receiving Long - 23 at New Orleans Dec. 19, 2009 Receiving TDs - 1 (2 times) Last: vs. New York Giants Oct. 28, 2012

1-1

1.0

ĩ

Receiving Long TD - 12t vs. New York Giants Dec. 11, 2011



KENDALL REYES

Defensive End 6-4, 300 2nd NFL Season 2nd with Chargers Draft 2 – '12 Connecticut Nashua North HS Nashua, N.H.

If the Chargers handed out a rookie of the year award in 2012, it likely would have gone to Kendall Reyes, the team's second-round pick in the 2012 NFL Draft. The defensive lineman from the University of Connecticut and tiny Nashua North High School in New Hampshire exceeded expectations in his first professional season.

Reyes led the Chargers' defensive line with 19 quarterback pressures and 15 quarterback hits, and he finished the year third on the team with 5.5 sacks and nine tackles for loss. He recorded his first two NFL sacks against future Hall of Fame quarterback Peyton Manning and on Dec. 23 during a road win against the New York Jets, racked up 3.5 sacks, the most by a Chargers rookie in 26 years. Reyes closed out his initial campaign by earning All-Rookie honors from ESPN.com.

To those in Reyes' hometown, his success came as little surprise. As a prep, however, Reyes was a 220-pound wide receiver and not the 300-pound defensive end that he morphed into as a pro. In high school, he scored the first touchdown in his school's history on an 85-yard kickoff return. He also excelled on the hardwood, starting at power forward for the school's bas-

ketball team and he was one of state's premier track and field performers. It led him to Connecticut where Reyes added 80 pounds to his wide receiver's frame and became an All-Big East defensive end who is so athletic that he can complete a running backflip. And when the Chargers drafted him with the 49th overall pick in the 2012 NFL Draft, Reyes became Nashua North High School's first NFL draft pick and the first player from Nashua to be drafted since the Cincinnati Bengals selected tackle Herb Webster in the fifth round of the 1988 NFL Draft.

Reyes still spends quite a bit of time in Nashua during the offseason. In March, the Boys



and Girls Club of Greater Nashua inducted him into its Hall of Fame. Reyes spent much of his time as a youth at the Club, where he sharpened his athletic and academic skills. Now he works with the Club to help develop initiatives for today's youth. A former class president at Nashua North High, Reyes also spends time at his alma mater talking to student-athletes about education and being good community citizens.

TRANSACTION HISTORY: Second-round pick (49), April 27, 2012...signed May 11.

2012: ESPN All-Rookie Team...led team with three quarter-back pressures and three hits on Drew Brees in Oct. 7 NBC Sunday Night Football game at New Orleans...first two NFL sacks vs. Denver's Peyton Manning Nov. 18 at Sports Authority Field...racked up 3.5 sacks Dec. 23 vs. New York Jets...most sacks by Chargers rookie since Leslie O'Neal's five vs. Dallas in 1986...sacks resulted in 18.5 yards in losses... helped put away game late with back to back 2nd and 3rd-down sacks.

COLLEGE: Team captain and first-team All-Big East as junior and senior...first-team All-Eastern College Athletic Conference as senior...10th-most tackles for loss in school history (32.5)... 52 games played with 40 starts, tallying 142 tackles, 11.5 sacks, three forced fumbles and two interceptions...79-yard interception return in 2010 was seventh-longest in school history...redshirted in 2007... played at Connecticut from 2008-11...communications degree.

PERSONAL: Born in Nashua, N.H....two-time all-state and all-conference wide receiver and defensive end at Nashua North High...selected to play in 2007 Shriners' All-Star game ...honor roll student and class president as sophomore... team captain of football, basketball and track teams.

Regular	Season								Pass	Fumbles		Special Teams
Year	Team	G-S	TackAsst.	Total	Sacks-Yds.	IntYds.	Long	TD	Def.	ForRec.	TFL	Tackles
2012	San Diego	16-4	20-14	34	5.5-33.5	0-0	0	0	1	0-0	9	0

Single-game Highs

Tackles — 6 at New York Jets Dec. 23, 2012 Sacks — 3.5 at New York Jets Dec. 23, 2012



CHAD RINEHART

Guard 6-5, 321 6th NFL Season 1st with Chargers UFA (Buffalo) - '13 Northern Iowa **Boone HS** Boone, Iowa

When free agency dawned in March 2013, the Chargers wasted little time in bolstering their offensive line with the signing of a veteran player who can line up at either guard spot. The Chargers got just that player in Rinehart, who will play for his former position coaches in Buffalo: offensive line coaches Joe D'Alessandris and Andrew Dees.

Rinehart was limited to seven games and two starts for the Bills in 2012 due to an ankle injury that landed him on the "Reserve-Injured" list, but in 2011 he played in all 16 games, making eight starts at right guard and four at left guard. During that '11 season, Buffalo's offensive line allowed a leaguelow 23 sacks (third-fewest in team history) and the team's 4.9 rush average was the league's fifth-best and tops in the AFC.

Coming out of college at Northern Iowa, Rinehart was one of the nation's most highly-touted players. He was from the

small town of Boone, lowa (pop. 12,000) and he fit the mold of the stereotypical corn-fed midwestern offensive lineman. Rinehart actually worked on a corn farm as a youth, baling hay and detasseling corn. The son of a truck driver father and school teacher mother, Rinehart was being sought by the Naval Academy, but he instead enrolled at Northern Iowa as a 6-foot-5, 300-pound offensive lineman. He had a stellar career for the Panthers, posting a career blocking consistency grade that was the highest of any NCAA Division I-AA player over the previous 15 years. He earned All-America and all-conference honors and was a finalist for the Draddy Award, which goes annually to the nation's top scholar-athlete and community citizen.

Rinehart is still a popular figure in his native Iowa. He's remained active in the community, supporting both the YMCA and the Boone Chamber of Commerce.

TRANSACTION HISTORY: Third-round pick (96) by Washington, April 27, 2008...signed with Redskins, July 15...waived Sept. 4, 2010...signed to New York Jets' practice squad, Sept. 29...released Oct. 12...signed to Buffalo's practice squad, Oct. 18 and signed to Bills' active roster, Dec. 7...re-signed with Bills, April 23, 2012...contract expired March 12, 2013...signed with Chargers March 14.

2012: Saw reserve action first five games and started at right guard Oct. 14 at Arizona and Oct. 21 vs. Tennessee...injured ankle vs. Titans and placed on "Reserve-Injured" list Nov. 2. 2011: Took over for injured Kraig Urbik at right guard in second guarter Sept. 18 vs. Oakland and helped Bills rush for 217 yards while offensive line didn't allow any sacks...started at right guard Sept. 25 vs. New England and Oct. 2 at Cincinnati...O-line allowed zero sacks and offense generated 448 total yards vs. Patriots...started Games 7-10 at left guard after Adam Levitre took over at left tackle for injured Chris Hairston...started final six games at right guard. 2010: Started season on practice squads of New York Jets and Bills...signed to Buffalo's active roster Dec. 7 and played final four games, starting last three at right guard. 2009: First-career game and start Sept. 27 at Detroit...started four games, including Dec. 23 at Dallas when he suffered fractured fibula...placed on injured-reserve Nov. 24. 2008: Inactive Games 1-13...active but did not play Games 14-16.

COLLEGE: FCS first-team All-America as senior and second-team as junior...first-team All-Gateway Conference as sophomore, junior and senior...finalist for 2007 Draddy Award given by National Football Foundation to nation's top scholar-athlete and community citizen...played in 47 games with 44 starts at left tackle...played at Northern Iowa from 2004-07... sports psychology major.

PERSONAL: Born in Boone, Iowa...two-time second-team all-state and first-team all-district lineman at Boone High School...state qualifier in discus.

Games Played-Started: 2008 (0-0, Washington); 2009 (4-4, Washington); 2010 (4-3, Buffalo); 2011 (16-12, Buffalo); 2012 (7-2, Buffalo); 7018 (31-21).



PHILIP RIVERS

Quarterback 6-5, 228 10th NFL Season 10th with Chargers Trade (New York Giants)-'04 North Carolina State Athens HS Athens, Ala.

The most accurate and proficient quarterback in franchise history, Philip Rivers is looking forward to playing for new Head Coach Mike McCoy, Offensive Coordinator Ken Whisenhunt and Quarterbacks Coach Frank Reich in 2013. It will be his 10th season with the San Diego Chargers and his eighth as the team's starting quarterback.

A four-time Pro Bowl pick and a four-time team MVP, Rivers is the Chargers' franchise leader in completion percentage (63.6) and passer rating (94.5). He threw for 3,606 yards and 26 touchdowns in 2012, extending his team-record streaks of 3,500-yard passing seasons and 25 touchdown seasons to five. Only five quarterbacks in NFL history can claim five or more consecutive seasons with at least 25 touchdown passes, including Peyton Manning (1998-2010), Brett Favre (1994-98), Dan Marino (1984-88), Drew Brees (2006-12) and Aaron Rodgers (2008-12). Rivers also passed John Hadl's career yardage total during the season to become the second-most prolific passer in team history.

Rivers enters the 2013 season with 27,891 career passing yards, 189 touchdowns and a 94.5 career passer rating. As he nears 30,000 yards and 200 touchdowns, only 34 quarterbacks in NFL history have thrown for more than 30,000 yards, only 33 have thrown more than 200 touchdown passes and his passer rating ranks sixth in NFL history among quarterbacks with at least 1,500 attempts.

In seven seasons as the team's starting quarterback, Rivers has led the Chargers to four AFC West titles, three second-place finishes, a record of 70-42 (.625) as a starter (regular-season), a 30-12 (.714) mark in AFC West games and a 40-16 (.714) ledger at Qualcomm Stadium.

Rivers' knack for strong finishes came to the forefront again in 2012 as he led the Chargers to December road wins over the Pittsburgh Steelers and New York Jets. The NFL's second-highest rated passer in December/January (98.6) with a 61-to-19 touchdown-to-interception ratio, including eight touchdowns and only one interception in 2012, Rivers improved his record in those months to 29-5. Only Green Bay's Aaron Rodgers has a better Dec./Jan. passer rating than Rivers (105.9). Rivers also maintained his position as one of the NFL's top quarterbacks for the second half of the season. His 96.7 passer rating in Weeks 9-16 is third all-time and his record after Nov. 1 is 45-17 (.726).

Besides his wife Tiffany and the couples' six children (four girls and two boys), Rivers main devotion has been geared toward helping to find permanent, loving homes for foster kids. In 2011, he was named one of three finalists for the prestigious Walter Payton NFL Man of the Year Award for his work with the Rivers of Hope Foundation, an endeavor he and Tiffany oversaw from 2010-12 to help unwanted, abandoned and orphaned children. The Foundation raised more than \$1,000,000 for the cause through football camps, a 5K Fun Run and personal contributions from Rivers. The Foundation also supported the San Pasqual Academy, a residential education campus designed specifically for foster teens.

Rivers originally came to the Chargers in 2004 in a blockbuster trade with the New York Giants. Less than an hour after the Bolts selected Eli Manning with the No. 1 pick in the '04 NFL Draft, Manning was on his way to the Big Apple in exchange for Rivers and a slew of draft picks. Rivers spent the majority of his first two years on the sidelines behind Drew Brees, taking the reigns in 2006. His first campaign was memorable as Rivers was voted to the Pro Bowl after leading the Chargers to a team-record 14 wins, including 10-straight to close out the season. The Chargers finished undefeated at home for the first time in team history and the '06 squad scored a team-record 492 points. During the season, Rivers became the first quarterback in NFL history to rally a team from 17-point deficits in consecutive weeks. During those two wins at Cincinnati and Denver, Rivers led 19-straight scoring drives that ended in touchdowns, a team record and the fifth-longest streak in NFL history. Rivers finished the year as the NFL leader in passer rating during the fourth quarter (116.6) and the third and fourth quarters combined (99.3).

In Rivers' second season as a starter (2007), he led the Chargers to the AFC Championship Game. The Chargers took an eight-game win streak into the title game and Rivers' toughness, both mental and physical, was put on full display in the final weeks of the regular season and the playoffs. During a December victory at Tennessee, Rivers had to leave the game after spraining his knee in the first half. He returned in the second half and led the Chargers to a come-from-behind victory in overtime. He continued to play and fought through the final month of the season in severe pain. A different knee injury sent him to the sideline during the Bolts' Divisional Playoff game in Indianapolis and after backup Billy Volek led the Chargers to an improbable win over the Colts, Rivers had arthroscopic surgery to repair a torn ACL on Monday and just six days later he started and took every snap on a frigid day in the AFC Championship Game at New England.

In 2008, Rivers threw a team record 34 touchdown passes, tied with Brees for most in the NFL. He recorded his first 4,000-yard season led the league with a passer rating of 105.5, also a team record, while joining Brees as the only Chargers quarterbacks to post a season rating of 100.0 or higher. Rivers posted the NFL's second-highest passer rating on third downs (110.7) and in the fourth quarter (111.7), throwing an NFL-best 15 touchdown passes on third down while leading the Chargers to an NFL-best 152 points in the fourth quarter. He logged six 300-yard games, the most since Fouts had seven in 1985, including back-to-back games, something not done by a Chargers quarterback since 1991. And Rivers capped off 2008 with a sensational December, leading the Chargers to the playoffs

Rivers visits the Vatican

This May, the entire Rivers family took a trip to Rome during a break from the team's offseason program. While there, the family had an opportunity to visit the Vatican where Rivers' youngest son, Peter, was blessed by Pope Francis himself.





VETERANS & RETURNING PLAYERS

with a 4-0 mark to improve his career record in December to 14-0. Rivers completed 80 of 121 (.661) for 1,054 yards, 11 touchdowns and just one interception. His passer rating for the month, a lofty 120.3, was second in the NFL.

The 2009 season saw Rivers selected to the Chargers' 50th Anniversary All-Time Team. He threw for 4,254 yards, tossed 28 touchdown passes and posted a rating of 104.4. He was one of only five QBs in '09 to pass for more than 4,000 yards, throw 25 or more touchdowns and record a season passer rating higher than 100.0. Four times — tied with Brett Favre for most in the NFL — Rivers posted a single-game passer rating of 130.0 or better. During an 11-game win streak to close out the regular season, Rivers completed 69.0% of his passes and posted a rating of 112.0. He threw 21 touchdown passes and only six interceptions and his cumulative passer rating during those 11 weeks was the highest in the NFL.

In 2010, Rivers threw for a career-high and NFL-leading 4,710 yards. It was the 10th-most yards for a single season in NFL history and third-most in team history. He posted a career-high six 300-yard games, including a team-record 455-yard performance in Seattle. The 4,000-yard season was his third-straight, tying Fouts for the most in team history. By the midpoint of the '10 season, Rivers had thrown for 2,649 yards, an NFL record for the first eight games of a season, breaking yet another mark which Fouts (2,580) had set in 1982. Rivers completed an NFLleading 66 passes of at least 20 yards, 12 of which went for touchdowns, second-most in the NFL. Rivers ranked second in the NFL in passer rating (101.8), capping a 2008-10 stretch in which he was the only guarterback in the league to post a season passer rating over 100 each season. He joined Steve Young and Peyton Manning as the only passers ever to post a rating of 100.0-or-higher for three straight years. Rivers' rating was bolstered team single-season record 66.0% completion percentage. Rivers also threw 30 touchdown passes to become the first quarterback in team history with 25 or more in three-straight seasons. It included a team-record stretch of 23 straight games with a touchdown pass, surpassing the previous mark of 20-

TRANSACTION HISTORY: Drafted in first-round (4) by New York Giants, April 24, 2004...traded to Chargers, April 24, 2004...signed six-year contract, Aug. 24, 2004...signed six-year extension thru 2015, Aug. 24, 2009.

2012: made 100th-career and 100th-straight start Sept. 30 at Kansas City...first completion of game, 14-yard screen to Jackie Battle, was 2,000th-career completed pass...also surpassed 25,000 career passing yards during Chiefs contest (104th career game) to become seventh fastest player to 25,000 yards...season-high 354-yards Oct. 7 at New Orleans...first-career four-interception game Oct. 15 vs. Denver...completed team-record 90.0% of passes (18 of 20) Nov. 1 vs. Kansas City in NFL Network Thursday Night game ...only sixth time in NFL history that quarterback completed 90 percent or better in game (min. 20 att.)...completed first 13 passes of game, tying mark for third-most consecutive completions in game in team history...first incompletion of game was pass intentionally thrown out of back of end zone...passed for career-high 148 yards in first guarter Nov. 11 at Tampa Bay...ended first half 16 of 18 for 218 yards with three touchdowns and no interceptions for rating of 156.7...passed for 228 yards Nov. 25 vs. Baltimore to raise career total to 27,105 and move past John Hadl (26,938) for second-most career yards in team history...tied seasonhigh with three touchdown passes in 34-24 win at Pitts-



burgh Dec. 9...posted season-high passer rating (142.0) in Dec. 30 finale vs. Oakland. **2011: Pro Bowl...Chargers MVP**...335 yards Sept. 11 vs. Minnesota were most in PROBOWL season opener...capped 13th-career fourthguarter come back with 19-yard touchdown straight set by Fouts during the 1979-80 seasons. Amidst that streak was a pair of four-TD efforts in consecutive games against Houston and Denver, something that only Fouts (1985) and Brees (2004) had previously done for the Chargers. Eleven different players caught touchdown passes from Rivers in 2010, most in team history for a non-strike season.

The 2011 season saw Rivers complete a team-record 366 passes and threw for 4,624 yards. He joined Dan Marino (1980-81), Warren Moon (1990-91), Manning (2009-10) and Brees (2010-11) as the only players in NFL history with backto-back 4,500-yard passing seasons. And he joined Manning (1999-04 and 2006-10) and Brees (2006-11) as the only quarterbacks with at least four-straight 4,000-yard seasons. Demonstrating great peripheral vision and field awareness, four players had at least 50 catches for the Chargers in 2011, something that had only been done two other times in team history (1984 and '05). Late in the season, Rivers assembled a career-long string of 170 passes without an interception, easily surpassing his previous best of 143.

Rivers grew up in Decatur, Alabama. His dad, Steve, a former linebacker at Mississippi State, was the head football coach at Decatur High School and Philip was a water boy for the team. Shortly before Philip was set to enroll at Decatur, Steve took the head coaching job at nearby Athens HS and Philip followed. He played linebacker as a sophomore and moved to quarterback as a junior. After graduation, he enrolled at North Carolina State where he led the Wolfpack to four bowl games and a 34-17 record, including 3-1 in bowl games. A five-time MVP in Bowl games, including the 2004 Senior Bowl, Rivers is still the Wolfpack's all-time leader for career passing yards (13,484), attempts (1,710), completions (1,087), touchdowns (95), completion percentage (63.6%), and 300 (19) and 400yard games (seven). His passing yardage total still ranks seventh all-time among Division-I quarterbacks.

The latest Rivers prodigy, Philip's younger brother, Stephen, is a redshirt sophomore quarterback at LSU. He wears the same No. 17 that Philip wears in San Diego.

pass to Mike Tolbert with 5:01 remaining...went over 20,000 career pass yards Sept. 18 at New England on 29-yard pass to Vincent Jackson on first completion of game...first rushing touchdown (two yards) since 2009 Oct. 9 at Denver...tied career high with four touchdown passes Nov. 6 vs. Green Bay, including first opening drive touchdown of season...was fourth-career 4-TD game...finished with 385 yards, fourthhighest of career...also threw three interceptions vs. Packers, ending NFL-record streak of games started at start of career without a three-interception game at 90...previous mark (57) was set by Hall of Fame QB Joe Montana...Nov. 20 at Chicago, threw 150th and 151st touchdown passes of career to join Dan Fouts (254) and John Hadl (201) as only players in franchise history and 75th player in NFL history with 150 career scoring strikes...also went over 3,000 yards for season in game, marking sixth-straight year...posted season-high 146.1 passer rating in 38-14 win at Jacksonville Dec. 5 on ESPN's Monday Night Football...completed 22 of 28 (.786) for 294 vards with three touchdowns and no interceptions...52-yard touchdown pass to Malcom Floyd was Chargers' longest since Week 4 vs. Miami...finished game with 1,842 career completions to pass John Hadl (1,824) for second in team history...three touchdown passes Dec. 11 vs. Buffalo increased season total to 22 marking at least 21 touchdown passes in all six seasons as starter...went over 4.000 vards for team-record fourth-consecutive season during NBC Sunday Night Football game vs. Baltimore Dec. 18...interception late in fourth quarter Dec. 24 at Detroit was first since Nov. 20 at Chicago and ended career-best string of 170-straight passes without one...was second-longest stretch in team history (Drew Brees, 194). 2010: Pro Bowl...NFL Alumni Association quarterback of Year... Chargers MVP...USA Today



Chargers MVP ...334 yards vs. Jacksonville Sept. 19 for 16th-career 300-yard game, tying John Hadl for second in team history...team-record 455 yards Sept. 26 at Seattle on career-high 53 attempts.... career-best 17th-consecutive game with

touchdown pass...increased career yardage to 16,279, passing Stan Humphries (16,085) for third in team history... AFC Offensive Player of Month (October) after completing 125 of 185 (.676) for NFL-leading 1,562 yards with eight touchdowns and 101.2 quarterback rating...passing yards were NFL record for October — Dan Marino (1,555 in 1988)... teamrecord third AFC Player of Month honor for Rivers... 148.1 passer rating Oct. 3 vs. Arizona was second-highest of career...431 yards Oct. 10 at Oakland was ninth in team history, including career-high 290 in first half...22 completions Oct. 17 at St. Louis to move past Humphries (1,335) for third in team history...team-record 21st-straight game with touchdown pass Oct. 31 vs. Tennessee...305 yards vs. Titans, raising season total to 2,649, most ever in NFL for first eight games of season (Fouts-2,580 in 1982)...tied career-high with four touchdowns Nov. 7 at Houston... 137.2 passer rating was best of season on road...passed Steve Young (96.8) as NFL's all-time career passer rating (96.9) leader...second-straight four-touchdown game Nov. 22 vs. Denver...third guarterback in team history (Drew Brees, 2004 and Dan Fouts, 1985) with consecutive fourtouchdown games...career-high (.826) completion percentage Nov. 28 at Indianapolis...23-game streak with touchdown pass ended vs. Colts...was team record and longestactive in NFL...25th touchdown Dec. 12 vs. Kansas City to become first Chargers quarterback with 25-plus touchdowns three straight seasons...threw 88th touchdown since '08 for most by Chargers' quarterback in three-year stretch (Fouts—87, 1979-81)...24 attempts vs. Kansas City to pass Humphries (2,350) for third in team history...went over 4,000 yards Dec. 16 vs. San Francisco for third straight year, matching Fouts' team record (1979-81)...threw 1,500th career completion vs. 49ers... posted 150.5 rating, secondhighest of career...started Pro Bowl Jan. 30 at Aloha Stadium...was 17 of 26 for 192 yards with two touchdowns and two interceptions for AFC. 2009: Pro Bowl, Dallas Morn-

ing News' NFL MVP, Chargers MVP... Game Ball Sept. 14 at Oakland after engineering game-winning touchdown drive of 89 yards in nine plays over final 2:30 of fourth quarter...completed 6-of-7 for 79 NFL ALL-STAR GAME



yards for 10th-career fourth-quarter come-from-behind victory...was one of two fourth-quarter touchdown drives... finished quarter with 144.4 rating...career-high 436 yards vs. Baltimore Sept. 20, tying Fouts, who was at stadium working as analyst for CBS, for fourth-best passing game in team history...included career-long 81-yard first-quarter touchdown pass to Darren Sproles for ninth-longest pass play in team history...Oct. 25 at Kansas City, throws career touchdown passes 86-88 for third on team's all-time touchdown passes list...included 58-yarder to Sproles...Nov. 1 vs. Oakland, streak of 143 passes without interception halted off tipped pass...first interception since Sept. 20, four-plus games...**Game Ball** after game-winning 18-yard touchdown to Vincent Jackson with 0:21 left in fourth quarter for 21-20 win at New York Giants Nov. 8...11th-career fourth-quarter game-winning touchdown drive...drive went eight plays, 80 yards and 1:46... Game Ball Nov. 15 vs. Philadelphia after completing career-high 80.0% and posting 131.8 rating.. December AFC Offensive Player of Month...Game Ball after season-high 140.8 passer rating Dec. 6 at Cleveland... 373 yards and two touchdowns vs. Browns... Game Ball Dec. 13 at Dallas... 100th career touchdown pass (14 yards to

Antonio Gates) to tie as NFL's eighth-fastest to 100 (65 games)...Game Ball after leading game-winning 46-yard field goal drive in 0:51 left in fourth quarter Dec. 20 vs Cincinnati...game-winning kick was 52 yards...308 yards passing and three touchdowns vs. Bengals...Oakland win at Denver minutes later clinches fourth-straight AFC West title... Game Ball Dec. 25 at Tennessee after clinching No. 2 seed in playoffs and surpassing 4,000 yards for season...132.1 rating vs. Titans for fourth 130-plus game of season...did not play in Pro Bowl (injury). 2008: Pro Bowl first-alternate...Chargers Offensive Player of Year and co-MVP...Chargers Alumni Offensive Player of Month (September)...season-high 377 yards Sept. 14 at Denver... Fed Ex Air NFL Player of Week after 48-29 victory vs. New York Jets on ESPN's Monday Night Football Sept. 22...first pass intercepted and returned for touchdown, but completed next 19 of 24 for 250 yards and three touchdowns...Fed Ex Air NFL Player of Week vs. New England on NBC's Sunday Night Football Oct. 12...first-career 300-yard game (306) at Qualcomm Stadium and season-high passer rating (141.9)... two second-half touchdown passes in 20-19 win over Kansas City Nov. 9... 316 yards vs. Chiefs for first backto-back 300-yard games by Charger since John Friesz (1991)...led game-winning 14-play, 94-yard drive in 8:28, qoing 8-of-8 for 75 yards...no touchdowns Nov. 16 at Pittsburgh, ending 16-game streak, tied with John Hadl for third-longest in team history...AFC Offensive Player of Month (December)... Offensive Player of Week by AFC and SportsIllustrated.com after 22-21 win Dec. 14 at Kansas City...rallied team from 21-10 deficit in final 4:55 of fourth quarter, going 19 of 25 for 199 yards with two touchdowns and no interceptions while directing touchdown drives of 89 and 61 yards...game-winning touchdown pass to Jackson (10 yards) with 0:36 left... **ESPN.com Game** Ball after career-high four touchdowns in 41-24 win at Tampa Bay Dec. 21...rallied team from 24-20 fourth-quarter deficit with touchdown passes of five and 32 yards... clinched third-straight AFC West title in 52-21 win over Denver Dec. 28... rallied Chargers from 17-14 deficit in fourth guarter of Wild Card vs. Indy for 23-17 overtime win...directed game-tying field goal drive late in fourth quarter and game-winning touchdown drive on first series of overtime...308 yards and three touchdowns in Jan. 11 Divisional Playoffs at Pittsburgh. 2007: Chargers co-Most Inspirational Player...completed first 15 passes Sept. 23 at Green Bay, tying Fouts' team record...16th pass was intentionally thrown away thru back of end zone...AFC Offensive Player of Week and FedEx Air NFL Player of Week after season-best 151.4 passer rating Oct. 7 at Denver... first-career rushing touchdown and perfect 8-of-8 for 160 yards and two touchdowns (158.3) in third guarter vs. Broncos...Game Ball after three touchdowns Nov. 25 vs. Baltimore...injured (knee) in second quarter at Tennessee Dec. 9, but returned in third quarter and threw two fourth quarter

The Comeback Kid

Philip Rivers has led 12 fourth-quarter comeback victories. Final Score Opp. Deficit Date 11/12/06 at Cincinnati Trailed, 38-28 Won. 49-41

Won, 35-27 11/19/06 at Denver Trailed, 27-21 Trailed, 14-7 11/26/06 vs. Oakland Won, 21-14 12/24/06 at Seattle Trailed, 14-13 Won, 20-17 12/09/07 at Tennessee Trailed, 17-3 Won, 23-17 (OT) 09/28/08 at Oakland Trailed, 15-3 Won, 28-18 12/14/08 at Kansas City Trailed, 21-10 Won, 22-21 Trailed, 24-20 12/21/08 at Tampa Bay Won, 41-24 01/03/09 Indianapolis^ Trailed, 17-14 Won, 23-17 (OT) 09/14/09 at Oakland Trailed, 20-17 Won, 24-20 Won, 21-20 11/08/09 at NY Giants Trailed, 20-14 Trailed, 21-23 11/07/10 at Houston Won, 29-23 09/11/11 Minnesota Trailed, 17-14 Won, 24-17

^AFC Wild Card Playoffs

touchdown passes to lead overtime come-from-behind victory...brought team back from 17-3 deficit in fourth quarter, capping 80-yard game-tying drive with touchdown to Gates with 0:09 remaining... Game Ball after 292 yards in Jan. 6 Wild Card win vs. Tennessee... 25-yard touchdown to Vincent Jackson in third quarter gave Chargers first lead of game...4-of-4 for 55 yards on touchdown drive and 9-of-10 for 137 yards and touchdown (152.1) in third quarter...left Jan. 13 Divisional Playoff win at Indy on last play of third quarter after hurting knee while throwing screen pass to Sproles for 56-yard touchdown catch-and-run, putting Bolts up, 21-17...started and played entire AFC Championship Game Jan. 20 at New England with torn ACL in right

knee. 2006: Pro Bowl...Chargers Offensive Player of Year...first-career start Sept. 11 at Oakland on ESPN's Monday Night Football... PRO BOWL led Chargers to 27-0 win...went 8-of-11 (.727)



for 133.0 passer rating, second-highest completion percentage and third-highest rating for NFL quarterback making first career start in season opener (since 1995)...**Chargers Alumni Player of Week** after 40-7 win over Tennessee Sept. 17...**Sports Illustrated's "Who's Hot"** after 23-13 win over defending Super Bowl Champion Steelers Oct. 8...**AFC Offensive Player of Week and FedEx** Air NFL Player of Week after 334 yards and two touchdowns at San Francisco Oct. 15...first-career 300-yard game...13 straight completions in first half equaled thirdmost in team history...during streak, racked up 195 yards and two touchdowns, including 57-yarder to Gates and 33yarder to Jackson...completed 14 of first 15...lone incompletion intentionally thrown away...led four scoring drives in game without incompletion, including three touchdown drives...9-of-10 for 142 yards and touchdown on third down plays...NBC Football Night in America Player of Day and SportsIllustrated.com Offensive Player of Week after 337 yards and three touchdowns in 49-41 come-frombehind win at Cincinnati Nov. 12, including first-half deficits of 21-0 and 28-7...led squad to team-record 42 points in second half...three touchdown passes in second half...19-of-25 for 291 yards and three touchdowns after falling behind 21-0 and three incompletions were throwaways...6-of-6 on touchdowns inside red zone...8-of-8 for 93 yards and touchdown (154.7) on 3rd downs in second half...led Chargers from 17-point deficit in 35-27 win at Denver Nov. 19...battled back after interception returned 31 yards for touchdown to give Broncos 24-7 lead...led early 99-yard drive, Bolts' longest since Nov. 25, 2001...fourth pass of game was picked, ending streak of 125 consecutive passes without interception, then longest-active streak in NFL...was first interception since Oct. 22...picture-perfect 37-yard game-winning touchdown pass to Jackson in rain with 0:29 left in fourth quarter Dec. 24 at Seattle...despite foot sprain, season-high 79.2 pct. vs. Arizona Dec. 31...9 of 10 for 135 yards and two touchdowns (158.3) in second quarter...played thru foot sprain in Jan. 14 playoffs vs. New England...did not play in Pro Bowl (foot). 2005: Took over for Drew Brees (injured) in second quarter of Dec. 31 season finale vs. Denver...led team on 10play, 69-yard touchdown drive on first series. 2004: Played second half vs. Kansas City Jan. 2 and threw first-career touchdown pass to Malcom Floyd.

COLLEGE: Seventh in Heisman Trophy voting as senior... NCAA-record 51 career starts...seventh quarterback in NCAA history and first in ACC with three 3,000-yard seasons...2003 ACC Player of Year and first-team All-ACC after leading NCAA with 72.0% completion percentage and 170.5 rating...second in NCAA in yards (4,491) and total offense (353.9 ypg)...MVP of '03 Tangerine Bowl after career-high 475 yards and school-record tying five touchdowns in 56-26 win over Kansas...second-team All-ACC as junior..."Award of Distinction" from Columbus touchdown Club...co-Governor's Award as team MVP...MVP of '02 Gator Bowl vs. Notre Dame...CNN/SportsIllustrated National Player of Week after five-touchdown game vs. Navy in '02...honorable mention All-ACC as sophomore and MVP of Citrus Bowl...ACC Rookie of Year and Academic All-ACC in '00...Newcomer of Year by ABC Sports...Freshman of Year by Football News and Columbus touchdown Club...MVP of '00 Micron PC Bowl...ACC Player of Week once, ACC Offensive Back of Week twice and league-record ACC Rookie of Week eight times...played at North Carolina State from 2000-03...degree in business.

PERSONAL: Born in Decatur, Ala....Alabama Player of Year as senior at Athens High.

Regular Season			Passing						Sacks-	Pass	Rush		
Year	Team	G-S	AttComp.	Yards	Pct.	TD	Int.	Long	Lost	Rating	AttYds	Long	TD
2004	San Diego	2-0	8-5	33	.625	1	0	13t	1-10	110.9	4-(-5)	0	0
2005	San Diego	2-0	22-12	115	.545	0	1	22	3-16	50.4	1-(-1)	-1	0
2006	San Diego	16-16	460-284	3,388	.617	22	9	57t	27-144	92.0	48-49	15	0
2007	San Diego	16-16	460-277	3,152	.602	21	15	49t	22-163	82.4	29-33	10	1
2008	San Diego	16-16	478-312	4,009	.653	34	11	67	25-151	105.5	31-84	11	0
2009	San Diego	16-16	486-317	4,254	.652	28	9	8lt	25-167	104.4	26-50	15	1
2010	San Diego	16-16	541-357	4,710	.660	30	13	59t	38-227	101.8	29-52	14	0
2011	San Diego	16-16	582-366	4,624	.629	27	20	58	30-198	88.7	26-36	15	1
2012	San Diego	16-16	527-338	3,606	.641	26	15	80t	49-311	88.6	27-40	11	0
	Totals	116-112	3,564-2,268	27,891	.636	189	93	81t	220-1,387	94.5	221-338	15	3

Postsea	ison		Passing						Sacks-	Pass	Rush		
Year	Team	G-S	AttComp.	Yards	Pct.	TD	Int.	Long	Lost	Rating	AttYds	Long	TD
2006	San Diego	1-1	32-14	230	438	0	1	58	3-26	55.5	3-3	2	0
2007	San Diego	3-3	86-52	767	.605	4	4	56t	2-14	85.8	4-(-2)	1	0
2008	San Diego	2-2	71-41	525	.577	3	2	62t	8-60	83.4	2-13	12	0
2009	San Diego	1-1	40-27	298	.675	1	2	37	2-15	76.9	3-4	3	1
	Totals	7-7	229-134	1,820	.585	8	9	62t	15-115	79.2	12-18	12	1

Single-game Highs

Attempts - 53 (2 times) Last: at Detroit Dec. 24, 2011 Completions — 34 (2 times) Last: vs. New England Oct. 24, 2010 Yards — 455 at Seattle Sept. 26, 2010

Passing Touchdowns — 4 (4 times) Last: vs. Green Bay Nov. 6, 2011 Interceptions — 4 vs. Denver Oct. 15, 2012

Long — 81t vs. Baltimore Sept. 20, 2009

Long Touchdown — 81t vs. Baltimore Sept. 20, 2009 Completion Percentage — .900 vs. Kansas City Nov. 1, 2012

Passer Rating — 151.4, at Denver Oct. 7, 2007

Postseason Single-game Highs

Attempts — 40 vs. New York Jets Jan. 17, 2010 Completions — 27 vs. New York Jets Jan. 17, 2010

Yards — 308 at Pittsburgh, Jan. 11, 2009

Passing Touchdowns — 3 (2 times) Last: at Pittsburgh Jan. 11, 2009 Interceptions — 2 (2 times) Last: vs. New York Jets Jan. 17, 2010

Long — 62t at Pittsburgh, Jan. 11, 2009

Long Touchdown — 62t at Pittsburgh, Jan. 11, 2009

Completion Percentage — .737 at Indianapolis Jan. 13, 2008 Passer Rating — 133.2 at Indianapolis, Jan. 13, 2008

Passing Stats by Opponent (W-L as starter) A-C Yards Pct. TD IN LG S-L Rating W-L Орр. Gms Arizona 2 44-34 472 .773 4 1 33t 3-21 132.0 2-0 68-38 322 .559 0 2 28 4-27 56.1 0-2 Atlanta 5 161-103 1,328 .640 8 3 81t Baltimore 9-65 986 2-3 Buffalo 4 91-63 608 .692 6 1 26t 7-63 105.0 2-1 338 .660 4 0 44t Carolina 7 50-33 7-33 111.9 0-2 Chicago 62-43 470 .694 2 3 47 3-21 82.1 1-1 Cincinnati 4 162-101 1,182 .623 7 4 46t 10-62 88.6 2-2 Cleveland 3 87-55 738 .632 2 0 66t 5-34 2-1 978 Dallas 1 32-21 272 .656 1 1 39 1-4 89.6 1-0 429-271 3,561 .632 24 13 67 Denver 15 36-232 95.3 9-5 Detroit 7 74-42 441 .568 2 2 30 0-0 72.0 1-1 Green Bay 82-53 691 .646 7 4 38 99.2 0-2 425 .706 7 1 55t 2-7 Houston 34-24 140.3 2-0 Indianapolis 5 133-90 1,058 .677 5 4 56t 10-72 91.6 4-1 Jacksonville 3 97-66 937 .680 7 4 54t 1-8 105.9 2-1 Kansas City 15 464-295 3,599 .636 21 16 59t 29-172 88.1 10-4 Miami 3 92-52 769 .565 2 0 55t 6-46 91.3 2-1 532 .578 2 3 37 3-15 Minnesota 2 90-52 1-1 New England 6 216-133 1,640 .616 8 8 59 11-77 81.9 1-5 New Orleans 3 82-52 695 .634 5 2 44t 5-44 100.4 0-2 NY Giants 1 36-24 209 .667 3 2 29 2-17 86.5 1-0 NY Jets 4 119-73 892 .613 7 5 60 7-51 Oakland 14 398-242 3,104 .608 20 9 59t 26-132 4 119-73 865 7-7 92.6 11-3 Philadelphia 1 25-20 231 .800 2 0 22 2-19 131.8 1-0 Pittsburgh 5 175-102 1,168 .583 11 4 62t 14-84 89.9 2-3 60-37 455 .617 2 1 29 St. Louis 89.2 1-1 64-48 607 .750 5 0 58t 1-7 San Francisco 2 130.1 2-0 83-39 636 .470 4 2 49 5-35 Seattle 2 79.2 1-1 Tampa Bay 2 68-50 624 .735 7 2 80t 3-21 123.7 1-1 Tennessee 6 200-137 1,608 .685 11 5 48t 11-64 100.6 6-0 Washington 1 15-9 99 .600 1 0 25 0-0 101.8 1-0 **Totals** 123 3,793-2,402 29,711 .633 197102 81t 235-1,502 93.6 73-46

300-Yard Passing Games (29)

300-Yard Pa	assing Ga	ames (25	וי							
Date	Орр.	A-C	Yards	Pct.	TD	IN	LG	S-L	Rating	W-L
10/15/06	at SF	39-29	334	.744	2	0	57t	0-0	116.8	W
11/12/06	at Cin	36-24	338	.667	3	0	46t	3-14	124.5	W
09/23/07	at GB	36-27	306	.750	3	1	27t	2-15	116.2	L
11/18/07	at Jax	40-22	309	.550	1	2	44	0-0	67.6	L
09/14/08	at Den	33-21	377	.636	3	1	67	1-1	120.4	L
10/12/08	NE	27-18	306	.667	3	0	59	0-0	141.9	W
10/26/08	at NO	40-25	341	.625	3	1	32	0-0	104.3	L
11/09/08	KC	36-27	316	.750	2	2	31	2-8	96.5	W
12/14/08	at KC	48-34	346	.708	2	1	42	3-20	96.4	W
01/11/09	at Pit+	35-21	308	.600	3	1	62t	4-33	105.4	L
09/20/09	Bal	45-25	436	55.6	2	2	81t	2-15	85.0	L
09/27/09	Mia	33-18	303	54.5	0	0	55	2-17	85.8	W
11/29/09	KC	28-21	317	75.0	2	0	53	0-0	135.6	W
12/06/09	at Cle	25-18	373	72.0	2	0	66t	1-8	140.8	W
12/20/09	Cin	38-24	308	63.2	3	2	36	2-12	92.9	W
09/19/10	Jax	29-22	334	.759	3	2	54t	1-8	119.0	W
09/26/10	at Sea	53-29	455	.547	2	2	49	4-26	80.3	L
10/10/10	at Oak	42-27	431	.643	2	0	55	3-16	114.3	L
10/24/10	NE	50-34	336	.680	1	1	26	2-11	85.1	L
10/31/10	Ten	36-27	305	.750	2	1	48t	1-5	106.8	W
01/02/11	at Den	37-21	313	.568	0	1	41	5-30	73.4	W
09/11/11	Min	48-33	335	68.8	2	2	37	2-5	85.0	W
09/18/11	at NE	40-29	378	72.5	2	2	36	2-6	97.7	L
10/02/11	Mia	31-21	307	67.7	1	0	55t	2-12	110.6	W
10/31/11	at KC	41-26	369	63.4	0	2	39	3-24	72.1	L
11/06/11	GB	46-26	385	56.5	4	3	38	2-10	85.9	L
01/01/12	at Oak	26-19	310	73.1	3	1	43t	0-0	135.1	W
10/07/12	at NO	42-27	354	64.3	2	1	44t	5-44	96.7	L
11/11/12	at TB	37-29	337	78.4	3	2	80t	2-14	109.1	L

```
2013 MEDIA GUIDE
2012 Game-By-Game Passing
Date Opp. A-C Yards Pct. TD IN LG S-L Rating TDs
09/10 at Oak* 33-24 231 72.7 1 0 46 1-5 102.0 6
09/16 Ten* 32-24 284 75.0 3 1 31 4-16 119.8 11,4,15
09/23 Atl*
           38-21 173 55.3 0 2 28 1-9
                                         45.2
09/30 at KC* 23-18
                 209 78.3 2 1 33 3-20 115.4
10/07 at NO* 42-27
                 354 64.3 2 1 44t 5-44 96.7
                                              15,44
10/15 Den* 41-25 241 61.0 2 4 25 4-24 54.1 15,11
10/28 at Cle* 34-18
                 154 52.9 0 0 25 1-6
11/01 KC* 20-18 220 90.0 2 1 30 1-4 125.0 14.13
11/11 at TB* 37-29 337 78.4 3 2 80t 2-14 109.1 80,13,3
11/18 at Den* 40-24
                 258 60.0 2 2 38 4-34
                                         74.8 8, 21
           36-23 228 63.9 1 0 26 6-39
11/25 Bal*
                                         91.0 21
12/02 Cin*
           48-26 280 54.2 0 1 28 4-29 62.8
                 200 51.2 3 0 39t 1-0
12/09 at Pit* 41-21
                                         89.5 39, 3, 15
12/16 Car* 23-16 121 69.6 1 0 30 6-27
                                        96.5 9
12/23 at NYJ* 22-11 165 50.0 2 0 37t 4-29 105.3 37, 34
12/30 Oak* 17-13 151 76.5 2 0 34t 2-11 142.0 11,34
     Totals 510-325 3455 63.7 24 15 80t47-300 86.8
```

2011 Game-By-Game Passing

ZOII dame by dame i assing											
Date	Орр.	A-C	Yards	Pct.	TD	IN	LG	S-L	Rating	TDs	
09/11	Min*	48-33	335	68.8	2	2	37	2-5	85.0	1,19	
09/18	at NE*	40-29	378	72.5	2	2	36	2-6	97.7	3, 26	
09/25	KC*	38-24	266	63.2	0	2	26	2-8	62.0		
10/02	Mia*	31-21	307	67.7	1	0	55t	2-12	110.6	55	
10/09	at Den*	29-18	250	62.1	1	1	42t	5-38	86.9	42	
10/23	at NYJ*	32-16	179	50.0	1	2	30	1-7	51.4	2	
10/31	at KC*	41-26	369	63.4	0	2	39	3-24	72.1		
11/06	GB*	46-26	385	56.5	4	3	38	2-10	85.9	23, 11, 5, 29	
11/10	Oak*	47-23	274	48.9	2	1	30t	6-35	72.5	30, 7	
11/20	at Chi*	31-21	280	67.7		2	47	0-0	90.8	8,5	
11/27	Den*	36-19	188	52.8	1	0	30	3-29	77.1	6	
12/05	at Jax*	28-22	294	78.6	3	0	52t	0-0	146.1	22, 35, 52	
12/11	Buf*	33-24	240	72.7	3	0	26t	2-24	123.3	9, 2, 26	
12/18	Bal*	23-17	270	73.9	1	0	58	0-0	127.1	28	
12/24	at Det*	53-28	299	52.8	1	2		0-0	60.2	11	
01/01	at Oak*	26-19	310	73.1	3	1	43t	0-0	135.1	38, 13, 43	
	Totals 5	82-366	54.624	.629	27			30-19	8 88.7		

2010 Game-By-Game Passing

Date	Орр.	A-C	Yards	Pct.	TD	IN	LG	S-L	Rating	TDs
09/13	at KC*	39-22	298	.564	2	0	59t	2-18	98.0	3, 59
09/19	Jax*	29-22	334	.759	3	2	54t	1-8	119.0	9, 4, 54
09/26	at Sea*	53-29	455	.547	2	2	49	4-26	80.3	3, 12
10/03	Ari*	20-15	241	.750	2	0	33t	1-10	148.1	33, 26
10/10	at Oak*	42-27	431	.643	2	0	55	3-16	114.3	19,41
10/17	at St. L*	37-22	249	.595	1	1	29	7-41	77.4	5
10/24	NE*	50-34	336			1	26	2-11	85.1	4
10/31	Ten*	36-27	305	.750	2	1	48t	1-5	106.8	48, 13
11/07	at Hou*	23-17	295	.739	4	1	55t	1-5	137.2	55, 11, 12, 28
11/22	Den*	24-15	233	.625	4	1	57t	1-8	116.8	6, 40, 57, 3
11/28	at Ind*	23-19	185	.826	0	0	20	2-13	100.2	
12/05	Oak*	39-23	280	.590	1	1	25	4-15	79.0	4
12/12	KC*	24-18	226	.750	2	1	20	2-7	114.2	17,9
12/16	SF*	25-19	273	.760	3	0	58t	1-7	150.5	58, 11, 21
12/26	at Cin*	40-27	256	.675	1	1	19	1-7	82.9	5
01/02	at Den*	37-21	313	.568	0	1	41	5-30	73.4	
	Totals 5	541-357	4,710	.660	30	13	59t	38-22	7 101.8	

2009 Game-By-Game Passing											
Date	Орр.	A-C	Yards	Pct.	TD	IN	LG	S-L	Rating	TDs	
09/14	at Oak*	36-24	252	66.7	1	1	25	3-12	84.5	15	
09/20	Bal*	45-25	436	55.6	2	2	81t	2-15	85.0	81, 35	
09/27	Mia*	33-18	303	54.5	0	0	55	2-17	85.8		
10/04	at Pit*	36-21	254	58.3	3	0	30t	3-19	107.9	3, 30, 13	
10/19	Den*	33-20	274	60.6	1	0	25	5-36	97.3	3	
10/25	at KC*	30-18	268	60.0	3	0	58t	0-0	122.6	3, 10, 58	
11/01	Oak*	25-16	249	64.0	1	1	53	1-3	93.6	8	
11/08	at NYG'	*36-24	209	66.7	3	2	29	2-17	86.5	10, 2, 18	
11/15	Phi*	25-20	231	80.0	2	0	22	2-19	131.8	20, 20	
11/22	at Den*	22-17	145	77.3	1	0	24	0-0	109.1	2	
11/29	KC*	28-21	317	75.0	2	0	53	0-0	135.6	19, 15	
12/06	at Cle*	25-18	373	72.0	2	0	66t	1-8	140.8	66,31	
12/13	at Dal*	32-21	272	65.6	1	1	39	1-4	89.6	14	
12/20	Cin*	38-24	308	63.2	3	2	36	2-12	92.9	3, 21, 34	
12/25	at Ten*	27-21	264	77.8	2	0	36t	1-5	132.1	36, 3	
01/03	Was*	15-9	99	60.0	1	0	25	0-0	101.8	12	
	Totals 4	486-317	4,254	65.2	28	9	81t	25-16	7 104.4		
1/17	NYJ*+	40-27	298	67.5	1	2	37	2-15	76.9	13t	

2008 Game-By-Game Passing Date Opp. A-C Yards Pct. TD IN LG S-L Rating TDs 09/07 Car* 27-17 217 .630 3 0 44t 1-6 125.1 44, 24, 5 09/14 at Den* 33-21 377 .636 3 1 67 1-1 120.4 48,15,66 09/22 NYJ* 25-19 250 .760 3 1 60 0-0 130.0 1,27,6 09/28 at Oak* 25-14 180 .560 1 2 26 4-26 58.8 9 10/05 at Mia* 28-13 159 .464 1 0 42 2-17 76.3 17 10/12 NE* 27-18 306 .667 3 0 59 0-0 141.9 49,4,1 10/19 at Buf* 29-22 208 .759 2 1 23 2-17 103.8 14,12 10/26 at NO* 40-25 341 .625 3 1 32 0-0 104.3 12,12,14 11/09 KC* 36-27 316 .750 2 2 31 2-8 . 11/16 at Pit* 26-15 164 .577 0 2 26 2-12 44.4 11/23 Ind* 31-24 288 .774 2 0 39t 2-14 126.8 39,1 11/30 Atl* 30-17 149 .567 0 0 18 3-18 70.0 12/04 Oak* 22-10 214 .455 3 0 59t 0-0 120.1 59,8,18 12/14 at KC* 48-34 346 .708 2 1 42 3-20 96.4 4,10 12/21 at TB* 31-21 287 .677 4 0 32t 1-7 136.7 11,15,5,32 12/28 Den* 20-15 207 .750 2 0 37 2-5 141.0 12,13 Totals 478-3124,009 .653 34 11 67 25-151 105.5 01/03 Ind*+ 36-20 217 .556 0 1 30 4-27 61.9 01/11 at Pit*+ 35-21 308 .600 3 1 62t 4-33 105.4 41, 4, 62 Totals 71-41 525 .577 3 2 62t 8-60 83.4

2007 G	2007 Game-By-Game Passing												
Date	Орр.	A-C	Yards	Pct.		IN	LG	S-L	Rating	TDs			
09/09	Chi*	31-22	190	.710	0	1	20	3-21	73.3				
09/16	at NE*	30-19	179	.633	2	2	22	3-30	74.2	1,12			
09/23	at GB*	36-27	306	.750	3	1	27t	2-15	116.2	27, 9, 21			
09/30	KC*	42-21	211	.500	0	2	39	1-11	44.8				
10/07	at Den*	18-13	270	.722	2	0	45	0-0	151.4	9, 15			
10/14	Oak*	21-14	156	.667	0	1	28	0-0	68.8				
10/28	Hou*	11-7	130	.636	3	0	49t	1-2	143.9	49, 31, 14			
11/04	at Min*	42-19	197	.452	0	1	22	1-10	49.4				
11/11	Ind*	24-13	104	.542	0	2	19	2-18	30.6				
, .	at Jax*			.550	1	2	44	0-0	67.6	24			
11/25	Bal*	35-25	249	.714	3	0	35t	0-0	119.8	35, 5, 25			
12/02	at KC*	21-10	157	.476	1	1	40	3-18	68.9	38			
12/09	at Ten*	40-21	228	.525	2	2	29	4-28	65.4	7, 2			
12/16	Det*	21-14	142	.667	1	0	28	0-0	101.7	1			
12/24	Den*	25-17			1	0	30	1-3	103.6	14			
12/30	at Oak*				2	0		1-7	102.6	7, 19			
	Totals 4	460-277	73,152	.602	21	15	49t	22-16	82.4				

Date	Орр.	A-C	Yards	Pct.	TD	IN	LG	S-L	Rating	TDs
01/06	Ten*+	30-19	292	.633	1	1	39	1-10	92.6	25
01/13	at Ind*+	+ 19-14	264	.737	3	1	56t	0-0	133.2	14, 30, 56
01/20	at NE*+	37-19	211	.514	0	2	21	1-4	46.1	
	Totals	86-52	767	.605	4	4	56t	2-14	85.8	
2006 0	iame-By	-Game I	Passing							
Date	Орр.	A-C	Yards	Pct.	TD	IN	LG	S-L	Rating	TDs

Date	Орр.	A-C	Yards	Pct.	TD	IN	LG	S-L	Rating	TDs
09/11	at Oak*	11-8	108	.727	1	0	38	0-0	133.9	4
09/17	Ten*	35-25	235	.714	1	0	28	0-0	99.1	12
10/01	at Bal*	22-13	145	.591	1	1	31t	1-11	75.0	31
10/08	Pit*	37-24	242	.649	2	1	25	4-20	90.1	9, 22
10/15	at SF*	39-29	334	.744	2	0	57t	0-0	116.8	57, 33
10/22	at KC*	43-25	266	.581	2	1	37t	4-15	82.1	1,37
10/29	St. L*	23-15	206	.652	1	0	27	1-3	108.2	25
11/05	Cle*	28-19	211	.679	0	0	28	3-20	90.0	
11/12	at Cin*	36-24	338	.667	3	0	46t	3-14	124.5	46, 9, 5
11/19	at Den*	26-19	222	.731	2	2	51t	1-5	92.1	51,5
11/26	Oak*	31-14	133	.452	0	1	27	1-2	44.2	
12/03	at Buf*	29-17	160	.586	1	0	26	3-22	85.4	11
12/10	Den*	23-15	279	.652	2	0	55	1-3	136.0	12,7
12/17	KC*	23-8	97	.348	0	2	46	2-9	12.4	
12/24	at Sea*	30-10	181	.333	2	0	38	1-9	77.2	9, 37
12/31	Ari*	24-19	231	.792	2	1	33t	2-11	117.2	33, 14
	Totals 4	460-284	3,388	.617	22	9	57t	27-14	92.0	
01/14	NE*+	32-14	230	.438	0	1	58	3-26	55.5	

2005 Game-By-Game Passing

Date	Орр.	A-C	Yards	Pct.	TD	IN	LG	S-L	Rating	TDs
11/20	Buf	0-0	0	.000	0	0	0	0-0	0.0	
12/31	Den	22-12	115	.545	0	1	22	3-16	50.4	
	Totals	22-12	115	545	n	1	22	3-16	504	

2004Game-By-Game Passing

Date Opp.	A-C	Yards	Pct.	TD	IN	LG	S-L	Rating	TDs
11/07 NO	0-0	0	.000	0	0	0	0-0	0.0	
01/02 KC	8-5	33	.625	1	0	13t	1-10	110.9	13
* Denotes starter									

⁺ Denotes postseason game

TOP 10 WARMEST & COLDEST GAMES

Date Opponent W-L Score Temp. Conditions Jan. 10, 1982 at Cincinnati* L 7-27 -9° -59 wind-chill Dec. 10, 1972 at Denver L 13-38 9° Mostly sunny Nov. 19, 1978 at Minnesota W 13-7 15° Partly cloudy Dec. 19, 2004 at Cleveland W 21-0 18° -10 wind-chill Dec. 17, 1989 at Kansas City W 20-13 18° Mostly sunny Dec. 27, 1987 at Denver L 0-24 20° Blizzard Dec. 16, 1973 at Kansas City L 6-33 22° Overcast Jan. 20, 2008 at New England L 12-21 23° 9° wind-chill Dec. 21, 1975 at Cincinnati L 17-47 24° Cloudy Nov. 24, 1996 at Kansas City W 28-14 25° -5 wind-chill Dec. 4, 1978 Chicago** W 40-7 48° Clear	Sept. 4, 1988 Sept. 28, 1997 Sept. 24, 1978 Sept. 22, 2002 Aug. 21, 2004 Oct. 9, 1994 Aug. 6, 1976 Sept. 16, 1979 Aug. 31, 2001 Oct. 4, 1970 *Preseason	Opponent at L.A. Raiders Baltimore Green Bay at Arizona at Arizona* Kansas City New England (Norman, Okla.)* Buffalo at Arizona* at L.A. Rams	W-L L W W W W W W L L	Score 13-24 21-17 3-24 23-15 38-13 20-6 26-17 27-19 3-16 10-37	Temp. 108° 105° 102° 100° 99° 99° 98° 97° 97°	Conditions Hazy Sunny Sunny Sunny Clear Sunny Sunny Sunny Sunny Hazy
Dec. 19, 2004 at Cleveland W 21-0 18° -10 wind-chill Dec. 17, 1989 at Kansas City W 20-13 18° Mostly sunny Dec. 27, 1987 at Denver L 0-24 20° Blizzard Dec. 16, 1973 at Kansas City L 6-33 22° Overcast Jan. 20, 2008 at New England L 12-21 23° 9° wind-chill Dec. 21, 1975 at Cincinnati L 17-47 24° Cloudy Nov. 24, 1996 at Kansas City W 28-14 25° -5 wind-chill	Jan. 10, 1982 Dec. 10, 1972	at Cincinnati* at Denver	L L	7-27 13-38	-9° 9°	-59 wind-chill Mostly sunny
Jan. 20, 2008 at New England L 12-21 23° 9° wind-chill Dec. 21, 1975 at Cincinnati L 17-47 24° Cloudy Nov. 24, 1996 at Kansas City W 28-14 25° -5 wind-chill	Dec. 19, 2004 Dec. 17, 1989 Dec. 27, 1987	at Cleveland at Kansas City at Denver	W	21-0 20-13 0-24	18° 18° 20°	-10 wind-chill Mostly sunny Blizzard
	Jan. 20, 2008 Dec. 21, 1975	at New England at Cincinnati		12-21 17-47	23° 24°	9° wind-chill Cloudy -5 wind-chill



ДД

EDDIE ROYAL

Wide Receiver-Kick Returner 5-10, 185 6th NFL Season 2nd with Chargers UFA (Denver)-'12 Virginia Tech Westfield HS Chantilly, Va.

Eddie Royal will be reunited in 2013 with new Chargers Head Coach Mike McCoy, his former offensive coordinator in Denver.

Royal joined the Chargers as a free agent in 2012, ready to contribute as a slot receiver while handling the team's punt return responsibilities. But a series of setbacks hampered the beginning of his career in San Diego. Royal suffered a groin injury during the first day of training camp and shortly thereafter, his mom fell ill and he found himself making several trips home to Virginia to be by her side.

Despite the slow start in San Diego, Royal finished the year strong and he's confident that a healthy season awaits and that he will have an opportunity to display his game-changing talents for Chargers fans in 2013.

Compactly built at 5-10 and 185 pounds, Royal opened eyes at the NFL Combine in 2008 when he bench-pressed 225 pounds 24 times, most among all receivers. The Broncos made him a second round pick that year and he immediately let his presence be felt, racking up nine catches for 146 yards and a touchdown in his NFL debut against the Oakland Raiders. When the '08 season concluded, Royal earned All-Rookie honors from both Pro Football Weekly and the Professional Football Writers of America, as well as The Sporting News after a

season in which he posted the second-most catches by an NFL rookie, totaling 91 catches for 980 yards and five touchdowns. Royal also set Broncos rookie records in all three categories, he led all NFL rookies in those categories, and he became the league's first player since the NFL merger in 1970 to record his team's longest run, reception, kickoff return and punt return in the same season.

Royal's sister, Capt. Christina Royal, is a graduate of the Virginia Tech Corps of Cadets and she is currently a special agent in the United States Air Force's Office of Special Investigations. She was the first-ever female regimental commander and the first-ever African-American regimental commander for the Corps of Cadets, where she was in charge of all the cadets at the school. Royal's brother, Chris, played defensive back at Marshall University from 2002-05 and he later played in the Arena Football and AF2 Leagues. In 2007, Chris was the 2007 Spalding Rookie of the Year for the Wilkes-Barre/Scranton Pioneers of AF2. Currently, he is a graduate assistant coach at Marshall.

Royal enjoys boxing as a means of staying in shape for the rigors of football. He also enjoys bowling, shooting pool, playing golf and basketball, and going to the movies.

TRANSACTION HISTORY: Second-round pick (42) by Denver, April 26, 2008...signed July 24...contract expired March 13, 2012...signed with Chargers, March 16.

2012: First touchdown catch of season (4 yards) to give Bolts 7-0 lead during Sept. 30 win at Kansas City...seasonlong 31-yard catch on 3rd-and-7 helped set up field goal in Dec. 30 season-ending win vs. Oakland. **2011:** Injured groin Sept. 18 vs. Cincinnati and inactive next three games... caught 26-yard touchdown pass and returned punt careerlong 85 yards for touchdown in 50th career game, 38-24 win at Oakland Nov. 6...second Bronco to return punt and catch touchdown in same game...30-yard touchdown catch in first playoff game Jan. 8 vs. Pittsburgh. 2010: Sixth in NFL with 11.9-yard punt return average...eight catches for season-high 113 yards and touchdown Oct. 3 at Tennessee, including season-long 41-yard catch. 2009: Set Denver record for receptions through player's first two years (128) while totaling second-most receiving yards (1,325) during span...10 catches Oct. 11 vs. New England to tie as thirdfastest player in NFL history to reach 100 career receptions ...AFC Special Teams Player of Week and AFC Special

Teams Player of Month (October) after becoming 11th player in NFL history to return punt (71 yds.) and kickoff (93 yds.) for touchdown in same game, Oct. 19 at San Diego... kickoff return was fifth longest in Broncos' history. 2008: All-Rookie pick by Pro Football Weekly/PFWA and The Sporting News...sixth in NFL with 1,829 combined yards, most among rookies in '08 and third-most by Broncos rookie...seventh in league in kickoff return average (26.1 yds.)... made five plays of at least 50 yards...had team's longest punt return of season (36 yards) Sept. 28 at Kansas City,

along with longest kickoff return of season (95 yards) Nov. 2 vs. Miami, longest catch of season (93-yard touchdown) Nov. 6 at Cleveland and longest run of season (71 yards) Dec. 21 vs. Buffalo...95-yard kickoff return vs. Dolphins tied for third-longest in team history...Diet Pepsi NFL Rookie of Week after nine catches for 146 yards and touchdown in Sept. 8 NFL debut at Oakland...was sixth-most receiving yards by player in debut game since 1960...game-winning two-point conversion following four-yard touchdown catch with 24 seconds left in game Sept. 14 vs. Chargers...inactive Oct. 12 vs. Jacksonville (ankle)...Diet Pepsi NFL Rookie of Week after 164-yard effort at Cleveland Nov. 6, including 93-yard TD catch...added 74 return yards for 238 total yards from scrimmage vs. Browns...set Broncos rookie record with 11 catches in Dec. 28 season finale at San Diego.

COLLEGE: First-team All-ACC as senior...second-team All-ACC and *Sports Illustrated* honorable mention All-America as junior...school-record 4,686 all-purpose yards (1,778 receiving, 1,386 kickoff returns, 1,296 punt returns, 226 rushing)...set ACC punt return record...left school ranked fourth in receptions (119), fifth in receiving touchdowns (12) and sixth in receiving yards (1,778)...scored 16 career touchdowns: 12 on catches, three on returns and one rushing...also threw TD pass...played in 51 career games with 44 starts...played at Virginia Tech from 2004-07...degree in sociology.

PERSONAL: Born in Alexandria, Va....All-America and all-state receiver and return specialist at Westfield High in Chantilly, Va....led school to 14-0 record and Group AAA Division 6 championship as senior...10 career return touchdowns.

VETERANS & RETURNING PLAYERS Regular Season Receiving **Punt Returns Kickoff Returns** Year Team G-S No.-Yds. Avg. Long TD No.-Yds. Avg. FC Long TD No.-Yds. Avg. Long TD 2008 Denver 15-15 91-980 10.8 93t 14-140 10.0 36 0 23-600 26.1 0 10 37-345 14-12 20 0 30-335 11.2 13 71t 26-621 2009 9.3 23.9 93t Denver 1 1 2010 Denver 16-10 59-627 10.6 41 3 25-298 11.9 12 33 0 5-107 21.4 33 0 12-194 9 20 0 2011 Denver 12-8 19-155 8.2 26t 1 16.2 85t 1 3-47 15.7 12-64 2 San Diego 31 53 0-0 2012 10-2 23-234 10.2 1 14 \cap 0.0 Ω Ω Totals 67-47 229-2,341 10.2 93t 10 93-1,031 11.1 85t 57-1,375 24.1 95 1 Rushing Regular Season TD Year No.-Yds. Team Avg. Long 2008 Denver 11-109 9.9 71 0 1.1 2009 Denver 1 0 1-1 2010 Denver 6-61 10.2 20 \cap 2011 Denver 7-48 6.9 11 0 2012 San Diego 3-22 7.3 11 0 Totals 28-241 8.6 71 0 Receiving Rushing Postseason **Punt Returns** No.-Yds. Avg. Long Year Team G-S No.-Yds. TD No.-Yds. Avg. FC Long TD TD Avg. Long

3-27

9.0

Regular-Season Single-game Highs

2-1

2011 Denver

Receptions — 11 at San Diego Dec. 28, 2008
Receiving Yards — 164 at Cleveland Nov. 6, 2008
Receiving Long — 93t at Cleveland Nov. 6, 2008
Receiving TDs — 1 (10 times) Last: at Kansas City Sept. 30, 2012
Rushing Attempts — 3 (3 times) Last: at Kansas City Nov. 13, 2011
Rushing Yards — 71 vs. Buffalo Dec. 21, 2008
Rushing Long — 71 vs. Buffalo Dec. 21, 2008
Punt Returns — 6 at Kansas City Dec. 6, 2009
Punt Return Yards — 85 at Oakland Nov. 6, 2011
Punt Return TDs — 1 (2 times) Last: at Oakland Nov. 6, 2011
Kickoff Returns — 6 at Baltimore Nov. 1, 2009

5-74

14.8

30t

1

Kickoff Return Yards - 164 vs. Miami Nov. 2, 2008 Kickoff Return Long - 95 vs. Miami Nov. 2, 2008 Kickoff Return TDs - 1 at San Diego Oct. 19, 2009 Kickoff Return Long TD - 93t at San Diego Oct. 19, 2009

0

1-1

1.0

18

Postseason Single-game Highs

2

Receptions — 3 vs. Pittsburgh Jan. 8, 2012 Receiving Yards — 49 vs. Pittsburgh Jan. 8, 2012 Receiving Long — 30t vs. Pittsburgh Jan. 8, 2012 Receiving TDs — 1 vs. Pittsburgh Jan. 8, 2012 Punt Returns — 3 vs. Pittsburgh Jan. 8, 2012 Punt Return Yards — 27 vs. Pittsburgh Jan. 8, 2012 Punt Return Long — 18 vs. Pittsburgh Jan. 8, 2012

2012 0	iame-By-	Gar	ne Rec	eivina	ı		
Date	Opp. N					TD	TDs
09/10	at Oak	2	4	2.0	7	0	
09/16	Ten	2	18	9.0	20	0	
09/23	Atl	2	7	3.5	4	0	
09/30	Ten Atl at KC at NO	3	16	5.3	8	1	
10/07	at NO	2	31	15.5	20	0	
10/15	Den	2	22	11.0	12	0	
10/28	at Cle	Ir	nactive				
11/01	KC	Ir	nactive				
	at TB			12.0	20	0	
11/18	at Den	0	0		0	0	
11/25	Bal	Ir	nactive				
	Cin						
	at Pit						
	Car						
	at NYJ*			13.0	14	0	
12/30	Oak*	4	61	15.3	31	0	
	Totals	23	234	10.2	31	1	

2011 Game-By-Game Receiving												
Date	Opp. N				Lg '	TD	TDs					
09/12	Oak*		33	16.5	18	0						
09/18	Cin*	2	18	9.0	14	0						
09/25		Ir	nactive	,								
10/02		Ir	nactive	,								
10/09			nactive	<u>;</u>								
	at Mia*			7.0	7	0						
10/30			41	6.8	11	0						
	at Oak*		25	12.5	26t	1	26					
11/13		0			0	0						
11/17			15	5.0	8	0						
	at SD*		0		0	0						
	at Min	1	7	7.0	7	0						
12/11		Ir	nactive	j								
12/18		0	0		0	0						
12/24		1	2	2.0	2	0						
01/01	KC*	0	0		0	0						
	Totals		155	8.2	26t	1						
01/08		3	49	16.3	30t	1	30					
01/14	at NE+				15	0						
	Totals	5	74	14.8	30t	1						

2010 6	iame-By-	Gar	ne Red	reivino			
Date	Opp. N					TD	TDs
09/12	at Jac						
09/19	Sea	5	65	13.0	34	1	13
09/26	Ind*	4	23	5.8	18	0	
10/03	at Ten*	8	113	14.1	41	1	2
	at Bal*						
	NYJ*						
	Oak*				23	0	
10/31	at SF^	4	34	8.5	11	0	
11/14	KC	5	39	7.8	12	0	
11/22	at SD* STL*	2	12	6.0	8	0	
11/28					24	1	16
12/05	at KC*	2	7	3.5	4	0	
12/12	at Ari	4	46	11.5	16	0	
12/19	at Oak*	0	0		0	0	
12/26		2	22	11.0	13	0	
01/02	SD	0	0		0	0	
	Totals	59	627	10.6	41	3	

	iame-By						
Date	Opp. I						TDs
09/13	at Cin*	2	18	9.0	11	0	
09/20	at Cin* Cle*	3	20	6.7	11	0	
09/27	at Oak*	1	4	4.0	4	0	
10/04	Dal*	2	16	8.0	12	0	
	NE						
10/19	at SD*	0	0		0	0	
11/01	at Bal*	2	10	5.0	7	0	
11/09	at Bal* Pit*	5	74	14.8	20	0	
11/15	at Was	2	21	10.5	13	0	
11/22	SD*	4	29	7.3	9	0	
11/26	NYG*	0	0	0.0		0	
12/06	at KC*	2	32	16.0	18	0	
12/13	at Ind*	1	3	3.0	3	0	
	Oak*						
12/27	at Phi	Ir	nactive				
	KC						
,	Totals	37	345	9.3	20	0	

2008 Game-By-Game Receiving												
Date	Opp. N	lo.	Yds	Avg.	Lg 1	ΓD	TDs					
09/08	at Oak*	9	146	16.2	29	1	26					
09/14	SD*	5	37	7.4	13	1	4					
09/21	NO*	4	11	2.8	5	0	- 1					
09/28	at KC*	9	104	11.6	28	0						
10/05	TB*	3	23	7.7	12	0						
10/12	Jac	li	nactive	ā								
10/20	at NE*	9	71	7.9	13	0						
11/02	Mia*	7	69	9.9	20	1	2					
11/06		6	164	27.3	93t	1	93					
11/16		4	34	8.5	18	0						
11/23			14		8	0						
11/30	at NYJ*	5	84	16.8	59t	1	59					
12/07			42	7.0	18	0						
12/14	at Car*	6	48	8.0	13	0						
12/21	Buf*	5	57	11.4	15	0						
12/28	at SD*	11	76	6.9	12	0						
	Totals	91	980	10.8	93t	5						

- * Denotes starter
- + Denotest postseason game
- ^ Game played in London



STEPHEN SCHILLING

Guard-Tackle 6-5, 312 2nd NFL Season 3rd with Chargers Free Agent - '12 Michigan Bellevue HS Bellevue, Wash.

A former sixth-round draft pick, Schilling is back for a thirdseason with the Bolts after re-joining the team late in the 2012 season.

As a rookie in 2011, Schilling began his career on the practice squad, however, late in the season with injuries mounting on the offensive line, he was signed to the active roster. The former honorable mention All-Big Ten choice from Michigan started two games at guard in late-November, including his first-ever start at historic Soldier Field.

Last season Schilling was waived by the Bolts at the end of training camp, but he kept active and stayed in shape. Then in December when injuries again took their toll on the line, the

Bolts dialed Schilling's number and he returned to play in two of the team's final four games.

Schilling was a four-year starter at Michigan. He played both right tackle and left guard and was a three-time winner of the Hugh R. Rader Jr. Memorial Award as the Wolverines' top offensive lineman. Schilling redshirted as a true freshman in 2006 and

then went on to start 49 games over the next four seasons. Schilling's girlfriend, Katie, played soccer at Michigan and is a graduate of the University's law school.

Schilling enjoys golf, movies and listening to music.

TRANSACTION HISTORY: Sixth-round pick (201), April 30, 2011...signed four-year contract, July 28...waived Sept. 3... re-signed to practice squad Sept. 5...signed to active roster, Oct. 26...waived Aug. 31, 2012...re-signed to active roster, Dec. 4.

2012: Saw limited action Dec. 9 at Pittsburgh and Dec. 16 vs. Carolina...inactive for final two games. **2011:** First-career game Nov. 6 vs. defending Super Bowl champion Green Bay...first start at right guard for injured Louis Vasquez Nov. 20 at Chicago...offensive line did not allow any sacks vs. Bears...started Nov. 27 vs. Denver at left guard for injured Tyronne Green.

COLLEGE: Honorable mention All-Big Ten as junior and senior ...team captain as senior...started as freshman and sophomore right tackle and as junior and senior at left guard ...co-winner of team's Sophomore Award for toughness and strong work ethic on field and in locker room...second-team freshman All-America by *Sporting News* and third-team by CollegeFootballNews.com...freshman All-Big Ten by Sports Network...redshirted in 2006...played at Michigan from 2007-10...general studies major.

PERSONAL: Born in Bellevue, Wash....Parade Magazine All-America at Bellevue High...chosen to play in U.S. Army All-America Bowl...first-team all-state as junior and senior...two-year varsity basketball starter as forward.

Games Played-Started: 2011 (9-2, San Diego); 2012 (2-0, San Diego); Total (11-2).

OFFENSIVE & DEFENSIVE RANKINGS BY YEAR (SINCE 1970 AFL-NFL MERGER) Offense Defense Offense Defense Rush Rush Total Pass Rush Pass Pass Rush Year Total Year Total Total Pass 12t 22 7t 7 25t 4t



MIKE SCIFRES

Punter 6-2, 215 11th NFL Season 11th with Chargers Draft 5 - '03 Western Illinois Destrehan HS Destrehan, La.

Mike Scifres (SIGH-fres) boomed his way into the Chargers' record books in 2012. Already the team's record-holder for career punting average (45.3), Scifres was voted the team's Special Teams Player of the Year last season after setting a new team record with an average of 48.3 yards per punt, a mark that shattered the previous high of 46.7, which he set back in 2010. And thanks to the Chargers' outstanding coverage units, Scifres posted a 40.6-yard net average in 2012, second in the franchise's 53-year history.

Scifres also maintained his grip as the NFL's most accurate punter of all time. In 2012, he dropped 30 of 81 punts inside the 20 (37.0%) and heads into 2013 as the most accurate of all-time among punters with at least 500 career attempts, landing 227 of 573 (39.6%) inside the 20.

Scifres was drafted by the Chargers in 2003 at the recommendation of Kyle Smith, the son of former Chargers General Manager A.J. Smith. As a freshman at Youngstown State, Smith had returned punts against Scifres, who played for Missouri Valley Conference foe, Western Illinois. He spent his first season learning behind Chargers Hall of Fame punter Darren Bennett and then took over full-time punting duties in 2004. Since then, Scifres has become a member of the Chargers' 50th Anniversary All-Time Team, a six-time Pro Bowl alternate (2004-09) and a two-time Chargers Special Teams Player of the Year. To put his career into historical context, Scifres has punted 573 times and among punters with at least that many attempts, his gross average (45.3) ranks fourth and his net average (38.5) ranks fifth. Complete punting statistics that include opponent returns and touchbacks only date to 1976, but since those statistics have been kept, Scifres' 244 returns against are the second-fewest and his 52 touchbacks are the third-fewest.

Scifres, who has punted in eight playoff games during his career, enjoyed his breakout moment during a 2007 divisional playoff win in Indianapolis that sent the Chargers to the AFC Championship Game in New England. He set a team postseason record against the Colts by averaging 59.0 yards per punt, including a postseason team-record 66-yarder with the Bolts backed up at their own 14-yard line and only 1:42 left in the fourth quarter. Kicking from his own goal line, the Colts fielded Scifres' punt all the way back at their own 20, and his effort lit a fire on the Chargers' sideline. San Diego's defense then promptly went out and ended the Colts' season on downs four plays later, sending the Chargers on to the title game.

Scifres' upswing continued into 2008 as he set a team record and ranked third in the league with a 40.9-yard net average. He and the Chargers' coverage teams allowed zero or negative punt return yards in seven of 16 games and Scifres had only five touchbacks in 51 punts (9.8%) for the entire season. He landed 19 of 51 (37.3%) inside the 20. Among players with 40-or-more punts, only two allowed fewer than Scifres' 146 return yards, and only five teams had more than 15 punt return yards against the Chargers all season.

Scifres' outstanding season carried into the playoffs where he enjoyed a record-breaking night in an AFC Wild Card Playoff win over the Colts. He landed all six of his punts inside the 20, the highest number and percentage of punts ever landed inside the 20 during a playoff game, and averaged a playoff-record 51.7 net yards per punt as the Colts managed just six punt return yards for the entire game. The Colts were forced to start drives at their own 10, 19, 3, 7, 9 and 1-yard lines following punts and his last punt may have been his best as it rolled out of bounds at the one-yard line and set the stage for the Chargers to make a late fourth-quarter comeback.

The 2011 season was another that turned out to be memorable for Scifres. Just days before the regular season began, the team signed him to a five-year contract extension that will run through the 2016 season. When he put pen to paper though, little did Scifres realize that within a few days, his workload would also include kickoffs, field goals and point after tries. That happened in the '11 season opener against Minnesota after Nate Kaeding suffered a season-ending knee injury on the opening kickoff of the season. Scifres, who on paper always had been the team's backup kicker but had never actually been called upon to do so, coolly responded by hitting three extra points and a game-tying 40-yard field goal early in the fourth guarter en route to a 24-17 victory. It was his first made field goal in a live game since his sophomore year in college when he kicked a 56-yard game-winner in overtime against Northern Iowa for a conference title.

Beyond his heroics in Week 1, Scifres posted some eyepopping numbers in 2011. He averaged 47.5 yards per punt and fell just three attempts shy of qualifying for the team's single-season record (min. 50). Scifres punted 47 times in '11, he finished the year ranked sixth in the NFL in gross punting average and had only two touchbacks, tying his career low.

A native of Destrehan, La., one of Scifres' prep teammates was Baltimore Ravens' safety Ed Reed. When the two were high school teammates, Reed was actually the superior punter and as a result, Scifres was relegated to kickoffs, field goals and extra points. The two have remained good friends and today look back and laugh at their high school exploits.

Scifres' hobbies include golf, weightlifting and Pilates. He and his wife, Stacie, have twin daughters Berkeley and Bristyn, and a son, Brodyn.

TRANSACTION HISTORY: Fifth-round pick (149), April 27, 2003...signed, July 19...signed four-year contract extension through 2011, Nov. 3, 2005...signed new five-year contract extension through 2016, Sept. 7, 2011.

2012: Chargers Special Teams Player of Year...500th punt of career Sept. 23 vs. Atlanta...Oct. 28 at Cleveland, raised career punt total to 522 and passed Dennis Partee (519) for second in team history...had punts blocked in consecutive

weeks at Tampa Bay (Nov. 11) and at Denver (Nov. 18)... besides block, nine punts against Broncos for career-high 493 yards (54.8 avg.), second-most in team history...included season-long 68-yard punt...outstanding effort in 34-24 win at Pittsburgh on Dec. 9...landed five of seven punts inside 20 and didn't allow any returns...only two punts outside 20 took place late in game when score was well beyond reach...first five punts forced Steelers to begin drives at their own eight, nine, seven, 11 and six-yard lines...first four ensu-

ing drives resulted in three-and-outs, while fifth ended with interception on second play...punt blocked in 150th career game Dec. 30 vs. Oakland. 2011: Game Ball after taking over for injured Nate Kaeding and scoring first-career NFL points, including game-tying 40-yard field goal with 10:05 remaining in fourth guarter to tie game at 17-17...last made field goal in live game had been 56-yard game-winner with time expiring to give Western Illinois 44-41 win over Northern lowa in 2000 for conference title...also made all three point-after tries vs. Vikings and had two touchbacks on kickoffs...first touchback of season Nov. 10 vs. Oakland, ending string of 23-straight punts to start season without one...punt that ended string was 71-yarder, tying career long...Dec. 11 vs. Buffalo, helped Chargers hold 16-0 lead at half by knocking consecutive punts out of bounds at Bills' 12 and five-yard lines late in second quarter. **2010**: Punt block in second quarter Sept. 19 vs. Jacksonville...two punts blocked Oct. 10 at Oakland, one for safety and another for touchdown...averaged season-best 59.5 on six punts and handled kickoffs for injured Nate Kaeding Oct. 17 at St. Louis...punt blocked for safety Oct. 31 vs. Tennessee... deflected punt in early first quarter led to touchdown Nov. 7 at Houston...completed 28-yard pass to Mike Tolbert on fake punt in first quarter Nov. 22 vs. Denver. 2009: Pro Bowl third-alternate...USA Today All-Joe...two touchbacks tied for fewest in NFL...Game Ball after best-ever game at Kansas City Oct. 25...49.0 average on four punts, forcing three fair catches and allowing only one return for 44.8-yard net... Game Ball after Dec. 13 win at Dallas... buried consecutive punts at four and one during pivotal third quarter. 2008: Pro Bowl first-alternate...USA Today **All-Joe**...(-1) punt return yards allowed Nov. 9 vs. Kansas City for higher net average (44.3) than gross (44.0)... Sportslllustrated.com Special Teams Player of Week after team postseason and NFL Playoff record six punts inside 20 in Jan. 5 Wild Card vs. Indy...52.7 average was third-highest in game in team playoff history and 51.7-net was NFL postseason record (min. 5 att.)... set stage for late fourth quarter comeback by having final punt (52 yards) roll out of bounds at one ...had first NFL punt returned for touchdown in Jan. 11 AFC Divisional Playoffs at Pittsburgh. 2007: USA Today **All-Joe... Pro Bowl first-alternate**...first-career block by Denver's Tony Scheffler Oct. 7...**AFC Special Teams Player** of Week after 50.2-yard net vs. Houston Oct. 28...5-of-5 inside 20 vs. Texans to run streak of consecutive punts inside 20 to nine...season-long 70-yarder vs. Baltimore Nov. 25...

early fourth guarter Dec. 9 vs. Tennessee, 39-yarder downed

at one...led to three-and-out by defense and touchdown by offense...then in overtime, had 51-yarder downed at two...it too was followed by three-and-out and game-winning touchdown drive in overtime...vs. Denver Dec. 24 on Monday Night Football, handled kickoffs for Kaeding...Jan. 13 Divisional Playoffs at Indy, new team postseason record 59.0yard per punt average, including postseason team-record 66-yarder from own 14-with 1:42 left in fourth quarter...no punt return yards allowed in Championship Game at New England. 2006: Pro Bowl first-alternate...season-long 71yarder, Oct. 1 at Baltimore... last punt in fourth guarter Dec. 3 at Buffalo went for touchback for only second of season (Oct. 1 at Baltimore)...ended streak of 38 consecutive punts without one...career-high 10 punts in rainy Dec. 24 game at Seattle...tied team playoff record with seven punts in Divisional Playoffs vs. New England...five punts inside 20 tied John Kidd's team playoff record. 2005: Pro Bowl secondalternate...season-high 57.5 yards per punt vs. New York Jets Nov. 6...season-long 71-yarder in Dec. 4 ESPN Sunday Night game vs. Oakland. 2004: Pro Bowl first-alternate... first-team All-Pro by Sports Illustrated and SportsIllustrated.com...Chargers Special Teams Player of Year...one punt return for one yard and two fair caught by All-Pro returner Dante Hall Nov. 28 at Kansas City...Dec. 5 vs. Denver, first touchback since Sept. 26 at Denver, ending streak 36 consecutive punts without one...23 of 36 during stretch landed inside 20... Chargers Alumni Player of Week after Tampa Bay game Dec. 12...Jan. 2 vs. Kansas City, threw interception as holder on botched field goal attempt. 2003: Handled kickoffs Weeks 4, 7, 12-14 and 16.

COLLEGE: Division I-AA All-America as sophomore and senior...three-time first-team all-conference...only finalist from I-AA for '02 Ray Guy Award after second in nation with 48.0 average...National Player of Week four times by Football Gazette...Gateway Conference Special Teams Player of Week twice as senior...conference and Sports Network Player of Week three times as soph...I-AA Special Teams Player of Week after school and conference-record 89-yard punt vs. Southwest Missouri State in '00...school-record 56-yard field goal (first of career) vs. Northern Iowa as time expired in 44-41 win for '00 conference title...All-Newcomer as redshirt frosh in '99...played at Western Illinois from 1998-02...communications and broadcasting degree.

PERSONAL: Born in Metairie, La...all-district selection at Destrehan (La.) High...lettered in football, soccer and baseball.

Regular	Season									Орр.	Special Teams
Year	Team	G-S	NoYards	Avg.	Net Avg.	TB	In-20	Long	Blk.	RetYds.	Tackles
2003	San Diego	6-0	0-0	0.0	0.0	0	0	0	0	0-0	1
2004	San Diego	16-0	69-2,974	43.1	38.4	8	29	60	0	23-164	1
2005	San Diego	16-0	71-3,104	43.7	38.0	8	25	71	0	26-244	2
2006	San Diego	16-0	69-2,893	41.9	38.2	2	35	71	0	27-216	0
2007	San Diego	16-0	81-3,735	46.1	39.6	9	36	70	1	29-311	0
2008	San Diego	16-0	51-2,332	45.7	40.9	5	19	67	0	23-146	1
2009	San Diego	16-0	52-2,342	45.0	39.2	2	23	65	0	23-265	0
2010	San Diego	16-0	52-2,430	46.7	30.8	9	13	67	4	28-528	2
2011	San Diego	16-0	47-2,234	47.5	39.7	2	17	71	0	25-329	1
2012	San Diego	16-0	81-3,914	48.3	40.6	7	30	66	3	40-362	0
	Totals	150-0	573-25,958	45.3	38.5	52	227	71	8	244-2,565	8
Postsea	son									Орр.	Special Teams
Year	Team	G-S	NoYards	Avg.	Net Avg.	TB	In-20	Long	Blk.	RetYds.	Tackles
2004	San Diego	1-0	5-182	36.4	36.4	0	1	42	0	0-0	0
2006	San Diego	1-0	7-256	36.6	36.6	0	5	51	0	1-0	0
2007	San Diego	3-0	12-530	44.2	37.4	1	4	66	0	5-61	0
2008	San Diego	2-0	12-599	49.9	43.3	0	7	67	0	4-79	0
2009	San Diego	1-0	6-297	49.5	43.8	0	3	60	0	3-34	0
	Totals	8-0	42-1,864	44.4	39.8	1	20	67	0	13-174	0

RETURNING PLAYERS **VETERANS &**

Single-game Highs

Punts - 10 at Seattle Dec. 24, 2006 Punt Yards — 493 at Denver Nov. 18, 2012 Punt Long — 71 (3 times) Last: vs. Oak. Nov. 10, 2011 Punt Average — 67.0 vs. Arizona Oct. 3, 2010 Inside 20 - 5 (3 times) Last: at Pittsburgh Dec. 9, 2012

Additional Statistics

1-3 passing for 28 yards with one interception & one rush for -7 yards

Postseason Single-game Highs

Punts -7 vs. New England Jan. 14, 2007 Punt Yards — 316 vs. Indianapolis Jan. 3, 2009 Punt Long — 67 vs. Indianapolis Jan. 3, 2009 Punt Average — 59.0 at Indianapolis Jan. 13, 2008 Inside 20 — 6 vs. Indianapolis Jan. 3, 2009



D.J. SMITH

Inside Linebacker 6-0.239 3rd NFL Season 1st with Chargers Waivers (Green Bay) - '13 **Appalachian State** Independence HS Charlotte, N.C.

In late April, the Chargers added a promising young defender to their linebacking corps when they claimed Smith off waivers from the Green Bay Packers.

A sixth-round pick by the Packers in 2011, Smith was the only member of their rookie class to appear in all 16 games. Last season Smith moved into the Packers' starting lineup for the first six games of the season after starter Desmond Bishop suffered a hamstring injury in the 2012 preseason opener in San Diego. Smith collected 42 tackles and two sacks in the Packers' first six games, but he suffered a serious knee injury Week 6 at Houston and spent the remainder of the season on "Reserve-Injured."

Considered undersized by many at 5-foot-11, Smith was overlooked by most Division Ischools coming out of high

school. It was a shock for the four-year letterwinner and three-year starter who never lost a game during his prep career and helped lead Charlotte, North Carolina's Independence High School to four straight 4A state titles. Smith ended up enrolling at Appalachian State where he went on to become the NCAA Football College Subdivision's active leader with 525 career tackles. As a freshman in 2007, Smith played for the Mountaineers' squad that upset the nationally-ranked Michigan Wolverines at Michigan Stadium.

Away from the gridiron, Smith enjoys spending time with his family, relaxing, and watching movies and sitcoms. He is extremely close with his mom, Pamela, and the two speak before every one of D.J.'s games.

TRANSACTION HISTORY: Sixth-round pick (186) by Green Bay, April 30, 2011...signed with Packers, July 29...waived April 24, 2013...claimed by Chargers, April 25.

2012: Season-high nine solod tackles Sept. 9 vs. San Francisco and season-best 10 total along with 13-yard sack of Jay Cutler on game's first play Sept. 13 vs. Chicago...season-high three passes defensed Sept. 30 vs. New Orleans...injured knee in second quarter Oct. 14 at Houston...placed on "Reserve-Injured" list Oct. 17. **2011:** First NFL start Dec. 4 at New York Giants and pressured Eli Manning into pass that was intercepted by Clay Matthews and returned 38 yards for touchdown...first-career interception vs. Carson Palmer and seasonhigh 12 tackles in second-straight start following week (Dec. 11) vs. Oakland...two tackles for loss Dec. 18 at Kansas City.

COLLEGE: Second in school history and fourth all-time in Southern Conference with 525 career tackles...only second player (Dexter Coakley) in school history to top 500-tackle mark...started 50 straight games to close out career...third-

team Associated Press All-America as senior after leading conference and ranking fifth nationally with career-high 144 tackles...first-team All-Southern Conference as junior and senior and second-team as sophomore...led conference and second in nation with 137 stops as junior...Southern Conference and National Defensive Player of Week after 17-tackle performance vs. Samford in 2009...conference player of week after 2008 contest vs. Samford as well...second-leading tackler on national championship team as freshman in 2007...Southern Conference Defensive Player of Month for November '07 and conference defensive player of week after Chattanooga game during month...played at Appalachian State from 2007-10...business management degree.

PERSONAL: Born in Charlotte, North Carolina...two-time all-state and three-time all-conference at Charlotte's Independence High School...four-time state champion was undefeated during entire prep career...also three-year letterwinner for basketball team.

Regular	Season								Pass	Fumbles		Special Teams
Year	Team	G-S	TackAsst.	Total	Sacks-Yds.	IntYds.	Long	TD	Def.	ForRec.	TFL	Tackles
2011	Green Bay	16-3	26-12	38	0-0	1-11	11	0	2	0-0	0	11
2012	Green Bay	6-6	35-7	42	2-13	0-0	0	0	4	0-0	2	0
	Totals	22-9	61-19	80	2-13	1-11	11	0	6	0-0	2	11
Postsea	son								Pass	Fumbles		Special Teams
Year	Team	G-S	TackAsst.	Total	Sacks-Yds.	IntYds.	Long	TD	Def.	ForRec.	TFL	Tackles
2011	Green Bay	1-0	0-0	0	0-0	0-0	0	0	0	0-0	0	0

Single-game Highs

Tackles - 12 vs. Oakland Dec. 11, 2011

Sacks — 1 (2 times) Last: at Indianapolis Oct. 7, 2012



MAX STARKS

Tackle 6-8, 345 10th NFL Season 1st with Chargers UFA (Pittsburgh) - '13 Florida Lake Highland Prep HS Orlando, Fla.

The Chargers added a wealth of experience to their roster in May when they agreed to a contract with former Pittsburgh Steelers offensive tackle Max Starks. The 6-8 Starks is expected to compete with 6-9 King Dunlap for the starting left tackle job in one of the tallest competitions in recent memory.

Starks spent his first nine NFL seasons with the Steelers, including 2012 when he started all 16 games at left tackle. It was an impressive accomplishment, considering that Starks had suffered a torn ACL during the Steelers' Wild Card Playoff loss in Denver at the end of the 2011 season, yet he bounced back and played every offensive snap for the Steelers in 2012.

It wasn't the first time that Starks had overcome serious injury. In 2010, Starks suffered a neck injury which required a surgical procedure that included a cervical fusion. It was an injury that kept him sidelined until October of the 2011 season, but Starks made it back to the field and started the final 12 games for the Steelers. Toward the end of their season, his teammates voted him their winner of the Ed Block Courage Award for his perseverance in overcoming the injury.

A native of Orlando, Florida and a former Florida Gator, the Steelers selected Starks in the third round of the 2004 NFL Draft (75th overall). He won two Super Bowl rings with Pittsburgh, starting at right tackle in Super Bowl XL after the 2005 season and starting at left tackle in Super Bowl XLIII at the end of the 2008 season. Starks has experience at both tackle positions while starting 96 of 123 regular-season games played and eight of his 10 career playoff games.

Starks is a second-generation NFL player. His biological father, Ross Browner, was one of six relatives who played in the NFL. Browner was a first-round pick of the Cincinnati Bengals in 1978 (No. 3 overall). He played defensive end for the Bengals for nine seasons (1978-86) before concluding his career with the Green Bay Packers in 1987. Browner played collegiately at Notre Dame where he was a two-time All-America (1976, '77) and the winner of both the Lombardi and Maxwell Awards.

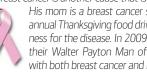
Incredibly, Starks grew up without knowing that his biological father had been an NFL star. He grew up in Orlando, Florida with his mother and stepfather, Elleanor and Max Starks. Starks' mom had lived in Cincinnati for a time and she was in a relationship with Browner while he was playing for the Bengals. Unbeknownst to him, she had become pregnant while they dated and gave birth to Max Starks IV, just two weeks before Browner and the Bengals faced the San Francisco 49ers in Super Bowl XVI in January 1982. For 17 years, Elleanor kept this secret to herself. Only in 1999 when Starks had grown into a massive 17-year-old did she reach out to Browner to tell him that he had a son he had no idea existed. Part of her reasoning for reaching out when she did was that Starks had become one of the nation's most-highly-recruited high school players and one of the schools recruiting him was the University of Southern California (USC), where two of Ross' brothers, Joey and Keith, had both played. Starks' mom feared that questions would be raised during his recruiting visit to USC, so in a preemptive strike, she sent a letter to Browner and included several photos of Max. It took a little time for the initial shock to wear off from both father and son, but shortly after receiving the letter from Elleanor, Starks and Browner met face-to-face for the first time at a football camp in Georgia.

As the years passed, father and son rekindled their relationship and in a bit of irony, when Starks played in his first Super Bowl for the Steelers after the '05 season, he did so in the same city (Detroit) that his father had played his first Super Bowl just weeks after Starks was born. When this happened, Browner and Starks became just the eighth father-son combo in NFL history to both play in a Super Bowl.

The term gentle giant applies because Starks is one of the NFL's most compassionate players when it comes to community service. In 2004, he started the Max Starks Charitable Fund, an outreach program which focuses on literacy and education. As a child growing up in Orlando, Starks spent many hours with his peers at the Boys and Girls Clubs of Orlando. By the time he was in the eighth grade, Starks had joined Future Florida Educators of America, a group in which members performed community service, including helping to clean up neighborhoods and serving Thanksgiving and Christmas meals to citizens living in Orlando's homeless shelters. And when he was in the ninth grade, Starks was working as a high school tutor, assisting elementary school children with their classwork. As a senior, he was one of eight tutors invited to attend a national service learning conference and he returned to Orlando and started a program where tutors visited underprivileged elementary schools to help students prepare for standardized tests. The outreach continued during his collegiate years at Florida, where he visited Gainesvillearea schools to promote reading and learning, and he worked with Kids Against Drugs, Alcohol and Tobacco. In honor of all of his work in and around his native Orlando, Starks was given a key to the city in 2006, along with having his No. 77 retired at Lake Highland Prep.

Starks has hosted a number events that are linked to his foundation. His signature event is a football camp that he hosts each June at Lake Highland Prep. It's a free camp that's open to both boys and girls ages 7-14. In addition to football skills, the camp stresses literacy, education and the importance of maintaining a positive image both on and off the field.

Breast cancer is another cause that is near-and-dear to Starks.



His mom is a breast cancer survivor and he holds an annual Thanksgiving food drive that helps raise awareness for the disease. In 2009, the Steelers named him their Walter Payton Man of the Year for his efforts with both breast cancer and his foundation.

One last major cause that Starks has lent support to is the fight against human trafficking. He sits on the board of directors for Cents of Relief, a nonprofit that works to prevent human trafficking and provide healthcare for its victims, particularly women who've been forced into prostitution and their children.

Besides the various charities and critical causes that Starks is associated with, he's also found time to make a USO Tour and visit the USS Theodore Roosevelt at sea.

One of the reasons that Starks has been so devoted to giving back is because so many reached out to him when he was a youngster. One of those who lent a helping hand was former Orlando Magic center Shaguille O'Neal. As an eighth grader, Starks worked as a ball boy for the local NBA team

RETURNING PLAYERS

and the sat the same sat

and word had slipped out that Starks was having a hard time finding athletic shoes that would fit his size 19 foot. Having caught wind of the story, O'Neal came to the rescue and passed along several pairs of shoes to Starks.

One of Starks' non-football passions is music, especially classical music. A percussionist himself, Starks sat on the board of directors for the Pittsburgh Symphony Orchestra. He also assisted the Symphony by narrating youth programs for some of the city's elementary school children. He was exposed to music at a young age. His mother was a fan of musical theater and often took Starks to the Bob Carr Per-

forming Arts Center in Orlando. Starks actually appeared in the Nutcracker ballet as a fourth-grader and he later sang bass in the chorus at Lake Highland Prep High School.

Starks is married to Dr. Tiffany Calloway-Starks. The couple has a daughter, Waverly. They also have a Rhodesian Ridgeback named Leonidas.

When he was younger, Starks was given the nickname, "The Undertaker." Growing up, his family owned a funeral home in Central Florida and it wasn't uncommon for Starks to



drive to school in the company hearse, a Navy blue '64 Cadillac.

TRANSACTION HISTORY: Third-round pick by Pittsburgh (75), April 24, 2004...signed with Steelers, July 28...contract expired March 1, 2007...re-signed with Steelers April 25, 2007, April 21, 2008, Feb. 23, 2009 and June 23, 2009...released July 29, 2011...re-signed with Steelers, Oct. 5, 2011...contract expired March 13, 2012...re-signed July 17, 2012...contract expired, March 12, 2013...signed with Chargers, May 22.

2012: Started all 16 games at left tackle. 2011: Steelers Ed **Block Courage Award** recipient...didn't re-sign until prior to fifth game of season...started final 12 games and Wild Card playoffs at left tackle...played in 100th-career game Nov. 6 vs. Baltimore...suffered torn ACL during Jan. 8 playoff loss to Broncos. **2010:** Started seven of first eight games at left tackle...inactive Week 2 at Tennessee...placed on "Reserve-Injured" with neck injury Nov. 10 and missed final eight games of season. 2009: Started all 16 games at left tackle...Sept. 27 at Cincinnati, held NFL's sack leader, Antwan Odom, without sack...Dec. 20 vs. Green Bay, helped with protection as Ben Roethlisberger threw for 503 yards in 37-36 win. 2008: Began season as backup left tackle and played on special teams first five games...started final 11 games and three postseason games at left tackle, including Super Bowl XLIII win over Arizona...first start Oct. 19 vs. Cincinnati and helped hold Bengals without sack in 38-10 win. 2007: Played in all 16 games and made four starts for injured Marvel Smith at left tackle...saw majority of nonstart action on special teams and as blocking tight end and in goal-line situations...50th career game played Nov. 18 at New York Jets...started at left tackle Nov. 26 vs. Miami, Dec. 2 vs. Cincinnati, Dec. 20 at St. Louis and Dec. 30 at Baltimore...vs. Rams, helped provide protection for Roethlisberger to post perfect 158.3 passer rating in 41-24 win...injured knee during Dec. 30 finale vs. Ravens and placed on "Reserve-Injured" Jan. 2, causing him to miss AFC Wild Card playoff loss to Jacksonville. 2006: Started first 14 games at right tackle...part of line that blocked for season-high 303 yards rushing in 27-7 win over Cleveland Dec. 7...inactive for final two games (knee). 2005: Started all 16 regular-season games and four playoff contests, including Super Bowl XL win over Seattle, at right tackle...credited with throwing key block to spring Super Bowl-record 75-yard touchdown run by Willie Parker for 14-3 lead over Seahawks at start of third quarter. 2004: Inactive for first six games...NFL debut Oct. 31 vs. New England.

COLLEGE: First-team All-SEC left tackle and right guard as senior...shared Gators Offensive Captain Award with tight end Ben Troupe and received Bob Bryan Student-Athlete Award...honorable mention All-SEC as junior left tackle... started every game at right tackle as sophomore, earning award as team's most improved offensive lineman...backup tackle as true freshman in 2000...elected student senator during freshman campaign...played at Florida from 2000-03...sociology major.

PERSONAL: Born in Winter Park, Fla...*USA Today* honorable mention All-America at Lake Highland Prep in Orlando...two-time prep all-conference in basketball.

Games Played-Started: 2004 (10-0, Pittsburgh); 2005 (16-16, Pittsburgh); 2006 (14-14, Pittsburgh); 2007 (16-4, Pittsburgh); 2008 (16-11, Pittsburgh); 2009 (16-16, Pittsburgh); 2010 (7-7, Pittsburgh); 2011 (12-12, Pittsburgh); 2012 (16-16, Pittsburgh); Total (123-96).

Postseason Games Played-Started: 2004 (2-0, Pittsburgh); 2005 (4-4, Pittsburgh); 2008 (3-3, Pittsburgh); 2011 (1-1, Pittsburgh); Total (10-8).



DARRELL STUCKEY

Safety 5-11, 212 4th NFL Season 4th with Chargers Draft 4 - '10 Kansas Washington HS Kansas City, Kan.

A fourth-round pick in 2010, Darrell Stuckey has become one of the Chargers' top special teams performers.

The 2012 season was no exception as for the second year in a row, Stuckey tied for the team lead with 12 special teams stops. He did so despite ending the season on the "Reserve-Injured" list and not playing in the team's final three contests. His total of 24 special teams tackles over the past two seasons is tied for eighth-most in the NFL, and all but one of the players with more have played in the full 32 games, while Stuckey played in just 26.

One of the team's fastest players, Stuckey is an all-around talent on special teams. In addition to his tackle totals in 2012, Stuckey led the NFL with six punts downed inside the 20, while also forcing a team-high two fumbles, recovering an onside kick and tallying six tackles inside the 20.



Stuckey is one of the Chargers' most-active players in the community. As a student at Kansas University, he was not only one of the school's most-talented athletes, but also one of

it's most popular and academically gifted. Raised by a single mother, Michele Foulks, Stuckey graduated in four years and was named to the Athletic Director's Honor Roll. He was also one of the Jayhawks' most active participants in student government and community service. Stuckey enjoys delivering motivational speeches and regularly volunteers to lend a helping hand with community projects in San Diego.

Stuckey's 295 career tackles at Kansas were second-most all time among Jayhawks defensive backs. Only former NFL great Leroy Irvin (347) had more. As a junior, Stuckey tallied 93 tackles and became the Jayhawks' first non-linebacker to lead the team in tackles since 2000.

Stuckey has three brothers and three sisters. His younger sister, Denae, played basketball at Iowa State.

His hobbies include painting, drawing and collecting DVD movies

In April 2011, Stuckey married longtime girlfriend, Lacie Reed. The couple recently celebrated the birth of their first child. Son Jayton James was born in Feb. 2013.

TRANSACTION HISTORY: Fourth-round pick (110), April 24, 2010...signed June 25.

2012: Forced fumble on kickoff return led to Bolts' first points of game Oct. 15 vs. Denver...led team with three special teams tackles, including season-high two inside 20, and also downed two Broncos punts inside 20, tied for most in game during season...team-high two special teams stops and diving catch to down punt at seven-yard line in Nov. 1 win over Kansas City...recovered onside kick to start second half Nov. 18 at Denver and tied season high with two downed punts inside 20, including one at Broncos' two-yard line...two plays after downing punt at two, Bolts sacked Peyton Manning in end zone for safety...injured hamstring Dec. 9 at Pittsburgh and placed on season-ending "Reserve-Injured" list Dec. 12. 2011: Solid all-around performance Nov. 6 vs. Green Bay...recovered onside kick after Chargers scored to get within 45-31...then recorded assisted tackle at Packers' eight after Bolts scored to get within seven points, 45-38...

tied season high with two special teams stops vs. Packers. **2010:** Active for first NFL game and saw action on special teams Sept. 26 at Seattle.

COLLEGE: First-team All-Big 12 in 2008 and '09...American Football Coaches Association '09 Good Works team...Big 12 Community of Champions in '08...Jayhawks' Special Teams Player of Year and Weight Room Award in '08, and co-winner of Nolan Cromwell Leadership Award...Big 12 Defensive Player of Week after two interceptions and forced fumble vs. Missouri in '08...finished career with 295 tackles, 11 tackles for loss and eight interceptions...redshirted in 2005... played at Kansas from 2006-09...degree in communications.

PERSONAL: Born in Kansas City, Kan....two-time Metro Offensive Player of Year and team MVP at Washington High in Kansas City...all-state as senior...led team to three-straight league titles...invited to 2005 Kansas Shrine Bowl...all-state in baseball and lettered in baseball and track

Regular	Season								Pass	Fumbles		Special Teams
Year	Team	G-S	TackAsst.	Total	Sacks-Yds.	IntYds.	Long	TD	Def.	ForRec.	TFL	Tackles
2010	San Diego	1-0	0-0	0	0-0	0-0	0	0	0	0-0	0	0
2011	San Diego	14-0	0-0	0	0-0	0-0	0	0	0	0-0	0	12
2012	San Diego	12-0	0-0	0	0-0	0-0	0	0	0	0-0	0	12
	Totals	27-0	0-0	0	0-0	0-0	0	0	0	0-0	0	24



BRANDON TAYLOR

Strong Safety 5-11, 205 2nd NFL Season 2nd with Chargers Draft 3 - '12 Louisiana State Franklinton HS Franklinton, La.

The Chargers knew Brandon Taylor was a special player, so it was no surprise when the team engineered a trade with Miami to move up five spots in the third round to select the former LSU Tiger with the 73rd overall pick of the 2012 NFL Draft.

Taylor's rookie season in San Diego was spent primarily learning on the practice field and in the classroom. He waited patiently for an opportunity to play on Sundays and that chance arose late in the season when he appeared in four games, two of which the Chargers won. Taylor also earned his first NFL start on Dec. 23 against the New York Jets, but the rookie suffered a severe knee injury in the game and he finished the year on the "Reserve-Injured" list.

Taylor grew up in Franklinton, La., the second-youngest of Curtis and Annette Taylor's nine children. He was groomed and toughened by two older brothers, Curtis and Jhyryn, both of whom played for the Tigers. Taylor charted his own

TRANSACTION HISTORY: Third-round pick (73), April 27, 2012...signed May 15.

2012: NFL debut Dec. 2 vs. Cincinnati...made first NFL start Dec. 23 at New York Jets and shared seven-yard sack with defensive end Kendall Reyes...later suffered knee injury vs. Jets...placed on "Reserve-Injured" Dec. 26.



path in football, making a challenging switch from cornerback to strong safety. His willingness to sacrifice for the team made him one of LSU's most popular players. Before his senior

season, head coach Les Miles called Taylor into his office and informed the team captain that he'd been chosen to wear the Tigers' coveted No. 18 jersey. In a tradition that was born in 2003, the LSU coaching staff picks one player who exemplifies character and leadership to wear the No. 18 jersey each season. Taylor also had another honor bestowed upon him by teammates as he was selected to stand in the rally circle before each game to fire up the team. Both gestures were tremendous honors for the Louisiana native.

Brandon's brother, Curtis, played on LSU's National Championship team in 2007 and was drafted by the San Francisco 49ers in 2008. He's currently playing for the Arizona Cardinals.

COLLEGE: Team captain as senior for nation's second leading defense in total yards and points allowed...finished career with 160 tackles, 11.5 tackles for loss, and four interceptions... played at LSU from 2008-11...qeneral studies major.

PERSONAL: Born in Bogalusa, La...All-America and all-state cornerback at Franklinton (La.) High...Louisiana 4A Defensive Player of Year as senior in 2007.

Regular	Season								Pass	Fumbles		Special Teams
Year	Team	G-S	TackAsst.	Total	Sacks-Yds.	IntYds.	Long	TD	Def.	ForRec.	TFL	Tackles
2012	San Diego	4-1	4-3	7	0.5-3.5	0-0	0	0	0	0-0	1	1



97

CAM THOMAS

Defensive Tackle 6-4, 330 4th NFL Season 4th with Chargers Draft 5A – '10 North Carolina North Moore HS Robbins, N.C.

A 2010 fifth-round draft pick out of North Carolina, the time is now for the former Tar Heel Cam Thomas as he enters 2013 as the most likely candidate to begin the season as the team's starting defensive tackle.

Thomas' stock has steadily risen the past two seasons. In 2011, he played in all 16 games and led the defensive line with four sacks; he finished second with six tackles for loss, 10 quarterback hits and nine pressures, and he tied for fourth with 26 tackles. Last season, Thomas again played in all 16 games, including three late season starts, and he was

third among the team's defensive linemen in tackles (30), pressures (6) and quarterback hits (9).

Thomas is a mountain of a man with an infectious personality who goes by the nickname "Baby Zilla." As a collegian at North Carolina, he helped engineer a turnaround that culminated in his senior season when the Tar Heels paced the ACC and ranked 10th in the nation in run defense.

Thomas enjoys spending time with his daughter, bonding with his teammates, and listening to his favorite R&B singer, Rihanna.

TRANSACTION HISTORY: Fifth-round pick (146), April 24, 2010...signed July 13.

2012: Started Nov. 25 vs. Baltimore and in wins over New York Jets and Oakland Raiders Dec. 23 and 30...matched season high with three stops in both victories. **2011:** First sack of season Oct. 31 on Monday Night Football at Kansas City...second MNF sack in Dec. 5 win at Jacksonville. **2010:** Season-high three tackles in first-career game Oct. 10 at Oakland...first-career sack on 3rd-and-20 in late 2Q Nov. 22 vs. Denver...helped Bolts hold 21-7 lead at half....added another sack Dec. 16 vs. San Francisco.


COLLEGE: Finished career with 83 tackles, 3.5 sacks and nine tackles for loss...touchdown on 20-yard fumble return at Boston College in '09...two-year starter at defensive tackle...redshirted in 2005...played at North Carolina from 2006-09...degree in African-American studies.

PERSONAL: Born in Cheraw, S.C....football and basketball letterwinner at North Moore High in Eagle Springs, N.C.

Regular	Season				Pass	Fumbles		Special Teams				
Year	Team	G-S	TackAsst.	Total	Sacks-Yds.	IntYds.	Long	TD	Def.	ForRec.	TFL	Tackles
2010	San Diego	6-0	5-3	8	2-18	0-0	Ō	0	0	0-0	2	0
2011	San Diego	16-2	19-7	26	4-30	0-0	0	0	2	0-0	6	0
2012	San Diego	16-3	20-10	30	0-0	0-0	0	0	0	0-0	2	0
	Totals	38-5	44-20	64	6-48	0-0	0	0	2	0-0	10	0

Single-game Highs

Tackles — 4 (2 times) Last: at Detroit Dec, 24, 2011 Sacks — 1 (6 times) Last: at Detroit Dec. 24, 2011



63

JOHNNIE TROUTMAN

Guard 6-4, 330 Rookie NFL Season 2nd with Chargers Draft 5 – '12 Penn State Pemberton Township HS Brown Mills, N.J.

Johnnie Troutman gets a rare second opportunity to be a rookie in 2013. The Chargers' fifth-round pick in the 2012 NFL Draft from Penn State, Troutman had surgery for a pectoral injury prior to the draft and spent the entire 2012 season on the "Reserve-Non-Football Injury" list. Healed, Troutman is expected to vie for playing time in 2013.

The reason the Chargers were able to overlook Troutman's injury and still select him in the fifth round was the fact that he started his last three seasons at left quard for the Nittany

Lions without allowing a sack. Troutman was credited for throwing 38 touchdown-resulting blocks during his career, and as a senior in 2011, he wasn't flagged for a single penalty. During his junior and senior seasons, Penn State led the Big Ten in fewest sacks allowed. Troutman was an honorable mention All-Big Ten pick in '11 and he was named the Brooks-Irvine Memorial Football Club of New Jersey's Division I College Player of the Year.

TRANSACTION HISTORY: Fifth-round pick (147), April 28, 2012...signed May 11.

2012: Spent entire season on "Reserve-Non-Football Injury" list while recovering from pectoral surgery.

COLLEGE: Selected to play in 2012 Senior Bowl...as senior, shared team's Richard Maginnis Memorial Award as outstanding offensive lineman who exemplifies spirit, dedication and commitment to program...started 32 of last 38 games, including 13 as senior when Nittany Lions led Big Ten and

ranked 18th in nation for fewest sacks allowed...redshirted in 2007...played at Penn State from 2008-11...graduated with degree in African and African-American studies.

PERSONAL: Born in Trenton, N.J....three-time All-Burlco/Olympic-Patriot Football Conference pick at Pemberton Township High in Brown Mills, N.J....twice named to New Jersey All-Group III squad...team captain as senior while being named all-state and All-South Jersey...played on both offensive and defensive lines.

Games Played-Started: 2012 (0-0, San Diego).



ERIC WEDDLE

Free Safety 5-11, 200 7th NFL Season 7th with Chargers Draft 2 - '07 Utah Alta Loma HS Alta Loma, Calif.

Eric Weddle is the Chargers' Most Valuable Player, voted as such by teammates at the end of the 2012 season. Weddle garnered the team's top honor after leading the squad with 111 tackles. He also tacked on first-team All-Pro honors from CBSSports.com and Pro Football Weekly & the Professional Football Writers of America, and second-team All-Pro honors from the Associated Press.

Weddle has become one of the NFL's top game-changers. His 10 interceptions over the last two seasons (2011-12) tied for third-most in the NFL and among his 16-career picks, three have been returned for touchdowns, including a 23yard scoring return against Peyton Manning and the Denver Broncos last November. Weddle has three career interceptions against Manning, two of which have been returned for touchdowns, while the third prevented a touchdown during a win over Manning's Colts in the divisional playoffs at the end of Weddle's rookie season. Weddle also has been a thorn in the side for the Kansas City Chiefs, recording four interceptions against them the last two seasons.

A Southern California native, Weddle grew up in Alta Loma, 115 miles north of San Diego. He and his wife, Chanel, his former high school sweetheart, married in La Jolla in July 2005. The couple has three children, daughters, Brooklyn Marie and Silver Jean, and son, Gaige. Weddle is a gym-rat and an avid golfer. He plays basketball and golf several times a week and is a single-digit handicap on the links. He also enjoys bowling and movie nights with the family. Eric and Chanel wed before his junior season at Utah. They lived near Utah State in Ogden, UT, where Chanel went to school and played soccer for the Aggies, while Eric commuted nearly an hour each way to Salt Lake City where the University of Utah is located for school and football.

Weddle was a special education major at Utah who helped tutor students with learning disabilities. As a professional, he has remained active in the community supporting a number of worthy causes, including breast cancer as his grandmother is a two-time survivor of the disease.

TRANSACTION HISTORY: Second-round pick (37), April 28, 2007...signed four-year contract, July 24, 2007...signed new five-year contract, July 30, 2011.

2012: Chargers Most Valuable Player...first-team All-Pro by CBSSports.com and Pro Football Weekly & the Professional Football Writers of America...second-team Associated Press All-Pro...interception on second play of game Sept. 16 vs. Tennessee led to touchdown and 14-0 lead... Sept. 30 interception vs. Kansas City was fourth vs. Matt Cassel in team's last three games...sack and forced fumble against New Orleans' Drew Brees during Oct. 7 Sunday Night Football game was first sack since 2009...interception and 23-yard return for touchdown off Denver's Peyton Manning Nov. 18 at Sports Authority Field...ended streak of 231 straight passes at home without interception by Manning... Dec. 9 at Pittsburgh, executed fake punt with four-yard run for first down from team's own 28-yard line late in third guarter...six-yard, first-down run on 4th-and-1

Weddle was drafted in the second round by the Chargers in 2007 after the team made a trade with Chicago to move up 25 spots in the round to select him. As a rookie, he was part of a secondary that led the NFL with 30 interceptions. Weddle moved into the starting lineup in 2008 and finished the year second on the team in tackles with a career-high 135, just one behind the team leader. He also set a team record with an 86-yard fumble return for a touchdown against the Atlanta Falcons.

Weddle's all-around game improved each year and in 2010, he received his first all-pro honors when he was selected to the AP's All-Pro second team after the Chargers finished the season ranked first in the NFL in pass defense. Weddle helped turn around a pass defense that just two seasons earlier ranked second-to-last in the league. Within months, the Chargers rewarded Weddle with a new five-year contract and it kicked off the best season of his young career in 2011. He helped clinch two early-season back-to-back wins with late fourth-quarter interceptions, becoming just the third Chargers defender to do so in the previous 20 years. It was the beginning of a Pro Bowl season in which Weddle tied for the NFL lead with a career-high seven picks. And it wasn't just Pro Bowl accolades that Weddle earned, as a slew of All-Pro accolades followed, accompanied by his selection as the Chargers' Defensive Player of the Year. Weddle even intercepted two passes in the Pro Bowl, one of which resulted in a touchdown after a lateral, while also breaking up a game-high three passes and tying for second with five tackles en route to a 59-41 win by the AFC.

Weddle's incredible rise through the NFL was recently chronicled in the book "No Excuses, No Regrets: The Eric



Weddle Story," which was written by Trent Toone and published by Shadow Mountain. The book, which tells Weddle's story of overcoming adversity and accomplishing impossible dreams, hit bookshelves in May. Weddle's former coach at the University of Utah, Kyle Wittingham, wrote the foreword.

fake punt in second quarter of Dec. 30 win vs. Oakland sustained touchdown drive that gave Chargers 17-7 lead. 2011: Pro Bowl starter...First-team All-Pro by Associated Press, Pro Football Weekly & the Professional Football Writers of America, Sporting News and Sports Illustrated...Chargers' David Griggs Memorial Award as Defensive Player of Year...USA Football All-Fundamentals Team pick...game-clinching interception with 55 seconds left in fourth-quarter of 20-17 win over Kansas City Sept. 25...week later, intercepted Miami's Chad Henne with 2:53 left in final quarter to preserve 26-16 victory...goal-line interception off New York Jets' Mark Sanchez Oct. 23...career-high two picks off Chiefs' Cassel in ESPN MNF game Oct. 31 at Arrowhead Stadium... first pick led to field goal and second late in fourth guarter helped send game to OT...Dec. 5 interception during Monday Night Football game in Jacksonville led to touchdown and 24-14 lead...careerbest seventh interception of season lead to touchdown for 13-0 lead in Dec. 11 win over Buffalo... game-high two



Tampa Bay and again week later in AFC West clinching win over Denver Dec. 28...team-high three passes defensed and

shared fourth-quarter tackle for loss in Jan. 5 Wild Card win

vs. Indianapolis...sack among 11 tackles in Jan. 11 Divisional

Playoffs at Pittsburgh. **2007:** Series of big 3rd-down plays in first half of first-career game vs. Chicago...third-down

tackle for loss, two quarterback pressures and sack on con-

secutive series...first-career interception to seal 35-10 win over Houston Oct. 28...one-handed interception prevented

touchdown in third quarter of Divisional Playoff win at Indianapolis.

COLLEGE: Mountain West Conference Defensive Player of Year and first-team all-conference in 2005 and '06...firstteam All-America as senior and second-team as junior... Defensive MVP of 2005 Emerald Bowl...second-team allconference, honor roll, Dean's List and elected to Utah's Football Leadership Committee as soph in '04...Freshman All America, All-MWC honorable mention and Academic All-MWC pick in '03...school-record nine forced fumbles...conference-record and second in school annals with 18 career interceptions...also second with three interception return touchdowns...tied MWC record, eighth in nation and second in school history with seven interceptions as senior... only player in school and MWC history to score touchdowns passing, rushing, on interception return and fumble return in season (2006) and career ... Walter Camp National Player of Week after '06 game vs. San Diego State with three interceptions, two returned for touchdowns, and rush score... also in '06, on field for 90 plays vs. Air Force, scoring two rushing touchdowns and holding for game-winning field goal in 17-14 victory...late interception in '06 Armed Forces Bowl vs. Tulsa sealed win in final collegiate game... played at Utah from 2003-06...special education major.

PERSONAL: Born in Fontana, Calif....two-time Mt. Baldy League Offensive and Defensive MVP...three-time all-league, two-time All-CIF and Mt. Baldy Rookie of Year at Alta Loma (Calif.) High...lettered in basketball and baseball.

Regular Year	r Season Team	G-S	TackAsst.	Total	Sacks-Yds.	IntYds.	Long	TD	Pass Def.	Fumbles ForRec.	TFL	Special Teams Tackles
2007	San Diego	15-0	41-7	48	1-5	1-0	0	0	6	0-0	4	6
2008	San Diego	16-16	109-26	135	1-0	1-3	3	0	5	0-1	4	2
2009	San Diego	13-13	69-13	82	1.5-9.5	2-44	31t	1	4	0-0	4	0
2010	San Diego	16-16	72-21	93	0.5-4	2-64	4lt	1	10	0-0	7	1
2011	San Diego	16-16	67-25	92	0-0	7-89	26	0	8	0-1	2	4
2012	San Diego	16-16	80-31	111	1-0	3-52	23t	1	5	1-0	7	0
	Totals	92-77	438-123	561	5-18.5	16-252	4lt	3	38	1-2	28	13

Postse	ason								Pass	Fumbles		Special Teams
Year	Team	G-S	TackAsst.	Total	Sacks-Yds.	IntYds.	Long	TD	Def.	ForRec.	TFL	Tackles
2007	San Diego	3-0	6-2	8	0-0	1-0	0	0	1	0-0	0	0
2008	San Diego	2-2	15-4	19	1-4	0-0	0	0	3	0-0	3	0
2009	San Diego	1-1	8-0	8	1-7	0-0	0	0	0	0-0	1	0
	Totals	6-3	29-6	35	7-11	1-0	Λ	Λ	4	0-0	4	Ω

Single-game Highs

Tackles — 12 (4 times) Last: at New England Sept. 18, 2011 Sacks — 1 (4 times) Last: at New Orleans Oct. 7, 2012 Interceptions — 2 at Kansas City Oct. 31, 2011 Interception Return Yards — 41 at Indianapolis Nov. 28, 2010 Interception Return Long — 41t at Indianapolis Nov. 28, 2010

Postseason Single-game Highs

Tackles — 11 at Pittsburgh Jan. 11, 2009 Sacks — 1 (2 times) Last: vs. New York Jets Jan. 17, 2010 Interceptions — 1 at Indianapolis Jan. 13, 2008





CHARLIE WHITEHURS

Ouarterback 6-5, 226 8th NFL Season 6th with Chargers

North Carolina State.

UFA (Seattle) - '12 Clemson **Chattahoochee HS** Alpharetta, Ga.

After a two-year sabbatical in the Pacific Northwest, Charlie Whitehurst returned to San Diego in 2012.

Whitehurst originally joined the Chargers in 2006 as a thirdround pick after an All-ACC career at Clemson. He backed up Philip Rivers for four seasons (2006-09) until the Chargers dealt him to Seattle in 2010 for a second round choice in the '10 NFL Draft, and an additional third-round choice in the 2011 draft. Whitehurst spent two seasons in Seattle and he helped the Seahawks to an NFC West title in 2010 by leading them to a Week 17 victory over the St. Louis Rams in a nationally-televised NBC Sunday Night Football contest.

An honor roll student throughout his college career at Clemson, Whitehurst earned his degree in marketing in December 2004, a full year before his eligibility expired. He left the Clem-

Whitehurst's dad, David, played quarterback for the Green Bay Packers from 1977-83 and the Kansas City Chiefs in 1984. When the Chargers played at Lambeau Field in 2007, the

Packers were hosting the team's annual alumni weekend and the entire Whitehurst family made the trip to Northern Wisconsin to take part in the festivities and watch the Chargers play.

son, South Carolina campus as the Atlantic Coast Conference's

third all-time leading passer. One of the players who ranked

ahead of him was Rivers, who spent his collegiate career at

Whitehurst's sister, Carrie, also went Clemson where she was a forward on the Tigers' women's basketball team.

TRANSACTION HISTORY: Third-round pick by Chargers (81), April 29, 2006...signed four-year contract, July 25, 2006...traded to Seattle, March 18, 2010...re-signed with Seahawks, March 19...contract expired, March 13, 2012... re-signed with Chargers, March 20.

2012: Dressed but did not play in all 16 games. **2011:** Took over for injured Tavaris Jackson in third quarter Oct. 9 at New York Giants and led Seahawks to 36-25 win...gave Seahawks late fourth-quarter 29-25 lead on 27-yard touchdown pass to Doug Baldwin with 2:37 remaining...completed 11 of 19 for 149 yards and touchdown for rating of 100.5...started next two games Oct. 23 at Cleveland and Oct. 30 vs. Cincinnati. 2010: First-career start Nov. 7 vs. New York Giants... took over for injured Matt Hasselbeck against Atlanta and scored touchdown on one-yard run... started NBC Sunday Night Football game vs. St. Louis Jan. 2 and led Seahawks to NFC West-clinching 16-6 win...completed 22 of 36 for 192 yards and touchdown vs. Rams. 2009: Inactive Weeks 1-16 and Divisional Playoffs. 2008: Inactive Weeks 1-16 and AFC Playoffs. 2007: Inactive Weeks 1-16 and playoffs. 2006: Took over for Philip Rivers late in fourth quarter of Tennessee game Sept. 17 and scored firstcareer touchdown on 14-yard run.

COLLEGE: Second-team All-ACC as senior (2005)...25 wins for second-most in school history...eight fourth-quarter comeback wins...seven wins over top-25 teams tied school record...included three wins vs. top-10 teams...second guarterback in school history to beat two top-10 teams in same season and only QB in 103-game history of South Carolina-Clemson series to go 4-0 as starter...only QB in ACC history with multiple starts and winning record vs. Florida State (2-1), including 16-point win in 2003 and 21-point Senior Day win in '05...FSU was ranked No. 3 prior to '03 meeting, giving Tigers win vs. highest ranked team in school history...led fourth quarter comeback win at Miami in '04 to hand 'Canes only third loss in 176 games (since 1985) when entering fourth quarter with lead...graduated with 46 school records, including career passing yards, completions, touchdowns and 300-yard games...ESPN/Capital One Player of Game in win over No. 6 Tennessee at 2003 Chick-fil-A Peach Bowl... school-record 420 yards and four TDs in first-career start at Duke...redshirted in 2001...played at Clemson from 2002-05...marketing degree.

PERSONAL: Born in Green Bay, Wis....prepped at Chattahoochee High in Alpharetta, Ga.... lettered in baseball.

Regular	Season		Passing						Sacks-	Pass	Rush		
Year	Team	G-S	AttComp.	Yards	Pct.	TD	Int.	Long	Lost	Rating	AttYds	Long	TD
2006	San Diego	2-0	0-0	0	0.0	0	0	0	0-0	0.0	2-13	14t	1
2010	Seattle	6-2	99-57	507	.576	2	3	61	5-13	65.5	20-43	9	1
2011	Seattle	3-2	56-27	298	.482	1	1	38	8-46	63.0	4-13	7	0
	Totals	11-4	155-84	805	.542	3	4	61	13-59	64.6	26-69	14t	2

Single-game Highs

Attempts — 36 vs. St. Louis Jan. 2, 2011 Completions — 22 vs. St. Louis Jan. 2, 2011 Yards — 192 vs. St. Louis Jan. 2, 2011

Passing Touchdowns — 1 (3 times) Last: at New York Giants Oct. 9, 2011 Interceptions — 2 vs. New York Giants Nov. 7, 2010

Long — 61 vs. St. Louis Jan. 2, 2011 Long Touchdown — 36t vs. New York Giants Nov. 7, 2010 Completion Percentage — .667 at Arizona Nov. 14, 2010 Passer Rating — 100.5 at New York Giants Oct. 9, 2011



MIKE WINDT

Long Snapper 6-1, 237 4th NFL Season 4th with Chargers Free Agent – '10 Cincinnati Elder HS Cincinnati, Ohio

It was a rather remarkable turn of events that led Mike Windt to become the Chargers' long snapper as a rookie in 2010. The first domino fell when David Binn, the team's all-time leader for career games played, was felled by a hamstring injury. With Binn on the "Reserve-Injured" list, the Chargers went through three veterans, James Dearth, Ryan Neill and Ethan Albright, yet none panned out. Dearth and Neill were both sidelined by injuries, while Albright was cut, opening the door for Windt. Signing the Cincinnati native proved to be a fortuitous move as Windt proved to be a capable snapper for punts and field goals, and less than a year later, the Chargers severed ties with Binn, who ended his tenure in San Diego having appeared in an amazing 256 career games.

While Windt still has a long ways to go to match the 17 seasons Binn logged in San Diego, he's off to a good start. In

March, the Bolts locked Windt up for the long haul, inking him to a new four-year deal before the start of free agency.

Windt has demonstrated pin-point accuracy on snaps. Last season, he had a hand in Mike Scifres setting a new team record for single-season punting average, while two seasons ago, he helped Nick Novak set a franchise mark for single season field goals of 40 and 50 yards or longer.

Windt is engaged to Kate Fredrikson, an oncology nurse at Rady Children's Hospital in San Diego. The couple plans to wed in April 2014.

Windt's hobbies include golf, stand-up paddleboarding and spending time with his English Bulldog, Hemingway. He also has a taste for fine wines and music. Two of his favorite musicians are Michael Buble' and Frank Sinatra.



TRANSACTION HISTORY: Signed with Cincinnati as undrafted rookie April 30, 2010...waived Aug. 30...signed two-year contract with San Diego, Oct. 13 and re-signed one-year deal, April 13, 2012...signed new four-year contract, March 9, 2013.

2012: Career-high three special teams tackles...injured wrist Nov. 18 at Denver...placed on "Reserve-Injured" list Nov. 21. **2011:** Handled all snaps in all 16 games. **2010:** First-career game Oct. 17 at St. Louis.

COLLEGE: Snapped for nation's No. 1 punt team (39.6 avg.) in 2007...did not have unplayable snap in 395 career attempts ...redshirted in 2006...played at Cincinnati from 2007-09... turned down chance to play as senior in 2010...earned degree in psychology.

PERSONAL: Played on state championship teams as junior and senior at Elder High in Cincinnati, Ohio.

Games Played-Started: 2010 (11-0, San Diego); 2011 (16-0, San Diego); 2012 (10-0, San Diego); (Total (37-0).

Special Teams Tackles: 2011 -1; 2012 -3; Total -4.

TOP 10 OFFENSIVE & DEFENSIVE PERFORMANCES

	OFF	ENSIVE				DEFE	NSIVE		
Date	Opponent	Total Yards	Rush	Pass	Date	Opponent	Total Yards	Rush	Pass
12/20/82	Cincinnati	661	175	501	10/22/61	at Oakland (S.F.) 58	2	56
01/05/64	Boston*	610	318	292	12/12/10	Kansas City	67	48	19
11/10/85	L.A. Raiders	593	167	426	11/01/92	Indianapolis	99	30	69
10/20/68	Denver	581	211	370	09/17/61	Oakland	106	21	85
10/19/80	N.Y. Giants	567	111	456	12/04/78	Chicago	112	32	80
01/02/82	at Miami+	564	149	415	12/06/64	N.Y. Jets	113	80	33
09/15/85	Seattle	557	63	494	09/15/02	Houston	118	89	29
09/06/68	Cincinnati	554	229	325	09/19/76	at Tampa Bay	125	-4	129
12/14/69	Buffalo	547	242	305	09/24/78	Green Bay	127	9	118
12/11/82	at San Francis	co 544	94	450	11/05/00	at Seattle	128	50	78
* AFL Cham	npionship Game	+ AFC Div	isional Pl	ayoffs					



DANNY WOODHEAD

Running Back 5-8, 200 6th NFL Season 1st with Chargers UFA (New England) - '13 Chadron State North Platte HS North Platte, Neb.

In March, when the Chargers signed running back Danny Woodhead, they landed one of the most popular athletes ever to come out of the state of Nebraska.

A native of tiny North Platte, Neb. (pop. 25,000), 300 miles north of Denver, Woodhead first came onto the national scene at Chadron State College after a record-setting career at North Platte High. Nebraska's 2003 Player of the Year,

Woodhead was overlooked by the state's biggest schools, including the University of Nebraska, so he followed his older brother, Ben, to Chadron State where he became the

first-ever athlete in school history to receive a full-ride scholarship. Despite his diminutive 5-8, 200-pound frame, Woodhead set a number of records for the Eagles, and he became a two-time winner of the Harlon Hill Award, Division II's equivalent of the Heisman Trophy. Woodhead left the Chadron, Neb. campus as the NCAA's all-time leading rusher (7,962 yards) and he tied the national mark with 109 touchdowns. Though Chadron State never won a national championship during Woodhead's career, the Eagles went 35-11 during his tenure, including back-to-back undefeated seasons and Rocky Mountain Athletic Conference titles his junior and senior years. Their only loss each of those two seasons came in the NCAA Division II quarterfinals where both times they were defeated by Northwest Missouri State. Still in March 2013, Woodhead was named to the Division II 40th-Anniversary Tribute Team.

Despite a record-breaking college career, Woodhead did not receive an invitation to participate at the 2008 NFL Combine. Instead he took part in a Pro Day on the University of Nebraska campus and posted a 40-yard dash time that would've been among the fastest at the Combine. Still, when the 2008 NFL Draft rolled around, all seven rounds came and went without Woodhead hearing his name called and he ended up signing a free agent contract with the New York

TRANSACTION HISTORY: Signed with New York Jets as undrafted rookie, May 2, 2008...waived Sept. 6, 2009...resigned to Jets' practice squad, Sept. 9...signed to Jets' active roster, Oct. 17...re-signed with Jets, Jan. 25, 2010...waived Sept. 14...signed with New England, Sept. 18, 2010...contract expired March 12, 2013... signed with Chargers, March 21.

2012: Had 30-yard game-winning touchdown run called back due to penalty in 20-18 loss to Arizona Sept. 16...late third-down catch (20 yards) set up game-tying field goal in Oct. 21 overtime win vs. New York Jets...first-career multitouchdown game with one score rushing and one receiving Nov. 11 vs. Buffalo...season-high 61 yards rushing and two touchdowns Dec. 16 vs. San Francisco. 2011: Two-point conversion runs vs. Chargers Sept. 18 and Buffalo Jan. 1...lone touchdown of season (10 yard run) in Dec. 18 win vs. Denver...four-yard touchdown catch vs. New York Giants in Super Bowl XLVI. **2010:** Began season with Jets and waived day after Sept. 13 Monday Night Football season opener vs. Baltimore...ended season with New England and named to USA Today's All-Joe Team...ranked fourth in NFL with average of 7.1 yards per touch from scrimmage...first-career start and first-career game as Patriot Sept. 26 vs. Buffalo...scored on

Jets. Woodhead suffered a knee injury in training camp and spent his entire rookie year on the "Reserve-Injured" list. He returned in 2009 and played sparingly for the Jets, but in 2010 he was released after the first game of the season. It didn't take long for the rival New England Patriots to scoop up the Nebraska native and his career quickly hit an upswing. Woodhead played in 14 games for the Patriots and averaged a team-record 5.64 yards per carry for a squad that reached the AFC Divisional Playoffs. A year later, the jack-of-all-trades helped the Patriots to a 13-3 regular season that culminated with a trip to face the New York Giants in Super Bowl XLVI. And in 2012, he scored a career-high seven touchdowns in helping New England to a 12-4 mark and a trip to the AFC Championship Game.

Woodhead seemed destined to play football from early childhood. As a child, he drew numbers on the backs of his cowboys and Indians and he held make believe games in his bedroom. Looking for a bigger field, he even once drew a football field in the middle of the family's living room with a green marker. By fourth grade, he became a ball boy at North Platte High, where his dad, Mark, was an assistant coach.

Their family is extremely close. Woodhead was homeschooled until the ninth grade and his parents still live in North Platte, where Mark is now a school teacher and high school girls basketball coach. Both of his parents also attended Chadron State and Mark played wide receiver for the Eagles in the late 1970s. Danny and Ben roomed together at Chadron and they later served as the best men in each other's weddings. All of the men in the Woodhead family go by the nickname "Woody," except for Mark, who goes by "Big Woody." They all enjoy playing golf and Danny, a scratch player, is the family's best. Mom, Annette, is extremely devout and to this day she still sends Danny scriptures prior to each of his games. Woodhead and his wife, Stacia, have a daughter, Gia Grace.

22-yard run for hand in 38-30 win over Bills...caught first touchdown pass (11 yards) for 27-14 lead in Oct. 4 win at Miami...first-career 100-yard receiving game with 104 yards, including career-long 50-yard catch, on four catches in 45-3 win over Jets Dec. 6...season-high 125 scrimmage yards in Dec. 26 win over Bills...led Patriots in rushing while making first-career playoff start Jan. 16 vs. Jets. 2009: Spent first five weeks of season on Jets' practice squad...first-career game Oct. 18 at Buffalo...season-high 52 scrimmage yards, including season-long 24-yard catch, in Dec. 13 win at Tampa Bay. 2008: Injured knee during training camp and spent entire season on "Reserve-Injured" list.

COLLEGE: Associated Press Little All-America...four-time first-team Rocky Mountain Athletic Conference and threetime RMAC Offensive Player of Year...Academic All-America... second in NCAA history with 9,749 all-purpose yards and 654 career points...NCAA-record 2,756 rush yards as junior in 2006...played at Chadron State from 2005-08...math eduction major.

PERSONAL: Born in North Platte, Neb....Nebraska Gatorade Player of Year at North Platte High...all-state and 2003-04 High School Male Athlete of Year by Omaha World-Herald and Lincoln Journal Star...set Class A state records with 4,891 career yards and 76 touchdowns...led North Platte to

one state final and two state semifinal games...averaged 26 points per game in basketball to lead state as senior.

Regular Season Year Team 2008 N.Y. Jets	G-S "Re	Rushing NoYds. eserve-Injured	Avg.	Long	TD	Receiving NoYds.	Avg.	Long	Ki TD	ckoff Retur NoYds.		Long		ec. Tms. Tackles
2009 N.Y. Jets	10-0	15-64	4.3	16	0	8-87	10.9	24	0	1-16	16.0	16	0	6
2010 N.Y. Jets	1-0	0-0	0.0	0	0	0-0	0.0	0	0	0-0	0.0	0	0	1
2010 New England	14-3	97-547	5.6	36t	5	34-379	11.1	50	1	0-0	0.0	0	0	10
2011 New England	15-4	77-351	4.6	12	1	18-157	9.2	16	0	20-437	21.9	37	0	5
2012 New England	16-2	76-301	4.0	19	4	40-446	11.2	25	3	2-43	21.5	23	0	0
Totals	56-9	265-1,263	4.8	36t	10	100-1,069	10.7	50	4	23-496	21.6	37	0	22

Postseason Rushing						Receiving			Ki	ckoff Retur	ns		Sp	ec. Tms.
Year Team	G-S	NoYds.	Avg.	Long	TD	NoYds.	Avg.	Long	TD	NoYds.	Avg.	Long	TD	Tackles
2009 N.Y. Jets	2-0	0-0	0.0	0	0	1-(-1)	-1.0	-1	0	0-0	0.0	0	0	0
2010 New England	1-1	14-46	3.3	8	0	6-52	8.7	19	0	0-0	0.0	0	0	0
2011 New England	3-1	17-61	3.6	11	0	5-49	9.8	19	1	4-129	32.3	41	0	0
2012 New England	2-1	4-11	2.8	7	0	1-12	12.0	12	0	0-0	0.0	0	0	0
Totals	8-3	35-118	3.4	11	0	13-112	8.6	19	1	4-129	32.3	41	0	0

Regular-Season Single-game Highs

Rushing Attempts — 15 at Baltimore Sept. 23, 2012
Rushing Yards — 93 at Buffalo Dec. 26, 2010
Rushing Long — 36t vs. Indianapolis Nov. 21, 2010
Rushing TDs — 2 vs. San Francisco Dec. 16, 2012
Receptions — 5 (6 times) Last: vs. Miami Dec. 30, 2012
Receiving Yards — 104 vs. New York Jets Dec. 6, 2010
Receiving Long — 50 vs. New York Jets Dec. 6, 2010
Receiving TDs — 1 (4 times) Last: at Jacksonville Dec. 23, 2012
Receiving Long TD — 18 at Buffalo Nov. 11, 2012
Kickoff Returns — 4 at Pittsburgh Oct. 30, 2011
Kickoff Return Yards — 83 vs. Miami Dec. 24, 2011
Kickoff Return Long — 37 vs. Miami Dec. 24, 2011

Postseason Single-game Highs

Rushing Attempts — 14 vs. New York Jets Jan. 16, 2011
Rushing Yards — 46 vs. New York Jets Jan. 16, 2011
Rushing Long — 11 vs. Denver Jan. 14, 2012
Receptions — 6 vs. New York Jets Jan. 16, 2011
Receiving Yards — 52 vs. New York Jets Jan. 16, 2011
Receiving Long — 19 (2 times) Last: vs. New York Giants Feb. 5, 2012
Receiving Tos — 1 vs. New York Giants Feb. 5, 2012
Receiving Long TD — 4 vs. New York Giants Feb. 5, 2012
Kickoff Returns — 3 vs. Baltimore, Jan. 22, 2012
Kickoff Return Yards — 101 vs. Baltimore Jan. 22, 2012
Kickoff Return Long — 41 vs. Baltimore Jan. 22, 2012

2012 Date	Onn	Rushing NoYds		۱a	TD	TDc	Receiving NoYds Avg. Lo	. TD	TDc
9/9		1 6-20	3.3	6	0	103	0-0 0.0 C		103
9/16	Ari	8-18	2.3	10	0		1-12 12.0 12		
· .		15-34		6	-	3	1-9 9.0 9		
-,	at Buf		0.0	0	0	_	2-23 11.5 17		17
		7-47		19	0		1-25 25.0 25	-	Δ,
		4-25	6.3	9	0		5-46 9.2 22		
10/21	NYJ	6-17	2.8	8	0		4-29 7.3 20	0	
10/28	at STL	2-3	1.5	2	0		5-56 11.2 24	0	
11/11	Buf	1-15	15.0	15t	1	15	4-46 11.5 18	1	18
11/18	Ind	0-0	0.0	0	0		0-0 0.0 0	0	
11/22	at NY	J 2-8	4.0	8	0		1-11 11.0 11	. 0	
12/2	at Mia	6-24	4.0	13	0		2-15 7.5 13	. 0	
12/10	Hou	1-4	4.0	4	0		2-34 17.0 18	3 0	
12/16	SF	12-61	5.1	15	2	6, 1	5-23 4.6 7	0	
12/23	at Jac	3-7	2.3	4	0		2-38 19.0 24	- 1	14
12/30	Mia*	3-8	6.0	11	0		5-79 15.8 25	0	
	Total	s 76-291	3.8	19	4		40-44611.2 25	_	
,	Hou*	+ 1-0	0.0	0	0		0-0 0.0 0	0	
1/20	Bal+	3-11	3.7	7	0		1-12 12.0 12		
	Total	5 4-11	2.8	7	0		1-12 12.0 12	. 0	

1/10	1100		0.0	0	0		0 0	0.0	0	0	
1/20	Bal+	3-11	3.7	7	0		1-12	12.0	12	0	
	Totals	4-11	2.8	7	0		1-12	12.0	12	0	
2011	R	ushing					Receiv	ing			
Date	Opp N	oYds	Avg.	Lg	TD	TDs	NoYd	s Ävg.	Lg	TD	TDs
9/12	at Mia*				0		1-6		6	0	
9/18	SD*	4-12	3.0	5	0		2-15	7.5	9	0	
9/25	at Buf	6-21	3.5	10	0		3-20	6.7	13	0	
10/2	at Oak	2-13	6.5	12	0		0-0	0.0	0	0	
10/9	NYJ	Ina	ctive								
10/16	Dal	4-7	1.8	5	0		2-22	11.0	13	0	
10/30	at Pit	0-0	0.0	0	0		0-0	0.0	0	0	
11/6	NYG	7-26	3.7	9	0		3-34	11.3	14	0	
11/13	at NYJ	7-38	5.4	9	0		1-6	6.0	6	0	
11/21	KC	5-27	5.4	12	0		2-28	14.0	16	0	
	at Phi	4-20	5.0	10	0		0-0	0.0	0	0	
12/4		4-12	3.0	5	0		0-0	0.0	0	0	
	at Was*			12	0		1-4	4.0	4	0	
,	at Den				1	10	1-12		12	0	
	Mia*		5.0	8	0		0-0	0.0	0	0	
1/1	Buf	1-5	5.0	5	0		2-10		6	0	
	Totals 7		4.6	12	1		18-15		16	0	
	Den+		6.3	11	0		0-0	0.0	0	0	
	Bal*+		3.0	5	0		1-7	7.0	7	0	,
2/5	NYG+		2.6	6	0		4-42		19	1	4
	Totals 1	L7-61	3.6	11	0		5-49	9.8	19	1	

2010 (N.E) Rushing Date Opp NoYds A	Avg. Lg	TD TDs	Receiving NoYds Avg.	Lg TD TDs
9/26 Buf* 3-42	14.0 22t	1 22	0-0 0.0	0 0
10/4 at Mia 8-36	4.5 9	0	1-11 11.0	llt 1 11
10/17 Bal 11-63	5.7 14	0	5-52 10.4	19 0
10/24 at SD 8-24	3.0 7	0	3-28 9.3	16 0
10/31 Min 6-13	2.2 5	1 3	5-45 9.0	16 0
11/7 at Cle 9-54	6.0 12	0	2-38 19.0	26 0
11/14 at Pit 4-11	2.8 5	0	2-22 11.0	12 0
11/21 Ind 7-69	9.9 36t	1 36	4-21 5.3	9 0
11/25 at Det 8-32	4.0 9	0	2-13 6.5	8 0
12/6 NYJ* 2-11	5.5 7	0	4-104 26.0	50 0
12/12 at Chi* 7-21	3.0 5	1 3	2-1 0.5	5 0
12/19 GB 9-59	6.6 14	0	1-12 12.0	12 0
12/26 at Buf 13-93	7.2 29t	1 29	3-32 10.7	15 0
1/2 Mia 2-19	9.5 19	0	0.0	0 0
Totals 97-547	5.6 36t	5	34-379 11.1	50 1
1/16 NYJ*+14-46	3.3 8	0	6-52 8.7	19 0

							Receiving			
	loYds			TD	TDs	NoYds	Avg.	Lg	TD	TDs
9/13 at Hou		ice Sq								
9/20 NE										
9/27 Ten										
10/4 at NO										
10/12 at Mia	Pract	ice Sq	uad							
10/18 Buf	0-0	0.0	0	0		0-0	0.0	0	0	
10/25 at Oak	3-24	8.0	16	0		0-0	0.0	0	0	
11/1 Mia	0-0	0.0	0	0		0-0	0.0	0	0	
11/15 Jac	Inactive									
11/22 at NE	0-0	0.0	0	0		0-0	0.0	0	0	
11/29 Car	1-1	1.0	1	0		2-23	11.5	16	0	
12/3 at Buf	0-0	0.0	0	0		0-0	0.0	0	0	
12/13 at TB	4-17	4.3	8	0		3-35	11.7	24	0	
12/20 Atl	1-2	2.0	2	0		2-21	10.5	13	0	
12/27 at Ind	0-0	0.0	0.0	0		1-8	8.0	8	0	
1/3 Cin	6-20	3.3	6	0		0-0	0.0	0	0	
Totals	15-64	4.3	16	0		8-87	10.9	24	0	
1/9 at Cin+	0-0	0.0	0	0		0-0	0.0	0	0	
1/17 at SD+	0-0	0.0	0	0		1-(-1)	-1.0	-1	0	
1/24 at Ind+	Inactive					, ,				



29

SHAREECE WRIGHT

Cornerback 5-11, 182 3rd NFL Season 3rd with Chargers Draft 3B – '11 Southern California Colton HS Colton, Calif.

After two years of waiting patiently, the 2013 season offers a tremendous opportunity for Shareece Wright, who now finds himself in the thick of competition to become one of the Chargers' starting cornerbacks.

Wright had appeared on track for a big year in 2012 after appearing in just seven games as a rookie. He was coming off a solid preseason, one that included a performance against Dallas in which he had a 73-yard interception return, a sack and forced fumble, and two passes defensed. But on the first play of the Chargers' 2012 opener at Oakland, Wright hurt his foot while making a special teams tackle inside the 20 and it sent him to the sidelines for the rest of the night and for the next six games. Once healed, Wright played in each of the Chargers' last nine games, and he finished the year with 14 tackles on defense and seven on special teams.

A native of Colton, Calif., east of Los Angeles, the Chargers were Wright's hometown team and they were the team he was hopeful would draft him. He even brought a Chargers hat with him to his 2011 draft party just in case the call came, which it did after Wright's strong finish to an up-and-down collegiate career at nearby USC.

Wright works closely with the Junior Diabetes Foundation. The daughter of his former football coach from Colton High School has the disease and it inspired Wright to help. In September 2011, he was invited to throw out the first pitch at a San Diego Padres game as an introduction to his partnership with the foundation.

TRANSACTION HISTORY: Third-round pick (82), April 29, 2011... signed with Chargers, July 30.

2012: Injured foot making special teams tackle inside 20 on opening kickoff of Monday Night Football season opener at Oakland...inactive next six games...returned Nov. 1 vs. Kansas City...season-high six tackles Nov. 18 at Denver. **2011:** First-career game on Monday Night Football Oct. 31 at Kansas City.

COLLEGE: Team captain as fifth-year senior in 2010...won three Rose Bowl rings during career...granted medical redshirt in 2008...academically ineligible for 2009 regular-sea-

son...re-instated for Emerald Bowl vs. Boston College and sealed 24-13 win with interception...finished career with 127 tackles, 3.5 sacks, 8.5 tackles for loss, four fumble recoveries, one interception and 13 passes defensed...also had 24 career special teams tackles and one blocked field goal...played at Southern California from 2006-10...sociology major.

PERSONAL: Born in San Bernardino, Calif....All-America, All-CIF and All-Citrus Belt League at Colton (Calif.) High...scored 34 touchdowns and recorded 170 tackles, four sacks and three interceptions over final two seasons...played guard and forward on basketball team.

Regular	Season								Pass	Fumbles		Special Teams
Year	Team	G-S	TackAsst.	Total	Sacks-Yds.	IntYds.	Long	TD	Def.	ForRec.	TFL	Tackles
2011	San Diego	7-0	0-0	0	0-0	0-0	Ō	0	0	0-0	0	4
2012	San Diego	10-0	9-5	14	0-0	0-0	0	0	1	1-0	0	7
	Totals	17-0	9-5	14	0-0	0-0	Ω	Ω	1	1-0	Ω	11

Single-game Highs

Tackles - 6 vs. Denver Nov. 18, 2012



JARIUS WYNN

Defensive End 6-3. 285 5th NFL Season 1st with Chargers UFA (Tennessee) - '13 Georgia **Lincoln County HS** Lincolnton. Ga.

In April, the Chargers signed Jarius Wynn, a former Green Bay Packers and Tennessee Titans defensive end.

Wynn began his career in Green Bay in 2009 as a sixthround pick from the University of Georgia. He played three seasons in Green Bay, recording 46 tackles and 4.5 sacks. Wynn spent the 2012 season in Tennessee where he played in seven games, totaling 12 tackles and a pair of sacks.

Wynn's cousin is former NFL running back Garrison Hearst, who was the third overall pick of the Arizona Cardinals in the 1993 NFL Draft. Hearst also played at the University of Georgia. Another cousin, Shedrick Wynn, was a defensive lineman for the Bulldogs from 2000-02.

Wynn was born in Augusta, Georgia, home of the Masters Golf Tournament and he was raised in nearby Lincolnton. His

father, Jesse, owns his own construction company and Jarius helped his father build houses during his summer breaks in high school and college.

Wynn has two sons and a daughter. His youngest son, Jarius, Jr. was born on Feb. 6, 2011, just hours before Wynn took the field for the Packers for their win over the Pittsburgh Steelers in Super Bowl XLV. Wynn spent the night prior to the game in the hospital with his



wife, Martavia, and then played on special teams for the Packers after Jarius was born. Coincidentally, his daughter, Josiah, was born on Jan. 27, 2013, the day of the 2013 Pro Bowl.

Wynn's hobbies include fishing, playing pool and swimming.

TRANSACTION HISTORY: Sixth-round pick (182) by Green Bay, April 26, 2009...signed with Packers, June 16...waived Sept. 4, 2010...re-signed with Green Bay, Sept. 14...waived Aug. 27, 2012...signed with Tennessee, Nov. 7...contract expired March 12, 2013...signed with Chargers, April 3.

2012: Signed with Tennessee prior to Week 10 of season... eight-yard sack of Miami's Matt Moore in first game with Titans, Nov. 11 at Miami...season-high five stops at Houston Dec. 2...sack vs. Andrew Luck Dec. 9 at Indianapolis. 2011: Season-high five stops in first-career start Sept. 18 at Carolina...career-high two sacks, both for eight-yard losses, against Chicago's Jay Cutler Sept. 25. **2010:** Released in final cuts but re-signed after first game of season...helped preserve 28-24 win over Minnesota Oct. 24 with first-career sack late in fourth quarter against Brett Favre...saw limited action against Atlanta in Divisional Playoffs and appeared on special teams in Feb. 6 Super Bowl XLV vs. Pittsburgh. 2009: Deflected punt late in fourth guarter of 48-10 win over Seattle Dec. 27.

COLLEGE: Played junior and senior seasons (2007-08) at Georgia, recording career-high two sacks in final collegiate game, win over Michigan State in Capital One Bowl...tallied 33 tackles and four sacks for Bulldogs...began career at Georgia Military College (2005-06)...second-team National Junior College Athletic Association pick, as well as team captain and defensive MVP as sophomore...33 tackles and four sacks in two seasons with GMC...child and family development major.

PERSONAL: Born in Augusta, Ga...first-team all-state twoway lineman at Lincoln County High School in Lincolnton, Ga....lettered three years in basketball and one in track as a shot put thrower.

Regular	Season								Pass	Fumbles		Special Teams
Year	Team	G-S	TackAsst.	Total	Sacks-Yds.	IntYds.	Long	TD	Def.	ForRec.	TFL	Tackles
2009	Green Bay	11-0	3-2	5	0-0	0-0	0	0	0	0-0	0	0
2010	Green Bay	9-0	4-5	9	1.5-10.5	0-0	0	0	0	0-0	2	0
2011	Green Bay	16-4	17-15	32	3-16	0-0	0	0	0	0-0	3	0
2012	Tennessee	7-0	6-6	12	2-9	0-0	0	0	1	0-0	3	0
	Totals	43-4	30-28	58	6.5-35.5	0-0	0	0	1	0-0	8	0

Single-game Highs


Tackles — 5 (2 times) Last: at Houston Dec. 2, 2009 Sacks — 2 at Chicago Sept. 25, 2011



DRAFT PICKS, UNDRAFTED ROOKIES, FIRST-YEAR PLAYERS & ROSTERS

Melvin Ingram, the Chargers' first pick in the 2012 NFL Draft, tied for second on the team as a rookie with 18 quarterback pressures.

Photo: Mike Nowak



76

D.J. FLUKER

Tackle 6-5, 339 Rookie Draft 1 – '13 Alabama Foley HS Foley, Ala.

The San Diego Chargers used their first-round pick (No. 11 overall) in the 2013 NFL Draft to select former University of Alabama tackle D.J. Fluker.

A cornerstone for the two-time defending BCS Champion Crimson Tide, Fluker started all 27 games at right tackle the last two seasons. A second-team Associated Press All- America and first-team All-Southeastern Conference pick as a junior in 2012, Fluker graded out at 98.6% on his blocking assignments, surrendered only four sacks, and was flagged just two times as Alabama finished the season 13-1 and 7-1 in the SEC. Among his 2012 statistics, Fluker totaled 90 knockdowns, 22 pancakes and 15 touchdown-resulting blocks for an offense that averaged 445.5 yards per game, 31st nationally and fourth in the SEC. The Crimson Tide were even better on the ground, ranking 16th nationally and second in the SEC with 227.5 rushing yards per game.

Fluker left Alabama with a year of eligibility remaining after earning his degree in health studies in Dec. 2012. Since he graduated, Fluker was granted permission to compete in the 2013 Senior Bowl and its week-long practices, which helped raise his stock heading into April's draft.

A New Orleans native, Fluker's family was forced to flee the Bayou when Hurricane Katrina reared her ugly head in 2005. His family moved to Mobile, Alabama before relocating to Biloxi, Mississippi and ultimately Foley, Alabama. Fluker played his sophomore high school season at Mobile's McGill-Toolen Catholic High School as a defensive lineman and his junior year at Biloxi High School. As a senior, he enrolled at Foley, where the coaching staff converted him into an All-America offensive tackle. Highly sought-after by a number of major college programs, Fluker chose Alabama over Auburn, LSU, Oklahoma, Florida, Clemson and Florida State.

TRANSACTION HISTORY: First-round pick by Chargers, (11), April 25, 2013...signed June 6.

COLLEGE: SEC All-Freshman in 2010...started all 13 games at right tackle as a sophomore in 2011 as Crimson Tied ranked 31st in total offense and 16th in rushing offense...recorded 13 touchdown-resulting blocks, 97 knockdowns and 31 pancakes in '11...finished career with 37 games played and 36

starts at right tackle...totaled 245 knockdowns and 34 touchdown-resulting blocks as starter...redshirted in 2009...played at Alabama from 2010-12...health studies degree.

PERSONAL: Born in New Orleans, La....consensus All-America offensive tackle as senior at Foley (Ala.) High School... invited to play in 2009 U.S. Army All-American Bowl.



50

MANTI TE'O

Inside Linebacker 6-1, 241 Rookie Draft 2 – '13 Notre Dame Punahou HS Laie. Hawaii

In the second round of the 2013 NFL Draft, the Chargers made a trade with Arizona, moving up seven spots to No. 38 to select Manti Te'o, runner-up to Texas A&M quarterback Johnny Manziel in voting for the 2012 Heisman Trophy. Te'o captured a host of national awards after leading the Irish to an undefeated regular season and a date with Alabama in the BCS National Championship Game. His award haul included the Walter Camp Player of the Year Award, the Maxwell Award, the Lombardi Trophy, the Bednarik Award, the Nagurski Award, the Butkus Award, the Lott Trophy and the Notre Dame Monogram Club MVP Award after leading

Notre Dame with 113 tackles and seven interceptions, third-most in the nation. A team captain, Te'o was also a consensus All-America both on the football field and inside the classroom.

A native of Laie, Hawaii on the island of Oahu, Te'o burst onto the national scene in 2010 when he led the Irish with 133 tackles as a sophomore. Awards began to pour in a year later after a team-leading 128-tackle junior season that included a career-high five sacks. Teo's seven interceptions in 2012 set a Notre Dame record for linebackers and they were the most by a linebacker in the NCAA since 2000.

TRANSACTION HISTORY: Second-round pick by Chargers (38), April 26, 2013...signed May 13.

COLLEGE: Consensus first-team All-America as senior, including Associated Press, after earning consensus second-team honors as junior...two-time Capital One Academic All-

American and National Scholar-Athlete by National Football Foundation as senior...captured 19 different Player of Week awards during career, including seven FBS Independent Defensive Player of Week Awards, five Lott IMPACT Player of Week Awards and four College Football Performance Aards...Notre Dame Rockne Student-Athlete of Year as junior...finished career with 49 starts in 51 games including

DRAFT PICKS, UNDRAFTED ROOKIES & FIRST-YEAR **PLAYERS**

48-straight to end career, 437 total tackles (third in school history), 34 tackles for loss (11th), 8.5 sacks, seven interceptions, two forced fumbles and two fumble recoveries... played at Notre Dame from 2009-12...graphic design degree.

PERSONAL: Born in Laie, Hawaii...USA Today Defensive Player of Year and Sporting News' High School Athlete of Year as senior 2008 at Punahou High School in Laie, Hawaii... led school to first-ever state title as senior...invited to 2009

Under Armour All-American Game in Orlando, Fla. and Hawaii Prep Classic, featuring all-stars from U.S. mainland vs. Hawaiian all-stars...first-ever recipient of Butkus Award as top prep linebacker in country...Hawaii's Gatorade Player of Year in 2007 and '08...SuperPrep All-America and Far West Defensive Player of Year as senior...2007 Defensive Player of Year and first-team all-state by Honolulu Star-Bulletin and two-time first-team all-state and conference defensive player of year by Honolulu Advertiser.



KEENAN ALLEN

Wide Receiver 6-2. 211 Rookie

Draft 3 - '13 California Northern Guilford HS Greensboro, N.C.

school-record 205 passes, for 2,570 yards (third in school his-

tory) and 17 touchdowns (seventh). It included a career-high 98

Allen's half-brother, Zach Maynard, was his quarterback all

three years at Cal. Maynard had originally enrolled at Buffalo,

but transferred to Cal so that he and Allen could play togeth-

er. In 2011, the two combined for the longest pass play in

school history when they hooked up on a 90-yard score

In addition to his pass-catching totals, Allen averaged 12.0

catches for 1,343 yards as a sophomore in 2011.

In the third round of the 2013 NFL Draft, the Chargers landed former California Golden Bears wide receiver Keenan Allen, a player widely projected as a first or second-round pick before a knee injury late in his junior season.

Unbeknownst to many, Allen was a player who had long been on the radar screen of Chargers General Manager Tom Telesco. Back in 2011, Telesco had attended Cal's game against USC at San Francisco's AT&T Park and he noted that Allen really stuck out that night on a field that was loaded with great players. Allen in fact enjoyed one of the most prolific days of his career that evening against the Trojans, catching a career-best 13 passes for 160 yards.

Allen left school after his junior season having caught a

vards per return as a punt returner and 22.6 yards on kickoffs and he left the Berkeley campus with 3,458 all-purpose

yards in just three seasons.

against the Washington Huskies.

TRANSACTION HISTORY: Third-round pick (76), April 26, 2013...signed May 13.

COLLEGE: Honorable mention All-Pac-12 as junior, thirdteam All-America and first-team All-Pac-12 as sophomore and second-team All-Pac-10 as frosh...2011 Bear Backers MVP Award...four-time recipient of College Football Performer of Week Award, including three times as wide receiver and once as punt returner...Pac-10 Special Teams Player

of Week as freshman vs. Arizona State...played at California from 2010-12...African-American studies major.

PERSONAL: Born in Greensboro, N.C....spent freshman and sophomore seasons at Grimsley (Greensboro) High School... played alongside half-brother and quarterback, Zach Maynard...transferred to Greensboro's North Guilford High as junior and senior...USA Today All-America as senior...all-state as junior...as senior, led squad to 3A Mid-State Conference title.



STEVE WILLIAMS

Cornerback 5-10.185 Rookie

Draft 5 - '13 California **Skyline HS** Dallas. Tex.

Williams' selection (No. 145 overall) in the fifth round of the 2013 NFL Draft marked the second-straight former California Golden Bear picked by the Chargers, following the selection of wide receiver Keenan Allen in the third round.

Williams tossed his hat into the NFL ring after only three seasons at Cal, including a 2012 junior campaign in which he earned honorable mention All-Pac-12 and team MVP honors. His 2012 statistics included career highs in interceptions (three), total passes defensed (13), tackles (80) and tackles for loss (seven).

Williams actually caught the eye of Chargers General Manager Tom Telesco in 2011, when the former Colts Director of Player Personnel had ventured to "The Big Game" in Palo Alto to scout Stanford quarterback Andrew Luck. Early in the game, Williams jumped an out route thrown by Luck, picking off the pass and returning it 45 yards to the Stanford four-yard line. Even though he was just a sophomore, that play stuck in the back of Telesco's mind. Luck, meanwhile, went on to be selected by the Colts with the first overall pick in the 2012 NFL Draft.

TRANSACTION HISTORY: Fifth-round pick (145), April 27, 2013...signed May 13.

COLLEGE: Honorable mention All-Pac-12, Bear Backers MVP on defense and team's Most Valuable Defensive Back as junior...Pac-12 Defensive Player of Week after interception and four pass breakups vs. Washington State in 2012...Bob Simmons Award as Most Valuable Freshman on Defense in 2010...finished career with 150 tackles, six interceptions, nine tackles for loss, 25 pass breakups, 31 total passes defensed, sack and three forced fumbles...redshirted in 2009 ...played at Cal from 2010-12...sociology major.

PERSONAL: Born in Dallas, Tex....two-time second-team Class 5A All-State at Skyline High in Dallas...invited to play in Under Armour All-America All-Star Game following senior campaign...first-team all-district as junior after helping guide squad to 12-2 mark and 5A Region II District 11 title.



58

TOUREK WILLIAMS

Outside Linebacker 6-4. 262 Rookie

Draft 6 - '13 Florida International **Norland HS** Miami. Fla.

The Chargers used their sixth round pick in the 2013 NFL Draft (No. 179) to select Tourek Williams, a three-time All-Sun Belt Conference pick from Florida International.

Williams was twice a second-team all-conference pick, as well as a first-team All-Sun Belt pick following his senior year. As a senior team captain in 2012, he led the Panthers with 6.5 sacks, 14.5 tackles for loss and two forced fumbles. Williams finished his career at FIU second in school history in career sacks (18), yards lost (155), tackles for loss (45.5) and tackle for loss yards (224). The only Panthers player to record more is former Chargers outside linebacker Antwan Barnes.

TRANSACTION HISTORY: Sixth-round pick by Chargers (179), April 27, 2013...signed May 13.

COLLEGE: Invited to play in Texas vs. Nation All-Star Game following senior season...team captain as senior...played defensive end in college, starting 39 games, most in school history by defensive lineman...two-time College Football Performance of Week Awards during 2012 senior season...two sacks and three tackles for loss in 2011 win at Louisville, biggest upset in school history and first-ever win over Big East team...finished career with 50 games played, 152 tackles, 45.4 tackles for loss, 18 sacks, seven passes defensed, two forced fumbles and two blocked kicks...played at Florida International from 2009-12...sport and fitness major.

PERSONAL: Born in Tallahassee, Fla....first-team all-county and all-district defensive lineman at Miami's Norland High.



DRAFT PICKS, UNDRAFTED ROOKIES & FIRST-YEAR

PLAYERS

BRAD SORENSEN

Quarterback 6-5.230 Rookie

Draft 7 - '13 Southern Utah Colton HS Colton. Calif.

The Chargers closed out the 2013 NFL Draft by selecting guarterback Brad Sorenson in the seventh round with the 221st overall selection.

A three-year starter at Southern Utah, Sorenson was a second-team All-Big Sky Conference pick as a senior in the Thunderbirds' first year in the league. Prior to their joining the Big Sky, Sorenson was the Great West Conference's Offensive Player of the Year as a junior in 2011 and a first-team allconference pick as a sophomore and a junior. He passed for over 3,000 yards each of his three seasons in Cedar City, UT, and set numerous school records, including career passing yards (9,445), touchdown passes (61), completions (822).

TRANSACTION HISTORY: Seventh-round pick by Chargers (221), April 27, 2013...signed May 13.

A native of Colton, Calif., Sorenson played at Colton High School with Shareece Wright. In 2009, he redshirted as a freshman at Brigham Young and transferred to San Bernardino (Calif.) Valley College in '10.

Sorenson's family has a long lineage of college athletes. His brother, Daniel, played linebacker at Brigham Young in 2008 and safety from 2011-12. Another brother, Bryan, is a former tight end who played at San Bernardino Valley College. Oldest brother, Trevan, played tight end at UNLV in 1997 and from 2000-02, while brother, Cody, played at the University of Utah from 2004-05. And Sorenson's cousin, Justin, is currently a junior placekicker at BYU.

COLLEGE: FCS Elite Quarterback Award from College Football Performance Awards as senior...participated in 2013 NFLPA Collegiate Bowl...posted three highest single-season season passing yardage totals in school history...eight week-

DRAFT PICKS, UNDRAFTED ROOKIES & FIRST-YEAR PLAYERS

ly College Football Performance Awards and two Great West Player of Week Awards during junior and sophomore seasons (2010-11), including CFPA National Player of Week and Great West Conference Player of Week after 30 of 36 performance for 397 yards with five touchdown passes and rushing TD vs. UC Davis in 2010...played at Southern Utah from 2010-12, completing 822 or 1,254 (65.6 pct.) for 9,445 yards with 61 touchdowns and only 27 interceptions...redshirted at Brigham Young in 2009...first-team All-

Foothill Conference and seven-time Foothill Conference Offensive Player of Week as redshirt freshman at San Bernardino Valley College in 2010...economics major.

PERSONAL: Born in Grand Terrace, Calif....two-time first-team all-league and all-county at Colton (Calif.) High...team captain and team MVP as senior after guiding school to Citrus Belt League title as junior...first-team all-league pick in basket-ball...served LDS Church mission in Malaja, Spain.

UNDRAFTED ROOKIES & FIRST-YEAR PLAYERS



S JAHLEEL ADDAE

5-10, 195 Central Michigan Rookie Free Agent — '13 Riverview HS Valrico, Fla.

TRANSACTION HISTORY: Signed with Chargers May 13.

COLLEGE: Second Team All-MAC as senior, first-team as junior and third-team as sophomore...CMU's co-Defensive Player of Year as senior after winning award outright as junior ...selected to East-West Shrine Game following senior season ...tied for conference lead with four picks as senior and junior ...MAC Defensive Player of Week after Miami (Ohio) game in 2012...played in 51 career games and totaled 302 career tackles, 15 tackles for loss, 3.5 sacks, eight interceptions, 21 passes defensed and three forced fumbles...redshirted in 2008...played at Central Michigan from 2009-12...general management major.

PERSONAL: Born in Tampa, Fla....third-team all-state as senior, second-team all-state as sophomore and two-time all-county running back at Riverview High School in Valrico, Fla.



RB EDWIN BAKER

5-8, 200 Michigan State 1st NFL Season 2nd with Chargers Draft 7B — '12 Oak Park HS Highland Park, Mich.

TRANSACTION HISTORY: Seventh-round pick (250), April 28, 2012...signed four-year deal, May 11...waived Aug. 31... signed to practice squad, Sept. 2...signed to active roster, Dec. 19.

2012: Spent first 15 weeks, including bye, on practice squad... signed to active roster, but inactive, final two games.

COLLEGE: Only sixth sophomore in school history to rush for 1,000 yards (1,201 yards in 2010), en route to earning first-team all-conference honors...*College Football News'* Sophomore All-America second-team pick...team's Danzinger Award for Outstanding Detroit Area Player on offense...four touchdowns vs. Minnesota in '10, third-most in game in school history...finished season with 13 scores, 11th-most in season in school annals...Spartan co-Offensive Player of Week after '10 season opener vs. Western Michigan...Spartan Offensive Player

of Week and National Running Back of Week by College Football Performance Awards after career-best 183-yard game vs. Florida Atlantic...Spartan co-Offensive Player of Week after 147 yards vs. Michigan...46-yard touchdown run vs. Texas Tech in 2009 Alamo Bowl was first of career and Spartans' longest touchdown run in school bowl history...finished career with 2,293 yards (12th in school history) and 19 touchdowns...5.7-yard average ranked seventh in school annals...played at Michigan State from 2009-11...social science major.

PERSONAL: Born in Detroit, Mich....star running back at Oak Park High in Highland Park, Mich....selected to play in 2009 U.S. Army All-American Bowl...ran for 426 yards in game against Royal Oak High.




\top NICK BECTON

6-6, 323 Virginia Tech Rookie Free Agent — '13 New Hanover HS Wilmington, N.C.

TRANSACTION HISTORY: Signed with Chargers May 13.

COLLEGE: First-Team VaSID University Division All-State as senior after starting all 13 games at left tackle...played in 45 career games...redshirted in 2008...played at Virginia Tech from 2009-12...degree in apparel, housing and resource management (residential property management).

PERSONAL: Born in Fayetteville, N.C....Associated Press first-team all-state at New Hanover High School in Wilmington, N.C.



OLB FRANK BELTRE

6-2, 240 Towson Rookie Free Agent — '13 Randolph HS Randolph, N.J.

TRANSACTION HISTORY: Signed with Chargers May 13.

COLLEGE: Third-team Sports Network All-America as senior and first-team All-Colonial Athletic Association as junior and senior...third-team All-CAA as sophomore...2012 co-Winner of Doc Minnegan Award as Most Valuable Player after leading team in sacks (4) and tackles for loss (12)...Towson State Spe-

Continued next page

Frank Beltre, cont.

cial Teams Player of Year as freshman in 2009...finished career with 232 tackles, 38 tackles for loss and 11 sacks...redshirted in 2008...played at Towson from 2009-12...CAA Academic All-Conference selection...sports management major.

PERSONAL: Born in Azua, Dominican Republic...senior team captain and all-conference running back and defensive end at Randolph (N.J.) High School...team captain of track and field team...part of of school-record 4x100 and 4x200 relay teams.



CB GREG BROWN

5-10, 188 Kansas Rookie Free Agent — '13 Cedar Hill HS Cedar Hill, Tex.

TRANSACTION HISTORY: Signed with Chargers May 13.

COLLEGE: Invited to play in Texas vs. Nation All-Star Game following senior season...Special Teams Player of Week after New Mexico State in 2010...Defensive Scout Player of Week leading up to Nebraska contest in 2008...third in Big 12 as senior with 12 pass breakups...started 28 of final 36 games at cornerback, including all 12 as senior...finished career with 169 tackles, five interceptions, 22 passes defensed, two forced fumbles and 2.5 tackles for loss...redshirted in 2008...played at Kansas from 2009-12...psychology major.

PERSONAL: Born in Cedar Hill, Tex....all-district and all-area cornerback as senior at Cedar Hill High School...played on state title team as junior in 2006...lettered in track and field.



S SEAN CATTOUSE

6-2.210 California 1st NFL Sesaon 2nd with Chargers Free Agent – '12 **Hubbard HS** Chicago, III.

TRANSACTION HISTORY: Signed as undrafted rookie, May 14, 2012...placed on "Reserve-Injured" Aug. 31...waived Sept. 6...signed to practice squad, Nov. 28...signed to active roster, Dec. 26.

2012: Saw action on special teams in Dec. 30 season finale vs. Oakland but did not record any statistics.

COLLEGE: Three-time honorable mention All-Pac-10 choice...won Berkeley Breakfast Club Award as Most Outstanding Player in 2010 Big Game vs. Stanford after registering career-best 15 tackles...earned 2009 Stub Allison Award as team's Most Inspirational Player...finished career with 184 tackles, seven interceptions, eight tackles for loss, two sacks and 17 passes defensed...redshirted in 2007...played at California from 2008-11...social welfare major.

PERSONAL: Born in Chicago, Ill....All-Chicago Public Illini-Prairie State, all-state and all-city as senior guarterback at Hubbard High in Chicago....helped take team to state semifinals as junior and Chicago City Title as senior.



TE BEN COTTON




6-5, 256 Nebraska Rookie Free Agent — '13 Ames HS Ames, Iowa

TRANSACTION HISTORY: Signed with Chargers May 13.

COLLEGE: Honorable-Mention All-Big Ten as junior and senior...four-time Academic All-Big Ten (2009-12)...CoSIDA Academic All-District VII as junior...Freshman All-Big 12 by ESPN.com and Sporting News in 2009...Nebraska Scholar-Athlete Honor Roll in Fall 2011 and Spring 2012...four-time member of Big 12 Commissioner's Academic Honor Roll... named to Brook Berringer Citizenship Team in 2010, '11 and '12)...Student-Athlete HERO Leadership Award in 2011... game-winning seven-yard touchdown catch for 29-28 win vs. Northwestern as senior...started 39 of 53 games played, including 38 of last 39...caught 40 passes for 505 yards and three scores...redshirted in 2008...played at Nebraska from 2009-12...earned business degree and enrolled in graduate school for business with 3.5 grade point average...younger brothers, Jake (offensive lineman) and Sam (tight end) were teammates at Nebraska and father father, Barney, played for Cornhuskers from 1975-78.

PERSONAL: Born in St. Cloud, Minn....first-team Elite All-State from Des Moines Register as senior at Ames (Iowa) High School...second-team all-conference as sophomore... played tight end and defensive end...started two years in basketball and qualified for state track and field championships in discus...honorable mention all-conference pitcher and centerfielder in baseball.



CB MARCUS CROMARTIE

6-0, 195 Wisconsin Rookie Free Agent - '13 Timberview HS Mansfield, Tex.

TRANSACTION HISTORY: Signed with Chargers May 13.

COLLEGE: Honorable mention All-Big Ten in 2012...returned first-career interception 29 yards for touchdown and broke up two passes in 2012 Big Ten Championship Game win vs. Nebraska to send Badgers to Rose Bowl...finished career with 113 tackles and 16 passes defensed...redshirted in 2008...played at Wisconsin from 2009-12...agricultural business maior.

PERSONAL: Born in Yuma, Arizona...first-team all-district and all-area, as well as team captain as senior at Timberview High School in Mansfield, Tex....second-team all-district as junior... played freshman year at Ben Franklin High School in New Orleans and didn't play as sophomore after family was displaced by Hurricane Katrina...two-year captain of track and field team at Timberview...set school record in 200 meters (21.77)...cousin is former Chargers cornerback Antonio Cromartie.

DRAFT PICKS, UNDRAFTEE ROOKIES & FIRST-YEAR PLAYERS



WR **DAN DePALMA**

5-11, 192 West Chester (Pa.) 1st NFL Season 1st with Chargers Free Agent – '13 Verona HS Verona, N.J.

TRANSACTION HISTORY: Signed with New York Jets as undrafted rookie, July 27, 2011...waived Sept. 3...signed to New York Giants' practice squad, Sept. 7...re-signed with Giants, Feb. 8, 2012...waived Aug. 31...re-signed to Giants' practice squad, Nov. 22...contract expired Jan. 7, 2013... signed with Chargers, April 9.

2012: Spent final six weeks of season on New York Giants' practice squad. **2011:** Spent entire season on Giants' practice squad.

COLLEGE: First-team All-Pennsylvania State Athletic Conference East and team captain as senior...second-team all-conference as junior...caught 95 passes for 1,794 yards and 18 touchdowns over junior and senior seasons...23 tackles and four interceptions as sophomore defensive back, including 40-yard touchdown and 96-yard returns...picked off pass vs. California (Pa.) in PSAC championship game...spent 2008-10 seasons at Western Carolina after playing at Shepherd University as freshman in 2007...exercise science major.

PERSONAL: Born in Verona, N.J....first-team all-state and all-county wide receiver and defensive back at Verona High.



CB GREG GATSON

5-11, 165 Arkansas 1st NFL Season 2nd with Chargers Free Agent – '12 Germantown HS Memphis, Tenn.

TRANSACTION HISTORY: Signed three-year contract, May 14, 2012...waived Aug. 31...signed to practice squad, Sept. 2 ...signed to active roster, Sept. 15...waived Sept. 17...resigned to practice squad, Sept. 19...signed to active roster, Sept. 22...waived Sept. 24...re-signed to practice squad, Sept. 26...signed to active roster, Dec. 26.

2012: Saw reserve action Week 2 vs. Tennessee and Week 3 vs. Atlanta but did not record any statistics...inactive for season finale vs. Oakland...spent rest of season on practice squad.

COLLEGE: Finished career with nine starts in 33 games played, collecting 52 tackles and two sacks...career-high eight stops and interception in 2011 win over 14th-ranked Texas A&M...redshirted in 2008...played at Arkansas in 2007 and from 2009-11...sociology major.

PERSONAL: Born in Dallas, Texas...All-Memphis and all-conference honors at Germantown High in Memphis...played wide receiver, cornerback and safety...selected to play in AutoZone Liberty Bowl High School All-Star Game...father, Greq, Sr., played at Arkansas from 1982-85.




DT KWAME GEATHERS

6-6, 335 Georgia Rookie Free Agent — '13 Carvers Bay HS Georgetown, S.C.

TRANSACTION HISTORY: Signed with Chargers May 13.

COLLEGE: Team's Defensive MVP at conclusion of 2011 spring practice...SEC All-Freshman in 2010...Outstanding Scout Team Award for Defense in 2009...Fall '09 Athletic Director's Honor Roll...played 34 games in three seasons and finished career with 61 tackles, 6.5 tackles for loss, 10 quarterback pressures and one sack...redshirted in 2009...played at Georgia from 2010-12...housing major.

PERSONAL: Born in Georgetown, S.C....named MVP of Offense-Defense All-America Bowl after senior season at Carvers Bay High School in Georgetown...SuperPrep All-America and second-team all-state as senior...teams won LowerState championships during sophomore and junior seasons...finished fifth at state track and field championships in shot put as junior...brother, Robert , played at Georgia from 2001-03 and currently plays for Cincinnati Bengals... older brother, Clifton, played at South Carolina...father, Robert, Sr., played at South Carolina and was picked by Buffalo in third round of 1981 NFL Draft...uncle, James "Jumpy" Geathers, played at Wichita State and spent 13 seasons in the NFL with New Orleans, Washington, Atlanta and Denver...cousin, Jeremy Geathers played at UNLV.



DE LOGAN HARRELL

6-2, 280
Fresno State
1st NFL Season
2nd with Chargers
Free Agent – '12
Santa Margarita HS
Santa Margarita, Calif.

TRANSACTION HISTORY: Signed three-year contract, May 14, 2012...waived Aug. 31...re-signed to practice squad, Sept. 2...waived Oct. 29...re-signed to practice squad, Nov. 6... waived Nov. 20...re-signed to practice squad, Dec. 14...resigned with Chargers, Dec. 31.

2012: Spent 12 total weeks on Chargers' practice squad, including Weeks 1-7 and 15-17.

COLLEGE: Two-time first-team All-Western Athletic Conference...College Football Performance Awards National Defensive Lineman of Week after career-high 11 tackles, including 4.5 for loss, vs. North Dakota in 2011...National Defensive Player of Week after 3.5 sacks and forced fumble vs. Cincinnati in Sept. 2010...Two-time WAC Defensive Player of Week ...ranks eighth in school history with 18.5 career sacks...17 tackles for loss as senior were third-most in school history...played in 51 career games with 28 starts, including 27-straight to cap career...nation's fifth-most tackles for loss and seventh-most sacks in 2010 among non-seniors...finished career with 148 tackles, 34.5 tackles for loss, 18.5 sacks, 10 passes defensed and four forced fumbles...played at Fresno State from 2008-11...communications major.

Continued next page



2013 MEDIA GUIDE

PERSONAL: Born in Newport Beach, Calif....set school record for defensive linemen with 179 career tackles at Santa Margarita (Calif.) High...two-time all-state and All-Trinity League selection...invited to play in Southern California Bowl All-Star Game as senior...father, Robert, played at University of Florida from 1969-72 and was named to SEC All-Freshman team... godfather is former Los Angeles Rams and NFL Hall of Fame lineman Jack Youngblood...brother, Keller, played football at Colorado State and brother, Austin, played water polo at Arizona...likes surfing and playing rockabilly upright bass, banjo and bagpipes.



QB/MIKE HERMANN

6-5, 250 Rensselaer Polytechnic Inst. Rookie Free Agent — '13 Hilton Head Prep HS Hilton Head. S.C.

TRANSACTION HISTORY: Signed with Chargers May 13.

COLLEGE: Liberty League Offensive Player of Year and first-team all-league as junior and senior...honorable mention as sophomore...team's player of year as senior and offensive MVP as junior...D3Football.com All-Region third-team as junior and senior...Beyond Sports Network honorable mention All-America as senior...five-time Liberty League Offensive Player of Week, including twice as senior...four-time league rookie of week as freshman in 2009...finished career completing 619 of 1,078 (57.4%) for 7,177 yards with 57 touchdowns and 31 interceptions...rushed 435 times for 1,935 yards and 29 scores, including 15 rushing touchdowns as a junior in 2011...played at RPI from 2009-12...business and management major.

PERSONAL: Born in Sydney, Australia...South Carolina Independent School Association Player of Year at Hilton Head Prp High School in Hilton Head, S.C....team captain also lettered in baseball and basketball...enrolled at Avon Old Farms Prep School in 2008 and earned All-New England honors in football...father, Roy, played Australian Rules Football...mother, Diane Brooking, was from New Zealand and died before he was two.



RB MICHAEL HILL

5-10, 209 Missouri Western Rookie Free Agent — '13 Central HS St. Joseph, Mo.

TRANSACTION HISTORY: Signed with Chargers May 13.

COLLEGE: School's all-time rushing leader, finished career with 4,969 yards on 828 carries (6.0 avg.) and 35 touch-downs...First-Team Associated Press Little-America and Daktronics All-Ameria as senior after leading nation with 2,168 rushing yards...also first-team Daktronics Super Region Three as senior and second-team Region Four as junior...first-team Beyond Sport College Network All-America as senior and honorable mention as junior...Offensive Player of Year and

first-team All-Mid-America Intercollegiate Athletic Conference...D2Football.com Offensive Player of Year and first-team All-America...Offensive MVP of first-ever Raycom College Football All-Star Classic in 2012...runner-up in voting for 2012 Harlon Hill Trophy as top player in NCAA Division II...First-team All-MIAA as junior and honorable mention as sophomore...MIAA Offensive Player of Week (Oct. 30, 2011)...also caught 93 passes for 882 yards and nine scores during career...redshirted in 2008...played at Missouri Western from 2009-12...physical education major.

PERSONAL: Born in St. Joseph, Missouri...Hustler of Year, all-state, all-city, all-conference and all-district running back and linebacker at Central High School in St. Joseph.



DT BYRON JERIDEAU

6-1, 334 South Carolina Rookie Free Agent — '13 Colleton County HS Walterboro, S.C.

TRANSACTION HISTORY: Signed with Chargers May 13.

COLLEGE: Invited to play in NFLPA Collegiate Bowl following senior season...winner of team's 2012 Outstanding Weight Room Award...played three seasons at South Carolina (2010-12) totaling 56 tackles, nine tackles for loss and six sacks...tallied 70 tackles, 16 tackles for loss and 4.5 sacks as redshirt freshman at Fort Scott (Kan.) Community College...squad ranked second in nation among community colleges and lost in national semifinals to Blinn (Tex.) College...redshirted as freshman at Fort Scott in 2008...earned degree in criminal justice.

PERSONAL: Born in Green Pond, S.C...prepped at Colleton County High School in Walterboro, S.C.



CB/ JOSH JOHNSON

5-10, 199 Purdue Rookie Free Agent — '13 Pasco HS Dade City, Fla.

TRANSACTION HISTORY: Signed with Chargers May 13.

COLLEGE: Second-team All-Big Ten by media as senior and honorable mention by league's coaches...invited to play in East-West Shrine Game...Academic All-Big Ten in 2010 and '11...finished career with 182 tackles, six interceptions, 37 passes defensed, including team-leading 19 as senior and 11 as junior, and 7.5 tackles for loss...played in 49 career games, including starts in final 36 straight...played at Purdue from 2009-12...organizational leadership and supervision major.

PERSONAL: Born in Dade City, Fla....first-team All-Sun Coast and All-Sunshine Athletic Conference as senior at Pasco High School in Dade City, Fla....also first-team All-Pasco County by *Tampa Tribune* and All-North Sun Coast by *St. Petersburg Times*...as baseball player, named one of top 100 junior prospects in nation after leading Tampa Bay area in home runs.

PLAYERS



P/RICHARD KENT

6-1, 199 Vanderbilt Rookie Free Agent — '13 Walton HS Marietta, Ga.

TRANSACTION HISTORY: Signed with Chargers May 13.

COLLEGE: Second Team All-SEC as senior in 2012...SEC Co-Specialist of Week (Oct. 6, 2012) after punting six times for 45.2 average with two inside 20 at Missouri...Ray Guy Award semifinalist in 2012 as top punter in nation...three-time SEC Academic Honor Roll...hit 53 career punts of 50 yards or longer...team-record and nation leading 84 punts as sophomore in 2010, while earning three of team's specialist of week honors...finished career with 42.9 average, third-highest in school history...punted 207 times for 8,882 yards with 72 punts inside 20 and only 13 touchbacks...opponents fair caught 49 of his 207 punts...career-long was 67 yards...red-shirted in 2008...played at Vanderbilt from 2009-12 but only punted from 2010-12...graduated as double major with degrees in Spanish and corporate strategy and management.

PERSONAL: Born in Ft. Worth, Texas...member of 2007 Cobb All-Star Team following senior season at Walton High School in Marietta, Ga....launched career-long 65-yard punt in state 5A semifinals at Georgia Dome...also lettered in soccer and track and field...named Scholar-Athlete in 2008 by Marietta Daily Journal...AP Scholar with honors, National Honor Society and National Spanish Honor Society recipient...played cello in school's orchestra...brother, William, competed as thrower for track and field team at U.S. Air Force Academy.




DE JAMARKUS McFARLAND

6-2, 305 Oklahoma Rookie Free Agent — '13 Lufkin HS Lufkin, Tex.

TRANSACTION HISTORY: Signed with Chargers May 13.

COLLEGE: Three-time first-team Academic All-Big 12 (2010-12)...Freshman All-Big 12 by ESPN.com in 2009...finished career with 22 starts in 47 games played, 81 total tackles, 17 tackles for loss, 7.5 sacks and one interception...played at Oklahoma from 2009-12...human relations major.

PERSONAL: Born in Lufkin, Tex....Parade All-America and second-team all-state at Lufkin High School...Academic All-State selection...invited to play in Army All-American All-Star Game.



ILB DANIEL MOLLS

6-0, 238 Toledo Rookie Free Agent — '13 Padua Franciscan HS Parma, Ohio

TRANSACTION HISTORY: Signed with Chargers May 13.

COLLEGE: First-team All-Mid-American Conference as senior after leading nation with 166 tackles...third-team allconference as junior...first-team Academic All-America in 2012 and three-time Academic All-MAC (2010-12)...2012 Jim Nicholson Award as Team's Outstanding Player...invited to play in Texas vs. Nation All-Star Game following senior season...Capital One Academic All-America and Academic All-District 5 in 2012...MAC West Defensive Player of Week and honorable mention National Linebacker of Week by College Football Performance Awards after 11 tackles, two interceptions and key sack late in 20-13 win vs. Ohio Sept. 11, 2010...finished career with 33 starts in 45 games played with 422 total tackles, 21.5 tackles for loss, 7.5 sacks, seven interceptions and nine passes broken up...played at Toledo from 2009-12...carried 3.61 grade point average as exercise science major.

PERSONAL: Born in Parma, Ohio...two-time first-team Division II all-state and three-time all-district inside linebacker at Padua Franciscan High School in Parma...Division II co-Defensive Player of Year as junior...father, Andrew, played defensive back at Kentucky in early 1980s...sister, Carly, plays volleball at Toledo.



DE **BRANDON MOORE**

6-5, 317 Texas Rookie Free Agent — '13 Carver HS Montgomery, Ala.

TRANSACTION HISTORY: Signed with Chargers May 13.

COLLEGE: Coaching staff Defensive Player of Game vs. Oklahoma (Oct. 13, 2012)...first-team All-State North Mississippi Association of Community and Junior Colleges at East Mississippi Community College as sophomore in 2011...played in four games as freshman at Alabama in 2010, totaling six tackles...spent sophomore season ast EMCC, recording 41 tackles, three sacks, four tackles for loss and nine quarterback pressures...helped squad to 12-0 mark and National Junior College Athletic Association National Championship... started five of 12 games played as junior at Texas in 2012, totaling 18 stops, eight tackles for loss, two sacks and six pressures...red-shirted at Alabama in 2009...criminal justice major.

PERSONAL: Born in Montgomery, Ala....Pittsburgh, Pa....All-America and all-state as senior two-way lineman at Carver High School in Montgomery...lettered in basketball.





CB KENNY OKORO

6-0, 195 Wake Forest Rookie Free Agent — '13 Dudley HS Greensboro, N.C.

TRANSACTION HISTORY: Signed with Chargers May 13.

COLLEGE: Second-team Freshman All-America by *College Football News*, ACC All-Freshman team by *Sporting News* and honorable mention All-ACC in 2009 after leading team with three interceptions and 11 pass breakups...was second in ACC with 14 total passes defensed...finished career with 168 tackles, eight interceptions, 30 passes defensed and 4.5 tackles for loss...redshirted in 2008...played at Wake Forest from 2009-12...health and exercise science major.

PERSONAL: Born in Greensboro, N.C....*Greensboro News and Record* Area Player of Year as senior at Dudley High... helped school to 3-AA state title as senior...honor roll student all four years...as college senior, went by given Nigerian name Chibuikem (pronounced CHIBY-kem)...parents are descendants from Nigeria and translated, name means "God is my strength."



T RANDY RICHARDS

6-3, 303 Missouri State Rookie Free Agent — '13 Royal Palm Beach HS Royal Palm Beach, Fla.

TRANSACTION HISTORY: Signed with Chargers May 13.

COLLEGE: Third-team Associated Press All-America, American Football Coaches Association All-America, second-team All-Missouri Valley Football Conference, Missouri State Offensive Lineman of Year and co-team captain as senior in 2012...three-time Missouri State Offensive Lineman of Week...Offensive Lineman of Year at College of Sequoias as sophomore in 2010...started 22 of 22 games at right tackle at Missouri State during 2011-12 seasons...media production major.

PERSONAL: Born in Kingston, Jamaica...third-team all-state as junior at Royal Palm Beach (Fla.) High School...all-county as senior...also wrestled and played basketball.




TE DAVID ROLF

6-3, 257 Utah Rookie Free Agent — '13 Piqua HS Piqua, Ohio

TRANSACTION HISTORY: Signed with Chargers May 13.

COLLEGE: Converted tight end began career as defensive end at Michigan State...Spartan Special Teams Player of Week after 2008 contest vs. Northwestern...played two seasons at Michigan State, tallying 17 tackles and 1.5 tackles for loss...redshirted in 2010 as transfer to Utah and made conversion to tight end...caught 13 passes for 143 yards...brother, Pete, played football at Ball State and Weber State...cousin, Percy Taumoelau, also played at Utah...played at Michigan State from 2008-09 and Utah from 2011-12...sociology major.

PERSONAL: Born in Salt Lake City, Utah...Associated Press Division II first-team all-state, Southwest Ohio and conference defensive player of year and first-team all-district as senior at Piqua (Ohio) High School...team captain...second-team all-state as junior...lettered three years in basketball.



DE **DAMIK SCAFE**

6-2, 300
Boston College
1st NFL Season
3rd with Chargers
Free Agent – '11
Windsor HS
Windsor, Conn.

TRANSACTION HISTORY: Signed three-year contract, July 28, 2011...placed on "Reserve-Injured," Sept. 3...waived Sept. 8 ...re-signed to practice squad, Dec. 7...signed one-year deal, Jan. 3, 2012...waived Aug. 31...re-signed to practice squad, Sept. 2...signed to active roster, Dec. 19.

2012: Spent first 14 games on practice squad...NFL debut Dec. 23 at New York Jets and appeared in final two games as sub, registering one quarterback hit. **2011:** Began season on "Reserve-Injured" and spent final four weeks on practice squad.

COLLEGE: Third on team as senior in sacks (4.0) and tackles for loss (9.0)...finished career with 87 tackles, six sacks, 20.5 tackles for loss and two forced fumbles...redshirted in 2006...played at Boston College from 2006-10...studied in college of arts and sciences.

PERSONAL: Born in Hartford, Conn...all-state defensive lineman at Windsor (Conn.) High...selected to play in Max Emfinger's All-American Bowl Game in 2006...two-time all-conference pick...also lettered in lacrosse.

DRAFT PICKS, UNDRAFTED ROOKIES & FIRST-YEAR



WR LUKE TASKER

5-11, 190 Cornell Rookie Free Agent — '13 St. Francis HS Athol Springs, N.Y.

TRANSACTION HISTORY: Signed with Chargers May 13.

COLLEGE: First-team All-Ivy League and third-team FCS All-America by Beyond Sports Network as senior after school-record 1,207-yard season...second in school history with 2,482 career receiving yards...Ivy League Offensive Player of Week after 11-catch effort for school-record 280 yards and touchdown Oct. 13 vs. Monmouth...honorable mention All-Ivy League as junior and special teams captain...played in 40 career games, catching 171 passes for 2,482 yards (14.5 avg) with 13 touchdowns...also rushed 13 times for 66 yards and three scores...41 career punt returns for 253 yards and eight kickoff returns for 240 yards...played at Cornell from 2009-12...studied agriculture and life sciences.

PERSONAL: Born in Buffalo, N.Y....first-team all-state as senior and two-time first-team All-Western New York at St. Francis High School in Athol Springs, N.Y....two-year team captain and winner of Ron Pitts Outstanding Defensive Back Award...three-time all-league choice...Academic Player of Year as senior and member of Western New York All-Academic Team...fourth-team all-state as junior...father, Steve, was seven-time Pro Bowl selection as special teams standout for Buffalo Bills (1986-97) and played in four consecutive Super Bowls (XXV-XXVIII)...spent 1985 season with Houston Oilers...currently works as analyst for NFL on CBS.



TF DALLAS WALKER

6-6, 235 Western Michigan Rookie Free Agent – '13 Madison-Ridgeland Academy Madison, Miss.

TRANSACTION HISTORY: Signed with Chargers April 15, 2013.

COLLEGE: Played three seasons at Western Michigan, playing in 32 games with four starts...caught 16 passes for 102 yards and four touchdowns...spent 2007 redshirt year at Memphis...played quarterback and wide receiver for Georgia Military College in 2008 and spent 2009-11 seasons at WMU...business major.

PERSONAL: Born in Memphis, Tenn....all-state as senior and three-time all-conference and all-metro quarterback at Madison-Ridgeland (Miss.) Academy...won AAA state championship for football in 2004...invited to 2006 Mississippi All-Star Game and 2006 Army All-American Combine...secondteam all-conference pick in basketball as junior, won AAA state titles on hardwood as sophomore and senior.




OLB DEVAN WALKER

6-2, 240 Southeastern Louisiana Rookie Free Agent — '13 Catholic HS Baton Rouge, La.

TRANSACTION HISTORY: Signed with Chargers May 13.

COLLEGE: Second-team All-Southland Conference as senior and invited to play in Texas vs. Nation All-Star Game...played in 42 games with 36 career starts...tallied 168 career tackles, 38 tackles for loss, 15 sacks and two forced fumbles...third in school history for tackles for loss and sacks...redshirted in 2008...played defensive end from 2009-11 and linebacker in 2012...industrial technology major.

PERSONAL: Born in Mountain View, Calif....all-state, all-district and all-metro defensive end at Catholic High School in Baton Rouge, La....also lettered as power forward in basketball.



RB **FOZZY WHITTAKER**

5-10, 202 Texas 1st NFL Season 1st with Chargers Free Agent – '13 Pearland HS Houston, Tex.

TRANSACTION HISTORY: Signed to Arizona's practice squad, Dec. 18, 2012...re-signed with Cardinals, Feb. 4, 2013... waived March 11...claimed by Chargers, March 12.

2012: Spent final two weeks of season on Arizona's practice squad.

COLLEGE: First-team All-Big 12 kick returner by league's coaches as senior in 2011...honorable mention All-Big 12 by by Associated Press and second-team all-conference by Kansas City Star and Fort Worth Star-Telegram...honorable mention 2011 Big 12 Special Teams Player of Year by league's coaches...three-time first-team Academic All-Big 12 (2009-11) and six-time member of school's Athletics Director's Honor Roll...2010 Arthur Ashe Award recipient, which is national award for minority student-athletes...school records for career kickoff return touchdowns (two, tied), longest kickoff return (100 yards), most return yards in game (252) and highest single-game return average (42.0)...2011 Big 12 Fall Community of Champions award, school's George "Hook" McCullough MVP Award, Darrell K. Royal Most Valuable Offensive Player Award, Coca-Cola "Solid Citizen" Service Award, Roy Williams-Joe Jamail Leadership Award and Team Captains Award...College Football Performance Awards after back-to-back 100-yard kickoff return touchdowns vs. Oklahoma and Oklahoma State...team captain and school's D.X. Bible Most Spirited Team Award as junior in 2010...finished career with 263 rushes for 1,233 yards and 12 touchdowns...redshirted in 2007...played at Texas from 2008-11...ran opening leg of 4x100 meter relay for Longhorns at 2010 Big 12 Championships...degree in corporate communication and working toward master's in general kinesiology.

PERSONAL: Born in Houston, Texas...All-America, all-state and three-time first-team Academic-All-District at Pearland High in Houston...invited to 2007 East Meets West All-America game...finished career sixth in state history with 5,717

yards, along with 51 touchdowns...District 24-5A MVP as junior and senior and Brazoria County MVP as senior after

leading school to state I-5A semifinals, capping off 2,744-yard, 24-touchdown season...first-team all-district and Brazoria County Newcomer of Year as sophomore...lettered twice in track and field...cousin, Jerry Hatter, played football at Grambling.



WR MIKE WILLIE

6-2, 220 Arizona State 1st NFL Season 2nd with Chargers Free Agent – '12 Wilson HS Long Beach, Calif.

TRANSACTION HISTORY: Signed three-year contract, May 14, 2012...waived Aug. 31...re-signed to practice squad, Sept. 2...signed to active roster, Dec. 19.

2012: Spent first 14 games on practice squad...signed to active roster but inactive for final two games.

COLLEGE: Caught 72 passes for 897 yards and nine touchdowns in two seasons (2010-11) at Arizona State...second-

team all-conference as sophomore at Cerritos (Calif.) College...invited to play in 2009 Triumphant Sports Junior College All-American Game in Chandler, Ariz....caught 76 passes for 1,106 yards and four scores at Cerritos from 2008-

09...sociology and communication major.

PERSONAL: Born in Compton, Calif....two-time All-CIF and All-Moore League at Wilson High in Long Beach, Calif.

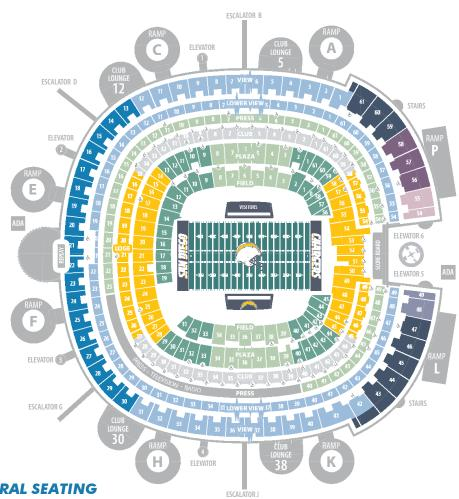
2013 NUMERICAL ROSTER

No.	Name	Pos.						
1	Richard Kent	Р	37	Jahleel Addae	S	70	Max Starks	Т
2	Luke Tasker	WR	38	Marcus Gilchrist	CB-S	71	Logan Harrell	DE
3	Deon Butler	WR	39	Danny Woodhead	RB	72	Stephen Schilling	G-T
4	Brad Sorensen	QB	40	Sean Cattouse	S	73	Brandon Moore	DE
5	Mike Scifres	Р	41	Cornelius Brown	CB	74	Rich Ohrnberger	C-G
6	Charlie Whitehurst	QB	43	Greg Brown	CB	75	Damik Scafe	DE
7	Mike Hermann	QB	44	Chris Gronkowski	FB	76	D.J. Fluker	T
9	Nick Novak	K	45	Kenny Okoro	CB	77	King Dunlap	T
10	Mike Willie	WR	46	Frank Beltre	OLB	78	Chad Rinehart	G
11	Eddie Royal	WR-KR	47	Mike Windt	LS	79	Mike Harris	T
12	Robert Meachem	WR	48	Devan Walker	OLB	80	Malcom Floyd	WR
13	Keenan Allen	WR	49	Daniel Molls	ILB	81	Dallas Walker	TE
15	Richard Goodman	WR-KR	50	Manti Te'o	ILB	82	Dan DePalma	WR
17	Philip Rivers	QB	51	D.J. Smith	ILB	83	John Phillips	TE
20	Edwin Baker	RB	52	Larry English	OLB	84	Danario Alexander	WR
22	Derek Cox	CB	53	Phillip Dillard	ILB	85	Antonio Gates	TE
23	Ronnie Brown	RB	54	Melvin Ingram	OLB	86	Vincent Brown	WR
24	Ryan Mathews	RB	56	Donald Butler	ILB	87	Ben Cotton	TE
25	Darrell Stuckey	S	57	Jonas Mouton	ILB	88	David Rolf	TE
26	Johnny Patrick	CB	58	Tourek Williams	OLB	89	Ladarius Green	TE
27	Steve Williams	CB	59	Andrew Gachkar	ILB	90	Thomas Keiser	OLB
28	Brandon Taylor	SS	60	David Molk	C	91	Kendall Reyes	DE
29	Shareece Wright	CB	61	Nick Hardwick	C	92	Cam Thomas	DT
30	Michael Hill	RB	62	Brandyn Dombrowski	G	93	Dwight Freeney	OLB
31	Greg Gatson	CB	63	Johnnie Troutman	G	94	Corey Liuget	DE
32	Eric Weddle	FS	64	Colin Baxter	C	95	Kwame Geathers	DT
33	Le'Ron McClain	FB	65	Randy Richards	T	96	Jarret Johnson	OLB
34	Fozzy Whittaker	RB	66	Jeromey Clary	G-T	97	Bront Bird	ILB
35	Marcus Cromartie	CB	67	Nick Becton	Т	98	Jamarkus McFarland	DE
36	Josh Johnson	CB	68	Byron Jerideau	DT	99	Jarius Wynn	DE

2013 ALPHABETICAL ROSTER

		B 11:	101.		_	C !!		
No. 37	Name Addae, Jahleel	Pos. Ht. S 5-10	Wt. 195	Age 23	Exp.	College Central Michigan	High School Riverview	Hometown Valrico, Fla.
84	Alexander, Danario	WR 6-5	217	24	4	Missouri	Marlin	Marlin, Tex.
13 20	Allen, Keenan Baker, Edwin	WR 6-2 RB 5-8	211 200	21 22	R 1	California Michigan State	Northern Guilford Oak Park	Greensboro, N.C. Highland Park, Mich.
64	Baxter, Colin	C 6-3	310	25	2	Arizona	Peninsula	Rolling Hills, Calif.
67	Becton, Nick	T 6-6 OLB 6-2	323 240	23 23	R R	Virginia Tech	New Hanover	Wilmington, N.C.
	Beltre, Frank Bird, Bront	ILB 6-4	250	24	2	Towson Texas Tech	Randolph Permian	Randolph, N.J. Odessa, Tex.
41	Brown, Cornelius	CB 5-11	198	25	2	Texas-El Paso	Forest Brook	Houston, Tex.
43 23		CB 5-10 RB 6-0	188 223	23 31	R 9	Kansas Auburn	Cedar Hill Cartersville	Cedar Hill, Tex. Cartersville, Ga.
86	Brown, Vincent	WR 5-11	190	24	3	San Diego State		icho Cucamonga, Ćalif.
3 56	Butler, Deon Butler, Donald	WR 5-10 ILB 6-1	182 242	27 24	4	Penn State Washington	Hylton Del Campo	Woodbridge, Va. Fair Oaks, Calif.
40	Cattouse, Sean	S 6-2	210	24	1	California	Hubbard	Chicago, III.
	Clary, Jeromey	G-T 6-6	320	29	7	Kansas State	Mansfield	Mansfield, Tex.
87 22	Cotton, Ben Cox, Derek	TE 6-5 CB 6-1	256 195	24 26	R 5	Nebraska William & Mary	Ames Rose	Ames, Iowa Greenville, N.C.
35	Cromartie, Marcus	CB 6-0	195	22	R	Wisconsin	Timberview	Mansfield, Tex.
82	DePalma, Dan	WR 5-11 ILB 6-2	192	23	1	West Chester (Pa.)	Verona	Verona, N.J.
53 62		ILB 6-2 G 6-5	250 323	26 28	4	Nebraska San Diego State	Jenks Green Valley	Jenks, Okla. Las Vegas, Nev.
77	Dunlap, King	T 6-9	330	27	6	Auburn	Brentwood Academy	Brentwood, Tenn.
52 80	English, Larry Floyd, Malcom	OLB 6-2 WR 6-5	255 225	27 31	5 8	Northern Illinois Wyoming	Marmion Military Academy River City	Aurora, III. Sacramento, Calif.
	Fluker, D.J.	T 6-5	339	22	R	Alabama	Foley	Foley, Ala.
93	Freeney, Dwight	OLB 6-1	268	33	12	Syracuse	Bloomfield	Bloomfield, Conn.
59 85	Gachkar, Andrew Gates, Antonio	ILB 6-3 TE 6-4	240 255	24 33	3 11	Missouri Kent State	Blue Valley West Central	Overland Park, Kan. Detroit. Mich.
31	Gatson, Greg	CB 5-11	165	24	1	Arkansas	Germantown	Memphis, Tenn.
95 38	Geathers, Kwame Gilchrist, Marcus	DT 6-6 CB-S 5-10	335 198	22 24	R 3	Georgia Clemson	Carvers Bay Andrews	Georgetown, S.C. High Point, N.C.
15	Goodman, Richard	WR-KR 6-0	192	26	3	Florida State	St. Thomas Aguinas	Ft. Lauderdale, Fla.
89	Green, Ladarius	TE 6-6	240	23	2	Louisiana-Lafayette	Booker T. Washington	Pensacola, Fla.
44 61	Gronkowski, Chris Hardwick, Nick	FB 6-2 C 6-4	245 305	26 31	4 10	Arizona Purdue	Williamsville Lawrence North	Williamsville, N.Y. Indianapolis, Ind.
71	Harrell, Logan	DE 6-2	280	23	1	Fresno State		Santa Margarita, Calif.
79 7	Harris, Mike	T 6-5 OB 6-5	318 250	24 23	2 R	UCLA Deposed per Delute choic	Duarte	Duarte, Calif.
30	Hermann, Mike Hill, Michael	RB 5-10	209	23	R	Rensselaer Polytechnic Missouri Western	Hilton Head Prep Central	Hilton Head, S.C. St. Joseph, Mo.
54	Ingram, Melvin	OLB 6-2	265	24	2	South Carolina	Richmond County	Rockingham, N.C.
68 96	Jerideau, Byron Johnson, Jarret	DT 6-1 OLB 6-3	334 260	24 31	R 11	South Carolina Alabama	Colleton County Chiefland	Walterboro, S.C. Chiefland, Fla.
36	Johnson, Josh	CB 5-10	199	22	R	Purdue	Pasco	Dade City, Fla.
90 1	Keiser, Thomas	OLB 6-4 P 6-1	260 199	24 23	3 R	Stanford	North Allegheny	Wexford, Pa.
94	Kent, Richard Liuget, Corey	P 6-1 DE 6-2	300	23	3	Vanderbilt Illinois	Walton Hialeah	Marietta, Ga. Miami, Fla.
24	Mathews, Ryan	RB 6-0	220	25	4	Fresno State	West	Bakersfield, Calif.
33 98	McClain, Le'Ron McFarland, Jamarkus	FB 6-0 DE 6-2	260 305	28 22	7 R	Alabama Oklahoma	Tuscaloosa County Lufkin	Northport, Ala. Lufkin, Tex.
12		WR 6-2	215	28	7	Tennessee	Washington	Tulsa, Okla.
60 49	Molk, David	C 6-1 ILB 6-0	300 238	24 22	2 R	Michigan	Lemont Township Padua Franciscan	Lemont, III.
73	Molls, Daniel Moore, Brandon	DE 6-5	317	22	R	Toledo Texas	Carver	Parma, Ohio Montgomery, Ala.
57	Mouton, Jonas	ILB 6-2	240	25	3	Michigan	Venice	Los Angeles, Calif.
9 74	Novak, Nick Ohrnberger, Rich	K 6-0 C-G 6-2	198 300	31 27	6 5	Maryland Penn State	Albemarle East Meadow	Charlottesville, Va. East Meadow, N.Y.
45	Okoro, Kenny	CB 6-0	195	23	R	Wake Forest	Dudley	Greensboro, N.C.
26 83		CB 5-11 TE 6-5	190 251	24 26	3	Louisville Virginia	DeLand Bath County	DeLand, Fla. Hot Springs, Va.
91	Reyes, Kendall	DE 6-4	300	23	5 2	Connecticut	Nashua North	Nashua, N.H.
65	Richards, Randy	T 6-3	303	22	R	Missouri State	Royal Palm Beach	Royal Palm Beach, Fla
78 17	Rinehart, Chad Rivers, Philip	G 6-5 QB 6-5	321 228	28 31	6 10	Northern Iowa North Carolina State	Boone Athens	Boone, Iowa Athens, Ala.
88	Rolf, David	ŤE 6-3	257	23	R	Utah	Piqua	Piqua, Ohio
11 75	Royal, Eddie Scafe, Damik	WR-KR 5-10 DE 6-2	185 300	27 25	6 1	Virginia Tech Boston College	Westfield Windsor	Chantilly, Va. Windsor, Conn.
72	Schilling, Stephen	G-T 6-5	312	25	2	Michigan	Bellevue	Bellevue, Wash.
5	Scifres, Mike	P 6-2	215	32	11	Western Illinois	Destrehan	Destrehan, La.
51 4	Smith, D.J. Sorensen, Brad	ILB 6-0 QB 6-5	239 230	24 25	3 R	Appalachian State Southern Utah	Independence Colton	Charlotte, N.C. Colton, Calif.
70	Starks, Max	`T 6-8	345	31	10	Florida	Lake Highland	Orlando, Fla.
25 2	Stuckey, Darrell Tasker, Luke	S 5-11 WR 5-11	212 190	26 22	4 R	Kansas Cornell	Washington St. Francis	Kansas City, Kan. Athol Springs, N.Y.
28	Taylor, Brandon	SS 5-11	205	23	2	Louisiana State	Franklinton	Franklinton, La.
50	Te'o, Manti	ILB 6-1	241	22	R	Notre Dame	Punahou	Laie, Hawaii
92 63	Thomas, Cam Troutman, Johnnie	DT 6-4 G 6-4	330 330	26 25	4 R	North Carolina Penn State	North Moore Pemberton Township	Robbins, N.C. Brown Mills, N.J.
81	Walker, Dallas	TE 6-6	235	25	R	Western Michigan	Madison-Ridgeland Acader	my Madison, Miss.
48 32	Walker, Devan Weddle, Eric	OLB 6-2 FS 5-11	240 200	23 28	R 7	Southeastern Louisiana Utah	Catholic Alta Loma	Baton Rouge, La. Alta Loma, Calif.
6	Whitehurst, Charlie	QB 6-5	226	30	8	Clemson	Chattahoochee	Alta Loma, Cam. Alpharetta, Ga.
34	Whittaker, Fozzy	ŘB 5-10	202	24	1	Texas	Pearland	Houston, Tex.\
27 58	Williams, Steve Williams, Tourek	CB 5-10 OLB 6-4	185 262	22 22	R R	California Florida International	Skyline Norland	Dallas, Tex. Miami, Fla.
10	Willie, Mike	WR 6-2	220	23	1	Arizona State	Wilson	Long Beach, Calif.
47 39	Windt, Mike Woodhead, Danny	LS 6-1 RB 5-8	237 200	27 28	4 6	Cincinnati Chadron State	Elder North Platte	Cincinnati, Ohio North Platte, Neb.
29	Wright, Shareece	CB 5-11	182	26	3	Southern California	Colton	Colton, Calif.
99	Wynn, Jarius	DE 6-3	285	26	5	Georgia	Lincoln County	Lincolnton, Ga.
			7	012	MED	NA CHIDE 121	la la	nes as of July 1 2013)

DRAFT PICKS, UNDRAFTED ROOKIES & FIRST-YEAR PLAYERS



2013 TICKET PRICES	SEASON TICKET	SINGLE GAME		2013 TICKET PRICES	SEASON TICKET	SINGLE GAME
FIELD, PLAZA, PRESS LEVEL (Rows 1-8 on Field Level are obstructed seats)	\$1,100	\$130		VIEW ENDZONE EAST	\$450	\$52
FIELD, PLAZA LEVELS (Rows 1-8 on Field Level are obstructed seats)	\$1,000	\$120		VIEW ENDZONE EAST (48-49)	\$390	\$52
PLAZA, LOGE LEVELS	\$900	\$98		FAMILY SECTION (VIEW 56-58) (No alcohol allowed in this area)	\$450	\$52
VIEW SIDELINE, LOWER VIEW LEVEL	\$730	\$79		FAMILY SECTION (VIEW 54-55) (No alcohol allowed in this area)	\$390	\$52
VIEW ENDZONE WEST	\$500	\$65		(No alcohol allowed in this area)		
VIEW ENDZONE WEST	2500	200	Ġ.	WHEELCHAIR AND COMPANION Semi-Ambulant Seating Available - Ask Ticket Office for Details	\$450, \$390	\$65, \$52

CLUB SEATING

2013 TICKET PRICES	THREE YEAR	ONE YEAR	SINGLE GAME
CATEGORY 1 (Sections 4-7, 35-38)	\$2,650*	\$2,950	\$315
CATEGORY 2 (Sections 2,3,8,9 33,34,39,40)	\$2,100 *	\$2,450	\$260

VISIT

OR CALL

Quality seat locations for our fans with disabilities are available. For Accessible Seating information, call 1-888-263-0006. For hearing impaired call 619-641-3171 (TTY). The Chargers accept Visa, MasterCard, American Express, personal checks, money orders and cash for all season ticket purchases. Schedules and prices are subject to change without notice.



2012 IN REVIEW

A consensus All-Pro selection in 2012, Eric Weddle led the Chargers in tackles while tying for the team lead in interceptions.

Photo: Mike Nowak

2012 FINAL NFL STANDINGS

AMERICAN FOOTBALL CONFERENCE

WEST Denver* Chargers Oakland Kansas City	W 13 7 4 2	L 3 9 12 14	T 0 0 0 0	Pct813 .438 .250 .125	PF 481 350 290 211	PA 289 350 443 425	Home 7-1 3-5 3-5 1-7	Away 6-2 4-4 1-7 1-7	AFC 10-2 7-5 4-8 0-12	NFC 3-1 0-4 0-4 2-2	Div. 6-0 4-2 2-4 0-6
SOUTH Houston* Indianapolis# Tennessee Jacksonville	W 12 11 6 2	L 4 5 10 14	T 0 0 0 0	Pct750 .688 .375 .125	PF 416 357 330 255	PA 331 387 471 444	Home 6-2 7-1 4-4 1-7	Away 6-2 4-4 2-6 1-7	AFC 10-2 8-4 5-7 2-10	NFC 2-2 3-1 1-3 0-4	Div. 5-1 4-2 1-5 2-4
NORTH Baltimore* Cincinnati# Pittsburgh Cleveland	W 10 10 8 5	L 6 6 8 11	T 0 0 0 0	Pct625 .625 .500 .313	PF 398 391 336 302	PA 344 320 314 368	Home 6-2 4-4 5-3 4-4	Away 4-4 6-2 3-5 1-7	AFC 8-4 7-5 5-7 5-7	NFC 2-2 3-1 3-1 0-4	Div. 4-2 3-3 2-4

NATIONAL FOOTBALL CONFERENCE

WEST San Francisco* Seattle# St. Louis Arizona	W 11 11 7 5	L 4 5 8 11	T 1 0 1 0	Pct719 .688 .469 .313	PF 397 412 299 250	PA 273 245 348 357	Home 6-1-1 8-0 4-4 4-4	Away 5-3 3-5 3-4-1 1-7	NFC 7-4-1 8-4 6-5-1 3-9	AFC 4-0 3-1 1-3 2-2	Div. 3-2-1 3-3 4-1-1 1-5
SOUTH Atlanta* Carolina New Orleans Tampa Bay	W 13 7 7 7	L 3 9 9	T 0 0 0 0	Pct813 .438 .438 .438	PF 419 357 461 389	PA 299 363 454 394	Home 7-1 3-5 4-4 3-5	Away 6-2 4-4 3-5 4-4	NFC 9-3 5-7 5-7 4-8	4-0 2-2 2-2 3-1	Div. 3-3 3-3 3-3 3-3
NORTH	W	L	T	Pct.	PF	PA	Home	Away	NFC	AFC	Div.
Green Bay* Minnesota# Chicago Detroit	11 10 10 4	5 6 6 12	0 0 0 0	.688 .625 .625 .250	433 379 375 372	336 348 277 437	7-1 7-1 5-3 2-6	4-4 3-5 5-3 2-6	8-4 7-5 7-5 3-9	3-1 3-1 3-1 1-3	5-1 4-2 3-3 0-6

^{*} Division Champion # Wild Card team

NATIONAL FOOTBALL LEAGUE POSTSEASON

AFC Wild Card Round

HOUSTON 19, Cincinnati 13 BALTIMORE 24, Indianapolis 9

AFC Divisional Playoffs

Baltimore 38, DENVER 35 (OT) NEW ENGLAND 41, Houston 28

AFC Championship Game

Baltimore 28, NEW ENGLAND 13

Pro Bowl, Aloha Stadium Honolulu, Hawaii (January 27, 2013)

NFC 32, AFC 35

NFC Wild Card Round

GREEN BAY 24, Minnesota 10 Seattle 24, WASHINGTON 14

NFC Divisional Playoffs

SAN FRANCISCO 45, Green Bay 31 ATLANTA 30, Seattle 28

NFC Championship Game

San Francisco 28, ATLANTA 24

Super Bowl XLV, Mercedes-Benz Superdome, New Orleans, Louisiana (February 3, 2013) Baltimore 34, San Francisco 31

2012 REGULAR-SEASON STATISTICS

(7-9 Ove Home (3				Vest -	Norv Tu	ırner			
09/10 09/10 09/16 09/23 09/30 10/07 10/15 10/28 11/01 11/11 11/18 11/25 12/02 12/09 12/16 12/23 12/30 † Local 1	W/L W L W L L L W L L W L U V Felevisior	444444444444444444444444444444444444444	Score 22-14 38-10 3-27 37-20 24-31 24-35 6-7 31-13 24-34 23-30 13-16, 13-20 34-24 7-31 27-17 24-21,		at Ne Denve at Cle Kansa at Tar at De Baltin Cincir at Piti Caroli	kland essee ta nsas City w Orleans er veland as City npa Bay nver nore tsburgh na w York Je			Att. 51,896 50,804 51,297 59,979 73,109 58,604 55,337 55,831 54,813 76,769 57,69 57,69 57,890 51,359 53,832 79,088 66,486
TOTAL F	IRST DO'	WNS				San Dieg 29		Орр	onent 316
Ru Par Per Per Per Per Per Per Per Per Per Pe	shing ssing nalty d Down: d Down: n Down F n Down F n Down F SION AVO SIET YARE G G, Per Ga tal Plays G, Per Pla tal Rushe DS PASS G, Per Ga ctal Rushe CDS PASS C, Comple mpletion d Interce AVERAGE ATTING AV ESS/YARE SS/BALL	Made Pct. Made Pct. G. OS mme Wy HING mme ds Lo G Hetion! I Pct. ppted	s/Att			8 18 28 28 21 37. 6/1 37. 6/1 54. 31:1 475 297. 146 91. 329 205. 49/31 360 528/33 64. 1 1 84/46. 84/40. 103/79 24/1 3	144878150638881315916805666	56	85 201 30 30/214 42.1 4/10 28:50 5223 326.4 1012 5.2 1542 96.4 406 36811 230.1 14 0/45.4 0/40.2 28/2 1542 40/4 39/2 14 40/4 20/4 20/4 20/4 20/4 20/4 20/4 20/
Score by Chargers Opponer	s			Q1 99 72	Q2 100 79	Q3 70 69	Q4 81 127	OT 0 3	PTS. 350 350
Scoring Novak Alexande Gates Floyd Kaeding T Battle Rosario		7 7 7 5 0 4	RU 0 0 0 0 0 0 0 0 0 0 0 0 0 0 0 0 0 0 0	PA 0 7 7 5 0 1	RT 0 0 0 0 0 0 0 0 0 0 0 0 0 0 0 0 0 0 0	PAT 33/33 0/0 0/0 0/0 6/6 0/0	FG 18/20 0/0 0/0 0/0 7/7 0/0 0/0	S 0 0 0 0 0 0	87 42 42 30 27 24 18

4 **2-Pt. Conversions**: **Chargers 0-0**, Opponents 1-3

0

0 0

0 2 0

Ω

Ω

0

0

0 0

Ω 0 0 0

39

42

Ö

Ö

0

26

10 28

Spurlock TM

Jammer

Meachem

Williams

Phillins

Butler Mathews

Royal

Weddle

Scifres

Chargers

Opponents

Sacks: Phillips 9.5, Liuget 7, Reyes 5.5, Barnes 3, Butler 3, English 1.5, Johnson 1.5, Gachkar 1, Garay 1, Gilchrist 1, Ingram 1, Martin 1, Weddle 1, Spikes 0.5, Taylor 0.5, **Chargers 38**, Opponents 49

0

9

4

0/0

0/0

0/0 0/0 0/0

0/0

0/0

0/0

n/n

39/39

39/39

Passing	Att.	Comp.	Yds.	Comp.%	Yds./Att.
Rivers	527	338	3606	64.1	6.84
Alexander	1	0	0	0.0	0.00
Chargers	528	338	3606	64.0	6.83
Opponents	568	347	3925	61.1	6.91

Rushing Mathews Battle R. Brown Brinkley McClain Rivers Royal Weddle Meachem Chargers Opponents		No. 184 95 46 39 14 27 3 2 1 411 406	Yds. 707 311 220 115 42 40 22 10 -6 1461 1542	Avg 3. 3. 4. 2. 3. 1. 7. 5. -6. 3.	8 3 8 9 0 5 3 0 0 6	Long 33 52 23 13 17 11 11 66 52 41	2 2 3 7 1	TD 1 3 0 0 0 0 0 0 4 10
Receiving Floyd Gates Gates R. Brown Mathews Alexander Royal Spurlock TM Battle Meachem Brinkley Rosario McMichael McClain L. Green Ajirotutu Clary Chargers Opponents		No. 566 499 439 337 23 99 155 114 12 110 98 8 44 33 1 3388 347	Yds. 814 538 371 252 658 234 79 108 207 77 95 51 29 56 45 -8 3606 3925	Avg 14. 11. 7. 6. 17. 10. 8. 7. 14. 6. 9. 5. 3. 14. 15. -	5065828284576000 7	Long 39 34 25 24 80 31 11 12 12 12 13 31 28 55	+t +t +t +t +t +t +t +t +t +t +t +t +t +	57 00 77 10 12 03 00 00 00 00 26 28
Interceptions Jammer Weddle Williams Lynch Cason Butler Bird Chargers Opponents		No. 3 3 2 2 2 1 1 14 15	Yds. 89 52 90 50 34 21 0 336 220	Avg 29. 17. 45. 25. 17. 21. 0. 24.	7 3 0 0 0 0 0	80 23 59 30 31 21 (80)t 3t 9t) L L)))	TD 1 2 0 0 1 0 5 2
Punting Scifres Chargers Opponents	No. 81 84 80	Yds. 3914 3914 3635	Avg. 48.3 46.6 45.4	Net 40.6 40.6 40.2	TB 7 7 5	I-20 30 30 29	Lg. 66 66 79	3 3 1
Punt Returns Spurlock TM Royal Weddle Carr Cason Chargers Opponents		Ret. 11 12 7 2 1 33 40	FC 12 2 1 5 2 22 2 15	Yds. 188 64 48 11 9 320 362	Ave 17: 5: 6: 5: 9: 9:	.1 .3 .9 .5 .0	Lg. 63t 14 20 11 9 63t 24	TD 1 0 0 0 0 0 1 0
Kickoff Return Goodman Spurlock TM Carr Brinkley Ingram Cason Chargers Opponents	s	Ret. 18 10 5 4 2 1 40 45	Yds. 497 257 102 86 -1 16 957	Av 27 25 20 21 - 16 23 22	.6 .7 .4 .5 .5	Long 39 26 28 0 16 99) et 5 3) 5 9t	TD 0 1 0 0 0 0 0 1 0 0 0 0
Field Goals Novak Kaeding TM Chargers Opponents		1/1 1/1 2/2	2 0-29 5/5 3/3 8/8 3/3	30-39 6/6 0/0 6/6 5/6	4 3 7	0-49 /4 //3 //7	50- 2/4 0/0 2/4 1/2	

Defensive Tackles (solo-ast-total-pd-ff-fr-tfl) Weddle 80-31-111-5-1-0-7, Spikes 59-40-99-2-1-0-1, Butler 56-38-94-5-1-0-8, Bigby 46-33-79-3-0-0-2, Gilchrist 48-28-76-5-0-0-3, Cason 61-10-71-12-1-0-0, Liuget 42-19-61-9-11-1-5, Jammer 45-12-57-9-1-3-2, Williams 27-27-54-2-0-0-1, Lynch 28-19-47-4-0-0-2, Johnson 22-25-47-2-1-0-2, Phillips 20-27-47-2-2-3-11, Reyes 20-14-34-1-0-0-9, Thomas 20-10-30-0-0-0-2, Ingram 18-11-29-5-2-0-5, Martin 16-11-27-0-1-0-4, Franklin 19-4-23-0-0-0-0, Garay 89-17-0-0-0-2, Bird 7-8-15-4-0-0-1, Wright 9-5-14-1-1-0-0, Gachkar 8-5-13-0-0-0-2, English 5-6-11-0-0-1-2, Taylor 4-3-7-0-0-0-1, Barnes 6-0-6-0-1-2-4, Moutton 1-1-2-0-0-0-0, Guyton 1-0-1-0-0-0-0

Special Teams Tackles (solo-ast-total): Stuckey 10-2-12, Ingram 9-1-10, Battle 7-3-10, Lynch 8-0-8, Gachkar 7-1-8, Wright 7-0-7, Williams 6-0-6, Bigby 4-2-6, Bird 5-0-5, Rosario 4-0-4, Carr 3-1-4, Gilchrist 2-2-4, McMichael 0-4-4, Windt 3-0-3, Goodman 2-0-2, Ajirotutu 1-1-2, Spurlock 1-1-2, English 1-0-0, Mouton 1-0-1, Novak 1-0-1, Taylor 1-0-1

TD	TD%	Int.	Int.%	Long	Sack/Lost	Rating
26	4.9	15	2.8	8Ōt	49/311	88.6
0	0.0	0	0.0		0/0	39.6
26	4.9	15	2.8	80t	49/311	88.5
28	4.9	14	2.5	55	38/244	87.9

12

12

12

12

8

6

6

6

Ω

0

0

0

0/0 0

0/0

0/0

0/0 Ō

0/0 0

0/0

n/n 0

25/27 1 350

19/21

2012 REGULAR-SEASON GAME-BY-GAME TEAM STATS

	9/10 at Oak	9/16 <u>Ten</u>	9/23 <u>Atl</u>	9/30 at KC	10/7 at NO	10/15 <u>Den</u>	10/28 <u>at Cle</u>	11/1 <u>KC</u>	11/11 at TB	11/18 at Den	11/25 <u>Bal</u>	12/2 <u>Cin</u>	12/9 <u>at Pit</u>	12/16 <u>Car</u>	12/23 at NYJ	12/30 <u>Oak</u>
Points	22	38	3	37	24	24	6	31	24	23	13	13	34	7	27	24
1st Qtr	3	14	0	17	7	10	0	7	14	7	0	0	3	0	7	10
2nd Qtr	7	3	0	10	10	14	3	3	7	0	10	13	10	0	3	7
3rd Qtr	6	7	3	0	7	0	3	0	0	9	0	0	14	0	14	7
4th Qtr	6	14	0	10	0	0	0	21	3	7	3	0	7	7	3	0
Overtime	0	0	0	0	0	0	0	0	0	0	0	0	0	0	0	0
TDs (Ru-P-Ret)	0-1-0	2-3-0	0-0-0	1-2-1	1-2-0	0-2-1	0-0-0	0-2-2	0-3-0	0-2-1	0-1-0	0-0-1	0-3-1	0-1-0	0-2-1	0-2-1
PATs (M/A)	1-1	5-5	0-0	4-4	3-3	3-3	0-0	4-4	3-3	3-3	1-1	1-1	4-4	1-1	3-3	3-3
2PT Convs (M/A)	0-0	0-0	0-0	0-0	0-0	0-0	0-0	0-0	0-0	0-0	0-0	0-0	0-0	0-0	0-0	0-0
FGs (M/A)	5-5	1-1	1-1	3-3	1-2	1-1	2-2	1-1	1-1	0-0	2-2	2-3	2-2	0-0	2-2	1-1
Safeties	0	0	0	0	0	0	0	0	0	1	0	0	0	0	0	0
First Downs	15	27	15	19	27	23	17	18	23	13	16	20	19	12	15	14
Rushing	1	10	6	7	6	4	8	8	6	1	4	4	4	6	3	3
Passing	11	16	9	9	18	16	9	9	16	11	10	15	14	4	8	9
Penalty	3	1	0	3	3	3	0	1	1	1	2	1	1	2	4	2
3rd Down (M/A)	5-13	10-17	5-11	3-12	4-12	6-15	6-16	4-9	10-15	3-16	3-15	4-12	12-22	3-9	2-12	2-11
3rd Down Pct	38.46%		45.45%					44.44%		18.75%	20.00%	33.33%	54.55%	33.33%		18.18%
4th Down (M/A)	0-0	1-1	0-0	0-0	0-0	0-1	0-2	0-0	0-0	1-2	1-1	0-1	1-1	0-0	1-1	1-1
4th Down Pct		100.00%	0.00%	0.00%	0.00%	0.00%	0.00%	0.00%		50.00%			L00.00%		LOO.00%]	
Red Zone (M/A)	1-5	5-6	0-2	3-4	2-3	2-3	0-2	2-5	2-3	1-1	0-1	0-3	2-2	1-2	0-3	1-2
Red Zone Pct		83.33%		75.00%			0.00%		66.67%		0.00%		L00.00%			50.00%
Goal to Go (M/A)	1-3	4-5	0-1	3-3	0-1	0-0	0-0	0-1	1-1	0-0	0-0	0-2	0-0	1-1	0-0	0-0
Goal to Go Pct	33.33%	80.00%		LOO.00%	0.00%	0.00%	0.00%		LOO.00%	0.00%	0.00%	0.00%		LOO.00%	0.00%	0.00%
Total Net Yards	258	416	280	293	427	307	265	339	426	277	280	297	294	164	223	210
Total Off. Plays	54	75	56	60	65	72	69	47	65	67	65	63	79	45	56	50
Avg. Gain Per Play	4.8	5.5	5.0	4.9	6.6	4.3	3.8	7.2	6.6	4.1	4.3	4.7	3.7	3.6	4.0	4.2
Net Yards Rushing	32	148	116	104	117	90	117	123	103	53	91	46	94	70	87	70
		39	17	34	18	27	34	26	26	23	23	11	36	16	30	31
Total Rushing Plays Avg. Gain Per Rush	1.6	3.8	6.8	3.1	6.5	3.3	3.4	4.7	4.0	2.3	4.0	4.2	2.6	4.4	2.9	2.3
_														94		
Net Yards Passing Times Sacked	226 1	268 4	164 1	189 3	310 5	217 4	148	216 1	323 2	224 4	189 6	251 4	200	94	136 4	140 2
							1									
Yards Lost on Sack		16	9	20	44	24	6	4	14	34	39	29	0	27	29	11
Gross Yards Passing	-	284	173	209	354	241	154	220	337	258	228	280	200	121	165	151
Pass Attempts	33	32	38	23	42	41	34	20	37	40	36	48	42	23	22	17
Pass Completions	24	24	21	18	27	25	18	18	29	24	23	26	21	16	11	13
Completion Pct	72.73%		55.26%		64.29%		52.94%	90.00%	78.38%	60.00%	63.89%		50.00%	69.57%	50.00%	
Avg. Gain Per Pass	6.6	7.4	4.2	7.3	6.6	4.8	4.2	10.3	8.3	5.1	4.5	4.8	4.7	3.2	5.2	7.4
Interceptions	0	1	2	1	1	4	0	1	2	2	0	1	0	0	0	0
Fumbles / Fum. Los		3-0	2-2	2-0	1-1	4-2	2-1	1-1	0-0	3-1	0-0	2-1	0-0	4-2	0-0	0-0
Penalties	9	4	4	7	7	9	3	8	1	10	5	8	6	9	5	8
PenaltyYards	78	41	17	75	56	64	15	54	5	65	37	55	51	70	53	60
Punts	3	4	4	5	4	4	6	2	3	10	9	5	7	6	6	6
Gross Punting Avg	54.3	49.3	51.5	53.8	45.5	45.0	46.5	34.5	37.3	49.3	53.2	46.0	37.4	48.5	42.0	41.7
Touchbacks	0	0	1	1	0	0	0	0	1	3	0	0	0	1	0	0
Inside20	2	1	0	0	3	3	3	2	0	3	4	1	5	1	2	0
Punts Blocked	0	0	0	0	0	0	0	0	1	1	0	0	0	0	0	1
Net Punting Averag	,	41.8	38.0	42.0	45.0	42.0	45.3	34.5	21.8	37.4	45.9	35.0	37.4	39.8	38.8	32.3
Punt Returns	2	1	2	1	2	4	5	1	1	2	2	0	3	1	4	2
Punt Return Yards	18	1	11	0	16	14	46	2	11	10	11	0	35	23	107	15
Punt Return Avg.	9.0	1.0	5.5	0.0	8.0	3.5	9.2	2.0	11.0	5.0	5.5	0.0	11.7	23.0	26.8	7.5
Fair Catches	0	2	3	1	0	1	1	0	0	2	3	2	2	2	1	2
Kickoff Returns	4	2	1	2	5	5	2	1	2	1	1	3	3	2	4	2
Kickoff Return Yard	ls 76	74	31	53	127	126	32	24	51	16	25	66	24	49	66	117
Kickoff Return Avg	. 19.0	37.0	31.0	26.5	25.4	25.2	16.0	24.0	25.5	16.0	25.0	22.0	8.0	24.5	16.5	58.5
Time of Possession	30:34	43:39	23:46	33:52	30:34	33:35	30:52	28:29	36:41	31:18	34:51	26:42	36:46	22:28	30:09	31:42

2012 REGULAR-SEASON GAME-BY-GAME OPPONENT'S STATS

:	9/10 at Oak	9/16 <u>Ten</u>	9/23 <u>Atl</u>	9/30 <u>at KC</u>	10/7 at NO	10/15 <u>Den</u>	10/28 at Cle	11/1 <u>KC</u>	11/11 at TB	11/18 <u>at Den</u>	11/25 <u>Bal</u>	12/2 <u>Cin</u>	12/9 <u>at Pit</u>	12/16 <u>Car</u>	12/23 at NYJ	12/30 <u>Oak</u>
Points	14	10	27	20	31	35	7	13	34	30	16	20	24	31	17	21
1st Qtr	3	0	6	0	7	0	7	0	7	0	0	7	0	21	14	0
2nd Qtr	3	3	14	6	7	0	0	3	10	17	0	3	3	3	0	7
3rd Qtr	0	7	0	7	7	14	0	3	7	7	3	0	7	7	0	0
4th Qtr	8	0	7	7	10	21	0	7	10	6	10	10	14	0	3	14
Overtime	0	0	0	0	0	0	0	0	0	0	3	0	0	0	0	0
TDs (Ru-P-Ret)	0-1-0	0-1-0	1-3-0	1-2-0	0-4-0	0-3-2	1-0-0	1-0-0	0-2-2	0-3-0	0-1-0	1-1-0	0-3-0	2-2-0	2-0-0	1-2-0
PATs (M/A)	0-0	1-1	3-3	2-2	4-4	5-5	1-1	1-1	4-4	3-3	1-1	2-2	3-3	4-4	2-2	3-3
2PT Convs (M/A)	1-1	0-0	0-1	0-1	0-0	0-0	0-0	0-0	0-0	0-0	0-0	0-0	0-0	0-0	0-0	0-0
FGs (M/A)	2-2	1-1	0-0	0-0	1-1	0-0	0-0	2-3	2-2	3-4	3-3	2-2	1-1	1-1	1-1	0-0
Safeties	0	0	0	0	0	0	0	0	0	0	0	0	0	0	0	0
First Downs	21	9	25	25	21	18	15	21	12	21	25	21	18	29	18	17
Rushing	3	1	5	6	1	3	6	9	2	7	5	10	3	13	6	5
Passing	15	7	18	15	19	13	7	10	10	13	19	9	14	12	11	9
Penalty	3	1	2	4	1	2	2	2	0	1	1	2	1	4	1	3
3rd Down (M/A)	5-15	1-9	8-13	4-10	9-16	2-8	4-15	7-12	3-9	6-16	12-24	7-14	5-13	7-14	2-11	8-15
						25.00%				37.50%	50.00%		38.46%		18.18%	
4th Down (M/A)	0-2	0-0	0-0	0-0	0-1	0-0	1-1	0-0	1-1	0-0	1-2	0-0	0-1	1-1	0-1	0-0
	0.00%	0.00%	0.00%	0.00%	0.00%		.00.00%		.00.00%		50.00%	0.00%		100.00%	0.00%	0.00%
Red Zone (M/A)	1-2	1-2	4-5	1-1	3-4	1-1	0-0	1-1	2-2	1-4	1-3	2-4	2-2	3-4	2-2	3-3
. , ,		50.00%										50.00%]		75.00%1		
Goal to Go (M/A)	1-1	0-0	3-3	0-0	1-2	0-0	0-0	1-1	1-1	0-1	1-1	1-2	1-1	3-4	2-2	2-2
	00.00%		.00.00%		50.00%	0.00%		.00.00%1				50.00%]		75.00%1		
Total Net Yards	321	212	384	349	404	365	250	289	279	386	443	339	340	372	225	265
Total Off. Plays	69	40	68	66	69	52	62	60	43	70	91	71	61	74	59	57
Avg. Gain Per Play	4.7	5.3	5.6	5.3	5.9	7.0	4.0	4.8	6.5	5.5	4.9	4.8	5.6	5.0	3.8	4.6
Net Yards Rushing	45	38	119	115	53	56	133	113	74	133	127	128	69	155	69	115
Total Rushing Plays	20	10	26	22	21	22	33	30	22	25	35	32	17	39	23	29
Avg. Gain Per Rush	2.3	3.8	4.6	5.2	2.5	2.5	4.0	3.8	3.4	5.3	3.6	4.0	4.1	4.0	3.0	4.0
Net Yards Passing	276	174	265	234	351	309	117	176	205	253	316	211	271	217	156	150
Times Sacked	3	0	2	2	3	0	2	1	1	3	5	1	2	2	11	0
Yards Lost on Sacks	21	0	10	17	19	0	12	5	5	17	39	0	14	14	71	0
Gross Yards Passing	297	174	275	251	370	309	129	181	210	270	355	211	285	231	227	150
Pass Attempts	46	30	40	42	45	30	27	29	20	42	51	38	42	33	25	28
Pass Completions	32	15	30	24	29	24	11	19	14	25	30	25	22	19	15	13
·		50.00%	75.00%		64.44%			65.52%		59.52%	58.82%	65.79%	52.38%	57.58%		46.43%
Avg. Gain Per Pass	5.6	5.8	6.3	5.3	7.3	10.3	4.0	5.9	9.8	5.6	5.6	5.4	6.2	6.2	4.3	5.4
Interceptions	0	1	1	3.3	1	10.5	0	1	0	1	0	2	1	0.2	1	1
Fumbles / Fum. Lost	4-1	0-0	0-0	4-3	2-0	2-2	2-0	3-3	0-0	2-1	1-0	3-1	2-1	2-1	1-1	1-0
Penalties	6	8	2	9	10	10	4	5	1	4	6	8	8	6	6	9
PenaltyYards	35	59	15	80	99	81	35	37	5	30	60	55	52	48	40	67
Punts	3	7	5	4	4	5	9	1	3	5	8	3	7	4	6	6
Gross Punting Avg	38.0	51.6	44.6	51.3	51.8	44.6	39.6	43.0	44.7	50.4	46.3	38.0	47.4	39.5	44.3	46.2
Touchbacks	0.0	1	0	0	0	0	1	0	0	1	10.5	0	0	1	0	0
Inside20	0	3	2	3	2	2	3	0	1	1	3	3	2	1	2	1
Punts Blocked	1	0	0	0	0	0	0	0	0	0	0	0	0	0	0	0
Net Punting Average		48.6	42.4	51.3	47.8	41.8	32.2	41.0	41.0	44.4	42.4	38.0	42.4	28.8	26.5	43.7
Punt Returns	24.0	40.0	42.4	32	47.0	41.0	22	41.0	41.0	3	8	30.0	42.4	20.0	20.3	45.7
Punt Return Yards	15	30	34	39	2	12	7	0	5	22	66	ر 55	0	32	19	24
Punt Return Avg.	15.0	10.0	17.0	13.0	1.0	6.0	3.5	0.0	5.0	7.3	8.3	18.3	0.0	16.0	9.5	6.0
Fair Catches	15.0	10.0	17.0	13.0	1.0	0.0	3.5	0.0	5.0	7.3	8.3	18.3	3	16.0	9.5	0.0
Kickoff Returns	1	7	0	4	2	4	2	4	1	1	2	3	5	2	4	3
Kickoff Return Yards	6	177	0	109	49	68	47	83	10	18	46	56	113	52	122	61
Kickoff Return Avg.	6.0	25.3	0.0	27.3	24.5	17.0	23.5	20.8	10.0	18.0	23.0	18.7	22.6	26.0	30.5	20.3
Time of Possession		25.5	36:14	26:08	29:26	26:25	29:08	31:31	23:19	28:42	39:02	33:18	23:14	37:32	29:51	20.5
11116 OL LO2262210[]	23:20	T0:7T	70:T4	Z0:U0	25:20	20:25	Z J:UÓ	TC:TT	77:TA	20:42	JJ:UZ	DD:TQ	Z3:14	27:32	73:21	Z0.10

2012 TAKEAWAY-GIVEAWAY RATIO / WEEKLY RANKINGS

		T	akewa	ays	Pts.	Giv	eawa	ys	Pts.			After			Offense	2		Defense	2
Date	Opponent	Int.	Fum.	Total	From	Int.	Fum.	Total F	rom	Net	W-L	Week	Opponent 1	otal	Run	Pass	Total	Run	Pass
09/10	at Oakland	0	1	1	0	0	0	0	0	+1	W	1	at Oakland	27t	29t	21	12	6t	12
09/16	Tennessee	1	0	1	7	1	0	1	0	0	W	2	Tennessee	20	22	14t	3	1	12
09/23	Atlanta	1	0	1	0	2	2	4	14	-3	L	3	Atlanta	23	17t	22	9	4	17
09/30	at K.C.	3	3	6	24	1	0	1	7	+5	W	4	at Kansas City	24	17	23	12	6	18
10/07	at N.O.	1	0	1	7	1	1	2	3	-1	L	5	at New Orleans	23	16	19	11t	5	20
10/15	Denver	1	2	3	17	4	2	6	21	-3	L	6	Denver	24	18	18t	13	3	24
10/28	at Cleveland	0 b	0	0	0	0	1	0	0	-1	L	7	Bye	25	17t	19	13	1	25
11/01	Kansas City	1	3	4	17	1	1	2	0	+2	W	8	at Cleveland	25	20	21	10	2	21
11/11	at Tampa B	ay0	0	0	0	2	0	2	10	-2	L	9	Kansas City	26	19t	22	9	4	18
11/18	at Denver	1	1	2	7	2	1	3	13	-1	L	10	at Tampa Bay	22	18	16	7	2	17
11/25	Baltimore	0	0	0	0	0	0	0	0	0	L	11	at Denver	23	22	17	8	3	19
12/02	Cincinnati	2	1	3	7	1	1	2	3	+1	L	12	Baltimore	25	25	18	10	5t	20
12/09	at Pittsburg	jh l	1	2	14	0	0	0	0	+2	W	13	Cincinnati	26	26	18	9	6	21
12/16	Carolina	0	1	1	7	0	2	2	7	-1	L	14	at Pittsburgh	27	27	19	9	4	22
12/23	at N.Y. Jets	1	1	2	3	0	0	0	0	+2	W	15	Carolina	28	27	22	13	7	20
12/30	Oakland	1	0	1	0	0	0	0	0	+]	W	16	at New York Jets	29	27	23	11	4	18
	Totals	14	14	28	110	15	11	26	78	+2	7-9	17	Oakland	31	27	24	9	6	18

2012 STARTING LINEUPS

						OFFENSE						
		WR	LT	LG	C	RG	RT	TE	WR	QB	FB	RB
09/10	at Oakland	Floyd	Harris	Green	Hardwick	Vasquez	Clary	Gates	McMichael*	Rivers	McClain	Brown
09/16	Tennessee	Floyd	Harris	Green	Hardwick	Vasquez	Clary	McMichael	Meachem	Rivers	McClain	Brinkley
09/23	Atlanta	Floyd	Harris	Green	Hardwick	Vasquez	Clary	Gates	McMichael*	Rivers	Rosario*	Mathews
09/30	at Kansas City	Floyd	Gaither	Green	Hardwick	Vasquez	Clary	Gates	Rosario*	Rivers	McClain	Battle
10/07	at New Orleans	Floyd	Gaither	Green	Hardwick	Vasquez	Clary	Gates	Meachem	Rivers	McMichael*	Battle
10/15	Denver	Floyd	Harris	Green	Hardwick	Vasquez	Clary	Gates	Meachem	Rivers	McMichael*	Mathews
10/28	at Cleveland	Floyd	Gaither	Green	Hardwick	Vasquez	Clary	Gates	McMichael*	Rivers	McClain	Mathews
11/01	Kansas City	Floyd	Gaither	Green	Hardwick	Vasquez	Clary	Gates	Ajirotutu	Rivers	McClain	Mathews
11/11	at Tampa Bay	Floyd	Harris	Green	Hardwick	Vasquez	Clary	Gates	Alexander	Rivers	McClain	Mathews
11/18	at Denver	Floyd	Harris	Green	Hardwick	Vasquez	Clary	Gates	McMichael*	Rivers	McClain	Battle
11/25	Baltimore	Floyd	Harris	Hadnot	Hardwick	Vasquez	Clary	Gates	Alexander	Rivers	Green*	Mathews
12/02	Cincinnati	Floyd	Harris	Green	Hardwick	Vasquez	Clary	Gates	Alexander	Rivers	McClain	Mathews
12/09	at Pittsburgh	Floyd	Haslam	Hadnot	Hardwick	Vasquez	Wells	Gates	McMichael*	Rivers	McClain	Mathews
12/16	Carolina	Floyd	Haslam	Hadnot	Hardwick	Vasquez	Wells	Gates	Alexander	Rivers	Spurlock+	Mathews
12/23	at N.Y. Jets	Royal	Harris	Green	Hardwick	Vasquez	Clary	Gates	Alexander	Rivers	McMichael*	Battle
12/30	Oakland	Royal	Haslam	Green	Hardwick	Vasquez	Clary	Gates	Alexander	Rivers	McMichael*	Battle
* tight	end / + wide receiv	ver										
•						DEFENSE						
		LE	DT	RE	OLB	ILB	ILB	OLB	LCB	RCB	SS	FS
09/10	at Oakland	Liuget	Franklin	Martin	Phillips	Spikes	Butler	Johnson	Cason	Jammer	Bigby	Weddle
09/16	Tennessee	Liuget Liuget	Franklin Franklin	Martin Martin	Phillips Phillips	Spikes Spikes	Butler Butler	Johnson Johnson	Cason Cason	Jammer Jammer	Bigby Bigby	Weddle Weddle
09/16 09/23	Tennessee Atlanta	Liuget Liuget Liuget	Franklin Franklin Franklin	Martin Martin Martin	Phillips Phillips Phillips	Spikes Spikes Spikes	Butler Butler Butler	Johnson Johnson Johnson	Cason Cason Cason	Jammer Jammer Jammer	Bigby Bigby Bigby	Weddle Weddle Weddle
09/16 09/23 09/30	Tennessee Atlanta at Kansas City	Liuget Liuget Liuget Liuget	Franklin Franklin Franklin Franklin	Martin Martin Martin Martin	Phillips Phillips Phillips Phillips	Spikes Spikes Spikes Spikes	Butler Butler Butler Butler	Johnson Johnson Johnson Johnson	Cason Cason Cason Cason	Jammer Jammer Jammer Jammer	Bigby Bigby Bigby Bigby	Weddle Weddle Weddle Weddle
09/16 09/23 09/30 10/07	Tennessee Atlanta at Kansas City at New Orleans	Liuget Liuget Liuget Liuget Liuget	Franklin Franklin Franklin Franklin Gilchrist^	Martin Martin Martin Martin Martin	Phillips Phillips Phillips Phillips Phillips	Spikes Spikes Spikes Spikes Spikes	Butler Butler Butler Butler Butler	Johnson Johnson Johnson Johnson Johnson	Cason Cason Cason Cason Cason	Jammer Jammer Jammer Jammer Jammer	Bigby Bigby Bigby Bigby Bigby	Weddle Weddle Weddle Weddle Weddle
09/16 09/23 09/30 10/07 10/15	Tennessee Atlanta at Kansas City at New Orleans Denver	Liuget Liuget Liuget Liuget Liuget Liuget	Franklin Franklin Franklin Franklin Gilchrist^ Franklin	Martin Martin Martin Martin Martin Martin	Phillips Phillips Phillips Phillips Phillips Phillips	Spikes Spikes Spikes Spikes Spikes Spikes	Butler Butler Butler Butler Butler Butler	Johnson Johnson Johnson Johnson Johnson Johnson	Cason Cason Cason Cason Cason	Jammer Jammer Jammer Jammer Jammer	Bigby Bigby Bigby Bigby Bigby Bigby	Weddle Weddle Weddle Weddle Weddle Weddle
09/16 09/23 09/30 10/07 10/15 10/28	Tennessee Atlanta at Kansas City at New Orleans Denver at Cleveland	Liuget Liuget Liuget Liuget Liuget Liuget Liuget	Franklin Franklin Franklin Franklin Gilchrist^ Franklin Franklin	Martin Martin Martin Martin Martin Martin Martin	Phillips Phillips Phillips Phillips Phillips Phillips Phillips Phillips	Spikes Spikes Spikes Spikes Spikes Spikes Spikes	Butler Butler Butler Butler Butler Butler Butler	Johnson Johnson Johnson Johnson Johnson Johnson Johnson	Cason Cason Cason Cason Cason Cason	Jammer Jammer Jammer Jammer Jammer Jammer	Bigby Bigby Bigby Bigby Bigby Bigby Bigby	Weddle Weddle Weddle Weddle Weddle Weddle
09/16 09/23 09/30 10/07 10/15 10/28 11/01	Tennessee Atlanta at Kansas City at New Orleans Denver at Cleveland Kansas City	Liuget Liuget Liuget Liuget Liuget Liuget Liuget Liuget	Franklin Franklin Franklin Franklin Gilchrist^ Franklin Franklin Franklin	Martin Martin Martin Martin Martin Martin Martin Martin	Phillips Phillips Phillips Phillips Phillips Phillips Phillips Phillips Phillips	Spikes Spikes Spikes Spikes Spikes Spikes Spikes Spikes	Butler Butler Butler Butler Butler Butler Butler Butler	Johnson Johnson Johnson Johnson Johnson Johnson Johnson	Cason Cason Cason Cason Cason Cason Cason	Jammer Jammer Jammer Jammer Jammer Jammer Jammer	Bigby Bigby Bigby Bigby Bigby Bigby Bigby Bigby Bigby	Weddle Weddle Weddle Weddle Weddle Weddle Weddle
09/16 09/23 09/30 10/07 10/15 10/28 11/01 11/11	Tennessee Atlanta at Kansas City at New Orleans Denver at Cleveland Kansas City at Tampa Bay	Liuget Liuget Liuget Liuget Liuget Liuget Liuget Liuget Liuget	Franklin Franklin Franklin Franklin Gilchrist^ Franklin Franklin Franklin Franklin	Martin Martin Martin Martin Martin Martin Martin Martin Martin	Phillips Phillips Phillips Phillips Phillips Phillips Phillips Phillips Phillips	Spikes Spikes Spikes Spikes Spikes Spikes Spikes Spikes Spikes	Butler Butler Butler Butler Butler Butler Butler Butler Butler Butler	Johnson	Cason Cason Cason Cason Cason Cason Cason Cason	Jammer Jammer Jammer Jammer Jammer Jammer	Bigby	Weddle Weddle Weddle Weddle Weddle Weddle Weddle Weddle
09/16 09/23 09/30 10/07 10/15 10/28 11/01 11/11 11/18	Tennessee Atlanta at Kansas City at New Orleans Denver at Cleveland Kansas City at Tampa Bay at Denver	Liuget Liuget Liuget Liuget Liuget Liuget Liuget Liuget Liuget Liuget	Franklin Franklin Franklin Franklin Gilchrist^ Franklin Franklin Franklin Franklin Gilchirst^	Martin Martin Martin Martin Martin Martin Martin Martin Martin Martin	Phillips	Spikes Spikes Spikes Spikes Spikes Spikes Spikes Spikes Spikes Spikes	Butler Butler Butler Butler Butler Butler Butler Butler Butler Butler	Johnson Johnson Johnson Johnson Johnson Johnson Johnson Johnson Ingram	Cason	Jammer	Bigby	Weddle
09/16 09/23 09/30 10/07 10/15 10/28 11/01 11/11 11/18 11/25	Tennessee Atlanta at Kansas City at New Orleans Denver at Cleveland Kansas City at Tampa Bay at Denver Baltimore	Liuget	Franklin Franklin Franklin Franklin Gilchrist^ Franklin Franklin Franklin Gilchirst^ Thomas	Martin	Phillips	Spikes Spikes Spikes Spikes Spikes Spikes Spikes Spikes Spikes Spikes Spikes	Butler Butler Butler Butler Butler Butler Butler Butler Butler Butler Butler Butler	Johnson	Cason	Jammer	Bigby	Weddle
09/16 09/23 09/30 10/07 10/15 10/28 11/01 11/11 11/18 11/25 12/02	Tennessee Atlanta at Kansas City at New Orleans Denver at Cleveland Kansas City at Tampa Bay at Denver Baltimore Cincinnati	Liuget	Franklin Franklin Franklin Gilchrist^ Franklin Franklin Franklin Franklin Gilchirst^ Thomas Gilchrist^	Martin	Phillips	Spikes Spikes Spikes Spikes Spikes Spikes Spikes Spikes Spikes Spikes Spikes Spikes	Butler Williams	Johnson Johnson Johnson Johnson Johnson Johnson Johnson Johnson Ingram Johnson Ingram	Cason	Jammer	Bigby Lynch	Weddle
09/16 09/23 09/30 10/07 10/15 10/28 11/01 11/11 11/18 11/25 12/02 12/09	Tennessee Atlanta at Kansas City at New Orleans Denver at Cleveland Kansas City at Tampa Bay at Denver Baltimore Cincinnati at Pittsburgh	Liuget	Franklin Franklin Franklin Gilchrist^ Franklin Franklin Franklin Franklin Gilchrist^ Thomas Gilchrist^ Gilchrist^	Martin	Phillips	Spikes Spikes Spikes Spikes Spikes Spikes Spikes Spikes Spikes Spikes Spikes Spikes Spikes	Butler Butler Butler Butler Butler Butler Butler Butler Butler Butler Butler Williams Williams	Johnson Ingram Johnson Johnson	Cason	Jammer	Bigby Lynch Lynch	Weddle
09/16 09/23 09/30 10/07 10/15 10/28 11/01 11/11 11/18 11/25 12/02 12/09 12/16	Tennessee Atlanta at Kansas City at New Orleans Denver at Cleveland Kansas City at Tampa Bay at Denver Baltimore Cincinnati at Pittsburgh Carolina	Liuget	Franklin Franklin Franklin Gilchrist^ Franklin Franklin Franklin Franklin Gilchirst^ Thomas Gilchrist^ Gilchrist^ Franklin	Martin Reyes Reyes	Phillips	Spikes Spikes Spikes Spikes Spikes Spikes Spikes Spikes Spikes Spikes Spikes Spikes Spikes	Butler Butler Butler Butler Butler Butler Butler Butler Butler Butler Butler Williams Williams Guyton	Johnson Ingram Johnson Johnson Johnson	Cason	Jammer	Bigby Lynch Lynch	Weddle
09/16 09/23 09/30 10/07 10/15 10/28 11/01 11/11 11/18 11/25 12/02 12/09 12/16	Tennessee Atlanta at Kansas City at New Orleans Denver at Cleveland Kansas City at Tampa Bay at Denver Baltimore Cincinnati at Pittsburgh Carolina at N.Y. Jets	Liuget	Franklin Franklin Franklin Gilchrist^ Franklin Franklin Franklin Gilchirst^ Thomas Gilchrist^ Gilchrist^ Franklin Thomas	Martin Martin Martin Martin Martin Martin Martin Martin Martin Martin Martin Reyes Reyes Reyes	Phillips	Spikes	Butler Butler Butler Butler Butler Butler Butler Butler Butler Butler Williams Williams Guyton Butler	Johnson Johnson Johnson Johnson Johnson Johnson Johnson Johnson Johnson Ingram Johnson Ingram Johnson	Cason	Jammer	Bigby Lynch Lynch Lynch Taylor	Weddle
09/16 09/23 09/30 10/07 10/15 10/28 11/01 11/11 11/18 11/25 12/02 12/09 12/16	Tennessee Atlanta at Kansas City at New Orleans Denver at Cleveland Kansas City at Tampa Bay at Denver Baltimore Cincinnati at Pittsburgh Carolina at N.Y. Jets Oakland	Liuget	Franklin Franklin Franklin Gilchrist^ Franklin Franklin Franklin Franklin Gilchirst^ Thomas Gilchrist^ Gilchrist^ Franklin	Martin Reyes Reyes	Phillips	Spikes	Butler Butler Butler Butler Butler Butler Butler Butler Butler Butler Butler Williams Williams Guyton	Johnson Ingram Johnson Johnson Johnson	Cason	Jammer	Bigby Lynch Lynch	Weddle

2012 CHARGERS RECORD WHEN

At Home:	3-5
On the Road:	4-4
In September:	3-1
In October:	0-3
In November:	1-3
In December:	3-2
Chargers Score First:	6-5
Opponents Score First:	1-4
Leading at the Half:	6-5
Trailing at the Half:	1-4
Tied at the Half:	0-0
Leading after 3Q:	7-4

Trailing after 3Q:	0-5
Tied after 3Q:	0-0
Team Rushes for 100+ yards:	3-4
Team Rushes for less than 100 yards:	4-5
Opp. Rushes for 100+ yards:	3-6
Opp. rushes for less than 100 yards:	4-3
+ Turnover Ratio:	6-1
- Turnover Ratio:	0-7
= Turnover Ratio:	1-1
Chargers pass for 300+ yards:	0-2
Chargers pass for less than 300 yards:	7-7
Onn pace for 300+ yards	0-3

Opp. pass for less than 300 yards:	7-6
Chargers score 20 or more points:	7-4
Chargers score less than 20 points:	0-5
Opponents score 20 or more points:	3-7
Opponents score less than 20 points:	4-2
Outdoors:	7-8
ndoors:	0-1
Day Games:	5-7
Night Games:	2-2
Vatural Grass:	6-8
Artificial Surface	1-1

2012 PARTICIPATION CHART

Month	Sep.	Sep.	Sept.	Sept.	Oct.	Oct.	Oct.	Nov.	Nov.	Nov.	Nov.	Dec.	Dec.	Dec.	Dec.	Dec.		(plavof	f games not	
Day Location	10 at	16 vs	23 vs	30 at	7 at	15 vs	28 at	1 vs	11 at	18 at	25 vs	2 vs	9 at	16 vs	23 at	30 vs	Caree	include	d in career G-S)	
<u>Opponent</u>	<u>OAK</u>	<u>TEN</u>	<u>ATL</u>	<u>KC</u>	NO	<u>DEN</u>	CLE	KC WR	<u>TB</u>	<u>DEN</u>	BAL	CIN	PIT IR	<u>CAR</u>	NYJ IR	OAK IR	G- :	<u>G-S</u>	DNP G-S	
Ajirotutu Alexander	nor	nor	nor	nor	nor	nor	nor sub	sub	ina WR	ina sub	sub WR	sub WR	sub	WR	WR	WR	28-12	2 10-3	0 10-6	,)
Baker Barnes	ps sub	ps ina	ps sub	ps sub	ps sub	ps IR	ps IR	ina IR	ina IR	0-(78-!		0 0-0 5 11-0								
Battle Baxter	sub nor	sub nor	sub nor	RB nor	RB nor	sub nor	sub nor	sub nor	sub nor	RB nor	sub nor	sub nor	sub sub	sub sub	RB sub	RB sub	64-9 12-2		0 16-5 0 4-0	
Bigby Bird	SS	IR	IR	IR	IR sub	IR sub	72-46 14-6	0-0	5 11-11 0 5-0											
Brinkley	nor sub	nor RB	nor sub	nor ina	nor ina	nor sub	nor ina	nor sub	nor sub	nor sub	nor ina	sub	sub	sub	sub	sub	23-2	2 3-0	0 10-1	
Brown, R. Brown, V.	RB IR	sub IR	ina IR	sub IR	ina IR	sub IR	sub IR	106-74 14-4		1 14-1 16 0-0										
Bryant Butler	ps ILB	nor ILB	ps ILB	ps ILB	ps ina	ps ina	ps ina	ps ILB	ps ina	0-0 28-28		0 0-0 4 12-12								
Carr	пог	nor	nor	пог	sub	sub	sub	ina	ina	ina	sub	sub	sub	sub	sub	sub	114-2	7 6-0	2 9-0)
Cason Cattouse	CB nor	CB ps	CB ps	CB ps	CB ps	CB sub	80-49 1-0	1-0	0 16-16 0 1-0)										
Clark Clary	nor RT	nor RT	ps RT	ps RT	ps RT	ps RT	nor RT	nor RT	nor RT	nor RT	nor RT	nor RT	nor ina	nor ina	nor RT	nor RT	0-0 88-78		0 0-C 2 14-14	
Dillard English	nor sub	nor ina	nor sub	nor sub	nor ina	nor sub	nor sub	nor sub	ps sub	ps sub	7-(43-		0 0-0 1 14-0							
Floyd	WR	IR	IR	88-46	5 0-0	2 14-14														
Franklin Gachkar	DT sub	DT sub	DT sub	DT sub	sub sub	DT sub	DT sub	DT sub	DT sub	ina sub	sub sub	ina sub	sub sub	DT sub	ina sub	IR sub	126-80 32-0	32-0	3 12-9 0 16-0)
Gaither Garay	ina ina	ina ina	ina ina	LT ina	LT ina	ina ina	LT ina	LT sub	ina sub	ina sub	IR sub	IR sub	IR ina	IR sub	IR sub	IR sub	52-31 56-28		12 4-4 1 8-0	
Gates Gatson	TE ps	ina sub	TE sub	TE ps	TE ina	147-14 2-0	3 14-14	1 15-15 0 2-0												
Gilchrist	sub	sub	sub	sub	ĊВ	sub	sub	sub	sub	CB	sub	CB	CB	sub	sub	sub	30-8	3 21-0	0 16-4	
Goodman Green, L.	sub ina	sub sub	sub ina	sub ina	sub ina	sub ina	sub ina	IR ina	IR ina	IR sub	IR sub	IR sub	IR ina	IR ina	IR ina	IR ina	26-(4-(0-0	9 7-0 0 4-0	
Green, T. Gurley	LG nor	LG ps	LG ps	LG nor	ina nor	LG nor	ina nor	ina nor	LG nor	LG nor	42-28 0-0		3 13-13 0 0-0							
Guyton Hadnot	nor	ILB LG	dnp	ina sub	61-3 129-9	0-0	0 1-1 0 16-3													
Hardwick	C	C	C	C	C	C	C	C	C	C	C	C	C	C	C	C	119-11	9 50-50	0 16-16	
Harrell Harris	ps LT	ps LT	ps LT	ps sub	ps sub	ps LT	ps sub	nor sub	ps LT	ps LT	nor LT	nor LT	nor ina	ps sub	ps LT	ps sub	0-(15-	3-0	0 0-0 1 15-9	
Haslam Hobbs	ps nor	dnp nor	sub nor	LT nor	LT nor	sub nor	LT ps	10-1 0-0		0 5-3 0 0-0										
Ingram Jammer	sub CB	OLB CB	sub CB	OLB CB	sub CB	sub CB	sub CB	sub CB	16-2 172-16		0 16-2 0 16-16									
Johnson	OLB	sub	OLB	ina	OLB	OLB	OLB	OLB	158-10	9 4-4	1 15-14									
Kaeding Liuget	sub RE	sub RE	sub RE	ina RE	ina RE	ina RE	IR RE	nor RE	113-(31-29	9 29-20	4 3-0 0 16-16									
Lynch Martin	sub LE	SS LE	SS dnp	SS IR	sub IR	SS IR	68-12 48-2		0 16-4 4 12-12											
Mathews McClain	ina FB	ina FB	RB sub	sub FB	sub sub	RB sub	RB FB	RB FB	RB FB	sub FB	RB sub	RB FB	RB FB	RB sub	IR sub	IR sub	38-32 95-72		4 12-9 0 16-9	
McCoy	nor	nor	nor	nor	nor	пог	пог	nor	nor	пог	nor	nor	пог	nor	ps	nor	0-0	0-0	0 0-0	
McMichael Meachem	TE sub	TE WR	TE sub	sub sub	TE WR	TE WR	TE sub	sub ina	sub sub	TE sub	sub sub	sub sub	TE sub	sub sub	TE sub	TE sub	164-15 77-28	8-0	0 16-10 1 15-3	
Miller Molk	nor sub	nor IR	nor IR	nor IR	ps IR	0-(12-(0 0-0 4 12-0	N											
Moore Mouton	nor ina	nor ina	nor ina	nor ina	nor ina	nor ina	ps ina	ps ina	ps ina	ps ina	ps ina	ps sub	ps sub	ps sub	ps ina	ps dnp	0-(3-(0 0-0 0 3-0	10
Nelson	nor	sub	sub	sub	sub	sub	sub	6-(50-(6-0	0 6-0 0 13-0	Z									
Novak Owusu	nor ps	nor ps	nor	sub	0-0	0-0	0 0-0	ĩΕV												
Phillips Reyes	OLB sub	OLB LE	OLB LE	OLB LE	OLB LE	136-10 16-4		0 16-16 0 16-4	ΈW											
Rivers Rosario	QB sub	QB sub	QB TE	QB TE	QB sub	QB sub	QB sub	QB sub	QB sub	QB ina	QB ina	QB ina	QB sub	QB sub	QB sub	QB sub	116-112 91-26		0 16-16 3 13-2	
Royal	sub	sub	sub	sub	sub	sub	ina	ina	sub	sub	ina	ina	ina	ina	WR	WR sub	67-4 2-0	7 2-2	6 10-2 0 2-0	
Scafe Schilling	ps nor	ps sub	ps sub	sub ina	ina	11-2	2 0-0	0 2-0												
Scifres Spikes	sub ILB	150-(219-21		0 16-0 0 16-16																
Spurlock Stuckey	sub sub	sub sub	sub sub	sub sub	nor sub	ina ina	sub sub	WR IR	sub IR	sub IR	*56-: 27-(0 *14-2 4 12-0							
Taylor	ina	sub	sub	sub	SS	IR	4-: 38-!	L 0-0	1 4-1											
Thomas Vasquez	sub RG	DT RG	sub RG	sub RG	sub RG	DT RG	DT RG	54-54	1 21-21	0 16-16										
Weddle Wells	FS nor	FS RT	FS RT	FS IR	FS IR	92-71 119-91		0 16-16 2 2-2												
Whitehurst Williams		dnp sub	dnp ILB	dnp ILB	dnp ina	dnp ina	dnp ILB	11-4 138-68		0 0-0 2 14-3										
Willie	ps	ina	ina IR	0-(37-(0-0	0 0-0														
Windt Wright	sub sub	sub ina	sub ina	sub ina	sub ina	sub	sub ina	sub sub	sub sub	sub sub	IR sub	IR sub	IR sub	IR sub	IR sub	sub	37-0 17-0		6 10-0 6 10-0	
*Includes 6	GP wi	th 1 GS	tor Ja	ıcksonv	ılle in Z	2012														

Capital letters denote starter and position.
dnp — Did not play ps — Practice Squad ina —Inactive nor — Not on Roster ir — Injured reserve sub — Substitute ps-i — Practice Squad Injured

2012 GAME SUMMARIES

Score by Quarters

San Diego Chargers 22, Oakland Raiders 14 Monday, September 10, 2012 O.Co. Coliseum (Oakland, CA)

Special teams was a key component as the Chargers opened the 2012 season with a 22-14 win over the Oakland Raiders on ESPN's Monday Night Football. The Chargers kicked five field goals, blocked a punt, forced two other punts to be aborted, and only allowed the Raiders one kickoff return for a total of six yards. San Diego's defense registered three sacks and nine tackles for loss and it kept Oakland out of the end zone for the first 59:06 of the game.

San D)ieg	o Charg		Q2 7 3	Q3 6 0	Q4 6 8	22	-	
TM	Q	Time						SD	OAK
OAK	1	4:56	Janikowski 51 yd Field (Goal (7-33, 2:55)			0	3
SD	1	1:00	Kaeding 23 yd Field Goa	ıl (9-1	74, 3:56)			3	3
SD	2	3:10	Floyd 6 yd pass from Riv	/ers (Kaeding kick	(13-90), 8:06)	10	3
OAK	2	0:04	Janikowski 19 yd Field 0	Goal (14-78, 3:06)			10	6
SD	3	6:01	Kaeding 28 yd Field Goa	ıl (7-2	29, 2:42)			13	6
SD	3	1:49	Kaeding 19 yd Field Goa	1 (4-	7, 2:31)			16	6
SD	4	12:48	Kaeding 41 yd Field Goa	ıl (9-:	32, 3:02)			19	6
SD	4	5:06	Kaeding 45 yd Field Goa	ıl (8-:	15, 4:46)			22	6
OAK	4	0:54	Streater 2 yd pass from Palm	ner (Pa	lmer-Streater p	ass) (12-	80, 4:12)	22	14
Atten	dar	nce — 61	,896						
	San E Oakla TM OAK SD SD OAK SD SD SD SD OAK	San Dieg Oakland TM Q OAK 1 SD 1 SD 2 OAK 2 SD 3 SD 3 SD 3 SD 4 SD 4 OAK 4	San Diego Charge Oakland Raiders TM Q Time OAK 1 4:56 SD 1 1:00 SD 2 3:10 OAK 2 0:04 SD 3 1:49 SD 4 12:48 SD 4 5:06 OAK 4 0:54	San Diego Chargers 3 Oakland Raiders 3 TM Q Time Play Description (PAT OAK 1 4.56 Janikowski 51 yd Field Gos SD 1 1:00 kaeding 23 yd Field Gos SD 2 3:10 Floyd 6 yd pass from Rh OAK 2 0:04 Janikowski 19 yd Field Gos SD 3 6:01 Kaeding 28 yd Field Gos SD 4 12:48 Kaeding 41 yd Field Gos SD 4 12:48 Kaeding 45 yd Field Gos SD 4 5:06 Kaeding 45 yd Field Gos	San Diego Chargers 3 7 Oakland Raiders 3 3 7 TM Q Time Play Description (PAT & Dried Goal (SD L) 3 3 1 OAK 1 4:56 Janikowski 51 yd Field Goal (9-5 3 9 3 9	San Diego Chargers 3 7 6 Oakland Raiders 3 3 0 TM Q Time Play Description (PAT & Drive) OAK 1 4:56 Janikowski 51 yd Field Goal (7-33, 2:55) SD 1 1:00 Kaeding 23 yd Field Goal (9-74, 3:56) SD 2 3:10 Floyd 6 yd pass from Rivers (Kaeding kilder) SD 3 6:01 Kaeding 28 yd Field Goal (14-78, 3:06) SD 3 1:49 Kaeding 28 yd Field Goal (4-7, 2:31) SD 4 12:48 Kaeding 19 yd Field Goal (6-32, 3:02) SD 4 5:06 Kaeding 45 yd Field Goal (8-15, 4:46) OAK 4 0:54 Streater 2 yd pass from Palmer (Palmer-Streater pater)	San Diego Chargers 3 7 6 6 Oakland Raiders 3 3 7 6 6 TM Q Time Play Description (PAT & Drive) OAK 1 4:56 Janikowski 51 yd Field Goal (9-74, 3:56) SD 1 1:00 Kaeding 23 yd Field Goal (9-74, 3:56) SD 2 3:10 Floyd 6 yd pass from Rivers (Kaeding kick) (13-90 OAK 2 0:04 Janikowski 19 yd Field Goal (14-78, 3:06) SD 3 6:01 Kaeding 28 yd Field Goal (7-29, 2:42) SD 3 1:49 Kaeding 19 yd Field Goal (7-29, 2:42) SD 4 12:48 Kaeding 41 yd Field Goal (9-32, 3:02) SD 4 12:48 Kaeding 45 yd Field Goal (8-15, 4:46) OAK 4 5:06 Kaeding 45 yd Field Goal (8-15, 4:46) OAK 4 0:54 Streater 2 yd pass from Palmer (Palmer-Streater pass) (12-4)	San Diego Chargers 3 7 6 6 22 Oakland Raiders 3 3 7 6 6 22 TM Q Time Play Description (PAT & Drive) OAK 1 4:56 Janikowski 51 yd Field Goal (7-33, 2:55) SD 1 1:00 Kaeding 23 yd Field Goal (9-74, 3:56) SD 2 3:10 Floyd 6 yd pass from Rivers (Kaeding kick) (13-90, 8:06) OAK 2 0:04 Janikowski 19 yd Field Goal (14-78, 3:06) SD 3 6:01 Kaeding 28 yd Field Goal (7-29, 2:42) SD 3 1:49 Kaeding 19 yd Field Goal (4-7, 2:31) SD 4 12:48 Kaeding 41 yd Field Goal (9-32, 3:02) SD 4 12:48 Kaeding 45 yd Field Goal (8-15, 4:46) OAK 4 5:06 Kaeding 45 yd Field Goal (8-15, 4:46) OAK 4 0:54 Streater 2 yd pass from Palmer (Palmer-Streater pass)(12-80, 4:12)	Oakland Raiders 3 8 14 TM Q Time Play Description (PAT & Drive) SD OAK 1 4:56 Janikowski 51 yd Field Goal (17-33, 2:55) 0 SD 1 0.0 Kaeding 23 yd Field Goal (6-74, 3:56) 3 SD 2 3:10 Floyd 6 yd pass from Rivers (Kaeding kick) (13-90, 8:06) 10 OAK 2 0:04 Janikowski 19 yd Field Goal (14-78, 3:06) 10 SD 3 1:49 Kaeding 28 yd Field Goal (7-29, 2:42) 13 SD 4 1:48 Kaeding 19 yd Field Goal (4-7, 2:31) 16 SD 4 1:248 Kaeding 41 yd Field Goal (9-32, 3:02) 19 SD 4 5:06 Kaeding 45 yd Field Goal (8-15, 4:46) 22 OAK 4 0:54 Streater 2 yd pass from Palmer (Palmer-Streater pass) (12-80, 4:12) 22

TEAM STATISTICS TOTAL FIRST DOWNS	SD 15	OAK 21
By Rushing By Passing	11	3 15
By Penalty	3	3
THIRD DOWN FEFICIENCY	5-13-38%	5-15-33%
FOURTH DOWN FFFICIENCY	0-0-0%	0-2-0%
TOTAL NET YARDS	258	321
Total Offensive Plays (inc. times thrown passing)	54	69
Average gain per offensive play	4.8	4.7
NET YARDS RUSHING	32	45
Total Rushing Plays	20	20
Average gain per rushing play	1.6	2.3
Tackles for a loss-number and yards	3-9	2-14
NET YARDS PASSING	226	276
Times thrown - yards lost attempting to pass	1-5 231	3-21 297
Gross yards passing PASS ATTEMPTS-COMPLETIONS-HAD INTERCEPTED		46-32-0
Avg gain per pass play (inc.# thrown passing)	66	5.6
KICKOFFS Number-In End Zone-Touchbacks	7-6-6	4-2-0
PUNTS Number and Average	3-54.3	3-38.0
Had Blocked	0	1
FGs - PATs Had Blocked	0-0	0-0
Net Punting Average	49.3	32.0
TOTAL RETURN YARDAGE (Not Including Kickoffs)	18	15
No. and Yards Punt Returns	2-18	1-15
No. and Yards Kickoff Returns	4-76	1-6
No. and Yards Interception Returns	0-0	0-0
PENALTIES Number and Yards FUMBLES Number and Lost	9-78 0-0	6-35 4-1
TOUCHDOWNS	1	4-1
Rushina	0	0
Passing	ĭ	ĭ
EXTRA POINTS Made-Attempts	1-1	1-1
Kicking Made-Attempts	1-1	0-0
Passing Made-Attempts	0-0	1-1
FIELD GOALS Made-Attempts	5-5	2-2
RED ZONE EFFICIENCY	1-5-20%	1-2-50%
GOAL TO GO EFFICIENCY	1-3-33%	1-1-100%
SAFETIES	.0	.0
FINAL SCORE	22	14
TIME OF POSSESSION	30:34	29:26

				Fi	na	ΙI	nd	livid	ual Statistic	cs							
	San	Diego	Char	gers						Oa	kland	Raid	lers				
RUSHING		-	ATT	YDS	AV	3	LG	TD	RUSHING			ATT	YDS	AVG	3	LG	TD
C.Brinkley			10	12	1.	2	6	0	D.McFadden			15	32	2.1	ı	8	0
E.Royal			2	12	6.	0	11	0	M.Goodson			2	13	6.5	5	11	0
R.Brown			5	5	1.	0	4	0	S.Lechler			2	0	0.0)	0	0
L.McClain			2	5	2.	5	4	0	M.Reece			1	0	0.0)	0	0
P.Rivers			1	-2	-2.	0	-2	0									
Total			20	32	1.	6	11	0	Total			20	45	2.3	3	11	0
PASSING	ATT	CMP	YDS	SK/YD	TD	LG	IN	RT	PASSING	ATT	СМР	YDS	SK/YD	TD	LG	IN	RT
P.Rivers	33	24	231	1/5	1	46	0	102.0	C.Palmer	46	32	297	3/21	1	26	0	94.2
Total	33	24	231	1/5	1	46	0	102.0	Total	46	32	297	3/21	1	26	0	94.2
PASS RECEIVING		TAR	REC	YDS	AV	3	LG	TD	PASS RECEIVING		TAR	REC	YDS	AVG	3	LG	TD
R.Brown		5	5	26	5.	2	7	0	D.McFadden		18	13	86	6.6	5	17	0
M.Floyd		6	4	66	16.	5	25	1	B.Myers		5	5	65	13.0)	26	0
A.Gates		8	4	43	10.	8	17	0	D.Hagan		5	4	44	11.0)	17	0
L.McClain		4	4	15	3.	8	7	0	R.Streater		10	4	27	6.8	3	13	1
C.Brinkley		5	3	28	9.	3	12	0	D.Heyward-Bey		5	3	43	14.3	3	21	0
R.Meachem		2	2	49	24.	5	46	0	M.Reece		2	2	20	10.0)	15	0
E.Royal		2	2	4	2.	0	7	0	D.Ausberry		1	1	12	12.0)	12	0
D.Rosario		1	0	0	0.	0	0	0									
Total		33	24	231	9.	6	46	1	Total		46	32	297	9.3	3	26	1
INTERCEPTIONS			NO	YDS	AV	3	LG	TD	INTERCEPTIONS			NO	YDS	AVG	3	LG	TD
Total			0	0		0	0	0	Total			0	0	0)	0	0
PUNTING	NO	YDS	AVG	NET	т	ВІ	N20	LG	PUNTING	NO	YDS	AVG	NET	TE	3 1	N20	LG
M.Scifres	3	163	54.3	49.3		0	2	55	S.Lechler	2	114	57.0	32.0)	0	62
									[BLOCKED]	1	0		0.0	0)	0	0
Total	3	163	54.3	49.3		0	2	55	Total	3	114	38.0	32.0	0)	0	62
PUNT RETURNS		NO	YDS	AVG	P	С	LG	TD	PUNT RETURNS		NO	YDS	AVG	FC	2	LG	TD
E.Royal		2	18	9.0		0	14	0	P.Adams		1	15	15.0	1		15	0
									[DOWNED]		1	0	0.0	0)	0	0
Total		2	18	9.0		0	14	0	Total		1	15	15.0	1	1	15	0
KICKOFF RETURNS		NO	YDS	AVG	P	С	LG	TD	KICKOFF RETURNS		NO	YDS	AVG	FC	2	LG	TD
R.Goodman		3	76	25.3		0	34	0	T.Jones		1	6	6.0) _	6	0
M.Ingram		1	0	0.0		0	0	0	[TOUCHBACK]		6	0	0.0	0)	0	0
Total		4	76	19.0		0	34	0	Total		1	6	6.0	0)	6	0

San Diego Chargers 38, Tennessee Titans 10 Sunday, September 16, 2012 Qualcomm Stadium (San Diego, CA)

The Chargers played their 2012 home opener and started off a special afternoon by retiring jersey No. 55 that was worn for so many years by the late Junior Seau. The Bolts took the field in special all-white uniforms and soundly beat the Tennessee Titans, 38-10. The Chargers offense held the ball for 43:39, its highest time of possession tally since 1978, and the Chargers defense held Tennessee to just 1-of-9 on third downs (11%) while registering six three-and-outs along with a seventh drive that ended with an interception after just two plays.

Q1 Q2

Q3 Q4

Total

		ee Titans go Charg		0 14	3	7 7	0 14	10 38)	
TM	Q	Time	Play Descript	ion (PAT	& Drive	2)			SD	OAK
SD	1	8:52	Rosario 11 yd	pass from	Rivers (Kaeding kid	k) (12-7:	1, 6:08)	0	7
SD	1	4:15	Rosario 4 yd p	ass from	Rivers (Kaeding ki	:k) (6-31	, 3:43)	0	14
SD	2	12:15	Kaeding 26 yo	Field Goa	al (9-50	, 5:24)			0	17
TEN	2	4:42	Bironas 23 yd	Field Goa	I (10-8	1, 3:21)			3	17
SD	3	3:29	Rosario 15 yd	pass from	n Rivers	(Kaeding k	ick) (8-8	8, 5:17)	3	24
TEN	3	2:20	Wright 15 yd	pass from	Locker	(Bironas ki	ck) (3-32	2, 1:09)	10	24
SD	4	10:33	Battle 1 yd rui	n (Kaedino	kick) (11-80, 6:4	7)		10	31
SD	4	1:13	Battle 1 yd rui	n (Kaeding	kick) (13-69, 8:2	9)		10	38
Atten	ıdar	nce — 60),804							

TEAM STATISTICS	TEN	SD
TOTAL FIRST DOWNS	9	27
By Rushing By Passing	1 7	10 16
By Penalty	1	10
THIRD DOWN EFFICIENCY	1-9-11%	10-17-59%
FOURTH DOWN EFFICIENCY	0-0-0%	1-1-100%
TOTAL NET YARDS	212	416
Total Offensive Plays (inc. times thrown passing)	40 5.3	75 5.5
Average gain per offensive play NET YARDS RUSHING	5.3 38	5.5 148
Total Rushing Plays	10	39
Average gain per rushing play	3.8	3.8
Tackles for a loss-number and yards	0-0	3-7
NET YARDS PASSING	174	268
Times thrown - yards lost attempting to pass Gross yards passing	0-0 174	4-16 284
PASS ATTEMPTS-COMPLETIONS-HAD INTERCEPTED	30-15-1	32-24-1
Avg gain per pass play (inc.# thrown passing)	5.8	7.4
KICKOFFS Number-In End Zone-Touchbacks	3-3-1	7-4-0
PUNTS Number and Average	7-51.6	4-49.3
Had Blocked FGs - PATs Had Blocked	0 0-0	0 0-0
Net Punting Average	48.6	41.8
TOTAL RETURN YARDAGE (Not Including Kickoffs)	41	9
No. and Yards Punt Returns	3-30	1-1
No. and Yards Kickoff Returns	7-177	2-74 1-8
No. and Yards Interception Returns PENALTIES Number and Yards	1-11 8-59	1-8 4-41
FUMBLES Number and Lost	0-0	3-0
TOUCHDOWNS	1	
Rushing	0	5 2 3
Passing	1 1-1	5-5
EXTRA POINTS Made-Attempts Kicking Made-Attempts	1-1	5-5 5-5
FIELD GOALS Made-Attempts	1-1	1-1
RED ZONE EFFICIENCY	1-2-50%	5-6-83%
GOAL TO GO EFFICIENCY	0-0-0%	4-5-80%
SAFETIES FINAL SCORF	0 10	0 38
TIME OF POSSESSION	16:21	36 43:39
0 033233.011	10.21	15.55

	Ton	ness	o Tie							Con	Diego	Cha	****			
RUSHING	iei	illessi	ATT	YDS	AVG		LG	TD	RUSHING	San	Diego	ATT	YDS	AVG	LO	тр
1.Locker			2	21	10.5	_	20	0	1.Battle			14	69	4.9	- 10	. 2
C.Johnson			8	17	2.1		7	0	C.Brinkley			18	43	2.4	1	. 0
									I. McClain			2	19	9.5	- 1	, 0
									P.Rivers			1	9	9.0		
									R.Brown			4	8	2.0		. 0
Total			10	38	3.8		20	0	Total			39	148	3.8	1	2
PASSING	ATT	СМР	YDS	SK/YD	TD	LG 1	EN	RT	PASSING	ATT	СМР	YDS	SK/YD	TD	LG IN	RT
J.Locker	30	15	174	0/0	1	46	1	65.1	P.Rivers	32	24	284	4/16	3	31 1	119.8
Total	30	15	174	0/0	1	46	1	65.1	Total	32	24	284	4/16	3	31 1	119.8
PASS RECEIVING		TAR	REC	YDS	AVG		LG	TD	PASS RECEIVING		TAR	REC	YDS	AVG	LG	TD
D.Williams		6	4	45	11.3		18	0	M.Floyd		8	6	109	18.2	2	. 0
J.Cook		6	3	23	7.7		13	0	D.Rosario		4	4	48	12.0	18	3
K.Wright		8	2	24	12.0	1	15	1	R.Brown		4	4	26	6.5		0
N.Washington		2	2	20	10.0)	16	0	C.Brinkley		4	4	23	5.8	1	. 0
C.Johnson		3	2	11	5.5		12	0	R.McMichael		4	3	29	9.7	13	0
C.Stevens		1	1	46	46.0	1	46	0	E.Royal		3	2	18	9.0	20	0
K.Britt		2	1	5	5.0)	5	0	L.Green		1	1	31	31.0	3:	. 0
T.Thompson		1	0	0	0.0)	0	0	R.Meachem		4	0	0	0.0		0
Total		29	15	174	11.6		46	1	Total		32	24	284	11.8	3	. 3
INTERCEPTIONS			NO	YDS	AVG		LG	TD	INTERCEPTIONS			NO	YDS	AVG	LG	TD
A.Verner			1	11	11.0)	11	0	E.Weddle			1	8	8.0		0
Total			1	11	11.0)	11	0	Total			1	8	8.0		0
PUNTING	NO	YDS	AVG	NET	TB	IN	20	LG	PUNTING	NO	YDS	AVG	NET	TB	IN20	LG
B.Kern	7	361	51.6	48.6	1		3	63	M.Scifres	4	197	49.3	41.8	0		. 62
Total	7	361	51.6	48.6	1		3	63	Total	4	197	49.3	41.8	0		62
PUNT RETURNS		NO	YDS	AVG	FC	: 1	LG	TD	PUNT RETURNS		NO	YDS	AVG	FC	Le	TD
D.Reynaud		3	30	10.0	1		16	0	E.Royal		1	1	1.0	0		
									M.Spurlock		0	0	0.0	2		
									[OUT OF BOUNDS]		3	0	0.0	0		
									[TOUCHBACK]		1	0	0.0	0		
Total		3	30	10.0	1		16	0	Total		1	1	1.0	2		. 0
KICKOFF RETURNS		NO	YDS	AVG	FC		LG	TD	KICKOFF RETURNS		NO	YDS	AVG	FC		
L.Hawkins		4	130	32.5	0		71	0	R.Goodman		2	74	37.0	0		
D.Reynaud		3	47	15.7	0)	18	0	[TOUCHBACK]		1	0	0.0	0		

Atlanta Falcons 27, San Diego Chargers 3 Sunday, September 23, 2012 Qualcomm Stadium (San Diego, CA)

The Chargers suffered their first loss of the 2012 season, falling to the Atlanta Falcons, 27-3 at Qualcomm Stadium. The Bolts committed three costly turnovers and had their streak of 151-straight games scoring at least one touchdown come to an end.

Score by Quarters	Q1	Q2	Q3	Q4	Total 27 3
Atlanta Falcons	6	14	0	7	
San Diego Chargers	0	0	3	0	
TM Q Time Play Descrip	tion (PA	T & Drive	e)		ATL

TM	Q	Time	Play Description (PAT & Drive)	ATL	SD
ATL	1	9:43	Rodgers 8 yd pass from Ryan (run failed) (10-80, 5:17)	6	0
ATL	2	2:32	Gonzalez 7 yd pass from Ryan (Bryant kick) (17-96, 7:59) 13	0
ATL	2	0:54	Jones 9 yd pass from Ryan (Bryant kick) (4-29, 0:59)	20	0
SD	3	11:10	Kaeding 41 yd Field Goal (13-41, 3:50)	20	3
ATL	4	8:51	Turner 7 yd run (Bryant kick) (3-32, 1:35)	27	3
Atten	dar	nco _ 61	797		

TEAM STATISTICS	ATL	SD
TOTAL FIRST DOWNS	25	15
By Rushing	5	6
By Passing	18	9
By Penalty	2	0
THIRD DOWN EFFICIENCY	8-13-62%	5-11-45%
FOURTH DOWN EFFICIENCY	0-0-0%	0-0-0%
TOTAL NET YARDS	384	280
Total Offensive Plays (inc. times thrown passing)	68	56
Average gain per offensive play	5.6	5.0
NET YARDS RUSHING	119	116
Total Rushing Plays	26	17
Average gain per rushing play	4.6	6.8
Tackles for a loss-number and yards	1-1	0-0
NET YARDS PASSING	265	164
Times thrown - yards lost attempting to pass	2-10	1-9
Gross yards passing	275	173
PASS ATTEMPTS-COMPLETIONS-HAD INTERCEPTED	40-30-1	38-21-2
Avg gain per pass play (inc.# thrown passing)	6.3	4.2
KICKOFFS Number-In End Zone-Touchbacks	5-4-4	2-2-2
PUNTS Number and Average	5-44.6	4-51.5
Had Blocked	0	0
FGs - PATs Had Blocked	0-0	0-0
Net Punting Average	42.4	38.0
TOTAL RETURN YARDAGE (Not Including Kickoffs)	32	14
No. and Yards Punt Returns	2-34	2-11
No. and Yards Kickoff Returns	0-0	1-31
No. and Yards Interception Returns	22	1-3
PENALTIES Number and Yards	2-15	4-17
FUMBLES Number and Lost	0-0	2-2
TOUCHDOWNS	4	0
Rushing	1	0
Passing	3	0
EXTRA POINTS Made-Attempts	3-4	0-0
Kicking Made-Attempts	3-3	0-0
Rushing Made-Attempts	0-1	0-0
FIELD GOALS Made-Attempts	0-0	1-1
RED ZONE EFFICIENCY	4-5-80%	0-2-0%
GOAL TO GO EFFICIENCY	3-3-100%	0-1-0%
SAFETIES	0	0
FINAL SCORE	27	3
TIME OF POSSESSION	36:14	23:46

Final Individual Statistics

					Hu		IIU	IAIC	iuui Statisti	u						
	At	lanta	Falco	ns					San Diego Chargers							
RUSHING			ATT	YDS	AV	G	LG	TD	RUSHING		-	ATT	YDS	AVG	LG	TD
M.Turner			14	80	5.	.7	25	1	J.Battle			3	55	18.3	52	0
Jz. Rodgers			10	32	3.	2	9	0	R.Mathews			10	44	4.4	7	0
M.Ryan			1	4	4.	.0	4	0	E.Royal			1	10	10.0	10	0
J.Snelling			1	3	3.	.0	3	0	C.Brinkley			1	5	5.0	5	0
									P.Rivers			2	2	1.0	3	0
Total			26	119	4.	6	25	1	Total			17	116	6.8	52	0
PASSING	ATT	СМР	YDS	SK/YD	TD	LG	IN	RT	PASSING	ATT	СМР	YDS	SK/YD	TD I	LG IN	RT
M.Ryan	40	30	275	2/10	3	29	1	107.8	P.Rivers	38	21	173	1/9	0	28 2	45.2
Total	40	30	275	2/10	3	29	1	107.8	Total	38	21	173	1/9	0	28 2	45.2
PASS RECEIVING		TAR	REC	YDS	AV	G	LG	TD	PASS RECEIVING		TAR	REC	YDS	AVG	LG	TD
T.Gonzalez		12	9	91	10.	1	15	1	R.Mathews		8	5	32	6.4	11	0
J.Jones		7	5	67	13.	4	29	1	R.Meachem		7	4	43	10.8	19	0
R.White		8	5	55	11.	.0	19	0	M.Floyd		9	3	52	17.3	28	0
Jz. Rodgers		5	5	35	7.	.0	11	1	A.Gates		7	3	22	7.3	14	0
H.Douglas		2	2	13	6.	5	10	0	C.Brinkley		2	2	12	6.0	7	0
M.Turner		2	2	1	0.	5	1	0	E.Royal		3	2	7	3.5	4	0
J.Snelling		1	1	12	12.	.0	12	0	R.McMichael		1	1	5	5.0	5	0
M.Palmer		1	1	1	1.	.0	1	0	D.Rosario		1	1	0	0.0	0	0
T.Gallarda		1	0	0	0.	.0	0	0								
Total		39	30	275	9.	2	29	3	Total		38	21	173	8.2	28	0
INTERCEPTIONS			NO	YDS	AV	G	LG	TD	INTERCEPTIONS			NO	YDS	AVG	LG	TD
T.DeCoud			2	-2	-1.	.0	0	0	A.Cason			1	3	3.0	3	0
Total			2	-2	-1.	.0	0	0	Total			1	3	3.0	3	0
PUNTING	NO	YDS	AVG	NET	т	в и	120	LG	PUNTING	NO	YDS	AVG	NET	тв	IN20	LG
M.Bosher	5	223	44.6	42.4		0	2	53	M.Scifres	4	206	51.5	38.0	1	0	64
Total	5	223	44.6	42.4		0	2	53	Total	4	206	51.5	38.0	1	0	64
PUNT RETURNS		NO	YDS	AVG	P	С	LG	TD	PUNT RETURNS		NO	YDS	AVG	FC	LG	TD
D.Franks		2	34	17.0		0	22	0	M.Spurlock		1	8	8.0	3	8	0
[OUT OF BOUNDS]		1	0	0.0		0	0	0	E.Royal		1	3	3.0	0	3	0
[TOUCHBACK]		1	0	0.0		0	0	0								
Total		2	34	17.0		0	22	0	Total		2	11	5.5	3	8	0
KICKOFF RETURNS		NO	YDS	AVG	P	С	LG	TD	KICKOFF RETURNS		NO	YDS	AVG	FC	LG	TD
[TOUCHBACK]		2	0	0.0		0	0	0	R.Goodman [TOUCHBACK]		1 4	31 0	31.0	0	31 0	0
Total		0	0	0.0		0	0	0	Total		1	31	31.0	0	31	

San Diego Chargers 37, Kansas City Chiefs 20 Sunday, September 30, 2012 Arrowhead Stadium (Kansas City, MO)

The Chargers took advantage of six Kansas City turnovers and defeated the Chiefs, 37-20, at Arrowhead Stadium. The Chargers had five takeways in the first half, their most in a half since Sept. 7, 1997 at New Orleans. The six takeaways were the most in a game since Sept. 19, 2010 vs. Jacksonville and they led to 24 points against the Chiefs. It was the Chargers' most points off turnovers in a game since scoring 28 against the Chiefs Nov. 29, 2009, and the Bolts' 37 points scored was the most in a game at Arrowhead Stadium since 1986.

Q1 Q2

Q3

Score by Quarters

		o Charg ity Chief			0 7	10 7	37 20	
TM	Q	Time	Play Description (PAT & Dr	ive)		SD	KC
SD	1	10:04	Royal 4 yd pass fro	m Rivers	(Novak kick	(9-76, 4:56)	7	0
SD	1	6:26	Novak 24 yd Field	Goal (5-2	2, 2:13)		10	0
SD	1	5:28	Battle 1 yd run (No	vak kick)	(2-5, 0:44)		17	0
SD	2	8:09	Novak 47 yd Field	Goal (6-4	2, 3:47)		20	0
KC	2	5:09	Charles 37 yd run (pass faile	d) (5-85, 2:	19)	20	6
SD	2	2:51	Butler 21 yd interco	eption ret	urn (Novak	. kick)	27	6
KC	3	8:40	Charles 13 yd pass	from Cas	sel (Succor	kick) (13-80,	6:20)27	13
SD	4	7:54	Battle 4 yd pass fro	om Rivers	(Novak kic	k) (9-49, 5:31)	34	13
KC	4	5:29	Bowe 29 yd pass fi	rom Casse	el (Succop l	(ick) (7-71, 2:2	5) 34	20
SD	4	1:56	Novak 45 vd Field	Goal (9-5	3, 3:33)		37	20
Atton	dan	co 60	070					

TEAM STATISTICS	SD	кс
TOTAL FIRST DOWNS	19	25
By Rushing	7	6
By Passing	9	15
By Penalty	3	4
THIRD DOWN EFFICIENCY FOURTH DOWN FFFICIENCY	3-12-25% 0-0-0%	4-10-40% 0-0-0%
TOTAL NET YARDS	293	349
Total Offensive Plays (inc. times thrown passing)	60	66
Average gain per offensive play	4.9	5.3
NET YARDS RUSHING	104	115
Total Rushing Plays	34	22
Average gain per rushing play	3.1	5.2
Tackles for a loss-number and yards	2-5	3-14
NET YARDS PASSING	189 3-20	234 2-17
Times thrown - yards lost attempting to pass Gross yards passing	3-20 209	2-17 251
PASS ATTEMPTS-COMPLETIONS-HAD INTERCEPTED		42-24-3
Avg gain per pass play (inc.# thrown passing)	7.3	5.3
KICKOFFS Number-In End Zone-Touchbacks	8-7-3	4-4-2
PUNTS Number and Average	5-53.8	4-51.3
Had Blocked	0	0
FGs - PATs Had Blocked	0-0 42.0	0-0 51.3
Net Punting Average TOTAL RETURN YARDAGE (Not Including Kickoffs)	73	51.5 40
No. and Yards Punt Returns	1-0	3-39
No. and Yards Kickoff Returns	2-53	4-109
No. and Yards Interception Returns	3-73	1-1
PENALTIES Number and Yards	7-75	9-80
FUMBLES Number and Lost	2-0	4-3
TOUCHDOWNS	4	3
Rushing Passina	1 2	3 1 2
Interceptions	1	0
EXTRA POINTS Made-Attempts	4-4	2-3
Kicking Made-Attempts	4-4	2-2
Passing Made-Attempts	0-0	0-1
FIELD GOALS Made-Attempts	3-3	0-0
RED ZONE EFFICIENCY GOAL TO GO EFFICIENCY	3-4-75% 3-3-100%	1-1-100% 0-0-0%
SAFFTIES	2-2-100%	0-0-0%
FINAL SCORE	37	20
TIME OF POSSESSION	33:52	26:08

				Fi	nal	ľn	divid	lual Statisti	CS						
	San	Diego	Char	gers					Kar	ısas C	ity Cl	niefs			
RUSHING			ATT	YDS	AVG		.G TD	RUSHING			ATT	YDS	AVG	LG	TI
R.Mathews			14	61	4.4		14 0	J.Charles			17	92	5.4	37	
J.Battle			15	39	2.6		12 1	C.Gray			1	15	15.0	15	
L.McClain			2	4	2.0)	4 0	S.Draughn			4	12	3.0	7	
P.Rivers			3	0	0.0)	1 0								
Total			34	104	3.1		14 1	Total			22	119	5.4	37	
PASSING	ATT	СМР	YDS	SK/YD	TD	LG I	N RT	PASSING	ATT	CMP	YDS	SK/YD	TD I	G IN	R
P.Rivers	23	18	209	3/20	2	33	1 115.4	M.Cassel	42	24	251	2/17	2 2	29 3	60.
Total	23	18	209	3/20	2	33	1 115.4	Total	42	24	251	2/17	2	29 3	60.
PASS RECEIVING		TAR	REC	YDS	AVG		.G TD	PASS RECEIVING		TAR	REC	YDS	AVG	LG	TE
J.Battle		4	4	42	10.5		18 1	D.Bowe		12	7	108	15.4	29	
A.Gates		3	3	59	19.7		33 0	J.Baldwin		5	4	50	12.5	25	
R.Brown		3	3	50	16.7	,	21 0	S.Draughn		5	4	34	8.5	18	
E.Roval		5	3	16	5.3		8 1	J.Charles		4	3	23	7.7	13	
M.Flovd		3	2	23	11.5	;	21 0	T.Moeaki		4	3	18	6.0	12	
R.Mathews		2	5	21	10.5		13 0	D.McCluster		4	2	6	3.0	4	
L.McClain		1	1	-2	-2.0		-2 0	S.Breaston		1	1	12	12.0	12	
R Meachem		,	0	0	0.0		0 0	S.Maneri		3	0	0	0.0	0	
		-	-	-				C.Grav		1	0	0	0.0	0	
								N.Fachus		1	0	0	0.0	0	
Total		23	18	209	11.6		33 2	Total		40	24	251	10.5	29	
INTERCEPTIONS			NO	YDS	AVG		G TD	INTERCEPTIONS			NO	YDS	AVG	LG	т
A.Cason			1	31	31.0) :	31 0	B.Flowers			1	1	1.0	1	
E.Weddle			1	21	21.0) :	21 0								
D.Butler			1	21	21.0		1 1								
Total			3	73	24.3	:	31 1	Total			1	1	1.0	1	
PUNTING	NO	YDS	AVG	NET	ТВ	IN2	0 LG	PUNTING	NO	YDS	AVG	NET	тв	IN20	L
M.Scifres	5	269	53.8	42.0	1		0 66	D.Colquitt	4	205	51.3	51.3	0	3	6
Total	5	269	53.8	42.0	1		0 66	Total	4	205	51.3	51.3	0	3	6
PUNT RETURNS		NO	YDS	AVG	FC	: 1	G TD	PUNT RETURNS		NO	YDS	AVG	FC	LG	Т
E.Royal		1	0	0.0	1		0 0	J.Arenas		3	39	13.0	0	18	
[DOWNED]		2	0	0.0	0)	0 0	[OUT OF BOUNDS]		1	0	0.0	0	0	
								[TOUCHBACK]		1	0	0.0	0	0	
Total		1	0	0.0	1		0 0	Total		3	39	13.0	0	18	
KICKOFF RETURNS		NO	YDS	AVG	FC	_	G TD	KICKOFF RETURNS		NO	YDS	AVG	FC	LG	Т
R.Goodman		2	53	26.5	0		3 0	S.Draughn		3	76	25.3	0	29	
[TOUCHBACK]		2	0	0.0	0)	0 0	C.Gray		1	33	33.0	0	33	
								[OUT OF BOUNDS]		1	0	0.0	0	0	
								[TOUCHBACK]		3	0	0.0	0	0	



Total

New Orleans Saints 31, San Diego Chargers 24 Sunday, October 7, 2012 Mercedes-Benz Superdome (New Orleans, LA)

The Chargers took on the New Orleans Saints before a national television audience on NBC's Sunday Night Football and lost a heartbreaker, 31-24. The Chargers scored first and led by 10 late in the third quarter, but the Saints went on a 17-0 run to close out the game and the Chargers saw their record fall to 3-2. San Diego did have a chance to tie the game late, but three straight penalties were called during the Chargers' final drive, including a pair that wiped out completions of 28 and 23 yards and the drive ended with a sack-fumble which allowed the Saints to run out the clock for the win.

San E	Diego	Quarte o Charg ans Sai	ers	Q1 7 7	Q2 10 7	Q3 7 7	Q4 0 10	Tota 24 31	+	
TM	Q	Time	Play Descript	ion (PA	T & Driv	e)			SD	NO
SD	1	6:56	Meachem 15 y	d pass f	rom Rive	rs (Novak	kick) (7-9	1, 3:26)	7	0
NO	1	2:58	Henderson 40	yd pass	from Bre	es (Hartley	kick) (9-8	0, 3:58)	7	7
SD	2	9:58	Novak 20 yd F	ield Go	al (8-63,	4:08)			10	7
NO	2	7:19	Colston 19 yd	pass fro	m Brees	(Hartley ki	ck) (7-80,	2:39)	10	14
SD	2	0:36	Meachem 44 y	d pass fr	rom River	s (Novak k	ick) (4-86	, 1:12)	17	14
SD	3	12:27	Mathews 13 y	d run (N	Novak kid	:k) (3-25,	1:19)		24	14
NO	3	0:11	Colston 16 yd	pass fro	m Brees	(Hartley ki	ck) (9-87,	4:28)	24	21
NO	4	8:50	Colston 5 yd p	ass fror	m Brees	(Hartley k	ick) (9-90	1, 5:49)	24	28
NO	4	2:56	Hartley 26 yd	Field Go	oal (7-16	, 2:49)			24	31
Atter	ndan	ice — 7	3,109							

TEAM STATISTICS TOTAL FIRST DOWNS By Rushing By Passing By Penalty THIRD DOWN EFFICIENCY FOURTH DOWN FEFICIENCY	SD 27 6 18 3 4-12-33% 0-0-0%	NO 21 1 19 1 9-16-56% 0-1-0%
TOTAL NET YARDS Total Offensive Plays (inc. times thrown passing)	427 65	404 69
Average gain per offensive play NET YARDS RUSHING Total Rushing Plays Average gain per rushing play Tackles for a loss-number and yards NET YARDS PASSING	6.6 117 18 6.5 1-4 310	5.9 53 21 2.5 2-2 351
Times thrown - yards lost attempting to pass Gross yards passing	5-44 354	3-19 370
GIOSS yalus passing PASS ATTEMPTS-COMPLETIONS-HAD INTERCEPTED Avg gain per pass play (inc.# thrown passing) KICKOFFS Number-In End Zone-Touchbacks PUNTS Number and Average Had Blocked FGs - PATs Had Blocked Net Punting Average	42-27-1 6.6 5-5-3 4-45.5 0 0-0 45.0	45-29-1 7.3 6-6-1 4-51.8 0 0-0 47.8
TOTAL RETURN YARDAGE (Not Including Kickoffs) No. and Yards Punt Returns No. and Yards Kickoff Returns No. and Yards Interception Returns PENALTIES Number and Yards FUMBLES Number and Lost TOLICHDOWNS	25 2-16 5-127 1-9 7-56 1-1	43 2-2 2-49 1-41 10-99 2-0
Rushing Passing EXTRA POINTS Made-Attempts Kicking Made-Attempts	1 2 3-3 3-3	0 4 4-4 4-4
FIELD GOALS Made-Attempts RED ZONE EFFICIENCY GOAL TO GO EFFICIENCY SAFETIES FINAL SCORE TIME OF POSSESSION	1-2 2-3-67% 0-1-0% 0 24 30:34	1-1 3-4-75% 1-2-50% 0 31 29:26

				Fi	nal	Ir	ıd	ivid	lual Statisti	CS						
	San	Diego	Char	gers						New	Orle	ans S	aints			
RUSHING			ATT	YDS	AVG		LG	TD	RUSHING			ATT	YDS	AVG	LG	TD
R.Mathews			12	80	6.7		18	1	P.Thomas			9	30	3.3	8	0
R.Brown			2	27	13.5		21	0	M.Ingram			5	16	3.2	6	0
I.Battle			4	10	2.5		4	0	D.Sproles			5	9	1.8	5	0
									D.Brees			2	-2	-1.0	-1	0
Fotal			18	117	6.5		21	1	Total			21	53	2.5	8	0
PASSING	ATT	CMP	YDS	SK/YD	TD	LG I	N	RT	PASSING	ATT	СМР	YDS	SK/YD	TD I	.G IN	RT
P.Rivers	42	27	354	5/44	2	44	1	96.7	D.Brees	45	29	370	3/19	4 .	41 1	110.4
Fotal	42	27	354	5/44	2	44	1	96.7	Total	45	29	370	3/19	4	41 1	110.4
PASS RECEIVING		TAR	REC	YDS	AVG		LG	TD	PASS RECEIVING		TAR	REC	YDS	AVG	LG	TD
R.Mathews		8	6	59	9.8		14	0	M.Colston		18	9	131	14.6	40	3
M.Floyd		8	5	108	21.6		39	0	D.Henderson		10	8	123	15.4	41	1
R.Brown		5	5	47	9.4		11	0	D.Sproles		7	5	28	5.6	14	0
R.Meachem		4	3	67	22.3		44	2	G.Camarillo		5	4	44	11.0	13	0
N.Gates		7	3	19	6.3		13	0	P.Thomas		2	2	40	20.0	36	0
.Royal		5	2	31	15.5		20	0	J.Graham		2	1	4	4.0	4	0
I.Battle		2	2	7	3.5		4	0	J.Morgan		1	0	0	0.0	0	0
O.Rosario		1	1	16	16.0		16	0								
Fotal		40	27	354	13.1		44	2	Total		45	29	370	12.8	41	4
INTERCEPTIONS			NO	YDS	AVG		LG	TD	INTERCEPTIONS			NO	YDS	AVG	LG	TD
Q.Jammer			1	9	9.0		9	0	R.Harper			1	41	41.0	41	0
Fotal			1	9	9.0		9	0	Total			1	41	41.0	41	0
PUNTING	NO	YDS	AVG	NET	ТВ	IN	20	LG	PUNTING	NO	YDS	AVG	NET	ТВ	IN20	LG
M.Scifres	4	182	45.5	45.0	0		3	61	T.Morstead	4	207	51.8	47.8	0	2	61
Fotal	4	182	45.5	45.0	0		3	61	Total	4	207	51.8	47.8	0	2	61
PUNT RETURNS		NO	YDS	AVG	FC		LG	TD	PUNT RETURNS		NO	YDS	AVG	FC	LG	TD
:.Royal		2	16	8.0	0		11	0	D.Sproles		2	2	1.0	2	2	0
OUT OF BOUNDS]		2	0	0.0	0		0	0								
Fotal		2	16	8.0	0		11	0	Total		2	2	1.0	2	2	0
KICKOFF RETURNS		NO	YDS	AVG	FC		LG	TD	KICKOFF RETURNS		NO	YDS	AVG	FC	LG	TD
R.Goodman		5	127	25.4	0		38	0	D.Sproles		2	49	24.5	0	25	0
TOUCHBACK]		1	0	0.0	0		0	0	[TOUCHBACK]		3	0	0.0	0	0	0
Fotal		5	127	25.4	0		38	0	Total		2	49	24.5	0	25	0

Denver Broncos 35, San Diego Chargers 24 Monday, October 15, 2012 Qualcomm Stadium (San Diego, CA)

The Chargers endured one of their most disappointing losses as Denver rallied from a 24-0 halftime deficit to defeat the Chargers, 35-24, before a the 10th-largest home crowd in team history and a national television audience on ESPN's Monday Night Football. The Chargers turned the ball over six times, including three interceptions and two fumbles in the final 19:56 of the game.

Score by Quarters Denver Broncos

San D	ieg	o Charg	ers	10	14	0	0	2	24	
TM	Q	Time	Play Descript	ion (PA	T & Driv	e)			DEN	SD
SD	1	8:59	Novak 32 yd I	Field Go	al (4-4, C):56)			0	3
SD	1	8:16	Gates 15 yd p	ass fron	n Rivers	Novak kick	<) (2-19, C):40)	0	10
SD	2	6:00	Jammer 80 yo	l interce	ption ret	urn (Noval	k kick)		0	17
SD	2	0:24	Gates 11 yd p	ass fron	n Rivers	Novak kick	() (10-66,	3:56)	0	24
DEN	3	10:56	Thomas 29 yd	pass from	m Manni	ng (Prater k	ick) (8-85,	4:04)	7	24
DEN	3	4:41	Carter 65 yd f	umble re	eturn (Pr	ater kick)			14	24
DEN	4	13:33	Decker 7 yd p	ass from	Mannin	g (Prater ki	ck) (9-55,	4:14)	21	24
DEN	4	9:03	Stokley 21 yd	oass fron	n Mannir	g (Prater ki	ck) (4-50, i	2:08)	28	24
DEN	4	2:05	Harris 46 yd i	ntercept	ion retu	n (Prater k	ick)		35	24
Atten	dar	nce — 68	3,604							

TEAM STATISTICS	DEN	SD
TOTAL FIRST DOWNS	18	23
By Rushing	3	4
By Passing	13	16
By Penalty	2	3
THIRD DOWN EFFICIENCY	2-8-25%	6-15-40%
FOURTH DOWN EFFICIENCY	0-0-0%	0-1-0%
TOTAL NET YARDS	365	307
Total Offensive Plays (inc. times thrown passing)	52	72
Average gain per offensive play	7.0	4.3
NET YARDS RUSHING	56	90
Total Rushing Plays	22	27
Average gain per rushing play	2.5	3.3
Tackles for a loss-number and yards	3-5	2-2
NET YARDS PASSING	309	217
Times thrown - yards lost attempting to pass	0-0	4-24
Gross yards passing	309	241
PASS ATTEMPTS-COMPLETIONS-HAD INTERCEPTED	30-24-1	41-25-4
Avg gain per pass play (inc.# thrown passing)	10.3	4.8
KICKOFFS Number-In End Zone-Touchbacks	6-5-1	5-3-1
PUNTS Number and Average	5-44.6	4-45.0
Had Blocked	_ 0	_ 0
FGs - PATs Had Blocked	0-0	0-0
Net Punting Average	41.8	42.0
TOTAL RETURN YARDAGE (Not Including Kickoffs)	73	94
No. and Yards Punt Returns	2-12	4-14
No. and Yards Kickoff Returns	4-68	5-126
No. and Yards Interception Returns	4-61	1-80
PENALTIES Number and Yards	10-81	9-64
FUMBLES Number and Lost	2-2	4-2
TOUCHDOWNS	5	3
Rushing	0	0
Passing	3 1	2
Interceptions	1	
Fumbles	5-5	0 3-3
EXTRA POINTS Made-Attempts		
Kicking Made-Attempts	5-5 0-0	3-3 1-1
FIELD GOALS Made-Attempts RED ZONE EFFICIENCY	1-1-100%	2-3-67%
GOAL TO GO FEFICIENCY	0-0-0%	0-0-0%
SAFFTIFS	0-0-0%	U-U-U% 0
FINAL SCORE	35	24
TIME OF POSSESSION	26:25	33:35
TIME OF PUSSESSION	26:25	33:35

	De	nver l	Bronc	ns						San	Diego	Cha	raers			
RUSHING			ATT	YDS	AVG		LG	TD	RUSHING			ATT	YDS	AVG	LG	TE
W.McGahee		_	17	56	3.3	3	9	0	R.Mathews		_	22	74	3.4	13	0
R.Hillman			2	3	1.5	5	3	0	R.Brown			3	13	4.3	6	0
P.Manning			3	-2	-0.3	7	0	0	J.Battle			2	3	1.5	2	0
Total			22	57	2.6	5	9	0	Total			27	90	3.3	13	0
PASSING	ATT	СМР	YDS	SK/YD	TD	LG	IN	RT	PASSING	ATT	СМР	YDS	SK/YD	TD	LG IN	RT
P.Manning	30	24	309	0/0	3	55	1	129.0	P.Rivers	41	25	241	4/24	2	25 4	54.1
Total	30	24	309	0/0	3	55	1	129.0	Total	41	25	241	4/24	2	25 4	54.1
PASS RECEIVING		TAR	REC	YDS	AVG		LG	TD	PASS RECEIVING		TAR	REC	YDS	AVG	LG	то
E.Decker		9	6	98	16.3	3	55	1	A.Gates		10	6	81	13.5	23	- 2
J.Dreessen		7	6	57	9.5	5	19	0	M.Floyd		5	5	60	12.0	25	
B.Stokley		- 4	- 4	48	12.0)	21	1	R.Mathews		5	4	19	4.8	9	
W.McGahee		5	- 4	42	10.5	5	31	0	R.Meachem		7	3	30	10.0	12	
D.Thomas		2	2	37	18.5	5	29	1	R.Brown		4	3	23	7.7	12	
J.Tamme		2	2	27	13.5	5	25	0	E.Royal		5	2	22	11.0	12	
M.Wills		1	0	0	0.0)	0	0	R.McMichael		2	2	6	3.0	- 4	
									R.Goodman		2	0	0	0.0	0	
									D.Rosario		1	0	0	0.0	0	
Total		30	24	309	12.9	9	55	3	Total		41	25	241	9.6	25	2
INTERCEPTIONS			NO	YDS	AVG	i	LG	TD	INTERCEPTIONS			NO	YDS	AVG	LG	TE
C.Harris			2	46	23.0		46	1	Q.Jammer			1	80	80.0	80	
T.Carter			1	15	15.0		15	0								
J.Leonhard			1	0	0.0		0	0								
Total			4	61	15.3	3	46	1	Total			1	80	80.0	80	
PUNTING	NO	YDS	AVG	NET	TE		N20	LG	PUNTING	NO	YDS	AVG	NET	TB	IN20	LO
B.Colquitt	5	223	44.6	41.8)	2	56	M.Scifres	- 4	180	45.0	42.0	0	3	5
Total	5	223	44.6	41.8)	2	56	Total	4	180	45.0	42.0	0	3	5
PUNT RETURNS		NO	YDS	AVG	FC	:	LG	TD	PUNT RETURNS		NO	YDS	AVG	FC	LG	TE
T.Holliday		2	12	6.0	- 0)	12	0	E.Royal		3	14	4.7	1	7	- 0
(DOWNED)		2	0	0.0	- 0)	0	0	E.Weddle		1	0	0.0	0	0	
Total		2	12	6.0	- 0)	12	0	Total		4	14	3.5	1	7	
KICKOFF RETURNS		NO	YDS	AVG	F	2	LG	TD	KICKOFF RETURNS		NO	YDS	AVG	FC	LG	TE
O.Bolden		- 4	68	17.0	- 0)	24	0	R.Goodman		4	115	28.8	0	39	- 0
[TOUCHBACK]		1	0	0.0)	0	0	C.Brinkley		1	11	11.0	0	11	
									[TOUCHBACK]		1	0	0.0	0	0	

2012 IN REVIEW

Cleveland Browns 7, San Diego Chargers 6 Sunday, October 28, 2012 Cleveland Browns Stadium (Cleveland, OH)

The Chargers fell below .500 for the first time this season following a 7-6 loss to the Cleveland Browns on a cold, windy and rainy day at Cleveland Browns Stadium. Neither team was able to muster much offensively as the temperature at kickoff was 44 degrees with 19 mph winds and a steady rain. Most of the offense came on the ground where the Browns rushed for 133 yards and the Chargers 117. The difference in the game was a 26-yard touchdown run by rookie Trent Richardson in the first quarter.

Score by Quarte San Diego Charge Cleveland Browns	ers	Q1 0 7	Q2 3 0	Q3 3 0	Q4 0 0	Total 6 7		
		yd run ield goa	(Dawson I (10-55,	kick) (12- 1:48)	-70, 4:3	5)	SD 0 3 6	7 7 7 7

TEAM STATISTICS	SD	CLE
TOTAL FIRST DOWNS	17	15
By Rushing	8	6
By Passing	9 0	7 2
By Penalty THIRD DOWN FFFICIENCY	6-16-38%	4-15-27%
FOURTH DOWN EFFICIENCY	0-2-0%	1-1-100%
TOTAL NET YARDS	265	250
Total Offensive Plays (inc. times thrown passing)	69	62
Average gain per offensive play	3.8	4.0
NET YARDS RUSHING	117	133
Total Rushing Plays	34 3.4	33 4 0
Average gain per rushing play Tackles for a loss-number and yards	2-11	4.0 3-5
NET YARDS PASSING	148	117
Times thrown - yards lost attempting to pass	1-6	2-12
Gross yards passing	154	129
PASS ATTEMPTS-COMPLETIONS-HAD INTERCEPTED		27-11-0
Avg gain per pass play (inc.# thrown passing)	4.2	4.0
KICKOFFS Number-In End Zone-Touchbacks PUNTS Number and Average	2-0-0 6-46.5	2-1-0 9-39.6
Had Blocked	0-40.5	9-39.0 O
FGs - PATs Had Blocked	0-0	0-0
Net Punting Average	45.3	32.2
TOTAL RETURN YARDAGE (Not Including Kickoffs)	46	7
No. and Yards Punt Returns	5-46	2-7
No. and Yards Kickoff Returns	2-32	2-47
No. and Yards Interception Returns PENALTIES Number and Yards	0-0 3-15	0-0 4-35
FUMBLES Number and Lost	2-13	2-0
TOUCHDOWNS	- 0	1
Rushing	Ō	ī
Passing	0	0
EXTRA POINTS Made-Attempts	0-0	1-1
Kicking Made-Attempts	0-0 2-2	1-1 0-0
FIELD GOALS Made-Attempts RED ZONE EFFICIENCY	0-2-0%	0-0-0%
GOAL TO GO EFFICIENCY	0-0-0%	0-0-0%
SAFETIES	0	0
FINAL SCORE	6	7
TIME OF POSSESSION	30:52	29:08

Final Individual Statistics

					III		···u	iviu	uui Statisti								
	San	Diego	Char	gers						Cle	velan	d Bro	wns				
RUSHING			ATT	YDS	AV	G	LG	TD	RUSHING			ATT	YDS	AVG		LG	TD
R.Mathews			24	95	4.	0	11	0	T.Richardson			24	122	5.1	L	26	- 1
R.Brown			4	17	4.	3	7	0	B.Weeden			4	4	1.0)	4	0
J.Battle			3	6	2.	0	6	0	C.Ogbonnaya			1	4	4.0)	4	0
L.McClain			2	5	2.	5	3	0	M.Hardesty			3	3	1.0)	2	0
R.Meachem			1	-6	-6.	0	-6	0	1.Cribbs			1	0	0.0)	0	0
Total			34	117	3.	4	11	0	Total			33	133	4.0)	26	1
PASSING	ATT	СМР	YDS	SK/YD	TD	LG	IN	RT	PASSING	ATT	CMP	YDS	SK/YD	TD	LG :	IN	RT
P.Rivers	34	18	154	1/6	0	25	0	65.1	B.Weeden	27	11	129	2/12	0	26	0	55.9
Total	34	18	154	1/6	0	25	0	65.1	Total	27	11	129	2/12	0	26	0	55.9
PASS RECEIVING		TAR	REC	YDS	AV	S	LG	TD	PASS RECEIVING		TAR	REC	YDS	AVG		LG	TD
R.Brown		8	7	85	12.		25	0	3.Gordon		5	3	46	15.3		26	0
M.Floyd		7	4	43	10.	8	14	0	G.Little		5	2	28	14.0)	22	0
A.Gates		4	2	14	7.		9	0	B.Watson		4	1	14	14.0		14	0
D.Rosario		5	2	11	5.		6	0	3.Cameron		4	1	12	12.0		12	0
R.Mathews		4	2	9	4.		6	0	T.Richardson		1	1	12	12.0		12	0
J.Clary		1	1	-8	-8.		-8	0	C.Ogbonnaya		3	1	9	9.0		9	0
R.Meachem		3	0	0	0.	-	0	0	J.Cribbs		1	1	7	7.0		7	0
D.Alexander		1	0	0	0.	0	0	0	A.Smith		3	1	1	1.0		1	0
									J.Cooper		1	0	0	0.0		0	0
Total		33	18	154	8.	6	25	0	Total		27	11	129	11.7	7	26	0
INTERCEPTIONS			NO	YDS	AV	G	LG	TD	INTERCEPTIONS			NO	YDS	AVG	ì	LG	TD
Total			0	0		0	0	0	Total			0	0	- 0)	0	0
PUNTING	NO	YDS	AVG	NET	Т	в І	N20	LG	PUNTING	NO	YDS	AVG	NET	TE	IN.	20	LG
M.Scifres	6	279	46.5	45.3		0	3	60	R.Hodges	9	356	39.6	32.2			3	51
Total	6	279	46.5	45.3		0	3	60	Total	9	356	39.6	32.2			3	51
PUNT RETURNS		NO	YDS	AVG	P	С	LG	TD	PUNT RETURNS		NO	YDS	AVG	FC	2	LG	TD
E.Weddle		5	46	9.2		1	20	0	J.Cribbs		2	7	3.5			7	0
[DOWNED]		1	0	0.0		0	0	0	[DOWNED]		3	0	0.0)	0	0
[OUT OF BOUNDS]		1	0	0.0		0	0	0	[OUT OF BOUNDS]		1	0	0.0)	0	
[TOUCHBACK]		1	0	0.0		0	0	0									
Total		5	46	9.2		1	20	0	Total		2	7	3.5)	7	0
KICKOFF RETURNS		NO	YDS	AVG	P	С	LG	TD	KICKOFF RETURNS		NO	YDS	AVG	FC	2	LG	TE
R.Goodman		1	21	21.0		0	21	0	J.Cribbs		2	47	23.5	- ()	25	0
C.Carr		1	11	11.0		0	11	0									
Total		2	32	16.0		0	21	0	Total		2	47	23.5	- 0)	25	

San Diego Chargers 31, Kansas City Chiefs 13 Thursday, November 1, 2012 Qualcomm Stadium (San Diego, CA)

The Chargers capitalized on four Kansas City turnovers and turned back the Chiefs, 31-13, in an NFL Network Thursday Night Football game at Qualcomm Stadium. The Chargers collected a interception and three fumbles, which led to 17 points and helped blow open a game that the Chargers led just 10-6 at the half. In two games against the Chiefs in 2012, the Chargers picked off four passes and recovered six Chiefs fumbles (10 total takeaways) that resulted in 41 San Diego points.

Q1 Q2 Q3

San E)ieg	o Charg	ers	7	3	0	21	3	1	
TM	Q	Time	Play Descript	ion (PAT	& Drive)			KC	SD
SD	1	10:24	Gates 14 yd p	ass from	Rivers (N	lovak kic	k) (7-80, 4	:36)	0	7
SD	2	9:10	Novak 25 yd I	Field Goa	ıl (12-71,	8:08)			0	10
KC	2	2:51	Succop 49 yd	Field Go	al (10-49	9, 6:19)			3	10
KC	3	0:53	Succop 41 yd	Field Go	al (10-70), 6:16)			6	10
SD	4	11:33	Floyd 13 yd p	ass from	Rivers (N	lovak kicl	k) (8-80, 4	:20)	6	17
SD	4	10:39	Phillips fumble	e recover	y in end :	zone (No	vak kick)		6	24
SD	4	8:33	Williams 59 ye	d interce	ption retu	urn (Nova	ak kick)		6	31
KC	4	4:26	Draughn 6 yd	run (Suc	cop kick)	(10-80,	4:07)		13	31
Atter	ıdan	ice — 6!	5,337							

Score by Quarters Kansas City Chiefs

	Kan	sas c	ity Cr	liers						San	Diego	cna	rgers				
RUSHING			ATT	YDS	ΑV	G	LG	TD	RUSHING			ATT	YDS	ΑV	G	LG	TD
J.Charles			12	39	3.	3	15	0	R.Mathews			13	67	5.	2	31	0
M.Cassel			6	37	6.	2	14	0	R.Brown			6	38	6.	3	10	0
D.McCluster			4	17	4.	3	13	0	J.Battle			4	20	5.	.0	11	0
P.Hillis			7	14	2.	.0	11	0	L.McClain			1	0	0.	.0	0	0
S.Draughn			1	6	6.	.0	6	1	P.Rivers			2	-2	-1.	.0	-1	0
Total			30	113	3.	8	15	1	Total			26	123	4.	.7	31	0
PASSING	ATT	СМР	YDS	SK/YD	TD	LG	IN	RT	PASSING	ATT	CMP	YDS	SK/YD	TD	LG	IN	RT
M.Cassel	29	19	181	1/5	0	22	1	68.3	P.Rivers	20	18	220	1/4	2	30	1	125.0
Total	29	19	181	1/5	0	22	1	68.3	Total	20	18	220	1/4	2	30	1	125.0
PASS RECEIVING		TAR	REC	YDS	AV	G	LG	TD	PASS RECEIVING		TAR	REC	YDS	AV	G	LG	TD
D.Bowe		10	8	79	9.	9	14	0	R.Brown		5	5	35	7.	.0	9	0
J.Charles		4	3	27	9.	.0	22	0	M.Floyd		4	4	48	12	.0	16	1
S.Draughn		2	2	21	10.	5	20	0	D.Alexander		3	3	61	20.	3	30	0
D.McCluster		6	2	17	8.	5	12	0	A.Gates		3	3	43	14.	3	21	1
S.Breaston		2	2	17	8.	5	10	0	R.Mathews		2	2	5	2	.5	6	0
J.Baldwin		2	1	13	13.	0	13	0	S.Ajirotutu		1	1	28	28.	.0	28	0

S.Draughn		- 2	2	21	10.5	20	0	D.Alexander		- 3	3	61	20.3	30	
D.McCluster		6	2	17	8.5	12	0	A.Gates		3	3	43	14.3	21	
S.Breaston		2	2	17	8.5	10	0	R.Mathews		2	2	5	2.5	6	
J.Baldwin		2	1	13	13.0	13	0	S.Alirotutu		1	1	28	28.0	28	
P.Hillis		1	1	7	7.0	7	0	D.Rosario		1	0	0	0.0	0	
T.Copper		1	0	0	0.0	0	0								
Total		28	19	181	9.5	22	0	Total		19	18	220	12.2	30	
INTERCEPTIONS			NO	YDS	AVG	LG	TD	INTERCEPTIONS			NO	YDS	AVG	LG	
E.Berry			1	0	0.0	0	0	D.Williams			1	59	59.0	59	
Total			1	0	0.0	0	0	Total			1	59	59.0	59	
PUNTING	NO	YDS	AVG	NET	ТВ	IN20	LG	PUNTING	NO	YDS	AVG	NET	тв	IN20	
D.Colquitt	1	43	43.0	41.0	0	0	43	M.Scifres	2	69	34.5	34.5	0	2	Τ
Total	1	43	43.0	41.0	0	0	43	Total	2	69	34.5	34.5	0	2	
PUNT RETURNS		NO	YDS	AVG	FC	LG	TD	PUNT RETURNS		NO	YDS	AVG	FC	LG	
D.McCluster		1	0	0.0	0	0	0	E.Weddle		1	2	2.0	0	2	
[DOWNED]		1	0	0.0	0	0	0								
Total		1	0	0.0	0	0	0	Total		1	2	2.0	0	2	
KICKOFF RETURNS		NO	YDS	AVG	FC	LG	TD	KICKOFF RETURNS		NO	YDS	AVG	FC	LG	
S.Draughn		4	83	20.8	0	29	0	C.Brinkley		1	24	24.0	0	24	
[TOUCHBACK]		2	0	0.0	0	0	0	[TOUCHBACK]		2	0	0.0	0	0	
Total		4	83	20.8	0	29	0	Total		1	24	24.0	0	24	



Tampa Bay Buccaneers 34, San Diego Chargers 24 Sunday, November 11, 2012 Raymond James Stadium (Tampa, FL)

The Chargers fell to 4-5 as result of a 34-24 loss to the Buccaneers at Raymond James Stadium. The Chargers outgained Tampa Bay in total yards, 426 to 279, but made three crucial mistakes with two interceptions, one of which was returned for a touchdown, and a blocked punt that was returned for another score. The Chargers scored 21 points in the first half and led 21-17 at the break, but could muster only three points in the second half as the Buccaneers pulled away for the win.

SCOIL	ະມງ	Quarte	:15	ŲΤ	Ų۷	ŲΣ	Ų٩	IULAI
San E	Dieg	o Charq	ers	14	7	0	3	24
Tamp	a B	ay Bucc	aneers	7	10	7	10	34
TM	Q	Time	Play Descri	iption (PA	T & Drive	e)		SD
SD	1	13:57	Alexander 8	0 yd pass f	rom Rive	rs (Novak I	kick) (3-8	0, 1:03) 7
TR	1	Q.57	Clark 3 vd n	acc from E	rooman	Rarth kiel	110-80	s.nn) 7

1 8:57 Clark 3 yd pass from Freeman (Barth kick) (9-80, 5:00)
1 4:19 Gates 13 yd pass from Freeman (Barth kick) (7-80, 4:38)
2 12:52 Barth 40 yd Field Goal (7-58, 3:09)
2 8:55 Hayward 29 yd return of blocked punt (Barth kick)
3 0:27 Floyd 3 yd pass from Rivers (Novak kick) (14-80, 8:28)
3 4:07 Underwood 15 yd pass from Freeman (Barth kick) (6-59, 3:32)
4 13:22 Johnson 83 yd interception return (Barth kick)
4 7:02 Novak 34 yd Field Goal (11-64, 6:20)
4 1:07 Barth 45 yd Field Goal (6-18, 2:02)
endance — 54,813 SD TB TB 10 17 21 21 21 17 24 31 SD TB Attendance — 54,813

TEAN STATISTICS	5 D	
TEAM STATISTICS TOTAL FIRST DOWNS	SD 23	TB 12
By Rushing	6	7
By Passing	16	10
By Penalty	1	0
THIRD DOWN EFFICIENCY	10-15-67%	3-9-33%
FOURTH DOWN FEFICIENCY	0-0-0%	1-1-100%
TOTAL NET YARDS	426	279
Total Offensive Plays (inc. times thrown passing)	65	43
Average gain per offensive play	6.6	6.5
NET YARDS RUSHING	103	74
Total Rushing Plays	26	22
Average gain per rushing play	4.0	3.4
Tackles for a loss-number and yards	5-8	2-2
NET YARDS PASSING	323	205
Times thrown - yards lost attempting to pass	2-14	1-5
Gross yards passing	337	210
PASS ATTEMPTS-COMPLETIONS-HAD INTERCEPTED		20-14-0
Avg gain per pass play (inc.# thrown passing)	8.3	9.8
KICKOFFS Number-In End Zone-Touchbacks	5-5-4	7-7-5
PUNTS Number and Average	3-37.3	3-44.7
Had Blocked	1 0-0	0
FGs - PATs Had Blocked	0-0 29.0	0-0 41.0
Net Punting Average TOTAL RETURN YARDAGE (Not Including Kickoffs)	29.0 11	41.U 88
No. and Yards Punt Returns	1-11	1-5
No. and Yards Full Returns	2-51	1-10
No. and Yards Interception Returns	0-0	2-83
PENALTIES Number and Yards	1-5	1-5
FUMBLES Number and Lost	0-0	0-0
TOUCHDOWNS	3	4
Rushing	Õ	
Passing	3	2
Interceptions	0	0 2 1 1
Other (Blocked Kicks, etc.)	0	1
EXTRA POINTS Made-Attempts	3-3	4-4
Kicking Made-Attempts	3-3	4-4
FIELD GOALS Made-Attempts	1-1	2-2
RED ZONE EFFICIENCY	2-3-67%	2-2-100%
GOAL TO GO EFFICIENCY	1-1-100%	1-1-100%
SAFETIES	0	0
FINAL SCORE	24	34
TIME OF POSSESSION	36:41	23:19

				ы	na	1	ına	ivia	uai Statist	ICS						
	San	Diego	Char	gers						Tampa	a Bay	Bucc	aneers			
RUSHING			ATT	YDS	AV	G	LG	TD	RUSHING			ATT	YDS	AVG	LG	TD
R.Mathews			17	54	3.	2	10	0	D.Martin			19	68	3.6	14	0
J.Battle			1	21	21.	0	21	0	J.Freeman			1	4	4.0	4	0
R.Brown			4	18	4.	5	16	0	L.Blount			1	3	3.0	- 3	0
P.Rivers			2	5	2.	5	4	0	D.Ware			1	-1	-1.0	-1	. 0
L.McClain			2	5	2.	5	6	0								
Total			26	103	4.	0	21	0	Total			22	74	3.4	14	0
PASSING	ATT	СМР	YDS	SK/YD	TD	LG	IN	RT	PASSING	ATT	СМР	YDS	SK/YD	TD L	G IN	RT
P.Rivers	37	29	337	2/14	3	80	1 2	109.1	J.Freeman	20	14	210	1/5	2 :	54 0	137.5
Total	37	29	337	2/14	3	80	2	109.1	Total	20	14	210	1/5	2 5	54 0	137.5
PASS RECEIVING		TAR	REC	YDS	AV	G	LG	TD	PASS RECEIVING		TAR	REC	YDS	AVG	LG	TD
M.Floyd		7	6	63	10.	5	22	1	V.Jackson		7	5	59	11.8	31	0
D.Alexander		7	5	134	26.	8	80	1	D.Martin		3	3	51	17.0	42	0
R.Mathews		6	5	22	4.	4	8	0	M.Williams		4	2	64	32.0	54	. 0
A.Gates		5	4	57	14.	3	33	1	T.Underwood		2	2	22	11.0	15	1
E.Royal		5	3	36	12.	0	20	0	L.Stocker		1	1	11	11.0	11	0
R.Brown		3	3	6	2.	0	5	0	D.Clark		1	1	3	3.0	3	1
D.Rosario		2	1	11	11.	0	11	0	E.Lorig		1	0	0	0.0		0
R.Meachem		1	1	8	8.	0	8	0	C.Owusu		1	0	0	0.0		0
R.McMichael		1	1	0	0.	0	0	0								
Total		37	29	337	11.	6	80	3	Total		20	14	210	15.0	54	2
INTERCEPTIONS			NO	YDS	AV	G	LG	TD	INTERCEPTIONS			NO	YDS	AVG	LG	TD
									L.Johnson			1	83	83.0	83	1
									L.Lewis			1	0	0.0		0
Total			0	0		0	0	0	Total			2	83	41.5	83	1
PUNTING	NO	YDS	AVG	NET	т	В	IN20	LG	PUNTING	NO	YDS	AVG	NET	ТВ	IN20	LG
M.Scifres	2	112	56.0	29.0		1	0	57	M.Koenen	3	134	44.7	41.0	0	1	52
[BLOCKED]	1	0		0.0		0	0	0								
Total	3	112	37.3	29.0		1	0	57	Total	3	134	44.7	41.0	0	1	52
PUNT RETURNS		NO	YDS	AVG	F	с	LG	TD	PUNT RETURNS		NO	YDS	AVG	FC	LG	TD
E.Royal		1	11	11.0		0	11	0	R.Parrish		1	5	5.0	0	5	0
[DOWNED]		2	0	0.0		0	0	0	[TOUCHBACK]		1	0	0.0	0		0
Total		1	11	11.0		0	11	0	Total		1	5	5.0	0	5	0
KICKOFF RETURNS		NO	YDS	AVG	F	с	LG	TD	KICKOFF RETURNS		NO	YDS	AVG	FC	LG	TD
C.Brinkley		2	51	25.5		0	28	0	L.Lewis		1	10	10.0	0	10	0
[TOUCHBACK]		5	0	0.0		0	0	0	[TOUCHBACK]		4	0	0.0	0		0
Total		2	51	25.5		0	28	0	Total		1	10	10.0	0	10	0



Denver Broncos 30, San Diego Chargers 23 Sunday, November 18, 2012 Sports Authority Field (Denver, CO)

The Chargers came up short in their bid to move within a game of Denver in the AFC West, falling to the Broncos, 30-23, before a packed house at Sports Authority Stadium. The game featured big plays on both defense and special teams as San Diego's defense returned an interception for a touchdown and recorded a safety, while Denver blocked a punt and scored one play later. The Chargers scored a late touchdown to get within seven, but the Broncos recovered an onside kick attempt and ran out the clock for the victory. With the win, Denver improved to 7-3, while the Chargers fell to 4-6.

Score by Quarters	Q1	Q2	Q3	Q4	Total
San Diego Chargers	7	0	9	7	23
Denver Broncos	0	17	7	6	30

TM	Q	Time	Play Description (PAT & Drive)	SD	DEN
SD	1	6:52	Weddle 23 yd interception return (Novak kick)	7	0
DEN	2	13:00	Thomas 13 yd pass from Manning (Prater kick) (6-56, 2:20)	7	7
DEN	2	11:33	Prater 19 yd Field Goal (4-7, 1:14)	7	10
DEN	2	1:44	Stokley 31 yd pass from Manning (Prater kick) (1-31, 0:07)	7	17
SD	3	12:48	Manning sacked in end zone by Phillips for a Safety	9	17
DEN	3	7:23	Decker 20 yd pass from Manning (Prater kick) (3-25, 0:18)	9	24
SD	3	0:58	Alexander 8 yd pass from Rivers (Novak kick) (12-80, 6:25)	16	24
DEN	4	10:43	Prater 30 yd Field Goal (10-67, 5:15)	16	27
DEN	4	4:14	Prater 32 yd Field Goal (11-57, 4:56)	16	30
SD	4	1:24	Alexander 21 yd pass from Rivers (Novak kick) (8-80, 2:50)	23	30
Atten	dar	nce — 76	5.769		

TEAM STATISTICS	SD	DEN
TOTAL FIRST DOWNS	13	21
By Rushing	ī	7
By Passing	11	13
By Penalty	1	1
THIRD DOWN FEEICIENCY	3-16-19%	6-16-38%
FOURTH DOWN FFFICIENCY	1-2-50%	0-0-0%
TOTAL NET YARDS	277	386
Total Offensive Plays (inc. times thrown passing)	67	70
Average gain per offensive play	4.1	5.5
NET YARDS RUSHING	53	133
Total Rushing Plays	23	25
Average gain per rushing play	2.3	5.3
Tackles for a loss-number and yards	4-7	3-3
NET YARDS PASSING	224	253
Times thrown - yards lost attempting to pass	4-34	3-17
Gross yards passing	258	270
PASS ATTEMPTS-COMPLETIONS-HAD INTERCEPTED		42-25-1
Avg gain per pass play (inc.# thrown passing)	5.1	5.6
KICKOFFS Number-In Fnd Zone-Touchbacks	4-1-1	8-7-7
PUNTS Number and Average	10-49.3	5-50.4
Had Blocked	1	0
FGs - PATs Had Blocked	0-0	0-0
Net Punting Average	41.1	44.4
TOTAL RETURN YARDAGE (Not Including Kickoffs)	33	47
No. and Yards Punt Returns	2-10	3-22
No. and Yards Kickoff Returns	1-16	1-18
No. and Yards Interception Returns	1-23	2-25
PENALTIES Number and Yards	10-65	4-30
FUMBLES Number and Lost	3-1	2-1
TOUCHDOWNS	3	3
Rushing	0	0
Passing	2	3
Interceptions	1	0
EXTRA POINTS Made-Attempts	3-3	3-3
Kicking Made-Attempts	3-3	3-3
FIELD GOALS Made-Attempts	0-0	3-4
RED ZONE EFFICIENCY	1-1-100%	1-4-25%
GOAL TO GO EFFICIENCY	0-0-0%	0-1-0%
SAFETIES	1	0
FINAL SCORE	23	30
TIME OF POSSESSION	31:18	28:42

				• • •					uui ouuusu	-							
												er Broncos					
RUSHING			ATT	YDS	AVC	3	LG	TD	RUSHING			ATT	YDS	AVG	LG	TD	
R.Mathews			15	47	3.	1	11	0	W.McGahee			7	55	7.9	15	0	
R.Brown			4	9	2.3	3	5	0	R.Hillman			12	43	3.6	21	0	
J.Battle			4	-3	-0.8	В	1	0	L.Ball			6	35	5.8	14	0	
Total			23	53	2.:	3	11	0	Total			25	133	5.3	21	0	
PASSING	ATT	СМР	YDS	SK/YD	TD	LG	IN	RT	PASSING	ATT	CMP	YDS	SK/YD	TD	LG IN	RT	
P.Rivers	40	24	258	4/34	2	38	2	74.8	P.Manning	42	25	270	3/17	3	31 1	92.4	
Total	40	24	258	4/34	2	38	2	74.8	Total	42	25	270	3/17	3	31 1	92.4	
PASS RECEIVING		TAR	REC	YDS	AVO	3	LG	TD	PASS RECEIVING		TAR	REC	YDS	AVG	LG	TD	
D.Alexander		11	7	96	13.	7	21	2	B.Stokley		5	4	55	13.8	31	1	
M.Floyd		6	4	67	16.	В	38	0	J.Tamme		5	4	53	13.3	30	0	
R.Mathews		6	4	36	9.1	0	24	0	3.Dreessen		6	4	28	7.0	11	0	
L.Green		3	3	25	8.3	3	12	0	D.Thomas		9	3	42	14.0	17	1	
A.Gates		4	2	17	8.	5	13	0	L.Ball		3	3	21	7.0	11	0	
R.Brown		3	2	6	3.0	0	5	0	E.Decker		5	2	23	11.5	20	1	
R.Meachem		2	1	10	10.	0	10	0	R.Hillman		2	2	16	8.0	12	0	
J.Battle		1	1	1	1.0	0	1	0	M.Wilis		4	2	14	7.0	10	0	
E.Royal		3	0	0	0.0	0	0	0	W.McGahee		2	1	18	18.0	18	0	
R.McMichael		1	0	0	0.0	0	0	0									
Total		40	24	258	10.	В	38	2	Total		41	25	270	10.8	31	3	
INTERCEPTIONS			NO	YDS	AVO	3	LG	TD	INTERCEPTIONS			NO	YDS	AVG	LG	TD	
E.Weddle			1	23	23.	0	23	1	W.Woodyard			1	25	25.0	25		
									3.Leonhard			1	0	0.0	0		
Total			1	23	23.	0	23	1	Total			2	25	12.5	25	0	
PUNTING	NO	YDS	AVG	NET	TI	в	N20	LG	PUNTING	NO	YDS	AVG	NET	тв	IN20	LG	
M.Scifres	9	493	54.8	41.1		3	3	66	B.Colquitt	5	252	50.4	44.4	1	1	58	
[BLOCKED]	1	0		0.0	-	0	0	0									
Total	10	493	49.3	41.1		3	3	66	Total	5	252	50.4	44.4	1	1	58	
PUNT RETURNS		NO	YDS	AVG	F	2	LG	TD	PUNT RETURNS		NO	YDS	AVG	FC	LG	TE	
A.Cason		1	9	9.0		2	9	0	T.Holliday		3	22	7.3	0	9		
E.Royal		1	1	1.0		0	1	0	[DOWNED]		3	0	0.0	0	0		
[TOUCHBACK]		1	0	0.0		0	0	0	[TOUCHBACK]		3	0	0.0	0	0		
Total		2	10	5.0		2	9	0	Total		3	22	7.3	0	9	0	
KICKOFF RETURNS		NO	YDS	AVG	F	2	LG	TD	KICKOFF RETURNS		NO	YDS	AVG	FC	LG	TE	
A.Cason		1	16	16.0		0	16	0	T.Holliday		1	18	18.0	0	18	0	
[TOUCHBACK]		7	0	0.0		0	0	0	[TOUCHBACK]		1	0	0.0	0	0	0	
Total		1	16	16.0		0	16	0	Total		1	18	18.0	0	18	0	

2012 IN REVIEW

Baltimore Ravens 16, San Diego Chargers 13 (OT) Sunday, November 25, 2012 Qualcomm Stadium (San Diego, CA)

The Chargers dropped their third straight to fall to 4-7 on the heels of a 16-13 overtime loss to the Baltimore Ravens. The Chargers took a 10-point lead late into the fourth quarter, but Baltimore scored 10 points in the final 4:19, scoring the game-tying field goal with no time remaining after converting on a 4th-and-29 that kept their drive alive. Both teams had two possessions in overtime with the Ravens kicking a 38-yard game-winning field goal with 1:12 left in the extra session.

Baltin	nore	Quarte Ravens Charg	S	Q1 0 0	Q2 0 10	Q3 3 0	Q4 10 3	OT 3 0		tal 16 13
TM	Q	Time	Play Descript	ion (PA	T & Driv	e)			BAL	SD
SD	2	9:43	Floyd 21 yd pa	ass from	n Rivers (I	Novak kic	k) (9-78,	4:02)	0	7
SD	2	3:04	Novak 47 yd F	ield Go	al (11-53	, 4:52)			0	10
BAL	3	12:19	Tucker 43 yd F	ield Go	al (7-59,	2:41)			3	10
SD	4	7:51	Novak 30 yd F	ield Go	al (13-72	., 7:39)			3	13
BAL	4	4:19	Pitta 4 yd pass	from F	lacco (Tu	icker kick)	(9-80, 3:	:32)	10	13
BAL	4	0:00	Tucker 38 yd F	ield Go	al (12-40), 3:09)			13	13
BAL	5	1:07	Tucker 38 yd F	ield Go	al (12-69	9, 3:49)			16	13
Atton	nchi	co _ 5	7 887							

TEAM STATISTICS	BAL	SD
TOTAL FIRST DOWNS	25	16
By Rushina	5	4
By Passing	19	10
By Penalty	1	2
THIRD DOWN EFFICIENCY	12-24-50%	3-15-20%
FOURTH DOWN EFFICIENCY	1-2-50%	1-1-100%
TOTAL NET YARDS	443	280
Total Offensive Plays (inc. times thrown passing)	91	65
Average gain per offensive play	4.9	4.3
NET YARDS RUSHING	127	91
Total Rushing Plays	35	23
Average gain per rushing play	3.6	4.0
Tackles for a loss-number and yards NET YARDS PASSING	5-8 316	1-1 189
Times thrown - yards lost attempting to pass	5-39	6-39
Gross yards passing	355	228
PASS ATTEMPTS-COMPLETIONS-HAD INTERCEPTED		36-23-0
Avg gain per pass play (inc.# thrown passing)	5.6	4.5
KICKOFFS Number-In End Zone-Touchbacks	4-4-3	4-4-2
PUNTS Number and Average	8-46.3	9-53.2
Had Blocked	0	0
FGs - PATs Had Blocked	0-0	0-0
Net Punting Average	42.4	45.9
TOTAL RETURN YARDAGE (Not Including Kickoffs)	66	11
No. and Yards Punt Returns No. and Yards Kickoff Returns	8-66 2-46	2-11 1-25
No. and Yards Nickoff Returns No. and Yards Interception Returns	2-46 0-0	1-25 0-0
PENALTIES Number and Yards	6-60	5-37
FUMBLES Number and Lost	1-0	0-0
TOUCHDOWNS	1	1
Rushina	Ō	Ō
Passing	1	1
EXTRA POINTS Made-Attempts	1-1	1-1
Kicking Made-Attempts	1-1	1-1
FIELD GOALS Made-Attempts	3-3	2-2
RED ZONE EFFICIENCY	1-3-33%	0-1-0%
GOAL TO GO EFFICIENCY	1-1-100%	0-0-0%
SAFETIES FINAL SCORF	0 16	0 13
TIME OF POSSESSION	39:02	34:51
THAL OF LOSSESSION	J J.UZ	J4.J1

Final	Individual	Statistics

Baltimore Ravens								San Diego Chargers								
RUSHING			ATT	YDS	AV	G	LG	TD	RUSHING			ATT	YDS	AVG	LG	TD
R.Rice			22	97	4.	4	16	0	R.Mathews			19	72	3.8	10	0
B.Pierce			9	34	3.	8	18	0	R.Brown			2	17	8.5	13	0
3.Flacco			4	-4	-1.	.0	0	0	3.Battle			2	2	1.0	2	0
Total			35	127	3.	6	18	0	Total			23	91	4.0	13	0
PASSING	ATT	CMP	YDS	SK/YD	TD	LG	IN	RT	PASSING	ATT	CMP	YDS	SK/YD	TD L	G IN	RT
J.Flacco	51	30	355	5/39	1	54	0	86.6	P.Rivers	36	23	228	6/39	1 2	6 0	91.0
Total	51	30	355	5/39	1	54	0	86.6	Total	36	23	228	6/39	1 2	6 0	91.0
PASS RECEIVING		TAR	REC	YDS	AV	G	LG	TD	PASS RECEIVING		TAR	REC	YDS	AVG	LG	TD
R.Rice		9	8	67	8.	4	29	0	D.Alexander		8	5	74	14.8	26	0
T.Smith		13	7	144	20.	6	54	0	M.Floyd		5	4	65	16.3	21	1
D.Pitta		9	6	42	7.	0	16	1	R.Brown		4	4	22	5.5	8	0
1.Jones		7	5	50	10.	0	24	0	R.Mathews		3	3	16	5.3	9	0
A.Boldin		8	2	42	21.	0	23	0	S.Ajirotutu		3	2	17	8.5	12	0
T.Doss		4	1	9	9.	0	9	0	A.Gates		2	2	13	6.5	11	0
V.Leach		1	1	1	1.	0	1	0	R.McMichael		3	2	11	5.5	6	0
									3.Battle		1	1	10	10.0	10	0
Total		51	30	355	11.	8	54	1	Total		29	23	228	9.9	26	1
INTERCEPTIONS			NO	YDS	AV	G	LG	TD	INTERCEPTIONS			NO	YDS	AVG	LG	TD
Total			0	0		0	0	0	Total			0	0	0	0	0
PUNTING	NO	YDS	AVG	NET	т	В	EN20	LG	PUNTING	NO	YDS	AVG	NET	ТВ	IN20	LG
S.Koch	8	370	46.3	42.4		1	3	58	M.Scifres	9	479	53.2	45.9	0	4	63
Total	8	370	46.3	42.4		1	3	58	Total	9	479	53.2	45.9	0	4	63
PUNT RETURNS		NO	YDS	AVG	P	С	LG	TD	PUNT RETURNS		NO	YDS	AVG	FC	LG	TD
J.Jones		7	61	8.7		0	23	0	C.Carr		2	11	5.5	3	11	0
T.Doss		1	5	5.0		1	5	0	[DOWNED]		1	0	0.0	0	0	0
									[OUT OF BOUNDS]		1	0	0.0	0	0	0
									[TOUCHBACK]		1	0	0.0	0	0	0
Total		8	66	8.3		1	23	0	Total		2	11	5.5	3	11	0
KICKOFF RETURNS		NO	YDS	AVG	P	С	LG	TD	KICKOFF RETURNS		NO	YDS	AVG	FC	LG	TD
J.Jones		2	46	23.0		0	25	0	C.Carr		1	25	25.0	0	25	0
[TOUCHBACK]		2	0	0.0		0	0	0	[TOUCHBACK]		3	0	0.0	0	0	0
Total		2	46	23.0		0	25	0	Total		1	25	25.0	0	25	0

Cincinnati Bengals 20, San Diego Chargers 13 Sunday, December 2, 2012 Qualcomm Stadium (San Diego, CA)

The Chargers played another nip-and-tuck game against an AFC North opponent but fell at home to the Cincinnati Bengals, 20-13. San Diego's defense forced three turnovers in the game, including an interception return for touchdown, but the Chargers' offense was only able to generate six points on two field goals and a late drive that had a chance to tie the game ended with an interception in the end zone.

Cinci	nnat	Quarte i Benga o Charg	ls	Q1 7 0	Q2 3 13	Q3 0 0	Q4 10 0	Total 20 13				
TM	Q	Time	Play Descript	tion (PA	T & Driv	e)		CIN	SD			
CIN	1	7:39	Gresham 19 yo	d pass fro	om Daltor	n (Nugent	kick) (16-9	91, 7:21) 7	0			
SD	2	14:57	Novak 20 yd I	Novak 20 vd Field Goal (13-79, 7:42)								
SD	2	14:09	Williams 31 y	d interce	ption re	turn (Nov	ak kick)	7	10			
CIN	2	9:38	Nugent 19 vo	Field Go	oal (10-8	2, 4:31)		10	10			
SD	2	0:00	Novak 19 yd I	Field Go	al (11-85	5, 1:45)		10	13			
CIN	4	4:11	Dalton 6 yd ru	Dalton 6 yd run (Nugent kick) (14-55, 7:42)								
CIN	4	2:47	Nugent 24 vo					20	13			
Atter	ndan	rce — 54	4.980									

TEAM STATISTICS TOTAL FIRST DOWNS By Rushing	CIN 21 10	SD 20 4
By Passing	9	15
By Penalty	2	1
THIRD DOWN EFFICIENCY	7-14-50%	4-12-33%
FOURTH DOWN EFFICIENCY	0-0-0%	0-1-0%
TOTAL NET YARDS	339	297
Total Offensive Plays (inc. times thrown passing)	71	63
Average gain per offensive play	4.8	4.7
NET YARDS RUSHING	128	46
Total Rushing Plays	32	11
Average gain per rushing play	4.0	4.2
Tackles for a loss-number and yards	3-4	0-0
NET YARDS PASSING	211	251
Times thrown - yards lost attempting to pass	1-0	4-29
Gross yards passing	211	280
PASS ATTEMPT'S-COMPLETIONS-HAD INTERCEPTED Avg gain per pass play (inc.# thrown passing) KICKOFFS Number-In End Zone-Touchbacks PUNTS Number and Average Hard Blocked	38-25-2 5.4 5-3-2 3-38.0	48-26-1 4.8 3-2-0 5-46.0
FGs - PATs Had Blocked	0-0	0-0
Net Punting Average	38.0	35.0
TOTAL RETURN YARDAGE (Not Including Kickoffs)	55	51
No. and Yards Punt Returns	3-55	0-0
No. and Yards Kickoff Returns No. and Yards Interception Returns PENALTIES Number and Yards FUMBLES Number and Lost TOUCHDOWNS	3-56 1-0 8-55 3-1 2	3-66 2-51 8-55 2-1
Rushing	1	0
Passing	1	0
Interceptions	0	1
EXTRA POINTS Made-Attempts	2-2	1-1
Kicking Made-Attempts FIELD GOALS Made-Attempts RED ZONE EFFICIENCY GOAL TO GO EFFICIENCY SAFFITES	2-2 2-2 2-4-50% 1-2-50%	1-1 2-3 0-3-0% 0-2-0%
FINAL SCORE	20	13
TIME OF POSSESSION	33:18	26:42

				Fi	na	ΙI	nd	ivid	ual Statistic	CS							
	Cinc	innat	i Ben	gals						San	Diego	Cha	rgers				
RUSHING			ATT	YDS	AVO	3	LG	TD	RUSHING			ATT	YDS	AVO	3	LG	TD
B.Green-Ellis			25	118	4.	7	41	0	R.Mathews			9	26	2.5	9	6	0
A.Dalton			4	5	1.3	3	6	1	P.Rivers			2	20	10.	0	11	0
C.Peerman			2	4	2.0	0	2	0									
B.Leonard			1	1	1.0	0	1	0									
Total			32	128	4.1	0	41	1	Total			11	46	4.3	2	11	0
PASSING	ATT	СМР	YDS	SK/YD	TD	LG	IN	RT	PASSING	ATT	CMP	YDS	SK/YD	TD	LG :	IN	RT
A.Dalton	39	25	211	1/0	1	19	2	65.2	P.Rivers	48	26	280	4/29	0	28	1	62.8
Total	39	25	211	1/0	1	19	2	65.2	Total	48	26	280	4/29	0	28	1	62.8
PASS RECEIVING		TAR	REC	YDS	AVO	3	LG	TD	PASS RECEIVING		TAR	REC	YDS	AVO	3	LG	TD
A.Green		13	9	85	9.	4	16	0	D.Alexander		10	6	102	17.		28	0
A.Hawkins		8	5	47	9.	4	17	0	A.Gates		8	6	49	8.	2	19	0
J.Gresham		6	4	35	8.8	В	19	1	M.Floyd		7	4	61	15.	3	24	0
B.Green-Ellis		5	4	14	3.5	5	9	0	R.Brown		8	4	27	6.5	В	14	0
M.Jones		3	2	20	10.	0	16	0	R.Mathews		7	3	25	8.	3	10	0
R.Whalen		1	1	10	10.	0	10	0	L.McClain		3	3	16	5.	3	12	0
B.Leonard		1	0	0	0.0	0	0	0	R.McMichael		1	0	0	0.0	0	0	0
Total		37	25	211	8.4	4	19	1	Total		44	26	280	103	В	28	0
INTERCEPTIONS			NO	YDS	AVO	3	LG	TD	INTERCEPTIONS			NO	YDS	AVO	3	LG	TD
R.Nelson			1	0	0.0	0	0	0	D.Williams			1	31	31.	0	31	1
									C.Lynch			1	20	20.	0	20	0
Total			1	0	0.0	9	0	0	Total			2	51	25.	5	31	1
PUNTING	NO	YDS	AVG	NET	TI	3 1	N20	LG	PUNTING	NO	YDS	AVG	NET	TI	3 IN	120	LG
K.Huber	3	114	38.0	38.0	-	0	3	45	M.Scifres	5	230	46.0	35.0	-	0	1	55
Total	3	114	38.0	38.0	-	9	3	45	Total	5	230	46.0	35.0	-	0	1	55
PUNT RETURNS		NO	YDS	AVG	F	2	LG	TD	PUNT RETURNS		NO	YDS	AVG	F	0	LG	TD
A.Jones		2	39	19.5	-	0	24	0	C.Carr		0	0	0.0	- 1	2	0	0
B.Tate		1	16	16.0		1	16	0	[DOWNED]		1	0	0.0	-	0	0	0
[DOWNED]		1	0	0.0	-	0	0	0									
Total		3	55	18.3		1	24	0	Total		0	0	0.0		2	0	0
KICKOFF RETURNS		NO	YDS	AVG	F	2	LG	TD	KICKOFF RETURNS		NO	YDS	AVG	F	0	LG	TD
B.Tate		3	56	18.7		0	25	0	C.Carr		3	63	21.0		0	26	0
									[TOUCHBACK]		2	0	0.0		0	0	0
Total		3	56	18.7	-	0	25	0	Total		3	63	21.0	-	9	26	0

Total

San Diego Chargers 34, Pittsburgh Steelers 24 Sunday, December 9, 2012 Heinz Field (Pittsburgh, PA)

The Chargers snapped a four-game losing streak in impressive fashion, defeating the Pittsburgh Steelers, 34-24, at Heinz Field. The Bolts scored their most-ever points in a game in the Steel City (34) and won their first-ever regular season game in Pittsburgh, snapping an 0-14 ledger. The win included a back-breaking 17-play touchdown drive to start the third quarter that chewed up 9:32 on the game clock, the Chargers longest touchdown drive in terms of plays since 2004, and their longest in time of possession since 1997.

Q1 Q2

Q3 Q4 Total

Score by Quarters

Attendance-61,359

		c Charge h Steele		3 0	10 3	14 7	7 14	34		
TM	Q	Time	Play Descripti	on (PA	Γ & Driv	e)			SD	PIT
SD	1	3:06	Novak 51 yd Fi	eld Goa	al (12-36	, 6:09)			3	0
SD	2	3:40	Alexander 39 yo	pass fr	om River	s (Novak ki	ck) (3-48, 1	L:38)	10	0
SD	2	0:50	Novak 39 yd Fi	eld Goa	al (8-26,	1:08)			13	0
PIT	2	0:00	Suisham 49 yd	Field G	oal (7-5!	9, 0:50)			13	3
SD	3	5:28	Floyd 3 yd pas	from F	Rivers (N	ovak kick)	(17-78, 9)	:32)	20	3
SD	3	5:16	Jammer fumble	e recove	ery in en	d zone (No	ovak kick)		27	3
PIT	3	2:33	Wallace 40 yd pas	s from Ro	oethlisberg	ger (Suisham	kick) (7-80,	2:43)	27	10
SD	4	9:46	Alexander 15 yo	l pass fr	om River	s (Novak ki	ck) (2-17, 0	0:39)	34	10
PIT	4	6:07	Wallace 11 yd pas	s from Ro	oethlisberg	ger (Suisham	kick) (10-81	., 3:39)	34	17
PIT	4	0:58	Brown 1 yd pass	from Ro	ethlisberg	ger (Suisham	n kick) (6-44	, 1:35)	34	24
A		(1	350							

TEAM STATISTICS	SD	PIT
TOTAL FIRST DOWNS	19	18
By Rushing	4	-3
By Passing	14	14
By Penalty	Τį	i
THIRD DOWN EFFICIENCY	12-22-55%	5-13-38%
FOURTH DOWN FFFICIENCY	1-1-100%	0-1-0%
TOTAL NET YARDS	294	340
Total Offensive Plays (inc. times thrown passing)	79	61
Average gain per offensive play	3.7	5.6
NET YARDS RUSHING	94	69
Total Rushing Plays	36	17
Average gain per rushing play	2.6	4.1
Tackles for a loss-number and yards	3-4	0-0
NFT YARDS PASSING	200	271
Times thrown - yards lost attempting to pass	1-0	2-14
Gross yards passing	200	285
PASS ATTEMPTS-COMPLETIONS-HAD INTERCEPTED		42-22-1
Avg gain per pass play (inc.# thrown passing)	4.7	6.2
KICKOFFS Number-In End Zone-Touchbacks	7-6-2	4-2-1
PUNTS Number and Average	7-37.4	7-47.4
Had Blocked	, 3,	, ,,,,
FGs - PATs Had Blocked	0-0	0-0
Net Punting Average	37.4	42.4
TOTAL RETURN YARDAGE (Not Including Kickoffs)	35	0
No. and Yards Punt Returns	3-35	1-0
No. and Yards Kickoff Returns	3-24	5-113
No. and Yards Interception Returns	1-0	0-0
PENALTIES Number and Yards	6-51	8-52
FLIMBLES Number and Lost	0-0	2-1
TOUCHDOWNS	4	3
Rushing	Ö	ő
Passing	3	3
Fumbles	ĩ	Õ
EXTRA POINTS Made-Attempts	4-4	3-3
Kicking Made-Attempts	4-4	3-3
FIELD GOALS Made-Attempts	2-2	1-1
RED ZONE FEFICIENCY	2-2-100%	2-2-100%
GOAL TO GO EFFICIENCY	0-0-0%	1-1-100%
SAFFTIFS	0	0
FINAL SCORE	34	24
TIME OF POSSESSION	36:46	23:14

s

	San	Diego	Char	gers						Pitts	sburg	h Ste	elers				
RUSHING			ATT	YDS	ΑV	G	LG	TD	RUSHING			ATT	YDS	AVG	-	LG	TD
R.Mathews			25	65	2.	6	9	0	J.Dwyer			8	32	4.0		14	0
R.Brown			2	17	8.	5	17	0	B.Roethlisberger			5	31	6.2		10	0
L.McClain			3	4	1.	3	2	0	C.Rainey			1	6	6.0		6	0
E.Weddle			1	4	4.	0	4	0	I.Redman			2	0	0.0		0	0
P.Rivers			3	3	1.	0	5	0	M.Wallace			1	0	0.0		0	0
J.Battle			2	1	0.	5	2	0									
Total			36	94	2.	6	17	0	Total			17	69	4.1		14	0
PASSING	ATT	СМР	YDS	SK/YD	TD	LG	IN	RT	PASSING	ATT	СМР	YDS	SK/YD	TD I	.G I	N	RT
P.Rivers	41	21	200	1/0	3	39	0	89.5	B.Roethlisberger	42	22	285	2/14	3 4	10	1	87.9
D.Alexander	1	0	0	0/0	0	0	0 0	39.6	-								
Total	42	21	200	1/0	3	39	9 0	87.4	Total	42	22	285	2/14	3 -	40	1	87.9
PASS RECEIVING		TAR	REC	YDS	AV	G	LG	TD	PASS RECEIVING		TAR	REC	YDS	AVG		LG	TD
D.Alexander		11	7	88	12.	6	39	2	M.Wallace		11	7	112	16.0	-	40	2
M.Spurlock		7	7	64	9.	1	13	0	H.Miller		9	5	66	13.2		26	0
A.Gates		8	3	31	10.	3	14	0	A.Brown		9	4	35	8.8		14	1
M.Floyd		8	3	10	3.	3	4	1	J.Dwyer		4	3	18	6.0		9	0
R.Brown		4	1	7	7.	0	7	0	E.Sanders		4	2	36	18.0		31	0
R.Mathews		1	0	0	0.	0	0	0	P.Burress		2	1	18	18.0		18	0
P.Rivers		1	0	0	0.	0	0	0	I.Redman		1	0	0	0.0		0	0
D.Rosario		1	0	0	0.	0	0	0	J.Cotchery		1	0	0	0.0		0	0
L.McClain		1	0	0	0.	0	0	0									
Total		42	21	200	9.	5	39	3	Total		41	22	285	13.0		40	3
INTERCEPTIONS			NO	YDS	AV	G	LG	TD	INTERCEPTIONS			NO	YDS	AVG		LG	TD
B.Bird			1	0	0.	0	0	0									
Total			1	0	0.	0	0	0	Total			0	0	0		0	0
PUNTING	NO	YDS	AVG	NET	т	В	IN20	LG	PUNTING	NO	YDS	AVG	NET	ТВ	IN	20	LG
M.Scifres	7	262	37.4	37.4		0	5	43	D.Butler	7	332	47.4	42.4	0		2	79
Total	7	262	37.4	37.4		0	5	43	Total	7	332	47.4	42.4	0		2	79
PUNT RETURNS		NO	YDS	AVG	F	С	LG	TD	PUNT RETURNS		NO	YDS	AVG	FC		LG	TD
M.Spurlock		3	35	11.7		2	21	0	A.Brown		1	0	0.0	3		0	0
[DOWNED]		2	0	0.0		0	0	0	[DOWNED]		2	0	0.0	0		0	0
									[OUT OF BOUNDS]		1	0	0.0	0		0	0
Total		3	35	11.7		2	21	0	Total		1	0	0.0	3		0	0
KICKOFF RETURNS		NO	YDS	AVG	F	с	LG	TD	KICKOFF RETURNS		NO	YDS	AVG	FC		LG	TD
M.Spurlock		2	25	12.5		0	25	0	C.Rainey		5	113	22.6	0		34	0
M.Ingram		1	-1	-1.0		0	-1	0	[TOUCHBACK]		2	0	0.0	0		0	0
[TOUCHBACK]		1	0	0.0		0	0	0	-								
Total		3	24	8.0		0	25	0	Total		5	113	22.6	0		34	0



Carolina Panthers 31, San Diego Chargers 7 Sunday, December 16, 2012 Qualcomm Stadium (San Diego, CA)

The Chargers lost to Carolina, 31-7, as their record fell to 5-9, ensuring the team's first non-winning season since 2003. The Panthers jumped out to a 21-0 lead after the first quarter and took a 24-0 lead into the locker room at halftime. The Chargers avoided their first shutout since 1999 by converting a turnover late in the third quarterists a temperature. ter into a touchdown.

		o Charq		Õ	ó	7	7	
TM	Q	Time	Play Description (PAT	& Drive	<u>.</u>)		CAR	SD
CAR	1	8:29	Tolbert 1 yd run (Gano I	kick) (13	8-80, 6:31)	7	0
CAR	1	4:54	Tolbert 1 yd run (Gano I	kick) (4-	21, 1:36)		14	0
CAR	1	0:58	Williams 45 vd pass from	Newtor	n (Gano kic	k) (6-72, 2:47)	21	0

Score by Quarters

CAR 2 0.06 Gano 33 yd Field Goal (10-61, 1:29) 24
CAR 3 8:56 Smith 4 yd pass from Newton (Gano kick) (8-56, 4:44) 31
SD 4 14:02 Gates 9 yd pass from Rivers (Novak kick) (5-38, 2:07) 31

TEAM STATISTICS	CAR	SD
TOTAL FIRST DOWNS	29	12
By Rushing	13	6
By Passing	12	4
By Penalty THIRD DOWN EFFICIENCY	7-14-50%	2 3-9-33%
FOURTH DOWN FEFICIENCY	1-1-100%	0-0-0%
TOTAL NET YARDS	372	164
Total Offensive Plays (inc. times thrown passing)	74	45
Average gain per offensive play	5.0	3.6
NET YARDS RUSHING	155	70
Total Rushing Plays	39	16
Average gain per rushing play	4.0	4.4
Tackles for a loss-number and yards NET YARDS PASSING	2-3 217	1-3 94
Times thrown - yards lost attempting to pass	2-14	6-27
Gross yards passing	231	121
PASS ATTEMPTS-COMPLETIONS-HAD INTERCEPTED	33-19-0	23-16-0
Avg gain per pass play (inc.# thrown passing)	6.2	3.2
KICKOFFS Number-In End Zone-Touchbacks	6-5-4	2-2-0
PUNTS Number and Average	4-39.5	6-48.5
Had Blocked FGs - PATs Had Blocked	0 0-0	0 0-0
Net Punting Average	28.8	U-U 39.8
TOTAL RETURN YARDAGE (Not Including Kickoffs)	32	23.0
No. and Yards Punt Returns	2-32	1-23
No. and Yards Kickoff Returns	2-52	2-49
No. and Yards Interception Returns	0-0	0-0
PENALTIES Number and Yards	6-48	9-70
FUMBLES Number and Lost	2-1	4-2
TOUCHDOWNS	4	1 0
Rushing Passing	2	U 1
EXTRA POINTS Made-Attempts	4-4	1-1
Kicking Made-Attempts	4-4	1-1
FIELD GOALS Made-Attempts	1-1	0-0
RED ZONE EFFICIENCY	3-4-75%	1-2-50%
GOAL TO GO EFFICIENCY	3-4-75%	1-1-100%
SAFETIES	0	0
FINAL SCORE TIME OF POSSESSION	31 37:32	7 22:28
TIME OF PUSSESSION	37:32	22:28

	Car	olina	Panti	iers						San	Diego	Cha	raers			
RUSHING			ATT	YDS	AV	G	LG	TD	RUSHING			ATT	YDS	AVG	LG	TD
D.Willams			22	93	1.	,	17	(1	C.Brinkiny			6	47	7.0	13	n
M.Tubert			9	40	4,	4	13	2	R.Malliews			4	22	5.5	9	0
S.Smith			1	15	15.	.0	15	0	P.Rivers			3	4	1.3	3	0
C.Nowton			- 1	/	1.	8	3	U	J.Battle			3	2	0.7	3	Ð
A.Smith			3	U	U.	Ø	3	Œ								
Lotal			39	155	2.	U	15	2	Total			16	/0	4.4	13	0
PASSING	ATT	CMP	YDS	SK/YD	TD	LG	IN	RT	PASSING	ATT	CMP	YDS	SK/YD	TD I	G IN	RT
C.Nowton	33	19	231	2/1/1	2	45	ū	99.4	P.Rivers	23	16	121	6/2/	1	30 0	96.5
Total	33	19	231	2/14	2	15	0	99.4	Total	23	16	171	6/27	- 1	30 0	16.5
PASS RECEIVING		TAR	REC	YDS	AV	G	LG	TD	PASS RECEIVING		TAR	REC	YDS	AVG	LG	TD
S.Smith		9	6	57	9.	5	18	1	A.Gales		6	4	31	7.8	9	1
G.Olsen		9	5	56	11.	2	26	0	C.Brinkley		3	3	14	4.7	8	0
D.Williams		Z	2	51	25.	5	45	1	R.Mathows		- 4	3	8	2.7	9	Ü
M. Folbort		4	2	21	12	0	13	0	M.I loyd		2	2	39	19.5	30	0
L.Murphy		6	2	18	9.	Ø	11	u	J.Battle		2	2	12	6.0	6	0
C.Barnidge		- 1	- 1	70	20.	.01	210	(1	D.Rosaria		- 1	- 1	4	9.0	- 9	0
B.Hartsock		- 1	- 1	5	5.	.01	5	(1	M.Spuriodi:		- 1	- 1	8	8.0	8	0
									D.Nexander		3	0	0	0.0	0	0
Total		32	19	231	12.	2	45	2	Tulal		22	16	121	7.6	30	1
INTERCEPTIONS			NO	YDS	AV	G	LG	TD	INTERCEPTIONS			NO	YDS	AVG	LG	TD
Total			0	0		0	0	10	Total			10	0	D	10	0
PUNTING	NO	YDS	AVG	NET	Т	ВΙ	N20	LG	PUNTING	NO	YDS	AVG	NET	TB	IN20	LG
B.Nortman	- 4	158	39.5	28.8		1	- 1	44	M.Scitres	- 6	291	48.5	39.8	- 1	- 1	64
Total	4	158	39.5	28.8		1	1	44	Total	6	291	48.5	39.8	1	1	64
PUNT RETURNS		NO	YDS	AVG	P	С	LG	TD	PUNT RETURNS		NO	YDS	AVG	FC	LG	TD
3.Adams		2	32	16.0		3	16	0	M.Spurlock		1	23	23.0	2	23	0
[TOUCHBACK]		1	0	0.0		0	0	0	[TOUCHBACK]		1	0	0.0	0	8	0
Total		2	32	16.0		3	16	υ	Total		1	23	23.0	2	23	0
KICKOFF RETURNS		NO	YDS	AVG	P	С	LG	TD	KICKOFF RETURNS		NO	YDS	AVG	FC	LG	TD
M. Folbort		1	25	26.0		0	26	U	M.Spurlock		- 2	-19	21.5	D	26	0
A.Smith		- 1	26	76.0		0	76	10	[TOUCHBACK]		- 4	10	0.0	0	10	0
Total		2	52	76.0		0	76	10	Total		2	49	24.5	10	76	0

San Diego Chargers 27, New York Jets 17 Sunday, December 23, 2012 MetLife Stadium (East Rutherford, NJ)

The Chargers picked up their second win in a row on the road over an East Coast team when they defeated the Jets, 27-17, at MetLife Stadium in New Jersey. It was a historic day as the Chargers tied the franchise record with 11 sacks against the Jets and tight end Antonio Gates became the most-prolific pass catcher in franchise history.

Score by Quarters San Diego Chargers New York Jets	Q1 7 14	Q2 3 0	Q3 14 0	Q4 3 3	Tota 2	7	
TM Q Time Play D	escription (PA	T & Driv	e)			SD	NYJ
SD 1 13:01 Spurlo	ck 63 yd punt	return (No	ovak kick)			7	0
NYJ 1 9:20 Green	e 1 yd run (Folk	kick) (7-8	83, 3:41)			7	7
NYJ 1 4:13 Green	e 1 yd run (Folk	kick) (7-!	58, 3:28)			7	14
SD 2 8:32 Novak	51 yd Field Go	oal (11-50), 6:54)			10	14
SD 3 11:11 Alexar	der 37 yd pass f	rom River	s (Novak k	ick) (8-81	, 3:49)	17	14
SD 3 1:34 Gates	34 yd pass froi	m Rivers (Novak kic	k) (4-38,	1:41)	24	14
SD 4 14:07 Novak	27 vd Field Go	al (4-9, 1	:03)			27	14
NYJ 4 11:08 Folk 4	0 vd Field Goal	(7-38, 2:	59)			27	17
Attendance — 79,088	,						

TEAM STATISTICS Total First Downs	SD	NYJ
By Rushing	3	6
By Passing By Penalty	8 4	11 1
	2-12-17% 1-1-100%	2-11-18% 0-1-0%
TOTAL NET YARDS	223	225
Total Offensive Plays (inc. times thrown passing)	56	59
Average gain per offensive play NET YARDS RUSHING	4.0 87	3.8 69
Total Rushing Plays	30	23
Average gain per rushing play Tackles for a loss-number and yards	2.9 3-3	3.0 2-5
NET YARDS PASSING	136	156
Times thrown - yards lost attempting to pass Gross yards passing	4-29 165	11-71 227
PASS ATTEMPTS-COMPLETIONS-HAD INTERCEPTED	22-11-0	25-15-1
Avg gain per pass play (inc.# thrown passing) KICKOFFS Number-In End Zone-Touchbacks	5.2 6-6-2	4.3
PUNTS Number and Average	6-42.0	4-4-0 6-44.3
Had Blocked	0	0
FGs - PATs Had Blocked Net Punting Average	0-0 38.8	0-0 26.5
TOTAL RETURN YARDAGE (Not Including Kickoffs)	137	19
No. and Yards Punt Returns	4-107	2-19
No. and Yards Kickoff Returns No. and Yards Interception Returns	4-66 1-30	4-122 0-0
PENALTIES Number and Yards	5-53	6-40
FUMBLES Number and Lost TOUCHDOWNS	0-0 3	1-1
Rushing	Ō	2 2 0
Passing Punt Patrices	2	0
Punt Returns EXTRA POINTS Made-Attempts	3-3	2-2
Kicking Made-Attempts	3-3	2-2
FIELD GOALS Made-Attempts RED ZONE EFFICIENCY	2-2 0-3-0%	1-1 2-2-100%
GOAL TO GO EFFICIENCY	0-0-0%	2-2-100%
SAFETIES FINAL SCORF	0 27	0 17
TIME OF POSSESSION	30:09	29:51

Final Individual S	Statistics
--------------------	------------

	San	Diego	Char	rgers					New York Jets							
RUSHING			ATT	YDS	AV	G	LG	TD	RUSHING			ATT	YDS	AVG	LG	TD
J.Battle			19	49	2.	6	9	0	S.Greene			14	38	2.7	12	2
R.Brown			5	31	6.	2	9	0	G.McElroy			4	25	6.3	15	0
P.Rivers			5	4	0.	8	8	0	J.McKnight			1	7	7.0	7	0
C.Brinkley			1	3	3.	0	3	0	J.Kerley			1	2	2.0	2	0
									B.Powell			3	-3	-1.0	2	0
Total			30	87	2.	9	9	0	Total			23	69	3.0	15	2
PASSING	ATT	СМР	YDS	SK/YD	TD	LG	3 IN	RT	PASSING	ATT	CMP	YDS	SK/YD	TD L	G IN	RT
P.Rivers	22	11	165	4/29	2	37	7 0	105.3	G.McElroy	24	14	185	11/71	0 :	30 1	65.5
									J.Kerley	1	1	42	0/0	0 4	12 0	118.8
Total	22	11	165	4/29	2	37	7 0	105.3	Total	25	15	227	11/71	0 4	12 1	73.3
PASS RECEIVING		TAR	REC	YDS	AV	G	LG	TD	PASS RECEIVING		TAR	REC	YDS	AVG	LG	TD
D.Alexander		6	3	69	23.	0	37	1	B.Powell		4	4	37	9.3	12	0
E.Royal		7	3	39	13.	0	14	0	E.Gates		6	3	65	21.7	42	0
A.Gates		3	2	44	22.	0	34	1	B.Edwards		5	3	36	12.0	13	0
R.Brown		2	2	8	4.	0	5	0	S.Greene		3	2	42	21.0	30	0
J.Battle		1	1	5	5.	0	5	0	C.Schilens		2	2	31	15.5	24	0
C.Brinkley		1	0	0	0.	0	0	0	H.Smith		1	1	16	16.0	16	0
L.McClain		1	0	0	0.	0	0	0	J.Kerley		1	0	0	0.0	0	0
									L.Hilliard		1	0	0	0.0	0	0
									K.Reuland		1	0	0	0.0	0	0
									J.Cumberland		1	0	0	0.0	0	0
Total		21	11	165	15.	0	37	2	Total		25	15	227	15.1	42	0
INTERCEPTIONS			NO	YDS	AV	G	LG	TD	INTERCEPTIONS			NO	YDS	AVG	LG	TD
C.Lynch			1	30	30.	0	30	0								
Total			1	30	30.	0	30	0	Total			0	0	0	0	0
PUNTING	NO	YDS	AVG	NET	т	В	IN20	LG	PUNTING	NO	YDS	AVG	NET	тв	IN20	LG
M.Scifres	6	252	42.0	38.8		0	2	56	R.Malone	6	266	44.3	26.5	0	2	59
Total	6	252	42.0	38.8		0	2	56	Total	6	266	44.3	26.5	0	2	59
PUNT RETURNS		NO	YDS	AVG	P	с	LG	TD	PUNT RETURNS		NO	YDS	AVG	FC	LG	TD
M.Spurlock		4	107	26.8		1	63	1	J.Kerley		2	19	9.5	2	20	0
[OUT OF BOUNDS]		1	0	0.0		0	0	0	[DOWNED]		1	0	0.0	0	0	0
									[OUT OF BOUNDS]		1	0	0.0	0	0	0
Total		4	107	26.8		1	63	1	Total		2	19	9.5	2	20	0
KICKOFF RETURNS		NO	YDS	AVG	P	С	LG	TD	KICKOFF RETURNS		NO	YDS	AVG	FC	LG	TD
M.Spurlock		4	66	16.5		0	20	0	J.McKnight		4	122	30.5	0	46	0
									[TOUCHBACK]		2	0	0.0	0	0	0
Total		4	66	16.5		0	20	0	Total		4	122	30.5	0	46	0

San Diego Chargers 24, Oakland Raiders 21 Sunday, December 30, 2012 Qualcomm Stadium (San Diego, CA)

The Chargers closed out the 2012 season with a 24-21 win over their arch-rivals, the Oakland Raiders, on a cold and rainy day in San Diego that also featured a brief hailstorm during pregame warmups. The Chargers opened the game in spectacular fashion, scoring on a 99-yard kickoff return and led the Raiders for the entire afternoon. The Bolts held a 24-7 lead heading into the fourth quarter when Oakland scored twice to tighten the contest. The win enabled the Chargers to finish the season in second place in the AFC West and with a 4-2 record in the division.

Q1 Q2

Q3

Score by Quarters

		Raiders		/	U	14		. T	
San D	ieg	o Charge	rs 10) /	/	U	2	24	
TM	Q	Time	Play Description (PAT & Dr	ive)			OAK	SD
SD	1	14:48	Spurlock 99 yd kicl	koff retur	n (Novak I	kick) (0-0, 0:	:12)	0	7
SD	1	4:11	Novak 30 yd Field	Goal (9-5	9, 5:20)			0	10
OAK	2	12:11	Heyward-Bey 9 yd pas						10
SD	2	2:48	Gates 11 yd pass f					7	17
SD	3	4:59	Alexander 34 yd pas	s from Riv	ers (Novak	kick) (4-47,	2:11)	7	24
OAK	4	7:43	Pryor 3 yd run (Jan	ikowski k	ick) (8-76,	5:19)		14	24
OAK	4	1:52	Moore 5 yd pass fro	m Pryor (J	anikowski	kick) (3-11, 0	0:53)	21	24
Atten	dan	rce — 66	486						

TEAM STATISTICS TOTAL FIRST DOWNS	OAK	SD
By Rushing	5	3
By Passing	9	9
By Penalty THIRD DOWN FEFICIENCY	8-15-53%	
FOURTH DOWN FFFICIENCY	0-0-0%	2-11-18% 1-1-100%
TOTAL NET YARDS	265	210
Total Offensive Plays (inc. times thrown passing)	57	50
Average gain per offensive play	4.6	4.2
NET YARDS RUSHING	115	70
Total Rushing Plays Average gain per rushing play	29 4.0	31 2.3
Tackles for a loss-number and yards	4-10	3-9
NET YARDS PASSING	150	140
Times thrown - yards lost attempting to pass	0-0	2-11
Gross yards passing	150	151
PASS ATTEMPTS-COMPLETIONS-HAD INTERCEPTED Avg gain per pass play (inc.# thrown passing)	28-13-1 5.4	17-13-0 7.4
KICKOFFS Number-In End Zone-Touchbacks	5.4 4-1-1	7.4 5-5-2
PUNTS Number and Average	6-46.2	6-41.7
Had Blocked	0	1
FGs - PATs Had Blocked	0-0	0-0
Net Punting Average	43.7	37.7
TOTAL RETURN YARDAGE (Not Including Kickoffs) No. and Yards Punt Returns	24 4-24	15 2-15
No. and Yards Kickoff Returns	3-61	2-13
No. and Yards Interception Returns	0-0	1-0
PENALTIES Number and Yards	9-67	8-60
FUMBLES Number and Lost	1-0	0-0
TOUCHDOWNS	3	3
Rushing Passing	1 2	0 2 1 3-3
Kickoff Returns	Ó	í
EXTRA POINTS Made-Attempts	3-3	3-3
Kicking Made-Attempts	3-3	3-3
FIELD GOALS Made-Attempts	0-0	1-1
RED ZONE EFFICIENCY GOAL TO GO EFFICIENCY	3-3-100% 2-2-100%	1-2-50% 0-0-0%
SAFFTIES	2-2-100%	U-U-U% 0
FINAL SCORE	21	24
TIME OF POSSESSION	28:18	31:42

	Va	Kiaiiu	Raiu	ers					Sali Diego Chargers								
RUSHING			ATT	YDS	AV	G	LG	TD	RUSHING			ATT	YDS	AV	3	LG	TD
D.McFadden			19	57	3.	0	8	0	J.Battle			19	37	1.	9	8	0
T.Pryor			9	49	5.	4	9	1	R.Brown			5	20	4.	0	6	0
M.Goodson			1	9	9.	0	9	0	C.Brinkley			3	10	3.	3	7	0
									E.Weddle			1	6	6.	0	6	0
									P.Rivers			3	-3	-1.	0	-1	0
Total			29	115	4.	0	9	1	Total			31	70	2.	3	8	0
PASSING	ATT	СМР	YDS	SK/YD	TD	LG	IN	RT	PASSING	ATT	СМР	YDS	SK/YD	TD	LG	IN	RT
T.Pryor	28	13	150	0/0	2	38	1	72.0	P.Rivers	17	13	151	2/11	2	34	0	142.0
Total	28	13	150	0/0	2	38	1	72.0	Total	17	13	151	2/11	2	34	0	142.0
PASS RECEIVING		TAR	REC	YDS	AV	G	LG	TD	PASS RECEIVING		TAR	REC	YDS	AV	3	LG	TD
R.Streater		5	4	77	19.	3	38	0	E.Royal		6	4	61	15.	3	31	0
B.Myers		7	4	53	13.	3	22	0	J.Battle		4	4	31	7.	8	11	0
D.Heyward-Bey		4	2	13	6.	5	9	1	A.Gates		2	2	15	7.	5	11	1
D.McFadden		3	2	2	1.	0	3	0	D.Alexander		2	1	34	34.	0	34	1
D.Moore		6	1	5	5.	0	5	1	M.Spurlock		2	1	7	7.	0	7	0
M.Reece		3	0	0	0.	0	0	0	R.Brown		1	1	3	3.	0	3	0
Total		28	13	150	11.	5	38	2	Total		17	13	151	11.	6	34	2
INTERCEPTIONS			NO	YDS	AV	G	LG	TD	INTERCEPTIONS			NO	YDS	AV	3	LG	TD
									Q.Jammer			1	0	0.	0	0	0
Total			0	0		0	0	0	Total			1	0	0.	0	0	0
PUNTING	NO	YDS	AVG	NET	т	в І	N20	LG	PUNTING	NO	YDS	AVG	NET	т	В І	N20	LG
S.Lechler	6	277	46.2	43.7		0	1	58	M.Scifres	5	250	50.0	37.7		0	0	58
									[BLOCKED]	1	0		0.0		0	0	0
Total	6	277	46.2	43.7		0	1	58	Total	6	250	41.7	37.7		0	0	58
PUNT RETURNS		NO	YDS	AVG	P	с	LG	TD	PUNT RETURNS		NO	YDS	AVG	P	С	LG	TD
D.Moore		4	24	6.0		0	19	0	M.Spurlock		2	15	7.5		2	10	0
M.Giordano		0	0	0.0		1	0	0	[DOWNED]		1	0	0.0		0	0	0
									[OUT OF BOUNDS]		1	0	0.0		0	0	0
Total		4	24	6.0		1	19	0	Total		2	15	7.5		2	10	0
KICKOFF RETURNS		NO	YDS	AVG	P	с	LG	TD	KICKOFF RETURNS		NO	YDS	AVG	P	С	LG	TD
C.Francies		2	46	23.0		0	25	0	M.Spurlock		2	117	58.5		0	99	1
M.Goodson		1	15	15.0		0	15	0	[TOUCHBACK]		1	0	0.0		0	0	0
[TOUCHBACK]		2	0	0.0		0	0	0	-								
Total		3	61	20.3		0	25	0	Total		2	117	58.5		0	99	1

THE LAST TIME

100 Yards Rushing

Chargers — Ryan Mathews 114 yards vs. Buffalo Dec. 11, 2011 (20 att.)

Opponent — Benjarvus Green-Ellis 118 yards (Cincinnati) Dec. 2, 2012 (25 att.)

200 Yards Rushing

Chargers — LaDainian Tomlinson 243 yards vs. Oakland Dec. 28, 2003 (31 att.)
Opponent — Adrian Peterson 296 yards (at Minnesota) Nov. 4, 2007 (30 att.)

3 Touchdowns Rushing

Chargers — Ryan Mathews (3) at Denver Jan. 2, 2011 Opponent — Adrian Peterson (at Minnesota) Nov. 4, 2007

100 Yards Receiving

Chargers — Danario Alexander 102 yards vs. Cincinnati Dec. 2, 2012 (6 rec.)
Opponent — Mike Wallace 112 yards (at Pittsburgh) Dec. 9, 2012 (7 rec.)

Chargers — Malcom Floyd 213 yards at Oakland Oct. 10, 2010 (8 rec.) Opponent — Chad Johnson 260 yards (at Cincinnati) Nov. 12, 2006 (11 rec.)

3 Touchdowns Receiving

Chargers — Dante Rosario vs. Tennessee Sept. 16, 2012 Opponent — Marques Colston (at New Orleans) Oct. 7, 2012

4 Total Touchdowns

Chargers — LaDainian Tomlinson vs. Oakland Oct. 14, 2007 (4 rushing) Opponent - Harvey Williams (Oakland) Nov. 16, 1997 (2 rush. 2 rec.)

300 Yards Passing Chargers — Philip Rivers 337 yards at Tampa Bay Nov. 11, 2012 Opponent — Joe Flacco 355 yards (Baltimore) Nov. 25, 2012

400 Yards Passing

Chargers — Philip Rivers 431 yards at Oakland Oct. 10, 2010 Opponent — Carson Palmer 417 yards at Oakland Jan. 1, 2012

3 Touchdown Passes Chargers — Philip Rivers (3) at Pittsburgh Dec. 9, 2012

Opponent — Ben Roethlisberger (3) (at Pittsburgh) Dec. 9, 2012

5 Touchdown Passes Chargers — Drew Brees (5) vs. Oakland Oct. 31, 2004 Opponent — Gus Frerotte (5) (at Denver) Nov. 19, 2000

Punt Return for Touchdown

Chargers — Micheal Spurlock 63 yards at New York Jets Dec. 23, 2012 Opponent — Dexter McCluster 94 yards at Kansas City Sept. 13, 2010

Kickoff Return for Touchdown

Chargers — Micheal Spurlock 99 yards vs. Oakland Dec. 30, 2012 Opponent — Percy Harvin 103 yards (vs. Minnesota) Sept. 11, 2011

Fumble Returned for Touchdown

Chargers — Quentin Jammer O yards vs. Pittsburgh Dec. 9, 2012 (Ben Roethlisberger fumble) Opponent — Tony Carter 65 yards (Denver) Oct. 15, 2012 (Philip Rivers fumble)

Intercepted Pass Returned for Touchdown

Chargers — D. Williams 31 yards vs. Cincinnati Dec. 2, 2012 (A. Dalton passer) Opponent — L. Johnson 83 yards (at Tampa Bay) Nov. 11, 2012 (P. Rivers passer)

Field Goal Returned for Touchdown

Chargers — Antonio Cromartie, 109 yards at Minnesota, Nov. 4, 2007 Opponent — Matt Ware, 65 yards, at Philadelphia, Oct. 23, 2005

3 Interceptions or More

Chargers - Antonio Cromartie (3) vs. Ind. Nov. 11, 2007 (P. Manning passer) Opponent - Kwamie Lassiter (4) (at Ari.), Dec. 27, 1998 (C. Whelihan passer)

Shutout

Chargers — at San Diego 31, Kansas City 0, Dec. 12, 2010 Opponent — at Kansas City 34, San Diego 0, Oct. 31, 1999

40 Points

Chargers — at San Diego 41, Arizona 10, Oct. 3, 2010 Opponent - Green Bay 45, at San Diego 38, Nov. 6, 2011

50 Points

Chargers - at San Diego 52, Denver 21, Dec. 28, 2008 Opponent - at St. Louis 57, San Diego 31, Oct. 1, 2000

Safety

Chargers — S. Phillips sacks P. Manning in end zone (at Denver), Nov. 18, 2012 Opponent — Punt blocked by N. Schommer out of end zone (Tenn.) Oct. 31, 2010

500 Yards Total Net Offense

Chargers — 506 yards at Oakland Oct. 10, 2010 Opponent — 520 yards (at Oakland) Jan. 1, 2012

PAT Blocked

Chargers — John Parrella vs. Kansas City, Nov. 4, 2001 Opponent — Alex Carrington (Buffalo), Dec. 11, 2011

Field Goal Blocked

Chargers — Adrian Dingle vs. N.Y. Jets, Nov. 3, 2002 Opponent — James Hall at St. Louis, Oct. 17, 2010

Chargers - D. Rosario at Oakland, Sept. 10, 2012 (S. Lechler punter) Opponent — Nate Irving (at Denver), Nov. 18, 2012 (Mike Scifres punter)

TRAINING CAMP INFORMATION



On Dec. 16, 2004, the Chargers announced that beginning in 2005, training camp would take place at Chargers Park, the team's year-round training facility that opened in 1997. Chargers Park has three practice fields, including two 100-yard natural-grass fields and a 60-yard Field Turf synthetic turf field.

TRAINING CAMP INFORMATION

Chargers Park, 4020 Murphy Canyon Road, San Diego, CA 92123 Phone: (858) 874-4500

Public Relations Contacts

Bill Johnston	Director of Public Relations
Scott Yoffe	Assistant Director of Public Relations
Jennifer Rojas	.Corporate Communications Coordinator
Jamaal LaFrance	Media Relations Coordinator

Dates July 25

	Cutdowr		 	 	 •	 	 	 	•	 	 	 	. C	ai i i j	DIE	:dn:	0
Aug. 17																	
	Aug.	17	 	 	 	 	 	 		 	 	 	.Ca	amp	Bre	eaks	5

First practice (Full Squad)


Aug. 27	
Aug. 30	53 players

Sites

Chargers Park, San Diego	2005-13
The Home Depot Center, California State University-	
Dominguez Hills, Carson	2003-04
University of California-San Diego, La Jolla	1976-02
United States International University, San Diego	1974-75
University of California-Irvine, Irvine	1969-73
TraveLodge, Escondido	1964-68
Rough Acres Ranch, Boulevard	1963
University of San Diego	1961-62
Chapman College, Orange	1960







RECORDS

The Chargers' all-time leader for career punting average, Mike Scifres set a new team record when he averaged 48.3 yards per punt in 2012.

Photo: Mike Nowak

INDIVIDUAL RECORDS

POINTS

Most, Career

- 1,076 John Carney, 1990-00
- LaDainian Tomlinson, 2001-09 918
- 889 Nate Kaeding, 2004-12
- Most, Season 186 LaDainian Tomlinson, 2006
 - Nate Kaeding, 2009 146
 - 136 Nate Kaeding, 2006

Most, Season, Rookie

- 114 Nate Kaeding, 2004
- Dennis Partee, 1968 106
- Herb Travenio, 1965

Most, Game

- Kellen Winslow at Oakland Nov. 22, 1981 30
- (8x) Last: L. Tomlinson vs. Oak. Oct. 14, 2007 74
- 19 Greg Davis at Oakland Oct. 5, 1997

TOUCHDOWNS

Most Seasons Leading League

- 3 Lance Alworth, 1964, 1965, 1966
- LaDainian Tomlinson, 2006

Most. Career

- 153 LaDainian Tomlinson, 2001-09
- Antonio Gates, 2003-12 83
 - Lance Alworth, 1962-70
- Gary Garrison, 1966-76

Most, Season

- LaDainian Tomlinson, 2006 31
- LaDainian Tomlinson, 2005
- 19 Chuck Muncie, 1981

Most. Game

- Kellen Winslow at Oakland Nov. 22, 1981
- (8x) Last: L. Tomlinson vs. Oak. Oct. 14, 2007
- (37x) Last: D. Rosario vs. Tenn. Sept. 16, 2012

Most Consecutive Games

- 18 LaDainian Tomlinson, 2004-05
- LaDainian Tomlinson, 2006 10
- Antonio Gates, 2009-10 Natrone Means, 1993-94 Lance Alworth, 1963

POINTS AFTER TOUCHDOWN

Most, Career

- 349 Nate Kaeding, 2004-12
- 328 Rolf Benirschke, 1977-86
- 793 John Carney, 1990-00

Most. Season

- 58 Nate Kaeding, 2006
- 55 Rolf Benirschke, 1981
- Nate Kaeding, 2004

Most. Game

- (6x) Last: N. Kaeding vs. Den. Dec. 28, 2008
- (27x) Last: Kaeding at Tenn. Dec. 25, 2009
- (47x) Last: Kaeding vs. Tenn. Sept. 16, 2012

Most Consecutive

- 250 Nate Kaeding, 2004-09 87
- Rolf Benirschke, 1983-86
- John Carney, 1991-93

Most Attempts, Career

- Rolf Benirschke, 1977-86
- 351 Nate Kaeding, 2004-12
- 298 John Carney, 1990-00

Most Attempts, Season

- Rolf Benirschke, 1981 61
- 58 Nate Kaeding, 2006 Nate Kaeding, 2004
- Bob Thomas, 1985

Most Attempts, Game

- Bob Thomas vs. Pittsburgh Dec. 8, 1985 R Benirschke at Oakland Nov 22 1981
- (6x) Last: N. Kaeding vs. Den. Dec. 28, 2008
- (36x) Last: N. Kaeding at Tenn. Dec. 25, 2009

TWO-POINT CONVERSIONS

Most. Career

- Ronnie Harmon, 1990-95
- Dave Kocourek, 1960-65
- (19x) Last: Curtis Brinkley, 2011

Most. Season

- Ronnie Harmon, 1994
- (20x) Last: Mike Tolbert, 2010

Most, Game

1 (24x) Last: C. Brinkley at K.C. Oct. 31, 2011

FIELD GOALS

Most, Career

- 261 John Carney, 1990-00
- 180 Nate Kaeding, 2004-12
- 146 Rolf Benirschke, 1977-86

Most, Season

- 34 John Carney, 1994
- 32 Nate Kaeding, 2009
- 31 John Carney, 1993, 1999

Most, Game

- 6 (3x) Last: G. Davis at Oakland Oct. 5, 1997
- (11x) Last: N. Kaeding at Oak. Sept. 10, 2012
- (26x) Last: N. Novak at K.C. Oct. 31, 2011

Most, Game, No Misses

- 6 (3x) Last: G. Davis at Oakland Oct. 5, 1997
- (10x) Last: N. Kaeding at Oak. Sept. 10, 2012
- (17x) Last: N. Novak vs. Miami Oct. 2, 2011

Highest Percentage, Career (min. 100 att.)

- .870 Nate Kaeding, 2004-12 (180 of 207) .816 John Carney, 1990-00 (261 of 320)
- .702 Rolf Benirschke, 1977-86 (146 of 208)

Highest Percentage, Season (min. 14 att.)

- .914 Nate Kaeding, 2009 (32 of 35)
- 905 John Carney, 1990 (19 of 21)
- .900 Nick Novak, 2012 (18 of 20) Most Consecutive

- 29 John Carney, 1992-93
- 22 Nate Kaeding, 2009-10
- John Carney, 1994 21

Most Attempts, Career

- 320 John Carney, 1990-00
- 208 Rolf Benirschke, 1977-86
- 207 Nate Kaeding, 2004-12

Most Attempts, Season

- 40 John Carney, 1993
- John Carney, 1994 38
- 36 John Carney, 1996, 1999 Rolf Benirschke, 1980

Most Attempts, Game

- D. Van Raaphorst at N.Y. Jets Oct. 8, 1966
- (6x) Last: S. Christie vs. Den. Dec. 1, 2002
- (24x) Last: N. Kaeding at Oak. Sept. 10, 2012

Longest

- N. Kaeding at Tampa Bay Dec. 21, 2008 57
- N. Kaeding vs. Kansas City Nov. 29, 2009 55
- (4x) Last: N. Kaeding at Balt. Oct. 1, 2006

RUSHING YARDS

Most Seasons Leading League

- 2 LaDainian Tomlinson, 2006, 2007
- Dick Post, 1968
- Paul Lowe 1965

- Most. Career 12,490 LaDainian Tomlinson, 2001-09
- 4,972 Paul Lowe, 1960-68 4,297 Marion Butts, 1989-93

Most, Season

- 1,815 LaDainian Tomlinson, 2006
- 1,683 LaDainian Tomlinson, 2002

1 645 LaDainian Tomlinson 2003 Most. Game

- 243 L. Tomlinson vs. Oakland Dec. 28, 2003
- 220 L. Tomlinson vs. Denver Dec. 1, 2002
- LaDainian Tomlinson vs. N.E. Sept. 29, 2002 G. Anderson vs. Kansas City Dec. 18, 1988

Longest Run

- 87t Paul Lowe at Dallas Sept. 10, 1961
- Keith Lincoln at Oakland Sept. 30, 1962
- L. Tomlinson vs. Kansas City Dec. 17, 2006

RUSHING TOUCHDOWNS

Most Seasons Leading League 3 L. Tomlinson, 2004, 2006, 2007

- Most, Career
 - 138 LaDainian Tomlinson, 2001-09 Chuck Muncie 1980-84 43
 - 38 Paul Lowe. 1960-67

Most, Season

- LaDainian Tomlinson, 2006 28
- 19 Chuck Muncie, 1981
- LaDainian Tomlinson, 2005 18

Most. Game

- (5x) Last: L. Tomlinson vs. Oak. Oct. 14, 2007
- (21x), Last: R. Mathews at Den. Jan. 2, 2011
- (109x), Last: J. Battle vs. Tenn. Sept. 16, 2012

RUSHING AVERAGE

Highest, Career (minimum 500 att.)

- 4.9 Paul Lowe, 1960-68
- 4.7 Keith Lincoln, 1961-66, 68
- Dick Post, 1967-70

Highest, Season (minimum 100 att.)

- Keith Lincoln, 1963 6.45
- Paul Lowe, 1960 633

5.71 Paul Lowe, 1963

- Highest, Game (minimum 10 att.)
 - Michael Turner at Denver Oct. 7, 2007
 - Keith Lincoln at Oakland Sept. 30, 1962 Keith Lincoln at Kansas City Oct. 20, 1963 12.7

RUSHING ATTEMPTS

Most Seasons Leading League 1 Paul Lowe, 1965

Most, Career

- LaDainian Tomlinson, 2001-09 2,880 1.031 Marion Butts, 1989-93
- 1.015 Paul Lowe, 1960-68
- Most, Season 372 LaDainian Tomlinson, 2002

348 LaDainian Tomlinson, 2006

- 343 Natrone Means, 1994 Most, Game
 - 39 LaDainian Tomlinson at Oakland Oct. 20, 2002 Marion Butts at Kansas City Dec. 17, 1989
 - (3x) Last: L. Tomlinson at Oak. Nov. 21, 2004 36 L. Tomlinson vs. Washington Sept. 9, 2001 Gary Brown at Oakland Oct. 5, 1997

PASS ATTEMPTS

- Most, Career
- Dan Fouts, 1973-87 5,604 3.640 John Hadl, 1962-72
- 3.564 Philip Rivers, 2004-12

Most, Season

- 609 Dan Fouts, 1981
- 589 Dan Fouts, 1980 582 Philip Rivers, 2011
- Most, Game Mark Herrmann at Kansas City Dec. 22, 1985 58 Dan Fouts vs. Miami Nov. 18 1984 (OT)

John Friesz vs. Cleveland Oct. 20, 1991

56

- PASS COMPLETIONS Most. Career
- 3.297 Dan Fouts, 1973-1987
- 2,268 Philip Rivers, 2004-12 1,824 John Hadl, 1962-1972

Most, Season

- 366 Philip Rivers, 2011 360 Dan Fouts 1981
- 357 Philip Rivers, 2010 Most. Game
 - Mark Herrmann at Kansas City Dec. 22, 1985 Dan Fouts vs. Miami Nov. 18, 1984 (OT)
 - Drew Brees vs. Miami Dec. 11, 2005

(3x), Last: P Rivers vs. N.E. Oct. 24, 2010 **Most Consecutive**

- Philip Rivers at Green Bay Sept. 23, 2007 Dan Fouts at Cleveland Sept. 7, 1981
- (3x), Last: P. Rivers at Indianapolis Nov. 28 and vs. Oakland Dec. 5, 2010 13 (5x), Last: P. Rivers vs. Kansas City Nov. 1, 2012

COMPLETION PERCENTAGE

- Highest, Career (minimum 500 att.) Philip Rivers, 2004-12
 - Drew Brees, 2001-05 622 588 Dan Fouts, 1973-87

636

Highest,	Season	(minimum	140 att.)

Philip Rivers, 2010 660

.657 Mark Herrmann, 1985

655 Drew Brees 2004

Highest, Game (minimum 20 att.)

.900 P. Rivers vs. K.C. Nov. 1, 2012 (18 of 20)

.880 D. Brees vs. Oakland Oct. 31, 2004 (22 of 25)

.864 D. Brees vs. N.Y. Giants Sept. 25, 2005 (19 of 22)

PASSING YARDS

Most Seasons Leading League

4 Dan Fouts, 1979, 1980, 1981, 1982

John Hadl, 1965, 1968, 1971

1 Philip Rivers, 2010

Most, Career

43,040 Dan Fouts, 1973-87 27,891 Philip Rivers, 2004-12

26,938 John Hadl, 1962-72

Most, Season

4,802 Dan Fouts, 1981

4,715 Dan Fouts, 1980

4,710 Philip Rivers, 2010

Most, Game

455 Philip Rivers at Seattle Sept. 26, 2010

444 Dan Fouts at San Francisco Dec. 11, 1982 Dan Fouts vs. New York Giants Oct. 19, 1980

440 Dan Fouts vs. Seattle Sept. 15, 1985

Most Games 300 Yards or More, Career

51 Dan Fouts, 1973-87

28 Philip Rivers, 2004-12

16 John Hadl, 1962-72

Most Games 300 Yards or More, Season

8 Dan Fouts, 1980

Dan Fouts, 1981, 1985

Philip Rivers, 2012, 2010 6 Dan Fouts, 1979

Most Consecutive Games, 300 Yards or More

4 Dan Fouts, 1980-81, 1979

Philip Rivers, 2010-11 Dan Fouts, 1985, 1980 John Hadl, 1967

2 (20x) Last: Philip Rivers, 2011

Most Games 400 Yards or More, Career

6 Dan Fouts, 1973-87

Philip Rivers, 2004-11 Jim Harbaugh, 1999-00

Longest Completion

99t Stan Humphries at Seattle Sept. 18, 1994

91t Jack Kemp at Denver Nov. 12, 1961

88t Ed Luther vs. Chicago Dec. 3, 1984

TOUCHDOWN PASSES

Most Seasons Leading League

2 John Hadl, 1968, 1971

Dan Fouts, 1981, 1982

1 Philip Rivers, 2008 (tied with Drew Brees)

Most, Career

254 Dan Fouts, 1973-87

201 John Hadl, 1962-72

189 Philip Rivers, 2004-12

Most, Season

Philip Rivers, 2008 34

33 Dan Fouts, 1981

30 Philip Rivers, 2010 Dan Fouts, 1980

Most. Game

6 Dan Fouts at Oakland Nov. 22, 1981

(4x), Last: D. Brees vs. Oakland Oct. 31, 2004

(22x), Last: P. Rivers vs. Green Bay Nov. 6, 2011

Most Consecutive Games

23 Philip Rivers, 2009-10

20 Dan Fouts, 1979-80

John Hadl, 1966-67

INTERCEPTIONS THROWN

Most Seasons Leading League

1 John Hadl, 1968

Most, Career

242 Dan Fouts, 1973-87

John Hadl, 1962-72

93 Philip Rivers, 2004-12

Most, Season

32 John Hadl, 1968

26 John Hadl, 1972 25 John Hadl, 1971

Jack Kemp, 1960

Most, Game

6 Ed Luther vs. Washington Oct. 31, 1983 John Hadl vs. Kansas City Dec. 8, 1968

(9x), Last: C. Whelihan at Sea. Dec. 13, 1998

4 (32x), Last: P. Rivers vs. Den. Oct. 15, 2012

Fewest, Season (minimum 150 att.)

Ed Luther, 1984 (151 att.)

Doug Flutie, 2003 (167 att.) John Friesz, 1993 (238 att.)

6 Stan Humphries, 1997 (225 att.)

Most Consecutive Attempts, None Intercepted

194 Drew Brees, Oct. 17-Dec. 5, 2004

170 Philip Rivers, Nov. 27-Dec. 24

168 Dan Fouts, Sept. 27-Oct. 25, 1981

Lowest Percentage, Season (minimum 150 att.)

.017 John Friesz, 1993

.018 Drew Brees, 2004

.019 Philip Rivers, 2009

PASSER RATING

Most Seasons Leading League

1 Philip Rivers, 2008

Highest, Career (minimum 500 att.)

94.5 Philip Rivers, 2004-12

84.9 Drew Brees, 2001-05

80.2 Dan Fouts, 1973-87

Highest, Season (minimum 300 att.)

105.5 Philip Rivers, 2008

104.8 Drew Brees, 2004 104.4 Philip Rivers, 2009

Highest, Game (minimum 20 att.)

157.1 Dan Fouts at Cleveland Sept. 7, 1981

153.1 Drew Brees vs. Oakland Oct. 31, 2004

151.4 Philip Rivers at Denver Oct. 7, 2007

RECEIVING YARDS

Most Seasons Leading League

3 Lance Alworth, 1965, 1966, 1969

Most, Career

9,584 Lance Alworth, 1962-70

9,203 Charlie Joiner, 1976-86

8,321 Antonio Gates, 2003-12

Most, Season

1,602 Lance Alworth, 1965

1,383 Lance Alworth, 1966

1,340 John Jefferson, 1980

Most, Game

260 Wes Chandler vs. Cin. Dec. 20, 1982

243 Wes Chandler vs. Seattle Sept. 15, 1985

232 Lance Alworth at K.C. Oct. 20, 1963

Average per Catch, Career (minimum 250 rec.)

19.4 Lance Alworth, 1962-70

18.6 Gary Garrison, 1966-76

17.5 Vincent Jackson, 2005-11

Average per Catch, Season (minimum 35 rec.) 23.2 Lance Alworth, 1965

22.9 Gary Garrison, 1970

21.2 Gary Garrison, 1968, 1971

Longest Reception

99t Tony Martin at Seattle Sept. 18, 1994

91t Keith Lincoln at Denver Nov. 12, 1961 Bobby Duckworth at Chicago Dec. 3, 1984

RECEPTIONS

Most Seasons Leading League

3 Lance Alworth, 1966, 1968, 1969

Kellen Winslow, 1980, 1981

Most, Career

642 Antonio Gates, 2003-12

586 Charlie Joiner, 1976-86

Kellen Winslow, 1979-87 541

Most, Season

100 LaDainian Tomlinson, 2003

Tony Martin, 1995

Antonio Gates, 2005 89 Kellen Winslow, 1980

Most, Game

15 K. Winslow at Green Bay Oct. 7, 1984

D. Boston at Jacksonville Oct. 5, 2003

K. Winslow vs. Kansas City Dec. 11, 1983 (5x), Last: A. Gates vs. Miami Dec. 11, 2005

Most Consecutive Games With a Catch

96 Lance Alworth, 1962-69 78 Charlie Joiner, 1978-84

Kellen Winslow, 1979-85

RECORDS

RECEIVING TOUCHDOWNS

Most Seasons Leading League

3 Lance Alworth, 1964, 1965, 1966

Most, Career

81 Lance Alworth, 1962-70

Gary Garrison, 1966-76 58

(5x), Last: Antonio Gates, 2004

17 Gary Garrison, 1970

K. Winslow at Oakland Nov. 22, 1981

Lance Alworth at Den. Dec. 1, 1968

(11x), Last: D. Rosario vs. Tenn. Sept. 16, 2012

Most Consecutive Games

Antonio Gates, 2009-10 9

John Jefferson, 1980

Lance Alworth, 1964, 1967 Lance Alworth, 1965-66

INTERCEPTIONS BY

Most Seasons Leading League

Most. Career

29 Dick Harris, 1960-65 26 Rodney Harrison, 1994-02

10 9 Charlie McNeil, 1961

(11x) Last: A. Cromartie vs. Ind. Nov. 11, 2007

(883x) Last: Q. Jammer vs. Oak. Dec. 30, 2012

Most Consecutive Games

5 Charlie McNeil, 1961

Most Seasons Leading League

Most, Career

Charlie McNeil, 1960-64

502

Kenny Graham, 1964-69 Most. Season

224 Stanley Richard, 1994

Most, Game

Donald Frank at L.A. Raiders Oct. 31, 1993

177 Charlie McNeil vs. Hou. Sept. 24,1961

Woodrow Lowe vs. Pitt. Nov. 18, 1979 106

Longest Return Vencie Glenn vs. Den. Nov. 29, 1987 103t

102t Leslie Duncan vs. K.C. Oct. 15, 1967 100t

INTERCEPTION RETURN TOUCHDOWNS

Most, Career

Kenny Graham, 1964-69 Dick Harris, 1960-65

3 Joe Beauchamp, 1966-75

Most, Season

Dick Harris, 1961

(9x) Last: Demorrio Williams, 2012

1 (87x) Last: D. Williams vs. Cin. Dec. 2, 2012

SACKS

1 Shawne Merriman, 2006 Most, Career

83 Antonio Gates, 2003-12

Most, Season

14

Tony Martin, 1996 Lance Alworth, 1965

Most, Game

Lance Alworth, 1963

1 Antonio Cromartie, 2007

47 Gill Byrd, 1983-92

Most, Season

Antonio Cromartie, 2007

8 (4x) Last: Ryan McNeil, 2001 Most, Game

(81x) Last: E. Weddle at K.C. Oct. 31, 2011

(4x) Last: Greg Jackson, 1998 3 (18x) Last: Stephen Cooper, 2008

INTERCEPTION RETURN YARDS

1 Charlie McNeil, 1961

546 Gill Byrd, 1983-92

477

349 Charlie McNeil, 1961

166 Vencie Glenn, 1987

103 Vencie Glenn vs. Den. Nov. 29, 1987

Woodrow Lowe, 1976-86

(66x) Last: Eric Weddle, 2012 Most. Game

Most Seasons Leading League

105.5 Leslie O'Neal, 1986-95 69.5 Shaun Phillips, 2004-12 67.0 Gary Johnson, 1975-84

Individual Records, cont.

Most, Season

Gary Johnson, 1980 17.5 S. Merriman, 2006 Leslie O'Neal 1992

Steve DeLong, 1969 15.5 Fred Dean, 1978

Most, Game (since 1982)

5 Leslie O'Neal vs. Dallas Nov. 16, 1986

(4x) Last: A. Barnes vs. Balt. Dec. 18, 2011

3.5 (4x) Last: K. Reyes at N.Y. Jets Dec. 23, 2012

PLINTS

Most, Career

771 Darren Bennett, 1995-03

573 Mike Scifres, 2003-12

519 Dennis Partee, 1968-75

Most. Season

Darren Bennett, 1998 95

97 Darren Bennett, 2000

Darren Bennett, 1997, 1999 89

Most. Game

11 (6x), Last: D. Bennett at Oak. Oct. 11, 1998

(7x) Last: M. Scifres at Sea. Dec. 24, 2006 10

(11x), Last: M. Scifres vs. Balt. Nov. 25, 2012 9

PLINT YARDS

Most, Career

33,776 Darren Bennett, 1995-03

25,958 Mike Scifres, 2003-12

21,417Dennis Partee, 1968-75

Most. Season

4.248 Darren Bennett, 2000

4.174 Darren Bennett, 1998

3,972 Darren Bennett, 1997

Most. Game

522 Darren Bennett at Oak. Oct. 11, 1998

493 Mike Scifres at Denver Nov. 18, 2012

497 Dennis Partee at K.C. Nov. 10, 1974

Longest Punt

82 Paul Maguire vs. Dallas Nov. 19, 1961

73 Dennis Partee at Denver Oct. 17, 1971

71 (5x), Last: M. Scifres vs. Oak. Nov. 10, 2011

PUNTING AVERAGE

Highest, Career (minimum 100 att.)

45.3 Mike Scifres, 2003-12

43.8 Darren Bennett. 1995-03

Ralf Mojsiejenko, 1985-88 479

Highest, Season (minimum 50 att.)

48.3 Mike Scifres, 2012

Mike Scifres, 2010 46.7

46.2 Darren Bennett, 2000

Highest, Game (minimum 4 att.)

Mike Scifres at St. Louis Oct. 17, 2010

Darren Bennett at Pitt. Oct. 1, 1995

57.0 Darren Bennett at K.C. Sept. 17, 2000

56.7 Darren Bennett at Denver Oct. 6, 1996

PUNT RETURN YARDS

Most Seasons Leading League

1 Leslie "Speedy" Duncan, 1965

Most. Career

Mike Fuller, 1975-80 2.388

1.651 Leslie "Speedy" Duncan, 1964-70 1.407 Darrien Gordon, 1983-96

Most, Season

537 Darrien Gordon, 1996

Eric Metcalf, 1997

Darrien Gordon, 1994 475

Most. Game

168 Fric Metcalf at Cincinnati Nov. 2, 1997

136 Mike Fuller at Buffalo Nov. 21, 1976

133 Andre Coleman at Phil. Sept. 17, 1995

Longest Return

95t Leslie Duncan vs. N.Y. Jets Nov. 24, 1968

D. Gordon at L.A. Raiders Sept. 25, 1994

A. Coleman at Phil. Sept. 17, 1995

Mike Fuller at New Orleans Oct. 9, 1977

PUNT RETURN AVERAGE

Most Seasons Leading League

2 Leslie "Speedy" Duncan, 1965, 1966

Highest, Career (minimum 50 ret.)

13.7 Darrien Gordon, 1993-96 12.0 Leslie "Speedy" Duncan, 1964-70

11.3 Mike Fuller, 1975-80

Highest, Season (minimum 20 ret.)

15.5 Leslie "Speedy" Duncan, 1965

14.9 Darrien Gordon, 1996

13.2 (3x), Last: Darrien Gordon, 1994

PUNT RETURN TOUCHDOWNS

Most, Career

4 Leslie "Speedy" Duncan, 1964-70

Eric Metcalf, 1997

Darrien Gordon, 1993-96

(4x) Last: Darren Sproles, 2005-10

Most, Season

Eric Metcalf, 1997

(3x) Last: Darrien Gordon, 1994

(15x) Last: Micheal Spurlock, 2012

Most, Game

2 Eric Metcalf at Cincinnati, Nov. 2, 1997

(22x) Last: M. Spurlock at New York Jets Dec. 23, 2012

PUNT RETURNS

Most Seasons Leading League

1 Leslie Duncan, 1965

Most, Career

212 Mike Fuller, 1975-80

Leslie "Speedy" Duncan, 1964-70 138

124 Lionel James, 1984-88

Most, Season

46 Mike Fuller, 1979

45 Eric Metcalf, 1997

39 Mike Fuller, 1978

Most. Game

8 (4x) Last: Leon Johnson at Det. Dec. 7, 2003

(4x) Last: Mike Fuller at Hou. Dec. 17, 1978

(6x) Last: N. Jacquet vs. K.C. Nov. 26, 2000

Most Fair Catches, Season

24 Kenny Graham, 1969

Chris Penn, 1999

Darrien Gordon, 1994

Kitrick Taylor, 1991

Most Fair Catches, Game

6 Phil McConkey at K.C. Dec. 17, 1989 Jeff Graham at Oakland Sept. 3, 2000

Kenny Graham vs. Cin. Oct. 4, 1969 (9x), Last: Eric Parker at Wash. Nov. 27, 2005

KICKOFF RETURN YARDS

Most, Career

6,469 Darren Sproles, 2005-10

3.997 Ronney Jenkins, 2000-02

3.914 Andre Coleman, 1994-96

Most, Season

1,541 Ronney Jenkins, 2001 1,531 Ronney Jenkins, 2000

Darren Sproles, 2005

1,528

Most, Game

250 Ronney Jenkins, at Oak. Nov. 18, 2001 Ronney Jenkins vs. N.O. Sept. 10, 2000 221

Richard Goodman at Oakland Jan. 1, 2012 215

Longest Return

Richard Goodman at Oakland Jan. 1, 2012 105t

Darren Sproles at Denver Sept. 14, 2008 103t Keith Lincoln vs. N.Y. Titans Sept. 16, 1962

Micheal Spurlock vs. Oak. Dec. 30, 2012

KICKOFF RETURN AVERAGE

Highest, Career (minimum 75 ret.)

25.3 Leslie "Speedy" Duncan, 1964-70 25.1 Darren Sproles, 2005-10

24.2 Ronney Jenkins, 2000-02

Highest, Season (minimum 10 ret.)

29.7 Antonio Cromartie, 2006

28.4 Keith Lincoln, 1962 28.0 Leslie "Speedy" Duncan, 1969

KICKOFF RETURN TOUCHDOWNS

Most, Career Andre Coleman, 1994-96

Ronney Jenkins, 2000-02 Darren Sproles, 2005-08

Anthony Miller, 1988-93 Most, Season

2 (3x) Last: Ronney Jenkins, 2001

(13x) Last: Micheal Spurlock, 2012

Most, Game

1 (19x) Last: M. Spurlock vs. Oak. Dec. 30, 2012

2013 MEDIA GUIDE | 142



KICKOFF RETURNS

Most, Career

258 Darren Sproles, 2005-10

166 Andre Coleman, 1994-96

165 Ronney Jenkins, 2000-02

Most, Season

Ronney Jenkins, 2000

Darren Sproles, 2005 Andre Coleman, 1995 62

Most. Game

(5x) Last: D. Sproles at N.O. (at London) Oct. 26, 2008 8

(13x) Last: D. Sproles vs. Den. Oct. 19, 2009

6 (36x) Last: R. Goodman at Oak. Jan. 1, 2012

COMBINED KICKOFF AND **PUNT RETURN YARDS**

Most, Career

7.404

Darren Sproles, 2005-10 Leslie "Speedy" Duncan, 1964-70 5.037

4 740 Andre Coleman, 1994-96

Most, Season

Andre Coleman, 1995 1,737

1,636 Darren Sproles, 2005 1.625 Darren Sproles, 2008

COMBINED KICKOFF AND PUNT RETURNS

Most, Career

Darren Sproles, 2005-10 372 289

Mike Fuller, 1975-80 272 Leslie "Speedy" Duncan, 1964-70

Most, Season

90 Andre Coleman, 1995 81 Darren Sproles, 2005

Darren Sproles, 2009 80

SERVICE

Most Seasons, Active Player

David Binn, 1994-10

Dan Fouts, 1973-87 Russ Washington, 1968-82 Don Macek, 1976-89

178

140

Doug Wilkerson, 1971-84 Most Games

256 David Binn, 1994-10

Junior Seau, 1990-02 200 Russ Washington, 1968-82

Doug Wilkerson, 1971-84

Most Consecutive Games David Binn, 1994-10 179

Russ Washington, 1968-80 163 Charlie Joiner, 1976-86

Most Consecutive Starts 148 Russ Washington, 1970-80 114 Doug Wilkerson, 1971-78

Walt Sweeney, 1964-73

TEAM RECORDS

† indicates 9-game strike season

GAMES WON

Most. Season

- 14 2006
- 2009 13 12
 - 1961, 1979, 2004

Fewest, Season

- 2000
- 1973, 1975
- 1962, 1972, 1986, 1991, 1997, 2003

Most Consecutive

- 15 Nov. 27, 1960–Dec. 3, 1961 11 Oct. 25, 2009–Jan. 3, 2010
- Oct. 29, 2006-Sept. 9, 2007
- 8 (4x) Last: Oct. 24-Dec. 19, 2004

Most Consecutive at Home

- Nov. 5, 1978-Nov. 25, 1979 Sept. 17, 2006-Sept. 9, 2007
- Nov. 27. 1960-Dec. 9. 1961
- 8 Oct. 4, 1992-Sept. 19, 1993

Most Consecutive on Road

- 11 Oct. 2, 1960-Nov. 12, 1961
 - Oct. 25, 2009-Dec. 25, 2009 Nov. 4, 1979-Sept. 28, 1980
- 5 Jan. 2, 1994–Oct. 16, 1994

Most Consecutive at Start of Season

- 11 1961
- 1994 6
- 1966, 1980, 2002 4

GAMES LOST

Most. Season

- 15 2000
- 1975, 1986, 1991, 1997, 2003 12
- 11 1973, 1998, 2001

Fewest, Season

- 1961, 1965, 2006
- 2009, 1963, 1982†
- 4 1979, 2004

Most Consecutive

- Sept. 3, 2000-Nov. 19, 2000 11
 - Sept. 21, 1975-Nov. 30, 1975 Dec. 8, 2002-Oct. 5, 2003
- Nov. 4, 2001-Dec. 30, 2001
- (4x) Last: Nov. 2, 1997-Dec. 21, 1997

Most Consecutive at Home

- Sent 21 1975-Nov 16 1975 6 Nov. 25, 1973-Oct. 27, 1974
- (4x) Last: Sept. 10, 2000-Nov. 12, 2000
- (3x) Last: Dec. 8, 2002–Sept. 21, 2003

Most Consecutive on Road

- Oct. 6, 1985-Oct. 26, 1986
- (3x) Last: Sept. 3, 2000-Dec. 17, 2000
- Nov. 10, 2002-Oct. 5, 2003 Sept. 20, 1998-Dec. 27, 1998

Most Consecutive on Road Without Victory (Ties incl.) 14 Nov. 22, 1970-Nov. 19, 1972

POINTS

Most, Season

- 492 2006 478 1981
- 467 1985

Most, Game

- 58 vs. Denver Dec. 22, 1963
- at Oakland Nov. 22, 1981
 - vs. Denver Oct. 20, 1968
- 54 vs. Pittsburgh Dec. 8, 1985

Most Game, Both Teams

- 98 vs. Pittsburgh Dec. 8, 1985
- 93 vs. N.Y. Titans Dec. 18, 1960
- 90 at Cincinnati Nov. 12, 2006

Most, Half

- 45 Oct. 4, 2009 at Pittsburgh (second half)
- Nov. 12, 2006 at Cincinnati (second half) 47
- 41 Nov. 5, 1961 vs. New York Titans (second half)
- Oct. 19, 2009 vs. Denver (first half) Sept. 20, 2009 vs. Baltimore (first half)

Most, Quarter

28 at Kansas City Nov. 15, 1964 vs. N.Y. Titans Nov. 5, 1961 vs. Houston Sept, 24, 1961

Most, Quarter, Both Teams

- 38 at Denver Sept. 14, 2008 (2Q) at Kansas City Oct. 19, 1986 (2Q)
 - at Denver Oct. 6, 1963 (2Q) at Boston Oct. 7, 1961 (2Q)

Fewest, Season

- 178 1961
- 188 1973
- 189 1975

Fewest, Game

0 (26x) Last: at Kansas City Oct. 31, 1999

Most Consecutive Games Not Shutout

- 216 Nov. 7, 1999-current
- Sept. 7, 1962-Nov. 2, 1969

TOUCHDOWNS

Most, Season

- 61 1981
- 60 1985
- 59 2006

Most. Game

- 8 vs. Pittsburgh Dec. 8, 1985
 - at Oakland Nov. 22, 1981
- (8x) Last: vs. Denver Dec. 28, 2008
- 6 (34x) Last: at Tennessee Dec. 25, 2009

Fewest, Season

- 22 1973, 1975
- 23 1998
- 25 1977, 1999

POINTS AFTER TOUCHDOWN

Most, Season

- 58 2006
- 55 1981
- 54 2004

Most, Game

- (7x) Last: vs. Denver Dec. 28, 2008
- (27x) Last: at Tennessee Dec. 25, 2009 6
- (47x) Last: vs. Tennessee Sept. 16, 2012

Fewest, Season

- 19 1973, 1998
- 20 1975

TWO-POINT CONVERSIONS

Most. Season

- 3 1994
- 1962, '63, '68, '98, '03, '08, '10
- 1961, 1995, 1999, 2002, 2006, 2011

Most, Game - (since 1994)

1 (15x) Last: at Kansas City Oct. 31, 2011

Most Attempts, Season

- 1994
- 2008
- 1995, 1998, 2000

Most Attempts, Game – (since 1994)

- 3 at Denver, Sept. 4, 1994
- (3x) Last: at Kansas City Dec. 14, 2008
- 1 (31x) Last: at Kansas City Oct. 31, 2011

FIELD GOALS

Most, Season

- 1994 34
 - 32 2009 31 1993, 1999

Most, Game

- 6 (3x) Last: at Oakland Oct. 5, 1997
- (11x) Last: at Oakland Sept. 10, 2012
 - (25x) Last: at Kansas City Oct. 31, 2011

Most Attempts, Season

- 43 2001
- 40 1993 1994 38

Most Attempts, Game

- at N.Y. Jets Oct. 8, 1966
- (6x) Last: vs. Denver Dec. 1, 2002 (25x) Last: at Oakland Sept. 10, 2012

Most, Game, Both Teams

- vs. Kansas City Sept. 29, 1996
- at Indianapolis Nov. 3, 1996
- vs. New England Nov. 9, 1975
- (12x) Last: at Oakland Sept. 10, 2012

Most Attempts, Game, Both Teams

- (4x) Last: vs. Seattle Dec. 12, 1999 10
- 9 (3x) Last: vs. Denver Dec. 1, 2002
- (19x) Last: at Kansas City Oct. 31, 2011

Fewest Made, Season

- 6 1974
- 10 1976
- 1964, 1970, 1973, 1975 12

Fewest Attempts, Season

- 16 1974
- 19 1970
- 20 1962, 1976, 1988, 2003, 2012

FIRST DOWNS

Most, Season

- 379 1981, 1985
- 374 1984
- 372 1980

Most, Game

- at Kansas City Oct. 19, 1986 35
- vs. Miami Nov. 18, 1984 (OT) 34
- vs. Cincinnati Dec. 20, 1982

33 vs. Oakland Oct. 31, 2004

- Most, Game, Both Teams
 - vs. Seattle Sept. 15, 1985 vs. Seattle Dec. 29, 2002 (OT) 58
 - vs. Miami Nov. 18, 1984 (OT)
 - at New England Sept. 18, 2011

at San Francisco Dec. 11, 1982

- Fewest, Season
 - 198 1973, 1975
- 208 1961 217 1962

Fewest, Game

- 3 at Denver Nov. 30, 1975
- at Denver Nov. 16, 2003 vs. Oakland Oct. 5, 1970

vs. Pittsburgh Dec. 24, 2000

- at Seattle Nov. 22, 1987
- Most by Rushing, Season 137 2006
- 131 2004

127 1981

- Most by Rushing, Game
 - 19 vs. Oakland Nov. 27, 1960
- vs. Houston Oct. 3, 1965 18 17 (3x) Last: vs. Denver Dec. 28, 2008

- Fewest by Rushing, Game 0 vs. Oakland Dec. 5, 2010
 - at Oakland Nov. 14, 1999

(16x) Last: at Denver Nov. 18, 2012 (42x) Last: vs. Washington Jan. 3, 2010

- Most by Passing, Season

 - 258 1985 744 1980

240 1984

- Most by Passing, Game
 - 27 vs. Seattle Sept. 15, 1985 23 vs. Cincinnati Dec. 20, 1982
 - vs. N.Y. Giants Oct. 19, 1980
 - at Seattle Sept. 26, 2010 vs. Denver Nov. 28, 1982

vs. Oakland Sept. 14, 1980 (OT)

- Fewest by Passing, Season 1975
 - 93 1973 110 1961
- Fewest by Passing, Game
 - 0 at Kansas City Sept. 20, 1998 at Denver Nov. 30, 1975 (OT)

(3x) Last: at Denver Nov. 16, 2003 Most by Penalty, Season

- 37 2004 32
- 2000 31 1998 1971

Continued next page

Fewest by Penalty, Season

11 1975

12 1964, 1965

13 1968

NET YARDS GAINED

Most. Season

6.744 1981

6,535 1985

6,410 1980

Most, Game

661 vs. Cincinnati Dec. 20, 1982 593 vs. L.A. Raiders Nov. 10, 1985

581 vs. Denver Oct. 20, 1968

Most, Game, Both Teams

1,102 vs. Cincinnati Dec. 20, 1982

1,057 vs. Denver Oct. 20, 1968 1,047 vs. L.A. Raiders Nov. 10, 1985

Fewest, Season

3,411 1975

3,622 1973

3.953 1970

Fewest. Game

70 at Denver Nov. 2, 1969

93 vs. Oakland Oct. 5, 1975

96 at Denver Nov. 16, 2003

Most Total Offensive Plays, Season

1,154 1984 1,135 1980

1179 1981

Fewest Total Offensive Plays, Season

617 1982†

753 1963

759 1964

RUSHING

Most Attempts, Season

590 1978

525 2004

522 2006

Most Attempts, Game

58 vs. Oakland Nov. 20, 1977

53 (4x) Last: vs. Detroit Dec. 16, 2007

51 at Kansas City Sept. 12, 1983

Fewest Attempts, Season

267 1982†

351 2000 361 1966

Most Yards, Season

2.578 2006

2.257 1990

2,248 1991 Most Yards, Game

289 vs. Denver Dec. 28, 2008

287 vs. N.Y. Jets Oct. 13, 1963

274 vs. Detroit Dec. 16, 2007

Fewest Yards, Game

2 vs. Boston Dec. 17, 1961 3 vs. Dallas Texans Nov. 19, 1961

11 vs. Buffalo Nov. 20, 1960

Most Touchdowns, Season

32 2006

26 1981

25 1979

Fewest Touchdowns, Season

4 2012

5 1997

2000

Most Touchdowns, Game

(4x) Last: vs. Denver Dec. 28, 2008

(22x) Last: at Tennessee Dec. 25, 2009

(44x) Last: vs. Baltimore Dec. 18, 2011

Most Touchdowns Allowed, Game

5 vs. Atlanta Oct. 21, 1973

at Houston Sept. 18, 1960

(10x) Last: at Minnesota Nov. 4, 2007

(42x) Last: vs. Denver Dec. 31, 2005

RUSHING AVERAGE

Highest, Season

5.6 1963

2003 5.1

4.9 2006

Highest, Game

8.52 vs. N.Y. Jets Dec. 24, 1967 8.44 vs. Denver Dec. 22, 1963

8.26 vs. Cleveland Nov. 5, 2006

PASSING

Most Attempts, Season

662 1984

635 1983 632 1985

Most Attempts, Game

65 at Kansas City Oct. 19, 1986

58 at Kansas City Dec. 22, 1985

56 vs. Miami Nov. 18, 1984, (OT)

Fewest Attempts, Season

337 1975

338 1982†

349 1974

Fewest Attempts, Game

6 at Cleveland Dec. 19, 2004

10 vs. Kansas City Dec. 18, 1988

11 (2x) Last: vs. Houston Oct. 28, 2007

Most Completions, Season

401 1984

386 1985

369 1983

Most Completions, Game

37 (3x) Last: at Kansas City Oct. 19, 1986

35 vs. Miami Dec. 11, 2005

34 (4x) Last: vs. New England Oct. 24, 2010

Fewest Completions, Game

1 at Kansas City Sept. 20, 1998

3 vs. Oakland Oct. 5, 1975

4 at Cleveland Dec. 19, 2004

vs. Kansas City Nov. 2, 1986

Most Net Yards Gained, Season

4,870 1985

4,739 1981

4662 1983

Most Net Yards Gained, Game

494 vs. Seattle Sept. 15, 1985 486 vs. Cincinnati Dec. 20, 1982

456 vs. N.Y. Giants Oct. 19, 1980

Fewest Net Yards Gained, Season

1,610 1975

1808 1973

2.244 1977

Fewest Net Yards Gained, Game -22 vs. Oakland Oct. 5, 1975

-19 at Kansas City Sept. 20, 1998

7 at Washington Sept. 16, 1973

Most Touchdowns, Season

37 1985

34 1981, 2008

30 1980 2010

Fewest Touchdowns, Season

7 1975

9 1973 11 1977, 1988, 1998

Most Touchdowns, Game

7 at Oakland Nov. 22, 1981

5 (9x) Last: vs. Oakland Oct. 31, 2004

(24x) Last: vs. Green Bay Nov. 6, 2011

Most Had Intercepted, Season

34 1962, 1998

33 1968, 1983, 1986

30 1964, 1973, 1978, 1985, 2000

Most Had Intercepted, Game

7 at Seattle Dec. 13, 1998

vs. Kansas City Dec. 8, 1968

6 (6x) Last: vs. Green Bay Oct. 24, 1999

5 (13x) Last: at Denver Dec. 27, 1987 Fewest Had Intercepted, Season

8 2004

9 2006

10 2009

2013 MEDIA GUIDE SACKED ATTEMPTING TO PASS

Most Times, Season

1970 51

53 2000

1997 Fewest Times, Season

11 1967

12 1982†

18 1968 Most Times Sacked Opponent, Season

62 1986

61 2006

60 1980

Most Times Sacked Opponent, Game

11 at New York Jets Dec. 23, 2012

vs. Dallas Nov. 16, 1986

9 (4x) Last: vs. Arizona Oct. 3, 2010

PUNTS

Most, Season

95 1998

90 1997

10 (10x) Last: at Denver Nov. 18, 2012

9 (10x) Last: vs. Baltimore Nov. 25, 2012

45 1972

0 (5x) Last: at Oakland Jan. 1, 2012

(31x) Last: at New England Sept. 18, 2011

(73x) Last: at Tampa Bay Nov. 11, 2012

Fewest, Game, Both Teams

(5x) Last: vs. Baltimore Dec. 18, 2011 (15x) Last: vs. Kansas City Nov. 1, 2012

PUNT YARDS

4,248 2000

4,174 1998

Most. Game

493 at Denver Nov. 18, 2012

Fewest, Season 1982† 868

1,813 1972

2,234 2011

Highest Average, Season

47.5 2011

46.2 2000

36.3 1978

PUNT RETURNS

36.8

36.5 1979

Most, Season

1975

57 1978 52 1979

Most, Game

(4x) Last: at Kansas City Sept. 25, 1977

12 1982†

21 1966 22 1963

32 1969 25 1991, 1999

23 2006 Most Fair Catches, Game

6 at Kansas City Dec. 17, 1989

at Oakland Sept. 3, 2000

vs. Cincinnati Oct. 4, 1969

10 vs. Green Bay Sept. 24, 1978

97 2000

Most, Game

11 (5x) Last: at Oakland Oct. 11, 1998

Fewest. Season

23 1982†

47 2011 Fewest, Game

(2x) Last: at Oakland Jan. 1, 2012

Most, Season

3,972 1997

522 at Oakland Oct. 11, 1998

492 at Kansas City Nov. 10, 1974

46.6 2012

Lowest Average, Season

49 2003

(4x) Last: at Detroit Dec. 7, 2003 8

6 (6x) Last: vs. Kansas City Nov. 26, 2000

Fewest, Season

Most Fair Catches, Season

vs. Chicago Dec. 4, 1978

(8x) Last: at Washington Nov. 27, 2005

0	air Catches, Season 1960, 1961, 1962, 1963, 1965, 1975 1976 1977
	PUNT RETURN YARDS
Most, Se	eason
590	1978
542	1998
521	1977
Most, Ga	ame
168	at Cincinnati Nov. 2, 1997
151	vs. Kansas City Sept. 20, 1965
	vs. New York Titans Nov. 5, 1961
Fewest,	Season
138	1987†

183 2007 Highest Average, Season 15.5 1961 14.7 1996

173 1970

13.4 1965 Lowest Average, Season 5.6 1970 5.8 1971 6.2 2000

PUNT RETURN TOUCHDOWNS

Most, Season 3 1997 1965, 1973, 1990, 1994 1 (13x) Last: 2012 Most. Game

> at Cincinnati Nov. 2, 1997 (22x) Last: at New York Jets Dec. 23, 2012

> > KICKOFF RETURNS

Most, Season 84 2003 83 2000 75 1997 Most, Game

> 9 (7x) Last: vs. New York Jets Nov. 3, 2002 8 (15x) Last: at New Orleans (at London) Oct.

26, 2008

7 (51x) Last: at Seattle Sept. 26, 2010 Most, Game, Both Teams

17 vs. Pittsburgh Dec. 8, 1985 16 vs. New York Titans Dec. 18, 1960 15 (3x) Last: at New York Giants Oct. 2, 1983

KICKOFF RETURN YARDS

Most, Season 1,804 2003 1.792 2000 1,716 2001

Most. Game 269 at Oakland Nov. 18, 2001 242 vs. Atlanta Oct. 21, 1973

232 vs. Kansas City Dec. 13, 1964

Fewest, Season 642 1961 734 1977 812 1992

Highest Average, Season 26.0 2001

25.6 2011 25.5 2007

Lowest Average, Season 16.5 1961

17.5 1986 18.0 1992

KICKOFF RETURN TOUCHDOWNS

Most. Season

2 1988, 1994, 1995, 2001 1 1962, '85, '89, '91, '97, '00, '04, '07, '08, '11, '12

Most. Game

1 (19x) Last: vs. Oakland Dec. 30, 2012

PENALTIES

Most Seasons Leading League 3 1962, 1964, 1965

137 1998 179 1997 128 1981

Most, Season

Most, Game

19 at Kansas City Nov. 16, 1997 16 vs. Baltimore Nov. 15, 1998 15 at Indianapolis Nov. 3, 1997

Fewest, Season 63 1969

64 1982+ 68 1966

1.039 1988

Fewest, Game (5x) Last: at Denver Oct. 9, 2011 0 (26x) Last: at Tampa Bay Nov. 11, 2012 (40x) Last: vs. Washington Jan. 3, 2010

Most Yards, Season 1.229 1998 1.101 1997

Most Yards, Game 148 vs. N.Y. Jets Oct. 13, 1963

146 vs. Baltimore Nov. 15, 1998 at Kansas City Nov. 16, 1997 144 vs. Kansas City Nov. 22, 1998

FUMBLES

Most. Season 44 1985

47 1983 40 1980, 1972

Most. Game 9 vs. Green Bay Sept. 24, 1978 vs. Cincinnati Sept. 30, 1973

6 (5x) Last: vs. Pittsburgh Dec. 13, 1987

Most by Opponent, Game at Kansas City Nov. 15, 1964

7 (3x) Last: vs. Washington Sept. 9, 2001

6 (6x) Last: vs. Arizona Dec. 9. 1995 Most. Game. Both Teams

11 (3x) Last: vs. Kansas City Oct. 13, 1985 10 (5x) Last: vs. Seattle Nov. 25, 1990

9 (7x) Last: vs. Washington Sept. 9, 2001

Fewest, Season 13 1993

14 2009 16 1963, 2002 Most Lost, Season

22 1980, 1981, 1983 21 1973

20 1972, 1978, 1987, 2000

Most Lost, Game 6 vs. Green Bay Sept. 24, 1978

4 (12x) Last: at Baltimore Dec. 10, 2000 3 (41x) Last: vs. New England Oct. 24, 2010

Most Own Recovered, Season

25 1985 21 1979

20 1972, 1973, 1975, 1983

Most Own Recovered, Game 6 at Denver Nov. 30, 1973

5 vs. Kansas City Nov. 12, 1995 vs. Oakland Dec. 26, 1999

4 (6x) Last: at Baltimore Oct. 1, 2006

Fewest Own Recovered, Season

4 1963 1989. 2009

8 1965, 1967, 1968, 1993, 2002, 2003

Most Opponents Recovered, Season

22 1986

18 1973.1979.1980.1981.2007 17 1960, 1961, 1963, 1983, 1984

Fewest Opponents Recovered, Season

4 2011 5 1963

1970, 1974, 2002

POINTS ALLOWED

Most. Season 462 1983

441 2003 440 2000 Most. Game

> 57 at St. Louis Oct. 1, 2000 52 at Pittsburgh Nov. 25, 1984

at Oakland Oct. 29, 1967

Most, Quarter

31 at Oakland Dec. 8, 1963 (4Q) 30 at St. Louis Nov. 20, 1983 (2Q)

28 (5x) Last: at Minn. Nov. 28, 1999 (2Q)

Fewest, Season 205 1977

219 1961 221 1982†

Fewest, Game

0 (16x) Last: vs. Kansas City Dec. 12, 2010 (16x) Last: at Denver Nov. 22, 2009

(16x) Last: at Carolina Oct. 24, 2004

FIRST DOWNS ALLOWED

Most. Season 365 1981

363 1985 347 1983

Most, Game

34 (3x) Last: at Denver Sept. 14, 2008

33 vs. Cincinnati Nov. 23, 2003

32 at Pittsburgh Oct. 4, 2009

Fewest, Season 190 1965

196 1982† 224 1962

Fewest, Game 5 vs. Kansas City Dec. 12, 2010

at Tampa Bay Sept. 19, 1976 at Oakland Oct. 11, 1998

at Oakland (at San Fran.) Oct. 22, 1961

(4x) Last: vs. Houston Sept. 15, 2002

Most by Rushing, Season

154 1975 143 1971 137 1983

Most by Rushing, Game

19 (3x), Last: at Seattle Nov. 22, 1987 17 vs. Houston Sept. 23, 1962

vs. New England Oct. 16, 1977 16 vs. Kansas City Dec. 18, 1966

Fewest by Rushing, Season

54 1965 65 1982

71 1969

Fewest by Rushing, Game

0 (5x) Last: at Indianapolis Nov. 28, 2010 (19x) Last: at New Orleans Oct. 7, 2012

(38x) Last: at Tampa Bay Nov. 11, 2012

Most by Passing, Season

217 1985

216 1981 213 2008

Most by Passing, Game

24 at Denver Nov. 19, 2000 23 at New England Sept. 18, 2011

22 (4x) Last: vs. Philadelphia Nov. 15, 2009

Fewest by Passing, Season

105 1977 114 1971

116 1965 Fewest by Passing, Game

vs. Oakland Dec. 28, 2003

(6x) Last: at Cleveland Dec. 19, 2004

Most by Penalty, Season

41 2000, 2004 35 1981, 1997, 1998

Most by Penalty, Game

(5x) Last: at New Orleans (at London) Oct. 26, 2008

5 (13x) Last: at Denver Sept. 14, 2008

Fewest by Penalty, Season

12 1982† 1969.1992 13 14 1976

NET YARDS ALLOWED

Most. Season 6 265 1985 6136 1981 6.034 2002

Continued next page

Fewest, Season

3,253 1982† 3,276 1965

3,652 1977

Fewest, Game

58 at Oakland (at San. Fran.) Oct. 22, 1961

67 vs. Kansas City Dec. 12, 2010

99 vs. Indianapolis Nov. 1, 1992

RUSHING ALLOWED

Most Attempts, Season

606 1975 559 1973

552 1983

Most Attempts, Game

61 at Chicago Oct. 25, 1981 (OT)

60 at Denver Nov. 30, 1975

59 at Oakland Sept. 18, 1977

Fewest Attempts, Season

230 1982†

306 1965

355 2004

Fewest Attempts, Game

9 vs. Detroit Dec. 16, 2007 vs. Miami Sept. 7, 1986

10 (2x) Last: vs. Tennessee Sept. 16, 2012

(3x) Last: vs. Oakland Oct. 31, 2004 11

Most Yards, Season

2,442 1975

2,403 1966

2 296 1971

Most Yards. Game 378 at Minnesota Nov. 4, 2007

328 at Denver Nov. 30, 1975

303 at Buffalo Oct. 13, 1962

Fewest Yards, Season

1,094 1965

1,121 1982†

1.140 1998

Fewest Yards, Game

2 at Oakland (at San. Fran.) Oct. 22, 1961

11 at Carolina Dec. 17, 2000

13 at Oakland Oct. 5, 1997

Most Touchdowns, Season

26 1983

25 1971, 1981, 1985

23 1973.1984

Fewest Touchdowns, Season

7 1961, 1965

8 1999, 2011

10 (10x) Last: 2012

PASSING ALLOWED

Most Attempts, Season

607 2002, 2004

605 2008 595 1985

Most Attempts, Game

61 vs. St. Louis Sept. 20, 1987

58 (2x) Last: vs. Tennessee Oct. 3, 2004

at Cleveland Sept. 7, 1981

Fewest Attempts, Season

330 1977 341 1973

342 1982†

Fewest Attempts, Game

at Detroit Nov. 6, 1977

(2x) Last: at Denver Dec. 10, 1972

(4x) Last: at Cincinnati Oct. 4, 1987

Most Completions, Season

411 2008

375 2002

372 2004

Most Completions, Game

40 vs. Cincinnati Dec. 20, 1982

39 vs. Tennessee Oct. 3, 2004 37 Kansas City Oct. 9, 1994

Fewest Completions, Season

177 1973

Fewest Completions, Game

3 at Tampa Bay Sept. 19, 1976 (4x) Last: at Cincinnati Oct. 4, 1987

6 (6x) Last: vs. Oakland Dec. 28, 2003

Most Net Yards. Season

5,056 199

4,311 1981

4,295 2002

Most Net Yards, Game 453 at St. Louis Nov. 10, 2002

451 at St. Louis Oct. 1, 2000

443 at Denver Nov. 19, 2000

Fewest Net Yards, Season 1,725 1977

2,155 1966

2,174 1965

Fewest Net Yards, Game

-13 at Cincinnati Oct. 4, 1987

0 vs. Oakland Dec. 28, 2003 vs. Cincinnati Dec. 6, 1970

4 at Tampa Bay Sept. 19, 1976

Most Touchdowns, Season

36 2003

33 2000

1997 31

Most Touchdowns, Game

6 vs. Oakland Oct. 27, 1963

(6x) Last: at Denver Nov. 19, 2000

(27x) Last: at New Orleans Oct. 7, 2012

Fewest Touchdowns, Season

10 1982†

11 1979

13 1966, 1970, 1974

INTERCEPTIONS BY

Most, Season

49 1961 (NFL Record)

31 1969

30 1964, 2007

Most. Game

6 (6x) Last: vs. Indianapolis Nov. 11, 2007

(8x) Last: vs. Detroit Dec. 16, 2007

(30x) Last: at Indianapolis Nov. 28,

2010

Most, Game, Both Teams

10 at Seattle Dec. 13, 1998

9 at Denver Sept. 21, 1980

at Oakland Nov. 1, 1964

(11x) Last: vs. Indianapolis Nov. 11, 2007

Fewest, Season

9 1970

10 2005

13 1967, 1982+, 1987, 2003

Most Yards Returned, Season

929 1961 (NFL Record)

562 1979

499 1984

Most Yards Returned, Game

194 vs. Houston Sept. 24, 1961

174 vs. Denver Oct. 29, 1961 171 vs. Pittsburgh Nov. 18, 1979

Fewest Yards Returned, Season

90 1970

123 1999

140 2006

Most Touchdowns by Returns, Season

9 1961 (NFL Record)

5 2012

4 1984, 2000

Most Touchdowns by Returns, Game

2 at Indianapolis Nov. 28, 2010

vs. Denver Oct. 29, 1961

1 (80x) Last: vs. Cincinnati Dec. 2, 2012 Most Consecutive Games

46 1960-63 (NFL Record)

PUNT RETURNS Most by Opponents, Season

56 1988

51 1996, 2000 48

1974, 1975 Fewest by Opponents, Season

1982+

16 1968 22 1963 2013 MEDIA GUIDE

Most Yards by Opponents, Season

722 2000

601 1976

558 1988 Most Yards by Opponent, Game

160 at Kansas City, Sept. 13, 2010 151 vs. Kansas City Sept. 26, 1965

150 at Denver Dec. 27, 1987

KICKOFF RETURNS

Most by Opponent, Season 90 2006

88 1981

87 2009

Fewest by Opponent, Season

35 1973

39 1974

Most by Opponent, Game

9 (7x) Last: at Indianapolis Nov. 28, 2010

CAREER TOP 10

	RUSHING YARDS
1. 2. 3. 4. 5. 6. 7. 8. 9.	LaDainian Tomlinson, 2001-09. 12,490 Paul Lowe, 1960-68. 4,972 Marion Butts, 1989-93. 4,297 Natrone Means, 1993-95, 98-99. 3,885 Chuck Muncie, 1980-84. 3,309 Don Woods, 1974-80. 2,858 Keith Lincoln, 1961-66, 68. 2,698 Dick Post, 1967-70. 2,519 Ryan Mathews, 2010-12. 2,476 Gary Anderson, 1985-88. 2,250
1.	RUSHING TOUCHDOWNS LaDainian Tomlinson, 2001-09138
2. 3. 4. 5. 6. 7.	Chuck Muncie, 1980-84 43 Paul Lowe, 1960-68 38 Natrone Means, 1993-95, 98-99 34 Marion Butts, 1989-93 31 Mike Tolbert, 2008-11 20 Tim Spencer, 1985-90 19 Hank Bauer, 1977-82 17 Rod Bernstine, 1987-92 17 Dick Post, 1967-70 17 Clarence Williams, 1977-81 17
	RUSHING ATTEMPTS
1. 2. 3. 4. 5. 6. 7. 8. 9.	LaDainian Tomlinson, 2001-09 2,880 Marion Butts, 1989-93 1,031 Paul Lowe, 1960-68 1,015 Natrone Means, 1993-95, 98-99 1,013 Chuck Muncie, 1980-84 773 Don Woods, 1974-80 713 Keith Lincoln, 1961-66, 68 573 Mike Garrett, 1970-73 572 Dick Post, 1967-70 568 Ryan Mathews, 2010-12 564
	TOTAL YARDS FROM SCRIMMAGE
1. 2. 3. 4. 5. 6. 7. 8. 9.	LaDainian Tomlinson, 2001-09 16,445 Lance Alworth, 1962-70 9,721 Charlie Joiner, 1976-86 9,191 Antonio Gates, 2003-12 8,321 Gary Garrison, 1966-76 7,562 Kellen Winslow, 1979-87 6,741 Wes Chandler, 1981-87 6,197 Paul Lowe, 1960-68 6,017 Anthony Miller, 1988-93 5,660 Ronnie Harmon, 1990-95 5,567
	PASSING YARDS
1. 2. 3. 4. 5. 6. 7. 8. 9.	Dan Fouts, 1973-87 43,040 Philip Rivers, 2004-12 27,891 John Hadl, 1962-72 26,938 Stan Humphries, 1992-97 16,085 Drew Brees, 2001-05 12,348 Jack Kemp, 1960-62 5,996 Doug Flutie, 2001-04 4,901 John Friesz, 1990-93 4,396 Jim Harbaugh, 1999-00 4,177 Billy Joe Tolliver, 1989-90 3,671
1.	TOUCHDOWN PASSES Dan Fouts, 1973-87254
2. 3. 4. 5. 6. 7. 8. 9.	John Hadl, 1962-72 201 Philip Rivers, 2004-12. 189 Stan Humphries, 1992-97 85 Drew Brees, 2001-05 80 Jack Kemp, 1960-62 37 Tobin Rote, 1963-64 29 Doug Flutie, 2001-04 25 Billy Joe Tolliver, 1989-90 21 John Friesz, 1990-93 19
1	PASS ATTEMPTS Dan Fourts 1973-87 5 60/
1. 2. 3. 4. 5.	Dan Fouts, 1973-87. 5,604 John Hadl, 1962-72. 3,640 Philip Rivers, 2004-12. 3,564 Stan Humphries, 1992-97. 2,350 Drew Brees, 2001-05. 1,809 Jack Kemp, 1960-62. 815 John Friger, 1900-93. 747

8.	
	Doug Elutio 2001-0/ 727
	Doug Flutie, 2001-04
9.	Jim Harbaugh, 1999-00636
.0.	Billy Joe Tolliver, 1989-90 595
	PASS COMPLETIONS
,	
1.	Dan Fouts, 1973-87
2.	Philip Rivers, 2004-12 2,268
3.	John Hadl, 1962-72
4.	Stan Humphries, 1992-97 1,335
	Drew Brees, 2001-05
5.	
6.	Doug Flutie, 2001-04 408
7.	John Friesz, 1990-93 401
8.	Jack Kemp, 1960-62389
9.	Jim Harbaugh, 1999-00372
.0.	Billy Joe Tolliver, 1989-90 305
	PASSES INTERCEPTED
1.	Dan Fouts, 1973-87 242
2.	John Hadl, 1962-72
3.	Philip Rivers, 2004-12
4.	Stan Humphries, 1992-97
5.	Drew Brees, 2001-05 53
6.	Jack Kemp, 1960-62 49
7.	Ryan Leaf, 1998-00
8.	Tobin Rote, 1963-64
9.	Craig Whelihan, 1995-9829
.0.	Jim Harbaugh, 1999-00 24
	Billy Joe Tolliver, 1989-9024
	Biny 300 10m1ci, 1303 30
	DECENUAC VADDO
_	RECEIVING YARDS
1.	Lance Alworth, 1962-709,584
2.	Charlie Joiner, 1976-869,203
3.	Antonio Gates, 2003-12
4.	Gary Garrison, 1966-76 7,533
5.	Kellen Winslow, 1979-87 6,741
6.	Wes Chandler, 1981-87 6,132
7.	Anthony Miller, 1988-93 5,582
8.	Vincent Jackson, 2005-11 4,754
9.	Tony Martin, 1994-974,184
.0.	LaDainian Tomlinson, 2001-09 3,955
	Edbairiai 101111113011, 2001 03 3,333
,	RECEIVING TOUCHDOWNS
1.	Antonio Gates, 2003-1283
1. 2.	
	Antonio Gates, 2003-12
2. 3.	Antonio Gates, 2003-12
2. 3. 4.	Antonio Gates, 2003-12. 83 Lance Alworth, 1962-70. 81 Gary Garrison, 1966-76. 58 Charlie Joiner, 1976-86. 47
2. 3. 4. 5.	Antonio Gates, 2003-12. 83 Lance Alworth, 1962-70. 81 Gary Garrison, 1966-76. 58 Charlie Joiner, 1976-86. 47 Kellen Winslow, 1979-87. 45
2. 3. 4. 5.	Antonio Gates, 2003-12. 83 Lance Alworth, 1962-70. 81 Gary Garrison, 1966-76. 58 Charlie Joiner, 1976-86. 47 Kellen Winslow, 1979-87. 45 Wes Chandler, 1981-87. 41
2. 3. 4. 5.	Antonio Gates, 2003-12. 83 Lance Alworth, 1962-70. 81 Gary Garrison, 1966-76. 58 Charlie Joiner, 1976-86. 47 Kellen Winslow, 1979-87. 45
2. 3. 4. 5.	Antonio Gates, 2003-12. 83 Lance Alworth, 1962-70. 81 Gary Garrison, 1966-76. 58 Charlie Joiner, 1976-86. 47 Kellen Winslow, 1979-87. 45 Wes Chandler, 1981-87. 41
2. 3. 4. 5. 6. 7.	Antonio Gates, 2003-12. 83 Lance Alworth, 1962-70. 81 Gary Garrison, 1966-76. 58 Charlie Joiner, 1976-86. 47 Kellen Winslow, 1979-87. 45 Wes Chandler, 1981-87. 41 Vincent Jackson, 2005-11. 37 Anthony Miller, 1988-93. 37
2. 3. 4. 5. 6. 7.	Antonio Gates, 2003-12. 83 Lance Alworth, 1962-70. 81 Gary Garrison, 1966-76. 58 Charlie Joiner, 1976-86. 47 Kellen Winslow, 1979-87. 45 Wes Chandler, 1981-87. 41 Vincent Jackson, 2005-11. 37 Anthony Miller, 1988-93. 37 John Jefferson, 1978-80. 36
2. 3. 4. 5. 6. 7.	Antonio Gates, 2003-12. 83 Lance Alworth, 1962-70. 81 Gary Garrison, 1966-76. 58 Charlie Joiner, 1976-86. 47 Kellen Winslow, 1979-87. 45 Wes Chandler, 1981-87. 41 Vincent Jackson, 2005-11. 37 Anthony Miller, 1988-93. 37
2. 3. 4. 5. 6. 7.	Antonio Gates, 2003-12. 83 Lance Alworth, 1962-70. 81 Gary Garrison, 1966-76. 58 Charlie Joiner, 1976-86. 47 Kellen Winslow, 1979-87. 45 Wes Chandler, 1981-87. 41 Vincent Jackson, 2005-11. 37 Anthony Miller, 1988-93. 37 John Jefferson, 1978-80. 36 Tony Martin, 1994-97. 33
2. 3. 4. 5. 6. 7. 9.	Antonio Gates, 2003-12. 83 Lance Alworth, 1962-70. 81 Gary Garrison, 1966-76. 58 Charlie Joiner, 1976-86. 47 Kellen Winslow, 1979-87. 45 Wes Chandler, 1981-87. 41 Vincent Jackson, 2005-11. 37 Anthony Miller, 1988-93. 37 John Jefferson, 1978-80. 36 Tony Martin, 1994-97. 33
2. 3. 4. 5. 6. 7. 9.	Antonio Gates, 2003-12. 83 Lance Alworth, 1962-70. 81 Gary Garrison, 1966-76. 58 Charlie Joiner, 1976-86. 47 Kellen Winslow, 1979-87. 45 Wes Chandler, 1981-87. 41 Vincent Jackson, 2005-11. 37 Anthony Miller, 1988-93. 37 John Jefferson, 1978-80. 36 Tony Martin, 1994-97. 33 RECEPTIONS Antonio Gates, 2003-12. 642
2. 3. 4. 5. 6. 7. 9.	Antonio Gates, 2003-12. 83 Lance Alworth, 1962-70. 81 Gary Garrison, 1966-76. 58 Charlie Joiner, 1976-86. 47 Kellen Winslow, 1979-87. 45 Wes Chandler, 1981-87. 41 Vincent Jackson, 2005-11. 37 Anthony Miller, 1988-93. 37 John Jefferson, 1978-80. 36 Tony Martin, 1994-97. 33
2. 3. 4. 5. 6. 7. 9.	Antonio Gates, 2003-12. 83 Lance Alworth, 1962-70. 81 Gary Garrison, 1966-76. 58 Charlie Joiner, 1976-86. 47 Kellen Winslow, 1979-87. 45 Wes Chandler, 1981-87. 41 Vincent Jackson, 2005-11. 37 Anthony Miller, 1988-93. 37 John Jefferson, 1978-80. 36 Tony Martin, 1994-97. 33 RECEPTIONS Antonio Gates, 2003-12. 642
2. 3. 4. 5. 6. 7. 9. .0.	Antonio Gates, 2003-12. 83 Lance Alworth, 1962-70. 81 Gary Garrison, 1966-76. 58 Charlie Joiner, 1976-86. 47 Kellen Winslow, 1979-87. 45 Wes Chandler, 1981-87. 41 Vincent Jackson, 2005-11. 37 Anthony Miller, 1988-93. 37 John Jefferson, 1978-80. 36 Tony Martin, 1994-97. 33 RECEPTIONS Antonio Gates, 2003-12. 642 Charlie Joiner, 1976-86. 586 Kellen Winslow, 1979-87. 541
2. 3. 4. 5. 6. 7. 9. 0.	Antonio Gates, 2003-12
2. 3. 4. 5. 6. 7. 90. 1. 2. 3. 4. 5.	Antonio Gates, 2003-12
2. 3. 4. 5. 6. 7. 9	Antonio Gates, 2003-12
2. 3. 4. 5. 6. 7. 90. 1. 2. 3. 4. 5.	Antonio Gates, 2003-12
2. 3. 4. 5. 6. 7. 9	Antonio Gates, 2003-12
2. 3. 4. 5. 6. 7. 9. 1. 2. 3. 4. 5. 6. 7. 8.	Antonio Gates, 2003-12
2. 3. 4. 5. 6. 7. 9. 0. 1. 2. 3. 4. 5. 6. 7. 8. 9.	Antonio Gates, 2003-12
2. 3. 4. 5. 6. 7. 9. 1. 2. 3. 4. 5. 6. 7. 8.	Antonio Gates, 2003-12
2. 3. 4. 5. 6. 7. 9. 0. 1. 2. 3. 4. 5. 6. 7. 8. 9.	Antonio Gates, 2003-12
2. 3. 4. 5. 6. 7. 9. 0. 1. 2. 3. 4. 5. 6. 7. 8. 9. 0.	Antonio Gates, 2003-12
2. 3. 4. 5. 6. 7. 9. 0. 1. 2. 3. 4. 5. 6. 7. 8. 9. 0. 1.	Antonio Gates, 2003-12
2. 3. 4. 5. 6. 7. 9. 0. 1. 2. 3. 4. 5. 6. 7. 8. 9. 0.	Antonio Gates, 2003-12
2. 3. 4. 5. 6. 7. 9. 0. 1. 2. 3. 4. 5. 6. 7. 8. 9. 0. 1.	Antonio Gates, 2003-12
2. 3. 4. 5. 6. 7. 9. 10. 1. 2. 3. 4. 5. 6. 7. 8. 9. 0. 1. 2. 3.	Antonio Gates, 2003-12
2. 3. 4. 5. 6. 7. 9. 1. 2. 3. 4. 5. 6. 7. 8. 9. 1. 2. 3. 4. 4.	Antonio Gates, 2003-12
2. 3. 4. 5. 6. 7. 9. 0. 1. 2. 3. 4. 5. 6. 7. 8. 9. 0. 1. 2. 3. 4. 5. 6. 7. 8. 9. 0. 1. 2. 3. 4. 5.	Antonio Gates, 2003-12
2. 3. 4. 5. 6. 7. 9. 1. 2. 3. 4. 5. 6. 7. 8. 9. 1. 2. 3. 4. 4.	Antonio Gates, 2003-12
2. 3. 4. 5. 6. 7. 9. 0. 1. 2. 3. 4. 5. 6. 7. 8. 9. 0. 1. 2. 3. 4. 5. 6. 7. 8. 9. 0. 1. 2. 3. 4. 5.	Antonio Gates, 2003-12
2. 3. 4. 5. 6. 7. 9. 0. 1. 2. 3. 4. 5. 6. 7. 8. 9. 0. 1. 2. 3. 4. 5. 6. 6.	Antonio Gates, 2003-12
2. 3. 4. 5. 6. 7. 9. 0. 1. 2. 3. 4. 5. 6. 7. 8. 9. 0. 1. 2. 3. 4. 5. 6. 7.	Antonio Gates, 2003-12
2. 3. 4. 5. 6. 7. 9. 0. 1. 2. 3. 4. 5. 6. 7. 8. 9. 0. 1. 2. 3. 4. 5. 6. 7. 8.	Antonio Gates, 2003-12
2. 3. 4. 5. 6. 7. 9. 0. 1. 2. 3. 4. 5. 6. 7. 8. 9. 0. 1. 2. 3. 4. 5. 6. 7.	Antonio Gates, 2003-12
2. 3. 4. 5. 6. 7. 9. 0. 1. 2. 3. 4. 5. 6. 7. 8. 9. 0. 1. 2. 3. 4. 5. 6. 7. 8.	Antonio Gates, 2003-12
2. 3. 4. 5. 6. 7. 9. 0. 1. 2. 3. 4. 5. 6. 7. 8. 9. 0. 1. 2. 3. 4. 5. 6. 7. 8.	Antonio Gates, 2003-12
2. 3. 4. 5. 6. 7. 9. 0. 1. 2. 3. 4. 5. 6. 7. 8. 9. 0. 1. 2. 3. 4. 5. 6. 7. 8.	Antonio Gates, 2003-12
2. 3. 4. 5. 6. 7. 9. 0. 1. 2. 3. 4. 5. 6. 7. 8. 9. 0. 1. 2. 3. 4. 5. 6. 7. 80.	Antonio Gates, 2003-12

8.	Doug Flutie, 2001-04	4.	Kenny Graham, 1964-69	25
9.	Jim Harbaugh, 1999-00	5.	Mike Williams, 1975-82	24
LO.	Billy Joe Tolliver, 1989-90 595	6.	Joe Beauchamp, 1966-75	23
		7.	Quentin Jammer, 2002-12	21
	PASS COMPLETIONS		Woodrowe Lowe, 1976-86	21
1.	Dan Fouts, 1973-873,297		Bob Howard, 1967-74	21
2.	Philip Rivers, 2004-12 2,268		Leslie "Speedy" Duncan, 1964-69	
3.	John Hadl, 1962-72			
4.	Stan Humphries, 1992-97 1,335		INTERCEPTION RETURN YAR	DS
5.	Drew Brees, 2001-05 1,125	1.	Gill Byrd, 1983-92	
6.	Doug Flutie, 2001-04	2.	Charlie McNeil, 1960-64	
7.	John Friesz, 1990-93	3.	Kenny Graham, 1964-69	
8.	Jack Kemp, 1960-62389	4.	Joe Beauchamp, 1966-75	
9.	Jim Harbaugh, 1999-00	5.	Dick Harris, 1960-65	
LO.	Billy Joe Tolliver, 1989-90 305	6.	Rodney Harrison, 1994-02	
LU.	Billy 30c 10illve1, 1303 30	7.	Woodrowe Lowe, 1976-86	
	PASSES INTERCEPTED	8.	Darren Carrington, 1991-94	
1	Dan Fouts, 1973-87	9.	Leslie Duncan, 1964-69	
1. 2.		10.	Glen Edwards, 1978-81	
z. 3.	John Hadl, 1962-72	10.	Gleff Edwards, 1970-01	509
	Philip Rivers, 2004-12		NITERCEPTION PETURNITOUGUE	OWNIC
4.	Stan Humphries, 1992-97		NTERCEPTION RETURN TOUCHE	
5.	Drew Brees, 2001-05	1.	Kenny Graham, 1964-69	
6.	Jack Kemp, 1960-62	_	Dick Harris, 1960-65	
7.	Ryan Leaf, 1998-00	3.	Woodrowe Lowe, 1976-86	
8.	Tobin Rote, 1963-64	4.	Eric Weddle, 2007-12	
9.	Craig Whelihan, 1995-98	_	Joe Beauchamp, 1966-75	
LO.	Jim Harbaugh, 1999-00 24	6.	Shaun Phillips, 2004-12	
	Billy Joe Tolliver, 1989-9024		Demorrio Williams, 2012	
			Antonio Cromartie, 2006-09	
	RECEIVING YARDS		Clinton Hart, 2004-09	
1.	Lance Alworth, 1962-709,584		Donnie Edwards, 2002-06	
2.	Charlie Joiner, 1976-86		(9) others with 2 each	2
3.	Antonio Gates, 2003-12			
4.	Gary Garrison, 1966-76 7,533		TOUCHDOWNS SCORED	
5.	Kellen Winslow, 1979-87 6,741	1.	LaDainian Tomlinson, 2001-09	153
6.	Wes Chandler, 1981-87 6,132	2.	Antonio Gates, 2003-12	83
7.	Anthony Miller, 1988-93 5,582		Lance Alworth, 1962-70	83
8.	Vincent Jackson, 2005-11 4,754	4.	Gary Garrison, 1966-76	58
9.	Tony Martin, 1994-974,184	5.	Charlie Joiner, 1976-86	47
LO.	LaDainian Tomlinson, 2001-09 3,955	6.	Paul Lowe, 1960-68	46
		7.	Kellen Winslow, 1979-87	
	RECEIVING TOUCHDOWNS	''	Chuck Muncie, 1980-84	
1.	Antonio Gates, 2003-1283	9.	Wes Chandler, 1981-87	
2.	Lance Alworth, 1962-70	10.	Anthony Miller, 1988-93	
3.	Gary Garrison, 1966-76	10.	7 michory (1900 33 111111	
4.	Charlie Joiner, 1976-86		POINTS SCORED	
5.	Kellen Winslow, 1979-87	1.	John Carney, 1990-00	1.076
6.	Wes Chandler, 1981-87	2.	LaDainian Tomlinson, 2001-09	
7.	Vincent Jackson, 2005-11	3.	Nate Kaeding, 2004-12	
٠.	Anthony Miller, 1988-93	4.	Rolf Benirschke, 1977-86	
9.	John Jefferson, 1978-80	5.	Lance Alworth, 1962-70	
LO.	Tony Martin, 1994-97	6.	Antonio Gates, 2003-12	
LU.	Tony Martin, 1994 97	7.	Dennis Partee, 1968-75	
	RECEPTIONS	8.		
1.	Antonio Gates, 2003-12	9.	Charlie Joiner, 1976-86	
2.	Charlie Joiner, 1976-86	10.	Paul Lowe, 1960-68	
3.	Kellen Winslow, 1979-87	10.	1 dui Lowe, 1300 00	270
	LaDainian Tomlinson, 2001-09530		FIELD GOALS	
4.		1		261
5.	Lance Alworth, 1962-70	1.	John Carney, 1990-00	
6.	Gary Garrison, 1966-76	2.	Nate Kaeding, 2004-12	
7.	Ronnie Harmon, 1990-95	3.	Rolf Benirschke, 1977-86	
8.	Anthony Miller, 1988-93	4.	Dennis Partee, 1968-75	
9.	Wes Chandler, 1981-87	5.	George Blair, 1961-64	
LO.	Tony Martin, 1994-97288	6.	Nick Novak, 2011-12	
		7.	Steve Christie, 2001-03	
	QUARTERBACK SACKS	8.	Ray Wersching, 1973-76	
1.	Leslie O'Neal, 1986, 1988-95 105.5	9.	Dick Van Raaphorst, 1966-67	
2.	Shaun Phillips, 2004-12 69.5	10.	Wade Richey, 2001-02	
3.	Gary Johnson, 1975-84 67.0		Vince Abbott, 1987-88	21
4.	Lee Williams, 1984-90 65.5			
5.	Fred Dean, 1975-8153.5		FIELD GOAL ATTEMPTS	
6.	Junior Seau, 1990-0247.0	1.	John Carney, 1990-00	320
7.	Raylee Johnson, 1993-03 46.0	2.	Rolf Benirschke, 1977-86	
8.	Shawne Merriman, 2005-09 43.5	3.	Nate Kaeding, 2004-12	
	Leroy Jones, 1976-83 43.5	4.	Dennis Partee, 1968-75	
LO.	Louie Kelcher, 1975-8339.0	5.	George Blair, 1961-64	
		6.	Ray Wersching, 1973-76	
	INTERCEPTIONS	7.	Dick Van Raaphorst, 1966-67	
1.	Gill Byrd, 1983-92	8.	Steve Christie, 2001-03	
2.	Dick Harris, 1960-65	9.	Nick Novak, 2011-12	
3.	Rodney Harrison, 1994-02	10.	Herb Travenio, 1965	
			, 200	

Career Top 10, cont. KICKOFF RETURN YARDS Darren Sproles, 2005-10 6,469 Ronney Jenkins, 2000-02 3,997 Andre Coleman, 1994-96 3,914 Leslie "Speedy" Duncan, 1964-70 3,386 Nate Lewis, 1990-93............2,047 10. Tim Dwight, 2001-04 1,876 KICKOFF RETURN TOUCHDOWNS Andre Coleman, 1994-96 4 Ronney Jenkins, 2000-02 3 Darren Sproles, 2005-10......2 Anthony Miller, 1988-93......2 Tim Dwight, 2001-04......1 Richard Goodman, 2010-11.....1 Rodney Harrison, 1994-02.....1 Gary Anderson, 1985-88......1 KICKOFF RETURNS Darren Sproles, 2005-10 258 Andre Coleman, 1994-96. 166 Ronney Jenkins, 2000-02 165 Leslie "Speedy" Duncan, 1964-70 ... 134 James Brooks, 1981-83 105 Lionel James, 1984-88 99

 Nate Lewis, 1990-93.
 92

 Artie Owens, 1976-79.
 88

 Tim Dwight, 2001-04
 80

	PUNT RETURN YARDS
1. 2. 3. 4. 5. 6. 7. 8. 9.	Mike Fuller, 1975-80. 2,388 Leslie "Speedy" Duncan, 1964-70. 1,651 Darrien Gordon, 1993-94, 96 1,407 Lionel James, 1984-88 1,193 Darren Sproles, 2005-10. 935 Eric Parker, 2002-06. 881 James Brooks, 1981-83 565 Tim Dwight, 2001-04 508 Eric Metcalf, 1997 489 Latario Rachal, 1998 387
	PUNT RETURN TDS
1. 2.	Leslie "Speedy" Duncan, 1964-70
4.	Darren Sproles, 2005-10. 2 Lionel James, 1984-88 2 Mike Fuller, 1975-80 2 Ron Smith, 1973 2
8.	Micheal Spurlock, 2012 1 Tim Dwight, 2001-04 1 Andre Coleman, 1994-96 1 (3) others with 1 each
	PUNT RETURNS
1.	Mike Fuller, 1975-80
2.	Leslie "Speedy" Duncan, 1964-70 138
3. 4.	Lionel James, 1984-88
5.	Eric Parker, 2002-06
6.	Darrien Gordon, 1993-94, 96 103
7. 8.	James Brooks, 1981-83
9.	Eric Metcalf, 1997
10.	Nate Lewis, 1990-9334
	Kitrick Taylor, 1990-91

	MOST SEASONS	
1.	David Binn, 1994-10	17
2.	Dan Fouts, 1973-87	15
	Russ Washington, 1968-82	15
4.	Doug Wilkerson, 1971-84	14
	Don Macek, 1976-89	14
6.	Junior Seau, 1990-02	13
7.	Jamal Williams, 1998-09	12
8.	Quentin Jammer, 2002-12	11
	Raylee Johnson, 1993-03	11
	John Carney, 1990-00	11
	(6) others will 11 each	1.1
	(b) others will it each	±±
		11
	MOST GAMES PLAYED	
1.	MOST GAMES PLAYED David Binn, 1994-10	256
1. 2.	MOST GAMES PLAYED David Binn, 1994-10 Junior Seau, 1990-02	256
2.	MOST GAMES PLAYED David Binn, 1994-10 Junior Seau, 1990-02 Russ Washington, 1968-82	256 200 200
2.	MOST GAMES PLAYED David Binn, 1994-10. Junior Seau, 1990-02. Russ Washington, 1968-82. Doug Wilkerson, 1971-84.	256 200 200 195
2. 4. 5.	MOST GAMES PLAYED David Binn, 1994-10. Junior Seau, 1990-02. Russ Washington, 1968-82. Doug Wilkerson, 1971-84. Dan Fouts, 1973-87.	256 200 200 195 181
2. 4. 5. 6.	MOST GAMES PLAYED David Binn, 1994-10. Junior Seau, 1990-02. Russ Washington, 1968-82. Doug Wilkerson, 1971-84. Dan Fouts, 1973-87. Quentin Jammer, 2002-12.	256 200 200 195 181 172
2. 4. 5.	MOST GAMES PLAYED David Binn, 1994-10. Junior Seau, 1990-02. Russ Washington, 1968-82. Doug Wilkerson, 1971-84. Dan Fouts, 1973-87 Quentin Jammer, 2002-12. Charlie Joiner, 1976-86.	256 200 200 195 181 172 164
2. 4. 5. 6. 7.	MOST GAMES PLAYED David Binn, 1994-10. Junior Seau, 1990-02. Russ Washington, 1968-82. Doug Wilkerson, 1971-84. Dan Fouts, 1973-87. Quentin Jammer, 2002-12. Charlie Joiner, 1976-86. Woodrow Lowe, 1976-86.	256 200 200 195 181 172 164
2. 4. 5. 6.	MOST GAMES PLAYED David Binn, 1994-10. Junior Seau, 1990-02. Russ Washington, 1968-82. Doug Wilkerson, 1971-84. Dan Fouts, 1973-87 Quentin Jammer, 2002-12. Charlie Joiner, 1976-86.	256 200 200 195 181 172 164 164 162

2013 MEDIA GUIDE

SINGLE-SEASON TOP 10

2,172 1,949

1,832 1,776

3. LaDainian Tomlinson, 2002

LaDainian Tomlinson, 2007
 LaDainian Tomlinson, 2005

6. LaDainian Tomlinson, 2004

2. 3. 4. 5. 6. 7. 8.	RUSHING YARDS LaDainian Tomlinson, 2006 LaDainian Tomlinson, 2002 LaDainian Tomlinson, 2003 LaDainian Tomlinson, 2007 LaDainian Tomlinson, 2005 Natrone Means, 1994 LaDainian Tomlinson, 2004 LaDainian Tomlinson, 2001 Marion Butts, 1990 Earnest Jackson, 1984	1,815 1,683 1,645 1,474 1,462 1,350 1,335 1,236 1,225 1,179
	RUSHING TOUCHDOWNS	
2. 3. 4. 5. 6. 7.	LaDainian Tomlinson, 2006 Chuck Muncie, 1981 LaDainian Tomlinson, 2005 LaDainian Tomlinson, 2004 LaDainian Tomlinson, 2007 LaDainian Tomlinson, 2002 LaDainian Tomlinson, 2003 LaDainian Tomlinson, 2009 Natrone Means, 1994 Chuck Muncie, 1983 Clarence Williams, 1979	28 19 18 17 15 14 13 12 12 12
	RUSHING ATTEMPTS	
2. 3. 4. 7. 8. 9.	LaDainian Tomlinson, 2002 LaDainian Tomlinson, 2006 Natrone Means, 1994 LaDainian Tomlinson, 2005 LaDainian Tomlinson, 2004 LaDainian Tomlinson, 2001 LaDainian Tomlinson, 2007 LaDainian Tomlinson, 2003 Earnest Jackson, 1984 LaDainian Tomlinson, 2008	372 348 343 339 339 315 313 296 292
	TOTAL YARDS FROM SCRIMMA	GE
	LaDainian Tomlinson, 2003 LaDainian Tomlinson, 2006	2,370 2,323

 LaDainian Tomlinson, 2001 Lance Alworth, 1965 Natrone Means, 1994 Ryan Mathews, 2011 	1,603 1,590 1,585 1,546
PASSING YARDS 1. Dan Fouts, 1981 2. Dan Fouts, 1980 3. Philip Rivers, 2010 4. Philip Rivers, 2011 5. Philip Rivers, 2009 6. Dan Fouts, 1979 7. Philip Rivers, 2008 8. Dan Fouts, 1984 9. Dan Fouts, 1985 10. Philip Rivers, 2012	4,802 4,715 4,710 4,624 4,254 4,009 3,740 3,638 3,606
1. Philip Rivers, 2008 2. Dan Fouts, 1981 3. Philip Rivers, 2010 Dan Fouts, 1980 5. Philip Rivers, 2009 6. Philip Rivers, 2011 Drew Brees, 2004 Dan Fouts, 1985 John Hadl, 1968 10. Philip Rivers, 2012	34 33 30 30 28 27 27 27 27 27
PASS ATTEMPTS 1. Dan Fouts, 1981 2. Dan Fouts, 1980 3. Philip Rivers, 2011 4. Philip Rivers, 2010 5. Dan Fouts, 1979 6. Philip Rivers, 2012	609 589 582 541 530 527

7. Drew Brees, 2002 8. Doug Flutie, 2001 9. Dan Fouts, 1984 10. Drew Brees, 2005	526 521 507 500
PASS COMPLETIONS 1. Philip Rivers, 2011	366
2. Dan Fouts, 1981 3. Philip Rivers, 2010	360 357
4. Dan Fouts, 1980 5. Philip Rivers, 2012	348 338
6. Dan Fouts, 1979	332
7. Drew Brees, 2005 8. Drew Brees, 2002	323 320
9. Philip Rivers, 2009 Dan Fouts, 1984	317 317
PASSES INTERCEPTED	
John Hadl, 1968 John Hadl, 1972	32 26
3. John Hadl, 1971 Jack Kemp, 1960	25 25
5. Dan Fouts, 1980	24
Dan Fouts, 1979 John Hadl, 1962	24 24
8. Dan Fouts, 1986 John Hadl, 1967	22 22
Jack Kemp, 1961	22
RECEIVING YARDS	1.603
Lance Alworth, 1965 Lance Alworth, 1966	1,602 1,383
3. John Jefferson, 1980	1,340
4. Lance Alworth, 1968 5. Kellen Winslow, 1980	1,312 1,290
6. Anthony Miller, 1989	1,252
7. Lance Alworth, 1964 8. Tony Martin, 1995	1,235 1,224
9. Lance Alworth, 1963	1,205
10. Wes Chandler, 1985	1,199

		[ance Alworth, 1964	15
RECEIVING TOUCHDOWNS			Tony Martin, 1996	14
1. Tony Martin, 1996	14	l	_ance Alworth, 1965	14
Lance Alworth, 1965 3. Antonio Gates. 2004	14 13		POINTS SCORED	
John Jefferson, 1980	13	1. 1	_aDainian Tomlinson, 2006	186
John Jefferson, 1978	13		Nate Kaeding, 2009	146
Lance Alworth, 1966 Lance Alworth, 1964	13 13		Nate Kaeding, 2006 John Carney, 1994	136 135
8. Gary Garrison, 1970	12		Nate Kaeding, 2008	127
9. Lance Alworth, 1963	11		John Carney, 1993	124
10. Antonio Gates, 2010	10		Nick Novak, 2011	122
(8) others with 10 each			LaDainian Tomlinson, 2005 Nate Kaeding, 2007	120 118
RECEPTIONS			John Carney, 1996	118
1. LaDainian Tomlinson, 2003	100		Rolf Benirschke, 1980	118
2. Tony Martin, 1995	90		FIELD COALS	
3. Antonio Gates, 2005	89	1	FIELD GOALS	34
Kellen Winslow, 1980 5. Kellen Winslow, 1983	89 88		John Carney, 1994 Nate Kaeding, 2009	32
Kellen Winslow, 1981	88		John Carney, 1999	31
7. Lionel James, 1985	86		John Carney, 1993	31
8. Tony Martin, 1996 9. Anthony Miller, 1993	85 84		John Carney, 1996 Nick Novak. 2011	29 27
10. John Jefferson, 1980	82		Nate Kaeding, 2008	27
			Nate Kaeding, 2006	26
QUARTERBACK SACKS (since 1982)			John Carney, 1998	26
1. Shawne Merriman, 2006	17	-	John Carney, 1992	26
Leslie O'Neal, 1992 3. Lee Williams, 1986	17 15		FIELD GOAL ATTEMPTS	
4. Lee Williams, 1989	14	1	John Carney, 1993	40
5. Leslie O'Neal, 1990	13.5		John Carney, 1994	38
6. Marcellus Wiley, 2001	13		John Carney, 1999	36
7. Shawne Merriman, 2007 Leslie O'Neal, 1995	12.5 12.5		John Carney, 1996 Rolf Benirschke, 1980	36 36
Leslie O'Neal, 1994	12.5		Nate Kaeding, 2009	35
Leslie O'Neal, 1989	12.5		Nick Novak, 2011	34
Leslie O'Neal, 1986	12.5		Nate Kaeding, 2008 Wade Richey, 2001	32 32
INTERCEPTIONS			John Carney, 1992	32
1. Antonio Cromartie, 2007	10		Dennis Partee, 1968	32
2. Charlie McNeil, 1961	9			
3. Ryan McNeil, 2001 Dick Harris, 1963	8 8	, ,	KICKOFF RETURN YARDS	1.5/1
Claude Gibson, 1962	8		Ronney Jenkins, 2001 Ronney Jenkins, 2000	1,541 1,531
Bob Zeman, 1961	8		Darren Sproles, 2005	1,528
7. Darren Carrington, 1993	7		Andre Coleman, 1995	1,411
Eric Weddle, 2011 Gill Byrd, 1990	7 7		Darren Sproles, 2008 Darren Sproles, 2009	1,376 1,300
Gill Byrd, 1989	7		Andre Coleman, 1994	1,293
(7) others with 7 each			Darren Sproles, 2010	1,257
INTERCEPTION RETURN YARDS			Fim Dwight, 2004	1,222
Charlie McNeil, 1961	349	10. /	Andre Coleman, 1996	1,210
2. Stanley Richard, 1994	224		KICKOFF RETURN TOUCHDOW	NS
3. Vencie Glenn, 1987	166	1. F	Ronney Jenkins, 2001	2
 Gill Byrd, 1984 Jeff Dale, 1986 	157 153		Andre Coleman, 1995	2
6. Darren Carrington, 1992	152		Andre Coleman, 1994 Micheal Spurlock, 2012	2 1
7. Bob Laraba, 1961	151		Richard Goodman, 2011	1
8. Woodrow Lowe, 1979	150		Darren Sproles, 2007, 2008	1
Antonio Cromartie, 2007 Dick Harris, 1961	144 140		Fim Dwight, 2004	1
TO. DICK Hallis, 1901	140		Ronney Jenkins, 2000 Rodney Harrison, 1997	1 1
INTERCEPTION RETURN TOUCHDOW	NS		Nate Lewis, 1991	1
1. Dick Harris, 1961	3		5) others with 1 each	
Demorrio Williams, 2012 Clinton Hart, 2005	2 2		KICKOEL DETLIDAG	
Stanley Richard, 1994	2	1 1	KICKOFF RETURNS Ronney Jenkins, 2000	67
Gill Byrd, 1984	2		Darren Sproles, 2005	63
Woodrow Lowe, 1979	2	3. /	Andre Coleman, 1995	62
Kenny Graham, 1969 Joe Beauchamp, 1968	2 2		Ronney Jenkins, 2001	58
Bob Laraba, 1961	2		Andre Coleman, 1996 Darren Sproles, 2009	55 54
Charlie McNeil, 1961	2		Darren Sproles, 2008	53
TOUCHDOWNS SCORED		8. [Darren Sproles, 2010	51
LaDainian Tomlinson, 2006	31		Fim Dwight, 2004 Leon Johnson, 2003	50 50
LaDainian Torninson, 2006 LaDainian Tomlinson, 2005	20	'	LEUH JUHINSUH, ZUUD	50
3. Chuck Muncie, 1981	19		PUNT RETURN YARDS	
4. LaDainian Tomlinson, 2007	18		Darrien Gordon, 1996	537
LaDainian Tomlinson, 2004	18	7 [Fric Motcalf 1997	489

			RECORDS
15 14 14		Mike Fuller, 1979 Mike Fuller, 1978 Mike Fuller, 1976	448 436 436
14		Leslie "Speedy" Duncan, 1967 Mike Fuller, 1975	434 410
186 146	10.	Lionel James, 1987	400
136		PUNT RETURN TOUCHDOV	WNS
135	1.	Eric Metcalf, 1997	3
127	2.	Darrien Gordon, 1994	2
124		Ron Smith, 1973	2 2 2
122 120	_	Leslie "Speedy" Duncan, 1965 Micheal Spurlock, 2012	1
118	٥.	Darren Sproles, 2007, 2009	1
118		Tim Dwight, 2001	1
118		Darrien Gordon, 1996	1
		Andre Coleman, 1995	1
7.		Nate Lewis, 1990 (8) others with 1 each	1
34 32		(8) OTHERS MITH T EACH	
31		PUNT RETURNS	
31	1.	Mike Fuller, 1979	46
29	2.	Eric Metcalf, 1997	45
27		Mike Fuller, 1978	39
27 26		Eric Parker, 2006	37
26	5.	Darrien Gordon, 1996 Darrien Gordon, 1994	36 36
26		Mike Fuller, 1975	36
		Leslie "Speedy" Duncan, 1967	36
		Mike Fuller, 1976	33
40	10.	Latario Rachal, 1998	32
38		Lionel James, 1987	32
36 36			
36			
35			
34			
32			
32			
32			
32			



Darrien Gordon, 1996
 Eric Metcalf, 1997
 Darrien Gordon, 1994
 Leslie "Speedy" Duncan, 1965

18 17

15

LaDainian Tomlinson, 2004 6. LaDainian Tomlinson, 2003

7. LaDainian Tomlinson, 2002

537 489

475 464

*AFC Championship **AFC Playoff #Super Bowl @AFL Championship Game

300 YARDS PASSING (143 total, 136 regular season, 7 postseason)

455 - Philip Rivers at Seattle, Sept. 26, 2010 (29 of 53, 2 TD) 444 Dan Fouts at San Francisco, Dec. 11, 1982 (33 of 48, 5 TD) Dan Fouts vs. N.Y. Giants, Oct. 19, 1980 (26 of 41, 3 TD) Dan Fouts vs. Seattle, Sept. 15, 1985 (29 of 43, 4 TD) Philip Rivers vs. Baltimore, Sept. 20, 2009 (25 of 45, 2 TD) Dan Fouts vs. L.A. Raiders, Nov. 10, 1985 (26 of 41, 4 TD) 435 - Dan Fouts vs. Cincinnati, Dec. 20, 1982 (25 of 40, 1 TD) 433 - Dan Fouts at Miami, Jan. 2, 1982 (33 of 53, 3 TD), OT ** 431 — Philip Rivers at Oakland, Oct. 10, 2010 (27 of 42, 2 TD) 410 - Dan Fouts vs. L.A. Raiders, Oct. 21, 1984 (24 of 45, 3 TD) Jim Harbaugh at Minnesota, Nov. 28, 1999 (22 of 39, 1 TD) 389 - Jim McMahon vs. Houston, Sept. 17, 1989 (27 of 45, 2 TD) - Dan Fouts at Oakland, Oct. 12, 1980 (23 of 39, 1 TD) Dan Fouts vs. Oakland, Sept. 14, 1980 (29 of 44, 3 TD), OT 385 - Philip Rivers vs. Green Bay, Nov. 6, 2011 (26 of 46, 4 TD) Dan Fouts vs. Miami, Nov. 18, 1984 (37 of 56, 4 TD), OT Philip Rivers at New England, Sept. 18, 2011 (29 of 40, 2 TD) Drew Brees at Kansas City, Nov. 28, 2004 (28 of 37, 2 TD) 377 Philip Rivers at Denver, Sept. 14, 2008 (21 of 33, 3 TD) Doug Flutie vs. Seattle, Dec. 30, 2001 (34 of 53, 1 TD) Dan Fouts at Green Bay, Oct. 7, 1984 (31 of 50, 3 TD) Philip Rivers at Cleveland, Dec. 6, 2009 (18 of 25, 2 TD) 372 - Dan Fouts vs. Pittsburgh, Dec. 8, 1985 (21 of 33, 3 TD) 371 — Dan Fouts at Dallas, Oct. 26, 1980 (21 of 44, 3 TD) Philip Rivers at Kansas City, Oct. 31, 2011 (26 of 41) 369 Dan Fouts at Houston, Dec. 17, 1978 (21 of 40, 4 TD) Tobin Rote at N.Y. Jets, Nov. 2, 1963 (21 of 29, 3 TD) Drew Brees vs. Green Bay, Dec. 14, 2003 (28 of 48, 2 TD) Dan Fouts vs. Denver, Nov. 9, 1980 (29 of 45, 1 TD) Mark Herrmann at Kansas City, Dec. 22, 1985 (37 of 58, 3 TD) 359 John Hadl vs. Oakland, Dec. 15, 1968 (21 of 52, 1 TD) 358 Stan Humphries vs. Baltimore, Sept. 28, 1997 (17 of 26, 3 TD) John Hadl vs. N.Y. Jets, Oct. 31, 1971 (19 of 27, 4 TD) 357 — Dan Fouts at New England, Oct. 16, 1983 (25 of 37, 1 TD) Dan Fouts at L.A. Raiders, Nov. 22, 1982 (25 of 42, 1 TD) Jack Kemp vs. Dallas Texans, Nov. 19, 1961 (15 of 27, 2 TD) Stan Humphries vs. Denver, Oct. 18, 1992 (20 of 27, 2 TD) - Philip Rivers at New Orleans, Oct. 7, 2012 (27 of 42, 2 TD) Dan Fouts vs. N.Y. Jets, Sept. 4, 1983 (20 of 36, 2 TD) Doug Flutie at Dallas, Sept. 23, 2001 (23 of 38, 2 TD) 353 352 Dan Fouts vs. Denver, Oct. 12, 1986 (26 of 40, 1 TD) Dan Fouts vs. Cincinnati, Nov. 8, 1981 (20 of 40, 2 TD) Dan Fouts vs. Cleveland, Sept. 25, 1983 (24 of 38, 3 TD) Dan Fouts at Tampa Bay, Dec. 13, 1981 (33 of 49, 1 TD) Billy Joe Tolliver at Washington, Dec. 10, 1989 (24 of 39, 2 TD) Dan Fouts vs. Kansas City, Nov. 25, 1979 (27 of 43, 3 TD) 348 - Jim Harbaugh at St. Louis, Oct. 1, 2000 (27 of 40, 2 TD) 346 — Philip Rivers at Kansas City, Dec. 14, 2008 (34 of 48, 2 TD) 345 - John Hadl at Denver, Oct. 22, 1967 (15 of 34, 3 TD) 344 Mark Herrmann at Seattle, Oct. 6, 1985 (26 of 35, 3 TD) Dan Fouts at Cincinnati, Sept. 22, 1985 (25 of 43, 4 TD) Dan Fouts at Houston, Nov. 24, 1985 (24 of 36, 2 TD) Dan Fouts vs. Buffalo, Dec. 1981 (28 of 42, 2 TD) Dan Fouts vs. Philadelphia, Nov. 30, 1980 (20 of 28, 2 TD) 341 Philip Rivers at N.O. (at London), Oct. 26, 2008 (25 of 40, 3 TD) John Hadl at Houston, Dec. 4, 1966 (20 of 35, 4 TD) 340 — Ed Luther vs. Dallas, Nov. 13, 1983 (26 of 43, 1 TD) Drew Brees vs. Buffalo, Nov. 20, 2005 (28 of 33, 4 TD) Dan Fouts vs. Seattle, Dec. 13, 1980 (28 of 42, 1 TD) Philip Rivers at Cincinnati, Nov. 12, 2006 (24 of 36, 3TD) Ed Luther at St. Louis, Nov. 20, 1983 (24 of 50, 1 TD) Dan Fouts at Seattle, Sept. 18, 1983 (21 of 41, 4 TD) Dan Fouts vs. Atlanta, Dec. 2, 1979 (28 of 38, 1 TD) Philip Rivers at Tampa Bay, Nov. 11, 2012 (29 of 37, 3 TD) Stan Humphries vs. S.F., Dec. 11, 1994 (25 of 43, 1 TD) Dan Fouts vs. Denver, Nov. 28, 1982 (27 of 40, 3 TD) Jack Kemp at Houston, Sept. 18, 1960 (27 of 44, 4 TD) Philip Rivers vs. New England, Oct. 24, 2010 (34 of 50, 1 TD)

Drew Brees vs. San Francisco, Nov. 17, 2002 (29 of 50, 2TD)

Dan Fouts vs. Houston, Sept. 16, 1984 (26 of 37)

335 — Philip Rivers vs. Minnesota, Sept. 11, 2011 (33 of 48, 2 TD)

Dan Fouts vs. Oakland. Jan. 11. 1981 (22 of 45. 2 TD) *

- 334 Philip Rivers vs. Jacksonville, Sept. 19, 2010 (22 of 29, 3 TD) Philip Rivers at San Francisco, Oct. 15, 2006 (29 of 39, 2TD) Dan Fouts vs. Pittsburgh, Dec. 13, 1987 (29 of 52, 1 TD)
 333 Ed Luther vs. Kansas City, Dec. 16, 1984 (24 of 44, 1 TD) Dan Fouts at Pittsburgh, Jan. 9, 1983 (27 of 42, 3 TD) ** Dan Fouts vs. Houston, Dec. 29, 1979 (25 of 47) **
- Dan Fouts vs. Cleveland, Nov. 3, 1974 (12 of 21, 4 TD)

 332 Drew Brees vs. Seattle, Dec. 29, 2002 (27 of 49, 3TD)

 Dan Fouts at Seattle, Sept. 9, 1984 (23 of 40, 2 TD)

 John Hadl vs. Denver, Dec. 12, 1971 (21 of 36, 4 TD)
- 331 Dan Fouts vs. Seattle, Oct. 9, 1983 (28 of 36, 1 TD)
 John Hadl at N.Y. Jets, Oct. 8, 1966 (22 of 41, 1 TD)
- 330 Dan Fouts at Cleveland, Sept. 7, 1981 (19 of 25, 3 TD)
- 329 Dan Fouts vs. New England, Nov. 9, 1975 (25 of 42, 1 TD) 326 — Dan Fouts at L.A., Oct. 21, 1979 (17 of 32, 2 TD)
- John Hadl at N.Y. Jets, Oct. 5, 1968 (17 of 32, 2 TD)
- 325 Jim Harbaugh vs. Oakland, Dec. 26, 1999 (23 of 36, 2 TD) John Hadl at Denver, Dec. 1, 1968 (21 of 35, 5 TD) John Hadl vs. Cincinnati, Sept. 6, 1968 (20 of 37, 2 TD)
- 324 Drew Brees vs. Kansas City, Oct. 30, 2005 (25 of 43, 3 TD)
- 322 Dan Fouts vs. Denver, Nov. 29, 1987 (23 of 40)
- 321 John Friesz vs. Cleveland, Oct. 20, 1991 (33 of 54, 1 TD) John Hadl at Oakland, Nov. 21, 1971 (20 of 36, 2 TD) John Hadl vs. Denver, Oct. 20, 1968 (9 of 18, 4 TD)
- 320 Mark Herrmann vs. Kansas City, Oct. 13, 1985 (26 of 36, 2 TD)
- 319 Drew Brees vs. N.Y. Jets, Jan. 8, 2005 (31 of 42, 2TD) **
 Drew Brees vs. Kansas City, Oct. 13, 2002 (28 of 41, 2TD)
- 318 Dan Fouts vs. Seattle, Oct. 14, 1979 (28 of 35, 3 TD) John Hadl at Oakland, Oct. 29, 1967 (19 of 39, 1 TD)
- 317 Philip Rivers vs. Kansas City, Nov. 29, 2009 (21 of 28, 2 TD)
- Philip Rivers vs. Kansas City, Nov. 9, 2008 (27 of 36, 2 TD)
 Dan Fouts vs. Detroit, Sept. 13, 1981 (18 of 25, 1 TD)
- 315 Stan Humphries at Kansas City, Oct. 9, 1995 (24 of 34, 1 TD) Dan Fouts vs. Cleveland, Nov. 1, 1987 (25 of 42, 2 TD) Dan Fouts at L.A. Raiders, Oct. 28, 1985 (23 of 50, 2 TD) John Hadl vs. Oakland, Dec. 3, 1967 (18 of 40, 2 TD) Jack Kemp at Boston, Oct, 7, 1961 (12 of 24, 3 TD)
- 314 Ed Luther vs. Washington, Oct. 31, 1983 (19 of 36, 2 TD)

 Dan Fouts vs. Buffalo, Jan. 3, 1981 (22 of 37, 2 TD) **

 John Hadl at Buffalo, Oct. 10, 1965 (18 of 29, 3 TD)
- 313 Philip Rivers at Denver, Jan. 2, 2011 (21 of 37, 0 TD)
- Dan Fouts vs. Miami, Oct. 15, 1978 (22 of 30, 1 TD)
- 312 John Hadl vs. Buffalo, Nov. 25, 1965 (18 of 37) 311 — Ryan Leaf at Denver, Nov. 19, 2000 (13 of 27, 3 TD)
- Stan Humphries vs. Detroit, Nov. 11, 1996 (24 of 32, 3 TD) 310 — Philip Rivers at Oakland, Jan. 1, 2012 (19 of 26, 3 TD)
- Dan Fouts vs. Minnesota, Oct. 11, 1981 (20 of 38, 2 TD)

 309 Philip Rivers at Jacksonville, Nov. 18, 2007 (22 of 40, 1 TD)
- 308 Philip Rivers vs. Cincinnati, Dec. 20, 2009 (24 of 38, 3 TD)

 Philip Rivers at Pittsburgh, Jan. 11, 2009 (21 of 35, 3 TD) **

 Doug Flutie vs. Arizona, Nov. 25, 2001 (33 of 44, 2 TD)

 Billy Joe Tolliver at Denver, Dec. 16, 1990 (26 of 51, 1TD)

 Dan Fouts vs. Pittsburgh, Dec. 22, 1980 (21 of 37)
- Philip Rivers vs. Miami, Oct. 2, 2011 (21 of 31, 1 TD)
 Doug Flutie at Philadelphia, Dec. 9, 2001 (20 of 44, 2 TD)
 John Hadl vs. Kansas City, Oct. 15, 1967 (17 of 32, 2 TD)
 Jack Kemp vs. Oakland, Nov. 27, 1960 (13 of 24, 2 TD)
- Philip Rivers vs. New England, Oct. 12, 2008 (18 of 27, 3 TD)
 Philip Rivers at Green Bay, Sept. 23, 2007 (27 of 36, 3 TD)
 John Friesz at. L.A. Rams, Oct. 13, 1991 (21 of 33, 2 TD)
- Philip Rivers vs. Tennessee, Oct. 31, 2010 (27 of 36, 2 TD)
 Stan Humphries at Oakland, Sept. 3, 1995 (23 of 47, 1 TD)
 Billy Joe Tolliver vs. Denver, Dec. 24, 1989 (22 of 48)
 Dan Fouts at Denver, Oct. 7, 1979 (27 of 45)
- 304 Craig Whelihan vs. Denver, Nov. 29, 1998 (30 of 53, 1 TD)
 303 Philip Rivers vs. Miami, Sept. 27, 2009 (18 of 33, 0 TD)
- Dan Fouts at Oakland, Oct. 27, 2003 (18 of 38, 1 TD)

 Dan Fouts at Oakland, Oct. 25, 1979 (21 of 37, 2 TD)
- Dan Fouts vs. Denver, Nov. 3, 1985 (23 of 34, 2 TD)
 Dan Fouts vs. Seattle, Oct. 4, 1981 (30 of 40, 3 TD)
 Jack Kemp at N.Y. Titans, Oct. 15, 1961 (15 of 38)

300-YARD PASSING GAMES BY PLAYER

Dan Fouts (56 total, 51 regular season, 5 postseason), Philip Rivers (29 total, 28 regular season, 1 postseason), John Hadl (16), Drew Brees (8 total, 7 regular season, 1 postseason), Stan Humphries (6), Jack Kemp (5), Doug Flutie (4), Ed Luther (4), Jim Harbaugh (3), Mark Hermann (3), Billy Joe Tolliver (3), John Friesz (2), Ryan Leaf (1), Jim McMahon (1), Tobin Rote (1), Craig Whelihan (1)



300-YARD PASSING GAMES BY SEASON

1960 — Jack Kemp (2) 1961 — Jack Kemp (3)	Dan Fouts (1 postseason) 1983 — Dan Fouts (5)	1998 — Craig Whelihan (1) 1999 — Jim Harbaugh (2)
1963 — Tobin Rote (1)	Ed Luther (3)	2000 — Jim Harbaugh (1)
1965 — John Hadl (2) 1966 — John Hadl (2)	1984 — Dan Fouts (5) Ed Luther (1)	Ryan Leaf (1) 2001 — Doug Flutie (4)
1967 — John Hadl (4)	1985 — Dan Fouts (7)	2001 — Body Fidite (4) 2002 — Drew Brees (3)
1968 — John Hadl (5)	1985 — Mark Hermann (3)	2002 — Brew Brees (3) 2003 — Drew Brees (1)
1971 — John Hadl (3)	1986 — Dan Fouts (1)	2004 — Drew Brees (1 regular season)
1974 — Dan Fouts (1)	1987 — Dan Fouts (3)	Drew Brees (1 postseason)
1975 — Dan Fouts (1)	1989 — Billy Joe Tolliver (2)	2005 — Drew Brees (2)
1978 — Dan Fouts (2)	Jim McMahon (1)	2006 — Philip Rivers (2)
1979 — Dan Fouts (6 regular season)	1990 — Billy Joe Tolliver (1)	2007 — Philip Rivers (2)
Dan Fouts (1 postseason)	1991 — John Friesz (2)	2008 — Philip Rivers (5 regular season)
1980 — Dan Fouts (8 regular season)	1992 — Stan Humphries (1)	Philip Rivers (1 postseason)
Dan Fouts (2 postseason)	1994 — Stan Humphries (1)	2009 — Philip Rivers (5)
1981 — Dan Fouts (7 regular season)	1995 — Stan Humphries (2)	2010 — Philip Rivers (6)
Dan Fouts (1 postseason)	1996 — Stan Humphries (1)	2011 — Philip Rivers (6)
1982 — Dan Fouts (5 regular season)	1997 — Stan Humphries (1)	2012 — Philip Rivers (2)

100 YARDS RUSHING (182 total, 174 regular season, 8 postseason)

100 IARDS ROSINIVO (102 total)	174 regular season, o postseason,
243 — LaDainian Tomlinson vs. Oakland, Dec. 28, 2003 (31 att., 2 TD)	Gary Anderson at Kansas City, Sept. 25, 1988 (23 att., 1 TD)
220 — LaDainian Tomlinson vs. Denver, Dec. 1, 2002 (37 att., 3 TD)	130 — Natrone Means at Indianapolis, Oct. 4, 1998 (31 att., 1 TD)
217 — LaDainian Tomlinson vs. N.E., Sept. 29, 2002 (27 att., 2TD)	Mike Garrett at Cleveland, Oct. 28, 1973 (19 att.)
Gary Anderson vs. Kansas City, Dec. 18, 1988 (34 att., 1 TD)	Keith Lincoln vs. Oakland, Oct. 27, 1963 (15 att.)
206 — Keith Lincoln vs. Boston, Jan. 5, 1964 (13 att., 1 TD) @	129 — Chuck Muncie vs. L.A. Raiders, Jan. 2, 1983 (26 att., 2 TD)
200 — LaDainian Tomlinson at Cleveland, Oct. 19, 2003 (26 att., 1 TD)	128 — Marion Butts vs. Seattle, Nov. 25, 1990 (28 att.)
199 — LaDainian Tomlinson vs. Kansas City, Dec. 17, 2006 (25 att., 2 TD)	Dick Post vs. Denver, Nov. 23, 1969 (17 att., 3 TD)
198 — LaDainian Tomlinson vs. Oakland, Oct. 14, 2007 (24 att., 4 TD)	Paul Lowe at Buffalo, Sept. 30, 1961 (22 att., 1 TD)
192 — LaDainian Tomlinson vs. N.Y. Giants, Sept. 25, 2005 (21 att., 3 TD)	127 — Terrell Fletcher at Arizona, Dec. 27, 1998 (23 att.)
189 — Brad Hubbert vs. N.Y. Jets, Dec. 24, 1967 (15 att., 2 TD)	Aaron Hayden vs. Cleveland, Dec. 3, 1995 (32 att., 2 TD)
187 — LaDainian Tomlinson at Oakland, Sept. 28, 2003 (28 att., 1 TD)	Lionel James at Cincinnati, Sept. 22, 1985 (12 att., 1 TD)
184 — LaDainian Tomlinson at Washington, Nov. 27, 2005 (25 att., 3 TD)	Keith Lincoln at Kansas City, Oct. 20, 1963 (10 att., 1 TD)
183 — LaDainian Tomlinson vs. St. Louis, Oct. 29, 2006 (25 att., 2 TD)	126 — Chuck Muncie at Pittsburgh, Jan. 9, 1983 (25 att.) **
Jermaine Fazande at Denver, Jan. 2, 2000 (30 att., 1 TD)	Chuck Muncie vs. Baltimore, Dec. 26, 1982 (16 att.)
Paul Lowe vs. Denver, Dec. 22, 1963 (17 att., 2 TD)	Paul Lowe vs. N.Y. Jets, Dec. 11, 1966 (14 att., 2 TD)
181 — Gary Brown at Oakland, Oct. 5, 1997 (36 att., 1 TD)	125 — Ryan Mathews at Denver, Oct. 9, 2011 (24 att.)
178 — LaDainian Tomlinson at Buffalo, Dec. 3, 2006 (28 att., 2 TD)	Natrone Means vs. Kansas City, Oct. 9, 1994 (19 att., 1 TD)
177 — LaDainian Tomlinson at Kansas City, Dec. 2, 2007 (23 att., 2 TD)	Paul Lowe vs. Oakland, Nov. 13, 1966 (10 att.)
176 — Marion Butts vs. Kansas City, Dec. 17, 1989 (39 att.)	124 — Earnest Jackson vs. Miami, Nov. 18, 1984 (28 att., 1 TD) OT
172 — LaDainian Tomlinson vs. Cleveland, Nov. 5, 2006 (18 att., 3 TD)	Rickey Young at Kansas City, Dec. 7, 1975 (25 att., 2 TD)
170 — Gary Anderson vs. Pittsburgh, Dec. 11, 1988 (26 att.)	123 — LaDainian Tomlinson vs. New England, Jan. 14, 2007 (23 att., 2 TD)
169 — Gary Brown vs. Indianapolis, Oct. 26, 1997 (28 att., 1 TD)	LaDainian Tomlinson at Seattle, Dec. 24, 2006 (22 att.)
166 — Keith Lincoln at Oakland, Sept. 30, 1962 (12 att., 1 TD)	Dick Post vs. Cincinnati, Oct. 4, 1969 (19 att.)
165 — Natrone Means at Kansas City, Sept. 20, 1998 (22 att., 1 TD)	122 — Darren Sproles vs. Detroit, Dec. 16, 2007 (25 att., 2 TD)
Paul Lowe at Houston, Jan. 1, 1961 (21 att., 1 TD) @	Terrell Fletcher at Washington, Dec. 6, 1998 (34 att.)
164 — LaDainian Tomlinson at Oakland, Nov. 21, 2004 (37 att., 1 TD)	Natrone Means at Philadelphia, Sept. 17, 1995 (23 att.)

162 - LaDainian Tomlinson vs. Minnesota, Nov. 9, 2003 (16 att., 2 TD)

Paul Lowe vs. N.Y. Jets, Oct. 13, 1963 (16 att., 1 TD)

Don Woods vs. Miami, Sept. 29, 1974 (18 att., 2 TD)

155 — Earnest Jackson at L.A. Raiders, Sept. 24, 1984 (29 att., 1 TD)

153 - LaDainian Tomlinson at Oakland, Oct. 20, 2002 (39 att., 1 TD

LaDainian Tomlinson vs. Tennessee, Oct. 3, 2004 (17 att., 1 TD)

157 — Clarence Williams vs. Buffalo, Sept. 16, 1979 (18 att., 4 TD)

161 — Chuck Muncie at Cleveland, Sept. 7, 1981 (24 att., 1 TD)

159 — Marion Butts vs. N.Y. Jets, Dec. 2, 1990 (26 att., 2 TD)

Paul Lowe vs. Houston, Oct. 3, 1965 (20 att.)

154 — Don Woods vs. Kansas City, Oct. 27, 1974 (22 att., 1 TD)

151 — Chuck Muncie at Seattle, Nov. 16, 1981 (20 att., 2 TD)

Dick Post vs. Miami, Nov. 3, 1968 (21 att.) 150 — Rod Bernstine at Indianapolis, Oct. 18, 1992 (23 att., 2 TD)

149 — Paul Lowe vs. Oakland, Nov. 27, 1960 (26 att., 1 TD)

147 - Michael Turner at Denver, Oct. 7, 2007 (10 att., 1 TD)

Dick Post at Cincinnati, Sept. 21, 1969 (15 att.)

146 — LaDainian Tomlinson at Tennessee, Dec. 9, 2007 (26 att., 1 TD)

145 — LaDainian Tomlinson at Kansas City, Dec. 23, 2001 (27 att.)

Gary Anderson at Atlanta, Nov. 13, 1988 (24 att.)

140 - LaDainian Tomlinson at Oakland, Oct. 16, 2005 (31 att., 1 TD)

Dick Post vs. Cincinnati, Sept. 6, 1968 (16 att., 1 TD)

Mike Garrett vs. Oakland, Dec. 3, 1972 (28 att.)

144 - Lydell Mitchell vs. Kansas City, Nov. 12, 1978 (29 att.), OT

139 - Natrone Means vs. Miami, Jan. 8, 1995 (24 att., 1 TD)**

Paul Lowe at Boston, Oct. 28, 1960 (8 att., 2 TD) 134 — LaDainian Tomlinson at New England, Oct. 2, 2005 (25 att., 2 TD)

132 — LaDainian Tomlinson vs. Kansas City, Sept. 30, 2007 (20 att., 1 TD)

Mike Garrett at Baltimore, Oct. 8, 1972 (27 att., 2 TD)

138 — Michael Turner vs. Tennessee, Sept. 17, 2006 (13 att.)

137 — Ryan Mathews vs. Denver, Nov. 27, 2011 (22 att.)

133 - Don Woods vs. Philadelphia, Oct. 6, 1974 (21 att.)

142 — Don Woods at N.Y. Jets, Dec. 1, 1974 (25 att., 1 TD)

- Paul Lowe vs. Denver, Sept. 11, 1965 (18 att., 1 TD) 121 — LaDainian Tomlinson at Houston, Sept. 12, 2004 (26 att., 1 TD) Marion Butts at N.Y. Jets, Oct. 14, 1990 (26 att., 2 TD) Dick Post vs. Denver, Oct. 20, 1968 (11 att., 1 TD) Dick Post at Buffalo, Oct. 1, 1967 (20 att., 1 TD)
- 120 Ryan Mathews at Denver, Jan. 2, 2011 (26 att., 3 TD) LaDainian Tomlinson at St. Louis, Nov. 10, 2002 (24 att., 1 TD) Natrone Means at New Orleans, Oct. 16, 1994 (26 att., 3 TD) Marion Butts vs. Indianapolis, Nov. 1, 1992 (27 att., 1 TD) Gary Anderson vs. Seattle, Sept. 18, 1988 (19 att., 1 TD) Chuck Muncie at Miami, Jan. 2, 1982 (24 att., 1 TD) OT
- 119 Marion Butts vs. Kansas City, Jan. 2, 1993 (15 att., 1 TD) ** Chuck Muncie vs. Buffalo, Dec. 6, 1981 (22 att., 1 TD)
- 118 Natrone Means vs. Miami, Dec. 27, 1993 (18 att., 3 TD) Don Woods vs. Oakland, Oct, 13, 1974 (17 att., 1 TD) 117 - Don Woods at Oakland, Nov. 17, 1974 (27 att., 1 TD)
- 116 LaDainian Tomlinson vs. Detroit, Dec, 16, 2007 (15 att., 2 TD) Gary Anderson vs. Denver, Nov. 3, 1985 (22 att., 1 TD) Dick Post vs. Kansas City, Oct. 15, 1967 (15 att., 1 TD)
- Darren Sproles vs. Denver, Dec. 28, 2008 (14 att., 1 TD) Natrone Means vs. Denver, Sept. 24, 1995 (27 att., 2 TD) Natrone Means vs. Seattle, Sept. 10, 1995 (26 att.) Chuck Muncie vs. Pittsburgh, Dec. 22, 1980 (26 att., 1 TD) Chuck Muncie vs. Denver, Nov. 9, 1980 (23 att.)
- Ryan Mathews vs. Buffalo, Dec. 11, 2011 (20 att.) LaDainian Tomlinson at Cincinnati, Sept. 8, 2002 (21 att., 1 TD) Rod Bernstine vs. Denver, Dec. 30, 1990 (27 att.) Marion Butts vs. Denver, Nov. 11, 1990 (16 att.)
- 113 Michael Turner at Indianapolis, Dec. 18, 2005 (8 att., 1 TD)LaDainian Tomlinson vs. Denver, Dec. 5, 2004 (30 att., 2 TD) LaDainian Tomlinson vs. Washington, Sept. 9, 2001 (36 att., 2 TD) Dick Post at Oakland, Nov. 16, 1969 (20 att.)
- Ryan Mathews at Jacksonville, Dec. 5, 2011 (13 att., 1 TD) Natrone Means vs. Philadelphia, Oct. 18, 1998 (21 att., 1 TD) Rod Bernstine vs. Kansas City, Sept. 29, 1991 (26 att., 1 TD) John Cappelletti at Seattle, Sept. 7, 1980 (16 att)

131 — LaDainian Tomlinson at Oakland, Sept. 11, 2006 (31 att., 1 TD) LaDainian Tomlinson vs. Tampa Bay, Dec. 12, 2004 (25 att., 1 TD) LaDainian Tomlinson at Kansas City, Dec. 22, 2002 (24 att.)

100 Yards Rushing, cont.

- 112 Paul Lowe at Denver, Nov. 7, 1965 (17 att.)
- Mike Tolbert vs. Denver, Nov. 22, 2010 (25 att., 1 TD) LaDainian Tomlinson at Cleveland, Dec. 19, 2004 (26 att., 2 TD) Rickey Young vs. N.Y. Jets, Dec. 15, 1975 (21 att., 1 TD)
- 110 LaDainian Tomlinson at Buffalo, Dec. 15, 2002 (28 att., 1 TD) Chuck Muncie at Kansas City, Sept. 12, 1983 (27 att., 1 TD) Paul Lowe at N.Y. Titans, Oct. 23, 1965 (16 att., 2 TD) Paul Lowe vs. N.Y. Titans, Nov. 5, 1961 (9 att., 1 TD)
- 109 LaDainian Tomlinson vs. Oakland, Nov. 26, 2006 (19 att., 2 TD) Mike Thomas vs. Kansas City, Nov. 16, 1980 (27 att., 2 TD) Fred Ford vs. N.Y. Titans, Dec. 18, 1960 (7 att., 1 TD)
- 108 -Dick Post at Kansas City, Nov. 19, 1967 (18 att., 1 TD) Gerry McDougall vs. Oakland, Dec. 2, 1962 (22 att., 2 TD)
- LaDainian Tomlinson vs. Denver, Dec. 24, 2007 (19 att., 1 TD) LaDainian Tomlinson at N.Y. Jets, Nov. 6, 2005 (25 att., 3 TD) LaDainian Tomlinson vs. Cincinnati, Sept. 30, 2001 (21 att., 3 TD) Natrone Means vs. Cincinnati, Sept. 11, 1994 (21 att., 1 TD)
- 106 LaDainian Tomlinson at Oakland, Sept. 28, 2008 (20 att., 2 TD) LaDainian Tomlinson vs. Kansas City, Nov. 30, 2003 (19 att., 1 TD) Dick Post vs. Buffalo, Dec. 14, 1969 (19 att., 2 TD) Russ Smith at Denver, Dec. 1, 1968 (18 att., 1 TD) Paul Lowe at Oakland (S.F.), Oct. 22, 1961 (11 att., 2 TD) Paul Lowe vs. Denver, Dec. 10, 1960 (19 att., 1 TD)
- 105 Darren Sproles vs. Indianapolis, Jan. 3, 2009 (22 att., 2 TD) ** LaDainian Tomlinson at N.O. (at London), Oct. 26, 2008 (19 att.) LaDainian Tomlinson at Denver, Nov. 19, 2006 (20 att., 3 TD) LaDainian Tomlinson vs. Baltimore, Sept. 21, 2003 (23 att., 1 TD) Natrone Means at Minnesota, Nov. 7, 1993 (17 att., 1 TD) James Brooks vs. Cincinnati, Dec. 20, 1982 (12 att., 3 TD)

2013 MEDIA GUIDE Don Woods vs. L.A., Oct. 12, 1975 (24 att., 1 TD) OT

1 TD)

- Don Woods vs. Denver, Dec. 15, 1974 (24 att., 1 TD) 104 — LaDainian Tomlinson at Cincinnati, Nov. 12, 2006 (22 att., 4 TD) Natrone Means vs. Seattle, Oct. 30, 1994 (26 att., 1 TD) Marion Butts vs. Tampa Bay, Nov. 22, 1992 (22 att.) Rod Bernstine vs. Miami, Dec. 25, 1991 (13 att., 3 TD) Mike Garrett vs. Denver, Sept. 24, 1972 (21 att., 1 TD) Gene Foster at Oakland, Oct. 13, 1968 (27 att., 1 TD) Gene Foster at Oakland, Sept. 19, 1965 (21 att.)
- 103 Mike Tolbert at Indianapolis, Nov. 28, 2010 (26 att., 1 TD) LaDainian Tomlinson vs. Denver, Dec. 10, 2006 (28 att., 3 TD) Jesse Chatman vs. Jacksonville, Oct. 10, 2004 (11 att., 1 TD) Rod Bernstine at Denver, Sept. 22, 1991 (18 att.) Marion Butts vs. Cincinnati, Sept. 16, 1990 (18 att.)
- 102 LaDainian Tomlinson at Cleveland, Oct. 7, 2001 (19 att., 1 TD) Natrone Means at Atlanta, Nov. 6, 1994 (25 att.) Chuck Muncie vs. Minnesota, Oct. 11, 1981 (21 att., 2 TD) Mike Garrett vs. Houston, Nov. 26, 1972 (17 att.) Keith Lincoln vs. Houston, Dec. 1, 1963 (13 att., 1 TD) Jacque MacKinnon vs. Buffalo, Nov. 11, 1962 (17 att.)
- Natrone Means at Oakland, Oct. 11, 1998 (37 att.) Lydell Mitchell vs. Cincinnati, Nov. 5, 1978 (28 att.) Keith Lincoln at Buffalo, Nov. 17, 1963 (10 att., 1 TD)
- 100 Mike Tolbert vs. Arizona, Oct. 3, 2010 (16 att., 1 TD) Natrone Means vs. Denver, Oct. 23, 1994 (19 att.) Gary Anderson vs. Kansas City, Nov. 2, 1986 (25 att.) Cid Edwards at Houston, Sept. 15, 1974 (16 att.) Keith Lincoln at Denver, Nov. 8, 1964 (20 att., 1 TD) Paul Lowe at Dallas Texans, Sept. 10, 1961 (13 att., 1 TD)

100-YARD RUSHING GAMES BY PLAYER

LaDainian Tomlinson (47 total, 46 regular season, 1 postseason), Paul Lowe (16 total, 15 regular season, 1 postseason), Natrone Means (16 total, 15 regular season, 1 postseason), Chuck Muncie (11 total, 9 regular season, 2 post-season), Dick Post (11), Marion Butts (9 total, 8 regular season, 1 postseason), Don Woods (8), Gary Anderson (7), Keith Lincoln (7 total, 6 regular season, 1 postseason), Rod Bernstine (5), Mike Garrett (5), Ryan Mathews (5), Darren Sproles (3 total, 2 regular season, 1 postseason), Mike Tolbert (3), Michael Turner (3), Gary Brown (2), Terrell Fletcher (2), Gene Foster (2), Earnest Jackson (2), Lydell Mitchell (2), Rickey Young (2), James Brooks (1), John Cappelletti (1), Jesse Chatman (1), Cid Edwards (1), Jermaine Fazande (1), Fred Ford (1), Aaron Hayden (1), Brad Hubbert (1), Lionel James (1), Jacque MacKinnon (1), Gerry McDougall (1), Russ Smith (1), Mike Thomas (1), Clarence Williams (1).

100-YARD RUSHING GAMES BY SEASON

1960 — Paul Lowe (3 regular season)	1978 — Lydell Mitchell (2)	1995 — Natrone Means (3)
Fred Ford (1)	1979 — Clarence Williams (1)	Aaron Hayden (1)
Paul Lowe (1 postseason)	1980 — Chuck Muncie (2)	1997 — Gary Brown (2)
1961 — Paul Lowe (4)	John Cappelletti (1)	1998 — Natrone Means (4)
1962 — Keith Lincoln (1)	Mike Thomas (1)	Terrell Fletcher (2)
Jacque MacKinnon (1)	1981 — Chuck Muncie (4 regular season)	1999 — Jermaine Fazande (1)
1962 — Gerry McDougall (1)	Chuck Muncie (1 postseason)	2001 — LaDainian Tomlinson (4)
1963 — Keith Lincoln (4 regular season)	1982 — Chuck Muncie (2 regular season)	2002 — LaDainian Tomlinson (7)
Paul Lowe (2)	James Brooks (1)	2003 — LaDainian Tomlinson (6)
Keith Lincoln (1 postseason)	Chuck Muncie (1 postseason)	2004 — LaDainian Tomlinson (6)
1964 — Keith Lincoln (1)	1983 — Chuck Muncie (1)	Jesse Chatman (1)
1965 — Paul Lowe (4)	1984 — Earnest Jackson (2)	2005 — LaDainian Tomlinson (5)
1965 — Gene Foster (1)	1985 — Gary Anderson (1)	Michael Turner (1)
1966 — Paul Lowe (2)	Lionel James (1)	2006 — LaDainian Tomlinson (10 regular season)
1967 — Dick Post (3)	1986 — Gary Anderson (1)	LaDainian Tomlinson (1 postseason)
Brad Hubbert (1)	1988 — Gary Anderson (5)	Michael Turner (1)
1968 — Dick Post (3)	1989 — Marion Butts (1)	2007 — LaDainian Tomlinson (6)
Gene Foster (1)	1990 — Marion Butts (5)	Darren Sproles (1)
Russ Smith (1)	Rod Bernstine (1)	Michael Turner (1)
1969 — Dick Post (5)	1991 — Rod Bernstine (3)	2008 — LaDainian Tomlinson (2 regular season)
1972 — Mike Garrett (4)	1992 — Marion Butts (2 regular season)	Darren Sproles (1 regular season)
1973 — Mike Garrett (1)	Rod Bernstine (1)	Darren Sproles (1 postseason)
1974 — Don Woods (7)	Marion Butts (1 postseason)	2010 — Mike Tolbert (3)
Cid Edwards (1)	1993 — Natrone Means (2)	Ryan Mathews (1)
1975 — Rickey Young (2)	1994 — Natrone Means (6 regular season)	2011 — Ryan Mathews (4)
Don Woods (1)	Natrone Means (1 postseason)	-

100 YARDS RECEIVING (330 total, 315 regular season, 15 postseason)

260 — Wes Chandler vs. Cincinnati, Dec. 20, 1982 (10 rec., 2 TD)	180 — Lance Alworth at N.Y. Jets, Nov. 2, 1963 (5 rec., 1 TD)
243 — Wes Chandler vs. Seattle, Sept. 15, 1985 (13 rec., 1 TD)	179 — Bobby Duckworth vs. Chicago, Dec. 3, 1984 (3 rec., 1 TD)
232 — Lance Alworth at Kansas City, Oct. 20, 1963 (9 rec., 2 TD)	177 — Lance Alworth at Boston, Oct. 23, 1966 (6 rec., 2 TD)
213 — Malcom Floyd at Oakland, Oct. 10, 2010 (8 rec., 1 TD)	175 — Dave Kocourek vs. Buffalo, Dec. 10, 1961 (3 rec., 1 TD)
Lance Alworth at Oakland, Oct. 29, 1967 (10 rec., 1 TD)	172 — Vincent Jackson at New England (10 rec., 2 TD)
211 — Lance Alworth vs. Denver, Sept. 11, 1965 (7 rec., 1 TD)	Tony Martin vs. San Francisco, Dec. 11, 1994 (9 rec., 1 TD)
210 — Lance Alworth at Boston, Nov. 10, 1963 (13 rec., 1 TD)	Jacque MacKinnon vs. Denver, Oct. 20, 1968 (6 rec., 2 TD)
203 — Lance Alworth vs. Oakland, Nov. 1, 1964 (8 rec., 2 TD)	171 — Kellen Winslow vs. Pittsburgh, Dec. 22, 1980 (10 rec.)
194 — Wes Chandler vs. Cincinnati, Nov. 8, 1981 (10 rec., 2 TD)	Charlie Joiner vs. N.Y. Giants, Oct. 19, 1980 (10 rec., 1 TD)
191 — Charlie Joiner at Cleveland, Sept. 7, 1981 (6 rec.)	Lance Alworth at Denver, Dec. 1, 1968 (9 rec., 4 TD)
188 — Gary Garrison vs. N.Y. Jets, Sept. 28, 1969 (10 rec., 2 TD)	169 — Lance Alworth at Kansas City, Oct. 27, 1968 (6 rec.)
185 — Lance Alworth vs. Buffalo, Nov. 26, 1964 (4 rec., 2 TD)	Lance Alworth at Kansas City, Nov. 15, 1964 (5 rec., 1 TD)
183 — Lance Alworth vs. Houston, Sept. 21, 1968 (8 rec., 1 TD)	Dave Kocourek vs. Dallas Texans, Nov. 19, 1961 (7 rec., 1 TD
182 — Lance Alworth at Oakland, Oct. 13, 1968 (9 rec., 1 TD)	168 — Tony Martin at Indianapolis, Dec. 17, 1995 (10 rec., 2 TD)
181 — David Boston at Jacksonville, Oct. 5, 2003 (14 rec., 2 TD)	Lionel James vs. L.A. Raiders, Nov. 10, 1985 (11 rec., 1 TD)
Lance Alworth at Kansas City, Nov. 14, 1965 (6 rec., 1 TD)	Charlie Joiner at L.A., Oct. 21, 1979 (7 rec.)

RECORDS

- Lance Alworth at Buffalo, Oct. 10, 1965 (8 rec., 2 TD)
- 167 Antonio Gates at Cleveland, Dec. 6, 2009 (8 rec.)
- 66 Kellen Winslow at Miami, Jan. 2, 1982 (13 rec., 1 TD) OT ** Charlie Joiner vs. Detroit, Sept. 13, 1981 (7 rec.)
- Vincent Jackson at Chicago, Nov. 20, 2011 (7 rec., 1 TD)Gary Garrison at Chicago, Oct. 18, 1970 (8 rec., 2 TD)
- 164 John Jefferson vs. Philadelphia, Nov. 30, 1980 (8 rec.)
- Tony Martin vs. Seattle, Sept. 10, 1995 (13 rec., 1 TD)
 Gary Garrison at N.Y. Jets, Oct. 5, 1968 (6 rec., 2 TD)
- 162 Anthony Miller vs. Houston, Sept. 17, 1989 (7 rec., 2 TD) Kellen Winslow vs. Kansas City, Dec. 11, 1983 (14 rec., 3 TD) Gary Garrison vs. N.Y. Jets, Oct. 31, 1971 (6 rec., 1 TD)
- John Jefferson at Dallas, Oct. 26, 1980 (8 rec., 1 TD)
 Lance Alworth vs. Oakland, Dec. 19, 1965 (5 rec., 1 TD)
 Dave Kocourek at Boston, Oct. 7, 1961 (3 rec., 1 TD)
- 157 Kellen Winslow at Green Bay, Oct. 7, 1984 (15 rec.)
- 156 Curtis Conway vs. Seattle, Dec. 30, 2001 (11 rec., 1 TD) Gary Garrison at Denver, Dec. 10, 1972 (10 rec., 1 TD) Lance Alworth vs. Kansas City, Dec. 18, 1966 (8 rec., 1 TD)
- Tony Martin vs. Baltimore, Sept. 28, 1997 (4 rec., 3 TD)John Jefferson vs. Chicago, Dec. 4, 1978 (7 rec., 1 TD)
- 154 Wes Chandler vs. Pittsburgh, Dec. 8, 1985 (5 rec., 2 TD)
 153 Kellen Winslow at Cincinnati, Nov. 2, 1980 (9 rec., 1 TD)
- 152 Curtis Conway vs. San Francisco, Nov. 17, 2002 (7 rec.)
 Tony Martin at Seattle, Sept. 18, 1994 (5 rec., 1 TD)
 Anthony Miller vs. Washington, Dec. 10, 1989 (8 rec., 1 TD)
- 150 Wes Chandler at Seattle, Oct. 6, 1985 (9 rec., 2 TD)
 149 Anthony Miller at L.A. Rams, Oct. 13, 1991 (7 rec., 1 TD)
 John Jefferson at Houston, Dec. 17, 1978 (6 rec., 2 TD)
- John Jefferson at Houston, Dec. 17, 1978 (6 rec., 2 TD Jerry LeVias vs. Denver, Dec. 9, 1973 (5 rec., 1 TD) Gary Garrison vs. Kansas City, Dec. 20, 1970 (5 rec.) Lance Alworth at N.Y. Jets, Oct. 8, 1966 (10 rec.)
- 148 Vincent Jackson vs. Oakland, Dec. 4, 2008 (5 rec., 1 TD) LaDainian Tomlinson at Detroit, Dec. 7, 2003 (9 rec., 2 TD) Tony Martin at Kansas City, Nov. 24, 1996 (5 rec., 2 TD)
- 147 Lance Alworth vs. Boston, Dec. 7, 1969 (6 rec., 1 TD) Lance Alworth at Houston, Dec. 4, 1966 (4 rec., 2 TD) Lance Alworth vs. N.Y. Jets, Dec. 4, 1965 (7 rec., 2 TD)
- 146 Kellen Winslow vs. Houston, Sept. 16, 1984 (10 rec.)
- Antonio Gates vs. Kansas City, Oct. 30, 2005 (10 rec., 3 TD)
 Charlie Joiner at San Francisco, Dec. 11, 1982 (8 rec.)
 Lance Alworth vs. Houston, Oct. 3, 1965 (4 rec., 2 TD)
- Antonio Gates vs. Arizona, Oct, 3, 2010 (7 rec., 2 TD)
 LaDainian Tornlinson vs. Green Bay, Dec. 14, 2003 (11 rec, 2 TD)
 Jeff Graham at Denver, Nov. 19, 2000 (4 rec., 2 TD)
 Kellen Winslow at Oakland, Nov. 22, 1981 (13 rec., 5 TD)
 Dave Kocourek vs. Oakland (at S.F.), Dec. 4, 1960 (7 rec., 1 TD)
- 143 Curtis Conway at Buffalo, Oct. 15, 2000 (7 rec., 1 TD)
- 142 Vincent Jackson at Kansas City, Oct. 25, 2009 (5 rec., 1 TD) Anthony Miller at Minnesota, Nov. 7, 1993 (7 rec., 1 TD) Anthony Miller vs. Seattle, Oct. 4, 1992 (9 rec., 2 TD) Harrison Davis vs. Cleveland, Nov. 3, 1974 (4 rec., 1 TD) Lance Alworth at Denver, Oct. 22, 1967 (5 rec., 1 TD) Lance Alworth vs. N.Y. Jets, Oct. 23 1965 (7 rec., 1 TD)
- Vincent Jackson vs. Green Bay, Nov. 6, 2011 (7 rec., 3 TD)
 Vincent Jackson vs. Baltimore, Sept. 20, 2009 (6 rec., 1 TD)
 Jeff Graham at Minnesota, Nov. 28, 1999 (6 rec.)
- Malcom Floyd vs. Washington, Jan. 3, 2010 (9 rec.)
 Wes Chandler at Houston, Dec. 6, 1987 (10 rec.)
 Dave Kocourek vs. Houston, Sept. 23, 1962 (5 rec.)
- 139 David Boston vs. Cincinnati, Nov. 23, 2003 (9 rec., 2 TD)
- Tony Martin at Oakland, Sept. 22, 1996 (10 rec., 3 TD)
 Wes Chandler vs. L.A. Raiders, Jan. 2, 1983 (6 rec., 1 TD)
- 137 Anthony Miller vs. Cincinnati, Sept. 26, 1990 (9 rec.) John Jefferson vs. Seattle, Oct. 14, 1979 (9 rec., 2 TD) Lance Alworth at N.Y. Jets, Oct. 5, 1968 (8 rec., 1 TD)
- 135 Charlie Joiner at Oakland, Oct. 12, 1980 (8 rec.)
- Danario Alexander at Tampa Bay, Nov. 11, 2012 (5 rec., 1 TD)
 Vincent Jackson vs. New England, Oct. 12, 2008 (5 rec., 1 TD)
 Wes Chandler vs. Cleveland, Sept. 25, 1983 (6 rec., 2 TD)
 Charlie Joiner vs. St. Louis, Sept. 26, 1976 (5 rec., 1 TD)
 Gene Foster vs. Miami, Oct. 2, 1966 (6 rec., 2 TD)
- 133 Ronnie Harmon vs. Indianapolis, Dec. 31, 1995 (10 rec.) **
 Pete Holohan at Seattle, Sept. 9, 1984 (6 rec.)
- 132 Antonio Gates at N.Y. Jets, Nov. 6, 2005 (8 rec.) Tony Martin vs. Cleveland, Dec. 3, 1995 (9rec., 1 TD) Kellen Winslow vs. Oakland, Sept. 14, 1980 (9 rec., 1 TD)
- 131 Lance Alworth vs. Denver, Oct. 20, 1968 (4 rec., 1 TD)
- 130 Charlie Joiner vs. Oakland, Jan. 11, 1981 (6 rec., 2 TD) *
 John Jefferson vs. Kansas City, Nov. 12, 1978 (7 rec., 2 TD)
- 129 Stephen Alexander vs. Seattle, Dec. 29, 2002 (8 rec., 1 TD) Curtis Conway vs. Kansas City, Oct. 13, 2002 (8 rec.) Anthony Miller vs. Denver, Oct. 25, 1992 (6 rec., 1 TD) Anthony Miller vs. Philadelphia, Nov. 5, 1989 (5 rec., 2 TD)
- 128 Bryan Still vs. Buffalo, Sept. 6, 1998 (6 rec., 1 TD) Tony Martin at Indianapolis, Nov. 3, 1996 (6 rec., 1 TD)

- Gary Garrison vs. Oakland, Dec. 15, 1968 (4 rec.)

 127 Charlie Joiner vs. Denver, Nov. 9, 1980 (9 rec.)
- Lance Alworth vs. N.Y. Jets, Dec. 11, 1966 (7 rec.)

 126 Kellen Winslow vs. Buffalo, Dec. 6, 1981 (6 rec., 1 TD)
- Kellen Winslow vs. Buffalo, Dec. 6, 1981 (6 rec., 1 TD)
 Dave Kocourek vs. Buffalo, Nov. 11, 1962 (7 rec., 1 TD)
- 125 Wes Chandler at San Francisco, Dec. 11, 1982 (7 rec., 3 TD) Lance Alworth vs. Cincinnati, Oct. 4, 1969 (8 rec.) Lance Alworth vs. Miami, Nov. 12, 1967 (4 rec., 1 TD) Jerry Robinson vs. Denver, Nov. 4, 1962 (3 rec., 1 TD)
- 124 Darren Sproles vs. Baltimore, Sept. 20, 2009 (7 rec., 1 TD)
 Antonio Gates at Pittsburgh, Oct. 4, 2009 (9 rec., 2 TD)
 Anthony Miller vs. Seattle, Nov. 10, 1991 (5 rec.)
 Wes Chandler vs. Philadelphia, Dec. 15, 1985 (5 rec.)
 Wes Chandler at Pittsburgh, Jan. 9, 1983 (9 rec.) **
 Charlie Joiner at Chicago, Oct. 25, 1981 (5 rec., 1 TD)
 Lance Alworth vs. Houston, Oct. 25, 1970 (2 rec., 1 TD)
 Lance Alworth vs. Buffalo, Nov. 25, 1965 (7 rec.)
 Lance Alworth at Boston, Oct. 9, 1964 (8 rec., 2 TD)
 Ralph Anderson at Boston, Sept. 21, 1960 (6 rec., 1 TD)
- 123 Antonio Gates vs. Tennessee, Oct. 31, 2010 (5 rec., 1 TD)
 Antonio Gates vs. Miami, Dec. 11, 2005 (13 rec., 1 TD)
 Keenan McCardell vs. Dallas, Sept. 11, 2005 (9 rec., 2 TD)
 Antonio Gates at Houston, Sept. 12, 2004 (8 rec.)
 Anthony Miller at Seattle, Oct. 3, 1993 (10 rec., 1 TD)
 Charlie Joiner vs. Kansas City, Nov. 25, 1979 (9 rec., 1 TD)
 Keith Lincoln at Buffalo, Oct. 16, 1966 (5 rec., 1 TD)
 Keith Lincoln vs. Boston, Jan. 5, 1964 (7 rec., 1 TD) @
 Dave Kocourek vs. Houston, Dec. 24, 1961 (7 rec.) @
- 122 Gary Garrison vs. Baltimore, Sept. 20, 1970 (3 rec., 2 TD)Lance Alworth vs. Buffalo, Dec. 14, 1969 (7 rec., 1 TD)
- 121 Chris Chambers vs. Tennessee, Jan. 6, 2008 (6 rec.)** Tony Martin vs. Miami, Nov. 5, 1995 (7 rec., 1 TD) Charlie Joiner vs. Denver, Nov. 28, 1982 (7 rec.) Gary Garrison at Cincinnati, Sept. 29, 1968 (5 rec., 2 TD) Lance Alworth vs. Houston, Sept. 24, 1967 (10 rec., 1 TD) Don Norton at N.Y., Oct. 15, 1961 (5 rec.)
- 120 Vincent Jackson at Dallas, Dec. 13, 2009 (7 rec.)
 Vincent Jackson vs. Miami, Sept. 27, 2009 (5 rec.)
 Curtis Conway vs. Buffalo, Oct. 28, 2001 (9 rec.)
 Shawn Jefferson at Oakland, Sept. 3, 1995 (6 rec., 1 TD)
 Kellen Winslow vs. Baltimore, Dec. 26, 1982 (7 rec., 3 TD)
- 120 Wes Chandler at Denver, Sept. 12, 1982 (4 rec.)
 Don Norton vs. Dallas, Nov. 19, 1961 (6 rec.)
- 119 Mark Seay vs. Cincinnati, Sept. 11, 1994 (8 rec., 2 TD) Anthony Miller at Tampa Bay, Jan. 2, 1994 (7 rec., 1 TD) Nate Lewis at Denver, Sept. 12, 1993 (10 rec., 1 TD) Eric Sievers vs. Miami, Nov. 18, 1984 (12 rec., 2 TD) Charlie Joiner at Indianapolis, Nov. 4, 1984 (9 rec., 1 TD) Kellen Winslow at L.A. Raiders, Sept. 24, 1984 (9 rec., 1 TD) Don Woods vs. Cleveland, Nov. 3, 1974 (3 rec. 2 TD) Gary Garrison at Detroit, Oct. 22, 1972 (7 rec., 2 TD) Gary Garrison vs. Denver, Nov. 23, 1967 (4 rec.) Lance Alworth vs. Miami, Oct. 2, 1966 (6 rec., 2 TD) Don Norton at Oakland, Dec. 8, 1963 (6 rec., 1 TD) Don Norton vs. Oakland, Nov. 27, 1960 (4 rec., 1 TD)
- 118 Antonio Gates vs. Kansas City, Nov. 29, 2009 (7 rec., 2 TD)
 Eric Parker vs. Tampa Bay, Dec. 12, 2004 (6 rec., 1 TD)
 Curtis Conway at Denver, Nov. 19, 2000 (4 rec., 1 TD)
 Charlie Joiner vs. Kansas City, Oct. 13, 1985 (6 rec., 1 TD)
 Lionel James at Cincinnati, Sept. 22, 1985 (5 rec., 1 TD)
 Wes Chandler vs. Baltimore, Dec. 26, 1982 (4 rec., 2 TD)
 Wes Chandler at L.A., Nov. 22, 1982 (7 rec.)
- Patrick Crayton at St. Louis, Oct. 17, 2010 (6 rec.)
 Antonio Gates vs. Green Bay, Dec. 14, 2003 (5 rec.)
 Curtis Conway at New England, Oct. 14, 2001 (4 rec.)
 Kellen Winslow at St. Louis, Nov. 20, 1983 (5 rec., 1 TD)
 Gary Garrison vs. Cincinnati, Sept. 30, 1973 (4 rec.)
- 116 Tony Martin at N.Y. Jets, Dec. 18, 1994 (3 rec., 2 TD) Ronnie Harmon at Denver, Dec. 16, 1990 (8 rec.) Anthony Miller vs. Seattle, Oct. 15, 1989 (7 rec.) Wes Chandler vs. Pittsburgh, Dec. 13, 1987 (7 rec.) Kellen Winslow vs. Cincinnati, Dec. 20, 1982 (6 rec.) Gary Garrison at Cincinnati, Sept. 22, 1974 (8 rec.)
- 115 Bob Duckworth at Minnesota, Sept. 2, 1984 (4 rec.) Eric Sievers at Seattle, Sept. 18, 1983 (6 rec., 2 TD) Charlie Joiner at Denver, Oct. 7, 1979 (7 rec.) Gary Garrison vs. N.Y. Jets, Dec. 24, 1967 (8 rec.)
- 114 Vincent Jackson vs. Tennessee, Jan. 6, 2008 (5 rec., 1 TD)** Jeff Graham at Seattle, Dec. 12, 1999 (9 rec.) Mark Seay vs. Arizona, Dec. 9, 1995 (7 rec., 2 TD) John Jefferson at Oakland, Oct. 12, 1980 (5 rec., 1 TD) Gary Garrison at Oakland, Nov. 22, 1970 (6 rec., 2 TD) Lance Alworth at Denver, Oct. 6, 1963 (4 rec., 1 TD)
- Curtis Conway vs. Houston, Sept. 15, 2002 (5 rec., 1 TD)
 Jeff Graham vs. Pittsburgh, Dec. 24, 2000 (4 rec.)



- 113 Jeff Graham at Buffalo, Oct. 15, 2000 (9 rec., 1 TD) Antonio Gates at Denver, Oct. 7, 2007 (7 rec., 1 TD) Antonio Gates at Green Bay, Sept. 23, 2007 (11 rec.) Jeff Graham vs. Oakland, Dec. 26, 1999 (3 rec., 1 TD) Tony Martin vs. Detroit, Nov. 11, 1996 (8 rec., 1 TD) Wes Chandler at Cleveland, Dec. 21, 1986 (6 rec., 1 TD) Gary Anderson vs. L.A. Raiders, Nov. 20, 1986 (7 rec.) John Jefferson at Washington Dec. 7, 1980 (8 rec., 1 TD) Dave Kocourek vs. Denver, Oct. 18, 1964 (4 rec., 1 TD)
- 112 Vincent Jackson vs. San Francisco, Dec. 16, 2010 (5 rec., 3 TD) Wes Chandler at Tampa Bay, Dec. 13, 1981 (8 rec.) John Jefferson at L.A. Rams, Oct. 21, 1979 (3 rec., 1 TD)
- 111 Seyi Ajirotutu at Houston, Nov. 7, 2010 (4 rec., 2 TD) Vincent Jackson vs. New York Jets, Jan. 17, 2010 (7 rec.)** Vincent Jackson at Tampa Bay, Dec. 21, 2008 (7 rec.) Curtis Conway at Denver, Nov. 11, 2001 (3 rec., 1 TD) Freddie Jones vs. Oakland, Oct. 29, 2000 (10 rec., 2 TD) Wes Chandler vs. Denver, Nov. 29, 1981 (4 rec.) Don Woods vs. New England, Oct. 16, 1977 (8 rec.) Billy Parks at Pittsburgh, Oct. 3, 1971 (8 rec., 1 TD) Lance Alworth at Denver, Nov. 27, 1966 (6 rec., 2TD)
- 110 Legedu Naanee at Kansas City, Sept. 13, 2010 (5 rec., 1 TD) Reche Caldwell vs. Tennessee, Oct. 3, 2004 (3 rec., 1 TD) Jeff Graham at Philadelphia, Dec. 9, 2001 (5 rec., 2 TD) Anthony Miller vs. Miami, Dec. 27, 1993 (7 rec., 2 TD) Anthony Miller at Cleveland, Nov. 15, 1992 (7 rec., 1 TD) Al Williams at Tampa Bay, Oct. 11, 1987 (5 rec.) Wes Chandler at Indianapolis, Nov. 30, 1986 (5 rec., 1 TD) Charlie Joiner vs. Pittsburgh, Dec. 8, 1985 (6 rec.) Bob Duckworth vs. N.Y. Jets, Sept. 4, 1983 (4 rec., 1 TD) Kellen Winslow at Dallas, Oct. 26, 1980 (5 rec., 2 TD) John Jefferson vs. Oakland, Sept. 14, 1980 (9 rec., 2 TD) Charlie Joiner at Detroit, Oct. 22, 1978 (5 rec., 1 TD) Don Norton at Houston, Dec. 3, 1961 (6 rec., 2 TD)
- Malcom Floyd vs. Tennessee, Sept. 16, 2012 (6 rec.) Antonio Gates at Seattle, Sept. 26, 2010 (7 rec., 1 TD) Malcom Floyd at Cincinnati, Nov. 12, 2006 (5 rec., 1 TD) Eric Metcalf vs. Atlanta, Dec. 7, 1997 (8 rec.) John Jefferson at Oakland, Oct. 25, 1979 (4 rec., 1 TD) Gary Garrison at N.Y. Jets, Dec. 1, 1974 (4 rec., 1 TD) Gary Garrison at Cincinnati, Sept. 21, 1969 (3 rec.) Lance Alworth at Boston, Oct 17, 1965 (3 rec., 1 TD) Ralph Anderson vs. Buffalo, Nov. 20, 1960 (7 rec.)
- Malcom Floyd at New Orleans, Oct. 7, 2012 (5 rec.) Malcom Floyd at Jacksonville, Dec. 5, 2011 (4 rec., 1 TD) Vincent Jackson vs. Miami, Oct. 2, 2011 (1 rec., 1 TD) Vincent Jackson vs. Cincinnati, Dec. 20, 2009 (5 rec., 2 TD) Antonio Gates at New England, Oct. 2, 2005 (6 rec.) Kellen Winslow vs. Cleveland, Sept. 25, 1983 (8 rec.) Charlie Joiner at Miami, Jan. 2, 1982 (7 rec.) * Larry Dorsey vs. Cleveland, Dec. 4, 1977 (4 rec., 1 TD) Charlie Joiner vs. Oakland, Oct. 10, 1976 (5 rec.) Gary Garrison vs. New England, Nov. 9, 1975 (7 rec., 1 TD) Gary Garrison vs. Kansas City, Oct. 15, 1967 (4 rec.)
- Malcom Floyd at Kansas City, Oct. 31, 2011 (5 rec.) Antonio Gates vs. Chicago, Sept. 9, 2007 (9 rec., 1 TD) Jeff Graham vs. Denver, Oct. 21, 2001 (7 rec., 2 TD) Jeff Graham at St. Louis, Oct. 1, 2000 (7 rec.) Kellen Winslow at Houston, Nov. 24, 1985 (7 rec.) Kellen Winslow vs. L.A. Raiders, Oct. 21, 1984 (8 rec., 1 TD) Kellen Winslow vs. Denver, Nov. 28, 1982 (8 rec., 3 TD) John Jefferson vs. N.Y. Giants, Oct. 19, 1980 (5 rec., 1 TD) Charlie Joiner at Oakland, Oct. 25, 1979 (9 rec.) Don Norton at Buffalo, Oct. 10, 1965 (6 rec.)

- Don Norton at Boston, Oct. 19, 1962 (4 rec.) Antonio Gates at Oakland, Jan. 1, 2012 (5 rec., 1 TD) Charlie Joiner vs. N.Y. Jets. Sept. 4, 1983 (5 rec., 1 TD) Wes Chandler at Miami, Jan. 2, 1982 (6 rec.) * Charlie Joiner vs. Buffalo, Dec. 6, 1981 (7 rec.) Kellen Winslow at Seattle, Nov. 16, 1981 (7 rec.) Kellen Winslow at Denver, Sept. 27, 1981 (10 rec., 1 TD) John Jefferson vs. Pittsburgh, Nov. 18, 1979 (5 rec., 1 TD) Charlie Joiner vs. Houston, Oct. 17, 1976 (2 rec., 1 TD) Gary Garrison vs. Buffalo, Oct. 23, 1971 (4 rec.) Willie Frazier at Buffalo, Oct. 1, 1967 (5 rec., 1TD) Don Norton vs. Boston, Oct. 31, 1965 (5 rec.)
- 105 Patrick Crayton vs. Denver, Nov. 22, 2010 (3 rec., 1 TD) Antonio Gates vs. Baltimore, Nov. 25, 2007 (6 rec., 2 TD) Anthony Miller vs. Kansas City, Oct. 17, 1993 (10 rec., 1 TD) Anthony Miller vs. Indianapolis, Nov. 1, 1992 (6 rec.) Wayne Walker at Washington, Dec. 10, 1989 (7 rec., 1 TD) Kellen Winslow vs. Seattle, Dec. 14, 1986 (8 rec., 1 TD) Wes Chandler at Pittsburgh, Nov. 25, 1984 (4 rec., 1 TD) Kellen Winslow at L.A. Raiders, Nov. 22, 1982 (8 rec.) Charlie Joiner at Denver, Oct. 3, 1976 (5 rec.) Gary Garrison at Denver, Oct. 17, 1971, (4 rec., 1 TD) Willie Frazier vs. Boston, Sept. 9, 1967, (5 rec., 2TD) Dave Kocourek vs. Houston, Nov. 13, 1960 (7 rec.)
- Antonio Gates vs. Denver, Dec. 10, 2006 (7 rec., 2 TD) Bryan Still vs. N.Y. Giants, Sept. 27, 1998 (8 rec.) Derrick Walker vs. Denver, Oct. 25, 1992 (4 rec., 1 TD) Anthony Miller at Pittsburgh, Nov. 19, 1989 (7 rec., 2 TD) John Jefferson at New Orleans, Dec. 9, 1979 (5 rec., 1 TD)
- Vincent Jackson vs. Oakland, Nov. 1, 2009 (8 rec., 1 TD) Eric Parker at Indianapolis, Dec. 26, 2004 (7 rec., 1 TD) Anthony Miller vs. Green Bay, Dec.12, 1993 (8 rec., 1 TD) Wes Chandler vs. Washington, Oct. 31, 1983 (4 rec., 1 TD) Kellen Winslow vs. Denver, Oct. 27, 1983 (6 rec. 2 TD) John Jefferson at Seattle, Sept. 7, 1980 (6 rec., 2 TD) John Jefferson vs. Atlanta, Dec. 2, 1979 (5 rec.) Gary Garrison at Miami, Oct. 11, 1969 (4 rec., 2 TD) Jacque MacKinnon at Buffalo, Nov. 17, 1968 (3 rec., 2 TD) Don Norton vs. Denver, Oct. 29, 1961 (5 rec., 1 TD) Ralph Anderson vs. Dallas, Dec. 28, 1960 (5 rec., 1 TD)
- 102 Danario Alexander vs. Cincinnati, Dec. 2, 2012 (6 rec.) Kassim Osgood at Pittsburgh, Dec. 21, 2003 (4 rec., 1 TD) Jeff Graham at Denver, Jan. 2, 2000 (6 rec., 1 TD) Charlie Joiner vs. Denver, Nov. 27, 1983 (7 rec.) Kellen Winslow at Pittsburgh, Jan. 9, 1983 (7 rec., 2 TD) ** Dwight Scales vs. Cincinnati, Nov. 8, 1981 (3 rec.) John Jefferson vs. Buffalo, Jan. 3, 1981 (7 rec.) ** John Jefferson vs. Pittsburgh, Dec. 22, 1980 (7 rec.) Kellen Winslow vs. N.Y. Giants, Oct. 19, 1980 (6 rec.)
- 101 Antonio Gates at Oakland, Nov. 21, 2004 (8 rec., 1 TD) Reggie Jones vs. Denver, Dec. 8, 2000 (7 rec.) Kellen Winslow at San Francisco, Dec. 11, 1982 (9 rec.) Gary Garrison vs. Cincinnati, Sept. 6, 1968 (5 rec.) Lance Alworth at Kansas City, Nov. 6, 1966 (6 rec., 2 TD) Lance Alworth vs. N.Y. Jets, Dec. 6, 1964 (3 rec., 1 TD)
- 100 Malcom Floyd at Denver, Oct. 9, 2011 (3 rec., 1 TD) Tony Martin vs. Seattle, Nov. 9, 1997 (5 rec., 2 TD) Anthony Miller at N.Y. Jets, Oct. 14, 1990 (5 rec., 1 TD) Lionel James at Kansas City, Sept. 13, 1987 (6 rec., 1 TD) Cid Edwards at Oakland, Oct. 1, 1972 (6 rec.) Gene Foster vs. N.Y. Jets, Nov. 24, 1968 (8 rec.) Luther Hayes vs. Boston, Dec. 17, 1961 (3 rec.)

100-YARD RECEIVING GAMES BY PLAYER

Lance Alworth (41), Kellen Winslow (26 total, 24 regular season, 2 postseason), Charlie Joiner (25), Gary Garrison (23), Wes Chandler (22 total, 20 regular season, 2 postseason), Antonio Gates (19), Anthony Miller (19), John Jefferson (18 total, 17 regular season, 1 postseason), Vincent Jackson (16 total, 14 regular season, 2 postseason), Tony Martin (13), Jeff Graham (10), Curtis Conway (9), Dave Kocourek (9 total, 8 regular season, 1 postseason), Don Norton (9), Malcom Floyd (8), Ralph Anderson (3), Bobby Duckworth (3), Lionel James (3), Danario Alexander (2), David Boston (2), Patrick Crayton (2), Gene Foster (2), Willie Frazier (2), Ronnie Harmon (2 total, 1 regular season, 1 postseason), Keith Lincoln (2 total, 1 regular season, 1 postseason), Jacque MacKinnon (2), Eric Parker (2), Mark Seay (2), Eric Sievers (2), Bryan Still (2), LaDainian Tomlinson (2), Don Woods (2), Seyi Ajirotutu (1), Stephen Alexander (1), Gary Anderson (1), Reche Caldwell (1), Chris Chambers (1 postseason), Harrison Davis (1), Larry Dorsey (1), Cid Edwards (1), Luther Hayes (1), Pete Holohan (1), Shawn Jefferson (1), Freddie Jones (1), Reggie Jones (1), Jerry LeVias (1), Nate Lewis (1), Keenan McCardell (1), Eric Metcalf (1), Legedu Naanee (1), Kassim Osgood (1), Billy Parks (1), Jerry Robinson (1), Dwight Scales (1), Darren Sproles (1), Derrick Walker (1), Wayne Walker (1), Al Williams (1).

100-YARD RECEIVING GAMES BY SEASON

1960	_	Ralph Anderson (3)
		Dave Kocourek (2)
		Don Norton (1)

1961 - Don Norton (4) Dave Kocourek (3 regular season) Luther Hayes (1) Dave Kocourek (1 postseason)

1962 — Dave Kocourek (2)

1963	_	Don Norton (1) Jerry Robinson (1) Lance Alworth (4)
		Keith Lincoln (1 postseason
		Don Norton (1)
1964	_	Lance Alworth (6)

Dave Kocourek (1)

- Lance Alworth (9)

1964

1965

Don Norton (2) Lance Alworth (8) Gene Foster (1) Keith Lincoln (1) Lance Alworth (4) 1967 Gary Garrison (3) Willie Frazier (2) 1968 - Lance Alworth (6)

ORDS

		RECOR
Gary Garrison (4)	1983 — Kellen Winslow (4)	2000 — Jeff Graham (4)
Jacque MacKinnon (2)	Wes Chandler (2)	Curtis Conway (2)
Gene Foster (1)	Charlie Joiner (2)	Freddie Jones (1)
1969 — Lance Alworth (3)	Bobby Duckworth (1)	Reggie Jones (1)
Gary Garrison (3)	Eric Sievers (1)	2001 — Curtis Conway (4)
1970 — Gary Garrison (4)	1984 — Kellen Winslow (4)	Jeff Graham (2)
Lance Alworth (1)	Bobby Duckworth (2)	2002 — Curtis Conway (3)
1971 — Gary Garrison (3)	Wes Chandler (1)	Stephen Alexander (1)
Billy Parks (1)	Pete Holohan (1)	2003 — David Boston (2)
1972 — Gary Garrison (2)	Charlie Joiner (1)	LaDainian Tomlinson (2)
Cid Edwards (1)	Eric Sievers (1)	Antonio Gates (1)
1973 — Gary Garrison (1)	1985 — Wes Chandler (4)	Kassim Osgood (1)
Jerry LeVias (1)	Lionel James (2)	2004 — Antonio Gates (2)
1974 — Gary Garrison (2)	Charlie Joiner (2)	Eric Parker (2)
Harrison Davis (1)	Kellen Winslow (1)	Reche Caldwell (1)
Don Woods (1)	1986 — Wes Chandler (2)	2005 — Antonio Gates (4)
1975 — Gary Garrison (1)	Gary Anderson (1)	Keenan McCardell (1)
1976 — Charlie Joiner (4)	Kellen Winslow (1)	2006 — Malcom Floyd (1)
1977 — Larry Dorsey (1)	1987 — Wes Chandler (2)	Antonio Gates (1)
Don Woods (1)	Lionel James (1)	2007 — Antonio Gates (4)
1978 — John Jefferson (3) Charlie Joiner (1)	Al Williams (1)	Chris Chambers (1 postseason)
1979 — John Jefferson (6)	1989 — Anthony Miller (5)	Vincent Jackson (1 postseason)
Charlie Joiner (4)	Wayne Walker (1) 1990 — Anthony Miller (2)	2008 — Vincent Jackson (3)
1980 — John Jefferson (8 regular season)	Ronnie Harmon (1)	2009 — Vincent Jackson (6 regular season) Antonio Gates (3)
Kellen Winslow (5)	1991 — Anthony Miller (2)	Malcom Floyd (1)
Charlie Joiner (3 regular season)	1992 — Anthony Miller (4)	Vincent Jackson (1 postseason)
John Jefferson (1 postseason)	Derrick Walker (1)	Darren Sproles (1)
Charlie Joiner (1 postseason)	1993 — Anthony Miller (6)	2010 — Antonio Gates (3)
1981 — Charlie Joiner (4 regular season)	Nate Lewis (1)	Patrick Crayton (2)
Kellen Winslow (4 regular season)	1994 — Tony Martin (3)	Seyi Ajirotutu (1)
Wes Chandler (3 regular season)	Mark Seav (1)	Malcom Floyd (1)
Dwight Scales (1)	1995 — Tony Martin (4)	Vincent Jackson (1)
Wes Chandler (1 postseason)	Ronnie Harmon (1 postseason)	Legedu Naanee (1)
Charlie Joiner (1 postseason)	Shawn Jefferson (1)	2011 — Vincent Jackson (4)
Kellen Winslow (1 postseason)	Mark Seay (1)	Malcom Floyd (3)
1982 — Wes Chandler (6 regular season)	1996 — Tony Martin (4)	Antonio Gates (1)
Kellen Winslow (5 regular season)	1997 — Tony Martin (2)	2012 — Danario Alexander (2)
Charlie Joiner (2)	Eric Metcalf (1)	Malcom Floyd (2)
Wes Chandler (1 postseason)	1998 — Bryan Still (2)	
Kellen Winslow (1 postseason)	1999 — Jeff Graham (4)	
, , , , , , , , , , , , , , , , , , , ,	1	T. Control of the Con

	200 ALL-PURPOSE YARDS (68 tot	al, 63 re	gula	ar season, 5 postseason)	
	nel James vs. L.A. Raiders, Nov. 10, 1985 (51 Ru., 168 Re., 126 KR)			Andre Coleman at Seattle, Oct. 27, 1996 (22 Re., 206 KR)	
	h Lincoln vs. Boston, Jan. 5, 1964 (206 Ru., 123 Re.)*	225			
	ren Sproles vs. Ind., Jan. 3, 2009 (105 Ru., 45 Re., 72 PR, 106 KR)**			Ronney Jenkins vs. New Orleans, Sept. 10, 2000 (1 Re., 221 KR)	
	ren Sproles at Denver, Sept. 14, 2008 (53 Ru., 72 Re., 192 KR)	221	_	Darren Sproles at T.B., Dec. 21, 2008 (3 Ru., 46 Re., 45 PR, 127 KR)	
	nel James at Cin., Sept. 22, 1985 (127 Ru., 118 Re., 24 PR, 47 KR)			LaDainian Tomlinson at Cleveland, Oct. 19, 2003 (200 Ru., 21 Re.)	
	nel James vs. Sea., Sept. 15, 1985 (41 Ru., 96 Re., 19 PR, 134 KR)			James Brooks vs. K.C., Dec. 11, 1983 (81 Ru., 9 Re., 103 KR, 28 PR)	
	lie Duncan vs. N.Y. Jets, Nov. 24, 1968 (182 KR, 102 PR)	220		LaDainian Tomlinson vs. N.Y. Giants, Sept. 25, 2005 (192 Ru., 28 Rec.)	
	nes Brooks at Oak., Nov. 22, 1981 (97 Ru., 38 Re., 68 KR, 79 PR)	217	_	Gary Anderson vs. Kansas City, Dec. 18, 1988 (34 att.)	
	ren Sproles vs. Baltimore, Sept. 20, 2009 (26 Ru., 124 Re., 128 KR)			James Brooks at N.E., Oct. 16, 1983 (72 Ru., 60 Re., 80 KR, 5 PR)	
	ren Sproles at Pitt., Jan. 11, 2009 (15 Ru., 91 Re., 4 PR, 164 KR)			Keith Lincoln vs. Oak., Oct. 27, 1963 (130 Ru., 11 Re., 65 KR, 11 PR)	
	oles at N.O. (at London), Oct. 26, 2008 (6 Ru., 45 Re., 20 PR, 201 KR)	215		Richard Goodman at Oakland, Jan. 1, 2012 (215 KR)	
271 — LaD	ainian Tomlinson vs. Denver, Dec. 1, 2002 (220 Ru., 51 Re.)	214	_	LaDainian Tomlinson vs. Oakland, Oct. 14, 2007 (198 Ru., 16 Re.)	
Paul	l Lowe at Houston, Jan. 1, 1961 (165 Ru., 5 Re., 101 KR*			Ronney Jenkins at New England, Oct. 14, 2001 (214 KR)	
265 — Paul	l Lowe vs. Oakland, Nov. 27, 1960 (149 Ru., 96 Re., 20 KR)	213	_	Malcom Floyd at Oakland, Oct. 10, 2010 (213 Re.)	
264 – Keit	h Lincoln at Denver, Oct. 6, 1963 (62 Ru., 73 Re., 122 KR, 7 PR)			LaDainian Tomlinson at Washington, Nov. 27, 2005 (184 Ru., 29 Re.)	
260 — LaD	ainian Tomlinson vs. Oakland, Dec. 28, 2003 (243 ru., 17 re.)			Lance Alworth at Oakland, Oct. 29, 1967 (213 Re.)	
Wes	s Chandler vs. Cincinnati, Dec. 20, 1982 (260 Re.)	211	_	LaDainian Tomlinson at Oakland, Sept. 28, 2003 (187 Ru., 24 Re.)	
250 — Ron	ney Jenkins at Oakland, Nov. 18, 2001 (250 KR)			Dick Post vs. Miami, Nov. 3, 1968 (151 Ru., 49 Re., 11 KR)	
Jam	nes Brooks at Sea., Nov. 16, 1981 (97 Ru., 38 Re., 68 KR, 79 PR)			Lance Alworth vs. Denver, Sept. 11, 1965 (211 Re.)	
248 — Land	ce Alworth at Kansas City, Oct. 20, 1963 (232 Re., 13 KR, 3 PR)	210	_	Lance Alworth at Boston, Nov. 10, 1963 (210 Re.)	
246 — Darr	ren Sproles at Oak. Sept. 14, 2009 (23 Ru., 43 Re., 10 PR, 170 KR)			Keith Lincoln vs. N.Y. Titans, Sept, 16, 1962 (48 Ru., 145 KR, 17 PR)	
	y Anderson vs. K.C., Nov. 2, 1986 (100 Ru., 2 Re., 54 PR, 89 KR)	209	_	Tim Dwight vs. N.Y. Jets, Sept. 19, 2004 (209 KR)	H
244 — Darr	ren Sproles vs. Den., Dec. 28, 2008 (115 Ru., 17 Re., 16 PR, 96 KR)			James Brooks at T.B., Dec. 13, 1981 (50 Ru., 31 Re., 99 KR, 29 PR)	1
And	fre Coleman vs. S.F. (at Miami), Jan. 29, 1995 (244 KR)#	208	_	Andre Coleman at Philadelphia, Sept. 17, 1995 (133 PR, 75 KR)	

243 — Wes Chandler vs. 5a. (at Mielini, Jail. 25, 1595) (244 KR)# 242 — Wes Chandler vs. Seattle, Sept. 15, 1985 (243 Re.) 242 — Lionel James at K.C., Dec. 22, 1985 (43 Ru., 42 Re., 16 PR, 141 KR) 241 — Paul Lowe vs. Denver, Dec. 22, 1963 (183 Ru., 12 Re., 47 KR)

- LaDainian Tomlinson vs. St. Louis, Oct. 29, 2006 (183 Ru., 57 Re.)

- Gary Anderson at K.C., Oct. 19, 1986 (36 Ru., 92 Re., 81 KR, 30 PR) Keith Lincoln at Oakland, Sept. 30, 1962 (166 Ru., 29 Re., 44 KR)

LaDainian Tomlinson vs. N.E., Sept. 29, 2002 (217 Ru., 20 Re.)

LaDainian Tomlinson at Detroit, Dec. 7, 2003 (88 Ru., 148 Re.)
 LaDainian Tomlinson at Detroit, Dec. 7, 2003 (88 Ru., 148 Re.)
 Kenny Bynum at Minnesota, Nov. 28, 1999 (26 Ru., 90 Re., 119 KR)
 Darren Sproles vs. Denver, Oct. 19, 2009 (4 Re., 77 PR, 149 KR)

Dick Post at Buffalo, Oct. 1, 1967 (121 Ru., 20 Re., 67 KR)

207 — LaDainian Tomlinson vs. Minnesota, Nov. 9, 2003 (162 Ru., 45 Re.) Lance Alworth vs. Buffalo, Nov. 26, 1964 (185 Re., 22 PR)

206 — Tim Dwight at Kansas City, Dec. 22, 2002 (63 Re., 73 KR, 70 PR) 205 Sproles vs. Philadelphia, Nov. 15, 2009 (14 Ru., 31 Re., 13 PR, 147 KR)

LaDainian Tomlinson vs. Kansas City, Dec. 17, 2006 (199 Ru., 5 Re.)

Lance Alworth vs. Oakland, Nov. 1, 1964 (203 Re.)

200 ALL-PURPOSE YARD GAMES BY PLAYER

Darren Sproles (12 total, 10 regular season, 2 postseason), LaDainian Tomlinson (12), Lance Alworth (6), James Brooks (6), Keith Lincoln (5 total, 4 regular season, 1 postseason), Lionel James (4), Gary Anderson (3), Andre Coleman (3 total, 2 regular season, 1 postseason), Ronney Jenkins (3), Paul Lowe (3 total, 2 regular season, 1 postseason), Wes Chandler (2), Leslie Duncan (2), Tim Dwight (2), Dick Post (2), Kenny Bynum (1), Malcom Floyd (1), Richard Goodman (1)



200 ALL-PURPOSE YARD GAMES BY SEASON

1985 — Lionel James (4), Wes Chandler (1)

1960	_	Paul Lowe (1 regular season)
		Paul Lowe (1 postseason)
1962	_	Keith Lincoln (2)
1963	_	Lance Alworth (2)
		Keith Lincoln (2 regular season)
		Keith Lincoln (1 postseason)
		Paul Lowe (1)
1964	_	Lance Alworth (2)
1965	_	Lance Alworth (1)
1967	_	Lance Alworth (1), Leslie Duncan
		(1), Dick Post (1)

1968 — Leslie Duncan (1), Dick Post (1)

1981 — James Brooks (3) 1982 — James Brooks (1)

1986	_	Gary Anderson (2)
1988	_	Gary Anderson (1)
1994	_	Andre Coleman (1 postseason)
1995	_	Andre Coleman (1)
1996	_	Andre Coleman (1)
1999	_	Kenny Bynum (1)
2000	_	Ronney Jenkins (1)
2001	_	Ronney Jenkins (2)
2002	_	LaDainian Tomlinson (2), Tim Dwight (1)
2003	_	LaDainian Tomlinson (5)
2004	_	Tim Dwight (1)

1982 - Wes Chandler (1) 1983 - James Brooks (2)

2005	_	LaDainian Tomlinson (2)
2006	_	LaDainian Tomlinson (2)
2007	_	Darren Sproles (1), LaDainian
		Tomlinson (1)
2008	_	Darren Sproles (4 regular season)
		Darren Sproles (1 postseason)
2009	_	Darren Sproles (4)
2010	_	Malcom Floyd (1)
		Darren Sproles (1)
2011	_	Richard Goodman (1)

CHARGERS 10 LONGEST

RUNS FROM SCRIMMAGE

87t	_	Paul Lowe at Dallas Sept. 10, 1961
86t	_	Keith Lincoln at Oakland Sept. 30, 1962
85t	_	LaDainian Tomlinson vs. K.C. Dec. 17, 2006
83t	_	Michael Turner at Indianapolis Dec. 18, 2005
80t	_	Brad Hubbert vs. N.Y. Jets Dec. 24, 1967
76	_	LaDainian Tomlinson vs. Den. Dec. 1, 2002
76t	_	Keith Lincoln at Kansas City Oct. 20, 1963
74t	_	Michael Turner at Denver Oct. 7, 2007
73t	_	LaDainian Tomlinson vs. Minn. Nov. 9, 2003
		Chuck Muncie at Seattle, Nov. 16, 1981
73	_	Michael Turner vs. Tenn., Sept. 17, 2006

PASS COMPLETIONS

991 —	multiplilles to ivial till at Sea. Sept. 10, 1994
91t -	Kemp to Lincoln at Denver Nov. 12, 1961
88t —	Luther to Duckworth vs. Chi. Dec. 3, 1984
85t —	Hadl to Alworth at Boston Oct. 17, 1965
	Rote to Alworth at Denver Oct. 6, 1963
84t —	Hadl to Garrison at N.Y. Jets Oct. 5, 1968
83t —	Leaf to Graham at Denver Nov. 19, 2000
82t —	Rote to Alworth vs. N.Y. Jets Dec. 6, 1964
8lt -	Rivers to Sproles vs. Balt. Sept. 20, 2009
	Fouts to Joiner vs. Houston Oct. 17, 1976

FIELD GOALS

57	_	Nate Kaeding at Tampa Bay Dec. 21, 2008
55	_	N. Kaeding vs. Kansas City Nov. 29, 2009
54	_	Nate Kaeding at Baltimore Oct. 1, 2006
		John Carney at Kansas City Sept. 17, 2000
		John Carney vs. Buffalo Sept. 6, 1998
		John Carney vs. Seattle Nov. 10, 1991
53	_	Nick Novak vs. Denver Nov. 27, 2011

53	_	Nick Novak vs. Denver Nov. 27, 2011
		Nate Kaeding at Atlanta Oct. 17, 2004
		Steve Christie at Buffalo Dec. 15, 2002
		John Carney vs. Seattle Sept. 1, 1996
		John Carney at N.Y. Jets Nov. 24, 1991
		(2) others with 53-yard field goals each

PUNTS

		1 01115
82	_	Paul Maguire vs. Dallas Nov. 19, 1961
73	_	Dennis Partee at Denver Oct. 17, 1971
71	_	Mike Scifres vs. Oakland Nov. 10, 2011
		Mike Scifres at Baltimore Oct. 1, 2006
		Mike Scifres vs. Oakland Dec. 4, 2005
		Maury Buford at Denver Sept. 12, 1982
		John Hadl at Denver Nov. 8, 1964
70	_	Mike Scifres vs. Baltimore Nov. 25, 2007
67	_	Mike Scifres vs. Arizona Oct. 3, 2010

		John Hadl at Denver Nov. 8, 1964
0	_	Mike Scifres vs. Baltimore Nov. 25, 2007
7	_	Mike Scifres vs. Arizona Oct. 3, 2010
		Mike Scifres vs. Indianapolis Jan. 3, 2009
		Mike Scifres at Miami Oct. 5, 2008
		John Kidd vs. Kansas City Oct. 17, 1993
		Ralf Mojsiejenko at Denver Nov. 17, 1985

INTERCEPTION RETURNS

	HAT ENCE! HOW NETONIAS			
103t —	Vencie Glenn vs. Denver Nov. 29, 1987	35t	_	В
102t —	Donald Frank at L.A. Raiders Oct. 31, 1993	21t	_	De
100t —	Leslie Duncan vs. Kansas City Oct. 15, 1967	19	_	Pe
99t —	Shaun Gayle at N.Y. Giants Dec. 23, 1995	5	_	G
	Stanley Richard at Denver Sept. 4, 1994	4	_	W
	Gill Byrd at Kansas City Oct. 4, 1984	3	_	St
83t —	Willie Clark at Oakland Sept. 22, 1996	0s	_	Cá
80t —	Quentin Jammer vs. Denver Oct. 15, 2012	0t	_	Ja

77t - Woodrow Lowe vs. Pitt. Nov. 18, 1979KICKOFF RETURNS

Coy Bacon at Denver Nov. 11, 1973

L05t—	Richard Goodman at Oakland Jan. 1, 2012	7
L03t—	Darren Sproles at Denver Sept. 14, 2008	3
	Keith Lincoln vs. N.Y. Titans Sept. 16, 1962	2
99t —	Micheal Spurlock vs. Oakland Dec. 30, 2012	2
98t —	Andre Coleman vs. S.F. Jan. 29, 1995	2

Gary Anderson at Denver, Nov. 17, 1985

Anthony Miller at L.A. Rams, Nov. 20, 1988

95t —	Nate Lewis vs. New Orleans, Nov. 17, 1991
94t —	Jamie Holland vs. Kansas City Dec. 18, 1988
93t —	Ronney Jenkins at Oakland Nov. 18, 2001
	R. Jenkins vs. New Orleans Sept. 10, 2000

PUNT RETURNS

951 —	Lesile Duricari vs. IV. I. Jets IVOV. 24, 1300
90t —	Darrien Gordon at L.A. Raiders Sept. 25, 1994
38t —	Andre Coleman at Philadelphia Sept. 17, 1995
	Mike Fuller at New Orleans Oct. 9, 1977
35t —	Eric Metcalf at Cincinnati Nov. 2, 1997
34t —	Tim Dwight vs. Washington Sept. 9, 2001
	B 5 11 11 01 11 10 10 10 10

	NOTE STREET VS. INC. V. CITCOID INCV. 10, 1373
33t —	Eric Metcalf vs. Denver Nov. 30, 1997
32t —	Paul Lowe at Boston Oct. 7, 1961
31t —	Darrien Gordon vs. K.C. Sept. 29, 1996
	Lionel James vs. St. Louis, Sept. 20, 1987

FUMBLE RETURNS

Leslie Duncan vs. Buffalo, Sept. 4, 1966

86t —	Eric Weddle vs. Atlanta Nov. 30, 2008
82t —	Donnie Edwards at St. Louis Nov. 10, 2002
8lt —	Vencie Glenn vs. N.Y. Giants Oct. 22, 1989
79t —	Marlon McCree vs. St. Louis Oct. 29, 2006
78t —	Paul Bradford at San. Fran. Nov. 23, 1997
75t —	Keith Browner (25 yds.) lateral to Sam
	Seale (50 yds.) at L.A. Rams Nov. 20, 1988
58t —	Rick Redman vs. Miami Oct. 2, 1966
53 —	Henry Rolling at. L.A. Raiders Oct. 6, 1991
49t —	Rommie Loudd at Oak. (at S.F.) Dec. 4, 1960
45t —	Raylee Johnson at Denver Nov. 11, 2001

		BLOCKED PUNT RETURNS
35t	_	Bob Zeman at Boston Oct. 7, 1961
21t	_	Derrie Nelson vs. Dallas Nov. 13, 1983
19	_	Pete Lazetich vs. Denver Sept. 24, 1972
5	_	Gene Selawski at Oak. (at S.F.) Oct. 22, 1961
4	_	Wayne Davis at Denver Nov. 17, 1985
3	_	Steve Heiden at Carolina Dec. 17, 2000
0s	_	Carlos Polk at Arizona Sept. 22, 2002
Ot	_	Jacob Hester at Kansas City Oct. 25, 2009
		Darryll Lewis vs. Indianapolis Sept. 26, 1999
Ω	_	Corey Lynch at Oakland Sent 10, 2012

BLOCKED FIELD GOAL RETURNS

72t	_	Leslie Duncan vs. Denver Nov. 23, 1967
35	_	Tom Day vs. Kansas City Oct. 15, 1967
		Jim Tolbert vs. St. Louis Nov. 15, 1971
27	_	Kenny Graham at Kansas City Nov. 15, 1964
25	_	Jeff Staggs vs. Houston, Oct. 25, 1970

MISSED FIELD GOAL RETURNS

109t— Antonio Cromartie at Minnesota, Nov. 4, 2007 (NFL Record)

OPPONENT 10 LONGEST

RUNS FROM SCRIMMAGE

- 89t Kenny King (at Oakland) Oct. 12, 1980
- 81 Billy Sims (Detroit) Sept. 30, 1984
- 77 Napoleon Kaufman (at Oak.) Sept. 22, 1996 74t — Jack Spikes (at Dallas Texans) Sept. 10, 1961
- 71t Corey Dillon (at Cincinnati) Nov. 2, 1997
- 69t Herman Heard (at K.C.) Oct. 14, 1984
- 68 Henry Bell (at Denver) Oct. 16, 1960 66t - Zack Crockett (Indianapolis) Dec. 31, 1995
- 64t Adrian Peterson (at Minnesota) Nov. 4, 2007
- 64 Clem Daniels (Oakland), Nov. 13, 1966

PASS COMPLETIONS

- 99t Green to Boerigter (at K.C.) Dec. 22, 2002 98t - Lee to Dewveall (at Houston) Nov. 25, 1962
- 96t Montana to Rice (San Fran.) Nov. 27, 1988 93t - Morton to Watson (at Denver) Sept. 27, 1981
- DeBerg to Birden (at K.C.) Nov. 18. 1990 Davidson to Dorsey (Oakland) Dec. 2, 1962
- 89t O'Donnell to Stone (at Pit.) Sept. 1, 1991Namath to Maynard (N.Y. Jets) Nov. 24, 1968 Tripacko to Frazier (at Denver) Nov. 12, 1961
- Campbell to Kelly (Washington) Jan. 3, 2010 (4) other completions of 84t yards

INTERCEPTION RETURNS

- 102t Louis Breeden (Cincinnati) Nov. 8, 1981 99t - Kevin Ross (Kansas City) Sept. 6, 1992
- 96t Ray Griffin (at Cincinnati) Nov. 11, 1979
- 91t Fred Williamson (at Oakland) Sept. 30, 1962 90t - Leroy Butler (at Green Bay) Sept. 15, 1996 Deion Sanders (San Fran.) Dec. 11, 1994
- 87t Mark McMillian (Kansas City) Dec. 14, 1997
- 83t Leonard Johnson (at T.B.) Nov. 11, 2012 81 — Paul Krause (at Minnesota) Nov. 23, 1975

Rolland Lawrence (Atlanta) Oct. 21, 1973 **FUMBLE RETURNS**

- A.J. Duhe (Miami) Oct. 15, 1978
- 65t Tony Carter (Denver) Oct. 15, 2012
- 64t Tyvon Branch (at Oakland) Oct. 10, 2010 | 5t Hiram Eugene (at Oakland) Oct. 10, 2010

- Joey Browner (at Minnesota) Sept. 2, 1984 63 — Rob Ninkovich (New England) Oct. 24, 2010
- 62 Carlton Gray (at Seattle) Oct. 27, 1996
- 59t George Atkinson (at Oakland) Nov. 25, 1973 55t — Robert Lyles (at Houston) Dec. 6, 1987
- 54t Mike Montgomery (Dallas) Nov. 5, 1972 52 — Ray Abruzzese (N.Y. Jets) Dec. 4, 1965

KICKOFF RETURNS

- 104t Ira Mathews (at Oakland) Oct. 25, 1979 103t — Percy Harvin (vs. Minnesota) Sept. 11, 2011
- Leon Washington (at Seattle) Sept. 26, 2010 Brian Mitchell (at Washington) Dec. 6, 1998 Leon Washington (at Seattle) Sept. 26, 2010
- Byron Hanspard (Atlanta) Dec. 7, 1997 Will Blackwell (Pittsburgh) Dec. 24, 2000
- Cassius Vaughn (at Denver) Jan. 2, 2011 Tim Brown at (L.A. Raiders) Sept. 4, 1988
- Dante Hall (at Kansas City) Nov. 28, 2004

PUNT RETURNS

- 94t Dexter McCluster (at K.C.) Sept. 13, 2010
- 92t Rick Upchurch (at Denver) Oct. 3, 1976 Tamarick Vanover (at K.C.) Oct. 9, 1995
- 82t George Atkinson (at Oakland) Oct. 13, 1968
- 82 Ray Buchanan (at Indianapolis) Nov. 3, 1996 81 — Dennis Northcutt (Cleveland) Nov. 5, 2006
- 80t Phillip Buchanon (Oakland) Dec. 28, 2003 79t
- Lemar Parrish (Cincinnati) Dec. 6, 1970 Roger Bird (at Oakland) Oct.29, 1967
- Rick Upchurch (at Denver) Sept. 17, 1978

BLOCKED PUNT RETURNS

- 37t Frank Warren (New Orleans) Nov. 17, 1991 29t — Adam Hayward (at T.B.) Nov. 11, 2012
- Randy McClanahan (at Oakland) Sept. 18, 1977 16
- 15 Walt Landers (Green Bay) Sept. 24, 1978 Glen Cadrez (Kansas City) Oct. 13, 2002 14
- Tyrone Braxton (Denver) Oct. 2, 1988

2t — Jerry Robinson (L.A. Raiders) Nov. 20, 1986 Os — Nick Schommer (Tennessee) Oct. 31, 2010 Rock Cartwright (at Oakland) Oct. 10, 2010

BLOCKED FIELD GOAL RETURNS

- Tommy Casanova (at Cincinnati) Sept. 22, 1974
- 65t Matt Ware (at Philadelphia) Oct. 23, 2005 60 - Louis Wright (at Denver) Nov. 17, 1985
- 54t Doug Evans (at Carolina) Dec. 17, 2000
- 42t Ray McElroy (Indianapolis) Oct. 26, 1997
- 28 John Barmlett (Denver) Nov. 27, 1966
 - Charlie West (Minnesota) Dec. 5, 1971 Mike Statton (Buffalo) Oct. 1, 1967
 - Fletcher Smith (Kansas City) Oct. 15, 1967

FIELD GOALS

- 58 Dan Miller (Baltimore Colts) Dec. 26, 1982
- Jason Elam (Denver) Nov. 7, 1999
- Gary Anderson (at Pittsburgh) Nov. 25, 1984
- Neil Rackers (at Cincinnati) Sept. 8, 2002 Jason Elam (Denver) (3x) Last: Dec. 1, 2002 Rian Lindell (Seattle) Dec. 30, 2001 Sebastian Janikowski (Oakland) Oct. 29, 2000 Kevin Butler (Chicago) Nov. 14, 1993 John Kasay (at Seattle) Nov. 10, 1991 Norm Johnson (at Seattle) Oct. 6, 1986 Raul Allegre at (Indianapolis) Nov. 4, 1984

PUNTS

- Dustin Colquitt (at Kansas City) Dec. 2, 2007 - Drew Butler (at Pittsburgh) Dec. 9, 2012
- Greg Montgomery (Houston) Sept. 19, 1993
- Bob Grupp (at Kansas City) Nov. 4, 1979
- Shane Lechler (Oakland) Sept. 28, 2003
- Ryan Plackemeier (at Seattle) Dec. 24, 2006 Chris Gardocki (Indianapolis) Oct. 26, 1997 Bob Scarpitto (at Denver) Oct. 22, 1967 Jerrel Wilson (Kansas City) Sept. 29, 1963
- 71 Ray Guy (at Oakland) Oct. 25, 1979

OPPONENT TOP PERFORMANCES

TEAM RUSHING YARDS (250+)

- 378 at Minnesota Nov. 4, 2007
- 328 at Denver Nov. 28, 1975
- 295 Kansas City Dec. 18, 1966 277 — at Seattle Nov. 22, 1987
- 275 Cleveland Sept. 29, 1985
- 273 at Detroit Oct. 22, 1978 262 - Kansas City Oct. 27, 1974
- 256 New England Oct. 16, 1977
- 255 at Pittsburgh Oct. 31, 1976
- Houston Dec. 4, 1966
- 251 Oakland Dec. 5, 2010 New York Jets Sept. 4, 1983

TEAM RUSHING ATTEMPTS (50+)

- 61 at Chicago Oct. 25, 1981
- 60 at Denver Nov. 30, 1975 59 — at Oakland Sept. 18, 1977
- 56 at Seattle Sept. 18, 1983
- at Houston Sept. 28, 1975
- at Denver Oct. 17, 1971
- at Seattle Nov. 22, 1987
- 53 Kansas City Nov. 12, 1978
- Oakland Dec. 5, 2010
- at Pittsburgh Oct. 31, 1976
- 51 Denver Nov. 27, 2011 New York Jets Sept. 4, 1983

TOTAL NET YARDS (500+)

- 614 at St. Louis Oct. 1, 2000 (163 R & 451 P)
- 591 Seattle Dec. 29, 2002 (163 R & 428 P) 545 - Cincinnati Nov. 12, 2006 (128 R & 417 P)
- 537 Kansas City Dec. 11. 1983 (131 R & 406 P) 536 $-\;$ at Denver Nov. 19, 2000 (93 R & 443 P)

- 528 at Minnesota Nov. 4, 2007 (378 R & 150 P) 526 — Minnesota Oct. 11, 1981 (93 R & 444 P)
- 524 at St. Louis Nov. 10, 2002 (71 R & 453 P)
- 522 Denver Nov. 29, 1987 (175 R & 347 P)
- 520 at Oakland Jan. 1, 2012 (103 R & 417 P)
- 512 at Seattle Oct. 6, 1986 (218 R & 294 P)
- 510 N.Y. Titans Nov. 24, 1968 (142 R & 368 P)
- 506 at K.C. Oct. 14, 1984 (146 R & 360 P)
- 504 at N.E. Sept. 18, 2011 (94 R & 410 P)

INDIVIDUAL RUSHING YARDS (145+)

- 296 Adrian Peterson (at Min.) Nov. 4, 2007
- 181 Priest Holmes (Kansas City) Nov. 4, 2001 178 — Terrell Davis (Denver) Nov. 30, 1997
- 178 Hoyle Granger (Houston) Dec. 4, 1966
- 176 Terrell Davis (at Denver) Nov. 19, 1995 169 — Fric Dickerson (Indianapolis) Oct. 23, 1988.
- Curt Warner (Seattle) Sept. 15, 1985
- 165 Rashard Mendenhall (at Pit.) Oct. 4, 2009 162 - Priest Holmes (Kansas City) Nov. 30, 2003
- 161 Mike Garrett (Kansas City) Dec. 18, 1966 159 - Clinton Portis (Denver) Dec. 1, 2002
- 157 Michael Bush (Oakland) Nov. 10, 2011 146 - Willie Parker (at Pittsburgh) Jan. 11, 2009

Woody Green (Kansas City) Oct. 27, 1974

INDIVIDUAL RUSHING ATTEMPTS (35+)

- Walter Payton (at Chicago) Oct. 25, 1981
- Eric Dickerson (at Indianapolis) Nov. 8, 1987

TEAM PASSING YARDS - GROSS (400+)

- 465 at St. Louis Oct. 1, 2000
- 462 at Denver Nov. 19, 2000 457 - St. Louis Sept. 20, 1987

- 453 at St. Louis Nov. 10, 2002
- 450 vs. Philadelphia Nov. 15, 2009
- 449 Seattle Dec. 29, 2002
- 444 Minnesota Oct. 11, 1981
- 440 at Cincinnati Nov. 12, 2006 424 — at Los Angeles Raiders Oct. 31, 1993
- 423 at New England Sept. 18, 2011
- 417 at Oakland Jan. 1, 2012
- 416 Cincinnati Dec. 20, 1982
- 411 Kansas City Dec. 11, 1983 404 - Indianapolis Sept. 26, 1999
- 402 at Indianapolis Jan. 13, 2008

TEAM PASS COMPLETIONS (35+)

- Cincinnati Dec. 20, 1982 39 - Tennessee Oct. 3, 2004
- 37 - Kansas City Oct. 9, 1994 Tampa Bay Dec. 12, 2004
- Jacksonville Oct. 10, 2004 Seattle Dec. 29, 2002 at St. Louis Nov. 10, 2002
- New England Sept. 29, 2002 at Denver Nov. 19, 2000 at Denver Sept. 4, 1994
- 35 Philadelphia Nov. 15, 2009 at Denver Sept. 14, 2008 at Philadelphia Oct. 23, 2005 at Oakland Oct. 20, 2002

TEAM PASSING ATTEMPTS (50+)

- St. Louis Sept. 20, 1987
- Tennessee Oct. 3, 2004 58
- at Denver Nov 19 2000 57 — at Cleveland Sept. 7, 1981

Continued next page

Opponent Top Performances, cont.

- Philadelphia Nov. 15, 2009 Indianapolis Nov. 11, 2007 Cincinnati Dec. 20, 1982
- 55 Kansas City Oct. 9, 1994
- 54 at Philadelphia Oct. 23, 2005 Jacksonville Oct. 10, 2004 at New England Oct. 14, 2001 Indianapolis Sept. 26, 1999 at Pittsburgh Jan. 15, 1995
- 53 Kansas City Jan. 2, 2005 Seattle Dec. 29, 2002 New England Sept. 29, 2002
- 51 at New York Giants Oct. 2, 1983 New York Jets Sept. 28, 1969
- 50 at Denver Sept. 14, 2008 Tampa Bay Dec. 12, 2004 at Buffalo Oct. 15, 2000 (OT) at Denver Nov. 17, 1985

INDIVIDUAL PASSING YARDS (400+)

- Gus Frerotte (at Denver) Nov. 19, 2000
- 457 Neil Lomax (St. Louis) Sept. 20, 1987 453 - Marc Bulger (at St. Louis) Nov. 10, 2002
- 450 Donovan McNabb (Phi.) Nov. 15, 2009
- 449 Matt Hasselbeck (Seattle) Dec. 29, 2002
- 444 Tommy Kramer (Minnesota) Oct. 11, 1981
- 440 Carson Palmer (at Cincinnati) Nov. 12, 2006
- 424 Jeff Hostetler (at L.A. Raiders) Oct. 31, 1993
- 423 Tom Brady (at New England) Sept. 18, 2011
- 417 Carson Palmer (at Oakland) Jan. 1, 2012
- 416 Ken Anderson (Cincinnati) Dec. 20, 1982 411 — Bill Kenney (Kansas City) Dec. 11, 1983
- 404 Peyton Manning (Ind.) Sept. 26, 1999
- 402 Peyton Manning (at Ind.) Jan. 13, 2008

INDIVIDUAL PASSING ATTEMPTS (50+)

- 61 Neil Lomax (St. Louis) Sept. 20, 1987
- 58 Billy Volek (Tennessee) Oct. 3, 2004 Gus Frerotte (at Denver) Nov. 19, 2000
- 57 Brian Sipe (at Cleveland) Sept. 7, 1981
- Peyton Manning (Ind.) Nov. 11, 2007 56
- Ken Anderson (Cincinnati) Dec. 20, 1982 Donovan McNabb (Phi.) Nov. 15, 2009
- Joe Montana (Kansas City) Oct. 9, 1994 Donovan McNabb (at Phi.), Oct. 23, 2005
- Byron Leftwich (Jacksonville), Oct. 10, 2004 Tom Brady (at New England), Oct. 14, 2001 Peyton Manning (Ind.) Sept. 26, 1999 Neil O'Donnell (at Pittsburgh) Jan. 15, 1995
- Trent Green (Kansas City) Jan. 2, 2005 Matt Hasselbeck (Seattle) Dec. 29, 2002 Tom Brady (New England) Sept. 29, 2002
- 51 -Scott Brunner (at N.Y. Giants) Oct. 2, 1983 Joe Namath (New York Jets) Sept. 28, 1969
- Jay Cutler (at Denver) Sept. 14, 2008 Brian Griese (Tampa Bay) Dec. 12, 2004 John Elway (at Denver) Nov. 17, 1985

INDIVIDUAL RECEIVING YARDS (170 YARDS+)

- 309 Stephone Paige (at K.C.) Dec. 22, 1985
- 260 Chad Johnson (at Cincinnati) Nov. 12, 2006 Larry Brunson (at Kansas City) Nov. 10, 1974
- 197 Carlos Carson (Kansas City) Oct. 25, 1987
- 196 Marvin Harrison (Indianapolis) Sept. 26, 1999
- 187 Rod Smith (at Denver) Nov. 19, 2000
- Eddie Brown (Cincinnati) Sept. 16, 1990 Steve Watson (at Denver) Sept. 27, 1981
- Brian Brennan (at Cleveland) Dec. 21, 1986
- 174 Art Monk (Washington) Sept. 21, 1986
- 173 Derrick Alexander (K.C.) Nov. 22, 1998
- Todd Christensen (L.A. Raiders) Nov. 20, 1986
- Terrell Owens (San Francisco) Nov. 17, 2002 Jerry Rice (San Francisco) Nov. 27, 1988
- 170 Eric Moulds (at Buffalo) Oct. 15, 2000 (OT)

INDIVIDUAL TOUCHDOWNS-TOTAL (4+)

Harvey Williams (Oakland) Nov. 16, 1997 Daryl Turner (Seattle) Sept. 22, 1985 Marcus Allen (at L.A. Raiders) Sept. 24, 1984 Frank Jackson (Kansas City) Dec. 13, 1964

INDIVIDUAL RUSHING TOUCHDOWNS (3+)

 Adrian Peterson (at Minnesota) Nov. 4, 2007 Tatum Bell (Denver) Dec. 31, 2005 Bam Morris (Kansas City) Nov. 22, 1998 Gaston Green (at Denver) Sept. 22, 1991 Marcus Allen (at L.A. Raiders) Oct. 28, 1985 Booker Russell (at Oakland) Oct. 25, 1979 Chuck Foreman (at Min.) Nov. 23, 1975 Charlie Evans (at N.Y. Giants) Nov. 7, 1971

INDIVIDUAL TOUCHDOWN PASSES (4+)

- Steve Young (San Francisco), Jan. 29, 1995 Gus Frerotte (at Denver), Nov. 19, 2000 Elvis Grbac (at Kansas City), Sept. 17, 2000 Dave Kreig (Seattle), Sept 15, 1985 Marc Wilson (L.A. Raiders), Oct. 12, 1984
- Aaron Rodgers (Green Bay), Nov. 6, 2011 Carson Palmer (at Cincinnati), Dec. 26, 2010 Brett Favre (Green Bay), Dec. 14, 2003 Jon Kitna (Cincinnati), Nov. 23, 2003 Daunte Culpepper (Minnesota), Nov. 9, 2003 Jay Cutler (at Denver), Sept. 14, 2008 Marc Bulger (at St. Louis), Nov. 10, 2002 Rich Gannon (at Oakland), Nov. 18, 2001 Kurt Warner (at St. Louis), Oct. 1, 2000 Jeff George (at Minnesota), Nov. 28, 1999 Rich Gannon (at Oakland), Nov. 14, 1999 John Elway (Denver), Nov. 29, 1998 John Elway (at Denver), Dec. 21, 1997 Drew Bledsoe (at N.E.) Aug. 31, 1997 Dave Kreig (Seattle) Dec. 14, 1986 Mark Malone (at Pittsburgh) Nov. 24, 1984 Bill Kenney (Kansas City) Dec. 11, 1983 Tommy Kramer (Minnesota) Oct. 11, 1981 Craig Morton (at Denver) Sept. 27, 1981 Jim Zorn (at Seattle) Nov. 27, 1977 Len Dawson (Kansas City) Dec. 13, 1964

INDIVIDUAL TOUCHDOWN RECEPTIONS (3+)

- Jerry Rice (San Francisco) Jan. 29, 1995 Darryl Turner (Seattle) Sept. 22, 1985 Frank Jackson (Kansas City) Dec. 13, 1964
- Plaxico Burress (at N.Y. Jets) Oct. 23, 2011 Chad Johnson (Cincinnati) Nov. 23, 2003 Shannon Sharpe (Denver) Nov. 16, 2003 Isaac Bruce (at St. Louis) Nov. 10, 2002 Jerry Rice (at Oakland) Nov. 18, 2001 Sylvester Morris (at K.C.) Sept. 17, 2000 John Stallworth (at Pit.) Nov. 24, 1984 Steve Largent (Seattle) Oct. 29, 1984 Todd Christensen (L.A. Raiders) Dec. 1, 1983 Gene Washington (at S.F.) Sept. 17, 1972 Don Maynard (N.Y. Jets) Dec. 24, 1967 Art Powell (at L.A. Raiders) Dec. 8, 1963

TEAM SACKS (6+)

- Green Bay Sept. 24, 1978 at Washington Sept. 16, 1973 Kansas City Dec. 8, 1968
- at St. Louis Oct. 17, 2010 Kansas City Dec. 14, 1997 Carolina Sept. 14, 1997 at L.A. Raiders Oct. 18, 1987 at Oakland Raiders Oct. 12, 1980
- Oakland Nov. 10, 2011 Denver Dec. 31, 2005 Miami Oct. 27, 2003 Pittsburgh Dec. 24, 2000 Kansas City Nov. 26, 2000 at Kansas City Sept. 17, 2000 Philadelphia Oct. 18, 1998 at Cincinnati Nov. 2, 1997 Dallas Oct. 15, 1995 at Kansas City Nov. 8, 1992 at L.A. Raiders Oct. 28, 1985 Cleveland Sept. 29, 1985 Los Angeles Raiders Dec. 1, 1983

2013 MEDIA GUIDE

INDIVIDUAL SACKS (4+)

4.5 - Hugh Douglas (Philadelphia) Oct. 18, 1998 - Kamerion Wimbley (Oak.) Nov. 10, 2011 Derrick Thomas (at K.C.) Nov. 8. 1992 Al Baker (at Detroit) Oct. 22, 1978 Wilbur Young (Kansas City) Oct. 19, 1975 Ron Carpenter (Cincinnati) Sept. 30, 1973 Lionel Aldrige (Green Bay) Oct. 12, 1970

INDIVIDUAL INTERCEPTIONS (3+)

- Kwamie Lassiter (at Arizona) Dec. 27, 1998 Joe Lavender (at Washington) Dec. 7, 1980 Vernon Perry (Houston) Dec. 29, 1979 Willie Buchanon (G.B.) Sept. 24, 1978 Bobby Ply (at Dallas) Dec. 16, 1962
- Darryl Williams (at Seattle) Sept. 21, 1997 Lloyd Burruss (at Kansas City) Oct. 19, 1986 Kenny Easley (Seattle) Oct. 29, 1984 Marc Murphy (Washington) Oct. 31, 1983 Steve Foley (at Denver) Sept. 27, 1981 Joe Lavender (at Washington) Dec. 7, 1980 David Grayson (Oakland) Oct. 26, 1969 David Grayson (at Oakland), Oct. 29, 1967

TOTAL FIRST DOWNS (30+)

- 34 at Denver Sept. 14, 2008 Seattle Dec. 29, 2002 at Denver Nov. 19, 2000 at Seattle Nov. 22, 1987
- Cincinnati Nov. 23, 2003
- at Pittsburgh Oct. 4, 2009 at Cincinnati Sept. 22, 1985
- 31 Denver Nov. 29, 1987
- 30 at Indianapolis Dec. 26, 2004 at New England Oct. 14, 2001 at Denver Sept. 4, 1994 Seattle Sept. 15, 1985

TIME OF POSSESSION (40:00)

- 48:50- at Chicago Oct. 25, 1981 (OT)
- 44:11- at Denver Nov. 16, 2003 41:52- at Dallas Oct. 26, 1980
- 41:48- L.A. Raiders Nov. 21, 1993
- 41:35- at Seattle Nov. 22, 1987
- 41:19- Denver Nov. 29, 1987
- 40:20- at Pittsburgh Oct. 4, 2009
- 40:02- Kansas City Nov. 12, 1978 (OT)

INDIVIDUAL POSTSEASON RECORDS

SCORING

Most Points, Career

- 42 Nate Kaeding, 2004-09
- 37 Rolf Benirschke, 1977-86
- 30 John Carney, 1990-00

Most Points, Game

- 12 (7x) Last: Darren Sproles vs. Ind. Jan. 3, 2009
- 11 Rolf Benirschke at Miami Ian. 2, 1982
- 10 Ben Agajanian at Houston Jan. 1, 1961

TOUCHDOWNS

Most, Career

- 4 Darren Sproles, 2005-09 LaDainian Tomlinson, 2001-09 Kellen Winslow, 1979-87 Charlie Joiner, 1976-86
- 3 (3x) Last: Vincent Jackson, 2005-09
- 2 (4x) Last: Natrone Means, 1993-95, 98-99

Most, Game

- (6x) Last: Darren Sproles vs. Ind. Jan. 3, 2009
- 1 (45x) Last: P. Rivers vs. N.Y. Jets, Jan. 17, 2010

POINTS AFTER TOUCHDOWN

Most. Career

- 18 Nate Kaeding, 2004-09 Rolf Benirschke, 1977-86
- 9 John Carney, 1990-00
- 6 George Blair, 1961-64

Most, Game

- 6 George Blair vs. Boston Jan. 5, 1964
- Rolf Benirschke at Miami, Ian. 2, 1982
- Nate Kaeding at Indianapolis Jan. 13, 2008 Rolf Benirschke at Pittsburgh Jan. 9, 1983

Most Two-Point Conversions, Game

1 Alfred Pupunu vs. San Fran. Jan. 29, 1995 Mark Seay vs. San Francisco Jan. 29, 1995

FIELD GOALS

Most. Career

- 8 Nate Kaeding, 2004-09
- John Carney, 1990-00 Rolf Benirschke, 1977-86
- 3 Ben Agajanian, 1960-61, 1964

Most. Game

- 4 Nate Kaeding at New England Jan. 20, 2008
- Ben Agajanian vs. Houston Jan. 1, 1961
- 2 (5x), Last: John Carney vs. Ind. Dec. 31, 1995

Longest

- 54 John Carney vs. Indianapolis Dec. 31, 1995
- 42 Nate Kaeding at Pittsburgh Jan. 11, 2009
- 40 Nate Kaeding at New England Jan. 20, 2008

RUSHING

Most Attempts, Career

- 111 Chuck Muncie, 1980-84
- 96 LaDainian Tomlinson, 2001-09
- 63 Natrone Means, 1993-95, 1998-99

Most Attempts, Game

- 26 LaDainian Tomlinson vs. N.Y. Jets Jan. 8, 2005
- 25 Chuck Muncie at Pittsburgh Jan. 9, 1983
- Natrone Means vs. Miami Jan. 8, 1995 Chuck Muncie at Miami Jan. 2, 1982 (OT)

Most Yardage. Career

- 510 Chuck Muncie, 1980-84
- 380 Paul Lowe, 1960-68
- 327 LaDainian Tomlinson, 2001-09

Most Yardage, Game

- 206 Keith Lincoln vs. Boston Jan. 5, 1964
- 165 Paul Lowe at Houston Jan. 1, 1961
- 139 Natrone Means vs. Miami, Ian. 8, 1994

Longest Run

- 67t Keith Lincoln vs. Boston Jan. 5, 1964
- 58t Paul Lowe vs. Boston Jan. 5, 1964 56t Keith Lincoln vs. Boston Jan. 5, 1964

Most Touchdowns, Career

- 4 LaDainian Tomlinson, 2001-09
- 3 Chuck Muncie, 1980-84
- 2 (3x) Last: Darren Sproles, 2005-09

Most Touchdowns, Game

- 2 Darren Sproles vs. Indianapolis Jan. 3, 2009 LaDainian Tomlinson vs. N.E. Jan. 14, 2007
- 1 (20x), Last: P. Rivers vs. N.Y. Jets, Jan. 17, 2010

PASSING

Most Attempts, Career 286 Dan Fouts 1973-87

- 232 Philip Rivers 2004-09
- 228 Stan Humphries 1992-97

Most Completions, Career

- 159 Dan Fouts, 1973-1987
- 134 Philip Rivers, 2004-09
- 118 Stan Humphries, 1992-97

Most Attempts, Game

- 53 Dan Fouts at Miami Jan. 2, 1982 (OT)
- Stan Humphries vs. San Fran. Jan. 29, 1995
- Stan Humphries vs. Ind. Dec. 31, 1995 Dan Fouts vs. Houston Dec. 29, 1979

Most Completions, Game

- 33 Dan Fouts at Miami Ian. 2, 1982 (OT)
- 31 Drew Brees vs. N.Y. Jets Jan. 8, 2005
- 28 Stan Humphries vs. Miami Jan. 8, 1995

Pass Rating, Career (minimum 40 att.)

- 101.2 Drew Brees, 2001-04
- 78.2 Philip Rivers, 2004-09 76.3 Tobin Rote, 1963-64

Pass Rating, Game (minimum 10 att.)

- 145.3 Tobin Rote vs. Boston Jan. 5, 1964
- 133.2 Philip Rivers at Indianapolis Jan. 13, 2008 132.1 John Hadl vs. Boston Jan. 5, 1964

Completion Pct., Career (minimum 40 att.)

- .738 Drew Brees, 2001-04
- .578 Philip Rivers, 2004-09
- .556 Dan Fouts, 1973-87

Completion Pct., Game (minimum 10 att.)

- .738 Drew Brees vs. N.Y. Jets, Jan. 8, 2005
- .737 Philip Rivers at Indianapolis, Jan. 13, 2008
- .675 Philip Rivers vs. N.Y. Jets, Jan. 17, 2010

Most Yardage, Career

- 2,125 Dan Fouts, 1973-87
- 1,820 Philip Rivers, 2004-09
- 1,347 Stan Humphries, 1992-97

Most Yardage, Game

- 433 Dan Fouts at Miami Jan. 2, 1982 (OT)
- 336 Dan Fouts vs. Oakland Jan. 11, 1981
- 333 Dan Fouts at Pittsburgh Jan. 9, 1983

Longest Completion

- 62t Philip Rivers at Pittsburgh, Jan. 11, 2009
- 58 Philip Rivers vs. New England Jan. 14, 2007 56t Philip Rivers at Indianapolis Jan. 13, 2008

Most Touchdowns, Career

- 12 Dan Fouts, 1973-87
- 8 Philip Rivers, 2004-09
- 6 Stan Humphries, 1992-97

Most Touchdowns, Game

- (4x) Last: Philip Rivers at Pit. Jan. 11, 2009
- (5x) Last: D. Brees vs. N.Y. Jets Jan. 8, 2005
- (8x) Last: P. Rivers vs. N.Y. Jets, Jan. 17, 2010

Most Interceptions, Career

- 16 Dan Fouts, 1973-87
- 13 Stan Humphries, 1992-97
- 9 Philip Rivers, 2004-09

Most Interceptions, Game

- Dan Fouts at Miami Jan. 16, 1983
- Dan Fouts vs. Houston Dec. 29, 1979
- (3x) Last: S. Humphries vs. Ind. Dec. 31, 1995 2 (1x) Last: P. Rivers vs. N.Y. Jets, Jan. 17, 2010

Lowest Pct. Interceptions, Career

- .024 Drew Brees, 2001-04
- .039 Philip Rivers, 2004-09
- .049 Tobin Rote, 1963-64

PASS RECEIVING

- Most Receptions, Career 39 Antonio Gates, 2003-09 Ronnie Harmon, 1990-95
- 30 Charlie Joiner, 1976-86

29 Vincent Jackson, 2005-09

- Most Receptions, Game 13 Kellen Winslow at Miami Jan. 2, 1982 (OT)
 - 10 Ronnie Harmon vs. Ind. Dec. 31, 1995 9 (4x) Last: Eric Parker vs. N.Y. Jets Jan. 8, 2005

2013 MEDIA GUIDE | 159

Most Yardage, Career

- 539 Charlie Joiner, 1976-86
- 503 Vincent Jackson, 2005-09
- 449 Antonio Gates, 2003-09

Most Yardage, Game

- 166 Kellen Winslow at Miami Jan. 2, 1982 (OT)
- Ronnie Harmon vs. Ind. Dec. 31, 1995
- 130 Charlie Joiner vs. Oakland Jan. 11, 1981

Most Touchdowns, Career

- 4 Kellen Winslow, 1979-87
- Charlie Joiner, 1976-86
- Vincent Jackson, 2005-09

2 (4x) Last: Darren Sproles, 2005-09 Most Touchdowns, Game

- (3x) Last: Kellen Winslow at Pit. Jan. 9, 1983
- 1 (26x) Last: Kris Wilson vs. N.Y. Jets Jan. 17, 2010

INTERCEPTIONS BY

Most Interceptions, Career

- 3 Drayton Florence, 2003-07
 - Glen Edwards, 1978-81
- (5x) Last: Quentin Jammer, 2002-09
- (16x) Last: Eric Weddle, 2007-09

Most Interceptions, Game

- (4x) Last: Glen Edwards vs. Buffalo, Jan. 3, 1981
- 1 (24x) Last: Q. Jammer vs. N.Y. Jets Jan. 17, 2010

- Most Yardage, Career 62 Glen Edwards, 1978-81
- Bud Whitehead, 1961-68
- 40 Darren Carrington, 1991-94

Most Yardage, Game

- Bud Whitehead vs. Houston Dec. 24, 1961
- Darren Carrington vs. Kansas City Jan. 12, 1993
- Bruce Laird vs. Pittsburgh Jan. 9, 1983 Glen Edwards vs. Miami Jan. 2, 1982

PUNTING

- Most Punts, Career
- 42 Mike Scifres, 2003-09 13 John Kidd, 1990-94

11 Bryan Wagner, 1994

- Most Punts, Game Mike Scifres vs. New England Jan. 14, 2007
 - John Kidd at Miami Jan. 10, 1993
 - (5x) Last: Mike Scifres vs. N.Y. Jets Jan. 17, 2010 (4x) Last: Mike Scifres at N.E. Jan. 20, 2008

- Most Yardage, Career 1,864 Mike Scifres, 2003-09
- 589 John Kidd, 1990-94

474 Bryan Wagner, 1994

- Most Yardage, Game 324 John Kidd at Miami Jan. 10, 1993
- 316 Mike Scifres vs. Indianapolis Jan. 3, 2009

297 Mike Scifres vs. New York Jets Jan. 17, 2010

- Average Yardage, Career (minimum 4 punts)
- 45.3 John Kidd, 1990-94

44.4 Mike Scifres, 2003-09 43.9 John Hadl, 1962-72

- Average Yardage, Game (minimum 2 punts) 59.0 Mike Scifres at Indianapolis Jan. 13, 2008
- 54.5 Darren Bennett vs. Indianapolis Dec. 31, 1995

52.7 Mike Scifres vs. Indianapolis, Jan. 3, 2009

PUNT RETURNS

- Most Returns, Career
 - 12 Darren Sproles, 2005-09
 - 8 Mike Fuller, 1975-80

Eric Parker, 2002-06

- Most Returns, Game
 - 5 Eric Parker vs. New England Jan. 14, 2007 Nate Lewis at Miami Jan. 10, 1993
 - 3 (6x) Last: Darren Sproles vs. Ind. Jan. 3, 2009

Most Yardage, Career 107 Darren Sproles, 2005-09

- 99 Mike Fuller, 1975-80 63 Wes Chandler, 1981-87
- Most Yardage, Game 72 Darren Sproles vs. Indianapolis Jan. 3, 2009
- 56t Wes Chandler at Miami Jan. 2, 1982 (OT)

Mike Fuller vs. Oakland Jan. 11, 1981 Most Touchdowns, Career

1 Wes Chandler, 1981-87

5 (3x) Last: Darren Sproles at Pit. Jan. 11, 2009

Most Yardage, Career

537 Darren Sproles, 2005-09

483 Andre Coleman, 1994-96

276 James Brooks, 1981-83

Most Yardage, Game

242 Andre Coleman vs. San Fran. Jan. 29, 1995

2013 MEDIA GUIDE

164 Darren Sproles at Pittsburgh Jan. 11, 2009 147 Leslie Duncan at Buffalo Dec. 26, 1964

Most Touchdowns, Career

1 Andre Coleman, 1994-96

TEAM POSTSEASON RECORDS

POINTS SCORED

Most, Quarter

24 at Miami Jan. 2, 1982 (1Q)

21 vs. Boston Jan. 5, 1964 (1Q)

14 (5x) Last: at Pittsburgh Jan. 11, 2009 (4Q)

Most, Quarter, Opponent

21 at Miami Jan. 10, 1993 (2Q) Oakland Jan. 11, 1981 (1Q)

20 at Miami Jan. 16, 1983 (2Q)

17 at Miami Jan. 2, 1982 (2Q)

Most, Quarter, Both Teams

33 at Miami Jan. 16, 1983 (2Q)

28 (4x) Last: at Pittsburgh, Jan. 11, 2009 (4Q)

24 at Miami Jan. 2, 1982 (1Q)

Most. Game

51 vs. Boston Jan. 5, 1964

41 at Miami Jan. 2, 1982 (OT)

31 at Pittsburgh Jan. 9, 1983

Most, Game, Opponent

49 San Francisco Jan. 29, 1995

38 at Miami Jan. 2, 1982 (OT)

35 (2x) Last: at Pittsburgh Jan. 11, 2009

Most. Game. Both Teams

79 at Miami Jan. 2, 1982 (OT)

vs. San Francisco Jan. 29, 1995

61 (2x) Last: vs. Oakland, Jan. 11, 1981

Fewest. Game

0 at Miami Jan. 10, 1993

vs. Buffalo Dec. 26, 1965 vs. Houston Dec. 24, 1961

(2x) Last: at Cincinnati, Jan. 10, 1982

Fewest, Game, Opponent

0 vs. Kansas City Jan. 2, 1993

vs. Tennessee Jan. 6, 2008

10 (2x) Last: Boston Jan. 5, 1964

Fewest, Game, Both Teams

13 vs. Houston Dec. 24, 1961

17 vs. Kansas City Jan. 2, 1993

(2x) Last: vs. Tennessee Jan. 6, 2008

TOUCHDOWNS

Most, Game

vs. Boston Jan. 5, 1964

at Miami Jan. 2, 1982 (OT)

(2x) Last: at Indianapolis Jan. 13, 2008

Most, Game, Opponent

San Francisco Jan. 29, 1995

(3x) Last: at Pittsburgh Jan. 11, 2009

(4x) Last: at Miami Jan. 10, 1993

Most, Game, Both Teams

10 vs. San Francisco Jan. 29, 1995 at Miami Jan. 2, 1982 (OT)

(3x) Last: at Pittsburgh Jan. 11, 2009

(3x) Last at Indianapolis Ian 13 2008

POINTS AFTER TOUCHDOWN

Most, Game

6 vs. Boston Jan. 5, 1964

at Miami Jan. 2, 1982 (OT)

(2x) Last: at Indianapolis Jan. 13, 2008

Most, Game, Opponent

vs. San Francisco Jan. 29, 1995

(3x) Last: at Pittsburgh Jan. 11, 2009

(4x) Last: at Miami Jan. 10, 1993

Most, Game, Both Teams

10 vs. San Francisco Jan. 29, 1995 at Miami Jan. 2, 1982 (OT)

(2x) Last: at Pittsburgh Jan. 11, 2009

(4x) Last: at Indianapolis Jan. 13, 2008

Most Two-Point Conversions, Game

2 vs. San Francisco, Jan. 29, 1995

FIFI D GOALS

Most, Game

3 at Houston, Jan. 1, 1961

(5x) Last: vs. Indianapolis Dec. 31, 1995

1 (9x) Last: at Pittsburgh Jan. 11, 2009

Most, Game, Opponent

at New England Jan. 20, 2008

(2x) Last: New England Jan. 14, 2007

(6x) Last: vs. New York Jets Jan. 8, 2005

Most, Game, Both Teams

(3x) Last: at New England Jan. 20, 2008

(6x) Last: vs. Tennessee Jan. 6, 2008

(9x) Last: vs. Indianapolis Jan. 3, 2009

FIRST DOWNS

Most. Game

33 at Miami Jan. 2, 1982 (OT)

29 at Pittsburgh Jan. 9, 1983

28 vs. Miami Jan. 8, 1995

Most, Game, Opponents

29 at Miami Jan. 16, 1983

28 vs. San Francisco Jan. 29, 1995

26 at Pittsburgh Jan. 9, 1983

Most, Game, Both Teams

58 at Miami Jan. 2, 1982 (OT)

55 at Pittsburgh Jan. 9, 1983

at Indianapolis Jan. 13, 2008

Fewest, Game

10 at Miami Jan. 10, 1993

12 vs. Buffalo Dec. 26, 1965

13 at Pittsburgh Jan. 15, 1995

Fewest, Game, Opponents

14 (3x) Last: vs. New York Jets Jan. 17, 2010

(2x) Last: Tennessee Jan. 6, 2008

17 (5x) Last: vs. Indianapolis Jan. 3, 2009

Fewest, Game, Both Teams

26 Buffalo Dec. 26, 1965

28 at Miami Ian 10 1993

(2x) Last: vs. New York Jets Jan. 17, 2010

FIRST DOWNS, RUSHING

Most, Game

12 New England Jan. 14, 2007

Miami Jan. 8, 1995

(5x) Last: vs. Indianapolis Jan. 3, 2009

10 at Miami Jan. 2, 1982 (OT)

Most, Game, Opponent

15 at Miami Jan. 16, 1983

13 at New England Jan. 20, 2008

12 (2x) Last: at Pittsburgh Jan. 11, 2009

Most, Game, Both Teams

20 at Miami Jan. 16, 1983

(2x) Last: at Cincinnati Jan. 10, 1982

(3x) Last: at New England Jan. 20, 2008 17

Fewest. Game

at Pittsburgh Jan. 11, 2009

vs. New York Jets Jan. 17, 2010

at Miami Jan. 10, 1993

Fewest, Game, Opponent

2 Miami, Jan. 8, 1995

(3x) Last: New England Jan. 14, 2007

(4x) Last: at Indianapolis Jan. 13, 2008

Fewest, Game, Both Teams

8 (3x) Last: vs. New York Jets Jan. 17, 2010

9 vs. Buffalo Dec. 26, 1965 11 vs. Tennessee Jan. 6, 2008

FIRST DOWNS, PASSING

Most, Game

21 at Miami Jan. 2, 1982 (OT)

20 Indianapolis Dec. 31, 1995

19 at Pittsburgh Jan. 9, 1983

Most, Game, Opponent

21 at Indianapolis Jan. 13, 2008 at Miami Jan. 2, 1982 (OT)

at Pittsburgh Jan. 9, 1983

17 (2x) Last: vs. San Francisco Jan. 29, 1995

Most, Game, Both Teams

42 at Miami Jan. 2, 1982

38 at Pittsburgh Jan. 9, 1983 at Indianapolis Jan. 13, 2008

35

Fewest, Game

(5x) Last: at Miami Jan. 10, 1993 (2x) Last: at Pittsburgh Jan. 15, 1995 8

9 (3x) Last: vs. New England Jan. 14, 2007

Fewest, Game, Opponent vs. Houston Dec. 29, 1979

vs. New York Jets Jan. 17, 2010

8 (4x) Last: at Pittsburgh Jan. 11, 2009 Fewest, Game, Both Teams

> 15 at Buffalo Dec. 26, 1964 16 (3x) Last: at Miami Jan. 10, 1993

(2x) Last: vs. Kansas City Jan. 2, 1993

17 **TOTAL NET YARDS GAINED**

Most, Game 601 Boston lan 5 1964

564 at Miami Jan. 2, 1982 (OT)

479 at Pittsburgh Jan. 9, 1983 Most, Game, Opponent

466 at Miami Jan. 2, 1982 (OT)

449 San Francisco Jan. 29, 1995 446 at Indianapols Jan. 13, 2008

Most, Game, Both Teams

1 030 at Miami Ian 2 1982 (OT)

901 at Pittsburgh Jan. 9, 1983

862 Boston Jan. 5, 1964

NET YARDS GAINED RUSHING

Most. Game

309 Boston Jan. 5, 1964

202 Miami Jan. 8, 1995

197 Kansas City Jan. 2, 1993 Most, Game, Opponent

219 at Buffalo Dec. 26, 1964

214 at Miami Jan. 16, 1983

178 Indianapolis Dec. 31, 1995

Most, Game, Both Teams 384 Boston Jan. 5, 1964

343 at Buffalo Dec. 26, 1964

Indiananolis Dec 31 1995 NET YARDS GAINED PASSING

Most, Game

415 at Miami Jan. 2, 1982 (OT) 351 Oakland Jan. 11, 1981


333 at Pittsburgh Jan. 9, 1983 Most, Game, Opponent

Most, Game, Both Teams

402 at Indianapolis Jan. 13, 2008

388 at Miami Jan. 2, 1982 (OT) 349 at Pittsburgh Jan. 15, 1995

803 at Miami Jan. 2, 1982 (OT) 714 at Indianapolis Jan. 13, 2008 658 at Pittsburgh Jan. 9, 1983



YEAR-BY-YEAR STATISTICS

Corey Liuget, the Chargers' first-round pick in the 2011 NFL Draft, led the Bolts' defensive line in tackles, sacks and passes defensed in 2012

Photo: Mike Nowak



(7-9 Overall) Second AFC West - Norv Turner Home (3-5); Away (4-4)

	.,,	, , ,		
Date	W/L	Score	Opponent	Att.
09/10	W	22-14	at Oakland	61,896
09/16	W	38-10	Tennessee	60,804
09/23	L	3-27	Atlanta	61,297
09/30	W	37-20	at Kansas City	69,979
10/07	L	24-31	at New Orleans	73,109
10/15	L	24-35	Denver	68,604
10/28	L	6-7	at Cleveland	65,337
11/01	W	31-13	Kansas City	55,831
11/11	L	24-34	at Tampa Bay	54,813
11/18	L	23-30	at Denver	76,769
11/25	L	13-16, OT	Baltimore	57,882
12/02	L	13-20	Cincinnati	54,980
12/09	W	34-24	at Pittsburgh	61,359
12/16	L	7-31	Carolina	53,832
12/23	W	27-17	at New York Jets	79,088
12/30	W	24-21	Oakland	66,486
† Local 1	Television .	Blackout Lifted		

† Local Television Blackout Lifted		
	San Diego	Opponent
TOTAL FIRST DOWNS	293	316
Rushing	81	85
Passing	184	201
Penalty	28	30
3rd Down: Made/Att	82/217	90/214
3rd Down Pct.	37.8	42.1
4th Down: Made/Att	6/11	4/10
4th Down Pct.	54.5	40.0
POSSESSION AVG.	31:10	28:50
TOTAL NET YARDS	4756	5223
Avg. Per Game	297.3	326.4
Total Plays	988	1012
Avg. Per Play	4.8	5.2
NET YARDS RUSHING	1461	1542
Avg. Per Game	91.3	96.4
Total Rushes	411	406
NET YARDS PASSING	3295	36811
Avg. Per Game	205.9	230.1
Sacked/Yards Lost	49/311	38/244
Gross Yards	3606	3925
Att./Completions	528/338	568/347
Completion Pct.	64.0	61.1
Had Intercepted	15	14
PUNTS/AVERAGE	84/46.6	80/45.4
NET PUNTING AVG.	84/40.6	80/40.2
PENALTIES/YARDS	103/796	102/798
FUMBLES/BALL LOST	24/11	29/14
TOUCHDOWNS	39	42
Rushing	4	10
Passing	26	28
Returns	9	4
S 01	03 03	O/ OT DTC

Chargers Opponents			99 72	100 79	70	81 127	0	350 350
Scoring	TD	RU	PA	RT	PAT	FG	S	PTS.
Novak	0	0	0	0	33/33	18/20	0	87
Alexander	7	0	7	0	0/0	0/0	0	42
Gates	7	0	7	0	0/0	0/0	0	42
Floyd	5	0	5	0	0/0	0/0	0	30
Kaeding TM	0	0	0	0	6/6	7/7	0	27
Battle	4	3	1	0	0/0	0/0	0	24
Rosario	3	0	3	0	0/0	0/0	0	18
Spurlock TM	2	0	0	2	0/0	0/0	0	12
Jammer	2	0	0	2	0/0	0/0	0	12
Meachem	2	0	2	0	0/0	0/0	0	12
Williams	2	0	0	2	0/0	0/0	0	12
Phillips	1	0	0	1	0/0	0/0	1	8
Butler	1	0	0	1	0/0	0/0	0	6
Mathews	1	1	0	0	0/0	0/0	0	6
Royal	1	0	1	0	0/0	0/0	0	6
Weddle	1	0	0	1	0/0	0/0	0	6
Scifres	0	0	0	0	0/0	0/0	0	0
Chargers	39	4	26	9	39/39	25/27	1	350
Opponents	42	10	28	4	39/39	19/21	0	350

2-Pt. Conversions: **Chargers 0-0**, Opponents 1-3

 $\begin{tabular}{l} \textbf{Sacks}: Phillips 9.5, Liuget 7, Reyes 5.5, Barnes 3, Butler 3, English 1.5, Johnson 1.5, Gachkar 1, Garay 1, Gilchrist 1, Ingram 1, Martin 1, Weddle 1, Spikes 0.5, Taylor 0.5,$ **Chargers 38** $, Opponents 49 \end{tabular}$

Passing	Att.	Comp.	Yds.	Comp.%	Yds./Att.	TD
Rivers	527	338	3606	64.1	6.84	26
Alexander	1	0	0	0.0	0.00	0
Chargers	528	338	3606	64.0	6.83	26
Opponents	568	347	3925	61.1	6.91	28

Rushing Mathews Battle R. Brown Brinkley McClain Rivers Royal Weddle Meachem Chargers Opponents	No. 184 95 46 39 14 27 3 2 1 411 406	Yds. 707 311 220 115 42 40 22 10 -6 1461	Avg. 3.8 3.3 4.8 2.9 3.0 1.5 7.3 5.0 -6.0 3.6	Lon, 3. 5. 2. 1. 1. 1. 1. 5. 4.	1 1 2 3 1 0 3 0 7 0 1 0 1 0 6 0
Receiving Floyd Gates R. Brown Mathews Alexander Royal Spurlock TM Battle Meachem Brinkley Rosario McMichael McClain L. Green Ajirotutu Clary Chargers Opponents	No. 56 49 39 37 7 23 9 15 14 12 10 8 8 4 3 1 1 338 347	Yds. 814 538 371 252 658 234 79 108 207 77 95 51 29 56 45 3606 3925	Avg. 14.5 11.0 7.66 6.5 17.8 10.2 8.8 8.7.2 14.8 6.4 9.5 5.7 3.6 14.0 15.0 15.0 11.3	2: 22: 8: 3: 1: 1: 4: 1: 1: 1: 3: 2: 	9 5 4t 7 7 5 0 0 4 4 0 0 0 t 7 1 1 1 1 3 3 0 0 8 8 1 1 6 5 2 2 0 0 0 8 8 0 3 8 8 0 0 1 1 0 0 0 8 0 0 0 0 0 0 0 0 0 0
Interceptions Jammer Weddle Williams Lynch Cason Butler Bird Chargers Opponents	No. 3 3 2 2 2 1 1 14 15	Yds. 89 52 90 50 34 21 0 336 220	Avg. 29.7 17.3 45.0 25.0 17.0 21.0 0.0 24.0 14.7	2. 5: 3: 3: 2: 8:	Ot 1 3t 1 9t 2 0 0
Punting No. Scifres 81 Chargers 84 Opponents 80	3914 3 914	Avg. 48.3 46.6 45.4	Net 1 40.6 40.6 40.2	B I-20 7 30 7 30 5 29	Lg. B 66 3 66 3 79 1
Punt Returns Spurlock TM Royal Weddle Carr Cason Chargers Opponents	Ret. 11 12 7 2 1 33 40	FC 12 2 1 5 2 22 15	Yds. 188 64 48 11 9 320 362	Avg. 17.1 5.3 6.9 5.5 9.0 9.7 9.1	Lg. TD 63t 1 14 0 20 0 11 0 9 0 63t 1 24 0
Kickoff Returns Goodman Spurlock TM Carr Brinkley Ingram Cason Chargers Opponents	Ret. 18 10 5 4 2 1 40 45	Yds. 497 257 102 86 -1 16 957	Avg. 27.6 25.7 20.4 21.5 5 16.0 23.9 22.6	3: 9: 2: 2: 1: 9:	9 0 9t 1 6 0 8 0 0 0 6 0 9t 1
Field Goals Novak Kaeding TM Chargers Opponents	1-19 1/1 1/1 2/2 3/3	20-29 5/5 3/3 8/8 3/3	30-39 6/6 0/0 6/6 5/6	40-49 4/4 3/3 7/7 7/7	50+ 2/4 0/0 2/4 1/2

Defensive Tackles (solo-ast-total-pd-ff-fr-ff)) Weddle 81-32-113-5-1-0-7, Spikes 59-40-99-2-1-0-1, Butler 56-38-94-5-1-0-8, Bigby 46-33-79-3-00-2, Gilchrist 48-28-76-5-0-0-3, Cason 61-10-71-12-1-0-0, Liuget 42-19-61-9-1-1-15, Jammer 45-12-57-9-1-3-2, Williams 27-27-54-2-0-0-1, Lynch 28-19-47-4-0-0-2, Johnson 22-25-47-2-1-0-2, Phillips 20-27-47-2-2-3-11, Reyes 20-14-34-1-0-0-4, Tranklin 19-4-23-0-0-0-0, Garay 8-9-17-0-0-2, Bird 7-8-15-4-0-0-1, Wingth 9-5-14-1-1-0-0, Gachkar 8-5-13-0-0-0-2, Engish 5-6-11-0-0-1-2, Taylor 4-3-7-0-0-0-1, Barnes 6-0-6-0-1-2-4, Mouton 1-1-2-0-0-0-0, Guyton 1-0-1-0-0-0-0

Special Teams Tackles (solo-ast-total): Stuckey 10-2-12, Ingram 9-1-10, Battle 7-3-10, Lynch 8-0-8, Gachkar 7-1-8, Wright 7-0-7, Williams 6-0-6, Bigby 4-2-6, Bird 5-0-5, Rosario 4-0-4, Carr 3-1-4, Gilchrist 2-2-4, McMichael 0-4-4, Windt 3-0-3, Goodman 2-0-2, Ajirotutu 1-1-2, Spurlock 1-1-2, English 1-0-0, Mouton 1-0-1, Novak 1-0-1, Taylor 1-0-1

TD	TD%	Int.	Int.%	Long	Sack/Lost	Rating
26	4.9	15	2.8	80t	49/311	88.6
0	0.0	0	0.0		0/0	39.6
26	4.9	15	2.8	80t	49/311	88.5
28	4.9	14	2.5	55	38/244	87.9

† Local Television Blackout Lifted

	(8-8 Overall) Second AFC West - Norv Turner Home (5-3); Away (3-5)									
Date	W/L	Score	Opponent	Att.						
09/11	W	24-17	Minnesota †	66,716						
09/18	L	21-35	at New England	68,756						
09/25	W	20-17	Kansas City †	62,236						
10/02	W	26-16	Miami	63,002						
10/09	W	29-24	at Denver	74,895						
10/23	L	21-27	at New York Jets	79,088						
10/31	1	20-23 OT	at Kansas City	72 733						

			San Diogo	Oppopent
† Local Te	elevision	n Blackout Lifted		
01/01	W	38-26	at Oakland	58,721
12/24	L	10-38	at Detroit	62,469
12/18	W	34-14	Baltimore †	67,242
12/11	W	37-10	Buffalo	62,494
12/05	W	38-14	at Jacksonville	62,743
11/27	L	13-16 OT	Denver †	64,436
11/20	L	20-31	at Chicago	62,344
11/10	L	17-24	Oakland †	68,109
11/06	L	38-45	Green Bay †	68,908
10/31	L	20-23 OT	at Kansas City	72,733
10/23	L	21-27	at New York Jets	79,088
10/09	W	29-24	at Denver	74,895
10/02	W	26-16	Miami	63,002
09/25	W	20-17	Kansas City †	62,236
09/18	L	21-35	at ivew England	68,756

† Local Television Blackout Li	ifted					
		9	an Dieg	0	Op	ponent
TOTAL FIRST DOWNS			35	9		311
Rushing			9	7		102
Passing			23	4		186
Penalty			2	8		23
3rd Down: Made/Att			103/21	1		96/195
3rd Down Pct.			48.			49.2
4th Down: Made/Att			4/1	1		1/9
4th Down Pct.			36.	4		11.1
TOTAL NET YARDS			629			5546
Avg. Per Game			393.			346.6
Total Plays			104			958
Avg. Per Play			6.			5.8
NET YARDS RUSHING			186			1955
Avg. Per Game			116.			122.2
Total Rushes			43			448
NET YARDS PASSING			442	6		3591
Avg. Per Game			276.	6		224.4
Sacked/Yards Lost			30/19	8		32/187
Gross Yards			462			3778
Att./Completions			582/36	6	4	78/299
Completion Pct.			62.			62.6
Had Intercepted			2	0		17
PUNTS/AVERAGE			47/47.	5		60/47.0
NET PUNTING AVG.			47/39.			60/41.0
PENALTIES/YARDS			91/75			92/760
FUMBLES/BALL LOST			20/	8		11/4
TOUCHDOWNS			4	6		43
Rushing			1	6		8
Passing			2	7		29
Returns				3		6
POSSESSION AVG.			31:3	9		28:21
Score by Quarters	Q1	Q2	Q3	Q4	OT	PTS.

Opponents			89	118	67	97	6	377
Scoring	TD	RU	PA	RT	PAT	FG	S	PTS
Novak	0	0	0	0	41/42	27/34	0	122
Tolbert	10	8	2	0	0/0	0/0	0	60
Jackson	9	0	9	0	0/0	0/0	0	54
Gates	7	0	7	0	0/0	0/0	0	42
Mathews	6	6	0	0	0/0	0/0	0	36
Floyd	5	0	5	0	0/0	0/0	0	30
V. Brown	2	0	2	0	0/0	0/0	0	12
Brinkley	1	1	0	0	0/0	0/0	0	8
Butler	1	0	0	1	0/0	0/0	0	6
Crayton	1	0	1	0	0/0	0/0	0	6
Goodman	1	0	0	1	0/0	0/0	0	(
Gregory	1	0	0	1	0/0	0/0	0	6
Hester	1	0	1	0	0/0	0/0	0	(
Rivers	1	1	0	0	0/0	0/0	0	(
Scifres	0	0	0	0	3/3	1/1	0	6
Chargers	46	16	27	3	44/45	28/35	0	406
Opponents	43	8	29	6	40/40	25/28	0	377

2-Pt. Conversions: Brinkley, **Chargers 1-1**, Opponents 2-3

Sacks: Barnes 11, Thomas 4, Phillips 3.5, Harris 3, Garay 2.5, Butler 2, English 2, LaBoy 1, Liuget 1, Martin 1, Spikes 1, **Chargers 32**, Opponents 30

Rushing Mathews Tolbert Brinkley Hester Jackson Rivers Weddle Volek Chargers Opponents		No. 222 121 30 28 3 26 1 5 436 448	Yds. 1091 490 101 90 51 36 10 -5 1864 1955	4 3 3 17 1 10 -1 4	.9 .0 .4 .2 .0 .4	39 40 12 16 41 15 10 -1 41	6 8 1 1 0 0 1 1 0 0 1 1 1 1 1 1 1 1 1 1 1
Receiving Gates Jackson Tollbert Mathews Floyd McMichael Crayton V. Brown Hester Brinkley Walters Sperry Chargers Opponents		No. 64 60 54 50 43 30 23 19 12 7 3 1 1 366 299	Yds. 778 1106 433 455 856 271 248 329 48 41 27 32 4624 3778	9 19 9 10 17 4 5	.2 .4 .0 .1 .9 .0 .8 .3 .0 .9 .0 .0	Long 38 58 27 42 52 30 26 31 11 20 13 32 58	tt 7 3 9 7 2 8 0 8 0 8 1 9 0 8 1 9 0 8 1 9 0 9 0 9 0 9 0 9 0 9 0 9 0 9 0 9 0 9 0
Interceptions Weddle Cason Gilchrist Phillips Spikes Gregory Oliver Butter Chargers Opponents		No. 7 2 2 2 1 1 1 1 7 20	Yds. 89 69 22 0 45 26 7 2 260 522	45 26 7	.7 .5 .0 .0 .0 .0 .0	Long 26 64 21 0 45 26 7 2 64	0 0 0 0 0 0 0 0 0 0 0 0 0 0 0 0 0 0 0
Chargers 4	o. +7 • 7	Yds. 2234 2234 2822	Avg. 47.5 47.5 47.0	Net 39.7 39.7 41.0	TB 2 2 5	1-20 17 17 18	Lg. 671 071 068 0
Punt Returns Crayton Walters Cason Chargers Opponents		Ret. 22 8 1 31 25	FC 9 3 0 12 12	Yds. 202 45 17 264 329	17 8	9.2 5.6	Lg. TD 31 0 13 0 17 0 31 0 31 0
Kickoff Returns Goodman Gilchrist Hester Brinkley Sperry Chargers Opponents		Ret. 34 3 3 2 1 43 57	Yds. 936 46 71 34 13 1100 1451	15 23 17 13 25	7g. 7.5 5.3 8.7 7.0 8.0 6.6	Long 105 20 24 22 13 105	t 1 0 0 0 0 1 0 1 0
Field Goals Novak Scifres Chargers Opponents		0/0 13 0/0 0 0/0 1 3	1 0-29 1/11 1/0 1 /11 4/4	30-39 4/5 0/0 4/5 11/13		0-49 8/11 1/1 9/12 7/7	50+ 4/7 0/0 4/7 3/4

Defensive Tackles (solo-ast-total-pd-ff-fr-tfl): Takeo Spikes 84-35-119-3-0-0-6, Donald Butler 78-24-102-1-2-1-10, Eric Weddle 67-25-92-8-0-1-2, Steve Gregory 52-20-72-4-0-0-0, Antonio Garay 41-26-67-0-0-9, Antonio Cason 51-4-55-15-0-0-0, Quentin Jammer 48-4-52-5-0-0-1, Vaughn Martin 35-14-49-0-0-0-5, Travis LaBoy 32-15-47-1-1-0-3, Antwan Barnes 36-7-43-1-2-0-12, Naïl Diggs 28-11-39-1-0-0-1, Shaun Phillips 30-7-37-6-0-0-7, Dante Hughes 25-9-34-2-0-1-2, Marcus Gildhrist 21-5-26-2-0-0-0, Cam Thomas 19-7-26-2-0-0-0, Corey Liuget 18-8-26-3-1-1-5, Tommie Harris 13-4-17-0-0-0-5, Jacques Cesaire 10-7-17-0-0-0-1, Paul Oliver 11-3-14-2-1-0-0, Bob Sanders 8-6-14-0-0-0-0, Bront Bird 5-2-7-1-0-0-1, Larry English 5-2-7-0-0-2, Ogemdi Nwagbuo 4-2-6-0-0-0-1, Andrew Gackhar 2-0-2-0-0-0-1, Everette Brown 0-1-1-0-0-0-0

Special Teams Tackles (solo-ast-total): Mike Tolbert 10-2-12, Andrew Gachkar 9-3-12, Darrell Stuckey 9-3-12, Jacob Hester 8-1-9, Bront Bird 5-3-8, Dante Hughes 4-3-7, Randy McMichael 4-2-6, Marcus Gilchrist 3-3-6, Richard Goodman 5-0-5, Eric Weddle 4-0-4, Shareece Wright 4-0-4, Antwan Barnes 2-2-4, Curtis Brinkley 2-0-2, Steve Gregory 2-0-2, Paul Oliver 2-0-2, Donald Butler 1-0-1, Na'il Diggs 1-0-1, Mike Scifres 1-0-1, Kory Sperry 1-0-1, Mike Windt 1-0-1, Quentin Jammer 0-1-1, Takeo Spikes 0-1-1

Passing	Att.	Comp.	Yds.	Comp.%	Yds./Att.	TD	TD%	Int.	Int.%	Long	Sack/Lost	Rating
Rivers	582	366	4624	62.9	7.95	27	4.6	20	3.4	58	30/198	88.7
Tolbert	0	0	0			0		0			0/0	
Chargers	582	366	4624	62.9	7.95	27	4.6	20	3.4	58	30/198	88.7
Opponents	478	299	3778	62.6	7.90	29	6.1	17	3.6	78	32/187	92.5

(9-7 Overall) Second AFC West - Norv Turner Home (6-2); Away (3-5)

Date	W/L	Score	Opponent	Att.
09/13	Ĺ	14-21	at Kansas City	71,297
09/19	W	38-13	Jacksonville	62,691
09/26	L	20-27	at Seattle	67,106
10/03	W	41-10	Arizona	62,189
10/10	L	27-35	at Oakland	48,279
10/17	L	17-20	at St. Louis	52,472
10/24	L	20-23	New England †	68,836
10/31	W	33-25	Tennessee	59,260
11/07	W	29-23	at Houston	70,886
11/22	W	35-14	Denver †	68,482
11/28	W	36-14	at Indianapolis	66,085
12/05	L	13-28	Oakland †	68,183
12/12	W	31-0	Kansas City †	66,780
12/16	W	34-7	San Francisco †	67,820
12/26	L	20-34	at <u>C</u> incinnati	54,194
01/02	W	33-28	at Denver	74,155
			San Diego	Opponent

12/26 01/02	L W	20-34 33-28		at Cinc at Den				54,194 74,155
TOTAL FIL Rus Pass Per Thin Thin Fou Fou TOTAL NI Avg NET YAR Avg Sac Gror Attr Cor Hata PUNTS/A NET PUN PENALTIE FUMBLES TOUCHD Rus Pass	RST DON hing alty rd Down d Do	WNS Made/Att Pct. Pct. Made/Att Pct. S me y HING me ds Lost ompletions Pct. S C S OST	t		5an Dieg 35 9 23 92/20 92/20 .44 5/1 .38 6,32 395. 1,03 6. 1,81 113. 45 4,51 282. 38/22 4,74 544/35 66/433. 30. 84/67 25/1 3	7467593596910177947690348761803	4	ponent 247 77 153 17 70/208 337 12/28 429 4,345 271.6 939 404 2,845 177.8 47/205 88/285 584 16 31/42.1 36.2 97/769 13/7 39 14 18 7 26.57
Cears by		51011	01	02	33:0	ο.	ОТ	DTC

Score by Quarters Chargers Opponents			Q1 76 96	Q2 128 94	Q3 107 31	Q4 130 101	OT O	PTS. 441 322
Scoring Kaeding Tolbert Gates Mathews Floyd Brown TM Jackson Ajirotutu McMichael Sproles Naanee Burnett Crayton Davis Hester Phillips Washington Weddle Siler Chargers Opponents	TD 0 11 10 7 6 0 3 2 2 2 1 1 1 1 1 1 1 1 1 1 3 9 51 39	RU 0 111 0 7 0 0 0 0 0 0 0 0 0 0 0 0 0 0 0	PA 0 0 10 0 6 0 3 2 2 2 1 0 0 1 1 1 1 0 0 0 30 18	RT 0 0 0 0 0 0 0 0 0 0 0 0 0 0 0 0 0 0 0	PAT 40/40 0/0 0/0 0/0 0/0 0/0 0/0 0/0 0/0 0	FG 23/28 0/0 0/0 0/0 0/0 0/0 0/0 0/0 0/0 0/0 0/	\$ 0 0 0 0 0 0 0 0 0 0 0 0 0 0 0 0 1 1 2	PTS. 109 68 60 42 36 20 18 12 12 12 6 6 6 6 6 6 4 2 441

2-Pt. Conversions: Naanee, Tolbert, **Chargers 2-3**, Opponents 1-2

Sacks: Phillips 11, Burnett 6, Garay 5.5, Barnes 4.5, Applewhite 3, English 3, Castillo 2.5, Thomas 2, Cesaire 1.5, Cooper 1, T. Johnson 1, Lang 1, Martin 1, Siler 1, Strickland 1, Tucker 1, Nwagbuo 0.5, Weddle 0.5, **Chargers 47**, Opponents 37

Rushing Tolbert Mathews Sproles Hester Rivers Jackson Brinkley Naanee Volek Chargers Opponents		No. 182 158 50 26 29 1 2 3 6 457 404	Yds. 735 678 267 60 52 14 11 -2 -5 1810	5. 2. 1. 14. 5. 4.	.0 .3 .3 .3	34 14 14 (5 1t 4 5 4 6 7 9 5 0	TD 11 7 0 0 0 0 0 0 18 14
Receiving Sproles Gates Floyd Crayton Tollbert Naanee Hester Mathews Davis McMichael Jackson Ajirotutu Washington Kr. Wilson Sperry Goodman Banks Chargers Opponents		No. 599 50 377 288 255 233 222 221 220 144 133 133 66 4 4 1 1 1 3559 285	Yds. 520 782 717 514 216 371 145 259 221 173 73 73 73 73 73 73 73 73 73 73 73 73 7	16. 6. 12. 11. 17. 20. 13. 12.	.8 .6 .4 .6 .1 .6 .6 .3 .1 .7 .2 .3 .2 .3 .0 .0 .0	44 55 44 27 55 22 11 44 22 55 33 31 21	7t 8t 5 9 8 9 1 7 9 8 8 8 5 7 5	TD 2 10 6 1 0 1 1 0 0 0 0 0 0 0 18
Interceptions Cason Weddle Gregory Burnett Jammer Phillips Oliver Cooper Siler Chargers Opponents		No. 4 2 2 2 1 1 1 16 13	Yds. 51 64 41 31 5 31 15 2 0 240 167	31. 15.	.8 .0 .5 .5 .0 .0 .0	3: 1: (8 1t 1 9t 5 1t 5 2	TD 0 1 0 1 0 0 0 0 3 0 0
Punting Scifres Chargers Opponents	No. 52 56 81	Yds. 2430 2430 3414	Avg. 46.7 43.4 42.1	Net 30.8 30.8 36.2	TB 9 9 3	1-20 13 13 28	Lg. 67 67 63	B 4 4 0
Punt Returns Sproles Cason Crayton Weddle Chargers Opponents		Ret. 24 14 2 0 40 28	FC 11 4 2 2 19 7	Yds. 166 231 23 0 420 528	Av	'g. 1.9 1.5 1.5	Lg. 16 62 13 62 94t	TD 0 0 0 0 0 0 1
Kickoff Returns Sproles Hester Brinkley Crayton Chargers Opponents		Ret. 51 3 1 1 56 84	Yds. 1257 25 29 31 1342 1880	24 28 29 31 24 22	1.6 3.3 9.0 0	Lone 41 1. 29 31 49	3 9 1	TD 0 0 0 0 0 0 0 3
Field Goals Kaeding Brown Team Opponents		1-19 0/0 0/0 0/0 0/0 0/0	20-29 6/6 1/1 7/7 6/6	30-39 7/8 3/3 10/11 4/4	9	0-49 0/10 0/0 0/10 0/4	50- 1/4 0/1 1/5 2/2	

Kaeding: () [41.G) (29G) (38N, 48G, 47G) [43G, 34G) [41.G, 49B) () () () () (52N), [28G, 33G, 50G, 30G, 20G) [39G, 50N, 33G) [48G) [25G, 39G) [20G, 28G) [42G, 45G, 47G, 37G, 53N) Brown: () () () () () () () (32G, 28G, 50N) [34G, 36G) () () () () () () () () ()

Special Teams Tackles (solo-ast-total): Teal 11-1-12, Barnes 7-2-9, Siler 7-2-9, Carter Special teams rackes (solor-act total); teal 11-1-12, Ball t8 7-2-9, Sitel 7-2-9, Galt 7-1-8, Tolor t5-3-8, Kin Wilson 5-0-5, English 4-1-5, Goodman 4-1-5, Strickland 4-1-5, Oliver 4-0-4, Watkins 4-0-4, Moore 3-0-3, McMichael 2-1-3, Applewhite 2-0-2, Gregory 2-0-2, Holt 2-0-2, Soffres 2-0-2, Ajirotutu 1-1-2, Tucker 1-1-2, Windt 1-1-2, Herron 0-2-2, Bennett 1-0-1, Brown 1-0-1, Jammer 1-0-1, Latsko 1-0-1, Naanee 1-0-1, Obiozor 1-0-1, Watkins 1-0-1, Washington 1-0-1, Weddle 1-0-1

Passing	Att.	Comp.	Yds.	Comp.%	Yds./Att.	TD	TD%	Int.	Int.%	Long	Sack/Lost	Rating
Rivers	541	357	4710	66.0	8.71	30	5.5	13	2.4	59t	38/227	101.8
Crayton	1	0	0	0.0	0.00	0	0.0	0	0.0		0/0	39.6
Scifres	1	1	28	100.0	28.00	0	0.0	0	0.0	28	0/0	118.8
Volek	1	1	8	100.0	8.00	0	0.0	0	0.0	8	0/0	100.0
Chargers	544	359	4746	66.0	8.72	30	5.5	13	2.4	59t	38/227	101.9
Opponents	488	285	3135	58.4	6.42	18	3.7	16	3.3	71t	47/290	76.2

(13-3 Overall) First AFC West - Norv Turner Home (6-2); Away (7-1); Postseason (0-1)

Date	W/L	Score	Opponent	Att.
09/14	W	24-20	at Oakland	61,940
09/20	L	26-31	Baltimore †	66,882
09/27	W	23-13	Miami †	67,230
10/04	L	28-38	at Pittsburgh	64,045
10/19	L	23-34	Denver †	68,615
10/25	W	37-7	at Kansas City	69,337
11/01	W	24-16	Oakland †	67,016
11/08	W	21-20	at New York Giants	78,774
11/15	W	31-23	Philadelphia †	68,879
11/22	W	32- 3	at Denver	74.707
11/29	W	43-14	Kansas City †	65,280
12/06	W	30-23	at Cleveland	67,978
12/13	W	20-17	at Dallas	90,552
12/20	W	27-24	Cincinnati †	68,889
12/25	W	42-17	at Tennessee	69.143
01/03	W	23-20	Washington †	67,554
AFC Div	isional P	layoffs	3	
01/17	L	14-17	New York Jets †	69,498

01/17 L 14-17	New York Jets †	69,498
TOTAL FIRST DOLLARS	San Diego	Opponent
TOTAL FIRST DOWNS	330	309
Rushing	80	112
Passing	222	177
Penalty	28	20
Third Down: Made/Att Third Down Pct.	83/187 44.4%	82/203 40.4%
Fourth Down: Made/Att	5/10	10/20
Fourth th Down Pct.	50.0%	50.0%
TOTAL NET YARDS	5761	5232
Avg. Per Game	360.1	327.0
Total Plays	972	991
Avg. Per Play	5.9	5.3
NET YARDS RUSHING	1423	1884
Avg. Per Game	88.9	117.8
Total Rushes	427	422
NET YARDS PASSING	4338	3348
Avg. Per Game	271.1	209.3
Sacked/Yards Lost	26/168	35/221
Gross Yards	4506	3,569
Attempts/Completions	519/338	534/326
Completion Pct.	65.1%	61.0%
Had Intercepted	10	14
PUNTS/AVERAGE	52/45.0	63/43.0
NET PUNTING AVG. PENALTIES/YARDS	39.2 78/570	37.6 103/795
FUMBLES/BALL LOST	14/7	24/11
TOUCHDOWNS	51	35
Rushing	17	10
Passing	29	23
Returns	5	2
TIME OF POSSESSION	29:58	30:02

Score by Quarters		Q1	Q2	Q3	Q4	OT	PTS.
Chargers		103	120	107	124	0	454
Opponents		51	98	57	114	0	320
Scoring Kaeding Tomlinson Jackson Sproles Gates Tolbert Hester Naanee Oliver Chambers Floyd Wilson Weddle Rivers Opponents	TD 0 12 9 8 8 4 2 2 1 1 1 1 1 1 51 35	RU 0 12 0 3 0 1 0 0 0 0 0 0 1 1 17 10	PA 0 0 9 4 8 8 3 0 2 0 1 1 1 0 0 0 29 23	RT 0 0 0 0 1 0 0 0 1 0 0 0 0 0 0 0 0 0 0	PAT 50/51 0/0 0/0 0/0 0/0 0/0 0/0 0/0 0/0 0/0 0/	FG 32/35 0/0 0/0 0/0 0/0 0/0 0/0 0/0 0/0 0/0 0/	PTS. 146 72 54 48 48 24 12 12 6 6 6 6 454 320

2-Pt. Conversions: Chargers 0-0, Opponents 1-2

Sacks: Phillips 7.0, Merriman 4.0, Boone 3.0, Burnett 2.5, Siler 2.0, Gregory 2.0, Harris 2.0, Castillo 2.0, English 2.0, Weddle 1.5, Ellison 1.0, Oliver 1.0, Nwagbuo 1.0, Dobbins 1.0, Scott 1.0, Cesaire 1.0. Chargers: 34.0, Opponents: 26.0

Davis Volek Chargers Opponents		1 9 427 422	
Receiving Gates Jackson Floyd Sproles Naanee Tomlinson Tolbert Chambers Hester Bennett Davis Manumaleuna Wilson Osgood Chargers Opponents		No. 79 68 45 45 24 20 17 9 66 66 5 4 1 338 326	
Interceptions Jammer Cromartie Weddle Cason Oliver Dobbins Gregory Siler Chargers Opponents		No. 3 3 2 2 1 1 1 1 14	
Punting Scifres Chargers Opponents	No. 52 52 62	Yds. 2342 2342 2711	
Punt Returns Sproles Davis Chargers Opponents		Ret. 26 0 26 23	
Kickoff Return Sproles Davis Cromartie Wilson Hester Chargers Opponents	ıs	Ret. 54 4 3 1 63 87	
Field Goals Kaeding Chargers Opponents	2 2 1	/ 2 1 /1 1	20 - 17/ 1 7/ 12/
Kaeding: (47G) 50G, 55N) (200 23G) (32G, 420	(29G, 2 5, 43N, 3 5, 22G) (2G, 23G, 39G, 19G, 29G, 34G	25 (2 i) (3
Defensive Tackle 58-25-83-2-0-0 16-67-3-0-1-7, (9-54-10-1-0-0, I 38-2-0-1-1, Cast 34-0-1-1-3, Cesa 0-0-2, Nwagbuo Hart 9-4-13-0-0	E Model	L CO 12 0	ו רו

Rushing Tomlinson Sproles Tolbert Hester Bennett Rivers Jackson Naanee Davis Volek Chargers Opponents	No. 223 93 25 21 23 26 3 1 9 427	Yds. 730 343 148 74 65 50 11 7 4 -9 1423 1884	Avg. 3.3 3.7 5.9 3.5 2.8 1.9 3.7 2.3 4.0 -1.0 3.3 4.5	Long 36 21 32 15 14 15 12 10 4 -1 36 36	TD 12 3 1 0 0 0 1 0 0 1 7 10
Receiving Gates Jackson Floyd Sproles Naanee Tomlinson Tolbert Chambers Hester Bennett Davis Manumaleuna Wilson Oogood Chargers Opponents	No. 79 68 45 45 24 20 17 9 6 6 6 5 4 1 338 326	Yds. 1157 1167 776 497 242 154 192 122 24 65 52 13 28 17 4506 3569	Avg. 14.6 17.2 11.0 10.1 7.7 11.3 13.6 2.7 10.8 8.7 2.6 7.0 17.0 13.3 10.9	Long 56 55 53 81t 23 36 66t 20 5 33 11 21 17 81t 84	**TD** 8
Interceptions Jammer Cromartie Weddle Cason Oliver Dobbins Gregory Siler Chargers Opponents	No. 3 3 2 2 1 1 1 1 14	Yds. 25 17 44 22 34 13 13 5 173 88	Avg. 8.3 5.7 22.0 11.0 34.0 13.0 13.0 5.0 12.4 8.8	Long 21 16 31t 22 34 13 13 33	TD 0 0 0 0 0 0 0 0 1 0 0 0
Punting No Scifres 52 Chargers 52 Opponents 62	2 2342 2 2342	Avg. 45.0 45.0 43.0	Net 78 39.2 2 39.2 2 37.6 8	23 6 5 2 3 65	B 0 0 1
Punt Returns Sproles Davis Chargers Opponents	Ret. 26 0 26 23	FC 12 1 13 16	Yds. 183 0 183	Avg. Lg. 7.0 77t 0 0 7.0 77t 11.5 71t	TD 1 0 1 1
Kickoff Returns Sproles Davis Cromartie Wilson Hester Chargers Opponents	Ret. 54 4 3 1 63 87	Yds. 1300 79 41 13 9 1442 1909	Avg. 24.1 19.8 13.7 13.0 9.0 22.9 21.9	Long 66 23 22 13 9 66 93t	TD 0 0 0 0 0 0 0 0 1
Field Goals Kaeding Chargers Opponents	2/ 2 17 2/ 2 17 1/ 1 12	0-29 7/17 7/17 2/12	30-39 4/4 4/4 7/7	40-49 50 6/8 3/6/8 5/8 0/2000	4 4 1

5G) (25G, 41N, 23G, 26G) () (20G, 44G, 28G) () (29G) (28G, 47G, 28G, 19G) (55G, 33G, 52G) () (47G, 24G, 45G)

ff-fr-tfl): Cooper 78-41-119-8-3-1-2, Burnett Defensive Tackles (solo-ast-total-pd-ff-fr-fft)(:cooper /8-4]-:119-8-3-1-2, Burnett 58-25-83-2-0-0-6, Weddle 69-13-82-4-0-0-4, Phillips 56-15-71-4-7-0-11, Siler 51-16-67-3-0-1-7, Gregory 49-14-63-6-0-2-4, Dobbins 39-18-57-0-1-0-4, Jammer 45-9-54-10-1-0-0, Ellison 42-8-50-2-0-0-2, Merriman 34-12-46-0-0-0-5, Oliver 30-8-38-2-0-1-1, Castillo 21-17-38-0-1-0-4, Cromartie 33-3-36-6-0-0-0, English 23-11-34-0-1-1-3, Cesaire 17-15-32-0-1-1-2, Casson 26-3-29-1-0-0-0, Johnson 14-13-27-0-0-2, Nwagbuo 17-8-25-2-0-1-4, Boone 14-7-21-2-0-0-4, Scott 15-4-19-2-0-0-3, Hart 9-4-13-0-0-0, Harris 5-2-7-0-0-0-2, Spillman 5-2-7-0-0-0-0, Williams 3-1-4-0-0-0-1, Garay 2-2-4-0-0-0, Martin 2-2-4-0-0-0-0, Tuckre 2-0-2-0-0-0, Coleman 1-0-1-0-0-0-1. Holt 1-0-1-0-0-0-1. Hudres 1-0-1-0-0-0-0 1-0-1-0-0-1, Holt 1-0-1-0-0-1, Hughes 1-0-1-0-0-0

Special Teams Tackles (solo-ast-total): Tolbert 16-6-22, Osgood 13-2-15, Oliver 8-4-12, Siler 8-3-11, Cason 10-0-10, Holt 7-2-9, Hester 7-0-7, Binn 5-1-6, Wilson 3-2-5, Spillman 2-3-5, Burnett 3-1-4, Dobbins 2-2-4, Naanee 2-2-4, English 3-0-3, Gregory 3-0-3, Bennett 2-0-2, Ellison 2-0-2, Kaeding 2-0-2, Tucker 2-0-2, Harris 1-1-2, Hoyd 1-0-1, Garay 1-0-1, Hart 1-0-1, Hughes 1-0-1, Jammer 1-0-1

Passing P.Rivers	Att. 486	Comp. 317	Yds. 4254	Comp.% 65.2%	Yds./Att. 8.8	TD 28	TD% 5.8%	Int. 9	Int.% 1.9%	Long 81t	Sack/Lost 25/167	Rating 104.4
B.Volek	31	20	231	64.5%	7.5	1	3.2%	1	3.2%	50	1/1	84.2
L.Naanee	1	1	21	100.0%	21.0	0	0.0%	0	0.0%	21	0/0	118.8
L.Tomlinson	1	0	0	0.0%	0.0	0	0.0%	0	0.0%	0	0/0	39.6
Chargers	519	338	4506	65.1%	8.7	29	5.6%	10	1.9%	81t	26/168	103.1
Oppopents	534	326	3560	61.0%	6.7	23	/1 30/	1/1	2.6%	Q/i	35/221	8/1 7

(8-8 Overall) First AFC West - Norv Turner Home (5-3); Away (3-5); Postseason (1-1)

Date 09/07 09/14 09/28 10/05 10/12 10/19 11/16 11/20 11/30 12/04 12/14 12/28 AFC Will 01/03	W	38 48 28 10 30 14 32 20 10 20 41 52 Playo	4-26 3-39 3-29 3-18 0-17 0-10 4-23 2-37 0-11 0-23 5-22 4-7 2-21 1-24 2-21 ffs	ОТ)	at Oa at Mia New at Bu at Ne Kansa at Pit Indiar Atlan Oakla at Kan at Tar Denve	na † nver York Jets kland ami England † ffalo w Orleans as City † tsburgh napolis † ta † nd † nsas City npa Bay		Att. 67,115 75,915 68,922 61,808 65,063 68,704 71,602 83,226 67,510 62,051 68,428 67,200 68,097 73,842 64,778 69,131		
AFC Divi	isional I				at Pit	tsburgh		(53,899	
						339 988 213 28 44/207 40.6% 13/24 54.2% 31:07 5599 349.9 1041 102.6 408 3958 247.4 8/132 4090 15/411 67.9% 18/9 38.7 18/9 39 11 25 25 25 25 25 25 25 25 25 25				
Score by C Chargers Opponer	5	5		Q1 77 64	Q2 126 141	Q3 84 59	Q4 152 83	OT 0 0	PTS. 439 347	
Scoring Scoring Tomlinso Gates Sproles Jackson Chamber Floyd Manuma Hester Tolbert Cason Cromartie Weddle Naanee Chargers Opponer	n s leuna e	TD 0 12 8 7 7 5 4 2 2 1 1 1 0 0 51 39	RU 0 11 0 0 0 0 0 0 0 0 0 0 0 0 0 0 0 0 0	PA 0 1 8 5 7 5 4 2 1 1 0 0 0 0 34 25	RT 0 0 0 0 1 0 0 0 0 0 0 0 1 1 1 0 0 4 3	PAT 46/46 0/0 0/0 0/0 0/0 0/0 0/0 0/0 0/0 0/0 0/	FG 27/32 0/0 0/0 0/0 0/0 0/0 0/0 0/0 0/0 0/0 0/	5 0 0 0 1 0 0 0 0 0 0 0 1 2 2	PTS. 127 72 48 44 42 30 24 12 12 6 6 6 6 2 439 347	

2-Pt. Conversions: Chargers 2-5, Opponents 2-6

Sacks: Phillips 7.5, Tucker 5.5, Harris 2.5, Cesaire 2.0, Olshansky 2.0, Cooper 1.5, Williams 1.5, Castillo 1.5, Bingham 1.5, Weddle 1.0, Applewhite 0.5 Chargers: 28.0, Opponents: 24.0

Rushing Tomlinson Sproles Hester Rivers Jackson Tolbert Chambers Chargers Opponents		No. 292 61 19 31 4 13 1 421 408	Yds. 1110 330 95 84 69 37 1 1726 1641	Avg. 3.8 5.4 5.0 2.7 17.3 2.8 1.0 4.1 4.0	45 37 28 11 31 11 45 49	TD 11 1 0 0 0 13 11
Receiving Gates Jackson Tomlinson Chambers Sproles Floyd Manumaleuna Tolbert Hester Naanee Davis Chargers Opponents		No. 60 59 52 33 29 27 15 13 12 8 4 312 411	Yds. 704 1098 426 462 342 465 127 171 91 64 59 4009	Avg. 11.7 18.6 8.2 14.0 11.8 17.2 8.5 13.2 7.6 8.0 14.8 12.8 10.0	Long 34 60 32 48t 66t 49t 17 67 16 18 20 67 71t	TD 8 7 1 5 5 4 2 1 1 0 0 344 25
Interceptions Cooper Cason Cromartie Jammer Wilhelm Castillo Dobbins Weddle Oliver Chargers Opponents		No. 4 2 2 2 1 1 1 1 1 15	Yds. 11 69 66 2 8 4 4 3 0 167 189	Avg. 2.8 34.5 33.0 1.0 8.0 4.0 4.0 3.0 0.0 11.1 17.2	Long 10 59t 52t 2 8 4 4 3 0 59t 50	TD 0 1 1 0 0 0 0 0 0 2 1
Punting M.Scifres Chargers Opponents	No. 51 51 60	Yds. 2332 2332 2633	Avg. 45.7 45.7 43.9	Net 40.9 5 40.9 5 38.7 2	19 19	.g. B 67 0 67 0 70 0
Punt Returns Sproles Davis Cromartie Weddle Chargers Opponents		Ret. 22 2 1 1 26 23	FC 12 0 0 1 13 12	249 1 15 4 1 269 1	vg. Lg. 1.3 43 7.5 10 4.0 4 1.0 1 0.3 43 6.3 32	TD 0 0 0 0 0 0 0 0
Kickoff Return Sproles Hester Cromartie Manumaleuna Gordon Naanee Chargers Opponents	S	Ret. 53 3 2 1 0 62 86	Yds. 1376 42 37 14 18 -2 1485 1943	14.0 12.3 7.0 18.0 0 24.0	Long 103t 20 26 9 18 -2 103t 94	1 0 0 0 0 0 1
Field Goals Kaeding Chargers Opponents		0/0 13 0/0 1 3	0-29 8/13 8/13 5/6	30-39 10/10 10/10 8/9	3/8 1, 3/8 1,	0+ / 1 / 1 / 6

Kaeding: (27G) (34G, 21G, 28G) (36G, 49G) (44N, 28G, 47N, 47G) (34G) (25G, 44N, 35G, 23G) () (33G, 24G, 31G) (34G, 26G) (42N, 22G) (35G, 47G) (43B, 28G) (20G, 39G) (32G) (28G, 57G) (28G)

Defensive Tackles (solo-ast-total-pd-ff-fr-tfl): Cooper84-52-136-6-Detensive Tackles (solo-ast-total-pd-ff-ff-tff): Cooper84-52-136-6-0-6, Weddle 109-26-135-5-0-1-3, Jammer 74-17-91-19-3-2-4, Phillips 55-33-88-4-1-1-15, Hart 49-34-83-8-0-2-2, Dobbins 42-36-78-4-2-0-1, Wilhelm 45-23-68-3-0-0-1, Williams 41-26-67-3-0-0-10, Cromartie 57-7-64-9-0-0-1, Olshansky 26-28-54-0-0-0-3, Castillo 25-28-53-1-1-0-6, Cason 44-8-52-7-1-0-3, Tucker 30-13-43-1-0-1-9, Bingham 17-20-37-0-0-0-3, Smith 15-20-35-0-0-0-0, Harris 17-15-32-0-2-1-4, Cesaire 14-16-30-2-0-0-2, Gregory 24-5-29-4-0-0-1, Applewhite 12-7-19-0-0-0-1, Siler 8-4-12-0-0-0-3, Oliver 7-2-9-1-0-0, Gordon 7-1-8-1-0-0-0, Merriman 1-3-4-0-0-0-1, Waters 0-3-3-0-0-0-0, Scrott 0-1-1-0-0-0 0-0, Scott 0-1-1-0-0-0

Special Teams Tackles (solo-ast-total): Osgood 16-1-17, Siler 11-4-15, Cason Special realins lacknes (sour-ast-rotal): 0.95001 £0*1-17, Jilel 11*4-15, CaSul 9-6-15, Hester 9-5-14, Dobbins 11-2-13, Naanee 9-1-10, Applewhite 9-0-9, Harris 5-1-6, Binn 4-0-4, Gregory 4-0-4, Oliver 4-0-4, Gordon 2-2-4, Floyd 3-0-3, Waters 3-0-3, Jammer 2-0-2, Kaeding 2-0-2, Weddle 2-0-2, Battle 1-0-1, Hardwick 1-0-1, Scifres 1-0-1, Wilhelm 1-0-1, Tucker 0-1-1, Wilson 0-1-1

Passing	Att.	Comp.	Yds.	Comp.%	Yds./Att.	TD	TD%	Int.	Int.%	Long	Sack/Lost	Rating
P.Rivers	478	312	4009	65.3%	8.4	34	7.1%	11	2.3%	67	25/151	105.6
Chargers	478	312	4009	65.3%	8.4	34	7.1%	11	2.3%	67	25/151	105.6
Opponents	605	411	4090	67.9%	6.8	25	4.1%	15	2.5%	71t	28/132	90.3

(11-5 Overall) First AFC West - Norv Turner Home (7-1); Away (4-4); Postseason (2-1)										
Date 09/09 09/16 09/23 09/30 10/07 10/14 11/11 11/25 12/02 12/09 AFC Will 01/06 01/06 00/06	W/L W L W W W W W W W W W W W W W W W W	1: 4: 4: 2: 3: 1: 2: 2: 2: 2: 3: 2: 7: 8: 8: 8: 8: 8: 8: 8: 8: 8: 8: 8: 8: 8:	4-3 4-38 4-31 5-30 1-3 3-14 5-10 7-35 3-21 7-24 2-14 4-10 3-17 (1-14 3-3	OT)	Chica at Ne at Gr Kans at De Oakl; Hous at M India at Ja Baltir at Ka at Te Derv at Oa	and † ston † innesota napolis † cksonville more † insas City nnessee bit †	d		Att. 57,837 58,756 70,733 55,175 76,879 57,523 50,439 53,0439 53,0439 53,0439 53,0439 53,0439 53,0439 56,732 53,337 74,874 56,505 55,477 51,706 55,640	
AFC Divi	W	- 2	3-24		at Inc	dianapolis			56,950	
AFC Cha 01/20	mpions		ame 2-21		at Ne	ew Englan	d	(58,756	
3rc 4tt 4tt TIME OF TOTAL N Avc Tot Avc NET YARE Avc Sac Grc Att Coo Hal PUNTS/A NET PUN PENALTIE FUMBLE: TOUCHD Rus Ret Ret	Made Pct. Made Pct. SSION DS ame any HING ame erds L seletion: n Pct. epted E VG. DS LOST	e/Att			Chargers 278 104 104 158 16 84/214 83 393 6/100 6600 29:50 5044 315.3 980 5.1 2039 127.4 485 3005 187.8 24/170 42 3175 471/281 555 471/281 555 82/39.6 994/761 866 94/761 94/					
Score by Chargers Opponer	;	5		Q1 119 47	Q2 116 84	93	Q4 78 84	OT 6 0	PTS. 412 284	
Scoring Kaeding Tomlinso Gates Chamber Sproles Cromativ V. Jackso Davis Manuma Neal Phillips Rivers Siler Tucker Turner Chargers	s e n leuna	TD 0 18 9 4 4 3 3 1 1 1 1 1 1 1 1 1 1 1 1 1 1 1 1	RU 0 15 0 0 0 0 0 0 0 1 0 1 1 19	PA 0 3 9 4 0 0 0 3 1 1 1 0 0 0 0 0 22 20	RT 0 0 0 0 0 0 0 0 0 0 0 0 0 0 0 0 0 0 0	PAT 46/46 0/0 0/0 0/0 0/0 0/0 0/0 0/0 0/0 0/0 0/	FG 24/27 0/0 0/0 0/0 0/0 0/0 0/0 0/0 0/0 0/0 0/	S 0 0 0 0 0 0 0 0 0 0 0 0 0 0 0 0 0 0 0	PTS. 118 108 54 24 18 18 6 6 6 6 6 412 284	

2-Pt. Conversions: **Chargers 0-2**, Opponents 1-2

Sacks: Merriman 12.5, Phillips 8.5, Olshansky 3.5, Tucker 3.5, Castillo 2.5, Cesaire 2.5, Cooper 2, Bingham 1.5, Harris 1.5, Hart 1, Polk 1, Weddle 1, Wilhelm 1, Chargers 42, Opponents 24

Fumbles/Lost: Rivers 11/6, Chambers 1/0, Davis 1/0, Neal 1/0, Sproles 1/0, Turner 1/1, Volek 1/1

Passing	Att.	Comp.	Yds.	Comp.%	Yds./Att.
Rivers	460	277	3152	.602	6.85
Volek	10	3	6	.300	0.60
Tomlinson	1	1	17	1.000	17.00
Chargers	471	281	3175	.597	6.74
Opponents	555	338	3684	.609	6.64

Rushing Tomlinson Turner Sproles Rivers Neal Chambers Davis Pinnock Volek Chargers Opponents		No. 315 71 37 29 13 2 4 11 485 416	Yds. 1474 316 164 33 32 17 9 1-7 2039 1712	Avg. 4.7 4.5 4.4 1.1 2.5 8.5 3.0 0.36 4.2	Long 49 74t 34 10 10 9 6 5 0 74t 64t	TD 15 1 2 1 0 0 0 0 19 11
Receiving Gates Tomlinson V. Jackson Chambers Davis Manumaleuna Sproles Naanee Neal Floyd Turner Osgood Pinnock Chargers Opponents		No. 75 60 41 35 20 10 10 8 8 7 4 2 1 281 338	Yds. 984 475 623 555 188 86 31 69 23 97 16 23 55 3175 3684	Avg. 13.1 7.9 15.2 15.9 9.4 8.6 3.1 8.6 2.9 13.9 4.0 11.5 5.00 11.3	Long 49t 36 45 44 18 40 14 22 9 25 12 15 5 49t 57t	9 3 3 4 1 1 0 0 0 0 0 0 0 22 20
Interceptions Cromartie Hart McCree Wilhelm Phillips Cooper Florence Jammer Olshansky Weddle Chargers Opponents		No. 10 5 3 3 2 2 2 1 1 30 16	Yds. 144 73 20 11 36 23 4 0 0 0 311 283	Avg. 14.4 14.6 6.7 3.7 18.0 11.5 2.0 0.0 0.0 10.4	70t 22 19 7 18t 18 4 0 0 0 7 7t	10000000000000000000000000000000000000
Punting Scifres Chargers Opponents	No. 81 82 69	Yds. 3735 3735 2961	Avg. 46.1 45.5 42.9	39.6	B I-20 Lo 9 36 7 9 36 7 5 16 8	0 1 0 1
Punt Returns Sproles Davis Osgood Chargers Opponents		Ret. 24 6 2 32 29	FC 2 6 0 8 19	Yds. 229 52 0 281 311	Avg. Lg. 9.5 45t 8.7 24 0.0 0 8.8 45t 10.7 54	1 0 0 1 0
Kickoff Return Sproles Turner Cromartie Manumaleuna Neal Chargers Opponents	S	Ret. 37 6 3 1 1 48 75	Yds. 1008 139 67 6 4 1224 1566	Avg. 27.2 23.2 22.3 6.0 4.0 25.5 20.9	89t 28 26 6 4 89t 62	1 0 0 0 0 0 1
Field Goals Kaeding Chargers Opponents		0/0 11 0/0 1 1	0-29 ./11 ./11 ./8	30-39 5/6 5/6 2/2	40-49 50 7/8 1/3 7/8 1/3 4/7 1/3	2

Kaeding: (33B) () (44G) (24G,51G,38G) (26G,45G) (50N) () (36G) (33G) (23G) (27G,46G,41G,41G) (25G, 45N) (20G) (22G,22G,45G) (40G,23G,29G) (36G,31G, 24G)

Defensive Tackles (solo-ast-total-pd-ff-fr-tft): Cooper 89-90-179-6-2-2-3, Wilhelm 78-66-144-4-0-0-4, Hart 77-32-109-9-0-1-4, Merriman 63-33-96-5-1-2-9, Phillips 62-25-87-5-3-0-2, McCree 51-24-75-6-1-1-0, Olshansky 32-37-69-3-3-0-2, Jammer 56-10-66-10-0-1-1, Florence 54-12-66-10-0-1-3, Bingham 32-26-58-0-0-0-2, Williams 34-19-53-2-1-1-3, Cesaire 25-25-53-1-0-0, Weddle 41-7-48-6-0-0-3, Cromartie 33-8-41-18-0-1-0, Castillo 21-18-39-1-0-0-2, McKinney 15-20-35-1-0-0-1, Polk 14-11-25-1-1-0-0, Harris 8-11-19-0-0-1, Olobbins 9-7-16-1-0-0-0, Gordon 4-4-8-1-0-0-0, Tucker 5-2-7-0-2-1-0, Siler 2-4-6-0-0-0-1, Gregory 2-0-2-1-0-0-0

Special Teams Tackles (solo-ast-total): Siler 18-3-21, Osgood 12-2-14, Dobbins 11-1-12, Polk 11-1-12, Gregory 8-1-9, Gordon 6-2-8, Harris 6-2-8, Cromartie 6-1-7, Tucker 6-0-6, Weddle 6-0-6, Hart 3-0-3, Pinnock 2-1-3, Turner 2-1-3, McCree 2-0-2, Kaeding 1-0-1, Rayner 1-0-1, Naanee 0-1-1

TD	TD%	Int.	Int.%	Long	Sack/Lost	Rating
21	.046	15	.033	49t	22/163	82.4
0	.000	1	.100	4	2/7	0.0
1	1.000	0	.000	17t	0/0	158.3
22	.047	16	.034	49t	24/170	81.3
20	.036	30	.054	57t	42/272	70.0

(14-2 Overall) First AFC West - Marty Schottenheimer Home (8-0); Away (6-2); Postseason (0-1)

Home (8	-0); Awa	ay (6-	2); Po	stseas	son (0	·1)			
Date 09/17 10/01 10/08 10/15 10/22 10/29 11/05 11/15 11/19 11/26 12/03 12/17 12/17 12/17 12/34 AFC Divi	W/L W W L W W W W W W W W W W Sional F	41 22 44 23 33 44 32 24 44 20 21	7-0 0-7 3-16 3-13 8-19 7-30 8-24 2-25 9-41 5-27 1-14 4-21 8-20 0-9 0-17 7-20		Opprat C Teniat B Pitts at S at K St. l Clev at C at D Oak at B Den Kan at S	62,576 64,344 70,743 67,837 68,137 77,752 66,596 65,558 65,917 66,105 63,361 67,514 66,583 68,174 66,492			
01/14	L		1-24		Nev	v England 1	t		68,810
Pass Per	RST DO hing sing lalty Down: Down In I	Made Pct. Made Pct. SSION OS ame ess SING ame ds Lo s etion: Pct. Pct. E	E/Att I			92/21 .4: .6/1/ .5.4 .31:: .54 .365 .101 .52 .257 .161 .52 .203 .28/15 .341 .466/28 .61 .69/41 .69/38 .90/72	21 37 39 55 55 55 60 60 66 67 81 12 22 29 99 27 69 99 22 43 33	553 88 88 8	78/213 285/28/213 366/213 366/213 366/213 366/213 38/21 4825/39/21 4825/39/21 4825/39/21 301.68 381/351 3563/307 .571 16 8/38.63 38/307 .571 28/12 200.8 8/38.61 35/44.6 8/38.61 37/751 16
Score by C Chargers				Q1 85	13 7	7 <u>9</u> 4	Q4 176	OT 0	PTS. 492
Opponen Scoring Tomlinsor Kaeding Gates Jackson Floyd Manumal Turner Dobbins Harris	1	TD 31 0 9 6 3 2 1	RU 28 0 0 0 0 2 0 0	66 PA 3 0 9 6 3 3 0 0 0 0	RT 0 0 0 0 0 0 0 0 1 1 1 1	PAT 0/0 58/58 0/0 0/0 0/0 0/0 0/0 0/0 0/0 0/0 0/0 0/	82 FG 0/0 26/29 0/0 0/0 0/0 0/0 0/0 0/0	S 0 0 0 0 0 0 0 0 0 0 0 0 0 0 0 0 0 0 0	303 PTS. 186 136 54 38 18 18 12 6

2-Pt. Conversions: Jackson, **Chargers 1-1**, Opponents 0-1

0 0

0

59 32 24 33 13 19

McCree

Neal Whitehurst **Chargers** Opponents

Sacks: Merriman 17, Phillips 11.5, Castillo 7, Cesaire 4, Godfrey 4, Harris 3, Cooper 2.5, Edwards 2.5, Polk 2, Williams 2, Bingham 1.5, Olshansky 1.5, Robinson 1.5, McCree 1, Chargers 61, Opponents 28

Ō

3

0/0

n/n

58/58

32/33

0/0

26/29 0 492

23/26

0

Ω

Special Teams Tackles (solo-ast-total): Hart 20-2-22, Polk 15-4-19, Dobbins 16-2-18, Wilhelm 12-3-15, Gregory 8-4-12, Cromartie 8-2-10, Osgood 7-2-9, Kaeding 5-0-5, Binn 4-1-5, Cooper 1-3-4, Camarillo 3-0-3, Turner 3-0-3, Jue 2-1-3, Florence 2-0-2, Jammer 2-0-2, Floyd 1-0-1, Harris 1-0-1, Kiel 1-0-1, Jackson 0-1-1

Rushing Tomlinson Turner Neal Rivers Pinnock Parker Jackson Whitehurst McCardell Manumaleuna Volek Scifres Chargers Opponents		No. 348 80 29 48 4 2 3 2 1 1 3 1 522 386	Yds. 1815 502 140 49 25 19 16 13 8 1 -3 -7 2578	Avg 5.2. 6.5. 4.8 1.0. 6.5. 9.9. 5.2. 6.9. 8.0 1.0. -1.0. -7.0. 4.9.	2 3 3 3 5 5 5 5 5 5 5 5 5 5 5 5 5 5 5 5	85t 73 43 15 15 18 8 14t 8 1 -1 -7 85t	TD 28 2 1 0 0 0 0 0 0 0 0 0 0 0 0 0 0 0 0 0 0
Receiving Gates Tomlinson Parker McCardell Jackson Neal Floyd Manumaleuna Turner Chargers Opponents		No. 71 56 48 36 27 17 15 14 3 287	Yds. 924 508 659 437 453 83 210 91 47 3412	Avg 13.0 9.1 12.1 16.8 4.9 14.0 15.1) L 7 L 3 9) 5 7	57t 51t 38 28 55 21 46t 19 30 57t 74t	TD 9 3 0 0 6 0 3 3 0 24 19
Interceptions Jammer Hart Florence Edwards Merriman Castillo McCree Chargers Opponents		No. 4 3 3 1 1 1 16 9	Yds. 57 37 24 11 10 1 0 140 105	Avg 14 12 8.0 3 10.0 0.0 8.8	L L S S S S S S S S S S S S S S S S S S	.ong 35 22 23 8 10 1 0 35 31t	TD 0 0 0 0 0 0 0 0 0 1
Punting Scifres Chargers Opponents	No. 69 69 88	Yds. 2893 2893 3923	Avg. 41.9 41.9 44.6	Net 38.2 38.2 38.6	2	35 35	.g. B 71 0 71 0 72 0
Punt Returns Parker McCardell Gordon Chargers Opponents		Ret. 37 5 3 45 27	FC 15 7 1 23 19	Yds. 331 39 12 382 216	8.9 7.8 4.0 8.5 8.0	Lg. 50 12 6 50 81	TD 0 0 0 0 0 0 0
Kickoff Return Turner Cromartie Neal Gordon Parker Manumaleuna Withrow Chargers Opponents	IS	Ret. 36 10 3 2 2 1 1 55 90	Yds. 954 297 11 55 19 14 0 1350	Avg 26. 29. 3. 27. 9. 14. 0. 24. 21.	5 7 7 5 5 0 0	.ong 58 91 7 32 12 14 0 91 53	TD 0 0 0 0 0 0 0 0 0 0 0 0 0 0 0 0 0 0 0
Field Goals Kaeding Chargers Opponents		0/0 0/0	7/7	30-39 11/12 11/12 10/11	40-4 7/9 7/9 6/7	1/	0+ /1 /1 /3

Kaeding: [47G,29G] (28G,31G,35G,44G] (34G,54G,40N) (28G,33G,22G) (24G,44G) (39G,31G,47N) (31G) (29G) () () () (42G,36N) (34G,35G) (30G,22G) (46G,40G) (47G,35G)

Defensive Tackles (solo-ast-total-pd-ff-fr-tfl): Edwards 97-73-170-8-2-1-2, Jammer 77-12-89-17-0-0-0, Williams 44-40-84-2-0-0-2, Соорег 41-41-82-2-1-0-1, МсСгее 51-29-80-5-0-1-2, Кіеl 47-32-79-2-1-1-4, Godfrey 45-31-76-2-2-0-4, Merriman 46-20-66-8-4-1-4, Florence 51-12-63-16-0-0-1, Phillips 48-15-63-8-4-2-6, Castillo 25-27-52-1-0-1-2, Olshansky 23-27-50-1-0-1-2, Cesaire 27-20-47-1-1-0-7-20lk 25-7-32-0-0-0-1, Hart 21-6-27-8-1-1-1, Harris 15-10-25-31-2-2, Bingham 7-13-20-0-0-0-0, Robinson 7-9-16-3-0-0-0, Jue 13-2-15-5-0-0-1, Wilhelm 6-8-14-3-0-0-1, Cromartie 9-2-11-5-0-0-0, Dobbins 0-4-4-0-0-0, McKinney 1-1-2-1-0-0-0, Gbaja-Biamila 1-0-1-0-0-0, Gordon 1-0-1-0-0-0, Gregory 0-0-0-1-0-0-0

Passing	Att.	Comp.	Yds.	Comp.%	Yds./Att.	TD	TD%	Int.	Int.%	Long	Sack/Lost	Rating
Rivers	460	284	3388	61.7	7.37	22	4.8	9	2.0	57t	27/144	92.Ō
Tomlinson	3	2	20	66.7	6.67	2	66.7	0	0.0	19t	0/0	125.0
Volek	2	1	4	50.0	2.00	0	0.0	0	0.0	4	1/6	56.3
Scifres	1	0	0	0.0	0.00	0	0.0	0	0.0	0	0/0	39.6
Chargers	466	287	3412	61.6	7.32	24	5.2	9	1.9	57t	28/150	93.0
Opponents	538	307	3563	57.1	6.62	19	3.5	16	3.0	74t	61/351	76.6

(9-7 Overall) Third AFC West - Marty Schottenheimer

Home (4	-4); Aw	ay (5-	3)						
Date 09/11 09/18 09/25 10/02 10/10 10/16 10/23 10/30 11/06 11/27 12/04 12/11 12/18 12/24 12/31	W/L L W W L W W W W W W W L L W L L	17 49 41 22 27 17 28 31 48 23 34 21	7-20 3-23 1-17 2-24 7-14 7-20 3-20 1-26 3-17 1-20 1-23 5-17 7-20 7-23	onent s † nver nver york Giar w Englar ourgh † kland iladelphia ass City † w York Je shingtor ii † ii † iianapolis nsas City er †	ets		Att. 67,679 75,310 655,373 58,756 658,537 52,666 657,747 652,656,436 656,436 657,389 75,956 655,513		
Pase Per Per Per Per Per Per Per Per Per Pe	IRST DC shing sailty d Down: d Down: n Down: n Down: per YaRi al Plays j, Per Ge cked/final Rush DS PASS: j, Per Ge cked/final Rush DS PASS: j, Per Ge d Interval al Rush d Interval al Rush d Interval al Rush d Interval al Rush final Rush d Interval al Rush final d Interval al Interval final Rush final Rush d Interval final Rush final Rush d Interval final Rush final Rush	Madee Pct. Made Pct. Made Pct. SSION DS Ime Pay HING Inde Se Seltion: Pct. Septed E VG. DS	/Att			88/20 .42 11/1] .64 31:3 556 347 102 5 207 129 46 349 218 31/24 373 526/33 71/38 110/89 22/1	77 61 10 83 77 74 47 9 9 2 4 7 8 8 8 8 8 3 6 7 0 0 0	7 4 56	nents 306 90 189 27 99/212 .373 10/20 28:26 4948 309.3 999 5.0 1349 386 3599 6/289 3888 7/3/38 8/37.6 0/831 23/10 36 14 20 2
Score by Chargers Opponer	5	;		Q1 93 36	Q2 139 126	Q3 74 77	Q4 106 73	OT 6 0	PTS. 418 312
Scoring Tomlinso Kaeding Gates McCarde Parker Turner Hart Brees Caldwell Neal		TD 20 0 10 9 3 2 1 1	RU 18 0 0 0 0 3 0 1 0	PA 2 0 10 9 3 0 0 0 1 1 1 1	RT 0 0 0 0 0 0 0 0 0 0 0 0 0 0 0 0 0 0 0	PAT 0/0 49/49 0/0 0/0 0/0 0/0 0/0 0/0 0/0 0/0 0/0 0/	FG 0/0 21/24 0/0 0/0 0/0 0/0 0/0 0/0 0/0 0/0	S 0 0 0 0 0 0 0 0 0 0 0 0 0 0 0 0 0 0 0	PTS. 120 112 60 54 18 18 12 6 6

14 **2-Pt. Conversions**: **Chargers 0-1**, Opponents 0-1

51 22

36

27

20

Opponents

Peelle Chargers

Sacks: Merriman 10.0, Phillips 7.0, Foley 4.5, Scott 4.5, Castillo 3.5, Edwards 3.0, Olshansky 3.0, Leber 2.0, Cooper 1.5, Cesaire 1.0, Davis 1.0, Fletcher 1.0, Godfrey 1.0, Harris 1.0, Kiel 1.0, Wilhelm 1.0, Chargers 46.0, Opponents

0 **2** 2

49/49

34/35

Special Teams Tackles (solo-ast-total): Milligan 14-7-21, Osgood 14-5-19, Phillips 15-0-15, Wilhelm 12-3-15, Hart 8-3-11, Cooper 9-0-9, Harris 6-2-8, Jue 4-1-5, Turner 4-0-4, Kaeding 3-0-3, Pinnock 3-0-3, Wilson 3-0-3, Merriman 2-1-3, Davis 2-0-2, Jammer 2-0-2, Peelle 2-0-2, Scifres 2-0-2, Binn 1-0-1, Caldwell 1-0-1, Fletcher 1-0-1, Jackson 1-0-1, Neal 1-0-1

Rushing Tomlinson Turner Neal Parker Sproles Brees Caldwell McCardell Osgood Pinnock Rivers Chargers Opponents	No. 339 57 29 4 8 21 2 2 1 1 465 386	Yds. 1462 335 98 55 50 49 10 6 4 4 -1 2072 1349	Avg. 4.3 5.9 3.4 13.8 6.3 2.3 5.0 4.0 4.0 4.0 4.5 3.5	Long 62 83t 9 30 21 9 7 3 4 4 -1 83t 46	TD 18 3 0 0 1 0 0 0 0 2 14
Receiving Gates McCardell Parker Tomlinson Caldwell Neal Peelle Jackson Sproles Osgood Chargers Opponents	No. 89 70 57 51 28 24 11 3 2 3 3 2 338 338	Yds. 1101 917 725 370 352 145 38 59 10 21 3738 3888	Avg. 12.4 13.1 12.7 7.3 12.6 6.0 3.5 19.7 3.3 10.5 11.1 11.5	38 54 49 41 43 21 11 21 6 15 54	TD 10 9 3 2 1 1 0 0 0 7 27
Interceptions Jue Edwards Hart Fletcher Jammer Wilhelm Florence Chargers Opponents	No. 3 2 1 1 1 1 1 10 16	Yds. 28 15 110 19 14 10 9 205 230	Avg. 9.3 7.5 110.0 19.0 14.0 10.0 9.0 20.5 14.4	Long 20 14 70t 19 14 10 9 70t 51	TD 0 0 2 0 0 0 0 0 2 1
Punting No. Scifres 71 Chargers 71 Opponents 78	Yds. 3104 3104 3274	Avg. 43.7 43.7 42.0	Net TB 38.0 8 38.0 8 5	25 25	.g. B 71 0 71 0 65 0
Punt Returns Parker Sproles McCardell Chargers Opponents	Ret. 18 18 3 39 26	FC 9 5 3 17 19	106 108 31 245	vg. Lg. 5.9 15 6.0 23 0.3 14 5.3 23 9.4 52	TD 0 0 0 0 0 0 0
Kickoff Returns Sproles Caldwell Parker Pinnock Turner Chargers Opponents	Ret. 63 3 1 1 69 83	Yds. 1528 99 16 24 0 1667 1856	Avg. 24.3 33.0 16.0 24.0 0.0 24.2 22.4	Long 58 60 16 24 0 60 54	TD 0 0 0 0 0 0 0 0 0
Kaeding 1 Chargers 1	./1 . /1)/0 { +4G) (42G,	0-29 3/3 3/3 3/9 21G) (34G 5) (41G,32	9/9 9/9 6/7 i,32G,41G) (3	8/11 0, 8/11 0, 5/5 1, 2G,33G) (34	0+ /0 /0 /8 ·G,40B)

Defensive Tackles (solo-ast-total-pd-ff-fr-tfl): Edwards 114-40-154-11-2-0-2, Godfrey 56-22-78-3-1-1-4, Jammer 60-12-72-19-1-0-0, Kiel 49-10-59-6-1-0-0, Florence 47-7-54-11-0-0-2, Merriman 41-13-54-5-2-0-7, Williams 40-13-53-4-0-1-8, Castillo 37-12-49-3-1-0-6, Jue 30-12-42-8-0-0-0, Foley 28-10-38-3-1-0-2, Hart 26-9-35-6-1-2-0, Cooper 20-10-30-0-0-0-1, Olshansky 18-11-29-0-0-3, Fletcher 20-8-28-5-0-0-1, Davis 23-3-26-3-1-0-1, Cesaire 17-8-25-0-0-1, Leber 18-4-22-1-0-1-4, Phillips 18-2-20-2-2-1-3, Wilhelm 13-3-16-1-0-0-0, Wilson 12-2-14-0-0-0, Scott 11-2-13-2-0-0-0, Harris 2-0-2-1-0-0-0, Robinson 1-1-2-0-0-0, Bingham 1-0-1-0-0-0-0, McGarrahan 1-0-1-0-0-0, Ball 0-1-1-0-0-0

Passing	Att.	Comp.	Yds.	Comp.%	Yds./Att.	TD	TD%	Int.	Int.%	Long	Sack/Lost	Rating
Brees	500	323	3576	.646	7.15	24	.048	15	.030	54	27/223	89.2
Rivers	22	12	115	.545	5.23	0	.000	1	.045	22	3/16	50.4
Tomlinson	4	3	47	.750	11.75	3	.750	0	.000	26t	0/0	153.1
McCardell	0	0	0	_	_	0	_	0	_	_	1/4	_
Chargers	526	338	3738	.643	7.11	27	.051	16	.030	54	31/243	89.7
Opponents	567	338	3888	.596	6.86	20	.035	10	.018	56	46/289	84.7

312

21/24 0 418

20/29

(12-4 Overall) First AFC West - Marty Schottenheimer

		st AFC West - N y (5-3); Postseas	larty Schottenheimer son (0-1)	
Date 09/12 09/19 09/26 10/03 10/10 10/17 10/24 10/31 11/07 11/21 11/28 12/19 12/19 12/19 12/20 AFC Wil	W/L W L W W W W W W W W W W W W W W W W	Score 27-20 28-34 13-23 38-17 34-21 20-21 17-6 42-14 43-17 23-17 34-31 20-17 31-24 21-0 31-34 OT 24-17	Opponent at Houston New York Jets at Denver Tennessee Jacksonville at Atlanta at Carolina Oakland † New Orleans at Oakland at Kansas City Denver † Tampa Bay † at Cleveland at Indianapolis Kansas City †	Att. 70,255 57,310 74,533 54,006 52,101 70,187 73,096 66,210 59,662 46,905 77,447 65,395 65,858 72,489 57,330 64,920
01/08		17-20 OT	New York Jets †	67,536
Pate Per Per Per Per Per Per Per Per Per Pe	RST DOV shing ssing nalty ird Down ird Down irth Dow urth Dow urth Dow urth Dow grey grey grey grey grey grey grey grey	: Made/Att. Pct. Pct. In Pct. SlON S In Pct. S	Chargers 328 131 160 37 97/208 466 5/8 625 31.30 5542 346.4 996 5.6 21.85 136.6 525 3357 209.8 21/149 3506 450/288 .640 .88 69/43.1 69/38.4 108/875 27/10 55 24 29 2	Opponents

Passing Returns					2	2		19
Score by Quarters Chargers Opponents			Q1 92 37	Q2 138 97	Q3 106 52	Q4 110 125	OT 0 3	PTS. 446 313
Scoring Kaeding Tomlinson Gates Parker Caldwell Chatman Brees Dwight Flutie Osgood Peelle D. Edwards Floyd Krause McCardell Chargers Opponents	TD 0 18 13 4 3 3 2 2 2 2 1 1 1 1 55 36	RU 0 17 0 0 0 3 2 0 0 0 0 0 0 0 0 0 0 0 0 0 0 0	PA 0 1 13 4 3 0 0 1 0 2 2 0 0 1 1 1 1 29 19	RT 0 0 0 0 0 0 0 0 0 0 0 0 0 0 0 0 0 0 0	PAT 54/55 0/0 0/0 0/0 0/0 0/0 0/0 0/0 0/0 0/0	FG 20/25 0/0 0/0 0/0 0/0 0/0 0/0 0/0 0/0 0/0 0/	\$ 0 0 0 0 0 0 0 0 0 0 0 0 0 0 0 0 0 0 0	PTS. 114 108 78 24 18 18 12 12 12 12 66 66 64 446 313

2-Pt. Conversions: Chargers 0-0, Opponents 2-2

Sacks: Foley 10.0, Phillips 4.0, Williams 4.0, Godfrey 2.0, Leber 2.0, Scott 1.5, Dingle 1.0, D. Edwards 1.0, Fisk 1.0, Kiel 1.0, Olshansky 1.0, Cesaire 0.5, Chargers 29.0, Opponents 21.0

Special Teams Tackles (solo-ast-total): Hart 13-2-15, Milligan 13-2-15, Osgood 13-0-13, Fletcher 11-0-11, Chatman 9-1-10, Cooper 7-2-9, Phillips 7-2-9, Wilhelm 5-3-8, Peelle 4-0-4, Florence 3-1-4, Moreno 3-1-4, Pippens 3-0-3, Butler 0-3-3, Dwight 2-0-2, Kaeding 2-0-2, Layne 2-0-2, Leber 2-0-2, Turner 2-0-2, Binn 1-0-1, Kiel 1-0-1, Polk 1-0-1, Scifres 1-0-1

Passing	Att.	Comp.	Yds.	Comp.%	Yds./Att.	TD	TD%	Int.	Int.%	Long	Sack/Lost	Rating
Brees	400	262	3159	.655	7.90	27	.068	7	.018	79t	18/131	104.8
Flutie	38	20	276	.526	7.26	1	.026	0	.000	29	1/7	85.0
Rivers	8	5	33	.625	4.13	1	.125	0	.000	13t	1/10	110.9
Tomlinson	2	1	38	.500	19.00	0	.000	0	.000	38	1/1	95.8
McCardell	1	0	0	.000	0.00	0	.000	0	.000	0	0/0	39.6
Scifres	1	0	0	.000	0.00	0	.000	1	1.000	0	0/0	0.0
Chargers	450	288	3506	.640	7.79	29	.064	8	.018	79t	21/149	102.0
Opponents	607	372	4195	.613	6.91	19	.031	23	.038	50	29/142	76.6

Rushing Tomlinson Chatman Turner Brees Dwight Neal Parker Caldwell Flutie Pinnock McCardell Shaw Rivers Chargers Opponents		No. 339 65 20 53 4 16 4 5 9 1 1 4 525 355	Yds. 1335 392 104 85 54 53 53 45 39 26 3 1 -5 2185	Avg 3. 6. 5. 1. 13. 3. 13. 13. 17. 7. 2. 3. 1. -1.	9 0 2 5 5 5 3 3 3 8 9 0 0 0 2 2	42 52 30 22 48 8 38 20 20 11 3 1 -1 52 26	TD 17 3 0 2 0 0 0 0 0 0 2 0 0 2 1 1 1 1 1 1 1 1
Receiving Gates Tomlinson Parker McCardell Caldwell Osgood Neal Peelle Krause Turner Floyd Pinnock Dwight Chatman Brees Chargers Opponents		No. 81 53 47 31 18 15 13 10 5 4 3 2 2 1 288 372	Yds. 964 441 690 393 310 308 66 84 81 8 49 26 31 17 38 3506 4195	Avg 11.4 8.14.12.17.20.1 58.168.168.168.158	9 3 7 7 7 2 5 5 1 4 4 2 0 3 3 7 7 5 5 5 5 6 7 7 7 7 7 7 7 7 7 7 7 7 7	72t 74t 79t 31 58t 65 12 17t 29 7 27 14 23t 17 38 79t 50	13 14 1 3 2 0 2 1 0 1 0 0 2 1 0 0 2 1 0 0 2 1 0 0 1 0 0 0 0
Interceptions D. Edwards Florence Wilson Kiel Foley Hart Jammer Davis Dingle Fletcher Phillips Wilhelm Chargers Opponents		No. 5 4 4 3 2 2 1 1 1 1 1 1 1 2 3 8	Yds. 49 54 12 31 4 13 12 4 1 0 0 180 66	9.0 9.1 13.1 15.1 13.1 12.1 4.1 0.1 0.1 0.1 7.1	8 5 5 5 0 0 0 0 0 0 0	Long 30t 40 12 31 4 13 12 4 1 0 0 0 40 25	TD 1 0 0 0 0 0 0 0 0 0 0 1 0
Punting Scifres Chargers Opponents	No. 69 69 64	Yds. 2974 2974 2713	Avg. 43.1 43.1 42.4	Net 38.4 38.4 37.0	TB I 8 8 5	- 20 29 29 13	Lg. B 60 0 60 59 0
Punt Returns Parker Dwight Florence Chargers Opponents		Ret. 27 1 29 23	FC 10 5 0 15 23	Yds. 237 6 0 243 164	8.8 6.0 0.0 8.4 7.1		2 0 6 0 0 0 2 0
Kickoff Returns Dwight Chatman Welker Butler Neal Turner D. Edwards Chargers Opponents		Ret. 50 4 4 2 1 0 62 83	Yds. 1222 89 102 35 12 18 0 1478 1846	24, 22, 25, 17, 12, 18, 23,	3 5 5 0 0	87t 35 33 24 12 18 - 87t 96t	TD 1 0 0 0 0 0 0 1 2
Field Goals Kaeding Chargers Opponents Kaeding (48G, 29 (40G, 27G) (42N,	9G) () 19G	1/1 1/1 0/0 1 (23G, 51G)	20-29 9/11 9/11 1/11 (31G) (210 25G, 43G	30-39 2/2 2/2 6/9 5, 28G) (5	40- 5/6 5/6 2/6 3G, 28 3G) (51	i G) (29N	50+ 3/5 3/5 1/1 , 44G) () () (50G)

(40G, 27G) (42N, 19G) (29N, 52N, 25G, 43G) (23G, 23G) (51N, 40G) () (50G) (34G)

Defensive Tackles (solo-ast-total-pd-ff-fr): Edwards 105-46-151-14-30-4, Kiel 71-25-96-10-0-1-2, Godfrey 68-19-87-3-3-1-8, Wilson 52-23-75-4-1-0-2, Foley 48-17-65-12-5-2-4, Jammer 53-9-62-10-0-0-1, Leber 47-11-58-1-0-1-3, Olshansky 24-15-39-2-0-0-4, Davis 32-6-38-10-0-0-0, Cooper 25-8-33-2-0-1-1, Riorence 28-4-32-80-0-2, Williams 25-7-32-4-0-0-1, Fisk 19-11-30-2-0-0-1, Fletcher 24-3-27-5-0-1-0, Cesaire 18-6-24-3-0-0-1, Scott 14-5-19-2-0-0-5, Hillips 14-4-18-3-0-2-0, Hart 5-4-9-2-0-0-1, Moreno 6-2-8-0-0-0-1, Dingle 3-3-6-1-0-0-1, Wilhelm 5-0-5-2-0-0-0, Butler 3-1-4-0-0-0, Milligan 3-1-4-1-0-0-0, Ball 2-1-3-2-0-0-0, Downing 1-0-1-0-0-0

(4-12 Overall) Fourth AFC West - Marty Schottenheimer Home (2-6)*; Away (2-6)

Date	W/L	Score	Opponent	Att.
09/07	Ĺ	14-27	at Kansas City	78,048
09/14	L	13-37	Denver †	65,445
09/21	L	10-24	Baltimore †	52,028
09/28	L	31-34 OT	at Oakland	54,078
10/05	L	21-27	at Jacksonville	48,954
10/19	W	26-20	at Cleveland	73,238
10/27	L	10-26	Miami †*	73,014
11/02	L	7-20	at Chicago	61,500
11/09	W	42-28	Minnesota †	64,738
11/16	L	8-37	at Denver	75,217
11/23	L	27-34	Cincinnati †	52,069
11/30	L	24-28	Kansas City †	57,671
12/07	W	14-7	at Detroit	61,544
12/14	L	21-38	Green Bay †	64,978
12/21	L	24-40	at Pittsburgh	52,527
12/28	W	21-14	Oakland †	62,222
* Oct 27	Game F	Played at Arizon	na's Sun Devil Stadium	

*	0.0+	77	Cama	Dlavod	-+	Arinona	'-	C	Davil	Ctadium	
	UKI.	//	CIALLIE	Plaveu	dI.	AH/OHA	5	2011	DEVII	Stadium	

Oct. 27 dame Hayed dt / mzona 3 :	Jan Bevii Stadiam	
Team Statistics TOTAL FIRST DOWNS Rushing Passing Penalty Third Down: Made/Att. Third Down Pct. Fourth Down: Made/Att. Fourth Down Pct. TOTAL NET YARDS Avg. Per Game	Chargers 290 117 146 27 62/197 315 10/19 526 5167 322.9	Opponents 326 124 178 274 97/231 .420 10/18 .556 5593 3496
Avg. Per Jahle Total Plays Avg. Per Play NET YARDS RUSHING Avg. Per Game Total Rushes NET YARDS PASSING Avg. Per Game Sacked/Yards Lost Gross Yards Attempts/Completions Completion Pct. Had Intercepted	971 5.3 2146 134.1 417 3021 188.8 29/205 3226 525/297 .566 19	343.0 1072 5.2 2218 138.6 518 3375 210.9 30/200 3575 524/322 .615
PUNTS/AVERAGE NET PUNTING AVG. PENALTIES/YARDS FUMBLES/BALL LOST TOUCHDOWNS Rushing Passing Returns TIME OF POSSESSION	83/41.6 83/36.0 126/1016 20/12 38 16 21 1 27:52	74/42.7 74/36.4 110/1006 22/7 53 12 36 5 32:08

Score by Quarter Chargers Opponents	rs		Q1 60 121	Q2 86 140	Q3 50 60	Q4 117 117	OT 0 3	PTS. 313 441
Scoring Tomlinson Christie Boston E. Parker Flutie Gates Osgood Brees Lassiter Neal Norman Peelle Alexander Chargers Opponents	TD 17 0 7 3 2 2 2 1 1 1 1 0 38 53	RU 13 0 0 0 0 2 0 0 0 0 1 0 0 1 6 12	PA 4 0 7 3 0 2 2 1 0 0 1 1 0 21 36	RT 0 0 0 0 0 0 0 0 0 0 0 0 0 0 0 0 0 0 0	PAT 0/0 36/36 0/0 0/0 0/0 0/0 0/0 0/0 0/0 0/0 0/0 0/	FG 0/0 15/20 0/0 0/0 0/0 0/0 0/0 0/0 0/0 0/0 0/0	0 0 0 0 0 0 0 0 0	PTS. 102 81 444 18 12 12 12 6 6 6 6 6 7 313

2-Pt. Conversions: Alexander, Boston, **Chargers 2-2**, Opponents 0-0

Sacks: Scott 6.5, Dingle 6.0, R. Johnson 4.0, Leber 3.0, Wiley 3.0, Moreno 2.0, Cooper 1.0, Fisk 1.0, Leverette 1.0, Williams 1.0, Wilson 1.0, Edwards 0.5, **Chargers 30.0**, Opponents 29.0

Special Teams Tackles (solo-ast-total): Chatman 16-0-16, Polk 14-2-16, Osgood 8-1-9, Kiel 7-2-9, Cooper 8-0-8, Binn 7-1-8, House 7-1-8, Pinnock 5-0-5, Johnson 3-2-5, Florence 4-0-4, Gates 4-0-4, Bennett 2-0-2, Mattos 2-0-2, Peelle 2-0-2, Ross 2-0-2, Wilhelm 2-0-2, Christie 1-0-1, Fox 1-0-1, Norman 1-0-1, Scifres 1-0-1, Wilson 1-0-1

Rushing Tomlinson Flutie Dwight Brees Neal Caldwell L. Johnson E. Parker Boston Chatman Chargers Opponents		No. 313 33 9 21 18 5 4 3 8 417 518	Yds. 1645 168 88 84 40 39 26 21 18 17 2146 2218	Avg. 5.3 5.1 9.8 4.0 2.2 7.8 6.5 7.0 6.0 2.1 5.1 4.3	Long 73t 17 20 18 7 14 18 13 13 6 73t	TD 13 2 0 0 1 1 0 0 0 0 1 1 1 1 1 1 1 1 1 1 1
Receiving Tomlinson Boston Gates E. Parker Peelle Neal Dwight Osgood Caldwell Gilliam Norman Chatman Brees Chargers Opponents		No. 100 70 24 18 16 16 14 13 8 6 6 5 1 297	Yds. 725 880 389 244 133 62 193 278 80 95 72 54 21 3226 3575	Avg. 7.3 12.6 16.2 13.6 8.3 3.9 13.8 21.4 10.0 15.8 12.0 10.8 21.0 10.9 11.1	Long 73t 46t 48 33t 24 11 32 57t 15 37 21t 23 21t 73t	7D 4 7 2 3 3 1 0 0 2 0 0 1 0 1 21 36
Interceptions Jammer Davis Edwards Kiel Lassiter Cooper Wilson Chargers Opponents		No. 4 2 2 2 1 1 1 13 19	Yds. 6 48 27 15 38 25 -2 157 196	Avg. 1.5 24.0 13.5 7.5 38.0 25.0 -2.0 12.1 10.3	Long 6 41 15 15 38t 25 -2 41 32	TD 0 0 0 0 1 0 0 1
Punting Bennett Christie Chargers Opponents	No. 82 1 83 74	Yds. 3436 20 3456 3162	Avg. 41.9 20.0 41.6 42.7	20.0 36.0	B I-20 3 28 0 1 3 29 4 16	Lg. B 56 0 20 0 56 0 73 0
Punt Returns L Johnson E. Parker Dwight Chargers Opponents		Ret. 24 23 2 49 38	FC 5 2 2 9 20	Yds. 184 207 0 391 409	7.7 9.0 0.0 8.0	g. TD 21 0 49 0 2 0 49 0 80t 2
Kickoff Retur L. Johnson Dwight Florence Chatman Pinnock Carson TM Neal Peelle Scott Chargers Opponents	ns	Ret. 50 22 4 2 2 1 1 1 84	Yds. 1151 488 47 31 50 13 1 14 9 1804	23.0 22.2 11.8 15.5 25.0 13.0 1.0 14.0 9.0	Long 60 32 24 23 41 13 1 14 9 60 85t	TD
Field Goals Christie Chargers Opponents	==1/5	1/1 1/1	20-29 6/6 6/6 5/6	30-39 3/3 3/3 5/6	40-49 3/7 3/7 12/13	50+ 2/3 2/3 1/1

Opponents U/U 5/6 5/6 12/13 1/1 Christie () (19G, 25G) (24G, 50N) (32G) () (44G, 50G, 43N, 42G, 32G) (51G) (46N) () () (48G, 26G) (40B, 48B, 21G) () (20G, 26G) (31G) ()

Defensive Tackles (solo-ast-total-pd-ff-fr): Edwards 124-38-162-9-1-0, Moreno 78-17-95-4-1-2, Wilson 63-19-82-8-3-0, Leber 64-11-75-1-1-0, Jammer 57-14-71-13-0-1, Kiel 52-7-59-4-0-0, Lassiter 51-8-59-1-1-0, Davis 45-13-58-10-0-0, Fisk 41-10-51-0-0-1, Wiley 38-13-51-4-2-1, Dingle 31-6-37-1-2-1, Williams 24-9-33-1-1-0, Leverette 17-6-23-0-0-0, Fox 18-4-22-20-0, Scott 14-4-18-1-0-0, Florence 16-0-16-2-0-0, Johnson 12-1-13-0-2-0, Cooper 5-3-8-1-0-0, Polk 5-1-6-0-0-0, Salave'a 2-3-5-1-0-0, House 3-0-3-4-0-0, Cody 2-1-3-0-0-0, Cesaire 1-2-3-0-0-0, Carson 2-0-2-1-0-0, Hand 2-0-2-0-0

Passing	Att.	Comp.	Yds.	Comp.%	Yds./Att.	TD	TD%	Int.	Int.%	Long	Sack/Lost	Rating
Brees	356	205	2108	.576	5.92	11	.031	15	.042	68t	21/178	67.5
Flutie	167	91	1097	.545	6.57	9	.054	4	.024	73t	8/27	82.8
Bennett	1	0	0	.000	0.00	0	.000	0	.000	0	0/0	39.6
Tomlinson	1	1	21	100.0	21.00	1	100.0	0	.000	21t	0/0	158.3
Chargers	525	297	3226	.566	6.14	21	.040	19	.036	73t	29/205	73.1
Opponents	524	322	3575	.615	6.82	36	.069	13	.025	60t	30/200	94.3



(8-8 Overall) Third AFC West - Marty Schottenheimer Home (5-3); Away (3-5)

Date 09/08 09/08 09/15 09/22 09/29 10/06 10/13 11/10 11/17 11/24 12/08 12/15 12/22	W/L W W W U U U U U U U U U U U U U U U U	Score 34-6 34-6 24-3 23-15 21-14 9-26 35-34 27-21 OT 13-44 24-28 20-17 OT 3-30 30-27 OT 7-27 13-20 22-24 28-21 OT	at Cincinnati Houston † at Arizona New England † at Denver Kansas City † at Oakland New York Jets † at St. Louis San Francisco † at Miami Denver † Oakland † at Buffalo at Kansas City	53,705 56,098 28,980 66,463 75,065 58,995 60,974 59,772 66,093 67,161 73,138 66,357 67,968 61,838 77,899
12/22	L	22-24 28-31 OT	at Kansas City Seattle †	77,899 52,159

12/08 L 12/15 L 12/22 L 12/29 L	1:	7-27 3-20 2-24 8-31 (OT.	Oakla at Bu at Ka Seat	ffalo nsas City			67,968 61,838 77,899 52,159
Team Statistic TOTAL FIRST D Rushing Passing Penalty Third Dov Third Dov Fourth Do Fourth Do Fourth Do Fourth Do TOTAL NET YAI Avg. Per C Total Play Avg. Per C Total Rusl NET YARDS RU Avg. Per C Sacked/Y Gross Yar Attempts Completic Had Inter PUNTS/AVERA NET PUNTING A PENALTIES/YAF FUMBLES/BAI TOUCHDOWNS Rushing Passing Passing Passing Rushing Passing Passing TIME OF POSSI		78/21 377 4/11 333 532 332. 102 5. 2133 133. 466 318 199, 24/18 336 538/32 .600 1 100/800 16/4 4 1 1	376001235882766830842683580974	 3 60 88	onents 326 91 205 30 33/218 381 7/11 636 6034 377.1 1056 5.7 1739 108.7 410 4295 268.4 39/231 4526 30/333.2 33/854 16/10 43 15 26 2 30:03			
Score by Quarte Chargers Opponents	rs		Q1 61 103	Q2 109 86	Q3 63 65	Q4 88 110	OT 12 3	PTS. 333 367
Scoring Tomlinson Christie Conway Caldwell Dwight McCrary Edwards Alexander Brees Fletcher Johnson McNeil Norman E. Parker Chargers Opponents	TD 15 0 7 3 3 3 2 1 1 1 1 1 1 40 43	RU 14 0 2 0 1 0 0 0 1 1 0 0 1 1 1 1 1 1 1 1 1	PA 1 0 5 3 2 3 0 1 0 0 0 1 17 26	RT 0 0 0 0 0 0 0 0 0 0 0 0 0 0 0 0 0 0 0	PAT 0/0 35/36 0/0 0/0 0/0 0/0 0/0 0/0 0/0 0/0 0/0 0/	FG 0/0 18/26 0/0 0/0 0/0 0/0 0/0 0/0 0/0 0/0 0/0 0/		PTS. 90 89 42 20 18 18 12 6 6 6 6 6 3333 367

2-Pt. Conversions: Caldwell, **Chargers 1-3**, Opponents 1-1

Sacks: Johnson 6.5, Wiley 6.0, Leber 5.0, Dingle 4.0, Carson 3.5, Fisk 3.0, J. Williams 2.5, Harrison 2.0, Molden 2.0, Scott 2.0, Seau 1.5, Polk 1.0, Chargers 39.0, Opponents 24.0

Special Teams Tackles (solo-ast-total): Polk 13-0-13, Goodspeed 11-1-12, Moreno 8-3-11, Ruff 10-0-10, Peelle 7-0-7, Beckett 5-0-5, Chatman 4-0-4, Lyle 3-1-4, Cody 3-0-3, Leber 3-0-3, Sanchez 3-0-3, Jammer 2-1-3, Bennett 2-0-2, Caldwell 2-0-2, Christie 2-0-2, Fletcher 2-0-2, Jenkins 2-0-2, McCrary 2-0-2, Binn 1-1-2, Norman 1-1-2, Fox 1-0-1, Richey 1-0-1

Rushing Tomlinson Brees Fletcher Dwight Conway Chatman Caldwell Flutie McCrary Chargers Opponents		No. 372 38 26 12 7 6 2 1 2 466 410	Yds. 1683 130 128 108 53 19 9 6 1 2137 1739	Avg. 4.5 3.4 4.9 9.0 7.6 3.2 4.5 6.0 0.5 4.6	Long 76 15 15 20 22 11 6 6 6 6 6 15	TD 14 1 1 2 0 0 0 19 15
Receiving Tomlinson Conway Dwight Alexander Caldwell McCrary E. Parker Norman Fletcher Chatman Peelle Chargers Opponents		No. 79 57 50 45 22 22 17 16 10 3 3 324 375	Yds. 489 852 623 510 208 96 268 201 62 44 15 3368 4526	Avg. 6.2 14.9 12.5 11.3 9.5 4.4 15.8 12.6 6.2 14.7 5.0 10.4	Long 30 52t 42 32 26 25 31t 29 13 25 10 52t	TD 1 5 2 1 3 3 1 1 0 0 0 17 26
Interceptions Edwards Molden Lyle Harrison Wiley Fox Seau McNeil Moreno Chargers Opponents		No. 5 3 2 2 1 1 1 1 1 17 16	Yds. 95 9 26 2 40 25 25 16 8 246 204	Avg. 19.0 3.0 13.0 40.0 25.0 25.0 16.0 8.0 14.5	Long 46 8 26 2 40 25 25 16 8 46 45	1 0 0 0 0 0 0 0 0 0 0 0
Punting Bennett Chargers Opponents	No. 87 89 83	Yds. 3540 3540 3332	Avg. 40.7 39.8 40.1	34.3 34.3	B I-20 6 31 6 31 .3 16	Lg. B 63 2 63 2 61 1
Punt Returns Dwight Vanover Caldwell Chargers Opponents		Ret. 19 16 2 37 36	FC 11 4 0 15 28	Yds. 231 86 -2 315 369	5.4 1 -1.0 8.5 3	g. TD 7 0 6 0 0 0 7 0 2t 1
Kickoff Return Jenkins Vanover Caldwell Dwight Carson Fletcher Chargers Opponents	15	Ret. 40 14 9 8 1 73 53	Yds. 925 323 220 166 14 22 1670 1059	Avg. 23.1 23.1 24.4 20.8 14.0 22.0 22.9 20.0	56 39 39 26 14 22 56	TD 0 0 0 0 0 0 0 0 0 0 0
Field Goals Christie Chargers Opponents Christie (28G, 2 (38G, 42N) (42 49G, 24G) (260	0 ((7G) (36)/0)/0)/0 5G) (50N)	20-29 8/8 8/8 9/10 (50B) (240 9N, 38B, 2	30-39 5/6 5/6 6/6 5)()()()()(27G)()(3	40-49 4/9 4/9 3/9 41G) (44B, 3 9G, 44N, 53	50+ 1/3 1/3 3/6 6G, 40G) (G) (30G,

49G, 24G) (26G, 29G)

Defensive Tackles (solo-ast-total-pd-ff-fr): Edwards 100-29-129-11-0-1, Harrison 69-19-88-8-2-0, Seau 60-24-84-7-1-0, McNeii 72-7-79-12-0-4, Molden 68-11-79-9-2-2, Jammer 56-8-64-10-0-0, Leber 40-9-49-1-3-0, Johnson 31-9-40-1-0-1, Fisk 28-10-38-0-0-0, Wiley 31-5-36-5-1-0, Beckett 32-2-34-2-1-0, Moreno 28-4-32-1-0-0, Carson 22-9-31-3-0-1, Lyle 23-4-27-2-1-0, Dingle 24-1-25-0-0-1, Williams 20-4-24-2-1-0, Fox 17-6-23-3-0-0, Scott 8-0-8-2-1-0, Ruff 4-0-4-0-0-0, Scott 8-0-8-2-1-0, Ruff 4-0-4-0-0-0, Scott 8-3-1-4-0-0-0, Wilson 3-0, Scott 8-3-1-4-0-0-0, Scott 8-3-1-4-0-0 Sanchez 4-0-0-0, Cody 3-1-4-0-0-0, Polk 3-1-4-0-0-0, Wilson 3-0-3-0-0-0, Binn 0-1-1-0-0-0

Passing	Att.	Comp.	Yds.	Comp.%	Yds./Att.	TD	TD%	Int.	Int.%	Long	Sack/Lost	Rating
Brees	526	320	3284	.608	6.24	17	.032	16	.030	52t	24/180	76.9
Flutie	11	3	64	.273	5.82	0	.000	0	.000	47	0/0	51.3
Caldwell	1	1	20	1.000	20.00	0	.000	0	.000	20	0/0	118.8
Chargers	538	324	3368	.602	6.26	17	.032	16	.030	52t	24/180	76.5
Opponents	607	375	4526	.618	7.46	26	.043	17	.028	99t	39/231	87.2

(5-11 Overall) Fifth AFC West - Mike Riley Home (4-4); Away (1-7)

	• • • • • • • • • • • • • • • • • • • •	, ,		
Date 09/09 09/23 09/30 10/07 10/14 10/21 10/28 11/04 11/11 11/18 11/25 12/02 12/09 12/15 12/13 12/13	W/L W W L L W W L L L L L L L	Score 30-3 33-21 28-14 16-20 26-29 OT 27-10 27-24 20-25 16-26 24-34 17-20 10-13 OT 14-24 6-13 17-20 22-25	Opponent Washington † at Dallas Cincinnati † at Cleveland at New England Denver † Buffalo † Kansas City † at Denver at Oakland Arizona † at Seattle at Philadelphia Oakland † at Kansas City Seattle †	Att. 60,629 63,430 56,048 73,018 60,292 67,521 63,698 58,789 74,951 61,960 49,398 55,466 65,438 67,349 76,131 51,412
Team Sta			Chargers	Opponents
TOTAL FI	IRST DO	WNS	290	290

Team Statistics TOTAL FIRST DOWNS			Charge 29		Орр	onents 290		
Rushing Passing			17	92 77		99 166		
Penalty Third Down: Made/Att. Third Down Pct.			79/22 .35	57	84/22 .37			
Fourth Down: Made/Att. Fourth Down Pct. TOTAL NET YARDS			.7 <u>9</u> 520	00		7/12 .583 4904		
Avg. Per Game Total Plays Avg. Per Play			325 101 5			306.5 1025 4.8		
NET YARDS RUSHING Avg. Per Game Total Rushes			169 105 43	.9		1504 94.0 449		
NET YARDS PASSING Avg. Per Game Sacked/Yards Lost			350 219 27/18)5 .1		3400 212.5 41/218		
Gross Yards Attempts/Completions Completion Pct.			368 548/30	35)9		3618 35/317 .593		
Had Intercepted PUNTS/AVERAGE NET PUNTING AVG.				L8 4	(19 90/42.1 36.8		
PENALTIES/YARDS FUMBLES/BALL LOST TOUCHDOWNS			97/77 26/1	77		79/632 33/12 35		
Rushing Passing Returns				13 16 6		10 24		
TIME OF POSSESSION			30:1			29:45		
Chargers 8	1	Q2 51	Q3 81	Q4 119	OT 0	PTS. 332		

Opponents			60	109	46	100	6	321
Scoring	TD	RU	PA	RT	PAT	FG	S	PTS.
Richey	0	0	0	0	26/26	21/32	0	89
Tomlinson	10	10	0	0	0/0	0/0	0	60
Conway	7	1	6	0	0/0	0/0	0	42
Christie TM	0	0	0	0	6/6	9/11	0	33
J. Graham	5	0	5	0	0/0	0/0	0	30
F. Jones	4	0	4	0	0/0	0/0	0	24
Dwight	2	1	0	1	0/0	0/0	0	12
Jenkins	2	0	0	2	0/0	0/0	0	12
Flutie	1	1	0	0	0/0	0/0	0	6
Harris	1	0	0	1	0/0	0/0	0	6
Heiden	1	0	1	0	0/0	0/0	0	6
Johnson	1	0	0	1	0/0	0/0	0	6
Perry	1	0	0	1	0/0	0/0	0	6
Chargers	35	13	16	6	32/32	30/43	0	332
Opponents	35	10	24	1	31/33	26/35	0	321

2-Pt. Conversions: **Chargers 0-3**, Opponents 1-2

Sacks: Wiley 13.0, Johnson 9.5, R. Harrison 3.5, Carson 3.0, Dixon 2.0, Parrella 2.0, Dingle 1.0, Fontenot 1.0, L. Harrison 1.0, Moreno 1.0, Rogers 1.0, Ruff 1.0, Seau 1.0, Tanuvasa 1.0, Chargers 41.0, Opponents 27.0

Special Teams Tackles (solo-ast-total): Humphrey 9-5-14, Harris 10-2-12, Carswell 10-0-10, Jenkins 10-0-10, Moreno 9-1-10, Beckett 6-0-6, Sanchez 5-0-5, McCrary 4-1-5, Rogers 4-1-5, Cody 4-0-4, Holecek 4-0-4, Polk 4-0-4, Perry 1-3-4, Binn 3-0-3, Ruff 3-0-3, Richey 2-1-3, L. Harrison 2-0-2, Heiden 2-0-2, Fletcher 1-0-1

Rushing Tomlinson Flutie Conway Fletcher Dwight Brees McCrary Jenkins Chargers Opponents		No. 339 53 7 29 2 2 1 435 449	Yds. 1236 192 116 107 24 18 3 -1 1695 1504	Avg 3.6 3.6 16.6 3.7 12.0 9.0 1.5 -1.0 3.5	5 5 5 7 1 1 1 1 1 1 1 1 1 1 1 1 1 1 1 1	rg TD 10 10 10 10 10 10 10 10 10 10 10 10 10
Receiving Conway Tomlinson J. Graham F. Jones Dwight Fletcher Gaylor McCrary Heiden R. Jones TM Batteaux Harris Chargers Opponents		No. 71 59 52 35 25 23 14 13 8 5 3 1 309 317	Yds. 1125 367 811 388 406 184 217 71 55 29 25 7 3685 3618	Avg 15.6 6.2 15.6 11.1 16.2 8.0 15.5 5.6 6.9 7.0 11.9	3 7 2 6 6 3 7 2 2 3 3 3 3 3 3 3 3 3 3 3 3 3 3 3 3	rg TD 6 6 7 0 0 6 6 1 1 0 0 0 0 0 0 0 0 0 0 0 0 0 0
Interceptions McNeil R. Harrison Perry Cody Beckett Dixon Seau Fontenot Molden Chargers Opponents		No. 8 2 2 1 1 1 1 1 1 1 1 1 1 1 1 1 1 1 1 1	Yds. 55 51 37 3 8 6 2 0 0 162	Avg 6.9 25.5 18.5 1.5 8.0 6.0 0.0 8.5 7.5	Lor 3 2 3 3 3 3 3 3 3 3 3 3 3 3 3 3 3 3 3	
Punting Bennett Chargers Opponents	No. 78 78 90	Yds. 3308 3308 3789	Avg. 42.4 42.4 42.1	Net 36.9 36.9 36.8	TB I-20 4 25 4 25 3 25	Lg. B 62 0 62 0 63 0
Punt Returns Dwight Milburn TM R. Jones TM Chargers Opponents		Ret. 24 17 3 44 32	FC 12 4 0 16 15	Yds. 271 139 5 415 346	Avg. 11.3 8.2 1.7 9.4 10.8	Lg. TD 84t 1 19 0 5 0 84t 1 40 0
Kickoff Return Jenkins R. Jones TM Carson Fletcher Harris Whitman Chargers Opponents	ns	Ret. 58 4 1 1 66 64	Yds. 1541 126 10 11 19 9 1716 1671	Avg 26.0 31.1 10.0 11.0 9.0 26.0 26.0	6 9 7 7 7 1 1 1 1 1 1 1 1 1 1 1 1 1 1 1 1	ng TD 33t 2 44 0 0.0 0 0.1 0 99 0 99 0 99 0
Field Goals Richey Christie TM Chargers Opponents Richey (21G, 4 38G) (29G) (26 Christie () () () () 25G, 40G, 41G	8G, 32 N, 27G G) (25I	0/0 1: 0/0 4 0/0 1 :	0-29 3/15 4/4 7/19 1/11 24G, 23G 5, 51G) (3 N) (53N) ((26G) (34	30-39 4/7 3/5 7/12 6/6 i, 41N, 4 7G, 25G,) () (46N N, 37N) (40-49 3/7 2/2 5/9 7/16 3G) (38N) 36N, 41N) () 29G, 31G)	50+ 1/3 0/0 1/3 1/1 (22G, 21G) (43N, 48G

Defensive Tackles (solo-ast-total-pd-ff-fr): R. Harrison 91-17-108-13-2-1, Seau 84-12-96-6-2-1, Beckett 72-21-93-5-1-1, McNeil 65-12-77-16-1-0, Ruff 59-15-74-4-0-1, Parrella 61-6-67-1-0-1, Dixon 48-14-62-3-0-0, Cody 53-6-59-5-0-0, Wiley 38-9-47-2-5-0, Johnson 28-10-38-1-2-2, Carson 24-9-33-3-0-2, Perry 20-4-24-5-1-1, Molden 18-1-19-5-0-0, L. Harrison 15-2-17-1-0-0, Sanchez 14-0-14-1-0-0, Dingle 10-1-11-1-0-0, Holecek 8-1-9-0-0-0, Mohring 5-3-8-1-0-0, Carswell 4-3-7-0-0-0, Fontenot 4-3-7-1-0-0, Moreno 5-1-6-0-1-0, Rogers 3-1-4-0-0-0, Williams 2-0-2-0-0-1, Turner 1-1-2-0-0-0, Harris 1-0-1-0-1-1, Tanuvasa 1-0-1-0-0-0, Richey 0-1-1-0-0-0

Passing	Att.	Comp.	Yds.	Comp.%	Yds./Att.	TD	TD%	Int.	Int.%	Long	Sack/Lost	Rating
Flutie	521	294	3464	.564	6.65	15	.029	18	.035	78	25/168	72.Ō
Brees	27	15	221	.556	8.19	1	.037	0	.000	40	2/12	94.8
Chargers	548	309	3685	.564	6.72	16	.029	18	.033	78	27/180	73.1
Opponents	535	317	3618	.593	6.76	24	.045	19	.036	80t	41/218	79.8

Home (1-7); Away (0-8)										
Date W/L 09/03 L 09/10 L 09/17 L 09/24 L 10/01 L 10/15 L 10/29 L 11/12 L 11/12 L 11/19 L 12/03 L 12/10 L 12/17 L 12/14 L	5core 6-9 27-28 10-42 12-20 31-55 7-21 24-27 13-15 15-17 7-17 37-38 17-16 17-45 3-24 22-30 21-34	2 7 7 7 7 7 7 7 8 8 8 8	at O. New at Kansel Seat St. Denverse Biological St. Miar at Denverse San at Bansel Seat Cansel Seat C	: Louis /er † uffalo and † eattle ni † enver sas City † Francisco altimore arolina burgh †		56,373 51,300 77,604 47,233 66,010 56,079 72,351 66,659 59,884 56,896 75,218 47,228 57,255 68,805 72,159 50,809				
Team StatisticsChargersOpponentsTOTAL FIRST DOWNS251312										
Rushing Passing Passing Penalty Third Down Third Down Fourth Dow Fourth Pars Avg. Per Gar Total Pushe Avg. Per Gar Total Rushe NET YARDS PASSI Avg. Per Gar Sacked/Yard Gross Yard Gross Yard Gross Yard Attempts/C Completion Had Interce PUNTS/AVERAGE NET PUNTING AV PENALTIES/YARD FUMBLES/BALL L TOUCHDOWNS Rushing Passing Returns TIME OF POSSES:	Made// Pct. r: Made n Pct. S me y liNIG me s s NG me ds Lost ompletic Pct. S OST	/Att.		72/22 33/3/3/2-23 3/3/2-25 433 2688 98 4 1006 666 33-322 2022 53/33/3-55-55 92/466 121/100 38/2	53 53 53 53 54 54 54 54 54 54 54 54 54 54	55 59 10	76 195 41 91/242 .376 5/9 .556 4959 1061 4.7 1422 88.9 470 3537 221.1 39/249 3786 52/326 1/41.5 50 10 33 7 31:52			
Score by Quarters Chargers		Q1 58	Q2 99	Q3 60	Q4 52	OT O	PTS. 269			
Carney Conway F. Jones Fletcher J. Graham Chancey Fazande McCrary Dixon Dumas Gaylor Harrison Heiden R. Jenkins Turner Fontenot Chargers	TD RL 0 0 0 0 0 0 0 0 0 0 0 0 0 0 0 0 0 0 0	0 0 5 5 5 1 4 4 6 6 6 6 6 6 6 6 6 6 6 6 6 6 6 6 6	128 RT 0 0 0 0 0 0 1 1 0 1 0 5 7	PAT 27/27 0/00 0/00 0/00 0/00 0/00 0/00 0/0	122 FG 18/25 0/0 0/0 0/0 0/0 0/0 0/0 0/0 0/0 0/0 0/	3 0 0 0 0 0 0 0 0 0 0 0 0 0 0 0 0 0 0 0	975 81 30 24 24 12 12 12 6 6 6 6 6 6 6 2 269 440			

(1-15 Overall) Fifth AFC West - Mike Riley

2-Pt. Conversions: **Chargers 0-4**, Opponents 1-4

Sacks: Parrella 7.0, Harrison 6.0, Mickell 6.0, Dixon 5.0, Fontenot 4.0, Seau 3.5, Dingle 2.5, Beckett 1.0, Dumas 1.0, Lewis 1.0, Rusk 1.0, Williams 1.0, **Chargers 39.0**, Opponents 53.0

Special Teams Tackles (solo-ast-total): Tovar 11-1-12, McCrary 11-0-11, Beckett 10-0-10, Turner 9-0-9, Taylor 8-1-9, Rusk 8-0-8, Heiden 7-0-7, Humphrey 6-1-7, Bynum 5-0-5, Darden 5-0-5, Davis 4-0-4, Reeves 3-1-4, Binn 3-0-3, Fletcher 3-0-3, Ruff 3-0-3, Denton 2-1-3, Bennett 1-0-1, Brown 1-0-1, Hatcher 1-0-1, Jackson 1-0-1

Rushing Fletcher Fazande Chancey Leaf Conway Bynum Harbaugh Moreno McCrary R Chargers Opponents	No. 116 119 42 28 3 7 16 5 7 8 351 470	Yds. 384 368 141 54 31 26 24 20 8 6 1062 1422	Avg. 3.3 3.1 3.4 1.9 10.3 3.7 1.5 4.0 1.1 0.8 3.0 3.0	21 26 14 14 13 9 7 13 4 4 26	3 2 2 0 0 0 0 0 0 0 0 7
Receiving F. Jones J. Graham Conway Fletcher R. Jones McCrary Fazande Gaylor Heiden Ricks TM Bynum Jacquet Davis Chancey R. Jenkins	No. 71 55 53 48 22 18 16 13 6 13 1	Yds. 766 907 712 355 253 141 104 182 32 35 13 25 8 6 6 1 1 1 1 1 1 1 1 1 1 1 1 1 1 1 1 1	Avg. 1.8 16.5 13.4 7.4 11.5 7.8 6.5 14.0 5.3 11.7 6.5 25.0 8.0 6.0 1.0	Long 44 83t 68t 26 34 19 17 62t 10 23 7 25 8 6	5 4 5 1 0 2 0 1 1 0 0 0 0 0 0 0 0 0 0 0 0 0 0
Chargers Opponents Unterceptions Harrison Seau Turner Dumas Dixon Ruff D. Jenkins Beckett Lewis Brown Chargers Opponents	311 326 No. 6 2 1 1 1 1 1 1 1 1 1 1 1 1 1 1 1 1 1 1	3540 3786 Yds. 97 2 75 56 36 18 16 7 6 0 313 515	11.4 11.6 Avg. 16.2 1.0 75.0 56.0 36.0 18.0 16.0 0.0 19.6 17.2	83t 68t Long 63t 2 75t 56t 36t 18 16 7 3 0 75t 69t	19 33 TD 1 0 1 1 0 0 0 0 0 4 3
Punting No Bennett 9 Chargers 9		Avg. 46.2 46.2 41.5	Net TB 36.2 10 36.2 10 36.4 10	1-20 L 23 6 23 0	g. B 56 0 56 0
Punt Returns Jacquet TM R. Jones J. Graham Dumas D. Jenkins Chargers Opponents	Ret. 30 9 3 1 1 44 51	FC 8 3 6 0 0 17 10	211 53 7 1 0 272	/g. Lg. 7.0 35 5.9 17 2.3 7 1.0 1 0.0 0 5.2 35 64t	TD 0 0 0 0 0 0 0
Kickoff Returns R. Jenkins Bynum D. Graham Jacox R. Jones Chargers Opponents	Ret. 67 13 1 1 83 61	Yds. 1531 242 0 8 11 1792 1471	Avg. 22.9 18.6 0.0 8.0 11.0 21.6 24.1	93t 39 0 8 11 93t 98t	TD 1 0 0 0 0 1 1
Field Goals Carney Chargers Opponents Carney () (42G, 49 (36G) (40B) (51N, (47G) (37B) ()	1/1 1/1 1/1 1 9G) (54G, 51N	I) (41G, 28	5/7 5/7 10/11 G, 24G, 45G	7/10 2/ 7/10 2/ 4/7 2/) (37G, 49N)	4 2 (34N)

Defensive Tackles (solo-ast-total-pd-ff-fr):Harrison 101-26-127-17-1-0, Seau 103-19-122-11-1-0, Dumas 64-11-75-6-0-0, Ruff 54-14-68-5-0-1, Parrella 54-11-65-6-1-0, Dixon 53-9-62-6-0-1, D. Jenkins 50-5-55-5-0-0, Williams 46-7-53-1-1-0, Beckett 28-11-39-2-0-0, Brown 28-7-35-10-0-0, Mickell 34-1-35-1-2-0, Lewis 28-2-30-4-1-1, Fontenot 21-4-25-1-1-0, Dingle 15-1-16-2-0-0, Darden 13-2-15-0-0-0, Mohring 9-2-11-0-0-0, Jackson 9-0-9-0-0-0, Turner 8-0-8-1-0-0, Tovar 5-2-7-0-0, Smith 5-1-6-1-0-0, Rusk 5-0-5-0-0, Denton 3-0-3-1-0-0, Hatcher 3-0-3-0-0-0, Taylor 3-0-3-0-0-0, Carson 2-0-2-0-0-0, Simpson 2-0-2-0-0-1, Harvey 1-0-1-0-0-0, Humphrey 1-0-1-0-0-0

Passing	Att.	Comp.	Yds.	Comp.%	Yds./Att.	TD	TD%	Int.	Int.%	Long	Sack/Lost	Rating
Leaf	322	161	1883	.500	5.85	11	.034	18	.056	83t	31/155	56.2
Harbaugh	202	123	1416	.609	7.01	8	.040	10	.050	62t	14/96	74.6
Moreno	53	27	241	.509	4.55	0	.000	2	.038	26	8/51	47.8
Chancey	1	0	0	.000	0.00	0	.000	0	.000	0	0/0	39.6
Chargers	578	311	3540	.538	6.12	19	.033	30	.052	83t	53/302	61.8
Opponents	552	326	3786	.591	6.86	33	.060	16	.029	68t	39/249	87.7

1999 FINAL STATISTICS

(8-8 Overall) Third AFC West - Mike Riley Home (4-4); Away (4-4)											
Date 09/19 09/26 10/03 10/10 10/17 10/24 10/31 11/07 11/14 11/21 11/28 12/05 12/12 12/19 12/26 01/02	W/L W U W W L L L L U W W W W W W W W W W W	19 20 11 (0 17 20 21 21 21 21	ore 4-7 9-27 1-14 0-10 3-31 0-34 7-33 9-28 0-23 (7-35 3-10 9-16 9-12 3-20 2-6	DΤ	at C India Kan at E Sea Gree at K Den at C Chic at M Clev at S at M	onent incinnati anapolis † sas City † etroit ette † en Bay † ansas City ver † ansas City ver † dinnesota eland † eattle fliami land † enver		Att. 47,660 56,942 58,099 61,481 59,432 68,274 78,473 61,204 43,353 56,055 64,232 53,147 66,318 73,765 63,846 69,278			
		1\ 1\1\1\						Орр	onents		
Team Statistics Chargers TOTAL FIRST DOWNS 262 Rushing 69 Passing 171 Penalty 22 Third Down: Made/Att. 89/242 Third Down Pct. .368 Fourth Down Pct. .429 TOTAL NET YARDS 4589 Avg. Per Game 286.8 Total Plays 1039 Avg. Per Game 77.9 Total Rushes 410 NET YARDS PASSING 3343 Avg. Per Game 208.9 Sacked/Yards Lost 46/284 Gross Yards 3627 Attempts/Completions 583/332 Completion Pct. 569 Had Intercepted 24 PUNTS/AVERAGE 89/43.9 NET PUNTING AVG. 38.7 PENALTIES/YARDS 104/823 FUMBLES/BALL LOST 29/11							54	279 787 181 21 21 34/229 367 6/11 545 4905 306.6 1022 4.8 82.6 432 33847 15,574 15,5740.5 35,22 7,7909 30/12			
Pas	shing sing						10 12		8 24		
TIME OF	urns POSSES	SSION	J			30:0	3		30:00		
Score by C Chargers Opponen	,	i		Q1 40 91	Q2 112 80	Q3 46 93	Q4 71 49	OT 0 3	PTS. 269 316		
Scoring Carney Means Stephens Bynum Fazande J. Grahan F. Jones Lewis Davis Dixon C. Jones McCrary Penn Ricks Chargers Oppone	1	TD 0 5 4 3 2 2 2 2 1 1 1 1 0 25 34	RU 0 4 3 1 2 0 0 0 0 0 0 0 0 0 0 0 0 0 0 0 0 0 0	PA 0 1 1 2 0 2 2 0 1 0 1 1 1 0 1 2 2 4	RT 0 0 0 0 0 0 0 0 0 0 0 0 0 0 0 0 0 0 0	PAT 22/23 0/0 0/0 0/0 0/0 0/0 0/0 0/0 0/0 0/0 0/	FG 31/36 0/0 0/0 0/0 0/0 0/0 0/0 0/0 0/0 0/0 0/	\$ 0 0 0 0 0 0 0 0 0 0 0 0 0 0 0 0 0 0 0	PTS. 115 30 24 18 12 12 12 66 66 66 2 269 316		

2-Pt. Conversions: Ricks, **Chargers 1-2**, Opponents 0-0

Sacks: Johnson 10.5, Parrella 5.5, Fontenot 5.0, Dixon 4.0, Hand 4.0, Seau 3.5, Dumas 2.0, Mohring 2.0, Bush 1.0, Harrison 1.0, Simien 1.0, Williams 1.0, Harden 0.5, Chargers 41.0, Opponents 46.0

Special Teams Tackles (solo-ast-total): McCray 15-0-15, Rusk 13-0-13, Ruff 1:1-1-12, Hamilton 8-2-10, Turner 9-0-9, Davis 6-3-9, Bynum 7-0-7, Reeves 5-1-6, Dixon 4-0-4, Stephens 4-0-4, Shaw 3-1-4, Perry 3-0-3, Binn 2-0-2, Carney 2-0-2, Fletcher 2-0-2, Heiden 2-0-2, Reed 2-0-2, Jackson 1-1-2, Bennett 1-0-1, Brown 1-0-1, Harrison 1-0-1, Penn 1-0-1, Simien 1-0-1, Spencer 1-0-1

Rushing Fazande Bynum Means Fletcher Harbaugh Stephens Ricks Kramer Bennett C. Jones Chargers Opponents		No. 91 92 112 48 34 24 2 5 1 1 410 432	Yds. 365 287 277 126 126 61 11 0 -8 1246 1321	Ave 4. 3. 2. 2. 3. 2. 5. 0. 0. 8. 3. 3. 3.	0 1 5 6 7 5 5 2 0 0	Long 54 25 15 16 16 9 7 3 0 -8 54	TD 2 1 4 0 0 0 3 0 0 10 8
Receiving J. Graham F. Jones Fletcher Ricks McCrary Stephens Penn Bynum Davis C. Jones Means Still TM Pupunu Seau Reed Chargers		No. 57 56 45 40 37 18 17 16 12 10 9 8 4 2 1 332	Yds. 968 670 360 429 201 133 257 209 137 90 51 96 17 8 1	Ave 17. 12. 8. 10. 5. 7. 15. 13. 11. 9. 5. 12. 4. 4. 1. 10.	0 0 0 7 4 4 1 1 4 0 7 0 3 0 0 9	Long 54 36 25 50 38 22 43 80 46 44 12 28 11 6 1	t 1 t 1 0 0 0 0 t 12
Opponents Interceptions		315 No.	3847 Yds.	12. A vg] .	81 Long	TD
Lewis Spencer Dumas Dimry Seau Simien Harrison Chargers Opponents		4 4 2 2 1 1 1 15 24	9 1 92 1 16 4 0 123 196	2. 0. 46. 0. 16. 4. 0. 8. 8.	3 0 5 0 0 0	5 1 68 1 16 4 0 68 38	0 0 0 0 0 0 0 0
Punting Bennett Chargers Opponents	No. 89 89 85	Yds. 3910 3910 3439	Avg. 43.9 43.9 40.5	Net 38.7 38.7 35.2	TB 6 6 8	32 32 32 22	Lg. B 60 0 60 0 64 2
Punt Returns Penn C. Jones Reed Turner Chargers Opponents		Ret. 21 9 3 1 34 41	FC 19 6 0 0 25 21	Yds. 148 93 49 0 290 343	7. 10. 16. 0. 8.	0 3 3 0 5	Lg. TD 18 0 33 0 21 0 0 0 33 0 28 0
Kickoff Returns Bynum Stephens Fletcher Reed McCrary Still Chargers Opponents	i	Ret. 37 18 7 5 1 69 67	Yds. 781 335 112 72 4 0 1312		.1 .6 .0 .4 .0 .0	28 22 21 4 0 37 49	TD 0 0 0 0 0 0 0 0 0 0 0 0 0 0 0 0 0 0 0
Field Goals Carney Chargers Opponents Carney (27G, 23 (28G) () (46G) (3 42G, 28G, 41G)	G. 21	2/2 1: 2 /2 1 : 0/0 G. 42G) (5	0-29 3/13 3/13 7/7 0G) () (33 28G) (40 36N) (48	30-39 6/8 6/8 9/13 8G, 24G, G, 40G) G, 19G,	9 9 7 47N))- 49 /12 / 12 /12 /42N, 2 19G, 3 /25G, 28	50+ 1/1 1/1 3/6 28G, 41G 0G) (33G, 8G, 46N)

Defensive Tackles (solo-ast-total-pd-ff-fr): Seau 75-24-99-9-1-1, Dumas 60-21-81-7-0-0, Hand 41-14-55-3-0-0, Parrella 44-9-53-0-3-0, Jackson 42-9-51-5-0-1, Spencer 40-8-48-16-0-0, Bush 40-4-44-2-0-1, Lewis 36-5-41-12-0-2, Johnson 33-8-41-0-5-1, Harrison 30-11-41-8-1-0, Hill 26-13-39-0-1-0, Fontenot 26-8-34-0-0-1, Dimy 32-1-33-7-0-0, Dixon 25-8-33-31-1, Brown 29-2-31-2-1-0, Perry 21-5-26-0-0-1, Williams 22-4-26-2-0-0, Shaw 21-3-24-3-0-0, Mohring 13-1-14-0-0-0, Simien 7-1-8-1-0-1, Turner 6-2-8-0-0-0, Hamilton 5-3-8-1-0-0, Ruff 5-2-7-1-0-0, Mims 5-1-6-0-0-0, Rusk 4-1-5-1-0-0, Harden 0-1-1-0-0-0

Passing	Att.	Comp.	Yds.	Comp.%	Yds./Att.	TD	TD%	Int.	Int.%	Long	Sack/Lost	Rating
Harbaugh	434	249	2761	.574	6.36	10	.023	14	.032	8Ōt	37/208	70.6
Kramer	141	78	788	.553	5.59	2	.014	10	.071	41	7/62	46.6
Moreno	7	5	78	.714	11.14	0	.000	0	.000	45	1/3	108.0
Ricks	1	0	0	.000	0.00	0	.000	0	.000	0	0/0	39.6
Reed	0	0	0	.000	0.00	0	.000	0	.000	0	1/11	0.0
Chargers	583	332	3627	.569	6.22	12	.021	24	.041	80t	46/284	65.2
Opponents	549	315	3847	.574	7.01	24	.044	15	.027	81t	41/263	82.3

W/L W U L L U W L L U U U U U U U U U U U U	Score Opponent							Att. 64,037 41,089 73,730 55,672 51,988 42,467 58,512 74,925 54,388 66,532 65,713 62,690 60,716 71,670
		5			Charge 2	r s 72	Орр	onents 256
TOTAL FIRST DOWNS Rushing Passing Passing Penalty Third Down: Made/Att. Third Down Pct. Fourth Down: Made/Att. Fourth Down Pct. TOTAL NET YARDS Avg. Per Game Total Plays Avg. Per Flay NET YARDS RUSHING Avg. Per Game Total Rushes NET YARDS PASSING Avg. Per Game Sacked/Yards Lost Gross Yards Attempts/Completions Completion Pct. Had Intercepted PUNTS/AVERAGE NET PUNTING AVG. PENALTIES/YARDS FUMBLES/BALL LOST TOUCHDOWNS Rushing						95 46 31 37 29 17 71 20 53 33 20 50 50 51 51 51 51 51 51 51 51 51 51 51 51 51	5:	72 149 35 58/227 .3000 6/13 .462 4/208 263.0 991 4.2 11,140 306.8 191.8 3314 30/271 511 36.0 3/40/271 38.1 21/7 38.1 21/7 38.1 21/7 38.1 21/7 38.1 21/7 38.1 21/7 38.1 21/7 38.1 21/7 38.1 21/7 38.1 38.1 38.1 38.1 38.1 38.1 38.1 38.1
		•	Q1 39	Q2 66	Q3 58	Q4 78	ОТ 0	28:44 PTS. 241
is in the second	TD 0 5 5 3 3 2 2 1 1 0 23 38	RU 0 5 5 0 0 0 0 1 0 0 0 1 1 1 1 2	94 PA 0 0 0 3 3 2 2 0 1 0 0 11 21	101 RT 0 0 0 0 0 0 0 1 5	71 PAT 19/19 0/0 0/0 0/0 0/0 0/0 0/0 0/0 0/0 0/0 0/	76 FG 26/30 0/0 0/0 0/0 0/0 0/0 0/0 0/0 0/0 0/0	0 5 0 0 0 0 0 0 0 0 0 0	342 PTS. 97 30 20 18 12 66 66 2 241 342
	-4); Aw W/L W W L L L W W L L L W W L L L W W L L L L W W L L L L W W L L L L R Stistics Sising Sidity Sidity Sising Sidity Sidi	w/L Scu 11 W/L Scu 11 W/L Scu 11 W 11 L 11	## Away (1-7) ## W/L Score ## 16-7 ## 16-34 ## 13-10	-4); Away (1-7) W/L Score W 16-14 W 13-7 L 7-23 L 16-34 L 12-17 L 6-7 W 13-10 L 20-27 L 10-27 W 14-13 W 38-37 L 16-31 L 20-24 L 17-38 L 16-31 L 20-24 L 17-38 L 10-17 L 13-16 atistics RST DOWNS shining sing sing sing sing sing sing sing	### Away (1-7) June June June June June June June June	### Add	W/L Score Opponent W 16-14 Buffalo † W 13-7 at Tennessee L 7-23 at Kansas City L 16-34 New York Giants L 12-17 at Indianapolis L 20-27 Seattle † L 20-27 Seattle † L 10-27 at Denver W 14-13 Baltimore † W 38-37 Kansas City † L 10-27 at Denver † L 16-31 Denver † L 20-24 at Washington L 17-38 at Seattle L 10-17 Oakland † L 17-38 at Seattle L 10-17 Oakland † at Sistists Chargers RST DOWNS 272 sing 146 at Jaly 31 at Davis Made/Att. 78/237 at Down: Made/Att. 78/237	### Additional Content of Part

(E-11 Overall) Eifth AEC West - Keyin Gilbride (2-4).

2-Pt. Conversions: F. Jones, Whelihan, **Chargers 2-4**, Opponents 1-1

Sacks: Hand 6.0, Johnson 5.5, Harrison 4.0, Coleman 3.5, Seau 3.5, Fuller 3.0, Dixon 2.5, Mims 2.0, Parrella 1.5, Bush 1.0, Dumas 1.0, Mohring 1.0, Tovar 1.0, Turner 1.0, Gouveia 0.5, Chargers 39.0, Opponents 37.0

Special Teams Tackles (solo-ast-total): Tovar 10-1-11, Turner 10-0-10, Dixon 7-0-7, Hamilton 7-0-7, Spencer 7-0-7, Burgess 5-2-7, Fletcher 6-0-6, Lee 5-1-6, Shaw 5-0-5, Stephens 5-0-5, Dodge 4-1-5, Bennett 4-0-4, Clark 4-0-4, G. Williams 4-0-4, Binn 3-0-3, Harrison 2-1-3, Mohring 2-1-3, Jackson 2-0-2, Rachal 2-0-2, Bynum 1-0-1, Carney 1-0-1, Davis 1-0-1, Gaiter 1-0-1, Haskins 1-0-1, Mohring 1-0-1

Passing	Att.	Comp.	Yds.	Comp.%	Yds./Att.	TD	TD%	Int.	Int.%	Long	Sack/Lost	Rating
Whelihan	320	149	1803	.466	5.63	8	.025	19	.059	55	15/111	48.0
Leaf	245	111	1289	.453	5.26	2	.008	15	.061	67	22/140	39.0
Fletcher	1	1	23	100.0	23.00	1	100.0	0	.000	23t	0/0	158.3
Chargers	566	261	3115	.461	5.50	11	.019	34	.060	67	37/251	44.9
Opponents	530	271	3314	.511	6.25	21	.040	20	.038	81t	39/246	68.2

Rushing Means Fletcher Stephens Leaf C. Jones Whelihan Bynum Chargers Opponents Receiving F. Jones		No. 212 153 35 27 4 18 11 460 422 No. 57	Yds. 883 543 122 80 39 38 23 1728 1140 Yds. 602	Avg. 4.2 3.5 3.5 3.0 9.8 2.1 2.1 3.8 2.7 Avg. 10.6	Long 72t 21 12 20 14 13 14 72t 25 Long 28	TD 5 5 1 0 0 0 0 11 12 TD 3
C. Jones Still Ricks Fletcher Thelwell Means Slaughter Bynum W. Davis Burke Hartley Stephens Chargers Opponents		49 43 30 30 16 16 8 4 4 2 2 261 271	699 605 450 188 268 91 93 27 23 32 28 9 3115 3314	15.2 14.1 15.0 6.3 16.8 5.7 11.6 6.8 5.8 10.7 14.0 4.5	56 67 39t 22 55 22 31 12 8 17 17 5 67 81t	3 2 2 0 1 0 0 0 0 0 0 0 0 0 0 0 0 0
Interceptions G. Jackson Harrison Dimry Hand Shaw J. Williams Harper Spencer Turner Chargers Opponents		No. 6 3 2 2 1 1 20 34	Yds. 50 42 38 47 0 14 12 0 0 203 512	Avg. 8.3 14.0 12.7 23.5 0.0 14.0 12.0 0.0 0.0 10.2	Long 25 21 30 30 0 14t 12 0 0 30 43t	TD 0 0 0 0 0 1 0 0 0
Punting Bennett Chargers Opponents	No. 95 95 103	Yds. 4174 4174 4546	Avg. 43.9 43.9 44.1	36.8 36.8	B I-20 8 27 8 27 5 24	Lg. B 65 0 65 0 63 0
Punt Returns Rachal Gaiter TM Chargers Opponents		Ret. 32 13 45 49	FC 8 6 14 18	Yds. 387 155 542 515	11.9 4 12.0 5	6 0
Kickoff Return Bynum Gaiter TM Stephens Rachal Fletcher C. Jones Burke Hartley Jacox Chargers Opponents	าร	Ret. 19 16 16 11 3 2 1 1 1 70 54	Yds. 345 295 349 192 71 25 5 11 0 1293	Avg. 18.2 18.4 21.8 17.5 23.7 12.5 5.0 11.0 0.0 18.5 27.5	30 33 36 25 36 17 5 11 0	TD
Field Goals Carney Chargers Opponents Carney (48G, 47 (39G, 48G) (23G		1-19 2 0/0 1 0/0 1	2 0-29 1/12 1/12 5/6	30-39 5/5 5/5 10/12	40-49 8/10 8/10 6/11	50+ 2/3 2/3 3/4

, 25G, 47G, 26G) (21G, 45G) () () (31G) (27G) (32G, 27G, 41G, 25G) (21G) (46N, 28G) (31G, 26G)

Defensive Tackles (solo-ast-total-pd-ff-fr): Seau 92-23-115-7-1-2, Harrison 89-25-114-10-1-0, Dimry 59-4-63-20-0-0, Jackson 50-9-59-0-0, Coleman 46-5-51-0-0-2, Hand 42-7-49-8-1-0, Gouveia 32-12-44-2-0-0, Shaw 35-5-40-10-0-0, Parrella 30-7-37-3-0-1, Dixon 26-8-34-1-0-0, Spencer 29-0-29-8-0-0, Tovar 22-6-28-0-0-0, Johnson 21-6-27-1-1-0, Fuller 18-4-22-4-0-0, Bush 12-6-18-21-0-0, Dumas 8-3-11-1-0-0, G. Williams 7-1-8-0-0-1, Harper 5-3-8-2-0-0, Turner 7-0-7-1-1-0, Mims 3-3-6-1-0-0, J. Williams 5-1-6-1-0-0, Mohring 2-1-3-0-0-0, Burgess 1-1-2-0-0-0, Clark 1-0-1-0-0-0, Hamilton 1-0-1-0-0-0, Stephens 1-0-1-0-0-0

(4-12 Overall) Fifth AFC West - Kevin Gilbride Home (2-6); Away (2-6)

	••			
Date	W/L	Score	Opponent	Att.
08/31	Ĺ	7-41	at New England	60,190
09/07	W	20-6	at New Orleans	65,760
09/14	L	7-26	Carolina	63,149
09/21	L	22-26	at Seattle	51,110
09/28	W	21-17	Baltimore	54,094
10/05	W	25-10	at Oakland	43,648
10/16	L	3-31	at Kansas City	77,196
10/26	W	35-19	Indianapolis †	63,177
11/02	L	31-38	at Cincinnati	53,754
11/09	L	31-37	Seattle †	64,616
11/16	L	13-38	Oakland †	65,714
11/23	L	10-17	at San Francisco	61,195
11/30	L	28-38	Denver †	54,245
12/07	L	3-14	Atlanta †	46,317
12/14	L	7-29	Kansas City	54,594
12/21	L	3-38	at Denver	69,632
Team Sta	tistics		Chargers	Opponents

Chargers Opponents			61 64	71 170	71 98	63 93	0	266 425
Scoring	TD	RU	PA	RT	PAT	FG	S	PTS
G. Davis TM	0	0	0	0	21/22	19/24	0	78
Martin	6	0	6	0	0/0	0/0	0	36
Metcalf	5	0	2	3	0/0	0/0	0	30
Carney	0	0	0	0	5/5	7/7	0	26
Brown	4	4	0	0	0/0	0/0	0	24
Harrison	3	0	0	3	0/0	0/0	0	18
Bradford	2	0	0	2	0/0	0/0	0	12
Jackson	2	0	0	2	0/0	0/0	0	12
F. Jones	2	0	2	0	0/0	0/0	0	12
Hartley	1	0	1	0	0/0	0/0	0	6
C. Jones	1	0	1	0	0/0	0/0	0	6
Pegram TM	1	1	0	0	0/0	0/0	0	6
Chargers	27	5	12	10	26/27	26/31	0	266
Opponents	50	12	31	7	46/46	25/26	1	425

2-Pt. Conversions: **Chargers 0-0**, Opponents 1-4

Sacks: Seau 7.0, Harrison 4.0, Parrella 3.5, Fuller 3.0, Lee 3.0, Johnson 2.5, Coleman 2.0, Dumas 1.0, Hand 1.0, **Chargers 27.0**, Opponents 51.0

Special Teams Tackles (solo-ast-total): Rachal 14-0-14, Burgess 9-0-9, Craver 8-1-9, Jackson 8-0-8, Bradford 6-1-7, Sapp 6-1-7, Fletcher 6-0-6, Montreuil 4-0-4, Jones 3-1-4, Swift 3-1-4, Williams 2-1-3, Binn 2-0-2, Carney 2-0-2, Davis 2-0-2, Dumas 2-0-2, Hamilton 2-0-2, James 2-0-2, Brew 1-0-1, Bush 1-0-1, Bynum 1-0-1, Chancey 1-0-1, Harrison 1-0-1, Hendrix 1-0-1, Pegram 1-0-1, Seau 1-0-1, Bennett 0-1-1

Rushing Brown Fletcher Bynum Craver C. Jones Whelihan Humphries Pegram TM Gardner Everett Philcox Metcalf Chargers Opponents		No. 253 51 30 20 4 13 13 9 7 5 1 3 409 453	Yds. 9455 161 97 711 42 29 24 23 20 66 3 5 1416 1698	3. 3. 3. 3. 10. 2. 1. 2. 2. 3. 3. 3. 3. 3. 3. 3. 3. 3. 3. 3. 3. 3.	7 2 2 6 5 5 2 8 6 9 9 7 5	Long 32 13 19 22 17 7 11 6t 5 6 3 2 32 71t	TD 4 0 0 0 0 0 0 0 0 0 0 0 0 0 0 0 0 0 0
Receiving Martin F. Jones Metcalf Fletcher C. Jones Still Brown Hartley Craver Gardner Pegram TM Bynum Mitchell Pupunu TM Chargers Opponents		No. 63 41 40 39 32 24 21 19 4 2 2 1 1 1 291 297	Yds. 904 505 576 292 423 324 137 246 26 10 7 4 14 7 3475 3632	Avg 14. 12. 14. 7. 13. 13. 6. 12. 6. 5. 3. 2. 14. 7.	.33 4 5 5 5 5 5 5 5 6 6 7 8 9 8 9 8 9 9 9 9 9 9 9 9 9 9 9 9 9 9	72t 62 62 25 44t 39 27 35 20 8 4 3 14 7 72t	TD 6 2 2 2 0 0 1 1 0 0 0 0 0 0 0 0 0 1 2 31
Interceptions Harrison Bradford Harper Jackson Seau Shaw Coleman Dumas Fuller Gouveia Chargers Opponents		No. 2 2 2 2 2 1 1 1 1 15 21	Yds. 75 56 43 37 33 11 2 0 0 0 257	Avg 37. 28. 21. 18. 16. 11. 2. 0. 0. 0.	1. 50 55 55 60 60 60 60 60 60 60 60 60 60 60 60 60	70t Long 75t 56t 43 36t 26 11 2 0 0 75t 87t	TD 1 1 0 0 0 0 0 0 0 0 0 0 0 0 0 3 3 3
Punting Bennett Chargers Opponents	No. 89 90 85	Yds. 3972 3972 3702	Avg. 44.6 44.1 43.6	Net 37.7 37.7 35.4	TB 8 8 10	26 26 26 27	Lg. B 66 1 66 1 72 0
Punt Returns Metcalf Harrison Jackson Chargers Opponents		Ret. 45 1 47 39	FC 8 0 0 8 20	Yds. 489 0 0 489 416	Avg 10.9 0.0 0.0 10.4 10.7	8) • 8	5t 3 0 0 0 0 5t 3

Bennett Chargers Opponents	89 90 85	3972 3972 3702	44.6 44.] 43.6	L 37.7	8	26 26 27	66 1 66 1 72 0
Punt Returns Metcalf Harrison Jackson Chargers Opponents		Ret. 45 1 1 47 39	FC 8 0 0 8 20	Yds. 489 0 0 489 416	10. 0. 0. 10.	9 0 0 4	.g. TD 85t 3 0 0 0 85t 3 35 0
Kickoff Returns Bynum Metcalf Rachal Craver Bordelon Harrison Chargers Opponents	•	1 1 7	8 8 6 5 3 2 1 5 16	814 355 336 68 0 40	Avg. 21.4 22.2 22.4 22.7 0.0 40.0 21.5 24.1	57 63 30 27 0 40 63 99	1
Field Goals		1-19	20-29	30-3)- 49	50+

G. Davis TM	0/0	4/5	10/10	5/9	0/0	
Carney	0/0	3/3	2/2	2/2	0/0	
Chargers	0/0	7/8	12/12	7/11	0/0	
Opponents	0/0	13/13	7/8	5/5	0/0	
G Davis ()()()(1 (49N) (3NG	22G 38G 43	G 33G 330	3) (26G) (45C	35G 3	/

Defensive Tackles (solo-ast-total-pd-ff-fr): Harrison 96-36-132-8-1-2, Seau 84-13-97-6-1-2, Dumas 78-15-93-6-1-1, Shaw 66-5-71-22-0-0, Bush 51-5-56-3-0-0, Coleman 41-7-48-1-3-0, Harper 38-5-43-12-0-1, Parrella 32-7-39-3-0-1, Sapp 24-8-32-2-0-0, Lee 28-3-31-0-0-0, Fuller 24-5-29-3-0-0, Gouveia 21-6-27-1-0-0, Bradford 21-1-22-7-1-0, Hand 16-3-19-0-0-0, Johnson 16-3-19-1-0-0, Swift 13-2-15-0-0-0, Bragess 13-1-14-1-0-0, Montreuil 11-3-14-1-0-0, Jackson 12-1-13-3-0-0, James 5-2-7-0-0-0, Williams 4-0-4-0-0-0, Mohring 2-0-2-0-0-0, Brew 0-2-2-0-0-0, Fletcher 1-0-1-0-0, Hamilton 1-0-1-0-0-0, Tuinei 0-1-1-0-0-0

Passing	Att.	Comp.	Yds.	Comp.%	Yds./Att.	TD	TD%	Int.	Int.%	Long	Sack/Lost	Rating
Whelihan	237	118	1357	.498	5.73	6	.025	10	.042	6Ît	21/168	58.3
Humphries	225	121	1488	.538	6.61	5	.022	6	.027	72t	18/144	70.8
Everett	75	36	457	.480	6.09	1	.013	4	.053	62	4/30	49.7
Philcox	28	16	173	.571	6.18	0	.000	1	.036	29	8/44	60.6
Chargers	565	291	3475	.515	6.15	12	.021	21	.037	72t	51/386	62.2
Opponents	568	297	3632	.523	6.39	31	.055	15	.026	70t	27/164	79.5

(8-8 Overall) Third AFC West - Bobby Ross Home (5-3); Away (3-5)

Date	W/L	Score	Opponent	Att.
09/01	W	29-7	Seattle †	58,780
09/08	W	27-14	Cincinnati †	55,880
09/15	L	10-42	at Green Bay	60,584
09/22	W	40-34	at Oakland	49,097
09/29	W	22-19	Kansas City †	59,384
10/06	L	17-28	at Denver	75,058
10/21	L	14-23	Oakland †	62,350
10/27	L	13-32	at Seattle	38,143
11/03	W	26-19	at Indianapolis	58,484
11/11	W	27-21	Detroit †	60,425
11/17	L	17-25	Tampa Bay †	57,526
11/24	W	28-14	at Kansas City	69,472
12/01	L	7-45	New England †	59,209
12/08	L	3-16	at Pittsburgh	56,368
12/14	L	14-27	at Chicago	49,763
12/22	W	16-10	Denver f	46,801
Team St	atistics		Chargers	Opponents

12/22 W 16-	10	Denve	rŤ			46,801
Team Statistics TOTAL FIRST DOWNS Rushing Passing Penalty Third Down: Mad Third Down: Mad Fourth Down: Ma May Per Game Total Rushes NET YARDS PASSING Avg. Per Game Sacked/Yards Los Gross Yards Attempts/Comple Completion Pct. Had Intercepted PUNTS/AVERAGE NET PUNTING AVG. PENALTIES/YARDS	e/Att. de/Att.		Charger: 27, 88 168 29, 18 20, 19 33, 29, 18 20, 19 33, 29, 36, 547, 544, 22 87,45.6, 31,0/96	2 2 3 3 4 4 4 4 4 4 4 4 4 4 4 4 4 4 4 4	Opp 10 10 10 10 10 10 10 10 10 10 10 10 10	92 199 30 02/243 .042 9/19 .474 5421 338.8 1100 4.9 1755 109.7 431 3666 229.1 33/201 3867 38/369 .580 22 '1/44.3 34.2
FUMBLES/BALL LOST TOUCHDOWNS Rushing Passing Returns TIME OF POSSESSION		30/1 32 27:35	29/14 43 10 28 5 32:25			
Score by Quarters	Q1	Q2	Q3 45	Q4	OT	PTS.

11111E 01 1 033E					J L . L J			
Score by Quarter Chargers Opponents	S		Q1 113 71	Q2 79 125	Q3 45 71	Q4 73 109	OT O	PTS. 310 376
Scoring Carney Martin Russell Jones A. Coleman Fletcher Clark Da. Gordon Pupunu Chargers Opponents	TD 0 14 7 4 2 2 1 1 32 43	RU 0 0 7 0 0 0 0 0 0 7	PA 0 14 0 4 2 2 0 0 1 23 28	RT 0 0 0 0 0 0 0 1 1 0 2 5	PAT 31/31 0/0 0/0 0/0 0/0 0/0 0/0 0/0 0/0 0/0 31/31 40/40	FG 29/36 0/0 0/0 0/0 0/0 0/0 0/0 0/0 0/0 0/0 29/36 26/33	S 0 0 0 0 0 0 0 0 0 0 0 0 0 0 0 0 0 0	PTS. 118 84 42 24 12 12 6 6 6 310 376

2-Pt. Conversions: **Chargers 0-1**, Opponents 0-3

Sacks: Seau 7.0, Mims 6.0, M. Coleman 4.0, R. Davis 3.0, Johnson 3.0, Da. Gordon 2.0, Parrella 2.0, Bush 1.0, Edwards 1.0, Gouveia 1.0, Harrison 1.0, Lee 1.0, Chargers 33.0, Opponents 33.0

Special Teams Tackles (solo-ast-total): Montreuil 14-2-16, Castle 9-2-11, Fletcher 8-2-10, Hendrix 8-1-9, Clark 7-2-9, Da. Gordon 8-0-8, Sapp 7-1-8, Bush 7-0-7, Young 6-1-7, Dw. Gordon 4-2-6, Ale 4-0-4, Ross 4-0-4, Shaw 4-0-4, Carney 2-0-2, Cummings 2-0-2, Roche 1-1-2, Bennett 1-0-1, Bradley 1-0-1, Coleman 1-0-1, Edwards 1-0-1, May 1-0-1, Harrison 0-1-1

Passing	Att.	Comp.	Yds.	Comp.%	Yds./Att.
Humphries	416	232	2670	.558	6.42
Salisbury	161	82	984	.509	6.11
Chargers	577	314	3654	.544	6.33
Opponents	636	369	3867	.580	6.08

Rushing Russell Fletcher Hayden Bradley Humphries Salisbury A. Coleman Chargers Opponents		No. 219 77 55 32 21 6 2 412 431	Yds. 713 282 166 109 28 14 0 1312 1755	Avg. 3.3 3.7 3.0 3.4 1.3 2.3 0.0 3.2 4.1	Long 21 19 13 17 7 11 0 21 77	TD 7 0 0 0 0 0 0 7 7 10
Receiving Martin Fletcher Jones A. Coleman Pupunu May Russell Roche Mitchell Still Ellison Bradley Hayden Reeves Chargers		No. 85 61 41 36 24 19 13 13 10 6 3 1 1	Yds. 1171 476 524 486 271 188 180 111 57 142 15 20 10 3	Avg. 13.8 7.8 12.8 13.5 11.3 9.9 13.8 8.5 5.7 23.7 5.0 20.0 10.0 3.0 11.6	Long 55 41 63t 50 41 39 35 19 25 56 6 20 10 3 63t	TD 14 2 4 2 1 0 0 0 0 0 0 0 23
Opponents Interceptions Harrison Shaw Gouveia Clark Da. Gordon Seau Ross Harper Lee G. Young Chargers Opponents		369 No. 5 3 3 2 2 2 1 1 1 22 21	3867 Yds. 56 78 41 83 555 18 7 0 -1 -1 336 320	10.5 Avg. 11.2 26.0 13.7 41.5 27.5 9.0 3.5 0.0 -1.0 15.3 15.2	60 Long 29 36 21 83t 55 10 7 0 -1 -1 83t 90t	28 TD 0 0 0 1 0 0 0 1 2
Punting Bennett Chargers Opponents	No. 87 87 71	Yds. 3967 3967 3145	Avg. 45.6 45.6 44.3	Net 71 37.2 6 37.2 6 34.2 8	23 23	Lg. B 66 0 66 0 63 0
Punt Returns Da. Gordon Jones Still Chargers Opponents		Ret. 36 1 1 38 51	FC 13 1 0 14 15	537 21 1 559	Avg. Lg 14.9 81 21.0 21 1.0 1 14.7 81 12.0 82	lt 1 l 0 l 0 l t 1
Kickoff Return A. Coleman Still Edwards Harrison Pupunu Russell Chargers Opponents	15	Ret. 55 4 1 1 1 63 59	Yds. 1210 113 0 10 15 10 1358 1497	Avg. 22.3 28.3 0.0 10.0 15.0 10.0 21.6 25.4	57 37 0 10 15 10 57 66	TD 0 0 0 0 0 0 0 0 0 0 0
Field Goals Carney Chargers Opponents Carney (35G, 5		0/0 11 0/0 1 1/1	0-29 L/13 L /13 7/8 S1G) (470	30-39 8/8 8/8 9/10 5, 23G) (43	7/12 3	50+ 8/3 8/3 L/3 G, 39G,

Carney (35G, 53G, 22G, 50G, 31G) (47G, 23G) (43G, 46N) (28G, 39G, 47N) (33G, 38G, 44G, 39G, 33G) (27G) (44N) (41G, 43G) (28G, 30G, 47G, 22G) (29G, 20G, 49N) (42G) (28B) () (25G) (48N, 26N) (50G, 21G, 22G)

Defensive Tackles (solo-ast-total-pd-ff-fr): Seau 110-28-138-7-1-3, Harri-Deterisive Tackies (solo-ast-total-pd-th-tr): Seau 110-28-138-7-1-3, Harrison 105-20-125-14-1-1, Shaw 72-13-85-15-0-0, Gouveia 65-14-79-7-1-0, Ross 68-10-78-7-2-1, Bush 48-16-64-1-0-2, Da. Gordon 41-6-47-7-0-0, Clark 38-5-43-6-0-2, Coleman 34-8-42-0-1-0, Parrella 30-7-37-1-0-0, Davis 24-6-30-2-0-1, Mims 19-9-28-0-2-2, Harper 17-2-19-3-0-0, Johnson 16-28-2-0-0, Lee 12-5-17-1-0-0, Young 7-5-12-2-0-0, Castle 7-4-11-2-0-0, Montreuil 6-0-6-0-0-0, Sapp 6-0-6-0-0-0, Dw. Gordon 5-1-6-0-0-0, Edwards 5-0-5-0-1-0, Hendrix 4-1-5-0-0-0

Passing	Att.	Comp.	Yds.	Comp.%	Yds./Att.	TD	TD%	Int.	Int.%	Long	Sack/Lost	Rating
Humphries	416	232	2670	.558	6.42	18	.043	13	.031	63t	20/187	76.7
Salisbury	161	82	984	.509	6.11	5	.031	8	.050	56	13/109	59.6
Chargers	577	314	3654	.544	6.33	23	.040	21	.036	63t	33/296	71.9
Opponents	636	369	3867	.580	6.08	28	.044	22	.035	60	33/201	76.0

1995 FINAL STATISTICS

(9-7 Overall) Second AFC West - Bobby Ross Home (5-3); Away (4-4); Postseason (0-1)											
Date W/L 09/03 L 09/10 W 09/17 W 09/18 W 10/09 L 10/15 L 10/15 L 11/05 L 11/12 L 11/19 L 11/19 L 12/03 W 12/09 W 12/17 W 12/23 W AFC Wild Card	12 17 16 23 35 14 27 12 31 28 27	7-17 4-10 7-21 7-6 5-31 3-29 5-25 4-24 7-22 7-30 2-6 L-13 3-25 7-24	DΤ	at O Seat at Pl Den at Pi at Ka Dalla at Se Miar Kans at D Oakl Clev Arizo at In	niladelphia ver † ttsburgh ansas City as † eattle	5	50,323 54,420 63,081 58,987 57,012 79,288 62,664 45,821 61,996 59,285 74,681 60,607 56,338 55,258 55,318 50,243				
12/31 L	20			India	ınapolis			61,182			
TOTAL FIRST DO Rushing Passing Pensing Persing Persing Persing Persing Persing Persing Persing Pensing	L2/31 L 20-35 Ind feam Statistics OTAL FIRST DOWNS Rushing Passing Penalty Third Down: Made/Att. Third Down Pct. Fourth Down: Made/Att. Fourth Down Pct. Fourth Down Pct. Fourth Down Pct. Fourth Down Pct. Total Plays Avg. Per Game Total Plays Avg. Per Play NET YARDS RUSHING Avg. Per Game Total Rushes NET YARDS PASSING Avg. Per Game Sacked/Yards Lost Gross Yards Attempts/Completions Completion Pct. Had Intercepted UNITS/AVERAGE VET PUNTING AVG. VENALTIES/YARDS UMBLES/BALL LOST OUCHDOWNS Rushing Passing						Chargers Opponent 314 108 31: 108 11: 185 21 21 25 95/222 90/21: .428 .428 12/21 .571 .5213 507- 325.8 317: 1051 1051 1051 1052 5.0 5.0 1747 1699 109.2 105. 479 3466 338. 216.6 211. 32/240 36/22: 3706 540/318 543/32: .589 18 72/44.7 36.6 107/953 3117/95: 30/12 24/11 17 16				
Score by Quarter Chargers Opponents	S		Q1 49 86	Q2 102 107	Q3 69 58	Q4 101 66	OT 0 6	PTS. 321 323			
Scoring Carney Harmon Martin Means Seay Coleman Culver Hayden Gayle Jefferson Fletcher Humphries Mitchell Seau R. Davis Chargers Opponents	TD 0 6 6 5 3 3 3 2 2 1 1 1 0 0 37 35	RU 0 1 0 5 0 0 0 3 3 0 0 0 1 1 0 0 0 0 14 15	PA 0 5 6 0 0 0 0 0 0 0 1 7 16	RT 0 0 0 0 0 0 0 0 0 0 0 0 0 0 0 0 0 0 0	PAT 32/33 0/0 0/0 0/0 0/0 0/0 0/0 0/0 0/0 0/0	FG 21/26 0/0 0/0 0/0 0/0 0/0 0/0 0/0 0/0 0/0 0/	\$ 0 0 0 0 0 0 0 0 0 0 0 0 0 1 1 0 0	PTS. 95 36 36 30 20 18 18 18 12 12 6 6 6 2 321 323			

19-7 Overall) Second AEC West - Robby Poss

2-Pt. Conversions: **Chargers 1-4**, Opponents 2-5

Sacks: O'Neal 12.5, Lee 8.0, R. Davis 3.5, R. Johnson 3.0, Mims 2.0, Parrella 2.0, Seau 2.0, Brandon 1.0, Dw. Gordon 1.0, G. Young 1.0, **Chargers 36.0**, Opponents 32.0

Rushing Means Hayden Harmon Culver Fletcher Humphries Gilbert Jefferson Chargers Opponents		No. 186 128 51 47 26 33 6 2 479 441	Yds. 730 470 187 155 140 53 11 1 1747] []	/g. 3.9 3.7 3.7 3.3 5.4 1.6 1.8 0.5	Long 36 20 48t 17 46 18 8 11 48t 60	TD 5 3 1 3 1 0 0 14 15
Receiving Martin Harmon Jefferson Seay Pupunu D. Young Means Hayden Culver Coleman Mitchell Fletcher Ellison Humphries Chargers Opponents		No. 90 62 48 45 35 9 7 5 5 3 3 1 1 318 321	Yds. 1224 662 621 537 315 90 46 53 21 67 31 26 6 -4 3706 3605	10 12 13 10 6 10 22 10 8 6 6	7g. 3.6 0.7 2.9 3.0 0.0 0.6 6.6 0.6 4.2 2.3 3.3 3.7 5.0 4.0	Long 51t 444 45 38t 266 22 144 16 12 41 24 15 66 -4 51t	TD 6 5 2 3 3 0 0 0 0 0 0 0 0 0 1 0 0 0 0 17 16
Interceptions Harrison Harper Gayle Clark Seau Shaw Bush Orlando Chargers Opponents		No. 5 4 2 2 2 1 1 0 17 18	Yds. 22 12 99 14 5 31 0 37 220 164	49 49 2 31 0 37	/g. +.4 3.0 9.5 7.0 2.5 1.0 0.0 7.0	Long 17 15 99t 13 3 31 0 37 99t 63t	TD 0 0 0 1 0 0 0 0 1 3
Punting Bennett Chargers Opponents	No. 72 72 73	Yds. 3221 3221 3168	Avg. 44.7 44.7 43.4	Net 36.6 36.6 36.0	TB 8 8 10	1-20 28 28 24	Lg. B 66 0 66 0 63 0
Punt Returns Coleman Fletcher Chargers Opponents		Ret. 28 3 31 35	FC 14 1 15 13	Yds. 326 12 338 429	Av 11 4 10 12	6 8 0 1 . .9 8	g. TD 88t 1 1 0 88t 1 86t 1
Kickoff Retur Coleman Fletcher Harmon Engel Chargers Opponents	ns	Ret. 62 4 4 0 70 63	Yds. 1411 65 25 1 1502 1496	2 1 2	vg. 2.8 6.3 6.3 1.0 1.5 3.7	92t 30 9 1 92t 86	TD 2 0 0 0 2 2 0
Field Goals Carney Chargers Opponents Carney (42N) (39G) (45N) (25 33G, 43G) (300) (35G (35G, 32	0/0 0/0 0/0 0/0 i, 21G) (45 G) (39G, 2	8/8 8/8	30-39 10/11 10/11 10/12 (28G, 3 28G, 3		0-49 8/5 8/5 7/10 9G) ()(25 1G) ()(5	50+ 0/2 0/2 2/2 5G) (33G, 1N, 39N,
Defensive Tac Orlando 72-15 0-1, Gibson 55 0-0, Davis 38-1	kles (-87-6- 5-14-6	solo-ast-t ·1-0, Gayle 9-0-0-0, E	: 73-12-8 Bush 46-1	5-4-0-1 0-56-1	., Harp -2-1,	oer 61-15 Shaw 51	5-76-14- -5-56-9-

Defensive Tackles (solo-ast-total-pd-ff-fr): Seau 111-18-129-8-3-1, Orlando 72-15-87-6-1-0, Gayle 73-12-85-4-0-1, Harper 61-15-76-14-0-1, Gibson 55-14-69-0-0-0, Bush 46-10-56-1-2-1, Shaw 51-5-56-9-0-0, Davis 38-10-48-0-0-0, O'Neal 36-10-46-5-4-0, Lee 31-11-42-2-0-1, Mims 28-4-32-2-1-1, Clark 27-4-31-9-1-0, Young 23-3-26-0-0-0, Harrison 21-3-24-5-0-0, Gordon 18-2-20-0-0-0, Johnson 14-1-15-1-1-0, Parrella 9-3-12-1-0-0, Brandon 5-1-6-1-0-0, Barrie 2-0-2-0-0-0, Castle 2-0-2-1-0-0, Montreuil 0-0-0-1-0-0 tle 2-0-2-1-0-0, Montreuil 0-0-0-1-0-0

Special Teams Tackles (solo-ast-total): Orlando 15-1-16, Fletcher 11-0-**Special reams rackles (solo-ast-total)**: Orlando 15-1-16, Fletcher 11-0-11, Young 11-0-11, Montreuil 10-1-11, Harrison 8-1-9, Gordon 7-0-7, Castle 6-0-6, Hendrix 6-0-6, Culver 5-0-5, Gibson 4-0-4, Shaw 4-0-4, Clark 2-2-4, Brandon 3-0-3, Binn 1-1-2, Bennett 1-0-1, Bush 1-0-1, Carney 1-0-1, May 1-0-1

Passing	Att.	Comp.	Yds.	Comp.%	Yds./Att.	TD	TD%	Int.	Int.%	Long	Sack/Lost	Rating
Humphries	478	282	3381	.590	7.07	Ι/	.036	14	.029	51t	23/197	80.4
Gilbert	61	36	325	.590	5.33	0	.000	4	.066	41	9/43	46.1
Martin	1	0	0	.000	0.00	0	.000	0	.000	0	0/0	39.6
Chargers	540	318	3706	.589	6.86	17	.031	18	.033	51t	32/240	76.4
Opponents	543	321	3605	.591	6.64	16	.029	17	.031	50	36/222	75.8

TD

1994 FINAL STATISTICS

Rushing

No

Vdc

Δνα

Home (5-3); Away (6-2); Postseason (2-1)									
09/04 09/11 09/18 09/25 10/09 10/16 10/23 10/30 11/06 11/13 11/20 11/27 12/05 11/21 12/18 12/24 AFC Divisio 01/08 AFC Champ	N 22 N 22 N 24 N 24 N 24 N 31 L 11 L 11 N 13 L 11 L 11 N 23 N 33 nal Playon N 22 ionship (N 1	2-21 Same 7-13	Ela \	at De Cinci at Se at L. Kans at N Denn Seat at Ai at N L.A. San at N Pitts	tle † tlanta ensas City ew Englar Rams † Raiders † Francisco ew York Ju burgh †	ns nd	74.032 53,217 65,536 55,385 62,923 50,565 61,626 59,001 59,217 76,997 59,690 62,105 48,213 58,379 63,381 61,545		
		5-49	гіа.,	San	Francisco			74,107	
Third E Fourth Fourth TOTAL NET Avg. Pt Total F NET YARDS Avg. Pt Total F NET YARDS Avg. Pt Sacket Gross Attem Compl	F DOWNS g g y Jown Pets Down: Ma Down Pets YARDS er Game lushes PASSING er Game lushes pt Game j/Yards Le Yards terceptec RAGE IG AVG. YARDS G AVG. YARDS G AVG. YARDS G S G S G S G S G S G S G S G	de/At lade/A tt. post f	Att.		88/22 33 10/1/ .58 522 3266 103 5 1155 48 336 2100 29/25 363 522/30 52/41 355 96/87	L1 22 31 28 28 29 20 33 33 33 33 33 34 52 .8 32 55 51 19 55 54 40 60 77	2 57	000 000 000 000 000 000 000 000 000 00	
Score by Qua Chargers	rters		Q1 52	Q2 134	Q3 95	Q4 100	0 0	PTS. 381	
Opponents Scoring Carney Means Martin Seay Harmon Jefferson Coleman Gordon Pupunu Richard Vanhorse D. Young Chargers Opponents	TD 0 12 7 6 2 3 3 2 2 2 2 1 1 40 34	RU 0 12 0 0 0 0 0 0 0 0 0 13 11	PA 0 0 7 6 1 3 0 0 2 0 0 1 20 20	104 RT 0 0 0 0 0 2 2 1 0 7 3	946 PAT 33/33 0/0 0/0 0/0 0/0 0/0 0/0 0/0 0/0 0	105 FG 34/38 0/0 0/0 0/0 0/0 0/0 0/0 0/0 0/0 0/0 0/	S 0 0 0 0 0 0 0 0 0 0 0 0 0 0 0 0 0 0 0	306 PTS. 135 72 42 36 18 12 12 12 6 6 8 381 306	

(11-5 Overall) First AFC West - Bobby Ross

2-Pt. Conversions: Chargers	3-7 , Opponents 3-4
-----------------------------	----------------------------

Sacks: O'Neal 12.5, Mims 11.0, Lee 6.5, Seau 5.5, White 2.0, Johnson 1.5, Parrella 1.0, L. Young 1.0, R. Davis 0.5, L. Miller 0.5, **Chargers 43.0**, Opponents 29.0

Rushing Means Bieniemy Harmon Culver Jefferson Humphries Hendrickson Gilbert Martin Chargers Opponents		No. 343 73 25 8 3 19 1 8 2 482 385	Yds. 1350 295 94 63 40 19 3 -3 -9 1852 1404	Avg 3. 4. 3. 7. 13. 1. 3. -4. 3. 3.	9 0 8 9 3 0 0 4 5 8	25 36 15t 22 22 8 3 5 4 36 24	TD 12 0 1 0 0 0 0 0 1 1 1 1 1 1 1 1 1 1 1
Receiving Seay Harmon Martin Jefferson Means Pupunu D. Young Mitchell Bieniemy May Barnes Chargers Opponents		No. 58 58 50 43 39 21 17 11 5 2 1 305 363	Yds. 645 615 885 627 235 214 217 105 48 22 6 3619 3911	Avg 11. 10. 17. 14. 6. 10. 12. 9. 9. 11. 6.	1 6 7 6 0 2 8 5 6 0 0 9 8	49t 35 99t 52t 22 25 31 36 25 18 6 99t	TD 6 1 7 3 0 2 1 0 0 0 0 0 20 20 20
Interceptions Richard Gordon Carrington Harper Vanhorse Griggs Chargers Opponents		No. 4 4 3 3 2 1 17 14	Yds. 224 32 51 28 56 11 402 233	Avg 56. 8. 17. 9. 28. 11. 23. 16.	0 0 0 3 0 0	99t 23 32 15 50t 11 99t 90t	TD 2 0 0 0 1 0 3 2
Punting Wagner Kidd TM Chargers Opponents	No. 65 7 72 76	Yds. 2705 246 2951 3290	Avg. 41.6 35.1 41.0 43.3	Net 35.3 32.3 35.0 36.0	TB 3 1 4 4	1-20 20 1 21 19	Lg. B 59 0 53 0 59 0 62 0
Punt Returns Gordon Chargers Opponents		Ret. 36 36 38	FC 19 19 14	Yds. 475 475 348	Avg 13. 13. 9.	2 9 2 9	g. TD Ot 2 Ot 2 4 0
Kickoff Return Coleman Harmon Martin Mitchell Parker Chargers Opponents	IS	Ret. 49 9 8 1 1 68 79	Yds. 1293 157 167 18 1 1636 1740	24	.4 .4 .9 .0 .0	90t 25 29 18 1 90t 93t	TD 2 0 0 0 0 2 1
Field Goals Carney Chargers Opponents Carney (27G) (3 (49G, 31G, 29G 33G, 49G, 47N)		0/0 1 0/0 1 1/1 1	0/10	30-39 15/15 15/15 7/8 G, 24G, ⁷ G, 26G, 37G) (24	5 5 3)-49 /9 /9 /6 33G) (2: (25G, 39 0G, 42N)	50+ 2/2 2/2 1/2 3G, 32G) 9G) (50G,

40G, 32G) **Defensive Tackles (solo-ast-total-pd-ff-fr):** Seau 124-31-155-3-1-3, Gordon 75-14-89-8-0-2, Carrington 68-20-88-7-1-2, Richard 69-10-79-7-2-0, Griggs 58-14-72-2-0-0, Gibson 50-18-68-3-0-0, Harper 56-10-66-14-0-0, O'Neal 47-13-60-4-2-1, Mims 35-6-41-4-1-2, Lee 30-9-39-1-1-1, Davis 21-9-30-0-1-0, Vanhorse 23-5-28-3-0-0, Young 14-5-19-1-0-0, Clark 9-2-11-0-0-0, Castle 8-2-10-2-0-0, Parrella 6-2-8-1-0-0, Johnson 4-2-6-0-0-0, White 4-1-5-0-1-0, Hendrickson 2-0-2-0-0, Bush 2-0-2-0-0-0, Miller 1-1-2-0-0-0, Winter 1-0-1-1-0-1

Special Teams Tackles (solo-ast-total): Harrison 17-3-20, Richard 13-2-15, Bush 11-1-12, Castle 11-0-11, Miller 11-0-11, Coleman 8-2-10, Vanhorse 8-0-8, Binn 6-1-7, Hendrickson 5-1-6, Bieniemy 3-1-4, Young 3-0-3, Clark 1-2-3, Carney 2-0-2, Griggs 2-0-2, Carrington 1-0-1, Culver 1-0-1, May 1-0-1, O'Neal 1-0-1, Wagner 1-0-1, Mitchell 0-1-1

Passing	Att.	Comp.	Yds.	Comp.%	Yds./Att.	TD	TD%	Int.	Int.%	Long	Sack/Lost	Rating
Humphries	453	264	3209	.583	7.08	1/	.038	12	.026	99t	25/223	81.6
Gilbert	67	41	410	.612	6.12	3	.045	1	.015	26	4/28	87.3
Martin	1	0	0	.000	0.00	0	.000	1	100.0	0	0/0	0.0
Means	1	0	0	.000	0.00	0	.000	0	.000	0	0/0	39.6
Chargers	522	305	3619	.584	6.93	20	.038	14	.027	99t	29/251	81.3
Opponents	577	363	3911	.629	6.78	20	.035	17	.029	28t	43/253	82.0

1993 FINAL STATISTICS

(8-8 Overall) Fourth AFC West - Bobby Ross Home (4-4); Away (4-4)

Date	W/L	Score	Opponent	Att.
09/05	W	18-12	Seattle †	58,039
09/12	L	17-34	at Denver	75,074
09/19	W	18-17	Houston	58,519
10/03	L	14-31	at Seattle	54,778
10/10	L	3-16	at Pittsburgh	55,264
10/17	L	14-17	Kansas City †	60,729
10/31	W	30-23	at L.A. Raiders	45,122
11/07	W	30-17	at Minnesota	55,527
11/14	L	13-16	Chicago †	58,459
11/21	L	7-12	L.A. Raiders †	60,615
11/29	W	31-0	at Indianapolis	54,110
12/05	W	13-10	Denver †	60,233
12/12	L	13-20	Green Bay †	57,930
12/19	L	24-28	at Kansas City	74,778
12/27	W	45-20	Miami †	60,311
01/02	W	32-17	at Tampa Bay	35,587
Team St	atistics		Chargers	Opponents

01/02	VV	32-17		at la	mpa Bay			35,587
Third Four Four TOTAL NE	RST DO ning ing alty d Dowr d Dowr th Dov th Dov	n: Made/Att. n Pct. vn: Made/At vn Pct. OS		at la	89/22 .39 6/1 .40 496	13 20 71 22 24 97 15 00	Орр	onents 299 86 192 21 83/210 .395 4/8 .500
Tota Avg. NET YARD Avg. Tota NET YARD Avg. Sack Gros Atte	Per Ga I Rushe IS PASS Per Ga ked/Yar ss Yards mpts/(ely HING Ime Els SING Ime ds Lost Completions			310 105 4 182 114 45 314 196 32/24 338 563/30	50 .7 24 .0 55 +3 .4 +0 33		316.6 1002 5.1 1314 82.1 414 3752 234.5 32/206 3958 56/329 .592
	FING AV S/YARE /BALL DWNS ning iing irns	epted E /G. OS LOST			74/42 36 87/69 13,	14 3 4 99 /5 33 14 18		22 22/42.1 35.5 94/724 19/12 30 10 17 3 30:08
Score by Q Chargers	uarters		Q1 66	Q2 76	Q3 67	Q4 113	OT 0	PTS. 322

Opponents			50	102	83	55	0	290
Scoring Carney Means A. Miller Butts Lewis Harmon Jefferson Young Bieniemy Frank Kidd	TD 0 8 7 4 4 2 2 2 1 1 1 1	RU 0 8 0 4 0 0 1	PA 0 0 7 0 4 2 2 2 0 0 0 0	RT 0 0 0 0 0 0 0 0 0 0 0 0 0 0 0 0 0 0 0	PAT 31/33 0/0 0/0 0/0 0/0 0/0 0/0 0/0 0/0 0/0	FG 31/40 0/0 0/0 0/0 0/0 0/0 0/0 0/0 0/0 0/0	S 0 0 0 0 0 0 0 0 0 0 0 0 0 0 0 0 0 0 0	PTS. 124 48 42 24 12 12 12 6 6 6 6
Walker Chargers Opponents	33	0 14 10	18 17	0 1 3	0/0 31/33 30/30	0/0 31/40 26/33	0 0 1	6 322 290

2-Pt. Conversions: **Chargers 0-0**, Opponents 0-0

Sacks: O'Neal 12.0, Mims 7.0, Grossman 4.5, Lee 3.0, Richard 2.0, B. Winter 2.0, Carrington 1.0, Pope 0.5, **Chargers 32.0**, Opponents 32.0

Special Teams Tackles (solo-ast-total): Bush 12-1-13, Hendrickson 7-3-10, Fields 7-0-7, Vanhorse 7-0-7, Pope 6-1-7, Carrington 6-0-6, Fuller 6-0-6, Plummer 6-0-6, Richard 6-0-6, Gordon 5-0-5, Anno 4-1-5, Crews 3-0-3, May 3-0-3, Castle 2-1-3, Miller 2-1-3, Pupunu 2-1-3, Frank 2-0-2, Whitley 2-0-2, Brady 1-0-1, Carney 1-0-1, Dyal 1-0-1, Harmon 1-0-1, Johnson 1-0-1

Rushing Butts Means Harmon Bieniemy Jefferson Humphries Friesz Lewis Hendrickson A. Miller Kidd Chargers Opponents		No. 185 160 46 333 3 8 10 3 1 1 3 455 414 No.	Yds. 746 645 216 135 53 37 2 0 0 -13 1824 1314 Yds.	Avg 4.C 4.C 4.7 4.1 10.6 4.6 0.3 0.7 0.0 0.0 0.0 4.3		27 65t 19 12 33 27 2 7 0 0 2t 65t	TD 4 8 8 0 1 1 0 0 0 0 0 0 1 14 10 TD
Receiving A. Miller Harmon Lewis Jefferson Walker Butts Pupunu Barnes Means Young Bieniemy Chargers Opponents		84 73 38 30 21 15 13 10 10 6 1	1162 671 463 391 212 105 142 137 59 41 0 3383 3958	Avg 13.8 9.2 12.2 13.0 10.1 7.0 13.7 5.9 6.8 0.0	3	66t 37 47 39t 25t 23 28 21 11 12t 0 66t 71t	7 2 4 2 1 0 0 0 0 2 0 0 18
Interceptions Carrington Frank Seau Pope Plummer Vanhorse Hendrickson Gordon Davis Richard Chargers Opponents		No. 7 3 2 2 2 1 1 1 2 2 14	Yds. 104 119 58 14 7 0 16 3 0 -2 319 271	Avg 14.9 39.7 29.0 7.0 3.5 0.0 16.0 0.0 -2.0 14.5		Long 28 102t 42 12 6 0 16 3 0 -2 102t 68	TD 0 1 0 0 0 0 0 0 0 0 0 1 2
Punting Kidd Sullivan TM Carney Chargers Opponents	No. 57 13 4 74 72	Yds. 2431 541 155 3127 3031	Avg. 42.6 41.6 38.8 42.3 42.1	35.9 39.1 34.8 36.4 35.5	7 0 0 7 3	-20 16 3 1 20 23	Lg. B 67 0 50 0 46 0 77 0
Punt Returns Gordon Lewis Chargers Opponents		Ret. 31 3 34 36	FC 15 2 17 21	Yds. 395 17 412 292	Avg. 12.7 5.7 12.1 8.1	Lg 5: 5: 3(4 0 7 0 4 0
Kickoff Return Lewis Bieniemy Hendrickson Means A. Miller Harmon Chargers Opponents	ns	Ret. 33 7 2 2 2 1 47 64	Yds. 684 110 25 22 42 18 901 1063	Avg 20.15.12.11.0 11.0 11.0 11.0 11.0	7 7 5 0 0 0	60 18 13 14 29 18 60 48	TD 0 0 0 0 0 0 0 0 0 0 0 0
Field Goals Carney Chargers Opponents Carney (26G, 44 27G) (48N) (330 40N) (1) (36G) (38G, 43G, 45G)	+G, 51 G) (461 56N, 4	1-19 2 1/1 7 1/1 7 0/0 10 G, 32G, 510 3, 31B) (450	0-29 7/7 7/7 0/10 G, 19G) (3 G, 36G, 3	30-39 14/17 14/17 11/13 (OG) (34G 8G) (36G,	40- 7/1 7/ 1 1/1 , 34G, 37N)	49 12 12 3 27G, 27 (28G, 30	50+ 2/3 2/3 4/7 7G, 36G 0B, 26G

Defensive Tackles (solo-ast-total-pd-ff-fr): Seau 108-21-129-11-1-1, Plummer 78-15-93-1-2-0, Carrington 67-12-79-14-0-1, Richard 69-8-77-5-1-0, Frank 65-8-73-12-0-0, O'Neal 49-7-56-6-2-1, Lee 36-9-45-0-0-1, Vanhorse 36-6-42-2-0-0, Gordon 40-1-41-5-0-1, Pope 32-6-38-4-1-0, Mims 28-4-32-0-2-2, Winter 25-7-32-0-0-1, Hendrickson 23-5-28-0-0-1, Grossman 16-7-23-4-0-1, Williams 14-4-18-0-0-0, Fuller 8-0-8-3-0-0, Davis 4-0-4-1-0-0, Fields 2-1-3-0-0-0, Bush 1-1-2-0-0-0, Crews 1-0-1-0-0-0, White 1-0-1-0-0-0, Castle 0-1-1-0-0-0, Johnson 0-1-1-0-0-0

Passing	Att.	Comp.	Yds.	Comp.%	Yds./Att.	TD	TD%	Int.	Int.%	Long	Sack/Lost	Rating
Humphries	324	173	1981	.534	6.11	12	.037	10	.031	48t	18/142	71.5
Friesz	238	128	1402	.538	5.89	6	.025	4	.017	66t	14/98	72.8
Means	1	0	0	.000	0.00	0	.000	0	.000	0	0/0	39.6
Chargers	563	301	3383	.535	6.01	18	.032	14	.025	66t	32/240	72.0
Opponents	556	329	3958	.592	7.12	17	.031	22	.040	71t	32/206	74.8

Long

TD

1992 FINAL STATISTICS

Rushing

No.

Yds.

Avg.

	(11-5 Overall) First AFC West - Bobby Ross Home (6-2); Away (5-3); Postseason (1-1)											
Date 09/06 09/13 09/20 09/27 10/04 10/18 11/01 11/08 11/15 11/29 11/29 12/06 12/13 12/27 AFC Wil	W/L L L W W W W W W W W W W W W W W W W	11 34 24 26 14 14 29 21 21 21 36 31	0-24 3-21 5-23 0-27 7-6 4-14 4-21 5-0 4-16 4-13 9-14 7-3 7-21 7-10 5-14 1-14		Kans at D Pitts at H Seat at In Den India at Ka at CI Tam L.A. at Pl Cinc at L.	dianapoli	,	45,024 74,367 46,127 57,491 36,783 48,552 53,576 40,324 72,826 58,396 43,197 59,894 26,880 50,579 40,152 49,324				
01/02 AFC Div	W	1	7-0		Kans	sas City		(50,681			
01/10	L	()-31		at M				71,224			
Pa: Per	IRST DC shing rd Dow urth Dov urth Dov urth Dov Irth Dov	n: Ma n Pct. wn: M pc Dame ay HING ame es SING ame rocomp n Pct. eptecs EVG. DS LOS	de/At ade/# it. osst letion	Att.		87/22 .39 6/1 .44 .52 .326 .105 .187 .117 .44 .333 .209 .33/22 .56 .56 .56 .56 .56 .56 .56 .56	02 18 18 19 19 19 19 19 19 19 19 19 19	5 49 8 ç	73/200 73/200 73/200 73/200 73/200 73/200 73/200 73/200 74/27 74/7 7			
Score by Chargers Opponer	s	5		Q1 69 62	Q2 92 46	Q3 12 59	Q4 102 74	OT O	PTS. 335 241			
Scoring Carney Miller Bernstine Butts Harmon Humphri Lewis Bieniemy Jeffersor Walker Carringte Grossma Mims Charger Opponer	e ies / n on n	TD 0 8 4 4 4 4 4 4 3 2 2 1 0 0 0 366 29 ons: C	RU 0 0 4 4 3 4 0 3 0 0 0 0 0 18 10 harge	PA 0 7 0 0 1 0 4 0 2 2 0 0 0 16 17	RT 0 1 0 0 0 0 0 0 0 0 0 0 0 0 0 0 0 0 0	PAT 35/35 0/0 0/0 0/0 0/0 0/0 0/0 0/0 0/0 0/0 0/	FG 26/32 0/0 0/0 0/0 0/0 0/0 0/0 0/0 0/0 0/0 0/	S 0 0 0 0 0 0 0 0 0 0 2 1 3 0	PTS. 113 48 24 24 24 24 18 12 12 6 4 2 335 241			

2-Pt. Conversions: **Chargers 0-0**, Opponents 0-0

Sacks: O'Neal 17.0, Mims 10.0, Grossman 8.0, B. Winter 6.0, Seau 4.5, Thornton 2.0, D. Hall 1.0, Rolling 1.0, White 1.0, Lee 0.5, Chargers 51.0, Opponents 33.0

Butts Bernstine Bieniemy		218 106 74	809 499 264	4	9 . .7 .7 .6	22 25t 21	4 4 3 3
Harmon Humphries Lewis Miller		55 28 2 1	235 79 7 -1	2	.3 .8 .5	33 25 4 -1	3 4 0 0
Gagliano Kidd Chargers Opponents		3 2 489 365	-4 -13 1875 1395	-1 -6 3	.3	0 0 33 52	0 0 18 10
Receiving Harmon Miller Lewis Walker Jefferson Brennan TM Bernstine Butts Bieniemy Young Claiborne Chargers Opponents		No. 79 72 34 34 29 5 4 1 282 271	Yds. 914 1060 580 393 377 22 86 73 49 45 15 3614 3188	Av 11 14 17 11 13 7 7 8	9. .6 .7 .1 .6 .0 .3 .2 .1 .8 .3 .0 .8	Long 55 67t 62 59 51 12 16 22 25 14 15 67t 83t	TD 1 7 4 2 2 0 0 0 0 0 1 1 1 7 4 1 1 1 7 4 1 1 1 1 1 1 1 1 1 1
Interceptions Carrington Byrd Frank Richard Seau Plummer Blaylock Vanhorse Fields Chargers Opponents		No. 6 4 4 3 2 2 1 1 25 21	Yds. 152 88 37 26 51 40 0 11 0 405 241	8 25 20 0 11	.3 .0 .3 .7 .5 .0 .0 .0	Long 69 44 33 20 29 38 0 11 0 69 99t	10 00 00 00 00 00 00 01 1
Punting Kidd Chargers Opponents	No. 68 68 80	Yds. 2899 2899 3565	Avg. 42.6 42.6 44.6	Net 36.4 36.4 38.1	TB 9 9 8	1-20 22 22 18	Lg. B 65 0 65 0 62 0
Punt Returns Bieniemy Lewis Brennan TM Chargers Opponents		Ret. 30 13 1 44 24	FC 3 5 1 12 19	Yds. 229 127 3 359 244	9	7.6 2 9.8 2 8.0	g. TD 21 0 25 0 3 0 25 0 46t 1
Kickoff Return Lewis Bieniemy Harmon Hendrickson Brennan TM Miller Chargers Opponents	is	Ret. 19 15 7 2 1 1 45 54	Yds. 402 257 96 14 10 33 812 962	17 13 7 10 33 18	2 7.1 8.7 7.0 9.0 8.0	Long 62 30 30 8 10 33 62 52	TD 0 0 0 0 0 0 0 0 0 0 0 0 0 0 0 0 0 0 0
Field Goals Carney Chargers Opponents Carney (45G) (3 27G) (52N, 370		0/0 1 0/0 1 0/0	20-29 .3/14 . 3/14 4/5 24G, 43G, (28G, 310	30-39 5/7 5/7 4/5 25N) () G) (27G,	-	7/8 1, 5/6 0.	50+ /3 /3 /0 1N) (23G 3G) (21G

48G) (42G, 23G, 25G, 28G, 23G) (31G, 38G, 47G)

Defensive Tackles (solo-ast-total-pd-ff-fr): Seau 79-23-102-10-1-1, Richard 59-20-79-3-0-1, O'Neal 68-10-78-4-0-1, Mims 41-12-53-4-1-1, Plummer 41-12-53-2-1-1, Vanhorse 43-7-50-11-0-0, Byrd 45-4-49-20-1-2, Rolling 42-7-49-1-2-1, Carrington 42-5-47-8-2-0, Grossman 41-5-46-1-0-0, Winter 32-9-41-2-0-0, Blaylock 33-4-37-6-0-0, Thornton 21-8-29-0-0-1, Frank 26-3-29-8-0-0, Hall 22-4-26-5-2-0, Fields 19-6-25-3-0-0, Hendrickson 7-4-11-0-0-0, Lee 5-2-7-0-1-1, Murphy 1-1-2-0-0-0, Sayaga 1-3-1-0-0-0, White 1-3-1-0-0-0 1-2-0-0-0, Savage 1-0-1-0-0-0, White 1-0-1-0-0-0

Special Teams Tackles (solo-ast-total): Hendrickson 10-2-12, Marve 7-2-9, Frank 7-1-8, May 5-3-8, Richard 7-0-7, Carrington 6-0-6, Plummer 3-2-5, Vanhorse 3-2-5, Hall 3-1-4, Murphy 3-1-4, Jefferson 3-0-3, Pope 2-1-3, Brennan 2-0-2, Fields 2-0-2, Anno 2-0-2, Bieniemy 1-0-1, Carney 1-0-1, Harmon 1-0-1, Kidd 1-0-1

Passing	Att.	Comp.	Yds.	Comp.%	Yds./Att.	TD	TD%	Int.	Int.%	Long	Sack/Lost	Rating
Humphries	454	263	3356	.579	7.39	16	.035	18	.040	67t	28/218	76.4
Gagliano	42	19	258	.452	6.14	0	.000	3	.071	55	5/50	35.6
Chargers	496	282	3614	.569	7.29	16	.032	21	.042	67t	33/268	72.9
Opponents	491	271	3188	.552	6.49	17	.035	25	.051	83t	51/356	65.5

(4-12 Overall) Fifth AFC West - Dan Henning Home (3-5); Away (1-7)

Date	W/L	Score	Opponent	Att.
09/01	Ĺ	20-26	at Pittsburgh	55,848
09/08	L	14-34	at San Francisco	60,753
09/15	L	10-13	Atlanta	44,804
09/22	L	19-27	at Denver	73,258
09/29	L	13-14	Kansas City	44,907
10/06	W	21-13	at L.A. Raiders	42,787
10/13	L	24-30	at L.A. Rams	47,433
10/20	L	24-30 OT	Cleveland	48,440
10/27	L	9-20	at Seattle	58,025
11/10	W	17-14	Seattle	43,597
11/17	W	24-21	New Orleans	48,420
11/24	L	3-24	at New York Jets	59,025
12/01	L	7-9	L.A. Raiders †	56,780
12/08	L	17-20 OT	at Kansas City	73,330
12/15	W	38-30	Miami	47,731
12/22	L	14-17	Denver	51,449

12/22 L	14-1/	Delivel			31,449			
Team Statistics Total First Down Rushing Passing Penalty Third Down: N Fourth Down TOTAL NET YARDS Avg. Per Game Total Plays Avg. Per Game Total Rushes NET YARDS RUSHIN Avg. Per Game Sacked/Yards Gross Yards Attempts/Cor Completion Pe Had Intercept PUNTS/AVERAGE NET PUNTING AVG. PENALTIES/VARDS FUMBLES/BALL LO TOUCHDOWNS Rushing Passing Returns	Made/Att. ct. Made/Att. Pct. IG C C C C C C C C C C C C C C C C C C		Charger: 285 114 155 166 76/217 .356 13/25 .526 4995 312.2 1010 4.5 2248 140.5 145.2 2288 5511/272 .532 77/39.8 34.8 96/799 24/12 31 16	55.45.55.77.55.55.25.33.33.33.33.33.33.33.33.33.33.33.33.33	5	solution (1997)		
TIME OF POSSESSI			30:02			29:59		
Score by Quarters	Q1	Q2	Q3	Q4	OT	PTS.		

Continue TD DII DA DT DAT EC C DTO	rgers onents		41 63	95 97	37 73	101 100	9	274 342
Carney 0 0 0 0 31/31 19/29 0 8 Bernstine 8 8 0 0 0/0 0/0 0 4 Butts 7 6 1 0 0/0 0/0 0 0 4 Lewis 4 0 3 1 0/0 0/0 0 0 2 McEwen 3 0 3 0 0/0 0/0 0 0 1 Harmon 2 1 1 0 0/0 0/0 0 0 1 Hendrickson 2 1 1 0 0/0 0/0 0 0 1 Jefferson 1 0 1 0/0 0/0 0 0 0 1 Chargers 31 16 13 2 31/31 19/29 0 27	ney instine s s is wen er mon drickson k erson rgers 3	8 8 7 6 4 0 3 0 3 0 2 1 1 1 0 1 0 3 1 16	0 1 3 3 3 1 1 0 1	0 0 1 0 0 0 0 0 1	0/0 0/0 0/0 0/0 0/0 0/0 0/0 0/0 0/0 0/0	0/0 0/0 0/0 0/0 0/0 0/0 0/0 0/0 0/0 19/29	0 0 0 0 0 0	PTS. 88 48 42 24 18 12 12 6 6 7 342

2-Pt. Conversions : Chargers 0-0, Opponents 0-0

Sacks: O'Neal 9.0, Seau 7.0, Grossman 5.5, Benson 1.0, Elder 1.0, Phillips 1.0, Plummer 1.0, Rolling 1.0, Shelton 1.0, Hinkle 0.5, **Chargers 28.0**, Opponents 35.0

Special Teams Tackles (solo-ast-total): Carrington 16-3-19, Clark 12-1-13, Hendrickson 9-3-12, Frank 9-0-9, Elder 8-1-9, Butts 6-0-6, Thaxton 5-1-6, Harmon 4-1-5, Bayless 3-0-3, Kirk 3-0-3, Plummer 2-0-2, Bieniemy 1-0-1, Mack 1-0-1, Rodenhauser 1-0-1, Fields 0-1-1

Rushing Butts Bernstine Harmon Jefferson Gagliano Friesz Bieniemy Lewis Samuels Hendrickson Chargers Opponents		No. 193 159 89 1 3 10 3 2 1 464 430	Yds. 834 766 544 27 19 18 17 10 10 3 2248 1666	Avg. 4.3 4.8 6.1 27.0 6.3 1.8 5.7 3.3 5.0 4.8 3.9	Long 44 63t 33 27 16 11 15 9 6 3t 63t	1 0 0 0 0 0 0 1
Receiving Harmon Miller Lewis McEwen Taylor Walker Jefferson Bernstine Butts Cox TM Hendrickson Samuels Young Chargers Opponents		No. 59 44 42 37 24 20 12 11 10 5 4 2 2 272 300	Yds. 555 649 554 399 218 134 125 291 53 366 33 12 2983 3628	Avg. 9.4 14.8 13.2 10.8 9.1 6.7 10.4 11.3 9.1 10.6 9.0 16.5 6.00 11.0	Long 36 58 49t 30 27 14 29 25 46 19 20 29 6 58 89t	3 0 0 1 0 1 0 1 0 1
Interceptions Byrd Carrington Rolling Richard Smith Frank Shelton Bayless Elder Chargers Opponents		No. 6 3 2 2 1 1 1 1 19 16	Yds. 48 30 54 5 0 71 19 0 0 227 183	Avg. 8.0 10.0 27.0 2.5 0.0 71.0 19.0 0.0 11.9	Long 22 19 47 3 0 71t 19 0 71t 49	0 0 0
Punting Kidd Chargers Opponents	No. 76 77 76	Yds. 3064 3064 3064	Avg. 40.3 39.8 40.3	Net 34.8 34.8 35.2	B I-20 6 22 6 22 3 18	Lg. B 60 1 60 0
Punt Returns Taylor Lewis Byrd Chargers Opponents		Ret. 28 5 0 33 32	FC 18 5 2 25 25	Yds. 269 59 0 328 267	9.6 4 11.8 2 0.0 9.9 4	g. TD +8 0 26 0 0 0 48 0 32 0
Kickoff Return Elder Lewis Harmon Benson Bernstine Butts Carrington Chargers Opponents	าร	Ret. 27 23 2 1 1 1 0 555 52	Yds. 535 578 25 2 7 0 24 1171	Avg. 19.8 25.1 12.5 2.0 7.0 0.0 — 21.3	7 0 24 95t	0 0 0 0
Field Goals Carney Chargers Opponents	06.7	1-19 2 1/1	20-29 6/6 6/6 6/6	30-39 6/8 6/8 11/13	40-49 4/10 4/10 1/4	50+ 2/4 2/4 3/4

OPPORTERIS 2/2 0/0 11/13 1/4 3/4 (Carney (36N, 48G, 35G) () (53N, 47N, 39G, 47N) (41G, 43G, 43G, 36G) (36N, 26G, 37G) () (27G, 48N) (29G, 24G, 56N, 36G) (54G) (19G) (53G, 46N) (44B) (47N, 27G) (35G) ()

Defensive Tackles (solo-ast-total-pd-ff-fr): Seau 111-18-129-2-0-0, Plummer 88-23-111-0-1-1, O'Neal 63-5-68-1-2-0, Rolling 52-11-63-5 0-1, Richard 50-9-59-3-1-0, Grossman 47-10-57-0-1-1, Bayless 46-11-57-6-2-1, Seale 47-5-52-8-1-0, Frank 40-1-41-6-0-0, Byrd 33-6-39-16-1-0, Phillips 32-4-36-2-2-1, Hinkle 28-4-32-0-2-1, Shelton 23-3-26-1-0-0, Smith 17-6-23-3-2-1, Elder 20-2-22-3-0-0, Thornton 16-2-18-1-0-0, Carrington 17-0-17-7-0-0, Thaxton 4-0-4-0-0-0, Benson 3-1-4-0-0-0, Mack 3-1-4-1-0-0, McClendon 1-0-1-0-0-0

Passing	Att.	Comp.	Yds.	Comp.%	Yds./Att.	TD	TD%	Int.	Int.%	Long	Sack/Lost	Rating
Friesz	487	262	2896	.538	5.95	12	.025	15	.031	58	32/214	67.Ī
Gagliano	23	9	76	.391	3.30	0	.000	1	.043	17	3/22	30.3
Bernstine	1	1	11	100.0	11.00	1	100.0	0	.000	11t	0/0	152.1
Chargers	511	272	2983	.532	5.84	13	.025	16	.031	58	35/236	66.2
Opponents	503	300	3628	.596	7.21	22	.044	19	.038	89t	28/183	80.7

(6-10 Overall) Fourth AFC West - Dan Henning Home (3-5); Away (3-5)										
Date 09/09 09/16 09/23 09/30 10/07 10/14 10/21 10/28 11/04 11/11 11/18 11/25 12/02 12/16 12/23 12/30	L 1: L 1: W 2: L 1: W 3: L 2: W 4: W 3: W 1: L 1: W 3: U 1: U 2: U 2: U 3: U 3: U 3: U 4: U 3: U 4: U 4: U 5: U 5: U 6: U 7: U 7:	ore 4-17 6-21 4-14 7-17 4-36 9-24 1-10 1-14 9-7 0-27 0-13 (8-17 0-20 1-24 2-17	DΤ	at D Cinc at C Hou at Pi at N L.A. Tam at S Den at K Seat New at D Kans	innati eveland ston ttsburgh ew York Ji Raiders † pa Bay eattle ver ansas City	5	48,063 48,098 77,429 48,762 53,486 63,311 60,569 40,653 59,646 59,557 63,717 50,097 40,877 64,919 45,135 62,593			
Team Stat	istics ST DOWNS				Charge	e rs 72	Орро	onents 268		
Rush Passis Pena Thirc Thirc Fouri F	ing ng ng lty	de/Att lade/A bst letions	tt.		1: 14 101/2: 4: 6/, 3: 3: 499 3088 99 5 22!: 141 442 266 1667 20/1! 284 472/2: .5: 62/39 36: 103/88 24/: 3: 3: 3: 3: 3: 3: 3: 3: 3: 3: 3: 3: 3:	12 42 18 23 53 53 53 50 60 60 60 60 60 60 60 60 60 60 60 60 60	4 46 7) 8	92 152 24 6/203 .424 6/14 .429 4425 276.6 931 4.8 15 94.7 424 291.0 181.9 .5/345 3255 22/254 .550 10/41.2 35.0 7/720 26/11 33 10 22 1 29:41		
Score by Qu Chargers			Q1 69	Q2 102	Q3 75	Q4 69	0 0	PTS. 315		
Opponents Scoring Carney TM Butts A. Miller Bernstine Lewis McEwen Reveiz TM Harmon L. Miller Plummer Caravello Cox Early Taylor Walker Grossman Chargers Opponents	TD 0 8 8 7 7 4 3 3 3 0 2 2 2 1 1 1 1 1 1 0 3 3 6	RU 0 8 0 4 1 0 0 0 1 0 0 1 1 0 0 1 1 1 1 1 1 1	PA 0 0 7 0 1 3 0 2 0 0 1 1 1 0 0 18 22	RT 0 0 0 0 0 1 0 0 0 0 1 0 0 0 0 4 1 1 0 0 0 0	27 PAT 27/28 0/0 0/0 0/0 0/0 0/0 0/0 0/0 0/0 0/0 0/	86 FG 19/21 0/0 0/0 0/0 0/0 0/0 0/0 0/0 0/0 0/0 0/	3 0 0 0 0 0 0 0 0 0 0 0 0 0 0 0 0 0 1 1	281 PTS. 84 48 42 24 18 13 12 12 6 6 6 2 315 281		

2-Pt. Conversions: **Chargers 0-0**, Opponents 0-0

Sacks: O'Neal 13.5, Grossman 10.0, Williams 7.5, Rolling 3.5, Bayless 3.0, Robinson 2.0, L Miller 1.0, Seau 1.0, Smith 1.0, Elder 0.5, Hinkle 0.5, Phillips 0.5, **Chargers 45.0**, Opponents 20.0

Special Teams Tackles (solo-ast-total): Elder 10-0-10, Hendrickson 6-4-10, Plummer 8-1-9, Frank 7-0-7, Orr 5-0-5, Harmon 4-0-4, Shelton 4-0-4, Seau 2-1-3, Lewis 2-0-2, Rodenhauser 2-0-2, Rolling 2-0-2, Bayless 1-1-2, Butts 1-0-1, McEwen 1-0-1, Grossman 0-1-1, Smith 0-1-1

Rushing Butts Bernstine Harmon Lewis Tolliver Nelson A. Miller Friesz Plummer Vlasic Wilson Chargers Opponents		No. 265 124 666 4 14 3 3 1 2 1 1 484 424	Yds. 1225 589 363 25 22 14 13 3 0 0 2257 1515	Avg. 4.6 4.8 5.5 6.3 1.6 4.7 4.3 3.0 1.5 0.0 0.0 4.7 3.6	Long 52 40t 41 10t 14 5 10 3 2 0 0 52 27	TD 8 4 0 1 0 0 0 0 1 0 0 1 1 0 0 1 1 1 1 1 1
Receiving A. Miller Harmon McEwen Walker Butts Early Lewis Cox Wilson Bernstine Nelson Caravello Hendrickson Plummer Chargers Opponents		No. 63 46 29 23 16 15 14 14 10 8 4 2 1 1 246 254	Yds. 933 511 325 240 117 238 192 93 87 40 29 21 12 2 2840 3255	Avg. 14.8 11.0 11.2 10.4 7.3 15.9 13.7 6.6 8.7 5.0 7.3 10.5 12.0 2.0 11.5	31t 36t 32 23 26 45t 40 12 20 11 10 17t 12 2t 45t 45t	77 2 3 1 0 1 1 1 0 0 0 0 1 0 1 1 18 22
Interceptions Byrd Seale Smith Frank Rolling Lyles Fuller Bayless Elder Glenn Chargers Opponents		No. 7 2 2 2 1 1 1 1 1 1 1 1 1 1 1 1 1 1 1 1	Yds. 63 14 12 8 67 19 5 0 0 188 310	Avg. 9.0 7.0 6.0 4.0 67.0 19.0 5.0 0.0 0.0 9.9 16.3	Long 24 14 12 4 67 19 5 0 0 67 64t	TD 0 0 0 0 0 0 0 0 0 0 0 0 0 0 0 1
Punting Kidd Chargers Opponents	No. 61 62 70	Yds. 2442 2442 2886	Avg. 40.0 39.4 41.2	Net TB 36.6 2 36.6 2 35.0 5	14 14	Lg. B 59 1 59 1 67 0
Punt Returns Schwedes TM Lewis Mays Taylor Nelson Lyles Chargers Opponents		Ret. 5 13 7 6 3 1 35 28	FC 1 8 4 3 0 0 16 15	33 117 30 112 12 44 0 336	vg. Lg. 6.6 12 9.0 63 4.3 17 8.7 55 4.7 33 0.0 0 9.6 63 4.7 18	0 t 1 0 0
Kickoff Return Elder Lewis Frank Nelson A. Miller Orr Chargers Opponents	IS	Ret. 24 17 8 4 1 55 62	Yds. 571 383 172 36 13 13 1188 1048	Avg. 23.8 22.5 21.5 9.0 13.0 13.0 21.6 16.9	Long 90 39 31 26 13 13 90 75	TD
Field Goals Carney TM Reveiz TM Chargers Opponents Carney () () () ((19G, 23G, 43G, Reveiz (31N)) () () () () () () () () () () () () ()) () (3 ⁴ , 32G) (19G,	2/2 1/1 3/3 0/0 4G, 42G, 37 (42G) (20G) (22G) (3 <u>0</u>	6/7 0/1 6/8 6/9 7G, 37G) (28 G) () (19G, 5-	3/3 0, 1/4 0, 4/7 0 , 6/7 0, 6G, 27G) (36I 4N, 21G)	0+ /1 /0 /1 /0 N, 20G) ()()()

Defensive Tackles (solo-ast-total-pd-ff-fr): Plummer 86-25-111-2-1-0, Seau 64-21-85-1-0-0, O'Neal 64-17-81-7-2-1, Bayless 60-16-76-2-0-1, Grossman 55-12-67-2-2-0, Williams 54-9-63-5-1-0, Byrd 49-11-60-7-1-0, Rolling 48-10-58-4-1-0, Glenn 45-9-54-5-0-0, Seale 36-2-38-8-0-1, Smith 28-8-36-2-1-0, Miller 23-5-28-0-0, Frank 25-2-27-3-1-0, Lyles 17-2-19-2-0-0, Hinkle 14-4-18-1-0-0, Shelton 11-3-14-3-0-0, Elder 13-3-16-1-0-1, Robinson 8-2-10-0-1-1, Phillips 6-3-9-0-0-0, Figaro 5-3-8-0-0-0, Brown 4-1-5-0-0-1, Hendrickson 1-1-2-0-0-0, Lilly 1-0-1-0-0-0

Passing	Att.	Comp.	Yds.	Comp.%	Yds./Att.	TD	TD%	Int.	Int.%	Long	Sack/Lost	Rating
Tolliver	410	216	2574	.527	6.28	16	.039	16	.039	45t	19/150	68.9
Vlasic	40	19	168	.475	4.20	1	.025	2	.050	27	0/0	46.7
Friesz	22	11	98	.500	4.45	1	.045	1	.045	17	1/7	58.5
Chargers	472	246	2840	.521	6.02	18	.038	19	.040	45t	20/157	66.5
Opponents	462	254	3255	.550	7.05	22	.048	19	.041	90t	45/345	76.0

(6-10 Overall) Fifth AFC West - Dan Henning Home (4-4): Away (2-6)

Home (4-4); Away (2-6)										
Date 09/10 09/17 09/24 10/01 10/08 10/15 10/22 10/29 11/05 11/12 11/19 11/26 12/03 12/17 12/24	W/L L W W L L L W W W U U U U W W U U U U	20 21 10 16 13 20 14 17 21 21 20	7-34 1-6 1-13 1-16 1-17 1-10 1-17 1-12 1-20 1-20 1-26 1-13 1-16		at L Hou: Kans at Pi at Do Seat New at Se Phila L.A. I at Pi at In New at W	as City noenix enver tle 'York Giar eattle idelphia Raiders † ttsburgh dianapolis York Jets ashingtor	40,237 42,013 40,128 44,201 75,222 50,079 48,566 59,691 47,019 59,151 44,203 58,822 38,954 47,693 40,623 50,524			
Team St		M/NIC				Charge		Орро	onents	
Pase Per Per Per Per Per Per Per Per Per Pe	shing ssing alty rd Dowr rd Dowr rd Dowr urth Dow urth Dow ET YARE g. Per Ga al Plays g. Per Pla DS RUSH g. Per Ga al Rushe DS RUSH g. Per Ga al Rushe Moss Grand Glater Grand Gr	n: Macon Pct. In: Pct. I	ade/Ai	tt.		1: 81/22 .36 6/: .33 49: 300: 55 18: 117 4: 30: 189: 39/22: 515/2: .5: 84/39 24/:	95 49 49 23 23 23 23 33 33 30 30 30 30 30 31 31 31 31 31 31 31 31 31 31 31 31 31	4 51 7	295 102 172 21 31/227 8/13 .615 4764 297.8 1040 4.6 1813 113.3 479 2951 1844 8/360 3311 3/283 .552 25 9/38.6 9/38.6 12/1/2 13/1/	
Score by Chargers	·			Q1 52	Q2 43	Q3 67	Q4 104	OT 0	PTS. 266	
Opponer Scoring Bahr A. Miller Butts Spencer Bernstine Cox Glenn Parker B. Smith Walker Chargers Opponer		TD 0 11 9 3 2 2 1 1 1 1 1 1 1 29	RU 0 0 9 3 1 0 0 0 0 0 13 13	PA 0 10 0 0 1 2 0 1 1 15 15	92 RT 0 1 0 0 0 1 0 0 1 0 3 1	PAT 29/30 0/0 0/0 0/0 0/0 0/0 0/0 0/0 0/0 0/0	89 FG 17/25 0/0 0/0 0/0 0/0 0/0 0/0 0/0 0/0 0/0 17/25 29/41	0 5 0 0 0 0 0 0 0 0 0 0 0 0 0	290 PTS. 80 66 54 18 12 12 6 6 6 266 290	

2-Pt. Conversions: **Chargers 0-0**, Opponents 0-0

Sacks: Williams 14.0, O'Neal 12.5, Grossman 10.0, Hinkle 2.5, L. Miller 2.5, B. Smith 2.5, Bayless 1.0, Glenn 1.0, Lyles 1.0, Phillips 1.0, Chargers 48.0, Opponents 39.0

Defensive Tackles (solo-ast-total-pd-ff-fr): Plummer 111-35-146-1-0-1, O'Neal 78-18-96-2-2-2, Smith 59-16-75-4-1-2, Williams 62-6-68-5-1-0, Glenn 55-13-68-9-0-1, Figaro 54-10-64-1-0-1, Byrd 55-8-63-10-2-0, Grossman 47-16-63-1-0-0, Bayless 49-12-61-3-0-1, Seale 49-3-52-12-0-0, Phillips 29-8-37-0-0-0, Lyles 25-8-33-0-1-1, Patterson 26-3-29-4-0-0, Collins 20-6-26-1-0-0, Bennett 21-1-22-1-0-0, Miller 15-3-18-0-0-1, Hinkle 13-3-16-0-0-0

Special Teams Tackles (solo-ast-total): Woodard 12-2-14, Patterson 11-0-11, Figaro 9-1-10. Brandon 8-1-9, Bennett 6-0-6, Plummer 6-0-6, Butts

Rushing Butts Spencer Nelson TM McMahon Bernstine Brinson Holland A. Miller Early Floyd Archer Walker Plummer Caravello Thiliver Chargers Opponents Receiving A. Miller Nelson TM Holland Walker Opponents Receiving A. Miller Spencer Brinson Early Caravello McEwen Butts Allen TM Parker Floyd McMahon Chargers Opponents Interceptions Byrd Glenn Seale Bennett Patterson Lyles		No. 170 134 36 29 15 17 6 4 1 8 2 1 1 1 7 7 432 479 No. 75 31 26 24 11 10 7 7 7 2 2 1 1 1 270 283 No. 7 4 4 4 3 2 2 2	Yds. 683 521 197 141 137 64 46 21 199 6 0 0 1873 1813 Yds. 1252 328 336 395 200 222 112 71 126 95 99 21 126 95 47 44 44 48	Avg. 4.0 3.9 9.1 3.8 7.7 5.3 19.0 9.0 0.0 0.0 0.0 4.3 3.8 Avg. 16.7 10.6 6.2 5.9 11.5 9.5 14.1 3.0 9.5 2.5 6.0 4.0 12.2 11.7 Avg. 5.4 13.0 2.0 11.8 1.3 22.0	Long 50t 15 28 15 32t 9 9 24 24 19 9 6 0 0 3 50t 59 Long 69t 49 37 49 9 24 36 23 11 37 29 8 11 4 6 4 6 4 6 59t Long 22 31 25 4 34 38	TD 9 3 0 0 0 0 0 0 0 0 0 0 0 0 0 0 0 0 0 0
B. Smith Figaro Bayless Chargers		1 1 2 5	20 9 2 0 224	9.0 2.0 0.0 9.0	26 9 2 0 34	0 0 0 0
Opponents Punting	No.	19 Yds.	179 Avg.	9.4 Net TE		0 Lg. B
llesic Colbert Chargers Opponents	76 8 84 79	3049 266 3315 3050	40.1 33.3 39.5 38.6	32.9 27.9 32.4 32.9	0 7 11	64 0 46 0 64 0 63 1
Punt Returns McConkey TM Brinson Walker Usher TM Allen TM Figaro Lyles Byrd Chargers Opponents Kickoff Return Holland A. Miller Usher TM Floyd Figaro Chargers Chargers	ıs	Ret. 14 11 6 6 3 2 1 1 0 0 38 43 Ret. 29 21 10 3 1 10 64	FC 15 0 4 0 0 0 0 1 20 10 Yds. 513 159 12 21 1235	111 112 31 15 3 0 0	10.2 5 5.2 1 5.0 1 1.5 0.0 0.0	g. TD 0 0 0 2 0 0 3 0 0 1 0 0 3 0 0 0 0 0 0 0 0 0 0 0 0 0 1 0 0 0 1 0 0 0 1 0 0 0 1 1
Opponents Field Goals Bahr Chargers Opponents Bahr () () () (3' (27G, 38N) (330' 52N, 45G)	7G) (39	57 1-19 2 0/0 6 0/0 6 1/1 11 0G) (29G, 51	1249 0-29 5/6 5 /6 L/12 B) (26G, 3	21.9 30-39 6/9 6/9 12/13 80G, 52N) (84t 40-49 4/6 4/6 4/11) (23G, 33N	1 50+ 1/4 1/4 1/4 1, 49G) ()

Passing	Att.	Comp.	Yds.	Comp.%	Yds./At
Parker 2-0-2, B	ahr 1-Ó-1,	Campbell 1-0)-1, Holland	1-0-1, Smith 1	-0-1
5-0-5, Lyles 5-0	D-5, Bayless	s 4-0-4, Hink	le 3-0-3, Sp	encer 3-0-3, Ile	sic 2-1-3,
U II, I Igai U J	T TO, Diaii	uono i j, i	Jennett O O	o, i idiffiller o c	J O, Dullo

Passing	Att.	Comp.	Yds.	Comp.%	Yds./Att.	TD	TD%	Int.	Int.%	Long	Sack/Lost	Rating
McMahon	318	176	2132	.553	6.70	10	.031	10	.031	69t	28/167	73.5
Tolliver	185	89	1097	.481	5.93	5	.027	8	.043	49	9/75	57.9
Archer	12	5	62	.417	5.17	0	.000	1	.083	17	2/12	23.6
Chargers	515	270	3291	.524	6.39	15	.029	19	.037	69t	39/254	66.7
Opponents	513	283	3311	.552	6.45	15	.029	25	.049	59t	48/360	64.4

(6-10 Overall) Fourth AFC West - Al Saunders Home (3-5); Away (3-5)												
09/04 09/11 09/18 09/25 10/02 10/09 10/16 10/23 10/30 11/06 11/13 11/20 11/27 12/04 12/11 12/18	W/L L W W L L L L W W W W W W W W	Score 13-24 3-34 17-6 24-23 0-12 17-23 28-31 0-16 14-17 3-13 10-7 38-24 10-48 10-27 20-14 24-13	Opponent at L.A. Raiders at Denver Seattle at Kansas City Denver New Orleans at Miami Indianapolis at Seattle L.A. Raiders † at Atlanta at L.A. Rams San Francisco at Cincinnati Pittsburgh Kansas City	Att. 39,029 75,359 44,449 45,498 55,763 42,693 58,972 37,722 59,641 55,134 26,329 45,462 51,484 56,866 33,816 26,339								
Team St	atistics		Chargers	Opponents								

12/11 12/18	W	20-14 24-13			burgh as City			33,816 26,339		
Pas Per Thii Thii Fou	RST DOV hing sing alty d Down: d Down	Made/At Pct. n: Made//			Charge 25 11 11 70/20 .34 7/1	Opponents 335 135 173 27 97/221 439 6/11 .545				
TOTAL N Avg Tota Avg NET YARI	ET YARD: . Per Gan al Plays . Per Play OS RUSH	S ne / ING			442 276 93 4 204	29 5.8 37 7 41	5418 338.6 1072 5.1 2133			
Tota NET YARI Avg Sac Gro	. Per Gan ked/Yard ss Yards	S NG ne			127 43 238 149 31/24 262 468/24	38 38 3.3 40 28	133.3 521 3285 205.3 34/240 3525 517/274			
Cor	npletion I I Intercep VERAGE TING AVI ES/YARDS	Pct. oted G. S	15		86/43 34 118/103 26/1	517/274 .530 16 71/39.3 32.9 74/619 25/10				
TOUCHD Rus Pas Ret TIME OF	ÓWNS hing sing urns POSSESS			20/12 27 11 11 5 28:22						
Score by C Chargers Opponen			Q1 72 69	Q2 57 105	Q3 37 57	Q4 65 101	OT 0 0	PTS. 231 332		
Scoring	Т	D RU	PA	RT	PAT	FG	S	PTS.		

Score by Quarter Chargers Opponents	s		Q1 72 69	Q2 57 105	Q3 37 57	Q4 65 101	OT O	PTS. 231 332
Scoring Abbott DeLine Early Malone A. Miller Anderson Redden Flutie Holland Adams Bennett Browner James Seale Chargers Opponents	TD 0 0 4 4 4 3 3 2 2 1 1 1 1 27 38	RU 0 0 0 4 0 3 3 0 0 0 1 0 0 0 0 1 1 1 1 5	PA 0 0 4 0 3 0 0 2 1 0 0 0 1 1 22	RT 0 0 0 0 1 0 0 1 1 0 1 1 5 1	PAT 15/15 12/12 0/0 0/0 0/0 0/0 0/0 0/0 0/0 0/0 0/0 0/	8/12 6/8 0/0 0/0 0/0 0/0 0/0 0/0 0/0 0/0 0/0 0	S 0 0 0 0 0 0 0 0 0 0 0 0 0 0 0 0 0 0 0	PTS. 39 30 24 24 24 18 18 12 12 6 6 6 6 6 7 332

2-Pt. Conversions: **Chargers 0-0**, Opponents 0-0

Sacks: Williams 11.0, O'Neal 4.0, Campbell 3.0, Hinkle 3.0, Keys 3.0, Browner 2.5, Phillips 2.0, Bayless 1.0, Glenn 1.0, P. Miller 1.0, Patterson 1.0, Smith 1.0, Wilson 0.5, Chargers 34.0, Opponents 31.0

Rushing Anderson Spencer Malone Adams Laufenberg James Early A. Miller Redden Holland Bernstine Vlasic Chargers Opponents		No. 225 44 37 38 31 23 7 7 19 3 2 2 438 521	Yds. 1119 215 169 149 120 105 63 45 30 19 7 0 2041	44 33 44 96 1 63 0	1.0 1.0 1.9 1.6 1.9 1.6 1.6 1.6 1.6 1.5 1.5 1.5 1.5	Long 36 24 366 14 23 23 37 20 56 10 5 0 37	1 0 0 0 0 0 1 1
Receiving		No.	Yds.	Av	g.	Long	TD
Holland A. Miller James Anderson Early Bernstine Flutie Cox Jones TM Spencer Redden Sievers TM Chargers Opponents Interceptions Byrd Browner Coleman Bennett		39 36 32 29 29 18 18 1 1 1 241 274 No. 7 2 2	536 526 279 182 375 340 208 144 11 14 11 2 2628 3525 Yds. 82 65 0	5 12 11 11 8 11 14 11 2 10 12 Av	4.6 7.8 7.7 7.6 8.0 8.0 8.0 8.0 8.0 8.0 8.0 8.0 8.0 8.0	45 49 31 200 38 59 28 20 11 14 11 2 59 96 Long 42 55 0	0 2 0 0 0 0 0 0 11 22 TD
Smith Faucette Glenn Patterson		1 1 1	9 2 0 0	2 C C).0 !.0).0).0	9 2 0 0	0 0 0
Chargers Opponents		16 20	179 307	11 15		55 .	t 1 0
Punting Mojsiejenko Chargers Opponents	No. 85 86 71	Yds. 3745 3745 2792	Avg. 44.1 43.5 39.3	Net 34.5 34.5 32.9	TB 11 11 7	I-20 22 22 16	Lg. B 62 1 62 1 65 1
Punt Returns James Flutie Chargers Opponents		Ret. 28 7 35 56	FC 11 5 16 5	Yds. 278 36 314 558	5	.9 .1 .0	.g. TD 24 0 10 0 24 0 36 0
Kickoff Return Holland A. Miller Adams Flutie Jones TM Spencer Chargers Opponents	15	Ret. 31 25 1 1 60 47	Yds. 810 648 13 10 13 16 1510	26 25 11 10 11 16	/g. 5.1 5.9 3.0 0.0 3.0 5.0 5.2 2.4	94: 93: 13 10 13 16 94: 97:	t 1 0 0 0 0 0
Field Goals Abbott DeLine Chargers Opponents Abbott (23G, 3 (23G, 43N)()() DeLine ()()()()()()	(0/0 0/0	20-29 3/3 3/3 6/6 8/9 30N) (470 (38G) (230	30-39 2/4 1/1	4	0-49 8/5 2/4 6/9 6/14) () () (4	50+ 0/0 0/0 0/0 0/0 2/3 9N) (40G) 2G) (45G,

Defensive Tackles (solo-ast-total-pd-ff-fr): Plummer 97-21-118-4-1-0, Glenn 73-17-90-8-1-2, Byrd 55-17-72-15-1-0, Williams 61-10-71-10-2-1, Faucette 43-19-62-3-0-1, Browner 47-12-59-5-0-1, Smith 39-11-50-1-1-0, Patterson 41-3-44-9-1-1, Phillips 33-8-41-1-0-0, Charles 34-6-40-0-1-1, Bennett 35-2-37-9-0-0, Seale 31-5-36-7-1-2, Figaro 24-11-35-1-0-0, Coleman 24-8-32-2-1-1, Bayless 28-3-31-1-1-0, O'Neal 22-6-28-2-1-0, Keys 22-4-26-1-0-1, Miller 19-2-21-3-0-0, Wilson 11-6-17-1-0-0, Campbell 14-1-15-0-0-0, Hinkle 10-0-10-0-0-0, Jackson 6-4-10-0-0-0, Miller 6-2-8-0-0-0, Brandon 4-2-6-1-0-1, Kirk 1-0-1-0-0-1

Passing	Att.	Comp.	Yds.	Comp.%	Yds./Att.	TD	TD%	Int.	Int.%	Long	Sack/Lost	Rating
Malone	272	147	1580	.540	5.81	6	.022	13	.048	59	9/45	58.8
Laufenberg	144	69	778	.479	5.40	4	.028	5	.035	47t	18/155	59.3
Vlasic	52	25	270	.481	5.19	1	.019	2	.038	57	3/32	54.2
James	0	0	0	_	_	0	_	0	_	0	1/8	_
Chargers	468	241	2628	.515	5.62	11	.024	20	.043	59	31/240	58.4
Onnonents	517	274	3525	530	6.82	22	043	16	031	96t	34/240	75.9

(8-7 Overall) Third AFC West - Al Saunders Home (4-3); Away (4-4)

Date	W/L	Score	Opponent	Att.
09/13	Ĺ	13-20	at Kansas City	56,940
09/20	W	28-24	St. Louis	47,988
10/04	W	10-9	at Cincinnati	26,209
10/11	W	17-13	at Tampa Bay	23,873
10/18	W	23-17	at L.A. Raiders	23,541
10/25	W	42-21	Kansas City	47,972
11/01	W	27-24 OT	Cleveland	55,381
11/08	W	16-13	at Indianapolis	60,459
11/15	W	16-14	L.A. Raiders †	60,639
11/22	L	3-34	at Seattle	62,444
11/29	L	17-31	Denver †	61,880
12/06	L	18-33	at Houston	31,714
12/13	L	16-20	Pittsburgh	51,605
12/20	L	7-20	Indianapolis	46,211
12/27	L	0-24	at Denver	21,189
Team Sta		INIC	Chargers	Opponents

Score by Quarters Chargers Opponents			Q1 79 68	Q2 55 104	Q3 25 68	Q4 91 77	OT 3 0	PTS. 253 317
Scoring Abbott James G. Anderson Winslow Gaffney Chandler Fouts Neuheisel Adams Bernstine Brandon Glenn Middleton L. Miller Moffett Patterson TM Sartin A. Williams L. Williams	TD 0 6 5 3 0 2 2 1 1 1 1 1 1 1 1 0	RU 0 2 3 0 0 0 0 0 1 0 0 0 0 0 0 0 0 0 0 0 0 0	PA 0 3 2 3 0 2 0 0 0 1 0 0 0 1 0 0 0 1 0 0 0 1 0 0 0 1 0 0 0 1 0 0 0 1 0 0 0 1 0 0 0 1 0 0 1 0 0 0 1 0 0 0 1 0 0 0 1 0 0 0 0 1 0 0 0 0 1 0	RT 0 1 0 0 0 0 0 0 0 0 1 1 0 0 1 0 0 0 0	PAT 22/23 0/0 0/0 0/0 0/0 0/0 0/0 0/0 0/0 0/0 0/	FG 13/22 0/0 0/0 0/0 3/6 0/0 0/0 0/0 0/0 0/0 0/0 0/0 0/0 0/0 0	S 0 0 0 0 0 0 0 0 0 0 0 0 0 0 1	PTS. 61 36 30 18 13 12 12 7 6 6 6 6 6 6 6 6 6 6 6
Chargers Opponents	29 37	11	13 19	5 4	26/28 36/37	16/28 19/29	2	253

2-Pt. Conversions: Chargers 0-0, Opponents 0-0

Sacks: L. Williams 8.0, Phillips 5.0, B. Winter 4.0, Ehin 3.5, Banks 3.0, L. Miller 3.0, Smith 3.0, Bayless 2.5, Uhrein 2.5, K. Simmons 1.5, Benson 1.0, Charles 1.0, Hunter 1.0, Jackson 1.0, Kirk 1.0, T. Simmons 1.0, Snipes TM 1.0, K. Wilson 1.0, Anderson 0.5, Glenn 0.5, Chargers 45.0, Opponents 39.0

Defensive Tackles (solo-ast-total-pd-ff-fr): Plummer 76-12-88-2-3-2, Banks 61-10-71-5-2-2, Glenn 57-9-66-6-1-1, Bayless 44-22-66-1-1-1, Plummer 48-14-62-1-1-0, Patterson 55-3-58-13-0-1, Byrid 49-8-57-9-0-1, Phillips 43-10-53-2-0-0, Ehin 36-8-44-3-0-1, Charles 35-9-44-1-1-0, Williams 31-8-39-5-2-0, Jackson 33-5-38-0-1-1, Benson 31-7-38-0-1-1, Miller 21-0-21-1-1-2, Walters 14-6-20-1-0-0, Hunter 15-4-19-0-0-0, Kir 11-4-15-0-0-0, Holohan 11-0-11-0-0-0, Wilson 6-2-8-0-0-0, Sievers 7-0-7-0-0-0,

Rushing Adams G. Anderson Ti. Spencer James Jenkins Middleton Sartin Neuheisel Redden To. Spencer Holland Kelley A. Williams Bernstine Steels Zachary Moffett Fouts Hermann Chargers Opponents Receiving Winslow G. Anderson James Chandler Holohan Ti. Spencer A. Williams Bernstine Steels Siels Receiving Winslow G. Anderson James Chandler Holohan Ti. Spencer A. Williams Bernstine Middleton Jenkins Holt Redden Holland Rome Sartin Moffett Adams Muhammad To. Spencer Ware Steels Chargers Opponents Interceptions Smith Glenn Smith Glenn Banks Plummer Brazley Chargers Opponents		No. 90 80 73 27 22 18 19 6 11 14 1 1 1 1 1 1 1 1 1 1 1 1 1 1 1 1	Yds. 343 260 228 88 74 522 41 36 24 17 17 11 9 3 1 0 -1 1308 2171 Yds. 519 503 593 617 76 43 40 56 46 48 138 49 19 19 80 38 87 47 388 4 3602 3080 Yds. 28 166 75 20 20 1 266	Avg 3.3.3.3.3.3.3.3.3.3.3.3.3.3.3.3.3.3.3.	88311806678833770330000002 33 2	Long 24 25 16 151 10 18 7 7 17 10 11 12 0 25 33 84 67 45 13 88 18 67 45 17 17 13 88 18 18 18 17 17 17 13 88 18 18 18 18 18 18 17 17 17	TD 1 3 3 0 2 2 0 0 1 1 1 1 0 0 0 0 0 0 0 0 0 0 0
Punting Mojsiejenko Prokop Chargers	No. 67 17 84 89	Yds. 2875 654 3529 3694	Avg. 42.9 38.5 42.0 41.5	Net 33.5 35.1 33.8 33.6			Lg. B 57 0 50 0 57 0 61 1
Opponents Punt Returns James A. Williams Rome Chargers Opponents	כט	Ret. 32 10 3 45	FC 7 1 1 9	Yds. 400 96 12 508 429	Avg. 12.5 9.6 4.0 11.3 10.0	Lg. 81 25 6 81 71	TD t 1 0 0 t 1
Kickoff Returns G. Anderson Holland Sartin Adams Kirk James Jenkins Rome Bernstine Hunter Zachary Chargers Opponents		Ret. 22 19 5 4 3 2 2 1 1 6 6 5 5 6	Yds. 433 410 117 32 15 41 46 28 13 0 2	Av. 19 21. 23. 8 5 20. 23. 14. 13. 0. 2	9. 7 6 4 0 0 0 5 5 0 0 0 0 0 0	21 25 17 13 0 2 46 95t	TD 0 0 0 0 0 0 0 0 0 0 0 0 0 0 0 0 0 0 0
Field Goals Abbott Gaffney Chargers Opponents Abbott (32G, 44N, 39G, 53N) (33G) (3 Gaffney ())()(30N, Defensive Tack	32G) (2 24G) (.	1-19 0/0 0/0 0/0 0/0 ()()()()()()(5 27G) (42N, 4) 27G, 38N) (36	20-29 2/3 3/3 5/6 6/7 52N, 32N, 20 6N, 48N) (52 6B, 21G) () () ()	30-39 9/10 0/3 9/13 6/9 IG, 33G) (4 N) (26N)	40- 4 2/6 0/0 2/6 7/1 42G, 37G	49 <u>9</u> 0 0 0 2 2 39G) (3	50+ /3 /0 /3 /1

Defensive Tackles, cont'd. Brandon 4-0-4-0-0-1, Baldwin 3-0-3-0-0-0, Mojslejenko 2-0-2-0-0-0, Hardison 0-1-1-0-0-0

Passing	Att.	Comp.	Yds.	Comp.%	Yds./Att.	TD	TD%	Int.	Int.%	Long	Sack/Lost	Rating
Fouts	364	206	2517	.566	6.91	10	.027	15	.041	46	24/176	70.Ō
Neuheisel	59	40	367	.678	6.22	1	.017	1	.017	32	10/89	83.1
Herrmann	57	37	405	.649	7.11	1	.018	5	.088	34	3/37	55.1
Kelley	29	17	305	.586	10.52	1	.034	0	.000	67	1/7	106.3
Vlasić	6	3	8	.500	1.33	0	.000	1	.167	7	1/13	16.7
Smith	1	0	0	.000	0.00	0	.000	1	100.0	0	0/0	0.0
Chargers	516	303	3602	.587	6.98	13	.025	23	.045	67	39/322	69.9
Opponents	441	227	3080	.515	6.98	19	.043	13	.029	63t	45/298	76.2

Home (2	-6); AW	ay (2	-6)		AI Sau	naers (3	.5)		
Date 09/07 09/14 09/21 09/28 10/06 10/12 10/19 10/26 11/09 11/16 11/20 11/30 11/30 12/07 12/14 12/21	W/L	5(2 1; 4; 2; 3; 1; 2; 2; 1;	ore 0-28 7-20 7-30 3-17 7-33 4-31 1-42 7-23 3-24 9-3 1-24 1-37 (7-3 7-0 4-34 7-47	DΤ	Miar at N Was at L. at Se Denv at Kans at Do Dalla L.A. at In Hou Seat	ew York (hington A. Raiders eattle ver † ansas City hiladelphi as City enver ss † Raiders † dianapoli ston tle eveland		Att. 57,726 74,921 57,853 53,153 53,207 55,662 55,767 41,469 48,518 775,012 55,622 56,031 47,950 40,103 47,096 68,505	
Thir Fou Fou TOTAL NI Avg Tot: Avg Tot: NET YARI Avg Sac Gro Atti	n: Ma n Pct. wn: M wn: M wn: M wn: M earne es s SING ame es s Compr n Pct. eptec E W G. D S	de/At lade/# lade/# ct. osst oletion	Att.		98/2: 98/2: .4: .6/. .4: .53: .33: .4: .15: .9: .8: .4: .40: .60: .5: .79/40: .29/: .29/: .29/:	34 38 38 32 32 33 35 36 36 37 30 31 31 31 31 31 31 31 31 31 31	€ 50 8	section 182	
Score by C Chargers Opponen		5		Q1 73 64	Q2 125 98	Q3 48 101	Q4 89 127	OT 0 6	PTS. 335 396
Scoring Benirschk Anderson McGee Spencer Winslow Adams Chandler Joiner Flick Holohan Johnson O'Neal Chargers Opponen	ts.	TD 0 9 7 6 5 4 4 2 1 1 1 1 4 1 4 7	RU 0 1 7 6 0 4 0 0 1 0 0 0 1 9 1 4	PA 0 8 0 0 5 0 4 2 0 1 1 0 0 21 27	RT 0 0 0 0 0 0 0 0 0 1 1 6	PAT 39/41 0/0 0/0 0/0 0/0 0/0 0/0 0/0 0/0 0/0 0/	FG 16/25 0/0 0/0 0/0 0/0 0/0 0/0 0/0 0/0 0/0 0/	\$ 0 0 0 0 0 0 0 0 0 0 0 0 0 0 0 0 0 0 0	PTS. 87 54 42 36 30 24 21 6 6 6 8 335 396

(4-12 Overall) Fifth AFC West - Don Coryell (1-7); Home (2-6); Away (2-6) Al Saunders (3-5)

2-Pt. Conversions: **Chargers 0-0**, Opponents 0-0

Sacks: Lee Williams 15.0, O'Neal 12.5, Smith 11.0, Hardison 6.5, Wilson 5.5, Benson 5.0, Ehin 2.5, Plummer 2.5, Robinson TM 1.0, Unrein 0.5, **Chargers 62.0**, Opponents 32.0

Rushing Anderson Adams Spencer James McGee Hermann Flick Mathison Fouts Chargers Opponents	No. 127 118 99 51 63 2 6 1 4 471 475	Yds. 442 366 350 224 187 6 5 -1 -3 1576	Avg. 3.5 3.1 3.5 4.4 3.0 0.8 -1.0 -0.7 3.3	17 22 23 24 20 6 7 -1 0	TD 1 4 6 0 7 0 1 0 0 19 14
Receiving Anderson Winslow Chandler Joiner Johnson Holohan James McGee Spencer Adams Sievers Ware Chargers Opponents	No. 80 64 56 34 30 29 23 10 6 4 2 1 339 288	Yds. 871 728 874 440 399 356 173 105 48 26 14 11 4045 4128	Avg. 10.9 11.4 15.6 12.9 13.3 12.3 7.5 10.5 8.0 6.5 7.0 11.0 11.9 41.3	65t 28t 40 33 33 30 34 18 15 10 9 11 65t 72t	8 5 4 2 1 1 0 0 0 0 0 0 0 0 21 27
Interceptions Byrd Dale Glenn TM O'Neal Brown TM Taylor Chargers Opponents	No. 5 4 2 2 1 1 1 33	Yds. 45 153 31 22 23 0 274 421	Avg. 9.0 38.3 15.5 11.0 23.0 0.0 18.3 12.8	18 50 31 17 23 0	TD 0 0 0 1 0 0 1 2
Mojsiejenko Chandler Chargers	lo. Yds. 72 3026 5 167 79 3193 81 3304	Avg. 42.0 33.4 40.4 40.8	32.9 33.0	TB I-20 11 15 0 0 11 15 7 15	Lg. B 62 2 38 0 62 2 59 0
Punt Returns Anderson James Chandler Chargers Opponents	Ret. 25 9 3 37 43	FC 10 6 0 16 5	Yds. 227 94 13 334 370	10.4 2 4.3 1 9.0 3	g. TD 80 0 21 0 .0 0 80 0
Kickoff Returns Anderson James Adams Spencer Wyatt Johnson Winslow Chandler McGee Plummer Chargers Opponents]	et. Yds 24 482 18 315 5 100 5 81 5 74 3 48 2 11 1 15 1 15 1 17 5 1137	2 20.1 5 17.5 0 20.0 1 16.2 1 14.8 1 15.0 1 15.0 1 17.5	35 31 25 22 21 23 21 23 21 23 21 15 0 0 35	TD
Field Goals Benirschke Chargers Opponents Benirschke (26G, (31B) (25G, 48G, (23G) (40G, 23N)	1-19 1/1 1/1 1/1 36G, 36G) 26N, 21G) (20-29 6/9 6/9 11/13 ()(50G, 310 55N, 44N)(4	30-39 5/8 5/8 8/9 G) ()(30N) +7G) (19G,	40-49 3/5 3/5 1/6 ()(30G, 35N 26B, 43N) (2	50+ 1/2 1/2 2/2 , 21G) () 0G, 35G)

Defensive Tackles (solo-ast-total-pd-ff-fr): Smith 83-27-110-6-4-1, Dale 85-16-101-6-2-0, Plummer 78-20-98-3-1-3, Benson 65-25-90-5-3-1, O'Neal 61-21-82-6-3-1, Williams 57-16-73-6-0-1, Byrd 50-9-59-5-1-0, Lowe 43-12-55-0-1-2, Ehin 30-16-46-0-0-1, Brown 41-2-43-5-1-2, Taylor 33-6-39-12-0-1, Glenn 29-4-33-5-0-2, Davis 27-5-32-8-0-0, Allert 20-12-32-0-0-0, Robinson 20-9-29-3-2-1, Wyatt 19-6-25-10-0, Unrein 15-9-24-0-0-0, Hardison 17-6-23-0-1-1, Wilson 19-2-21-1-1-0, Hunter 17-4-21-5-0-0, Sullivan 16-5-21-1-0-0, Nelson 6-2-8-0-0-1, Winter 5-1-6-0-0-0

Passing	Att.	Comp.	Yds.	Comp.%	Yds./Att.	TD	TD%	Int.	Int.%	Long	Sack/Lost	Rating
Fouts	430	252	3031	.586	7.05	16	.037	22	.051	65t	21/173	71.4
Herrmann	97	51	627	.526	6.46	2	.021	3	.031	28	5/43	66.8
Flick	73	33	361	.452	4.95	2	.027	8	.110	26	6/49	29.9
Holohan	2	1	21	.500	10.50	0	.000	0	.000	21	0/0	87.5
Anderson	1	1	4	100.0	4.00	1	100.0	0	.000	4t	0/0	122.9
McGee	1	1	1	100.0	1.00	0	.000	0	.000	1	0/0	79.2
Chargers	604	339	4045	.561	6.70	21	.035	33	.055	65t	32/265	65.6
Opponents	509	288	4128	.566	8.11	27	.053	15	.029	72t	62/440	88.4

Date	W/L	Score	Opponent	Att.
09/08	W	14-9	at Buffalo	67,597
09/15	L	35-49	Seattle	54,420
09/22	W	44-41	at Cincinnati	52,270
09/29	L	7-21	Cleveland	52,107
10/06	L	21-26	at Seattle	61,300
10/13	W	31-20	Kansas City	50,067
10/20	L	17-21	at Minnesota	61,670
10/28	L	21-34	at L.A. Raiders	69,297
11/03	W	30-10	Denver †	57,312
11/10	W	40-34 OT	L.A. Raiders †	58,566
11/17	L	24-30 OT	at Denver	74,376
11/24	L	35-37	at Houston	34,336
12/01	W	40-7	Buffalo	45,487
12/08	W	54-44	Pittsburgh †	52,098
12/15	W	20-14	Philadelphia	45,569
12/22	L	34-38	at Kansas City	18,178

(8-8 Overall) Fourth AFC West - Don Coryell

Home (6-2); Away (2-6)

12/22	L	34-38		at Ka	nsas City			18,178
Pas Pen Thir Thir Fou Fou TOTAL NI Avg Tota Avg	RST DO' hing sing lalty d Down d Down rth Dow rth Dow ET YARE l. Per Gal al Plays l. Per Pla	: Made/Att. Pct. rn: Made/At rn Pct. on me		at Ka	86/20 .41 .6/1 .60 .653 408	rs 80 92 99 98 88 83 100 90 95 96 97 97 98 99 99 99 90 90 90 90 90 90 90	Орр	18,178 onents 364 122 218 24 89/209 .426 8/12 .667 6265 391.6 1105 5.7
Total NET YARI Avg Sac Gro Attal Cor	. Per Gai al Rushe OS PASS . Per Gai ked/Yard ss Yards	me s ING me ds Lost ompletions Pct.			166 104 487 304 39/30 517 632/38	.1 +0 70 .4)5 75		1972 123.3 470 4293 268.3 40/304 4597 95/357 .600 26
Pas	TING AV S/YARD S/BALL I OWNS hing sing urns	/G. IS LOST			2	.7 37 19 50 20 37		70/38.8 33.5 36/703 37/16 55 25 28 2 30:39
Score by C Chargers			Q1 86	Q2 134	Q3 96	Q4 145	OT 6	PTS. 467

					_	_		
Opponents	55	25	28	2	51/53	18/30	Ō	435
Chargers	60	20	37	3	53/57	18/28	Ŏ	467
Benirschke	0	0	0	0	2/2	0/0	0	2
Johnson	1	0	1	0	0/0	0/0	0	6
Hendy	1	0	0	1	0/0	0/0	0	6
Dale	1	0	0	1	0/0	0/0	0	6
Adams	1	1	0	0	0/0	0/0	0	6
Bendross	2	0	2	0	0/0	0/0	0	12
McGee	3	3	0	0	0/0	0/0	0	18
Holohan	3	0	3	0	0/0	0/0	0	18
Sievers	6	0	6	0	0/0	0/0	0	36
Joiner	7	0	7	0	0/0	0/0	0	42
Anderson	7	4	2	1	0/0	0/0	0	42
James	8	2	6	0	0/0	0/0	0	48
Spencer	10	10	0	0	0/0	0/0	0	60
Chandler	10	0	10	0	0/0	0/0	0	60
Thomas	0	0	0	0	51/55	18/28	0	105

82 124

TD RU PA RT

114

PAT

109

FG

6

435

PTS.

2-Pt. Conversions: **Chargers 0-0**, Opponents 0-0

Opponents

Scoring

Sacks: Williams 9.0, Robinson 7.0, L. King 6.0, Lowe 5.5, Wilson 3.0, Bradley 2.0, Garnett TM 1.0, B. Smith 2.0, Ehin 1.5, Davis 1.0, Ferguson TM 1.0, Green 1.0, **Chargers 40.0**, Opponents 39.0

Rushing James Spencer Anderson McGee Adams Steels TM Chandler Mojsiejenko Fouts Hermann Chargers Opponents		No. 105 124 116 42 16 6 1 1 11 18 440 470	Yds. 516 478 429 181 49 12 9 0 -1 -8 1665	Avg. 4.9 3.9 3.7 4.3 3.1 2.0 9.0 0.0 -0.1 -0.4 3.8 4.2	Long 56t 24 27 44 14 5 9 0 7 11 56t 61	2 10 4 3 1 0 0 0 0 0 20 25
Receiving James Chandler Joiner Holohan Sievers Anderson Winslow Bendross Spencer Johnson McGee Adams Faulkner Chargers Opponents		No. 86 67 59 42 41 335 25 11 11 4 3 3 1 1 386 357	Yds. 1027 1199 932 458 438 422 318 156 135 51 15 12 25175 4597	Avg. 11.9 17.9 15.8 10.9 10.7 12.1 12.7 14.2 12.3 12.8 5.0 12.0 13.4 12.9	Long 67t 75t 39t 23 30t 52t 26 54t 43 20t 7 12 75t 84t	TD 6 10 7 33 6 2 0 2 0 1 0 0 0 37 28
Interceptions Walters Hendy Lowe Dale Bradley Davis Green L. King McPherson Byrd Williams B. Smith Chargers Opponents		No. 5 4 3 2 2 2 2 1 1 1 26 30	Yds. 71 139 6 83 36 29 17 8 30 25 17 0 461 268	Avg. 14.2 34.8 2.0 41.5 18.0 14.5 8.5 4.0 30.0 25.0 17.0 0.0 17.7	Long 30 75t 4 47t 18 28 12 5 30 25 17 0 75t 27	TD 0 1 0 0 0 0 0 0 0 0 0 0 0 0 0 0 0 0 0
Punting Mojsiejenko Chargers Opponents	No. 68 68 70	Yds. 2881 2881 2717	Avg. 42.4 42.4 38.8	35.7	B I-20 9 15 9 15 8 21	Lg. B 67 0 67 0 61 1
Punt Returns James McPherson Steels TM Chargers Opponents		Ret. 25 0 0 25 36	FC 8 2 1 11 1	Yds. 213 0 0 213 274	Avg. Lg 8.5 24 8.5 24 7.6 20	4 0 - 0 - 0 4 0
Kickoff Returns James Anderson Steels TM McGee Adams Bendross Holohan Sievers Chargers Opponents	i	Ret. 366 13 10 7 2 1 1 1 68	Yds. 779 302 223 135 50 2 0 3 1494 1363	Avg. 21.6 23.2 22.3 19.3 25.0 0.0 3.0 21.0 20.0	Long 46 98t 54 33 26 2 0 3 98t 51	TD 0 1 0 0 0 0 0 0
Field Goals Thomas Chargers Opponents Thomas () (21G) 35G, 18G) (34G,		1/1 1/1 0/0	20-29 8/8 8/8 5/6 N, 34G) (3	30-39 6/10 6/10 6/10 31N) () (300 3, 41N, 360	3/7 (3/7 (5/9	50+ 0/2 0/2 2/5 N) (36G, , 28G) ()

(45G, 46G) (24G, 26G, 32N)

Defensive Tackles (solo-ast-total-pd-ff-fr): Smith 99-32-131-7-2-3, Green 79-25-104-6-2-2, Byrd 84-16-100-4-2-1, King 68-16-84-3-6-0, Dale 67-10-77-8-1-0, Lowe 50-12-62-1-1-0, Hendy 44-13-57-4-0-1, Walters 51-5-56-9-0-1, Ehin 39-14-53-3-0-1, Williams 40-9-49-6-1-1, Bradley 32-3-35-7-0-2, Nelson 26-8-34-0-1-0, Wilson 23-7-30-2-1-1, Robinson 19-1-20-4-0-1, O'Bard 12-8-20-2-0-0, Osby 8-3-11-1-0-0

Passing	Att.	Comp.	Yds.	Comp.%	Yds./Att.	TD	TD%	Int.	Int.%	Long	Sack/Lost	Rating
Fouts	430	254	3638	.591	8.46	27	.063	20	.047	75t	18/135	88.Ī
Herrmann	201	132	1537	.657	7.65	10	.050	10	.050	59	19/157	84.5
Holohan	1	0	0	.000	0.00	0	.000	0	.000	0	1/8	39.6
Anderson	0	0	0	_	_	0	_	0	_	0	1/5	_
Chargers	632	386	5175	.611	8.19	37	.059	30	.047	75t	39/305	86.8
Opponents	595	357	4597	.600	7.73	28	.047	26	.044	84t	40/304	81.8

(7-9 Overall) Fifth AFC West - Don Coryell
Home (4-4); Away (3-5)

Date	W/L	Score	Opponent	Att.
09/02	W	42-13	at Minnesota	57,276
09/09	L	17-31	at Seattle	61,314
09/16	W	31-14	Houston †	52,266
09/24	L	30-33	at L.A. Raiders	76,131
09/30	W	27-24	Detroit †	53,509
10/07	W	34-28	at Green Bay	54,045
10/14	L	13-31	at Kansas City	62,233
10/21	L	37-44	L.A. Raiders †	57,442
10/29	L	0-24	Seattle †	53,974
11/04	W	38-10	at Indianapolis	60,143
11/11	L	13-16	Denver †	53,162
11/18	W	34-28 OT	Miami †	53,041
11/25	L	24-52	at Pittsburgh	55,856
12/03	W	20-7	Chicago †	45,470
12/09	L	13-16	at Denver	74,867
12/16	L	21-42	Kansas City †	40,221
Toam St	atistics		Chargers	Onnonents

12/10 L 21-42		Vq112	as City i		40,221				
Team Statistics TOTAL FIRST DOWNS			Charge 37		Орр	onents 322			
Rushing			10			109			
Passing			24			189			
Penalty				8		24			
Third Down: Made/Att.			115/24		8	33/197			
Third Down Pct.			.47	1		.421			
Fourth Down: Made/Att			9/2			9/10			
Fourth Down Pct.			.42			.900			
TOTAL NET YARDS			629			5936			
Avg. Per Game			393			371.0			
Total Plays			115			1021			
Avg. Per Play			5.			5.8			
NET YARDS RUSHING			165 103			1851 115.7			
Avg. Per Game Total Rushes			45			457			
NET YARDS PASSING			464			4085			
Avg. Per Game			290.			255.3			
Sacked/Yards Lost			36/28			33/218			
Gross Yards			492		-	4303			
Attempts/Completions			662/40	1	5	31/323			
Completion Pct.			.60	16		.608			
Had Intercepted				1		19			
PUNTS/AVERAGE			66/42		7	'3/39.6			
NET PUNTING AVG.			, 35			34.8			
PENALTIES/YARDS			112/102	3	10	08/905			
FUMBLES/BALL LOST			35/1			34/17			
TOUCHDOWNS				.8		51			
Rushing				.8 .5		23 27			
Passing Returns			Z	.5 5		1			
TIME OF POSSESSION			31:4			28:17			
	Q1	Q2	Q3	Q4	OŢ	PTS.			
	96	100	62	130	6	394			

TIME OF POSSE	.55101	V				78:T/		
Score by Quarter Chargers Opponents	s		Q1 96 60	Q2 100 127	Q3 62 135	Q4 130 91	OT 6 0	PTS. 394 413
Scoring Benirschke Jackson Chandler Joiner McGee Duckworth P. Johnson TM Sievers Ricardo Byrd Thomas Winslow Holohan James Lowe Morris L. Williams Chargers Opponents	TD 0 9 6 6 6 4 3 3 0 2 2 2 1 1 1 1 1 48 51	80 0 4 0 3 0 0 0 2 0 0 0 1 0 1 8 1 1 1 1 1 1 1 1 1 1 1 1 1	PA 0 1 6 6 2 4 4 0 3 3 0 0 0 0 2 1 0 0 0 2 2 5 27	RT 0 0 0 0 0 0 0 0 0 0 0 0 0 0 1 1 0 0 1 5 1	PAT 41/41 0/0 0/0 0/0 0/0 0/0 0/0 0/0 0/0 0/0 0/	FG 17/26 0/0 0/0 0/0 0/0 0/0 0/0 0/0 0/0 0/0 0/	S 0 0 0 0 0 0 0 0 0 0 0 0 0 0 0 0 0 0 0	92 54 36 36 36 24 18 18 14 12 12 6 6 6 6 6 6 6 6

2-Pt. Conversions: **Chargers 0-0**, Opponents 0-0

Sacks: Ferguson 8.0, Robinson 4.5, King 4.0, Lowe 3.0, B. Smith 3.0, Ehin 2.0, Elko 1.5, Ackerman TM 1.0, Fox 1.0, Green 1.0, Greene 1.0, L. Williams 1.0, Young 1.0, Chargers 33.0, Opponents 36.0

Rushing Jackson McGee James Muncie P. Johnson TM Thomas Morris Luther Fouts Chargers Opponents Receiving Joiner Holohan Winslow Chandler Sievers Jackson Duckworth James Bendross Egloff McGee Morris Muncie P. Johnson TM Gissinger Fouts Chargers Opponents Interceptions Byrd Lowe B. Smith King Turrner Young L. Williams Fox Greqor		No. 296 67 25 14 19 14 5 4 12 456 457 No. 61 555 52 41 39 25 23 11 9 5 4 2 1 1 401 323 No. 4 3 3 2 2 2 2 1 1 1	Yds. 1179 226 115 51 46 43 12 11 -29 1654 1851 Yds. 793 734 663 708 438 222 715 206 213 38 77 3 0 4928 4303 Yds. 157 61 41 52 43 31 66 366 366 312	Avg. 4.0 3.4 4.6 3.6 2.4 3.1 2.4 2.8 -2.4 3.6 4.1 Avg. 13.0 13.1 12.1 13.6 10.7 5.7 5.7 5.7 5.8 9.0 13.3 3.5 3.5 3.0 0.1 2.3 13.3 Avg. 39.3 20.3 13.7 26.0 21.5 66.0 36.0 12.0	Long 32t 30 20 11 77 95 77 3 32t 81 Long 41 51 33 63t 32 21 88t 31 29 20 7 3 0 88t 75t Long 99t 32t 21 37 43 31 66t 36 12	TD 8 4 0 0 0 3 2 1 0 0 0 18 2 3 TD 6 1 2 6 6 3 1 4 4 0 0 0 0 0 0 2 5 2 7 TD 2 1 0 0 0 0 0 1 0 0 0 0 0 0 0 0 0 0 0 0
Chargers Opponents Punting	No.	19 21 Yds.	499 180 Avg.	26.3 8.6 Net TI		4 () Lg. B
Buford Chargers Opponents	66 66 73	2773 2773 2890	42.0 42.0 39.6	35.1	3 11 3 11 7 25	60 0 60 0 63 0
Punt Returns James Bird TM Henderson L. Smith TM Chandler Chargers Opponents		Ret. 30 1 1 0 33 43	FC 9 0 2 0 1 12 5	Yds. 208 4 0 0 0 0 212 399	4.0 0.0 0.0 -	8t 1 4 0 0 0 0 0 - 0 8t 1
Kickoff Return James McGee Bird TM Egloff Gofourth Jackson Chargers Opponents	ıs	Ret. 43 14 2 2 1 1 63 72	Yds. 959 315 15 20 0 10 1319 1437	Avg. 22.3 22.5 7.5 10.0 0.0 20.9 20.0	Long 55 35 15 11 0 10 55 44	TD 0 0 0 0 0 0 0 0 0 0 0 0
Field Goals Benirschke Ricardo Chargers Opponents Benirschke (28E 39G) (1) (1) (23: 41G, 53N) (39N Ricardo () (1) (1)	3) (430 G) (490	1/1 0/0 1/1 0/0 i) (23G) (5: G, 46N, 43	G) (46N) (2	9G, 49N) (4	8/11 1/1 9/12 8/9 1G) (31G, 25	50+ 1/4 0/0 1/4 4/5 5N, 58N, !N) (42G,

Defensive Tackles (solo-ast-total-pd-fff-fr): Green 106-29-135-4-1-1, Smith 88-27-115-3-0-3, King 75-17-92-9-0-1, Byrd 47-7-54-13-0-0, Lowe 39-15-54-3-1-0, Ferguson 40-10-50-2-2-1, Fox 40-6-46-6-0-1, Greene 33-10-43-1-0-2, Elko 32-11-43-2-0-0, Ehin 29-13-42-0-0-1, Young 30-9-39-81-1, Turner 30-6-36-4-0-1, Thrift 28-3-31-0-0-0, Henderson 24-3-27-1-0-0, Smith 23-3-26-6-0-0, Osby 20-2-22-0-0-0, Gregor 16-5-21-0-0-0, McPherson 12-7-19-4-0-1, Walters 13-4-17-3-0-0, Robinson 12-5-17-1-0-2, Preson 11-6-17-0-1-1, Williams 11-3-14-0-0-1, Bradley 9-5-14-2-0-0, Ackerman 7-3-10-0-0

Passing	Att.	Comp.	Yds.	Comp.%	Yds./Att.	TD	TD%	Int.	Int.%	Long	Sack/Lost	Rating
Fouts	507	317	3740	.625	7.38	19	.037	17	.034	61t	29/228	83.4
Luther	151	83	1163	.550	7.70	5	.033	3	.030	88t	7/57	82.7
Holohan	2	1	25	.500	12.50	1	.500	0	.000	25t	0/0	135.4
James	2	0	0	.000	0.00	0	.000	1	.500	0	0/0	0.0
Chargers	662	401	4928	.606	1.44	25	.038	21	.032	88t	36/285	82.9
Opponents	531	323	4303	608	8 10	27	051	19	036	75t	33/218	88.6

Rating

92.5 56.6 46.7 39.6 39.6

39.6 75.1

88.6

Sack/Lost

14/107 13/120 0/0 0/0 0/0

28/230

31/269

.029

1983 FINAL STATISTICS

(6-10 Overall) Fourth AFC West - Don Coryell Home (4-4); Away (2-6)

Date	W/L	Score	Opponent	Att.
09/04	L	29-41	New York Jets †	51,004
09/12	W	17-14	at Kansas City	62,150
09/18	L	31-34	at Seattle	61,714
09/25	L	24-30 OT	Cleveland †	49,482
10/02	W	41-34	at New York Giants	73,892
10/09	W	28-21	Seattle †	49,132
10/16	L	21-37	at New England	59,016
10/23	L	6-14	at Denver	74,581
10/31	L	24-27	Washington †	46,114
11/06	L	3-26	at Pittsburgh	58,191
11/13	W	24-23	Dallas †	46,192
11/20	L	14-44	at St. Louis	40,644
11/27	W	31-7	Denver †	43,650
12/01	L	10-42	L.A. Raiders †	47,760
12/11	W	41-38	Kansas City †	35,510
12/18	L	14-30	at L.A. Raiders	57,325

,		
Team Statistics TOTAL FIRST DOWNS	Chargers 361	Opponents 347
	106	137
Rushing		
Passing	230	187
Penalty	25	23
Third Down: Made/Att.	93/215	109/231
Third Down Pct.	.433	.472
Fourth Down: Made/Att.	10/21	8/15
Fourth Down Pct.	.476	.533
TOTAL NET YARDS	6197	5955
Avg. Per Game	387.3	372.2
Total Plays	1086	1127
Avg. Per Play	5.7	5.3
NET YARDS RUSHING	1536	2173
Avg. Per Game	96.0	135.8
Total Rushes	423	552
NET YARDS PASSING	4661	3782
Avg. Per Game	291.3	236.4
Sacked/Yards Lost	28/230	31/269
Gross Yards	4891	4051
Attempts/Completions	635/369	544/330
Completion Pct.	.581	.607
Had Intercepted	. 33	. 16
PUNTS/AVERAGE	63/43.9	70/39.7
NET PUNTING AVG.	36.6	36.1
PENALTIES/YARDS	115/961	111/953
FUMBLES/BALL LOST	42/22	26/17
TOUCHDOWNS	45	57
Rushing	16	26
Passing	27	28
Returns	2	3
TIME OF POSSESSION	28:04	31:56

Score by Quarters Chargers Opponents	5		Q1 92 83	Q2 92 137	Q3 75 95	Q4 99 141	OT 0 6	PTS. 358 462
Scoring Benirschke Muncie Winslow Chandler Duckworth Brooks Joiner Sievers Holohan Fouts Nelson Young Chargers Opponents	TD 0 13 8 5 5 3 3 2 1 1 45 57	RU 0 12 0 0 0 0 3 0 0 0 0 1 0 0 0 1 2 6	PA 0 1 8 5 5 0 3 3 2 0 0 0 27 28	RT 0 0 0 0 0 0 0 0 0 0 0 1 1 2 3 3	PAT 43/45 0/0 0/0 0/0 0/0 0/0 0/0 0/0 0/0 0/0 0/	FG 15/24 0/0 0/0 0/0 0/0 0/0 0/0 0/0 0/0 0/0 0/	S 0 0 0 0 0 0 0 0 0 0 0 0 0 0 0 0 0 0 0	PTS. 88 78 48 30 30 18 18 12 6 6 6 358 462

2-Pt. Conversions: Chargers 0-0, Opponents 0-0

Opponents

Sacks: King 8.0, Ferguson 5.0, Lowe 4.5, Johnson 3.0, B. Smith 3.0, Ackerman 1.5, Green 1.0, Henderson 1.0, McPherson 1.0, Young 1.0, Bradley 0.5, Elko 0.5, **Chargers 31.0**, Opponents 28.0

330

4051

Rushing Muncie Brooks S. Smith Jackson Chandler Cappelletti Mathison Fouts Sievers Liver Chargers Opponents		No. 235 127 24 11 2 1 1 12 1 9 423 552	Yds. 886 516 91 399 25 5 0 -5 -7 -14 1536 2173	4 3 3 12 5 0 -0 -7 -1 3	.8 .1 .8 .5 .5 .0 .0 .4	Long 34t 61 20 6 23 5 0 3 -7 8 61 49t	12 3 0 0 0 0 0 0 1 0 0 0
Receiving Winslow Joiner Chandler Muncie Sievers Brooks Holohan Duckworth S. Smith Jackson Carr Scales Chargers Opponents		No. 88 65 58 42 33 25 23 20 6 5 2 2 369 330	Yds. 1172 960 845 396 452 215 272 422 51 42 36 28 4891 4051	13 8 11 21 8	.3 .8 .6 .4 .7 .6 .8 .1 .5 .4 .0 .0	Long 46 33t 44t 27 28 36 35 59t 21 10 23 14 59t 71t	TD 8 3 5 1 3 0 2 5 0 0 0 2 7 28
Interceptions Walters Young Fox King Preston Green Byrd McPherson Chargers Opponents		No. 7 2 2 1 1 1 1 1 6 33	Yds. 55 49 14 19 13 3 0 153 377	24 7 19 13 3 0 0	.9 .5 .0 .0 .0 .0 .0	Long 33 40t 14 19 13 3 0 0 40t 39	TD 0 1 0 0 0 0 0 0 0 1 1 2
Punting Buford Chargers Opponents	No. 63 63 70	Yds. 2763 2763 2780	Avg. 43.9 43.9 39.7	Net 36.6 36.6 36.1	TB 8 8 2	13 13 27	Lg. B 60 0 60 0 55 1
Punt Returns Brooks Chandler Fortune Scales Laird Chargers Opponents		Ret. 18 8 4 2 1 33 35	FC 4 6 0 0 10 5	Yds. 137 26 16 34 0 213 299	Avg 7.6 3.3 4.0 17.0 6.5 8.5	5 3 3 1 0 3 0 3	g. TD 0 0 0 1 0 9 0 0 0 0 0 0 0
Rickoff Return Brooks Laird Jackson McPherson Jodat Young S. Smith Scales Sievers B. Smith Chargers Opponents	ns	Ret. 32 15 11 5 3 2 1 1 1 74 70	Yds. 607 342 201 777 45 41 32 16 6 10 1377 1426	19 22 18 19 19 19 19 19 19 19 19 19 19 19 19 19	5.0 5.8 5.4 5.0 5.0 5.0 5.0 5.0	Long 34 41 32 19 18 19 21 16 6 10 41 64	TD 0 0 0 0 0 0 0 0 0 0 0 0 0 0 0 0 0 0 0
Field Goals Benirschke Chargers Opponents Benirschke (230 37G) () () (29G, 28G) ()	((G, 46N	0/0 0/0 0/0 0/0) (51G, 46N			2/ 2/ 6/ 5, 34N,	/7 /8 41N, 49	

Passing	Att.	Comp.	Yds.	Comp.%	Yds./Att.	TD	TD%	Int.	Int.%	Long
Fouts	340	215	2975	.632	8.75	20	.059	15	.044	59t
Luther	287	151	1875	.526	6.53	7	.024	17	.059	46
Mathison	5	3	41	.600	8.20	0	.000	1	.200	25
Buford	1	0	0	.000	0.00	0	.000	0	.000	0
Holohan	1	0	0	.000	0.00	0	.000	0	.000	0
S. Smith	1	0	0	.000	0.00	0	.000	0	.000	0
Chandler	0	0	0	_	_	0	_	0	_	0
Chargers	635	369	4891	.581	7.70	27	.043	33	.052	59t

.607

28 .051

7.45

(6-3 Overall) Second AFC West - Don Coryell Home (3-1); Away (3-2); Postseason (1-1)

Date W/L 09/12 W 09/19 L 11/22 L 11/28 W 12/05 W 12/11 W 12/26 W 01/02 L AFC Wild Card 01/09 W AFC Divisional 01/16 L	23-3 12-19 24-28 30-20 30-13 41-37 50-34 44-26 34-41 1 Playoffs 31-28		at Den at C at S Cinco Balt L.A.	onent enver ansas City A. Raiders ver † leveland an Francis innati † imore † Raiders † ittsburgh	5	Att. 73,564 60,514 42,162 47,629 54,064 55,988 51,296 49,711 51,612 53,546 71,383		
Third Dov Fourth Do Fourth Do TOTAL NET YA! Avg. Per C NET YARDS RU! Avg. Per G Total Rus! NET YARDS PA! Avg. Per C Sacked/Y. Gross Yan	owns vn: Made// vn Pct. own: Made own Pct. RDS flay SHING flay SHING flame nes SSING flame flay floor	/Att.		53/10 53/10 53/10 53/10 60 66 66 611: 1244 26 29, 325; 30, 338/20 66: 66: 23/37 311 64/5: 17	33 72 745 166 20 71 90 48 48 48 48 17 66 57 7.2 21 21 21 21 21 21 21 21 21 21 21 21 21	1 3 3 4 2	90ents 196 65 119 12 89/103 .379 7/11 .636 3253 361.4 591 5.5 961 106.8 230 2292 254.7 .9/145 2437 42/233 .681 13 7/44.9 34.6 70/612 19/12 25 10 10 5 30:42	
Score by Quarte Chargers Opponents	rs	Q1 51 30	Q2 90 63	Q3 83 71	Q4 64 57	OT O 0	PTS. 288 221	
Scoring Benirschke Chandler Muncie Brooks Winslow Fitzkee Fouts Scales Sievers Johnson Chargers Opponents	TD RU 0 0 0 9 8 6 6 6 1 0 1 1 1 0 0 0 34 15	0 9 1 0 6 1 0 1 1	RT 0 0 0 0 0 0 0 0 0 0 0 5	PAT 32/34 0/0 0/0 0/0 0/0 0/0 0/0 0/0 0/0 0/0 0/	FG 16/22 0/0 0/0 0/0 0/0 0/0 0/0 0/0 0/0 0/0	\$ 0 0 0 0 0 0 0 0 1 2 0	PTS. 80 54 54 36 36 6 6 6 2 288 221	

2-Pt. Conversions: **Chargers 0-0**, Opponents 0-0

338

342

Chargers

Opponents

Sacks: Ferguson 4.5, Johnson 4.0, Ackerman 3.0, Kelcher 2.0, Lowe 2.0, Jones 1.5, King 1.0, W. Young 1.0, **Chargers 19.0**, Opponents 12.0

Att.	Comp.	Yds.	Comp.%	Yds./Att.
330	204	2883	.618	8.74
4	2	55	.500	13.75
3	2	83	.667	27.67
	330	330 204 4 2 3 2	330 204 2883 4 2 55 3 2 83	330 204 2883 .618 4 2 55 .500 3 2 83 .667

208

233

3021

2437

.615

.681

Rushing Muncie Brooks Cappelletti Chandler Fouts Jodat R. Bell Luther Chargers Opponents	No. 138 87 22 5 9 3 2 1 267 230	Yds. 569 430 82 32 8 7 6 -13 1121	Avg. 4.1 4.9 3.7 6.4 0.9 2.3 3.0 -13.0 4.2 4.2	27 48t 17 21 9 3 4 -13 48t 30	TD 8 6 0 0 1 0 0 15 10
Receiving Winslow Chandler Joiner Muncie Brooks Sievers Cappelletti Scales Fitzkee Duckworth Jodat Chargers Opponents	No. 54 49 36 25 13 12 7 6 3 2 1 208 233	Yds. 721 1032 545 207 66 173 48 105 47 77 0 3021	Avg. 13.4 21.1 15.1 8.3 5.1 14.4 6.9 17.5 15.7 38.5 0.0 14.5 10.5	Long 40 66t 43 39 12 26 22 18t 55 0 66t 49	TD 6 9 0 1 0 1 0 1 0 0 1 1 0 0 1 1 0 1 0 1 1 0 1 0 1 1 0 1 1 0 1 1 1 1 0 1 1 1 1 0 1
Interceptions Fox Thrift Williams A. Young Gregor Lowe Allen Chargers Opponents	No. 4 2 2 2 1 1 1 13 12	Yds. 103 16 12 9 6 2 0 148 262	Avg. 25.8 8.0 6.0 4.5 6.0 2.0 0.0 11.4 21.8	35 9 6 9 6 2 0 35	TD 0 0 0 0 0 0 0
Punting No. Buford 21 Chargers 23 Opponents 27	868 868	Avg. 41.3 37.7 44.9	Net TB 31.4 3 31.4 3 34.6 7	5 5	Lg. B 71 2 71 2 60 0
Punt Returns Brooks Chandler Chargers Opponents	Ret. 12 0 12 7	FC 4 1 5 2	138 1 0 138 1	vg. Lg. 1.5 29 1.5 29 2.3 30	0 0
Kickoff Returns Brooks A. Young Jodat Bauer R. Bell Gissinger Sievers Chargers Opponents	Ret. 33 4 3 2 1 1 4 551	Yds. 749 45 45 24 10 0 17 890	Avg. 22.7 11.3 15.0 12.0 10.0 0.0 17.0 19.8 19.4	47 16 16 15 10 0 17 47 36	TD 0 0 0 0 0 0 0 0 0 0 0 0 0 0
Field Goals Benirschke Chargers Opponents Benirschke (51G, 24 (24G) (25G, 50N, 41	2/2 2/2 2/2 G. 40G. 50N	20-29 6/7 6/7 4/4 N, 58N) (49 G) (45G, 53	0/1 0/1 4/6 (6) (19G. 33)	7/7 1 7/7 1 5/6 1 N) (41G. 18)	6 0+ /5 /5 /1 G, 42G)

93.3 56.3 149.3 39.6 Int.% .033 .250 .000 44t 55 66t 0 **TD%** .052 .000 Sack/Lost **TD**17
0
2
0 12/94 0/0 11 .667 0/0 0 **66t** 49 8.94 19 .056 12 .036 12/94 94.6 7.13 10 .029 13 .038 19/145 82.5

Avg.

Long

Yds.

No.

1981 FINAL STATISTICS

Rushing

(10-6 Ov Home (5									
09/07 09/13 09/20 09/27 10/04 10/11 10/18 10/25 11/01 11/08 11/16 11/22 11/29 12/06 12/13 12/13	07 W 44-14 13 W 28-23 220 W 42-31 27 L 24-42 04 W 24-10 11 L 31-33 18 W 43-14 25 L 17-20 OT 01 W 22-20 070 W 25-21 29 W 34-17 06 L 27-28 13 W 24-23					onent eveland oit † ansas City enver ttle † nesota † altimore nicago sas City † innati † eattle akland ver † alto † ampa Bay and †			Att. 78,904 51,264 53,866 74,822 51,463 50,708 41,921 52,906 51,307 51,259 58,628 50,199 51,533 51,488 57,388 52,279
01/02 AFC Cha	W	4.	1-38 (TC	at M	liami			73,735
01/10	. L		7-27		at Ci	ncinnati 			46,302
Team Statistics TOTAL FIRST DOWNS Rushing Passing Penalty Third Down: Made/Att. Third Down Pct. Fourth Down Pct. Fourth Down Pct. TOTAL NET YARDS Avg. Per Game Total Plays Avg. Per Flay NET YARDS RUSHING Avg. Per Game Total Rushes NET YARDS RUSHING Avg. Per Game Total Rushes NET YARDS RUSHING Avg. Per Game Total Rushes NET YARDS PASSING Avg. Per Game Sacked/Yards Lost Gross Yards Attempts/Completions Completion Pct. Had Intercepted PUNTS/AVERAGE NET PUNTING AVG. PENALTIES/YARDS FUMBLES/BALL LOST TOUCHDOWNS Rushing Passing						1.2 2.2 108/22 44 0 0 .00 67/421 11.1 6 200 12/5 48 47.7 296 19/1: 48 629/36 63/40 39/2	79 79 27 27 28 28 29 39 60 60 60 60 60 60 60 60 60 60	<u>c</u> 4 577	orents 365 114 216 6 35 13/220 423 0/10 6136 383.5 1164.1 491 4311 4269.4 7/384 4695 21 30:43 30:43 30:43 30:43 30:43 30:43 30:43 30:43 30:43
Score by Chargers	5	i		Q1 101 83	Q2 157 124	Q3 95 100	Q4 125 80	OT 0 3	PTS. 478 390
Scoring Muncie Benirschl Winslow Joiner J. Brooks Chandler Cappellet Sievers Smith TN Bauer Johnson Scales C. Willian Chargers Opponer	TM tti M	TD 19 0 10 7 6 5 5 3 2 1 1 1 1 1 48	RU 19 0 0 0 3 0 4 0 0 0 0 0 0 26 25	PA 0 0 10 7 3 5 1 3 2 1 0 1 1 34 22	RT 0 0 0 0 0 0 0 0 0 0 0 0 0 0 1 0 0 0 0	PAT 0/0 55/61 0/0 0/0 0/0 0/0 0/0 0/0 0/0 0/0 0/0 0/	FG 0/0 19/26 0/0 0/0 0/0 0/0 0/0 0/0 0/0 0/0 0/0 0/	S 0 0 0 0 0 0 0 0 0 0 0 0 0 0 0 0 0 0 0	PTS. 114 112 60 42 36 30 18 12 6 6 6 6 478 390

Johnson Scales C. Williams	1	0		0 0/0 0 0/0 0 0/0	0/0 0/0 0/0	0	6	Oppo			70 88	1 422 1528	20.3 17.4	47 0 48 0
Chargers Opponents		26	_	1 55/6: 1 45/48	1 19/26	0	478 390	Field Benirs Charg		1-19 2/2 2/2	7	/7	0-39 40- 5/8 3/4 5/8 3/4	2/5
2-Pt. Conversion	ons: Cha	rgers	0-0 , O	pponents C	1-0			Орро	nents	1/2	7	/7	9/9 2/5 (52G) (47G) (3	0/3
Sacks: Charger	s 47.0 , ()ppon	ents 1	9.0				(52N,		i, 19G, 220				29G, 27G) (29G)
Passing Fouts Luther Chandler TM Winslow Muncie Chargers Opponents	Att. 609 15 2 2 1 629 571	C	omp. 360 7 0 0 1 368 313	Yds. 4802 68 0 0 3 4873 4695	Comp.5 .59 .46 .00 .00 .100. .58	1 7 0 0 0 5	Yds./Att. 7.89 4.53 0.00 0.00 3.00 7.75 8.22	TD 33 0 0 0 1 34 22	TD% .054 .000 .000 .000 .000 .0054 .039	Int. 17 1 0 0 18 23	Int.% .028 .067 .000 .000 .000 .000	Long 67t 25 0 3t 67t 93t	Sack/Lost 19/134 0/0 0/0 0/0 0/0 0/0 19/134 47/384	Rating 90.6 32.1 39.6 39.6 118.8 89.2 78.1

(11-5 Overall) First AFC West - I Home (6-2); Away (5-3); Postsea		Rushing Muncie TM Thomas	No. Yds. 135 659 118 484	Avg. Long TD 4.9 53 4 4.1 18 3
Date W/L Score 09/07 W 34-13 09/14 W 30-24 OT 09/28 W 24-7 10/05 L 24-26 10/12 L 24-38 10/19 W 44-7 10/26 L 31-42 11/02 W 31-14 11/09 L 13-20 11/16 W 20-7 11/20 W 27-24 OT 11/30 W 22-21	Opponent Att. at Seattle 62,042 Oakland † 51,943 at Denver 74,970 at Kansas City 45,161 Buffalo † 51,982 at Oakland 44,826 New York Giants † 50,397 at Dallas 60,639 at Cincinnati 46,406 Denver † 51,435 Kansas City † 50,248 at Miami 63,013 Philadelphia † 51,567	Cappelletti C. Williams Russell Bauer Jefferson Fouts D. Woods TM Luther Fuller Partridge Harrington Chargers Opponents	101 364 97 258 8 41 10 34 1 16 23 15 4 10 3 5 2 0 3 5 2 0 4 7-7 509 1879 478 1842	3.6 46 5 2.7 13 3 5.1 10 0 3.4 7 1 16.0 16 0 0.7 9 2 2.5 5 0 1.7 9 0 0.0 0 0 0.0 0 0 0.1.7 -1 0 3.7 53 18 3.9 89t 18
12/07 L 17-40 12/13 W 21-14 12/22 W 26-17 AFC Divisional Playoffs 01/03 W 20-14 AFC Championship Game 01/11 L 27-34 Team Statistics TOTAL FIRST DOWNS	at Washington	Receiving Winslow Jefferson Joiner Thomas C. Williams Muncie TM Cappelletti McCrary Smith	No. Yds. 89 1290 82 1340 71 1132 29 218 26 230 24 234 13 112 11 106 4 48	Avg. Long TD 14.5 65 9 16.3 58t 13 15.9 51 4 7.5 27 0 8.8 26 1 9.8 19 0 8.6 12 0 9.6 28t 2 12.0 24 0
Rushing Passing Penalty Third Down: Made/Att. Third Down Pct. Fourth Down Made/Att. Fourth Down Pct. TOTAL NET YARDS Avg. Per Game Total Plays Avg. Per Play NET YARDS RUSHING Avg. Per Game Total Rushes	106 101 244 156 22 27 97/210 95/248 .462 .383 0/0 0/0 .000 .000 6410 4691 400.6 293.2 11.35 1057 5.6 4.4 1879 1842 117.4 115.1 509 478	Floyd Chargers Opponents Interceptions Edwards P. Shaw Lowe Buchanon Laslavic Kelcher Stringert Thrift M. Williams	31 350 4741 300 3324 No. Yds. 5 122 4 50 3 72 2 13 2 11 1 2 1 0 1	31.0 31t 1 13.5 65 30 11.1 61 18 Avg. Long TD 24.4 68t 1 12.5 25 0 24.0 28 1 6.5 7 0 5.5 11 0 2.0 2 0 0.0 0 0 0.0 0 0 0.0 0 0
NET YARDS PASSING Avg. Per Game Sacked/Yards Lost Gross Yards Attempts/Completions Completion Pct. Had Intercepted PUNTS/AVERAGE NET PUNTING AVG. PENALTIES/YARDS FUMBLES/BALL LOST TOUCHDOWNS Rushing Passing Returns TIME OF POSSESSION	4531 2849 283.2 178.1 32/210 60/475 4741 3324 594/350 519/300 .589 .578 26 20 61/38.5 86/40.4 31.6 34.8 109/912 104/880 40/22 39/18 50 40 18 18 30 18 2 4 29:41 30:19	Chargers 61	20 270 26 419 Yds. Avg. 2347 39.1 2347 38.5 3471 40.4 Ret. FC 30 12 5 0 4 1 1 0 1 0 41 13 43 5	13.5 68t 2
Score by Quarters Q1 Chargers 69 Opponents 54	Q2 Q3 Q4 OT PTS. 190 72 78 9 418 76 85 112 0 327	Kickoff Returns Muncie TM Fuller	Ret. Yds. 16 344 15 289	21.5 44 0 19.3 30 0
Scoring TD RU PA Benirschke 0 0 0 Jefferson 13 0 13 Winslow 9 0 9 Cappelletti 5 5 0 Muncie TM 4 4 0 Joiner 4 3 1 C. Williams 4 3 1 Thomas 3 3 0 Fouts 2 2 0 McCrary 2 0 2 Bauer 1 1 0 Edwards 1 0 0 Floyd 1 0 1 Lowe 1 0 0 Chargers 50 18 30 Opponents 40 18 18	RT PAT FG S PTS. 0 46/48 24/36 0 118 0 0/0 0/0 0/0 0 78 0 0/0 0/0 0/0 0 54 0 0/0 0/0 0/0 0 30 0 0/0 0/0 0/0 0 24 0 0/0 0/0 0/0 0 24 0 0/0 0/0 0/0 0 24 0 0/0 0/0 0/0 0 18 0 0/0 0/0 0/0 0 12 0 0/0 0/0 0/0 0 12 0 0/0 0/0 0 0 6 1 0/0 0/0 0/0 0 6 2 46/48 24/36 0 418 4 39/40 16/34 0 327	(43N, 25G) (50G) (45N,	(0 7/8 (0 7/8 (0 4/5 52N, 52G) (53G, 3 45G) (40G) (52N, 3	16.6 32 0 17.0 22 0 18.5 23 0 18.13.0 21 0 0.0 0 0 0 0 19.0 19 0 18.3 44 0
2-Pt. Conversions: Chargers 0-0, Sacks: Chargers 60.0, Opponents				
	3 4715 .591 8.01 2 26 .667 8.67 0 0 .000 0.00 0 4741 .589 7.98	TD TD% Int. 30 .051 24 0 .000 1 0 .000 1 30 .051 26 18 .035 20	Int.% Long .041 65 .333 13 .500 0 .044 65 .039 61	32/210 84.7 0/0 54.2 0/0 0.0 32/210 83.0

(12-4 Overall) First AFC West - Don Coryell Home (7-1); Away (5-3); Postseason (0-1)										
Date W/I 09/02 W 09/09 W 09/16 W 09/13 L 09/30 W 10/07 L 10/14 W 10/25 L 11/04 W 11/11 W 11/18 W 11/25 W 12/02 L 12/09 W 12/17 W AFC Divisional 12/20 W N 13/20 Divisional 12/20 W N 14/21	33-16 30-10 27-15 21-27 31-9 0-7 20-16 40-16 22-45 20-14 26-24 35-7 28-7 26-28 35-0 17-7		at Se Oakl Buff at No San at Do Seat at Lo at Co at Ka at Ka at Cl Pitts Kans Atlar at No Denv	ew Englar Francisco enver tle † ss Angele: akland ansas City ncinnati burgh † ias City † ias City † ew Orlear ver †	5	Att. 62,887 50,255 50,709 60,916 50,893 74,997 50,077 64,245 53,709 59,353 40,782 51,910 50,078 50,198 61,059 51,906				
12/29 L	14-17 -c		пош	ston † Charge	rc					
Third Dov Fourth D Fourth D TOTAL NET YA Avg. Per I NET YARDS RU Avg. Per I Total Rus NET YARDS PA Avg. Per I Sacked/\ Gross Yar	wn: Made//wn Pct. wn Pct. wn Pct. RDS Game /s SHING Game hes SSING Game /rds //Completic on Pct. ccepted GE AVG. RDS L LOST S		1.1 1.1 87/20 4.4 0.0 0.0 5553 348 100' 5 166 104/4 44, 39, 24,4 31/2; 41. 541/3. 6. 6. 75/36 311 108/96 31/.	80 14 22 24 26 27 27 28 28 33 33 33 33 33 33 33 33 33 33 33 34 35 36 37 38 38 38 38 38 38 38 38 38 38 38 38 38	51,192 Opponents 268 117 132 19 73/208 .351 0/0 .000 4456 278.5 989 4.5 1907 119.2 475 2549 159.3 42/332 2881 472/261 .553 28 83/40.7 33.2 100/812 30/18 32 19 111					
Score by Quarte		Q1 80	Q2 135	Q3 93	Q4 103	OT 0	28:25 PTS. 411			
Opponents Scoring	TD RU	82 PA	42 RT	48 PAT	74 FG	0 S	246 PTS.			
Wood TM C. Williams Jefferson Bauer Klein Benirschke Joiner Fouts Lowe Owens Winslow Gerela Young Floyd Matthews Mitchell Thomas McCrary Olander Chargers Opponents 2-Pt. Conversi	0 0 0 0 0 0 0 0 0 0 0 0 0 0 0 0 0 0 0	0 10 0 5 0 4 0 0 1 2 0 0 1 0 0 1 0 0 2 0 0 1	0 0 0 0 0 0 0 0 0 0 0 0 0 0 0 0 0 0 0	28/31 0/0 0/0 0/0 0/0 0/0 0/0 0/0 0/0 0/0 0/	11/14 0/0 0/0 0/0 0/0 0/0 0/0 0/0 0/0 0/0 0/	0 0 0 0 0 0 0 0 0 0 0 0 0 0 0 0 0 0 0	61 72 60 48 30 24 12 12 12 12 12 12 12 14 6 6 6 6 6 6 4 1 4 11 24 4			

2-Pt. Conversions: Chargers 0-0, Opponents 0-0 **Sacks: Chargers 42.0**, Opponents 31.0

Passing	Att.	Comp.	Yds.	Comp.%	Yds./Att.	TD	TD%	Int.	Int.%	Long	Sack/Lost
Fouts	530	332	4082	.626	7.70	24	.045	24	.045	65t	28/195
Harris	9	5	38	.556	4.22	0	.000	1	.111	10	2/15
Fuller	1	0	0	.000	0.00	0	.000	0	.000	0	0/0
Thomas	1	1	18	100.0	18.00	0	.000	0	.000	18	0/0
Bauer	0	0	0	_	_	0	_	0	_	_	1/13
Chargers	541	338	4138	.625	7.65	24	.044	25	.046	65t	31/223
Opponents	472	261	2881	.553	6.10	11	.023	28	.059	84t	42/332

Rushing C. Williams Thomas Mitchell Owens Matthews Fouts Bauer Harris Fuller West Joiner Chargers Opponents		No. 200 91 63 40 30 26 22 6 1 1 481 475	Yds. 752 353 211 151 112 49 28 26 0 -2 -12 1668 1907	Avg. 3.8 3.1 3.3 3.8 3.7 1.9 1.3 4.3 0.0 -2.0 -12.0 3.5	Long 55t 21 15 23 22 26 6 18 0 -2 -12 55t 33	TD 12 1 0 1 1 2 8 0 0 0 0 25
Receiving Joiner Jefferson C. Williams Klein Thomas Winslow Mitchell Owens Floyd Matthews McCrary Button Chargers Opponents		No. 72 61 51 37 32 25 19 15 10 7 5 4 338 261	Yds. 1008 1090 352 424 388 255 159 176 152 40 32 62 4138 2881	Avg. 14.0 17.9 6.9 11.5 12.1 10.2 8.4 11.7 6.5 12.2 11.0	Long 39 65t 14 54t 32 30 24 32t 40 13 19 23 65t 84t	10 0 5 0 2 1 1 0 0 0 2 2 1 1 1 1
Interceptions Lowe Preston Edwards M. Williams Fuller P. Shaw Horn Goode Chargers Opponents		No. 5 5 4 4 4 2 1 28 25	Yds. 150 121 99 55 39 54 44 0 562 279	Avg. 30.0 24.2 24.8 13.8 9.8 18.0 22.0 0.0 20.1 11.2	Long 77t 35 53 50 23 30 30 0 77t 96t	7D 2 0 0 0 0 0 0 0 0 2 1
Punting West Chargers Opponents	No. 75 75 83	Yds. 2736 2736 3380	Avg. 36.5 36.5 40.7	31.4	B I-20 9 23 9 23 7 12	Lg. B 62 0 62 0 74 2
Punt Returns Fuller M. Williams P. Shaw Goode Chargers Opponents		Ret. 46 3 2 1 52 34	FC 7 0 2 0 9 18	Yds. 448 19 21 0 488 204	Avg. Lg 9.7 27 6.3 10.5 13 0.0 0 9.4 27 6.0 32	7 0 0 0 1 0 0 0 7 0
Kickoff Return Owens Fuller Bauer Matthews Mitchell Perretta Thrift C. Williams D. Woods Chargers Opponents	ns	Ret. 35 6 4 1 1 1 0 50 72	Yds. 791 115 92 4 15 9 11 19 10 1066	Avg. 22.6 19.2 23.0 4.0 15.0 9.0 11.0 19.0 - 21.3 21.3	Long 40 41 31 4 15 9 11 19 10 41	TD 0 0 0 0 0 0 0 0 0 0 0 0 0 0 1
Field Goals Wood TM Gerela Benirschke Olander Chargers Opponents Wood ()()()() 32G)()()()35G, Gerela ()()()()() Benirschke (31C Olander ()()()()	()()() 53N) 43B, 2	0/0 0/0 0/0 0/0 0/0 1/1 (37G, 31G ()(51N, 240	G) 4N, 20N) (38N, 40N)	1/1 0/3 0 1/1 0 0/1 0 2/6 0 0/4 0 6G) (22G, 42	

82.6 26.4 39.6 118.8

(9-7 Overall) Home (5-3); A	Away (4 Sc. 2 2 2 2 2 2 2 2 2 2 2 2 2 2 3 3 3 3 3			Don C Opp at Si Oak at D Gree at N Den Mia at D at O Cinc Kan: at M at K Chic Seat	oryell (8-4) conent eattle land † leenver en Bay lew Englan wer † mi ettroit lakland cinnati sas City ansas City tags †	·)		Att. 55,778 51,653 74,983 42,755 60,781 50,637 54,031 52,612 43,639 41,395 32,639 41,395 32,6248 48,492 49,975 49,554	Rushin Mitche D. Woo Bauer Matthe C. Will Fouts McCra Anders Barnes Harris Jeffers Rodge West Olande Charg Oppor Receiv Mitche	elli ods ews ams ry TM son on rs er ers eents		No. 214 151 85 71 27 20 2 3 3 100 1 1 1 590 510 No. 57	Yds. 820 514 304 286 76 43 18 11 8 7 7 5 0 -3 2096 2208 Yds. 500	Avg. 3.8 3.4 3.6 4.0 2.8 2.2 9.0 3.7 2.7 0.7 7.0 5.0 0.0 -3.0 3.6 4.3 Avg.	Long 25 27 37t 28 12 22 16 6 4 9 7 5 0 -3 37t 5 Long	TD 3 3 8 0 0 2 0 0 0 0 0 0 0 0 0 0 0 16 12 TD 2
Team Statisti TOTAL FIRST I Rushing Passing Penalty Third Do Third Do Third Do Fourth D FOURTH D TOTAL NET YA Avg. Per Total Pla Avg. Per NET YARDS RI AVg. Per Total RI NET YARDS RI	own: Ma own Pct own: M own Pc ARDS Game ys Play JSHINO Game shes	ade/Ati			96/23 .41 0/ .00 547 341 109	5 6 1 8 3 2 0 0 0 1 9 9 9 0 6 0 0	Орр	273 114 141 18 81/218 .372 0/0 .000 4559 284.9 1005 4,5 2208 138.0 510 2351	Jeffers Klein D. Woo Joiner Matth Bauer Owens Curran Burtor Rodge McDor Barnes McCra C. Will Anders Charge Oppor	ods ews in the state of the sta		56 34 33 11 10 9 5 5 5 2 1 1 2 71 237	1001 413 295 607 78 188 92 127 47 84 13 29 17 -3 3566 2825	17.9 12.4 8.7 18.4 7.1 7.8 20.9 10.2 25.4 9.4 28.0 6.5 29.0 17.0 -3.0 13.2 11.9	46t 24 29 46 13 14t 41 20 55t 12 37t 7 7 7 7 29t 17 -3 55	13 2 0 1 0 1 0 2 3 3 0 1 0 1 0 2 3 0 1 0 0 1 0 0 1 0 0 0 0 0 0 0 0 0 0 0
Avg. Per Sacked/ Gross Ya Attempt Complet Had Inte PUNTS/AVER, NET PUNTING PENALTIES/YA FUMBLES/BAI TOUCHDOWN Rushing Passing Returns TIME OF POSS Score by Quart	Game Yards Lirds Inds Inds Inds Inds Inds Inds Inds In	ost bletion d	S Q1	Q2	210 32/19 356 477/27 .56 33 75/36 29 98/74 37/2 4	9 16 18 80 34 48 04 66 66 28		146.9 54/474 2825 41/237	Interc Fuller Edwar M. Wil Stringg P. Shav Johnso Lowe Dove King Middle Goode Horn Kelche Charg Oppor	liams ert v on eton r ers		No. 4 3 3 2 2 1 1 1 1 2 2 30	Yds. 44 43 23 4 0 52 16 4 3 2 0 0 191 470	Avg. 11.0 14.3 7.7 2.0 0.0 52.0 16.0 4.0 3.0 2.0 0.0 0.0 8.7 15.7	23 24 23 2 0 52t 16 4 3 2 0 0 5 5 2 7 7 7 7	10000000000000000000000000000000000000
Chargers Opponents Scoring	TD	RU	64 58 PA	111 112 RT	87	87 92 FG	6 0 5	355 309 PTS.	Puntir West Charge	ers	No. 73 75	Yds. 2720 2720	Avg. 37.3 36.3	Net TB 29.4 8 29.4 8	1-20 22 22	Lg. B 59 2 59 2
Benirschke Jefferson Bauer Mitchell Burton D. Woods Curran Fouts Klein Fuller Johnson	0 13 9 5 3 2 2 2 1 1	0 0 8 3 0 2 0 0	0 13 1 2 3 0 2 0 2 0	0 0 0 0 0 0 0 0	37/43 0/0 0/0 0/0 0/0 0/0 0/0 0/0 0/0 0/0 0/	18/22 0/0 0/0 0/0 0/0 0/0 0/0 0/0 0/0 0/0	0 0 0 0 0 0 0 0 0 0 0	91 78 54 30 18 18 12 12 12	Fuller Rodge P. Shav Goode Owens M. Wil Charg Oppor	Returns rs v liams ers eents	99	3808 Ret. 39 11 4 1 1 57 37	38.5 FC 10 5 3 0 0 1 19 9	436 13 88 8 46 13 0 0 20 20 0 0 590 10 356	0.0 2 0.0 0.4 3 9.6 7	4 0 5 0 6 0 0 0 0 0 0 0 0 0 0 0 5t 1
Joiner McCrary TM McDonald	1 1 1	0 0	1 1 1	0	0/0 0/0 0/0	0/0 0/0 0/0	0	6 6 6	Owens Rodge Anders	rs	15	Ret. 20 11 6	Yds. 524 287 83	Avg. 26.2 26.1 13.8	21 Long	TD 0 0
Chargers Opponents 2-Pt. Convers	44 40	16 12	26 23 rs N-N	2 5	37/43 36/39 nents 0-0	18/22 11/22	0	355 309	C. Willi Fuller Horn			6 5 2	143 109 27	23.8 21.8 13.5	33 32 16	0
Field Goals Benirschke Chargers Opponents Benirschke (18 32G) (26G, 200 Sacks: Charge	8G) (288 G, 40N,	1-19 2/2 2/2 2/2 0/0 3) () (4 37G) (20 9 9 3 3G) (4 28G) ()- 29 /10 /10 /5 1G, 38)()(32	30-39 4/6 4/6 5/5 N) (28G, 2		1		D. Worklein Macek Middle Presto Slater Stringe Charg Oppor	ert e rs		2 1 1 1 1 1 58 69	37 13 6 5 15 3 0 1252 1457	13.5 18.5 13.0 6.0 5.0 15.0 3.0 0.0 21.6 21.1	19 13 6 5 15 3 0 77 48	0 0 0 0 0 0
Passing Fouts Harris Olander Chargers Opponents	47	81 88 8 77	226 4. 27 23	4 2 5 1	Yds. 2999 518 49 3566 2825	.4 .6. .5 (.% 38 77 25 58 37	Yds./Att. 7.87 5.89 6.13 7.48 6.41	TD 24 2 0 26 23	TD% .063 .023 .000 .055	Int. 20 9 1 30 22	Int.% .052 .102 .125 .063 .050	Long 55 34 22 55 22	t 22/13 t 8/43 2/18 t 32/19	30 3 91	83.0 34.4 40.1 72.5 70.2

(7-7 Overall) Third AFC West - Tommy Prothro Home (3-4); Away (4-3)

Date 09/18 09/25 10/02 10/09 10/16 10/23 10/30 11/06 11/13 11/20 11/27 12/04 12/11	W/L L W W L L W U L L W L L L W W L L L W W L L L W W W L	Score 0-24 23-7 24-3 14-0 20-24 16-21 14-13 0-20 14-17 12-7 30-28 37-14 9-17	Opponent at Oakland at Kansas City Cincinnati at New Orleans New England Kansas City at Miami at Detroit Denver Oakland at Seattle Cleveland at Denver	Att. 51,022 56,146 40,352 53,942 50,327 33,010 40,670 72,559 45,211 50,887 58,994 37,312 74,905
	L L			

Team Statistics TOTAL FIRST DOWNS Rushing Passing Penalty Third Down: Made/Att. Third Down Pct. Fourth Down: Made/Att. Fourth Down Pct. TOTAL NET YARDS Avg. Per Game Total Plays Avg. Per Game Total Plays Avg. Per Game Total Rushes NET YARDS PASSING Avg. Per Game Sacked/Yards Lost Gross Yards Attempts/Completions Completion Pct. Had Intercepted PUNTS/AVERAGE NET PUNTING AVG. PENALTIES/YARDS FUMBLES/BALL LOST TOUCHDOWNS Rushing	Chargers 235 93 121 21 77/194 .397 0/0 .000 4005 286.1 881 4.5 1761 125.8 488 2244 160.3 24/198 2442 369/206 .558 20 73/37.1 31.1 97/813 29/11 25 10	Opponents
TOUCHDÓWNS	25	26

Score by Quarter Chargers Opponents	s		Q1 70 37	Q2 65 34	Q3 29 52	Q4 58 82	OT 0 0	PTS. 222 205
Scoring Benirschke Joiner Young Dean Dorsey Fuller Harris C. Williams D. Woods Bauer Jones Klein Chargers Opponents	TD 0 6 4 2 2 2 2 2 1 1 1 25 26	RU 0 0 4 0 0 1 2 2 1 0 0 0 1 2 1	PA 0 6 0 0 0 0 0 0 1 1 0 1 1 1 1 1 1 1 1 4	RT 0 0 0 0 2 0 1 0 0 0 0 1 0 0 4 1	PAT 21/24 0/0 0/0 0/0 0/0 0/0 0/0 0/0 0/0 0/0 0/	FG 17/23 0/0 0/0 0/0 0/0 0/0 0/0 0/0 0/0 0/0 0/	S 0 0 0 0 0 0 0 0 0 0 0 0 0 0 0 0 0 0 0	PTS. 72 36 24 12 12 12 12 12 2 2 2 2 2 5 6 6 6 6 222 2 05

2-Pt. Conversions: **Chargers 0-0**, Opponents 0-0

Sacks: Chargers 44.0, Opponents 24.0

Rushing Young D. Woods J. Washington C. Williams Matthews Barnes Rodgers Olander Fouts Harris Fuller Bauer Owens Curran Munson Chargers Opponents Receiving		No. 157 118 62 50 43 24 3 7 6 10 1 4 1 1 488 508 No. 100 100 100 100 100 100 100 100 100 10	Yds. 543 405 217 215 193 70 44 30 13 13 7 4 3 2 2 1761 1927 Yds. 443.	Avy 3 3 3 4 4 4 2 14 4 2 1 7 1 3 2 2 3 3 4 Avy	54535973230000 6 8	Long 15 291 19 46 22 7 33 17 11 12 71 3 3 2 2 46 35	0 2 0 0 0 0 0 0 0 0 0 0 0 0 0 0 0 0 0 0
Young Joiner J. Washington Klein D. Woods McDonald Rodgers Dorsey Curran Matthews C. Williams Bauer Barnes West Chargers Opponents		48 35 31 20 18 13 12 10 10 3 3 1 1 1 206 172	423 542 244 218 174 187 198 123 41 20 15 10 3 2442 2088	8 15. 7. 12 13. 15. 19. 12. 13. 6. 15. 10. 3.	5 9 2 1 4 6 8 3 7 7 0 0 0 9 1	28 32t 29 41 78 22 43 67t 20 23 9 15t 10 3 78	0 1 1 0 0 0 2 2 0 0 0 0 0 1 1 0 0 0 1 1 1 1
Interceptions Fuller Stringert Duren M. Williams Dove Lowe Dean Jones Horn Chargers Opponents		No. 5 4 4 3 1 1 1 21 20	Yds. 61 64 45 36 32 28 22 17 12 317 109	Ave 12. 16. 11. 12. 32. 28. 22. 17. 12. 15. 5.	2 0 3 0 0 0 0 0 0	29 25 36 32 28 22t 17t 12 37 20	
Punting West Chargers Opponents	No. 72 73 76	Yds. 2707 2707 3084	Avg. 37.6 37.1 40.6	Net 31.1 31.1 32.4	TB 3 3 5	1-20 10 10 13	Lg. B 59 1 59 1 65 0
Punt Returns Fuller Rodgers Dove C. Williams M. Williams P. Shaw Chargers Opponents		Ret. 28 15 1 0 46 40	FC 2 0 0 0 0 1 3 6	Yds. 360 158 3 0 0 521 378	11	9 { 5 ! 0 ! 0 ! 0 ! 	g. TD 88t 1 52 0 3 0 0 0 0 0 - 0 88t 1 37 0
Kickoff Return C. Williams Owens Rodgers Joiner Middleton D. Woods Chargers Opponents	ns	Ret. 24 8 4 1 1 39 47	Yds. 481 132 66 8 20 27 734 952	Av 20 16 16	g. .0 .5 .5 .0	20 27 33 40	TD
Field Goals Benirschke Chargers Opponents Benirschke () (3 51N) (22G, 46G) (1G, 32	O/O D/O O/O B) (37N, 42	2 0-29 5/5 5/5 3/3 2G) () () (4)) (35G, 36)	30-39 6/9 6/9 4/5 OG, 47G, G, 24G) (6 [] 24G	0-49 5/8 5/8 1/4) (46B) (4 32G, 27	50+ 0/1 0/1 0/1 -7N) (31B, G) (38G)

Passing	Att.	Comp.	Yds.	Comp.%	Yds./Att.	TD	TD%	Int.	Int.%	Long	Sack/Lost	Rating
Harris	211	109	1240	.517	5.88	5	.024	11	.052	78	12/106	55.8
Fouts	109	69	869	.633	7.97	4	.037	6	.055	67t	10/77	77.4
Munson	31	20	225	.645	7.26	1	.032	1	.032	28	1/11	83.4
Olander	16	7	76	.438	4.75	0	.000	2	.125	15	1/4	18.8
J. Washington	1	1	32	100.0	32.00	1	100.0	0	.000	32t	0/0	158.3
D. Woods	1	0	0	.000	0.00	0	.000	0	.000	0	0/0	39.6
Chargers	369	206	2442	.558	6.62	11	.030	20	.054	78	24/198	63.5
Opponents	330	172	2088	.521	6.33	14	.042	21	.064	74t	44/363	59.5

(6-8 Overall) Third AFC West - Tommy Prothro Home (3-4); Away (3-4)

Date 09/12 09/19 09/26 10/03 10/10 10/17 10/24 10/31 11/07 11/14 11/21 11/28 12/05 12/12	W/L W W L L L L L W L	Score 30-16 23-0 43-24 0-26 17-27 30-27 17-21 0-23 21-37 0-17 34-13 20-23 13-7 OT 0-24	Opponent at Kansas City at Tampa Bay St. Louis at Denver Oakland † Houston at Cleveland at Pittsburgh Baltimore Denver at Buffalo Kansas City San Francisco at Oakland	Att. 53,133 39,558 40,212 63,369 50,523 31,565 60,018 45,484 42,827 32,017 36,539 50,102

12/12 L 0-24		at Ua	Nanu			JU,1UZ
Team Statistics TOTAL FIRST DOWNS Rushing Passing Penalty Third Down: Made/A Third Down Pct. Fourth Down Pct. Fourth Down Pct. Fourth Down Pct. TOTAL NET YARDS Avg. Per Game Total Plays Avg. Per Flay NET YARDS RUSHING Avg. Per Game Total Rushes NET YARDS PASSING Avg. Per Game Sacked/Yards Lost Gross Yards Attempts/Completic Completion Pct. Had Intercepted PUNTS/AVERAGE NET PUNTING AVG. PENALTIES/YARDS FUMBLES/BALL LOST TOUCHDOWNS Rushing	Att. /Att.	al Od	Charger 25 11 12 79/19 .40 0/ .00 445 318. 90 94. 204 145, 47 241 172. 46/27 268 388/22 .577 28/1 82/38. 78/57 28/1 3 1	6 17 8 5 5 0 0 6 1 7 7 8 8 7 5 9 8 7 7 9 9 8 7 8 7 8 9 8 7 8 9 8 9 8 9	Орри 9 2 3 38	onents 259 113 132 14 21/204 .446 0/0 .000 4676 334.0 925 5.1 2048 146.3 516 2628 187.7 23/194 2822 36/219 26/412 31.4 92/823 24/11 344 10
Rushing Passing Returns TIME OF POSSESSION			30:1	3 7 2 1		10 21 3 29:49
Score by Quarters Chargers	Q1 43	Q2 84	Q3 40	Q4 75	OT 6	PTS. 248

Scoring TD RU PA RT PAT FG S PTS. Joiner 7 0 7 0 0/0 0/0 0 42 Young 5 4 1 0 0/0 0/0 0 30 Firitsch 0 0 0 0 11/14 6/12 0 29 Wersching 0 0 0 11/416 4/8 0 26 Matthews 4 3 0 1 0/0 0/0 0 24 McDonald 4 0 4 0 0/0 0/0 0 24 D. Woods 4 3 1 0 0/0 0/0 0 24 Scarber 2 1 1 0 0/0 0/0 0 6 Garrison 1 0 1 0 0/0 0/0 0 6 Owens	Chargers Opponents	S		Q1 43 67	Q2 84 71	40 43	75 104	6	248 285
	Joiner Young Fritsch Wersching Matthews McDonald D. Woods Scarber Curran Garrison Hayes Owens Fuller Chargers	7 5 0 4 4 4 2 1 1 1 0 32	0 4 0 0 3 0 3 1 0 0 0 0 0 0	7 1 0 0 0 4 1 1 1 0 1 0	0 0 0 0 1 0 0 0 0 0	0/0 0/0 11/14 14/16 0/0 0/0 0/0 0/0 0/0 0/0 0/0 0/0 0/0 25/30	0/0 0/0 6/12 4/8 0/0 0/0 0/0 0/0 0/0 0/0 0/0 0/0 10/20	000000000000000000000000000000000000000	42 30 29 26 24 24 22 6 6 6 6 1 248

2-Pt. Conversions: **Chargers 0-0**, Opponents 0-0

Sacks: Chargers 23.0, Opponents 46.0

Rushing Young D. Woods Morris Scarber Matthews Fouts Longley Curran Hoopes TM Jeffrey West Dorsey Chargers Opponents		No. 162 126 50 61 46 18 4 1 2 1 1 473 516	Yds. 802 450 256 236 199 65 22 10 0 -12 2040 2048	35 34 43 55 12 50 00 -12	i.0 i.6 i.1 i.9 i.3 i.6 i.5 i.0 i.0	46t 24 30 14 42t 13 9 12 10 0 -12 46t 46	TD 4 3 2 1 3 0 0 0 0 0 0 0 0 0 13 10
Receiving Joiner Young D. Woods Curran Scarber Matthews McDonald Dorsey Morris Owens Garrison Bradley Chargers Opponents		No. 50 47 34 33 14 12 11 8 8 3 2 1 223 219	Yds. 1056 441 224 349 96 81 161 108 52 54 58 7 2687 2822	10 6 6 14 13 6 18	1 0.4 0.6 0.6 0.9 0.8 0.5 0.5 0.0 0.0	81t 33 34 29 13 15 44t 19 20 28t 36 7 81t	1 1 1 0 4 0 0 1 1
Interceptions Goode Williams Graham Hayes Stringert Jones Lowe Horn Fuller Chargers Opponents		No. 6 4 3 2 1 1 1 20 18	Yds. 82 76 55 37 24 11 8 6 0 299 185	6	3.7 3.0 3.3 3.5 3.0 3.0 3.0 5.0	27 35 25 37t 24 11 8 6 0 37t 46t	TD 0 0 0 1 0 0 0 0 1 1 1
Punting Hoopes TM West Chargers Opponents	No. 42 38 82 66	Yds. 1628 1548 3176 2720	Avg. 38.8 40.7 38.7 41.2	Net 25.2 32.2 28.5 31.4	TB 7 5 12 8	8 9 17 8	Lg. B 57 2 57 0 57 2 62 0
Punt Returns Fuller Bell Williams Chargers Opponents		Ret. 33 7 5 45 45	FC 0 0 1 1 3	Yds. 436 31 23 490 601		.2 4 .4 1 .6 1	g. TD 3 0 0 0 5 0 63 0 92t 1
Kickoff Return Owens Fuller Perretta Bell Horn Matthews Middleton Preston Chargers Opponents	ns	Ret. 25 20 2 1 1 1 52 49	Yds. 551 420 24 18 7 19 21 16 1076	22 12 18 19 22 16	/g. 2.0 1.0 2.0 3.0 7.0 9.0 1.0 5.0).7	40 47 20 18 7 19 21 16 47 43	TD
Field Goals Fritsch Wersching Chargers Opponents Fritsch (32B, 37 ()()()()()()()()()()()()()()()()()()()	() (G) (48(0/0 0/0 0/0 0/0 G, 48G, 47			3 4 (39G		

Passing	Att.	Comp.	Yds.	Comp.%	Yds./Att.	TD	TD%	Int.	Int.%	Long	Sack/Lost	Rating
Fouts	359	208	2535	.579	7.06	14	.039	15	.042	8Īt	39/220	75.4
Longley	24	12	130	.500	5.42	2	.083	2	.125	28t	7/51	54.5
Jeffrey	2	2	11	100.0	5.50	0	.000	0	.000	7	0/0	89.6
D. Woods	2	1	11	.500	5.50	1	.500	0	.000	11t	0/0	106.3
Joiner	1	0	0	.000	0.00	0	.000	0	.000	0	0/0	39.6
Chargers	388	223	2687	.4575	6.93	17	.044	18	.046	81t	46/271	74.1
Opponents	386	219	2822	.567	7.31	21	.054	20	.052	74t	23/194	76.4

(2-12 Overall) Fourth AFC West - Tommy Prothro Home (1-6); Away (1-6)

10/05 L 0-6 Oakland 31,09 10/12 L 10-13 OT Los Angeles 37,38 10/19 L 10-12 Kansas City 26,46 10/26 L 0-25 at Oakland 42,79 11/01 L 24-35 at New York Giants 52,03 11/09 L 19-33 New England 24,34 11/16 L 17-27 Denver 26,04 11/23 L 13-28 at Minnesota 43,73 11/30 L 10-13 OT at Denver 44,98 12/07 W 28-20 at Kansas City 46,88 12/15 W 24-16 New York Jets 49,70 12/21 L 17-47 at Cincinnati 46,47	296298772866
12/21 L 17-47 at Cincinnati 46,474	+

Team Statistics TOTAL FIRST DOWNS Rushing Passing Penalty	Chargers 198 98 89 11	Opponents 312 154 139 19
Third Down: Made/Att. Third Down Pct. Fourth Down: Made/Att. Fourth Down Pct.	54/188 .287 0/1 .000	110/217 .507 0/1 .000
TOTAL NET YARDS Avg. Per Game Total Plays Avg. Per Play NET YARDS RI ISHING	3411 243.6 821 4.2 1801	4952 353.7 1022 4.8 2442
Avg. Per Game Total Rushes NET YARDS PASSING Avg. Per Game	1801 128.6 434 1610 115.0	174.4 606 2510
Sacked/Yards Lost Gross Yards Attempts/Completions Completion Pct.	50/388 1998 337/165	26/209 2719 390/237 608
Had Intercepted PUNTS/AVERAGE NET PUNTING AVG. PENALTIES/YARDS FUMBLES/BALL LOST	79/36.8 31.1 84/705 32/12	20 56/39.8 30.4 81/686 34/14
TOUCHDOWNS Rushing Passing Returns TIMF OF POSSESSION	22 14 7 1 34:74	40 21 16 3 25:36

Score by Quarters Chargers Opponents	s		Q1 37 90	Q2 54 102	Q3 55 69	Q4 43 78	OT 0 6	PTS. 189 345
Scoring Wersching Young Matthews McDonald Fouts Garrison Scarber D. Woods T. Baker Fuller Curran Chargers Opponents	TD 0 6 3 3 2 2 2 2 1 1 0 22 40	RU 0 5 3 0 2 0 1 2 1 0 0 1 4	PA 0 1 0 3 0 2 1 0 0 0 0 7 16	RT 0 0 0 0 0 0 0 0 0 0 0 0 1 0 0 1 3	PAT 20/21 0/0 0/0 0/0 0/0 0/0 0/0 0/0 0/0 0/0 0/	FG 12/24 0/0 0/0 0/0 0/0 0/0 0/0 0/0 0/0 0/0 0/	S 0 0 0 0 0 0 0 0 0 0 0 0 0 0 0 2	PTS. 56 36 18 18 12 12 12 12 14 18 6 6 1 189 345

2-Pt. Conversions: **Chargers 0-0**, Opponents 0-0

Sacks: Chargers 26.0, Opponents 50.0

Rushing Young D. Woods Matthews Fouts T. Baker Bonner Douglass TM Scariber Freitas Garrison Curran Carter TM Atkins Chargers Opponents	No. 138 87 71 23 42 28 10 15 11 3 3 2 1 434 606	Yds. 577 317 254 170 131 120 42 68 56 30 21 11 4 1801 2442	Avg. 4.2 3.6 3.6 7.4 3.1 4.3 4.2 4.5 5.1 10.0 7.0 5.5 4.0 4.1 4.0	Long 48t 17 24 32 18 12 9 18 17 20 12 9 4 48t 46t	5 2 3 2 1 0 0 0 1 0 0 0 0 0 0 14 21
Receiving Curran Garrison Young McDonald D. Woods Scarber Matthews Sweet T. Baker Briscoe TM Bonner Bradley Chargers Opponents	No. 45 27 21 19 13 12 9 8 6 2 2 1 165 237	Yds. 619 438 166 298 101 68 59 147 27 25 8 42 1998 2719	Avg. 13.8 16.2 7.9 15.7 7.8 5.7 6.6 18.4 4.5 12.5 4.0 42.0 12.1 11.5	39 40 16 57 22 12 22 52 7 14 5 42 57 60t	TD 0 2 1 3 0 1 0 0 0 0 0 7 16
Interceptions Fletcher M. Williams Colbert Graham Goode Mahalic Fuller Beauchamp TM Rice S. Williams Chargers Opponents	No. 6 4 2 1 1 1 1 20 17	Yds. 100 67 10 5 37 3 1 0 0 223 371	Avg. 16.7 16.8 5.0 2.5 37.0 3.0 1.0 0.0 0.0 11.2 21.8	Long 45 40 10 4 37 3 1 0 0 4 5 81	TD 0 0 0 0 0 0 0 0 0 0 0 0 0 1
Partee Chargers	lo. Yds. 79 2910 79 2910 56 2227	Avg. 36.8 36.8 39.8	Net TB 31.1 4 31.1 4 30.4 4	0	.g. B 56 1 56 1 64 0
Punt Returns Fuller Colbert Chargers Opponents	Ret. 36 2 38 48	FC 0 0 0 9	410 11 32 16 442 1 1	vg. Lg. 1.4 52 5.0 23 L.6 52 7.8 32	TD 1 0 1 0
Kickoff Returns Fuller Young Smith Andrews Colbert Curran Markovich Chargers Opponents	Ret. 31 15 8 6 5 3 1 69 40	Yds. 725 323 222 93 91 28 0 1482	Avg. 23.4 21.5 27.8 15.5 18.2 9.3 0.0 21.5 27.5	Long 34 34 41 27 26 15 0 41 64	TD 0 0 0 0 0 0 0 0 0 0 0 0
Field Goals Wersching Chargers Opponents Wersching () (53N (41G, 49N, 30G, 2 43G)	0/0 0/0 2/2 1 I, 29G) ()(38N		5/9 5/9 6/6 5) (36N, 49N	3/9 0, 3/9 0, 2/11 0, , 36G) (34N) (26G)

Passing	Att.	Comp.	Yds.	Comp.%	Yds./Att.	TD	TD%	Int.	Int.%	Long	Sack/Lost	Rating
Fouts	195	106	1396	.544	7.16	2	.020	10	.051	57	25/197	59.3
Freitas	110	49	525	.445	4.77	5	.045	5	.045	42	20/138	55.3
Douglass TM	27	7	53	.259	1.96	0	.000	1	.037	22	4/43	24.2
Carter TM	5	3	24	.600	4.80	0	.000	1	.200	11	1/10	32.5
Chargers Opponents	337 390	165 237	1998 2719	.490 .608	5.93 6.97	7 16	.021 .041	17 20	.050 .051	57 60t	50/388 26/209	53.5 74.1

(5-9 Overall) Fourth AFC West - Tommy Prothro Home (3-4); Away (2-5)

Date	W/L	Score	Opponent	Att.
09/15	Ĺ	14-21	at Houston	25,317
09/22	W	20-17	at Cincinnati	51,178
09/29	L	21-28	Miami	44,706
10/06	L	7-13	Philadelphia	36,124
10/13	L	10-14	Oakland	40,539
10/20	L	7-27	at Denver	50,928
10/27	L	14-24	Kansas City	34,371
11/03	W	36-35	Cleveland	35,683
11/10	W	14-7	at Kansas City	48,551
11/17	L	10-17	at Oakland	50,178
11/24	L	0-34	at Green Bay	56,267
12/01	L	14-27	at New York Jets	44,888
12/08	W	28-21	Chicago	33,662
12/15	W	17-0	Denver	36,571
T C+	:		Chamana	0

12/15	W	17-0		Denv	er			36,571
Pass Pen Thiri Thir Fou Fou TOTAL NI Avg Tota Avg NET YARI Avg Sac Gro Atte Con HET PUN PENALTIE FUMBLES TOUCHD Rus Pass Reti TIME OF	NST DOV hing sing alty d Down: d Down rth Dow rth Dow eT YARD. . Per Gar al Plays . Per Gar al Rushes DS PASSI . Per Gar sey Syards . Per Gar tel (Yarc sey Yarc sey Yards . Syards to Interce yer Aga bing sing urns POSSES!	Made/Att Pct. 1: Made/A 1 Pct. S ne / ING ne s NG ne ls Lost Dmpletions Pct. oted	tt.	Q2	30:0 Q3	537752300054000188846559532099918852210	366 E	000 ents
Chargers Opponen			21 68	61 76	54 62	76 79	0	212 285

Chargers Opponents			21 68	61 76	54 62	76 79	0	212 285
Scoring D. Woods Garrison Partee	TD 10 5 0	RU 7 0 0	PA 3 5 0	RT 0 0 0	PAT 0/0 0/0 0/0 26/28	FG 0/0 0/0 1/5	S 0 0	PTS. 60 30 29
Bonner Matthews Wersching Davis Fouts Gay Stewart	6 4 0 2 1 1	3 4 0 0 1 0	1 0 0 2 0 0	0 0 0 0 0	0/0 0/0 0/0 0/0 0/0 0/0 0/0	0/0 0/0 5/11 0/0 0/0 0/0 0/0	0 0 0 0 0 0 0	24 24 15 12 6 6
Chargers Opponents	28 37	15 21	12 13	1 3	26/28 36/37	6/16 9/20	0	212 285

2-Pt. Conversions: **Chargers 0-0**, Opponents 0-0

Sacks: Chargers 18.0, Opponents 23.0

Rushing D. Woods Matthews Edwards Bonner Fouts Thomas D. Gordon Freitas Thompson Davis Chargers Opponents		No. 227 95 65 66 19 21 1 6 6 2 508	Yds. 1162 328 261 199 63 56 25 16 8 -7 2111 2160	3 4 3 2 25 2 1 -3	.1 .5 .0 .0 .3 .7 .0 .7	56t 16 30 12 16 12 25 9 8 2 56t 43	TD 7 4 0 3 1 0 0 0 0 15 21
Receiving Garrison D. Woods Stewart Davis Edwards Matthews Bonner LeVias Beirne Grannell Parris D. Gordon Thomas Chargers Opponents		No. 41 26 19 18 13 12 11 9 7 7 3 3 2 1 165 222	Yds. 785 349 283 432 102 90 101 105 121 51 36 15 9 2479 2815	7 9 11 17 17 12 7	.1 .4 .9 .0 .8 .5 .2 .7 .3 .0 .0 .5 .0	71t 75t 29 70t 16 23 22 18 26 22 17 17 9 75t 84t	TD 5 3 1 2 0 0 0 0 0 0 0 0 0 12 13
Interceptions Fletcher Howard Rice Beauchamp Williams Anthony Hoey Gersbach Chargers Opponents		No. 4 3 3 1 1 1 1 1 2 22	Yds. 74 52 44 35 25 23 20 0 273 311	Av 18 17 14 35 25 23 20 0 18	.5 .3 .7 .0 .0 .0 .0	31 23 15 35 25 23 20 0 35 38t	TD 0 0 0 0 0 0 0 0 0 0 0 0 1
Punting Partee Chargers Opponents	No. 76 76 66	Yds. 3042 3042 2679	Avg. 40.0 40.0 40.6	Net 32.9 32.9 35.0	TB 1-7 7 4	-20 0 0	Lg. B 65 0 65 0 62 0
Punt Returns Colbert D. Gordon LeVias Davis Hoey Beirne Chargers Opponents		Ret. 15 8 5 4 1 137 48	FC 1 3 0 0 0 0 4 4 2	Yds. 128 39 41 34 38 7 287 401	8.5 4.9 8.2 8.5 9.5 7.0 7.8 8.4	Lg 28 12 16 11 28	3 0 2 0 5 0 6 0 7 0 3 0
Cickoff Return D. Gordon Thompson Colbert LeVias Hoey Parris D. Woods Thomas Dunlap Stewart Chargers Opponents	ns	Ret. 14 12 10 6 3 3 2 1 1 55 39	Yds. 354 242 215 116 73 29 61 32 19 1	25 20 21 19 24 20 16 19 20 18	7g. 5.33 5.22 5.5 5.3 6.3 7.7 7.3 5.0 9.0 6.0 9.0 8.6	39 35 26 27 27 13 29 18 19 1	TD
Field Goals Wersching Partee Chargers Opponents Wersching (48N () (53N, 37G) Partee (40N, 38	I) (62B,	0/0 0/0 0/0 0/0 0/0 28G) () () (; (50+ 0/3 0/0 0/3 0/1 -2G)()()

Passing	Att.	Comp.	Yds.	Comp.%	Yds./Att.	TD	TD%	Int.	Int.%	Long	Sack/Lost	Rating
Fouts	237	115	1732	.485	7.31	8	.034	13	.055	75t	12/99	61.4
Freitas	109	49	719	.450	6.60	3	.028	8	.073	72t	11/76	45.6
D. Woods	3	1	28	.333	9.33	1	.333	1	.333	28t	0/0	68.8
Chargers	349	165	2479	.473	7.10	12	.034	22	.063	75t	23/175	56.3
Onnonents	367	222	2815	605	7.67	13	035	15	041	84+	18/145	79.2

TD

1973 FINAL STATISTICS

Rushing

(2-11-1 O Home (2-				West	- Harland Svare (1-6-1); Ron Waller (1-5)						
Date 09/16 09/23 09/30 10/07 10/14 10/21 10/28 11/04 11/11 11/18 11/25 12/02 12/09 12/16	W/L	34 13 21 17 ((16 () 12 14 28	0-38 4-7 3-20 L-38 7-27 0-41 5-16 0-19 9-30 7-14 3-31 4-30 3-42		at W Buff Cinc at P Oak Atla at C Kan: at D New at O at N Den	innati ittsburgh land nta eveland sas City enver v Orleans akland ew Englai	53,589 47,588 46,733 48,795 50,672 41,527 68,244 50,234 51,034 34,848 40,195 58,150 44,954 43,755				
						63/18 63/18 36 258 81 18 129 37/33 21: 363/16 44/2 41/2 44/6	98 88 89 17 84 7/2 90 90 14 90 91 91 91 91 91 91 91 91 91 91 91 91 91	2 2 3 3 4 6	267 125 124 18 125 124 18 120 120 120 120 120 120 120 120 120 120		
Score by C Chargers Opponen		s		Q1 29 95	Q2 61 102	Q3 34 93	Q4 64 96	OT 0 0	PTS. 188 386		
Scoring Werschin Holmes LeVias Garrison Smith Thaxton Partee Bacon Edwards Garrett C. Jones Rice TM Thomas Holliday Chargers Opponen		70 73 2 2 2 0 1 1 1 1 1 0 22 2	RU 0 7 0 0 0 0 0 0 1 0 0 0 9	PA 0 0 3 2 0 0 2 0 0 0 1 0 0 0 1 0 9 18	RT 0 0 0 0 0 2 0 0 0 1 0 0 0 0 4 5	PAT 13/15 0/0 0/0 0/0 0/0 0/0 0/0 6/6 0/0 0/0 0/0	FG 11/25 0/0 0/0 0/0 0/0 0/0 1/2 0/0 0/0 0/0 0/0 0/0 0/0 0/0 12/27 22/38	S 0 0 0 0 0 0 0 0 0 0 0 0 0 0 0 0 0	PTS. 46 42 18 12 12 12 12 12 14 6 6 6 6 6 1 188 386		

(2-11-1 Overall) Fourth AEC West - Harland Syare (1-6-1).

Edwards Garrett C. Jones Rice TM Thomas Holliday Chargers Opponents 2-Pt. Conversion Sacks: Charger		0 0 0 0 0 1 0 0 0 0 0 0 0 0 0 0 0 0 0 0			0/0 0/0 0/0 0/0 0/0 0/0 0/0 12/27 22/38	0 0 0 0 0 0 0 0	6 6 6 6 1 188 386	(42N, (45N,	nents Goals thing gers nents thing () (4 48B, 110 22G, 26G	5, 8G, 16 5)	4 5 1 0 5 5 7 4 1) (49N, 1	5/6 2 0/1 0 5 /7 2 6/6 3 39G, 13G)	24.6 0-39 40-4 2/5 0/8 2/0 0/0 2/5 0/8 2/10 4/1 2/10 4/1 2/10 4/1 2/10 4/1 2/10 4/1 2/10 4/1	0/2 0/0 0/2 5 0/0 'G) (38B, 52N)
Passing Fouts Clark Unitas Holliday Garrett Chargers Opponents	Att. 194 90 76 2 1 363 341	Comp 87 40 34 ((163 177	; 7) ; ;)) L	Yds. 1126 532 471 0 0 2129 2473	Comp. 44 .44 .44 .00 .00 .44	4 7 10 10 10	Yds./Att. 5.80 5.91 6.20 0.00 0.00 5.87 7.25	TD 6 0 3 0 0 9 18	TD% .031 .000 .039 .000 .000 .000	Int. 13 9 7 1 0 30 16	Int.% .067 .100 .092 .500 .000 .083	Long 69t 54 51 0 69t 78t	Sack/Lost 14/129 9/96 14/96 0/0 0/0 37/321 26/219	Rating 46.0 24.2 40.0 0.0 39.6 37.3 73.6

(4-9-1 Overall) Fourth AFC West - Harland Svare Home (2-5); Away (2-4-1)

Date 09/17 09/24 10/01 10/08 10/15 10/22 10/29 11/05 11/13 11/19 11/26 12/03 12/10	W/L L W T W L L L L L L L L L L L L L L L L	3-34 37-14 17-17 23-20 10-24 20-34 14-26 28-34 17-21 34-20 19-21 13-38 2-24	Opponent at San Francisco Denver at Oakland at Baltimore at Miami at Detroit Kansas City Dallas Cleveland at Kansas City Houston Oakland at Denver Pittsburgh	Att. 59,438 49,048 53,455 55,459 80,010 54,371 54,533 54,476 54,205 79,011 46,289 54,611 51,478 52,873
	L		Pittsburgh	

12/17 L 2	-24	Pittsb	ourgh		52,873					
Team Statistics TOTAL FIRST DOWNS Rushing			Chargers 262	2	Opponent 24					
Passing Penalty Third Down: Mad Third Down Pct.	e/Att.		116 23 79/166 .476	3	į	124 21 58/135 .430				
Fourth Down: Ma Fourth Down Pct TOTAL NET YARDS			2/ ² .500 4299)))		2/2 100.0 3881				
Avg. Per Game Total Plays Avg. Per Play NET YARDS RUSHING			307.] 904 4.8 1995	' 3		277.2 819 4.7 1673				
Avg. Per Game Total Rushes NET YARDS PASSING Avg. Per Game			142.5 504 2304 164.6	' ' +		119.5 435 2208 157.7				
Sacked/Yards Lo: Gross Yards Attempts/Compli Completion Pct.			23/212 2516 377/192 .509	2		26/233 2441 58/201 .561				
Had Intercepted PUNTS/AVERAGE NET PUNTING AVG. PENALTIES/YARDS FUMBLES/BALL LOST			28 45/40.3 34.6 87/789 40/20	5		24 66/38.4 34.1 75/679 26/10				
TOUCHDOWNS Rushing Passing Returns			40/20 30 12	2		41 18 18 5				
TIME OF POSSESSION			34:17			21:26				
Score by Ouarters	∩1	Ω2	ΩZ	Ω4	ΩT	DTC				

Chargers Opponents	ers		51 75	81 96	33 85	99 88	0	264 344
Scoring Partee Edwards Garrison Williams Dicus McClard Beauchamp Hadl Mauck Taylor Costa Chargers	TD 0 7 7 7 7 3 2 0 1 1 1 1 0 30	RU 0 5 6 0 0 0 0 1 0 0 0 1 2 1 0 0 0 1 2 1 0 0 0 0	PA 0 2 1 7 3 2 0 0 0 0 0 0 15 10 10 10 10 10 10 10 10 10 10 10 10 10	RT 0 0 0 0 0 0 0 0 0 0 1 1 0 0 1 1 1 0 0 3 5	PAT 26/28 0/0 0/0 0/0 0/0 0/0 0/0 0/0 0/0 0/0 0/	FG 15/25 0/0 0/0 0/0 0/0 0/0 3/6 0/0 0/0 0/0 0/0 0/0 18/31	\$ 0 0 0 0 0 0 0 0 0 0 0 1 1 1 0 0 0 0 0	PTS. 71 42 42 42 18 12 11 66 66 22
Opponents	41	18	18	5	41/41	19/28	0	344

2-Pt. Conversions: **Chargers 0-0**, Opponents 0-0

Sacks: Chargers 26.0, Opponents 23.0

Rushing Garrett Edwards Hadl L. White Taylor Dragon Carter Williams Norman Garrison Clark Dicus Chargers Opponents		No. 2772 157 22 23 13 9 1 1 1 2 2 1 504 435	Yds. 1031 679 99 75 58 30 25 14 9 -6 -8 -11 1995	44 44 3 44 3 25 14 9 -3 -4 -11	.8 .3 .5 .5 .5 .3 .0 .0 .0	Long 41t 31t 17 12 17 7 25 14 9 0 -3 -11 41t 63	TD 6 5 1 0 0 0 0 0 0 0 0 0 0 0 12 18
Receiving Garrison Edwards Garrett Norman Dicus Williams Mackey L. White Carter LeVias Hadl Chargers Opponents		No. 52 40 31 19 18 14 11 3 2 1 19 201	Yds. 744 557 245 262 227 315 110 20 24 8 4 2516 2441	13 12 22 10 6 12 8	.3 .9 .9 .8 .6 .5 .0 .7 .0 .0	52t 61 27t 30 46t 62 21 8 14 8 4 62 45t	77 2 1 0 2 3 0 0 0 0 0 0 15 18
Interceptions Salter Beauchamp Dunlap Babich Redman Barnes Caffey Rossovich Chargers Opponents		No. 7 6 5 2 1 1 24 28	Yds. 111 96 67 9 14 9 4 0 310 229	14 9 4 0 12	.9 .0 .4 .0 .0 .0 .0	31 47t 25 9 14 9 4 0 47t 34	TD 0 1 0 0 0 0 0 0 0 0 0 0 0 0 0 0 0 0 0
Punting Partee Chargers Opponents	No. 45 45 56	Yds. 1813 1813 2153	Avg. 40.3 40.3 38.4	Net 34.6 34.6 34.1	TB 5 5 3	0 0 0	Lg. B 65 0 65 0 60 2
Punt Returns Dunlap Garrett LeVias Taylor Detwiler Chargers Opponents		Ret. 19 2 1 1 0 23 17	FC 11 0 0 5 17 11	Yds. 179 10 -4 0 0 185 157	Avg . 9.4 5.0 -4.0 0.0 8.0 9.2	21 0 10 0 -4 0 0 - —	0 0 0 0 0 0
Rickoff Retur Taylor Dunlap Berry Detwiler R. Jones Sykes Beauchamp Williams Chargers Opponents	ns	Ret. 311 12 7 4 3 2 1 0 60 53	Yds. 676 271 138 94 41 44 0 9 1273	21 22 19 23 13 22 (7 9. 8 2.6 3.7 3.5 3.7 2.0 0.0 3.1	41 35 26 26 17 24 0 9 41 94t	TD 0 0 0 0 0 0 0 0 0 0 0 0 1
Field Goals Partee McClard Chargers Opponents Partee (30G) () (39N, 47N, 3' 33N, 15G, 18G McClard () (47C	(45G, 9N) (50	5/5 0/0 5/5 2/2 11G) (IB) (26G) (4		24G) (48	5/ G, 280 N, 31G,	8 1 4 0 12 1 9 1 5) (12G,	

Passing	Att.	Comp.	Yds.	Comp.%	Yds./Att.	TD	TD%	Int.	Int.%	Long	Sack/Lost	Rating
Hadl	370	190	2449	.514	6.62	15	.041	26	.070	6Ī	19/187	56.7
Clark	6	2	67	.333	11.17	0	.000	2	.333	62	2/9	36.8
Garrett	1	0	0	.000	0.00	0	.000	0	.000	0	2/16	39.6
Chargers	377	192	2516	.509	6.67	15	.040	28	.074	62	23/212	54.6
Opponents	358	201	2441	.561	6.82	18	.050	24	.067	45t	26/233	66.1

1971 FINAL STATISTICS

(6-8 Overall) Third AFC West - Home (6-1); Away (0-7)	Sid Gillman (4-6); Harland Svare (2-2)	Rushing Garrett	No. Yds	L 4.2 36 4
Date W/L Score 09/19 W 21-14 09/26 L 0-34 10/03 L 17-21 10/10 L 10-31 10/17 L 16-20 10/23 W 20-3 10/31 W 49-21 11/07 L 17-35 11/15 W 20-17 11/21 L 33-34 11/28 L 0-31 12/05 W 30-14 12/12 W 45-17	Opponent Kansas City Oakland at Pittsburgh at Kansas City at Denver Buffalo New York Jets at New York Giants St. Louis at Oakland at Cincinnati Minnesota Denver	Att. Queen Montgomery 54,061 Burns 54,084 Parks 44,339 Hadl 50,514 LeVias 51,200 Ray 49,261 Partee 44,786 Norman 62,905 Domres 46,486 Garrison 54,681 Dicus 59,580 Chargers 54,505 Opponents 44,347	95 316 60 226 61 223 5 77 18 75 4 73 2 15 1 1 1 1 1 0 2 390 1604 493 2296	3.8 3.8 3.7 25 4.2 37 5.4 54 6.5 4.2 37 1 8.8 18.3 38 0 7.5 8 0.7 7.0 1 1.0 1 0.0 0 0.0 0 0.0 0 0.0 0 0.0 0 0.0 2 -2.0 -2 0 4.1 54 11 5 4.7 37 25
Team Statistics TOTAL FIRST DOWNS Rushing Passing Penalty Third Down: Made/Att. Third Down Pct. Fourth Down: Made/Att. Fourth Down Pct. TOTAL NET YARDS Avg. Per Game Total Plays Avg. Per Play NET YARDS RUSHING	at Houston Chargers 264 86 147 31 74/173 .428 1/1 100.0 4738 338.4 859 5.5 1604	35,959 Receiving Garrison Parks 272 Garrett 143 Montgomery 114 Norman 15 Queen 73/170 LeVias 429 Gillette 1/1 Dicus 100.0 Burns 4558 Strozier 325.6 Tanner 859 Chargers 5.3 2296	No. Yds 42 885 41 605 41 28: 28 361 27 356 23 27 21 26 10 14 6 89 3 22 1 6 244 330 193 2439	21.2 77t 6 21.4.9 56t 4 3 6.9 40 3 4 12.9 39t 2 3 13.3 30 1 11.7 54 3 7 14.7 25t 2 9 14.8 29 1 2 7.3 10 0 6 6 0 6 0 6 6 0 6 0 6 13.5 77t 23
Avg. Per Game Total Rushes NET YARDS PASSING Avg. Per Game Sacked/Yards Lost Gross Yards Attempts/Completions Completion Pct. Had Intercepted PUNTS/AVERAGE NET PUNTING AVG. PENALTIES/YARDS FUMBLES/BALL LOST TOUCHDOWNS Rushing Passing	114.6 390 3134 223.9 19/171 3305 450/244 .542 28 55/43.5 40.6 81/895 30/15 37 11 23 3	164.0 Interceptions	6 48 95 4 95 4 95 1 95 1 95 1 95 1 95 1 95 1	8 8.0 44 0 23.8 52 0 7 11.8 29 0 8 21.0 36t 1 7 28.5 36t 1 7 0.0 0 0 0 7 14.4 52 2 12.1 35t 4 Net TB I-20 Lg. B 40.6 6 0 73 0 39.0 5 0 62 0
Returns TIME OF POSSESSION Score by Quarters Chargers 40 Opponents 62	30:00 . Q2 Q3 Q4 OT) 94 73 104 0	25:43 LeVias Fletcher T PTS. Garrett O 311 Chargers	22 8 12 5 3 0 37 13 20 17	Yds. Avg. Lg. TD 145 6.6 19 0 68 5.7 18 0 2 0.7 4 0 215 5.8 19 0 40 2.0 12 0
Scoring TD RU PA	RT PAT FG S 0 36/37 17/29 0 0/0 0/0 0/0 0/0 0/0 0/0 0/0 0/0 0/0	S PTS. Kickoff Returence 0 87 LeVias 0 42 Fletcher 0 42 Salter 0 36 Burns 0 24 Rogers 0 18 Sweeney 0 12 Thomas 0 6 Wilkerson 0 6 Chargers 0 6 Field Goals 0 6 Partee 0 6 Opponents 0 6 Opponents 0 6 Partee (48N, 4	rns Ret. Yd 24 55 11 21 8 17 2 1 1 2 1 1 1 1 1 1 1 1 1 1 1 1 1 1 1 1	ls. Avg. Long TD 59 23.3 71 0 17 19.7 25 0 72 21.5 29 0 1.9 9.5 15 0 20 20.0 20 0 1.3 13.0 13 0 0 0.0 0 0 0 0 0.0 0 0 100 20.4 71 0
2-Pt. Conversions: Chargers 0-	0 , Opponents 0-0			
Sacks: Chargers 19.0, Opponen	its 19.0			

25t 33 53 77t Sack/Lost 16/145 3/26 0/0 0/0 Rating 68.9 72.6 135.4 118.8 **Yds.** 3075 97 80 53 25 3 0 Int.% .058 .250 .000 **TD%** .049 Passing Hadl **Att.** 431 12 **Comp.** 233 7 Comp.% .541 Yds./Att. **TD**21
1
0 **23**15 7.13 8.08 13.33 53.00 .583 .083 .167 Montgomery 6 100.0 .**542** .556 Garrett **7.34** 7.03 **28** 450 **244** 193 3305 .051 .062 19/171 69.0 Chargers Opponents

(5-6-3 Overall) Third AFC West - Charlie Waller Home (2-3-2); Away (3-3-1)

Date 09/20 09/27 10/04 10/12 10/18 10/25 11/01 11/08 11/15 11/22 11/29 12/06 12/13 12/20	W/L L T L W T W W W L L L W	Score 14-16 27-27 10-37 20-22 20-7 31-31 27-10 24-21 16-14 17-20 14-26 14-17 17-17 31-13	Opponent Baltimore Oakland at Los Angeles Green Bay at Chicago Houston at Cleveland Denver at Boston at Oakland at Kansas City Cincinnati at Denver Kansas City	Att. 47,782 42,109 69,564 53,064 45,278 41,427 30,597 54,594 50,315 41,461 50,959 41,379

12/20	W		1-13		Kans	as City			41,379
Third Four Total NE Avg. Total NET YARD Avg. Sack Gros Atte Com Had Intere PUNTS/AN NET PUNT FENALTIE FUMBLES TOUCHDO Russ Pass Ret. TIME OF F	IST DON ining ining inity d Down: th Ser Safsil ser Safs	: Ma Pct. n: W n Pc S me / IING me s NG me ds Lc omp Pct.	de/At lade/# it. ost ost	Att.		2 17:0	139937794349706538836269852659429	2 36 6 8	245 106 117 22 19/179 .385 .600 4182 298.7 872 4.8 158.2 17/207 2422 55/207 2422 55/207 2422 55/207 2423 55/207 2415 39,5 39,998 21/15 30,15 31,3 31,5 31,5 31,5 480 2215 57/207 2422 55/207 2422 55/207 2422 55/207 2422 55/207 2432 38,5 38,5 38,5 39,998 21/15 39,5 39,998 21/15 30,5 30,5 30,5 30,5 30,5 30,5 30,5 30,
Score by Q Chargers Opponent				Q1 30 36	Q2 96 111	Q3 65 68	Q4 91 63	OT O 0	PTS. 282 278
Scoring Garrison		FD	RU	PA 12	RT	PAT 0/0	FG 0/0	S	PTS. 72

Opponents			36	111	68	63	0	2 82 278
Scoring Garrison Mercer Frazier Alworth R. Smith Garrett TM Queen Detwiler Hadl Hubbert Post J. Owens Chargers	TD 12 0 8 4 3 2 1 1 1 0 35	RU 0 0 1 0 3 1 1 0 1 1 0 9	PA 12 0 6 4 0 1 1 0 0 0	RT 0 0 0 1 0 0 0 0 0 0 0 0 0 0 0 0 0 0 0	PAT 0/0 34/35 0/0 0/0 0/0 0/0 0/0 0/0 0/0 0/0 0/0 0/	FG 0/0 12/19 0/0 0/0 0/0 0/0 0/0 0/0 0/0 0/0 0/0 12/19	\$ 0 0 0 0 0 0 0 0 0 1 1	PTS. 72 70 48 24 18 12 12 6 6 6 2 282
Opponents	30	15	13	2	29/30	23/40	Ō	278

2-Pt. Conversions: **Chargers 0-0**, Opponents 0-0

Sacks: Chargers 27.0, Opponents 57.0

Passing	Att.	Comp.	Yds.	Comp.%	Yds./Att.	TD	TD%	Int.	Int.%	Long	Sack/Lost	Rating
Hadl	327	162	2388	.495	7.30	22	.067	15	.046	67	42/327	77.Ī
Domres	55	28	491	.509	8.93	2	.036	4	.073	80t	13/93	63.5
Foster	3	1	9	.333	3.00	0	.000	0	.000	9	1/8	42.4
Clark	2	1	48	.500	24.00	0	.000	0	.000	48	0/0	95.8
Garrett TM	0	0	0	_	_	0	_	0	_	_	1/5	_
Chargers	387	192	2936	.496	7.59	24	.062	19	.049	80t	57/433	75.3
Opponents	365	207	2422	.567	6.64	13	.036	9	.025	61t	27/207	78.6

Rushing Queen Post Garrett TM Hadl Hubbert R. Smith Frazier Foster D. Smith Domres Garrison Chargers Opponents		No. 77 74 46 28 49 52 5 32 14 4 395 480	Yds. 261 225 146 188 175 163 120 84 42 39 7 1450	Avg 3.4 3.0 6.1 3.1 24.1 2.2 2.6 3.1 3.1 3.1 4.1	4 0 2 7 6 1 0 6 0 8 7 7	Long 19 18 22 34 11 21 70 15 15 7 10 70 42	TD 1 1 1 1 1 0 0 0 9 15
Receiving Garrison Frazier Alworth Queen Garrett TM Post Foster Hubbert R. Smith D. Smith Eber Strozier Gillette Chargers Opponents		No. 444 38 35 520 100 133 100 7 7 5 4 4 2 2 2 2 192 207	Yds. 1006 497 608 236 127 113 92 44 44 65 43 40 21 2936 2422	Avg 22.2. 13.3. 17.4. 11.8. 12.2. 8. 9.3. 6. 8.4. 16 21.9. 20.0. 10.9. 15.1. 11.1.	9 1 4 8 7 7 7 2 3 8 8 3 5 0 5 5	Long 67 51 80t 65t 44t 30 48 11 11 42 31 28 12 80t 61t	12 6 4 1 1 0 0 0 0 0 0 0 0 0 0 0 0 0 0 0 0 0
Interceptions Barnes Howard Tolbert Beauchamp DeLong Chargers Opponents		No. 3 2 2 1 1 9 19	Yds. 22 19 19 25 5 90 235	Avg 7 9.! 9.! 25.(10. (3 5 5 0 0	15 19 19 25 5 25 25	TD 0 0 0 0 0 0 0 0 0 0
Punting Partee Mercer Hadl Chargers Opponents	No. 65 8 1 74 64	Yds. 2852 283 30 3165 2822	Avg. 43.9 35.4 30.0 42.8 44.1	Net 38.7 28.6 30.0 37.5 39.5	TB 1 0 0 4 6	-20 0 0 0 0	Lg. B 62 1 42 0 30 0 62 1 61 0
Punt Returns Fletcher R. Smith Duncan Detwiler Chargers Opponents		Ret. 16 9 5 1 31 34	FC 2 8 4 1 15 20	Yds. 137 31 10 -5 173 312	Avg. 8.6 3.4 2.0 -5.0 5.6 9.2	1 1 -	7 0 3 0 8 0 5 0
Kickoff Return Duncan Fletcher Beauchamp Hill Moss TM T. Owens Queen R. Smith Chargers Opponents	ıs	Ret. 19 17 1 1 1 1 42	Yds. 410 382 0 0 0 12 9 813	Avg 21. 22. 0. 0. 0. 12. 9. 19.	6 5 0 0 0 0 0	41 30 0 0 0 0 12 9 41	TD
Field Goals Mercer Chargers Opponents Mercer (46B) (4 (38G) (45N, 23N	8G, 3	3/3 3/3 10/12 19G) (30G)			40- 3/3 3/ 3 1/2 (45G) (8 8 12 :	50+ 0/0 0/0 2/2 7G, 12G)

Rating 67.8 29.3 107.5 56.3 39.6

58.6

1969 FINAL STATISTICS

(8-6 Overall) Third AFL West - Home (5-2); Away (3-4)	Sid Gillman (4-5); Charlie Waller (4-1)		Rushing Post	No. 182 94	Yds. 873 333	Avg. 4.8 3.5	Long 60	TD
Date W/L Score 09/14 L 9-27 09/21 L 20-34 09/28 W 34-27 10/04 W 21-14 10/11 W 21-14 10/19 W 13-10 10/26 L 12-24 11/02 L 0-13	Opponent Kansas City at Cincinnati New York (AFL) Cincinnati at Miami at Boston Oakland at Denver	Att. 47,988 26,243 54,042 52,748 34,585 18,346 54,008 45,511	Hubbert Foster Smith Domres Hadl Sayers Alworth Chargers Opponents	94 64 51 19 26 14 5 455 366	236 211 145 109 53 25 1985 1442	3.5 3.7 4.1 7.6 4.2 3.8 5.0 4.4 3.9	24 24 16 22 17 8 16 60 49	4 0 2 4 2 0 0 0 18
11/09 L 3-27 11/16 L 16-21 11/23 W 45-24 11/27 W 21-17 12/07 W 28-18 12/14 W 45-6	at Kansas City at Oakland Denver at Houston Boston Buffalo	51,104 54,372 34,664 40,065 33,146 47,582	Receiving Alworth Garrison Post Frazier Foster Hubbert	No. 64 40 24 17 14	Yds. 1003 804 235 205 83 43	Avg. 15.7 20.1 9.8 12.1 5.9 3.9	76t 50 46 50 28	TD 4 7 0 0 1 0
Team Statistics TOTAL FIRST DOWNS Rushing Passing Penalty Third Down: Made/Att. Third Down Pct. Fourth Down: Made/Att.	Chargers 275 119 131 25 0/0 .000 0/0	71 232 71 148 13 0/0 .000 0/0	Queen Smith Eber MacKinnon Trapp Chargers Opponents	10 10 9 7 2 208 241	148 144 141 82 39 2927 3075	14.8 14.4 15.7 11.7 19.5 14.1 12.8	42 55 43 23 24 76t 80t	0 0 1 0 0 0 13 22
Fourth Down Pct. TOTAL NET YARDS Avg. Per Game Total Plays Avg. Per Play NET YARDS RUSHING Avg. Per Game Total Rushes NET YARDS PASSING Avg. Per Game Sacked/Yards Lost	.000 4611 3294 932 4.9 1985 141.8 455 2626 187.6 33/301	.000 4237 3026 824 5.1 1442 103.0 366 2795 1996 35/280	Interceptions Hill Duncan Howard Barnes Graham Bruggers Redman Campbell Chargers Opponents	No. 7 6 6 6 5 4 1 1 1 31 21	Yds. 92 118 50 64 112 5 3 0 444 265	Avg. 13.1 19.7 8.3 12.8 28.0 5.0 3.0 0.0 14.3 12.6	Long 27 72t 19 25 65t 5 3 0 72t 43	TD 0 1 0 0 2 0 0 0 0 3 0 0
Gross Yards Attempts/Completions Completion Pct. Had Intercepted PUNTS/AVERAGE NET PUNTING AVG. PENALTIES/YARDS FUMBLES/BALL LOST TOUCHDOWNS Rushing Passing Returns	2927 444/208 .468 21 71/44.6 38.3 63/731 27/13 35 18 13	3075 423/241 .570 31 76/40.3 36.0 71/791 13/6 34 11 22	Punting No. Partee 71 Chargers 71 Opponents 76 Punt Returns Duncan Graham Smith Trapp Chargers	3169 3169 3059 Ret. 27 3 0	FC 7 24 0 1 32	5 0 300 9	0 0 0 0 0 0 0 0 0 0 0 0 0 0 0 0 0 0 0	g. B 62 0 62 0 52 0 7D 0 0
TIME OF POSSESSION Score by Quarters Q1 Chargers 57 Opponents 45	30:00 Q2 Q3 Q4 92 71 68 84 75 72	30:00 OT PTS. 0 288 0 276	Opponents Kickoff Returns Duncan Smith	30 Ret. 21 6	7 Yds. 587 138	Avg. 28.0 23.0	Long 52 27	0 TD 0 0
Scoring TD RU PA Partee 0 0 0 0 0 0 7 7 7 7 7 7 7 7 7 7 7 7 7 8 8 9 8 8 9 8 9 8 9 8 9 8 9 8 9 8 9 8 9 8 9 9 8 9	RT PAT FG 0 33/33 15/28 0 0/0 0/0 0 0/0 0/0 0 0/0 0/0 0 0/0 0/0	S PTS. 0 78 0 42 0 36 0 24 0 24 0 24	Post Fetherston Sayers Briggs Foster Huey Chargers Opponents	4 3 2 1 1 1 39 53	74 0 42 0 1 0 842 1238	18.5 0.0 21.0 0.0 1.0 0.0 21.6 23.4	27 0 21 0 1 0 52 38	0 0 0 0 0 0
Graham 2 0 0 Hadl 2 2 0 Smith 2 2 0 Briggs 1 0 0 Duncan 1 0 0 Eber 1 0 1 Foster 1 0 1 Chargers 35 18 13 Opponents 34 11 22	2 0/0 0/0 0 0/0 0/0 1 0/0 0/0 1 0/0 0/0 1 0/0 0/0 0 0/0 0/0 0 0/0 0/0 4 33/33 15/28 1 31/33 13/25	0 12 0 12 0 12 0 6 0 6 0 6 0 6 0 288 0 276	Field Goals Partee Chargers Opponents Partee (50G) (49N, 3 (28N, 12G, 28G) (35I (25B) () (48N, 33G)	4/4 4/4 2/3 3N, 29G, 14	5/8 5/8 3/4 G) (37N, 42	3/9 2 3/9 2 5/7 2G, 27G) (34N	2/6 1, 2 /6 1, 3/8 0, N, 27N, 43E	/1 /3) (41B)
2-Pt. Conversions: Chargers 0-0 , Opponents 1-1								
Sacks: Chargers 35.0, Opponent	ts 33.0							

Yds./Att. 6.95 5.63 7.80

2.00

0.00

6.59 7.27

TD% .031

.200 .000 .000

.029

TD

10 2 1

0

13 22

Int.% .034

.000

.000

.000

.047 .073

21 31

76t 55 30t

4 0 0

76t 80t

Sack/Lost 18/190 14/101

0/0 0/0 0/0 0/0 1/10

33/301 35/280

Passing Hadl

Domres

Hubbert

Chargers

Opponents

Mikolajewski

Foster

Post

0 **444** 423 Comp. 158

47

0

208

Yds. 2253 631

2927

3075

Comp.% .488

.400 .500

.000

.468

.570

(9-5 Overall) Third AFL West - Sid Gillman Home (4-3); Away (5-2)

Date	W/L	Score	Opponent	Att.
09/06	W	29-13	Cincinnati	33,687
09/21	W	30-14	Houston	46,217
09/29	W	31-10	at Cincinnati	28,642
10/05	L	20-23	at New York (AFL)	63,786
10/13	W	23-14	at Oakland	53,257
10/20	W	55-24	Denver	42,953
10/27	L	20-27	at Kansas City	50,344
11/03	W	34-28	Miami	37,284
11/10	W	27-17	at Boston	19,278
11/17	W	21-6	at Buffalo	27,993
11/24	L	15-37	New York (AFL)	51,175
12/01	W	47-23	at Denver	35,312
12/08	L	3-40	Kansas City	51,174
12/15	L	27-34	Oakland	40,698
T C+	:		Ch	0

12/15 L 2/-34		Oakland			4	40,698
Team Statistics TOTAL FIRST DOWNS Rushing Passing Penalty Third Down: Made/Att Third Down Pct. Fourth Down: Made/Att Third Down Pct. Fourth Down Pct. TOTAL NET YARDS Avg. Per Game Total Plays Avg. Per Flay NET YARDS RUSHING Avg. Per Game Total Rushes NET YARDS PASSING Avg. Per Game Sacked/Yards Lost Gross Yards Attempts/Completions Completion Pct. Had Intercepted PUNTS/AVERAGE NET PUNTING AVG. PENALTIES/YARDS FUMBLES/BALL LOST TOUCHDOWNS Rushing Passing Returns TIME OF POSSESSION Score by Quarters	tt.	1 47 5	argers 270 93 164 13 0/00 .000 0/00 .000 0/0 .000 0/0 .5388 384.9 91.765 126.1 428 8/190 34.7 77 34.7 77 2/654 420/12 45 12 2 126 Q3		2 43	225 90 118 17 0/0 .000 0/0 .000 4333 309.5 893 4.9 1641 117.2 439 2692 192.3 24/204 2896 80/217 .505 24/42.3 37.0 37.0 37.0 37.0 38.34 PTS.
Chamana	37	136		177	٠.	707

Score by Quarter Chargers Opponents	s		Q1 74 59	Q2 136 106	Q3 58 78	Q4 114 67	OT O	PTS. 382 310
Scoring Partee Alworth Garrison MacKinnon Smith Frazier Post Beauchamp Hadl Hubbert Duncan Dyer Foster Chargers Opponents	TD 0 10 10 6 4 3 3 2 2 2 1 1 1 45 36	RU 0 0 0 4 0 3 0 2 2 0 0 1 1 13	PA 0 10 10 10 6 0 0 0 0 0 0 0 0 29 20	RT 0 0 0 0 0 0 0 0 0 0 0 0 0 0 0 0 0 0 0	PAT 40/43 0/0 0/0 0/0 0/0 0/0 0/0 0/0 0/0 0/0 0/	FG 22/32 0/0 0/0 0/0 0/0 0/0 0/0 0/0 0/0 0/0 0/	\$ 0 0 0 0 0 0 0 0 0 0 0 0 0 0 0 0 0 0 0	PTS. 106 62 60 38 24 18 12 12 66 66 382 310

2-Pt. Conversions: Alworth, MacKinnon, **Chargers 2-2**, Opponents 0-1

Sacks: Chargers 24.0, Opponents 18.0

		_			
Passing	Att.	Comp.	Yds.	Comp.%	Yds./Att.
Hadl	440	208	3473	.473	7.89
Brittenum	17	9	125	.529	7.35
Foster	7	6	169	.857	24.14
Post	4	1	23	.250	5.75
Smith	3	0	0	.000	0.00
Allison	1	1	23	100.0	23.00
Chargers	472	225	3813	.477	8.08
Opponents	430	217	2896	.505	6.73

Rushing Post Smith Foster Hubbert Allison Alworth Hadl Lowe TM Brittenum Chargers Opponents		No. 151 88 109 28 23 3 23 1 2 428 439	Yds. 758 426 394 119 31 18 14 9 -4 1765	4 3 4 1 6 0 9 -2 4 .	.0 .8 .6 .3 .3 .0 .0 .0	62t 37t 22 21 6 10 9 0 62t 37	TD 3 4 1 2 0 0 2 0 1 13
Receiving Alworth Garrison MacKinnon Foster Post Frazier Smith Hubbert Allison Dyer Chargers Opponents		No. 68 52 33 23 18 16 7 5 2 1 225 217	Yds. 1312 1103 646 224 165 237 71 11 22 22 3813 2896	9 14 10	.3 .2 .6 .7 .2 .8 .1 .2 .0 .0	80t 84t 62t 48 23 48t 24 10 12 22 84t 87t	10 10 10 6 0 0 3 0 0 0 0 29 20
Interceptions Beauchamp Graham Tolbert Erlandson Staggs Allen Duncan Fetherston Howard Chargers Opponents		No. 5 5 2 2 2 1 1 1 20 33	Yds. 114 87 42 22 2 4 4 0 0 275 534	4 4 0	.8 .4 .0 .0 .0 .0 .0 .0 .0 .0	35t 42 22 16 2 4 4 0 0 0 42 75t	TD 2 0 0 0 0 0 0 0 2 2 2 2
Punting Partee Chargers Opponents	No. 56 56 74	Yds. 2281 2281 3132	Avg. 40.7 40.7 42.3	Net 34.7 34.7 37.0	TB I 6 6 5	0 0	Lg. B 60 0 60 0 68 0
Punt Returns Duncan Graham Smith Allison Chargers Opponents		Ret. 18 13 8 0 39 21	FC 5 10 3 1 19 10	Yds. 206 61 25 0 292 220	Avg. 11.4 4.7 3.1 - 7.9 10.5	95 22 8 — 95	t 1 0 0 0 t 1
Kickoff Retur Duncan Post Allison Baccaglio TM Lincoln TM Whitehead Latzke Smith Speights Chargers Opponents	ns	Ret. 25 10 7 2 2 2 1 1 1 60	Yds. 586 199 121 0 37 81 0 20 21 1065	23 19 17 17 18 18 40 0 20 21	1.4 1.9 1.0 1.5 1.5 1.0 1.0	53 38 23 0 27 63 0 20 21 63 35	TD 0 0 0 0 0 0 0 0 0 0 0 0 0 0 0 0
Field Goals Partee Chargers Opponents Partee (46N, 39 24G, 27G, 27G () (19G) (28G) (9N, 420 i) (37B,	4/4 4/4 5/5 G) (35G, 23 18G, 27G)	(19G, 360	30-39 6/10 6/10 5/10 66N, 28N G) (23N, 3	40- 4/3 4/ 3 1/3 , 21G) (9 33G, 23	7 0 7 0 7 0 50N) (47)	0+ /1 /1 /0 N, 39N, 33G) ()

	TD 27	TD% .061	Int. 32	Int.% .073	Long 84t	Sack/Lost 10/110	Rating 64.5
5	1	.059	1	.059	22	7/63	71.9
ŧ	0	.000	0	.000	50	0/0	118.8
5	0	.000	0	.000	23	1/17	51.0
)	0	.000	0	.000	_0	0/0	39.6
)	1	100.0	0	.000	23t	0/0	158.3
3	29 20	.061 .047	33 20	.070 .047	84t 87t	18/190 24/204	66.8 68.3

(8-5-1 Overall) Third AFL West - Sid Gillman Home (5-2-1); Away (3-3)

39,337
22,221
36,032
39,310
23,620
45,355
34,465
53,474
34,761
46,738
34,586
52,661
23,007
19,870
34,580
5. 2. 1:

Team Statistics TOTAL FIRST DOWNS Rushing Passing Penalty Third Down: Made/Att. Third Down: Made/Att. Fourth Down: Made/Att. Fourth Down: Made/Att. Fourth Down Pct. TOTAL NET YARDS Avg. Per Game Total Plays Avg. Per Play NET YARDS RUSHING Avg. Per Game Total Rushes NET YARDS PASSING Avg. Per Game Sacked/Yards Lost Gross Yards Attempts/Completions Completion Pct. Had Intercepted PUNTS/AVERAGE	Chargers 259 88 150 21 0/0 .000 0/0 .000 5125 366.1 891 5.8 1715 122.5 417 3410 243.6 11/107 3517 463/230 .497 24 63/37.5	0pponents 251 88 148 15 0/0 .000 0/0 .000 4705 336.1 936 5.0 1553 110.9 441 3152 225.1 31/303 3455 464/230 .496 13 72/45.2
Had Intercepted	24	13

Score by Quarter Chargers Opponents	rs		Q1 76 87	Q2 116 99	Q3 58 93	Q4 110 73	OT 0 0	PTS. 360 352
Scoring Van Raaphorst Frazier Alworth Post Hubbert Duncan Hadl Garrison MacKinnon Appleton Graham Lowe Smith Chargers Opponents	TD 0 10 9 8 4 3 3 2 2 1 1 1 1 45 44	RU 0 0 7 2 0 3 0 0 0 0 1 1 1 14	PA 0 10 9 1 2 0 0 0 2 2 0 0 0 0 26 26	RT 0 0 0 0 0 0 0 0 0 0 0 0 0 0 0 0 0 0 0	PAT 45/45 0/0 0/0 0/0 0/0 0/0 0/0 0/0 0/0 0/0 0/	FG 15/30 0/0 0/0 0/0 0/0 0/0 0/0 0/0 0/0 0/0	S 0 0 0 0 0 0 0 0 0 0 0 0 0 0 0 0 0 0 0	90 60 54 48 24 18 12 12 6 6 6 6 6

2-Pt. Conversions: **Chargers 0-0**, Opponents 0-0

Sacks: Chargers 31.0, Opponents 11.0

Passing	Att.	Comp.	Yds.	Comp.%	Yds./Att.	TD	TD%	Int.	Int.%	Long	Sack/Lost	Rating
Hadl	427	217	3365	.508	7.88	24	.056	22	.052	72t	9/91	74.5
Stephenson	26	11	117	.423	4.50	2	.077	2	.077	21	1/7	49.7
Post	6	1	9	.167	1.50	0	.000	0	.000	9	1/9	39.6
Alworth	1	0	0	.000	0.00	0	.000	0	.000	0	0/0	39.6
Foster	1	0	0	.000	0.00	0	.000	0	.000	0	0/0	39.6
Lowe	1	1	26	100.0	26.00	0	.000	0	.000	26	0/0	118.8
Whitehead	1	0	0	.000	0.00	0	.000	0	.000	0	0/0	39.6
Chargers	463	230	3517	.497	7.60	26	.056	24	.052	72t	11/107	72.3
Opponents	464	230	3455	.496	7.45	26	.056	13	.028	75t	31/303	81.4

Rushing Post Hubbert Smith Hadl Foster Lowe Allison Stephenson Alworth Garrison Redman Chargers Opponents		No. 161 116 22 37 28 28 10 2 1 1 417 441	Yds. 663 643 115 107 78 71 34 11 -13 1715 1553	Ave 4. 5. 5. 5. 2. 2. 2. 2. 3. 5. 5. 113. 4. 3.	1 5 2 9 1 5 4 5 0 0 0	67t 80t 16 26 13 21 26 7 5 1 -13 80t 52	TD 6 2 1 3 0 0 0 0 0 0 0 14 17
Receiving Frazier Alworth Garrison Post Hubbert Foster MacKinnon Newell Lowe Smith Chargers Opponents		No. 57 52 44 32 19 9 7 7 7 2 1 230 230	Yds. 922 1010 772 278 214 46 176 68 25 6 3517 3455	Avy 166. 199. 17. 8. 11. 5. 25. 9. 12. 6. 15.	2 4 5 7 3 1 7 5 0	72t 72t 71t 62 66t 49 11 71 14 13 6 72t	10 9 2 1 2 0 2 0 0 2 0 2 6 2
Interceptions Beauchamp Duncan Graham Redman Allen Erickson Tolbert Chargers Opponents		No. 3 2 2 2 2 1 1 13 24	Yds. 44 100 76 26 2 17 9 274 329	Av. 14. 50. 38. 13. 1. 17. 9. 21. 13.	7 0 0 0 0 0 0 0	28 100t 68t 23 2 17 9 100t 40t	TD 0 1 0 0 0 0 0 2
Punting Redman Cordill Hadl Chargers Opponents	No. 58 3 2 63 72	Yds. 2147 145 70 2362 3252	Avg. 37.0 48.3 35.0 37.5 45.2	Net 32.9 46.0 35.0 33.6 36.8	TB 1 0 0 1 6	I-20 0 0 0 0	Lg. B 56 0 52 0 46 0 56 0 72 0
Punt Returns Duncan Graham Smith Chargers Opponents		Ret. 36 3 0 39 21	FC 6 4 2 12 19	Yds. 434 46 0 480 224	12. 15. 12. 12.	.1 5 .3 4 	0 0 2 0 - 0 0 0
Kickoff Return Tolbert Post Duncan Lowe Smith Erickson Chargers Opponents	ns	Ret. 18 15 9 8 3 1 54 63	Yds. 441 371 231 145 51 0 1239	22	.5 .7 .7 .1 .0	45 50 60 29 19 0 60 82	TD
Field Goals Van Raaphorst Chargers Opponents Van Raaphorst (49N) (15G, 43B, 45N, 22B) () (23	42N, 5 17B, 1	5/8 5 /8 5/7 ON, 45N) (1 3B) (41N, 3	0-29 3/5 3/5 4/6 4G, 42G, 0G)(49N,	30-39 4/5 4/5 3/8 38N) (32 29N, 400	3 3 2 G, 300	/11 /11 /4 G, 13B, 25	50+ 0/1 0/1 0/2 6G) (32G, 2G) (24G,

(7-6-1 Overall) Third AFL West - Sid Gillman Home (5-2); Away (2-4-1)

Date 09/04 09/10 09/25 10/02 10/16 10/16 10/30 11/06 11/13 11/27 12/04 12/11	W/L W W W L T L W L L W L L L U W L L L W W L	24-7 24-7 24-0 29-20 44-10 16-17 17-17 17-35 24-17 14-24 19-41 17-20 28-22 42-27 17-27	Opponent Buffalo Boston at Oakland Miami at New York (AFL) at Buffalo at Boston Denver at Kansas City Oakland at Denver at Houston New York (AFL) Kansas City	Att. 27,572 29,539 37,183 26,444 63,497 45,169 32,371 25,819 40,986 26,230 24,860 17,569 25,712 28,548
T Ch			Chamana	0

Chargers Opponents	-		57 60	97 91	64 50	117 83	0	335 284
Scoring Van Raaphorst Alworth MacKinnon Garrison Foster Lincoln Lowe Allison Frazier Hadl Duncan Graham Redman Chargers Opponents	TD 0 13 6 4 3 3 2 2 2 1 1 1 41 33	RU 0 0 0 0 1 1 3 2 0 0 0 0 9	PA 0 13 6 4 2 2 0 0 0 0 0 0 2 9 13	RT 0 0 0 0 0 0 0 0 0 0 1 1 1 1 3 1 1	PAT 39/40 0/0 0/0 0/0 0/0 0/0 0/0 0/0 0/0 0/0	FG 16/31 0/0 0/0 0/0 0/0 0/0 0/0 0/0 0/0 0/0 0/	\$ 0 0 0 0 0 0 0 0 0 0 0 0 0 0 0 1 1	PTS. 877 78 36 24 18 18 18 12 12 12 66 66 335

2-Pt. Conversions: Chargers 0-0, Opponents 1-1

Sacks: Chargers 26.0, Opponents 32.0

Passing Hadl	Att. 375	Comp. 200	Yds. 2846	Comp.%	Yds./Att. 7.59
Tensi	52	21	405	.404	7.79
Lincoln	4	2	71	.500	17.75
Lowe	3	1	25	.333	8.33
Chargers	434	224	3347	.516	7.71
Opponents	382	170	2386	.445	6.25

Rushing Lowe Foster Lincoln Allison Hadl Redman Alworth Tensi Garrison Chargers Opponents	No. 146 81 58 31 38 2 3 1 1 361 497	Yds. 643 352 214 213 95 14 10 -1 -3 1537 2403	Avg. 4.4 4.3 3.7 6.9 2.5 7.0 3.3 -1.0 -3.0 4.3 4.8	57 37 23 61t 21 32 4 -1 -3 61t	TD 3 1 1 2 2 0 0 0 9 19
Receiving Alworth Garrison MacKinnon Foster Lincoln Allison Lowe Frazier Norton Hadl Chargers Opponents	No. 73 46 26 26 14 12 12 9 4 2 224	Yds. 1383 642 477 260 264 99 41 144 50 -13 3347 2386	Avg. 18.9 14.0 18.3 10.0 18.9 8.3 3.4 16.0 12.5 -6.5 14.9	78t 36 46 63t 67t 20 11 30t 18 4 78t 68	TD 13 4 6 2 0 0 2 0 0 2 13
Interceptions Duncan Graham Farr Matsos TM Whitehead Beauchamp Redman Milks Allen Degen Kindig Tolbert Chargers Opponents	No. 7 5 3 1 2 2 1 1 1 1 277 15	Yds. 67 70 68 6 89 24 7 13 8 7 0 0 359 278	Avg. 9.6 14.0 22.7 6.0 44.5 12.0 3.5 13.0 8.0 7.0 0.0 13.3 18.5	31 32t 35 6 6 61 21 7 13 8 7 0 0 61	TD 0 1 0 0 0 0 0 0 0 0 0 0 0 0 0 0 0 0 0
Redman Chargers	lo. Yds. 66 2442 66 2442 52 2235	Avg. 37.0 37.0 43.0	Net TB 34.5 4 34.5 4 35.3 7	1-20 Lg 0 5 0 5 0 6	5 0 5 0
Punt Returns Duncan Graham Plump Chargers Opponents	Ret. 18 2 1 21 16	FC 4 4 0 8 16	257 12	.2 81t .5 12 .0 4	TD 1 0 0 1 1 0
Kickoff Returns Duncan Plump Lowe Beauchamp Farr Gruneisen Whitmyer Chargers Opponents	Ret. 25 15 7 4 2 1 1 55	Yds. 642 345 167 64 54 0 10 1282 1387	Avg. 25.7 23.0 23.9 16.0 27.0 0.0 10.0 23.3 21.0	50 35 54 25 35 0 10 54 53	TD 0 0 0 0 0 0 0 0 0 0 0 0 0 0 0
Field Goals Van Raaphorst Chargers Opponents Van Raaphorst (30 40N, 30N, 21N) (3 (21N, 10G, 22N) (7/8 7/8 3/3 0G, 10G) (10G, 4 31G, 42N) (25N	3/8 3/8 5/8 40N) (13G, J, 43G) (31N	4/7 4/7 5/7 20G) (9G) (14	0-49 50 2/7 0/2 2/7 0/ 2 2/10 2/3 G, 17G, 42G G, 45N, 39G	l 1 3 , 50N,

 TD
 TD%
 Int.
 Int.%
 Long
 Sack/Lost
 Rating

 23
 .061
 14
 .037
 78t
 0/0
 83.0

 5
 .096
 1
 .019
 63t
 0/0
 92.2

 1
 .250
 0
 .000
 36t
 0/0
 135.4

 0
 .000
 0
 .000
 25
 0/0
 64.6

 29
 .067
 15
 .035
 78t
 32/331
 85.1

 13
 .034
 27
 .071
 68
 26/231
 47.1

(9-2-3 Overall) First AFL West - Sid Gillman Home (4-1-2); Away (5-1-1); Postseason (0-1)

Date	W/L	Score	Opponent	Att.
09/11	Ŵ	34-31	Denver	27,022
09/19	W	17-6	at Oakland	21,406
09/26	T	10-10	Kansas City	28,126
10/03	W	31-14	Houston	28,190
10/10	W	34-3	at Buffalo	45,260
10/17	Т	13-13	at Boston	20,924
10/23	W	34-9	at New York (AFL)	60,679
10/31	L	6-22	Boston	33,366
11/07	W	35-21	at Denver	33,073
11/14	L	7-31	at Kansas City	21,968
11/25	Т	20-20	Buffalo	27,473
12/04	W	38-7	New York (AFL)	32,169
12/12	W	37-26	at Houston	24,120
12/19	W	24-14	Oakland	26,056
AFL Cha	mpions	hip Game		
12/26	L	0-23	Buffalo	30,361

12/20 L	0 23	Darraio	30,301
Team Statistics	NS	Chargers	Opponents
TOTAL FIRST DOWN		268	188
Rushing		127	54
Passing		127	117
Penalty	1ade/Att.	14	17
Third Down: M		0/0	0/0
Third Down Po Fourth Down:	et.	.000.	.000.
Fourth Down		.000	.000
TOTAL NET YARDS	2	5156	3268
Avg. Per Game		368.3	233.4
Total Plays		908	815
Avg. Per Play		5.7	4.0
NET YARDS RUSHIN		2083	1094
Avg. Per Game	,	148.8	78.1
Total Rushes		482	306
NET YARDS PASSIN		3103	2174
Avg. Per Game		221.6	155.3
Sacked/Yards		27/276	38/312
Gross Yards	npletions	3379	2486
Attempts/Con		401/203	471/207
Completion Po Had Intercept	it.	.506	.439
PUNTS/AVERAGE		70/40.0	80/43.2
NET PUNTING AVG.		35.7	36.9
PENALTIES/YARDS		84/929	62/665
FUMBLES/BALL LO TOUCHDOWNS	ST	20/12	18/10 25
Rushing		12	7
Passing		23	17
Returns		6	1
TIME OF POSSESSION	NC	30:00	30:00

Chargers Opponents	5		20 55	136 57	76 44	108 71	0	340 227
Scoring Travenio Alworth Lowe Lincoln Duncan Foster Kocourek Norton Falson Graham Hadl Whitehead Chargers Opponents	TD 0 14 8 7 2 2 2 1 1 1 1 1 1 1 25	RU 0 0 6 3 0 2 0 0 0 0 1 0 1 7	PA 0 14 1 4 0 0 2 2 0 0 0 0 0 23 17	RT 0 0 1 0 2 0 0 0 1 1 0 0 1 6 1	PAT 40/40 0/0 0/0 0/0 0/0 0/0 0/0 0/0 0/0 0	FG 18/31 0/0 0/0 0/0 0/0 0/0 0/0 0/0 0/0 0/0 0/	S 0 0 0 0 0 0 0 0 0 0 0 0 0 0 0 0 2	94 84 48 42 12 12 12 6 6 6 8

01 02

O4 OT

2-Pt. Conversions: **Chargers 0-1**, Opponents 0-0

Sacks: Chargers 38.0, Opponents 27.0

Score by Ouarters

Passing	Att.	Comp.	Yds.	Comp.%	Yds./Att.
Hadl	348	174	2798	.500	8.04
Breaux	43	22	404	.512	9.40
Lowe	4	3	81	.750	20.10
Foster	3	2	31	.667	10.33
Lincoln	3	2	65	.667	21.67
Chargers Opponents	401 471	203 207	3379 2486	.506 .439	8.43 5.28
Орропента	17 1	207	2 100	. 155	5.20

Rushing Lowe Foster Lincoln Allison Hadl MacKinnon Sweeney Breaux Norton Shea Alworth Chargers Opponents		No. 222 121 74 28 28 3 0 1 1 3 482 306	222 1121 5.0 121 469 3.9 74 302 4.1 28 98 3.5 28 91 3.3 3 17 5.7 0 8 — 1 -1 -1.0 1 -5 -5.0 1 -5 -5.0 1 -5 -4.0 482 2083 4.3			Long 59 22 24 17 23 9 8 -1 -5 -1 59	1 6 2 3 0 1 0 0 0 0 0 0 0 0 0 0 0 0 0 0 0 0 0
Receiving Alworth Norton Kocourek Lincoln Lowe Foster Allison MacKinnon Taylor Chargers Opponents		No. 69 34 28 23 17 17 8 6 1 203 207	Yds. 1602 485 363 376 126 199 109 106 13 3379 2472	23 14 13 16 11 13 13 16	/g. 3.2 4.3 3.0 5.3 7.4 1.7 3.6 7.7 3.0 5.6 1.9	85 61 29 66 45 23 44 38 13 85	t 14 2 2 2 t 4 t 1 0 0 0 0 0 0 t 23
Interceptions Whitehead Graham Warren Duncan Degen Westmoreland Faison Redman Allen D. Harris Chargers Opponents		No. 7 5 5 4 2 1 1 1 28 26	Yds. 127 108 43 30 6 28 24 11 0 0 377 451	18 21 28 24 11 ()	7g. 3.1 1.6 3.6 7.5 3.0 3.0 4.0 1.0 0.0 0.0 0.0	Long 35 51 26 26 6 28 24 11 0 0 51	t 1 t 1 0 0 0 0 t 0 t 1 0 0 t 3
Punting Hadl Redman Allison Whitehead Chargers Opponents	No. 38 29 2 1 70 80	Yds. 1544 1145 72 40 2801 3452	Avg. 40.6 39.5 36.0 40.0 40.0 43.2	Net 33.9 37.9 36.0 40.0 35.7 36.9	TB 3 0 0 0 3 0	1-20 0 0 0 0 0	Lg. B 65 0 59 0 40 0 65 0 70 1
Punt Returns Duncan Graham		Ret. 30 5 3	FC 0 0	Yds. 464 36 8	7	7g. 5.5 7.2 2.7	Lg. TD 66t 2 12 0 7 0

Punt Returns Duncan Graham D. Harris Chargers Opponents	30 5 3 38 27	0 0 0 0	464 36 8	7.2 1 2.7 13.4 6	g. ID 66t 2 2 0 7 0 66t 2 60 0
Kickoff Returns Duncan Farr TM Foster Allison Carson TM Lincoln D. Harris Kirner MacKinnon Chargers Opponents	Ret. 26 7 5 4 3 2 1 1 5 50 64	Yds. 612 123 108 80 44 46 15 0 0 1028 1418	Avg. 23.5 17.6 21.6 20.0 14.7 23.0 15.0 0.0 20.6 22.2	Long 39 24 36 24 21 27 15 0 0 39 69	TD 0 0 0 0 0 0 0 0 0 0 0 0 0 0 0 0 0 0 0
Field Goals		0-29	30-39	40-49	50+

Field Goals	1-19	20-29	30-39	40-49	50+
Travenio	10/12	4/6	3/5	1/7	0/1
Chargers	10/12	4/6	3/5	1/7	0/1
Opponents	3/7	5/6	5/10	3/4	0/7
Travenio (32G, 2	5G, 43N) (ON,	. 29G) (41N	v, 19G) (13G,	27N) (22B)	, 15G, 19G)
(40G, 42N, 10G	41N) (20G, 4	+1N, 19G)(49N, 42N) (3	37B)()(37N	N, 9G, 14G)
(26G) (32G, 12G,	32G) (50N, 15	5G)			

TD	TD%	Int.	Int.%	Long	Sack/Lost	Rating
20	.057	21	.060	85t	0/0	71.3
2	.047	4	.093	66t	0/0	60.6
0	.000	0	.000	42	0/0	116.7
0	.000	0	.000	21	0/0	100.7
1	.333	1	.333	34t	0/0	109.7
22	OE7	26	065	QE+	27/276	71 E

(8-5-1 Overall) First AFL West - Sid Gillman Home (4-3); Away (4-2-1); Postseason (0-1)

Date 09/12 09/20 09/20 10/03 10/09 10/18 10/25 11/01 11/26 12/06 12/13 AFI Chai	W/L W L L T W W W W W L L D D D D D D D D D D D D D	27-21 28-33 3-30 17-17 26-17 42-14 20-17 31-17 31-20 28-14 24-27 38-3 6-49 20-21	Opponent Houston Boston at Buffalo at New York (AFL) at Boston Denver at Houston Oakland at Denver at Kansas City Buffalo New York (AFL) Kansas City at Oakland	Att. 22,632 20,568 40,167 47,746 35,095 23,332 21,671 25,557 19,670 19,792 31,860 25,753 26,562 20,124
	mpions	hip Game 7-20	at Buffalo	40,242

12/20 L /20	at burraio	70,272
Team Statistics TOTAL FIRST DOWNS Rushing Passing Penalty Third Down: Made/Att. Third Down Pct. Fourth Down Pct. Fourth Down Pct. TOTAL NET YARDS Avg. Per Game Total Plays Avg. Per Play NET YARDS RUSHING Avg. Per Game Total Rushes NET YARDS PASSING Avg. Per Game Sacked/Yards Lost Gross Yards Attempts/Completions Completion Pct. Had Intercepted PUNTS/AVERAGE NET PUNTING AVG. PENALTIES/YARDS FUMBLES/BALL LOST TOLIC/HODMINS	Chargers 250 85 153 12 0/0 .000 .000 4706 336.1 857 5.5 1564 111.7 390 3142 224.4 22/221 3363 445/224 .503 30 63/39.3 31.1 88/709 30/15	Opponents 244 78 146 20 0/0 000 0/0 000 4040 288.6 921 4.4 1522 108.7 399 2518 179.9 38/408 2926 484/240 30 62/43.0 37.1 55/528 32/14
	30/15 44 14 28 2 30:00	
Score by Quarters Q1	Q2 Q3 Q4	OT PTS.

Chargers Opponents			61 48	116 98	81 52	83 102	0	341 300
Scoring Alworth Lincoln Norton Kocourek Lowe Travenio Agajanian Blair McDougall MacKinnon Faison Hadl Schmidt Chargers Opponents	TD 15 6 6 5 5 0 0 0 2 2 1 1 1 44 36	RU 2 4 0 0 3 0 0 0 2 2 0 1 0 0 1	PA 13 2 6 5 2 0 0 0 0 0 28 22	RT 0 0 0 0 0 0 0 0 0 0 1 0 1 2 4	PAT 0/0 16/17 0/0 0/0 0/0 10/12 8/8 5/6 0/0 0/0 0/0 0/0 0/0 0/0 39/43 32/33	FG 0/0 5/12 0/0 0/0 0/0 2/5 2/4 3/5 0/0 0/0 0/0 0/0 0/0 12/26 14/31	S 0 0 0 0 0 0 0 0 0 0 0 0 0 0 0 0 0 0 0	90 67 36 30 30 16 14 14 12 6 6 6 341 300

2-Pt. Conversions: McDougall, **Chargers 1-1**, Opponents 3-3

Sacks: Chargers 38.0, Opponents 22.0

Rushing Lincoln Lowe MacKinnon Kinderman McDougall Hadl Alworth Robinson Rote Chargers Opponents		No. 155 130 24 24 23 20 3 1 10 390 399	Yds. 632 496 124 111 73 70 60 10 -12 1564 1522	Avg. 4.1 3.8 5.2 4.6 3.2 3.5 20.0 10.0 -1.2 4.0 3.8	50	5 4 Ot 3 3 2 2 0 4 2 0 1 5t 2 0 0 0 0
Receiving Alworth Norton Lincoln Kocourek Lowe MacKinnon Robinson McDougall Kinderman Whitehead Rote Chargers Opponents		No. 61 49 34 33 114 110 110 8 3 1 1 224 240	Yds. 1235 669 302 593 182 177 93 106 21 -4 -11 3363 2926	Avg. 20.2 13.7 8.9 18.0 13.0 17.7 9.3 13.3 7.0 -4.0 -11.0 15.0 12.2	Long 82 58 37 49 41 37 21 24 18 68 68	2t 13 3 6 7 2 9 5 1t 2 7 0 1 0 1 0 2t 28
Interceptions Westmoreland Allen Graham D. Harris Whitehead McNeil Warren Schmidt Faison R. Carpenter Buncom Petrich Duncan Chargers Opponents		No. 6 4 4 4 3 3 2 2 2 1 1 1 1 1 1 1 1 30 30 30	Yds. 51 75 24 82 43 30 28 58 42 29 11 11 3 487 378	8.5 18.8 6.0 27.3 14.3 15.0 14.0 58.0 42.0 29.0 11.0 3.0 16.2	58 42 29 11	6 0 0 0 0 0 0 0 0 0 0 0 0 0 0 0 0 0 0 0
Punting Hadl Whithead Chargers Opponents	No. 62 1 63 62	Yds. 2447 30 2477 2663	Avg. 39.5 30.0 39.3 43.0		TB I-20 5 0 0 5 0 4 0	Lg. B 71 0 30 0 71 0 61 0
Punt Returns Alworth Robinson Duncan Graham Westmoreland Warren Chargers Opponents		Ret. 18 7 4 2 2 1 34 32	FC 0 0 0 0 0 0 8 10	Yds. 189 41 19 24 10 0 283 416	Avg. 10.5 5.9 4.8 12.0 5.0 0.0 8.3 13.0	Lg. TD 43 0 24 0 9 0 17 0 6 0 0 0 43 0 58 1
Kickoff Return Westmoreland Warren Duncan Graham Robinson R. Carpenter Norton Wright Chargers Opponents	ıs	Ret. 18 13 9 7 3 1 1 1 53	Yds. 360 353 318 172 70 15 0 1288 1564	Avg. 20.0 27.2 35.3 24.6 23.3 15.0 0.0 24.3 23.7	91 43 54 54 54 54 54 54 54 54 54 54 54 54 54	6 0 1 0 1 0 1 0 1 0 1 0 1 0 1 0 1 0
Field Goals Lincoln Blair Travenio Agajanian Chargers Opponents Lincoln ()()()(4 40N, 17G, 33 Pisir (23N) (26N)		2/4 2/2 2/2 1/1 7/9 1/1 7B, 40B)(20-29 1/3 0/1 0/1 0/0 1/5 2/9 (()(43B)()(50+ 0/0 0/0 0/0 0/1 0/0 0/1 0/2 5N) ()(24N,

40N, 17G, 33G)
Blair (31N)(26N, 30G, 12G)(12G)()()()()()()()()()()()()()
Travenio ()()()()()(5N, 16G, 17G)()(42N, 21N)()()()()()()
Agajanian ()()()()()()()()(40B, 47N, 32G)(15G)()()()()()

Passing	Att.	Comp.	Yds.	Comp.%	Yds./Att.	TD	TD%	Int.	Int.%	Long	Sack/Lost	Rating
Hadl	274	147	2157	.536	7.87	18	.066	15	.055	7 6 t	11/124	78.7
Rote	163	74	1156	.454	7.09	9	.055	15	.092	82t	11/97	49.5
Lincoln	4	2	61	.500	15.25	1	.250	0	.000	53t	0/0	135.4
Lowe	2	0	0	.000	0.00	0	.000	0	.000	0	0/0	39.6
Alworth	1	1	-11	100.0	-11.00	0	.000	0	.000	-11	0/0	79.2
Kinderman	1	0	0	.000	0.00	0	.000	0	.000	0	0/0	39.6
Chargers	445	224	3363	.503	7.56	28	.063	30	.067	82t	22/221	68.4
Opponents	484	240	2926	.496	6.05	22	.045	30	.062	68t	38/408	57.9

1963 FINAL STATISTICS

(11-3 Ov Home (6										
Date 09/08 09/14 09/29 10/06 10/13 10/20 11/10 11/17 12/01 12/08 12/15 AFL Chai	W/L W W L W W L W W L W W W W W M M M M M	14 11 24 34 24 38 31 51 21 21 21 20 58	4-10 7-13 4-10 4-50 4-50 4-20 3-17 3-34 3-7 7-6 3-13 7-0 7-41 0-14 3-20		Buff Bosi Kan: at D New at K Oak at N at B Hou at C	ton sas City enver y York (AFI ansas City land ew York (A oston uffalo lakland louston	,		Att. 22,344 26,097 22,654 8,428 90,107 90,182 8,336 28,409 231,713 20,249 8,540 31,312	
01/05	W	5.	1-10		Bost	ton			30,127	
Pass Per Per Thin Thin Fou TOTAL N Avc Tot Avc NET YARI Avc Sac Gro Attt Cor Har PUNTS/A NET PUN PENALTIE FUMBLE: TOUCHD Rus Pus	RST DC hing sing lalty d Down rth Dow	n: Man Pct. n: Man	de/At lade/A tt. osst osst	Att.		0, 0, 0, 0, 51,5 368 77 6 220 157,7 39 295 2100 20/18 31,3 357/20 56 60/38 35,7 77/77 16/1	52 22 24 66 60 60 60 60 63 63 7.7 88 88 82 66 60 60 60 60 60 60 60 60 60 60 60 60	Opponents 241 85 135 21 0/0 .000 0/0 .000 4161 297.2 881 4.7 1468 104.9 378 2693 192.4 31/283 2976 472/231 489 29 50/43.7 38.5 69/771 22/17 28 10 17		
Score by 0	Quarters			Q1 81	Q2 128	Q3 85	Q4 105	OT 0	30:00 PTS. 399	
Opponen Scoring Blair Alworth Lowe Lincoln Kocourek B. Jackso MacKinne Robinson Rote Allen D. Harris McDouga Norton Faison Chargers Opponen	n on all	TD 0 11 10 8 5 4 4 2 2 1 1 1 0 0 50 28	RU 0 0 8 5 0 4 0 0 2 0 0 1 0 0 2 10	37 PA 0 11 2 3 5 0 4 2 0 0 0 1 0 28 17	68 RT 0 0 0 0 0 0 1 1 0 0 2 1	PAT 44/47 0/0 0/0 0/0 0/0 0/0 0/0 0/0 0/0 0/0 0/	106 FG 17/28 0/0 0/0 0/0 0/0 0/0 0/0 0/0 0/0 0/0 0/	S 0 0 0 0 0 0 0 0 0 0 0 0 0 0 0 0 0 0 0	255 PTS. 95 66 60 48 32 24 12 6 6 6 6 2 399 255	
2-Pt. Opponen	Conve ts 0-1	rsion	IS:	Faiso	n,	Kocourek,	Cha	argers	2-2,	

Rushing Lowe Lincoln McDougall B. Jackson Rote Hadl Alworth Chargers Opponents		No. 177 128 39 18 24 8 2 396 378	Yds. 1010 826 201 64 62 26 14 2203 1468	Avg 5.7 6.5 5.2 3.6 2.6 3.3 7.0 5.6		ng 66t 76t 22 14t 15 33 21 76t	TD 8 5 1 4 2 0 0 20 10	
Receiving Alworth Lowe Lincoln Kocourek Norton Robinson MacKinnon McDougall B. Jackson Chargers Opponents		No. 61 26 24 23 21 18 11 10 8 202 231	Yds. 1205 191 325 359 281 315 262 115 85 3138 2976	Avg 19.8 7.3 13.5 13.5 13.4 17.5 23.8 11.5 10.6 15.5		ng 85t 31t 39t 35t 36 71t 59t 26 26 85t 73t	TD 11 2 3 5 1 2 4 0 0 28 17	
Interceptions D. Harris Allen Maguire McNeil Mittinger Karas Blair Glick Whitehead Chargers Opponents		No. 8 5 4 4 3 2 1 1 29 24	Yds. 83 37 47 23 26 30 40 13 0 299 357	Avg 10.4 7.4 11.8 5.8 8.7 15.0 40.0 13.0 0.0 10.3		ng 22t 26 38 21 18 30 40 13 0	1 0 0 0 0 0 0 0 0 0 1	
Punting Maguire Hadl Chargers Opponents	No. 58 2 60 50	Yds. 2241 75 2316 2185	Avg. 38.6 37.5 38.6 43.7	Net 35.6 37.5 35.2 38.5	TB I-20 0 0 0 0 0 0 0 0	6 3 6	0 0 8 0 0 0	
Punt Returns Alworth Lincoln D. Harris Chargers Opponents		Ret. 11 7 4 22 22	FC 0 0 0 0	Yds. 120 98 43 261 204	Avg. 10.9 14.0 10.8 11.9 9.3	Lg. 61 47 23 61 28	TD 0 0 0 0 0 0	
Kickoff Return Lincoln Alworth Westmoreland Lowe McDougall D. Harris Robinson B. Jackson Maguire Sweeney Chargers Opponents	15	Ret. 17 10 10 5 3 2 2 1 1 1 52 76	Yds. 439 216 204 132 77 34 27 16 5 18 1168	Avg 25.8 21.6 26.4 25.1 17.1 13.1 16.6 5.0 18.0 22.1	36	ng 444 34 26 41 26 27 20 16 5 18	TD	
Field Goals Blair Chargers Opponents Blair (0N, 0N) (3 (18G) (12N, 48N (17G, 28G, 13G	30N, 3 N) (390	5/15 6 5/15 6 5/19 4 :1G) (34N, 3					0 0 0 36G)	

Sacks: Chargers 31.0, Opponents 20.0

Passing	Att.	Comp.	Yds.	Comp.%	Yds./Att.	TD	TD%	Int.	Int.%	Long	Sack/Lost	Rating
Rote	286	170	2510	.594	8.78	20	.070	17	.059	85t	0/0	86.7
Hadl	64	28	502	.438	7.84	6	.094	6	.094	69t	0/0	63.4
Lowe	4	2	100	.500	25.00	1	.250	1	.250	71t	0/0	95.8
Lincoln	1	0	0	.000	0.00	0	.000	0	.000	0	0/0	39.6
McDougall	1	1	11	100.0	11.00	1	100.0	0	.000	11t	0/0	152.1
Norton	1	1	15	100.0	15.00	0	.000	0	.000	15	0/0	118.8
Chargers	357	202	3138	.566	8.79	28	.078	24	.067	85t	20/188	84.0
Opponents	472	231	2976	.489	6.31	17	.036	29	.061	73t	31/283	55.5

(4-10 Overall) Third AFL West - Sid Gillman Home (3-4); Away (1-6)

Date 09/07 09/16 09/23 09/30 10/07 10/13 10/19 10/28 11/04 11/11 11/25 12/02 12/09	W/L	Score 21-30 40-14 17-42 42-33 38-28 10-35 20-24 3-23 20-23 20-40 27-33 31-21 14-20	Opponent at Denver New York (AFL) Houston at Oakland Dallas (AFL) at Buffalo at Boston at New York (AFL) Denver Buffalo at Houston Oakland Boston	Att. 28,000 22,003 28,061 13,000 23,092 20,074 20,888 21,467 20,827 22,204 28,235 17,874 19,887 19,386
12/09 12/16	VV L L			

12/16	Ĺ	17-26		at Da	illas (AFL)			18,384
Pass Pen Pen Thir Thir Fou Fou TOTAL NE Avg NET YARL Avg Sadc Gro: Atte Con PUNTS/A NET PUN PENALTIE FUMBLES TOUCHD Russ Rett TIME OF I	RST DO hing sing alty d Down the Dov th Dov	n: Made/Att n: Pct. n: Pct. DS Ime By HING Ime ds Lost Some ds Lost Sompletions Ecompletions Ecompletions Expected Evolutions	tt.		11 2 0/ 0/ 00 0/ 00 293 85 4, 167 119, 40 243 173 28/25 268 416/16 40 38. 88/76 24/1 3 1 2 3 3 3 3 3 3 3 3 3 3 3 3 3	7232000063382494926844678483320	4(6	0nents 248 105 120 0,00 0,000 0,000 4518 322,7 880 5,1 1903 135,9 437 2615 186,8 41/311 2926 02/196 55/709 30/13 488 29 38/40.7 36.6 55/709 30/13 488 29 30:00
Score by C Chargers	_{vuarters}	i	Q1 75	Q2 102	Q3 66	Q4 71	OT 0	PTS. 314

Chargers Opponents	_		75 75	102 128	66 81	71 108	0	314 392
Scoring Blair B. Jackson Norton Kocourek Lincoln Alworth McDougall Robinson MacKinnon Braxton Carolan Gibson Hadl Chargers Opponents	TD 0 7 7 4 4 4 3 3 3 2 1 1 1 1 1 1 1 1 1 1 1 1 1 1 1 1	RU 0 5 0 2 0 3 0 0 1 0 0 1 1 1 13	PA 0 2 7 4 1 3 0 3 2 0 0 1 0 0 2 7 2 7 4 2 7 2 0 0 0 0 0 0 0 0 0 0 0 0 0 0 0 0 0	RT 0 0 0 0 0 0 0 0 0 0 0 0 0 0 0 0 2 3	PAT 31/34 0/0 0/0 0/0 0/0 0/0 0/0 0/0 0/0 0/0 0/	FG 17/20 0/0 0/0 0/0 0/0 0/0 0/0 0/0 0/0 0/0	S 0 0 0 0 0 0 0 0 0 0 0 0 0 0 0 0 0 0 0	PTS. 82 42 26 24 18 18 18 12 8 6 6 6 314 392

2-Pt. Conversions: Braxton, Kocourek, **Chargers 2-3**, Opponents 4-4

Sacks: Chargers 41.0, Opponents 28.0

Rushing Lincoln B. Jackson MacKinnon MacKinnon McDougall Hadl Braxton Kemp TM Alworth Coan Robinson Gillett Keckin Wood TM Chargers Opponents		No. 117 106 55 43 40 17 8 1 12 2 1 1 409 437	Yds. 574 411 224 197 139 35 28 17 10 10 8 3 0 1672	Avg. 4.9 3.9 4.1 4.6 3.5 2.1 3.5 17.0 0.8 5.0 4.0 3.0 0.1 4.1 4.4		86t 19 24 24t 18 15 19 17 8 7 5 3 0 86t 52	TD 2 5 0 3 1 1 1 0 0 0 0 0 0 0 0 13 16
Receiving Norton Kocourek Robinson Lincoln B. Jackson Alworth MacKinnon McDougall Braxton Carolan Coan Chargers Opponents		No. 48 39 21 16 13 10 9 4 4 3 1 168 196	Yds. 771 688 391 214 136 226 125 27 17 39 52 2686 2926	Avg. 16.1 17.6 18.6 13.4 10.5 22.6 13.9 13.0 52.0 16.0 14.9		47 45 72t 29 33 67t 32t 10 10 18 52 72t 98t	TD 7 4 3 1 2 3 2 0 0 1 0 23 29
Interceptions Gibson D. Harris Buncom Bethune Blair Karas McNeil Faison Whitehead Maguire Allen Chargers Opponents		No. 8 5 4 3 2 2 1 1 1 29 34	Yds. 85 52 49 6 36 8 36 30 18 13 7 340 508	Avg. 10.6 10.4 12.3 2.0 18.0 4.0 36.0 30.0 18.0 11.7		37t 36 26 4 19 8 36 30 18 13 7 37t 91t	TD 1 0 0 0 0 0 0 0 0 0 0 0 0 0 1 1
Punting Maguire Chargers Opponents	No. 79 79 68	Yds. 3289 3289 2768	Avg. 41.6 41.6 40.7	Net 38.7 38.7 36.6	0 0 0	0 0 0	Lg. B 66 0 66 0 64 0
Punt Returns Lincoln Gibson D. Harris Braxton Chargers Opponents		Ret. 11 10 7 1 29 26	FC 0 0 0 0 0	Yds. 94 89 95 0 278 229	8.5 8.6 13.6 9.0 8.8	5 1 9 2 5 3	7 0 7 0 4 0 0 0
Kickoff Return Robinson Lincoln Bethune McDougall Coan Gibson B. Jackson Klotz TM Chargers Opponents	15	Ret. 32 14 12 3 2 2 1 1 67 56	Yds. 748 398 251 71 31 55 16 15 1585		+ + - - - - - - - - - - - - - - - - - -	57 103t 27 28 28 39 16 15 103t 87t	TD 0 1 0 0 0 0 0 0 0 0 1 1 1
Field Goals Blair Chargers Opponents Blair (42B) (444 (27G, 15G) () (1	i, 3, 300	5/7 5/7 8/16 5)(29G)()(5, 5, 2, 3G,	/6 /6 /4	50+ 0/0 0/0 1/2 N, 43G)

Att.	Comp.	Yds.	Comp.%	Yds./Att.	TD	TD%	Int.	Int.%	Long	Sack/Lost	Rating
260	107	1632	.412	6.28	15	.058	25	.092	72t	0/0	43.3
97	41	655	.423	6.75	4	.041	7	.072	47	0/0	49.1
45	13	292	.289	6.49	2	.044	2	.044	67t	0/0	50.4
9	5	64	.556	7.11	0	.000	1	.111	25	0/0	38.4
5	2	43	.400	8.60	2	.400	0	.000	23t	0/0	110.8
416 402	168 196	1686 2926	.404 .488	6.46 7.28	23 29	.055 .072	34 29	.082 .072	72t 98t	28/252 41/311	47.0 67.0
	260 97 45 9 5 416	260 107 97 41 45 13 9 5 5 2 416 168	260 107 1632 97 41 655 45 13 292 9 5 64 5 2 43 416 168 1686	260 107 1632 .412 97 41 655 .423 45 13 292 .289 9 5 64 .556 5 2 43 .400 416 168 1686 .404	260 107 1632 .412 6.28 97 41 655 .423 6.75 45 13 292 .289 6.49 9 5 64 .556 7.11 5 2 43 .400 8.60 416 168 1686 .404 6.46	260 107 1632 .412 6.28 15 97 41 655 .423 6.75 4 45 13 292 .289 6.49 2 9 5 64 .556 7.11 0 5 2 43 .400 8.60 2 416 168 1686 .404 6.46 23	260 107 1632 .412 6.28 15 .058 97 41 655 .423 6.75 4 .041 45 13 292 .289 6.49 2 .044 9 5 64 .556 7.11 0 .000 5 2 43 .400 8.60 2 .400 416 168 1686 .404 6.46 23 .055	260 107 1632 .412 6.28 15 .058 25 97 41 655 423 6.75 4 .041 7 45 13 292 .289 6.49 2 .044 2 9 5 64 .556 7.11 0 .000 1 5 2 43 400 8.60 2 .400 0 416 168 1686 .404 6.46 23 .055 34	260 107 1632 .412 6.28 15 .058 25 .092 97 41 655 .423 6.75 4 .041 7 .072 45 13 292 .289 6.49 2 .044 2 .044 9 5 64 .556 7.11 0 .000 1 .111 5 2 43 .400 8.60 2 400 0 .000 416 168 1686 .404 6.46 23 .055 34 .082	260 107 1632 .412 6.28 15 .058 25 .092 .72t 97 41 655 .423 6.75 4 .041 7 .072 47 45 13 292 .289 6.49 2 .044 2 .044 67t 9 5 64 .556 7.11 0 .000 1 .111 .25 5 2 43 .400 8.60 2 .400 0 .000 .23t 416 168 1686 .404 6.46 23 .055 34 .082 .72t	260 107 1632 .412 6.28 15 .058 25 .092 72t 0/0 97 41 655 .423 6.75 4 .041 7 .072 47 0/0 45 13 292 .289 6.49 2 .044 2 .044 67t 0/0 9 5 64 .556 7.11 0 .000 1 .111 25 0/0 5 2 43 .400 8.60 2 .400 0 .000 23t 0/0 416 168 1686 .404 6.46 23 .055 34 .082 72t 28/252

(12-2 Overall) First AFL West - Sid Gillman Home (6-1); Away (6-1); Postseason (0-1)										
09/10 W 09/17 W 09/24 W 09/30 W 10/07 W 10/15 W 10/22 W 10/29 W 11/105 W 11/12 W 11/19 W 12/03 L 12/10 L 12/17 L	W 44-0 W 34-24 W 19-11 W 38-27 W 25-10 W 41-10 W 37-0 W 48-13 W 19-16 W 24-14 L 13-33 W 28-10				Opponent at Dallas (AFL) Oakland Houston at Buffalo at Boston at New York (AFL) at Oakland Denver New York (AFL) at Denver Joenver Dallas (AFL) at Houston Buffalo Boston			Att. 24,500 20,216 29,210 20,742 17,748 25,136 12,014 32,584 33,391 7,859 33,788 37,888 37,845 24,486 21,339		
12/24 L		3-10		Hou	ston			29,556		
Team Statistic TOTAL FIRST D' Rushing Passing Penalty Third Dow Fourth Do Fourth Do TOTAL NET YAF Avg. Per C Total Play Avg. Per C Total Rust NET YARDS PAS Avg. Per C Sacked /Ya Gross Yar Attempts, Completic Had Inter- PUNTS/AVERA NET PUNTING / PENALTIES/YAF FUMBLES/BAL TOUCHDOWNS Rushing Passing Returns TIME OF POSSE	OWNS vn: Ma vn Pct. vn: Ma vn Pct. vn: Ma vn Pct. vn: Ma	de/At lade/A tt. ost letion	Att.		8 11 0, 0, 0, 0, 0, 0, 0, 0, 0, 0, 0, 0, 0,	08 81 00 .77 00 00 00 00 2.8 2.1 1.1 1.1 1.1 1.1 1.1 1.1 1.1 1.1 1.1	48	224 79 124 21 0/00 .000 .000 .3726 266.1 927 4.0 1363 97.4 400 2363 168.8 62/373 2736 168.8 62/373 2736 34.1 64/501 33/17 27 7 16 4 30.00		
Score by Quarter Chargers			Q1 80	Q2 150	Q3 80	Q4 86	ОТ 0	PTS. 396		
Opponents Scoring Blair Lowe Kemp Norton Kocourek Laraba Flowers D. Harris Hayes Lincoln Roberson Enis McNeil Scarpitto Allen Hudson Zeman Gibson Chargers Opponents	TD 0 9 6 6 4 3 3 3 3 3 2 2 2 2 1 1 1 0 52 27	RU 0 9 6 0 0 1 3 0 0 0 0 0 0 0 0 0 0 0 0 0 0 0 0	PA 0 0 0 0 6 4 0 0 0 0 0 0 0 0 0 0 0 0 0 17 16	56 RT 0 0 0 0 0 2 0 3 0 1 1 0 11 4	51 PAT 42/47 0/0 0/0 0/0 0/0 0/0 1/2 0/0 0/0 0/0 0/0 0/0 0/0 0/0 0/0 0/0 0	48 FG 13/25 0/0 0/0 0/0 0/0 0/0 0/0 0/0 0/0 0/0 0/	S 0 0 0 0 0 0 0 0 0 0 0 0 0 0 0 0 0 0 0	219 PTS. 81 54 36 36 24 19 18 18 18 12 12 12 6 6 6 2 396 219		

2-Pt. Conversions : Gibson, Chargers 1-2, Opponents 1-1

Sacks: Chargers 42.0, Opponents 28.0

Passing	Att.	Comp.	Yds.	Comp.%	Yds./Att.
Kemp	364	165	2686	.453	7.38
Enis	55	23	365	.418	6.64
Lowe	4	2	70	.500	17.50
Chargers	423	190	3121	.449	7.38
Opponents	485	224	2736	.462	5.64

Rushing Lowe Roberson Flowers Lincoln Kemp Enis Laraba Maguire Chargers Opponents		No. 175 58 51 41 43 16 5 1 390 400	Yds. 767 275 177 150 105 13 5 -11 1481 1363	Avg 4.4 3.1 3.2 0.1 1.1 -11.1 3.1	4 7 5 7 4 8 0 0 8	87t 59t 11 17 23 9 3 -11 87t 74t	TD 9 3 3 0 6 2 1 0 24 7
Receiving Kocourek Norton Lowe Flowers Hayes Lincoln Clark Scarpitto Roberson MacKinnon Chargers Opponents		No. 555 477 177 1166 114 112 111 9 66 3 3 190 224	Yds. 1055 816 103 175 280 208 182 163 81 58 3121 2736	Avg 191 176 20 171 161 181 191 161	2 4 1 9 0 3 5 1 5 3 4	76t 52 32 31 39 91t 33 53t 24 45 91t 87t	TD 4 6 0 0 3 2 0 2 0 17 16
Interceptions McNeil D. Harris Zeman Laraba Allen Gibson Karas Faison Blair Hudson Maguire Whitehead Chargers Opponents		No. 9 7 8 5 5 5 2 2 1 1 49 25	Yds. 349 140 89 151 111 43 21 14 4 5 2 0 929 272	Avg 38.4 20.0 11 30 22 8.4 7 7 2.0 5 2 0 19 10 19 10	8 0 1 2 2 5 0 0 0 0 0 0	Long 76t 56t 21 60t 59t 23 11 8 4 5t 2 0 76t 33	2 3 0 2 1 0 0 0 0 0 1 0 9
Punting Maguire Chargers Opponents	No. 62 62 70	Yds. 2621 2621 2805	Avg. 42.3 42.3 40.1	Net 39.5 39.5 34.1	TB I 0 0 0	-20 () 0 ()	Lg. B 82 1 82 1 64 2
Punt Returns Gibson Lincoln Scarpitto Lowe Zeman Chargers Opponents		Ret. 14 7 4 1 1 27 22	FC 0 0 0 0 0 0 0 0 0 0 0 0 0 0 0 0 0 0 0	Yds. 209 150 47 0 12 418 172	Avg. 14.9 21.4 11.8 0.0 12.0 15.5 7.8	1 5	9 0 7t 1 8 0 0 0 2 0 7t 1
Rickoff Return Roberson Lowe Lincoln Gibson Scarpitto Kemp Blair Ferrante Karas Mix Schmidt Selawski Chargers Opponents	ns	Ret. 11 10 4 3 3 2 1 1 1 1 1 39 65	Yds. 189 240 98 17 50 18 2 0 5 0 5 1 642	Ave 177. 244. 244. 245. 166. 9. 2. 2. 1. 166. 23.	,2 0 5 7 7 0 0 0 0 0 0 0 5 5	32 35 31 9 22 14 2 0 5 0 22 1 35	TD 0 0 0 0 0 0 0 0 0 0 0 0 0 0 0 0 0 0 0
Field Goals Blair Laraba Chargers Opponents Blair (NN 18G		8/20 0/0 8/20 1/14	2 0-29 2/2 0/1 2/3 4/4	30-39 1/1 0/0 1/1 2/2	40- 2/2 0/0 2/ 2 2/2	<u>2</u>) 2	50+ 0/0 0/0 0/0 1/1

Opponents 1/14 4/4 2/2 2/2 1/1
Blair (0N, 18G, 17G, 42N)(23G, 39N, 18N)(0N, 0N, 44G, 14G) (38G, 11G) (10G, 41N, 26N)(20G)()(16G, 13G, 42G) (29N) (40N) (39N, 10G) (20N) ()() Laraba ()()()()()()()()()()()()()()()(27N)()

TD TD% Int. Int.% Long Sack/Lost Rating

Att.	עו	10%	int.	Int.%	Long	Sack/Lost	Kating
7.38	15	.041	22	.060	9Īt	0/0	59.2
5.64	2	.036	3	.055	45	0/0	54.0
7.50	0	.000	0	.000	36	0/0	95.8
7.38	17	.040	25	.059	91t	28/274	59.0
5.64	16	.033	49	.101	87t	42/373	35.5

(10-4 O	verall) Fi	irst AFL V	Vest - Sid Gillma	ın
Home (5-2); Awa	ay (5-2); F	Postseason (0-1)	
_				


Date 09/10 09/18 09/25 10/02 10/08 11/04 11/13 11/20 11/27 12/04 12/18	W/L W L W L W W W W W W W W W W W W W W	21-20 28-38 0-17 24-10 0-35 23-19 45-16 21-7 24-21 3-32 52-28 41-17 41-33 50-43	Opponent Dallas (AFL) at Houston at Dallas (AFL) at Buffalo Boston at Denver at Boston at New York (AFL) Houston Buffalo Oakland at Oakland Denver New York (AFL)	Att. 17,724 20,156 42,000 15,821 18,226 19,141 13,988 19,402 21,805 16,161 15,075 12,061 9,928 11,457
		hip Game 16-24	at Houston	32,183
Team Sta	tistics		Chargers	Opponents

		,
Team Statistics TOTAL FIRST DOWNS Rushing Passing Penalty Third Down: Made/Att. Third Down Pct. Fourth Down: Made/Att. Fourth Down Pct. TOTAL NET YARDS Avg. Per Game Total Plays Avg. Per Flay NET YARDS RUSHING Avg. Per Game Total Rushes NET YARDS PASSING Avg. Per Game Sacked/Vards Lost Gross Yards Attempts/Completions Completion Pct. Had Intercepted PUNTS/AVERAGE NET PUNTING AVG. PENALTIES/YARDS FUMBLES/BALL LOST TOUCHDOWNS Rushing Passing Returns	Chargers 273 106 141 26 0/0 .000 0/0 .000 4713 336.6 878 5.4 1900 135.7 397 2813 200.9 40/364 3177 441/229 .519 29 58/39.7 36.3 70/648 30/16 48 23 21	Opponents 259 97 138 24 0/0 .000 0/0 .000 4258 304.1 915 4.7 1705 121.8 412 2553 182.4 36/298 2851 467/227 .486 28 62/38.6 33.8 59/569 39/17 42 20 21
TIME OF POSSESSION	30:00	30:00
Score by Quarters Q1 Chargers 73	Q2 Q3 Q4 109 64 127	OT PTS. 0 373

Opponents			74	109	87	66	0	336
Scoring Agajanian Lowe Kemp Ferguson R. Anderson Norton Womble Flowers Ford TM D. Harris Kocourek Loudd Maguire Martin TM Nix Chargers Opponents	TD 0 10 8 6 5 5 4 2 2 1 1 1 1 1 1 48 42	RU 0 8 8 4 0 0 0 1 2 0 0 0 0 0 0 0 0 0 0 0 0 0 0 0	PA 0 2 0 2 5 5 4 1 0 0 0 1 0 0 2 2 5 5 4 1 0 0 2 1 0 1 0 1 0 1 0 1 0 1 0 1 0 1 0	RT 0 0 0 0 0 0 0 0 0 0 1 1 0 0 1 4 1 1	PAT 46/47 0/0 0/0 0/0 0/0 0/0 0/0 0/0 0/0 0/0 0/	FG 13/23 0/0 0/0 0/0 0/0 0/0 0/0 0/0 0/0 0/0 0/	\$ 0 0 0 0 0 0 0 0 0 0 0 0 0 0 0 0 0 0 0	PTS. 856 60 48 36 30 30 24 12 66 66 66 67 373

Loudd Maguire Martin TM Nix Chargers Opponents	42 2	0 0 0 0 0 1 0 0 23 21 20 21	1 0 1 4	0/0 0/0 0/0 0/0 46/47 34/38	0/0 0/0 0/0 0/0 13/23 14/28	0 0 0 0 0	6 6 6 373 336		nian (36B)	(45N) (4	5N, 32N) (16G)()(11	8/3 2/5 .G, 26G, 47G) (3! G, 40G) (41G, 37	
2-Pt. Convers	ions: Cha	rgers 0	-0 , Opp	onents 3-	4									
Sacks: Charge	rs 36.0, (Oppone	nts 40.0)										
Passing Kemp Clatterbuck Laraba Lowe Ford TM Waller Chargers Opponents	Att. 406 23 7 3 1 1 441 467	2	np. 111 15 2 1 0 0 229 127	Yds. 3018 112 23 24 0 0 3177 2851	Comp.! .522 .65 .28 .33 .00 .00 .51	0 2 6 3 0 9	Yds./Att. 7.43 4.87 3.29 8.00 0.00 0.00 7.20 6.10	TD 20 1 0 0 0 21 21	TD% .049 .043 .000 .000 .000 .000 .000	Int. 25 1 2 0 0 1 29 28	Int.% .062 .043 .286 .000 .000 100.0 .066 .060	55t 0 0 24 0 0 55t 21	Sack/Lost 0/0 0/0 0/0 0/0 0/0 0/0 0/0 40/364 36/298	Rating 67.1 73.1 1.2 63.2 39.6 0.0 63.8 58.0

Rushing Lowe Ferguson Kemp Ford TM Flowers Martin TM Laraba Clatterbuck Waller Norton Chargers Opponents		No. 136 126 45 20 39 6 3 3 9 1 397 412	Yds. 855 438 238 154 161 23 13 11 5 2 1900 1705	2 2 4 3 0 2 4	79. 3.3 3.5 4.4 7.7 4.1 3.8 4.3 3.7 3.6 2.0 4.8 4.1	8 12 8 0 0 0 0 0 0 3 0 12 20	TD 8 4 8 2 1 0 0 0 2 3 20
Receiving R. Anderson Kocourek Womble Clark Norton Lowe Ferguson Flowers Martin TM Waller Chargers Opponents		No. 444 40 32 27 25 23 21 12 2 3 229	Yds. 614 662 316 431 414 377 168 153 18 24 3177 2851	16 16 16 16 16 12 9 8	5.0 5.6 5.0 5.6 5.4 8.0 2.8	Long 46t 12 26 36 0 6 4t 55t 0 3 55t 21	TD 5 1 2 0 0 5 2 2 1 1 0 0 19 21
Interceptions D. Harris D. Harris Nix McNeil Maguire Loudd Sears Zeman Botchan Garner Laraba Schleicher Chargers Opponents		No. 5 4 3 3 2 2 2 1 1 28 29	Yds. 56 30 47 37 17 73 25 8 2 17 5 317 284	15 12 36 12 4 17	2 7.5 5.7 5.7 5.5 5.5 4.0 0	Long 42t 17t 39 37 12 26 25 8 2 17 5 42t 33	TD 1 1 0 0 0 0 0 0 0 0 0 2 1
Punting Maguire Laraba Chargers Opponents	No. 43 15 58 62	Yds. 1743 558 2301 2393	Avg. 40.5 37.2 39.7 38.6	Net 37.3 33.3 36.3 33.8	TB 0 0 0 0 0	1-20 0 0 0	Lg. B 61 0 0 0 61 0 66 1
Punt Returns D. Harris Sears Garner Ford TM Lowe Chargers Opponents		Ret. 13 9 6 2 1 31 17	FC 0 0 0 0 0 0 0 0 0 0 0 0 0 0 0 0 0 0 0	Yds. 105 101 85 6 0 297 197	11 14 3 C	.1 1 .2 1 .2 3 .0 .0	g. TD 4 0 4 0 66 0 3 0 0 0 66 0
Kickoff Return Lowe Ford TM Norton Sears DeLuca Chargers Opponents	ns	Ret. 28 13 8 8 1 58 70	Yds. 611 294 153 155 0 1213	2 2 1 1 1 2	/g. 1.8 2.6 9.1 9.4 0.0).9	31 0 13 24 0 31 33	TD 0 0 0 0 0 0 0 0 0 0
Field Goals Agajanian Chargers Opponents Agajanian (36B) (33N, 43N) (27)	(45N)	3/12 3/12 6/17 (45N, 32N			G, 470		



HISTORY

Chuck Muncie, a two-time Pro Bowl running back for the Chargers after the 1981 and '82 seasons, passed away on May 14, 2013. During the 1980-84 seasons, Muncie rushed for 3,309 yards and 43 touchdowns, including 19 during the 1981 season.

Photo: Mike Nowak

SERIES RESULTS

All-Ti	me Regular-Season	Record: 399-	394-11	Chicag	o 6, Chargers 5(Denve	r 57, Chargers 48, 1 Ti		
				1970	at Chicago			1960	at Denver		
_	jers 9, Arizona 3 (.7		20.17	1974	at San Diego			1061	at Los Angeles		
1971				1978	at San Diego			1961	at San Diego		
1976	at San Diego at St. Louis			1981	at Chicago			1067	at Denver		
1983 1987	at San Diego			1984 1993	at San Diego at San Diego			1962	at Denver		
1989	at Phoenix			1996	at Chicago			1963	at Denver		
1992	at Phoenix			1999	at San Diego			1303	at San Diego		
1995	at San Diego			2003	at Chicago			1964	at San Diego		
1998	at Arizona			2007	at San Diego				at Denver		
2001	at San Diego	L	17-20	2011	at Chicago			1965	at San Diego		
2002	at Arizona			Chara	_				at Denver		
2006	at San Diego	W	27-20	1968	ers 19, Cincinnati at San Diego		70_12	1966	at San Diego	W	24-1
2010	at San Diego	W	41-10	1900	at Cincinnati				at Denver	L	17-20
Atlan	ta 8, Chargers 1 (.1	11)		1969	at Cincinnati			1967	at Denver		
1973	at San Diego		0-41	1303	at San Diego				at San Diego		
1979	at San Diego			1970	at San Diego			1968	at San Diego		
1988	at Atlanta			1971	at Cincinnati			1000	at Denver		
1991	at San Diego			1973	at San Diego			1969	at Denver		
1994	at Atlanta	L	9-10	1974	at Cincinnati			1070	at San Diego		
1997	at San Diego			1975	at Cincinnati			1970	at San Diego at Denver		
2004	at Atlanta			1977	at San Diego			1971	at Denver		
2008	at San Diego			1978	at San Diego			12/I	at San Diego		
2012	at San Diego	L	3-27	1979	at Cincinnati			1972	at San Diego		
Baltin	nore 5, Chargers 4	(.444)		1980	at Cincinnati			±214	at Denver		
1997	at San Diego		21-17	1981	at San Diego			1973	at Denver		
1998	at San Diego			1002	at Cincinnati***			-	at San Diego		
2000	at Baltimore			1982 1985	at San Diego at Cincinnati			1974	at Denver	L	7-27
2003	at San Diego			1987	at Cincinnati				at San Diego	W	17-0
2006	at Baltimore			1988	at Cincinnati			1975	at San Diego	L	17-27
2007	at San Diego	W	32-14	1990	at San Diego				at Denver		
2009	at San Diego			1992	at San Diego			1976	at Denver	L	0-26
2011	at San Diego			1994	at San Diego				at San Diego		
2012	at San Diego	L	13-16, UT	1996	at San Diego			1977	at San Diego		
Charg	jers 22, Buffalo 12,	2 Ties (.639)		1997	at Cincinnati			1070	at Denver		
1960				1999	at Cincinnati	W	34-7	1978	at Denver		
	at Los Angeles			2001	at San Diego			1979	at Denver		
1961				2002	at Cincinnati			13/3	at San Diego		
1063	at San Diego			2003	at San Diego			1980	at Denver		
1962				2006	at Cincinnati			1300	at San Diego		
1963	at San Diego at San Diego			2009	at San Diego			1981	at Denver		
1903	at Buffalo			2010	at Cincinnati				at San Diego		
1964	at Buffalo			2012	at San Diego	L	13-20	1982	at Denver	W	23-7
1001	at San Diego			Charge	ers 14, Cleveland	8, 1 Tie (.63	80)		at San Diego	W	30-20
	at Buffalo+			1970	at Cleveland			1983	at Denver		
1965	at Buffalo			1972	at San Diego				at San Diego		
	at San Diego			1973	at Cleveland			1984	at San Diego		
	at San Diego+			1974	at San Diego			1005	at Denver		
1966				1976	at Cleveland			1985	at San Diego		
	at Buffalo	T	17-17	1977	at San Diego			1000	at Denver		
1967	at Buffalo	W	37-17	1981 1982	at Cleveland at Cleveland			1986	at San Diego		
1968	at Buffalo			1983	at San Diego			1987	at Denver		
1969	at San Diego			1985	at San Diego			±)U/	at Denver		
1971	at San Diego			1986	at Cleveland			1988	at Denver		
1973	at San Diego			1987	at San Diego				at San Diego		
1976	at Buffalo			1990	at Cleveland			1989	at Denver		
1979	at San Diego at San Diego			1991	at San Diego				at San Diego		
1980	at San Diego at San Diego**			1992	at Cleveland			1990	at San Diego		
1981	at San Diego			1995	at San Diego				at Denver		
1985	at Buffalo			1999	at San Diego			1991	at Denver		
1,000	at San Diego			2001	at Cleveland				at San Diego		
1998	at San Diego			2003	at Cleveland			1992	at Denver		
2000	at Buffalo			2004	at Cleveland			1003	at San Diego		
2001	at San Diego			2006	at San Diego			1993	at Denver		
2002	at Buffalo	L	13-20	2009	at Cleveland			1004	at San Diego		
2005	at San Diego			2012	at Cleveland	_		1994	at Denver		
2006	at Buffalo				6, Chargers 3 (.3			1995	at San Diego		
2008	at Buffalo			1972	at San Diego			زررب	at Denver		
2011	at San Diego	W	37-10	1980	at Dallas			1996	at Denver		
Caroli	ina 4, Chargers 1 (.:	200)		1983	at San Diego				at San Diego		
1997	at San Diego		7-26	1986	at San Diego			1997	at San Diego		
2000	at Carolina	L	22-30	1990	at Dallas			-	at Denver		
2004	at Carolina			1995 2001	at San Diego at Dallas			1998	at Denver		
2008	at San Diego	L	24-26	2001	at San Diego				at San Diego	L	16-3.
2012	at San Diego						/4-/X				

						HISTORY
1999		L17-33	_	ers 3, Jacksonville 2 (.600)	1999	at San DiegoW21-14
2000		W12-6 L7-21	2003	at JacksonvilleL21-2		at Kansas City L
2000		L	2004	at San Diego		at Kansas City
2001		W27-10	2010	at San DiegoW38-1		=
2001		L16-26	2010	at JacksonvilleW38-1		at Kansas CityL17-20
2002		L			2002	
2002		W30-27, OT	_	ers 53, Kansas City 52, 1 Tie (.505)		at Kansas CityL22-24
2003		L	1960	at Los Angeles W		
2003		L8-37	1061	at Dallas	/	at San Diego L 24-28
2004		L13-23	1961			
		W20-17	1007	at San DiegoW24-1	4	at San Diego
2005		L17-20	1962	at San DiegoW32-2		
		L	1002	at Dallas L		at Kansas City L
2006		W35-27	1963	at San DiegoW24-3 at Kansas CityW38-3		
	at San Diego	W	1964	at Kansas City		at San Diego
2007	at Denver	W41-3	1304	at San DiegoL6-4		at San Diego
		W23-3	1965	at San DiegoT10-1		at Kansas CityW24-10
2008		L38-39	1303	at Kansas City L		3
		W52-21	1966	at Kansas City L	4	at Kansas City
2009		L23-34		at San Diego L		3
2010		W32-3	1967		1	at San Diego
2010		W35-14		at Kansas City		,
2011		W33-28	1968	at Kansas City L	7	at San DiegoW31-0
2011		W29-24		at San Diego L	D 2011	at San DiegoW20-17
ר וחר		L13-16, OT	1969	at San DiegoL9-2	7	at Kansas CityL20-23, OT
2012		L24-35		at Kansas City L	/	at Kansas CityW37-20
		L23-30	1970	at Kansas City L		at San Diego
	ers 6, Detroit 4 (.60			at San Diego		ers 14, Miami 14 (.500)
1972		L20-34	1971	at San Diego		9
1977		L		at Kansas City		
1978		L14-31	1972	at San DiegoL14-2		at MiamiL24-41
1981		W28-23	1077	at Kansas City		9
1984		W27-24	1973	at San Diego L		at Miami
1996		W27-21	107/	at Kansas City L		
1999 2003		W20-10 W14-7	1974	at San Diego L		9
2007		W51-14	1975	at San DiegoL10-1		at San DiegoL21-28
2011		L10-38	13/3	at Kansas City		at Miami
			1976	at Kansas CityW30-1		at Miami**
	Bay 9, Chargers 1 (1570	at San DiegoL20-2		at Miami**L13-34
1970		L20-22	1977	at Kansas City W		
1974		L0-34	'	at San Diego L		at San DiegoW50-28
1978 1984		L	1978	at San Diego		at MiamiL28-31
1993		W34-28 L13-20		at Kansas City L	3 1991	at San DiegoW38-30
1996		L10-42	1979	at Kansas City		at Miami**
1999		L		at San DiegoW28		at San Diego
2003		L21-38	1980	at Kansas CityW24		at San Diego**W22-21
2007		L24-31	1001	at San Diego		at San Diego L
2011		L38-45	1981	at Kansas City		at Miami
Chara	ws / Houston 0 /1	000)	1007	at San DiegoW22-2		at San Diego L
_	ers 4, Houston 0 (1.	W24-3	1982			
2002 2004		W27-20	1983	•		
2004		W35-10	1984	at San Diego		3
2010		W29-23	1504	at San DiegoL21-4		at MiamiL10-17 at San DiegoW23-13
			1985	at San DiegoW31-2		3
	ers 17, Indianapolis		1,00	at Kansas City L		ne played at Arizona's Sun Devil Stadium
1970		L14-16	1986	at Kansas CityL41-4	2	
1972		W23-20		at San Diego L 23-2	4 Charg	jers 6, Minnesota 5 (.545)
1976		L21-37	1987	at Kansas City L	U 19/1	at San DiegoW30-14
1981 1982		W43-14 W44-26		at San Diego	1 19/5	at MinnesotaL13-28
1984		W38-10	1988	at Kansas City	1978	at MinnesotaW13-7
1986		W17-3		at San DiegoW24-3	1981	at San Diego L
1987		W16-13	1989	at San DiegoW21	6 1985	at MinnesotaL17-21
130,		L		at Kansas City	3 1993	at MinnesotaW30-17
1988		L0-16	1990	at Kansas City	/ 1999	at MinnesotaL27-35
1989		L6-10		at San Diego L	4 2003	at San DiegoW42-28
1992		W34-14	1991	at San Diego	4 2007	at MinnesotaL17-35
		W26-0		at Kansas CityL17-20, C	2011	at San DiegoW24-17
1993	at Indianapolis	W31-0	1992	at San DiegoL10-2	4	
1995	at Indianapolis	W27-24		at Kansas City L		England 22, Chargers 15, 2 Ties (.410)
		L20-35	1002	at San Diego*W17-		at Los AngelesL0-35 at BostonW45-16
1996		W26-19	1993	at San DiegoL14-1		
1997		W35-19	1994	at Kansas City L		at San DiegoL0-41
1998		L12-17	1334	at Kansas CityW14-1		_
1999		L19-27	1995	at Kansas CityL23-29, C		at San DiegoL14-20
		L31-34, OT	1000	at San DiegoL		_
2004	at Indiananolis	W26-17	1996	at San DiegoW22-1		at BostonW7-6
2004 2005		144			-	
2004	at San Diego	W23-21	1550		4	at San Diego+
2004 2005 2007	at San Diego at Indianapolis** .	W28-24		at Kansas City		at San Diego+W51-10 at San DiegoL28-33
2004 2005	at San Diego at Indianapolis** . at San Diego	W28-24 L20-23	1997		1 1964	
2004 2005 2007	at San Diego at Indianapolis** . at San Diego at San Diego*	W28-24		at Kansas CityW28-3 at Kansas CityL3-3	1 1964 9	at San Diego L 28-33 at Boston

1055	. 5 . 51				/	-1	2003	. 6		24.2
1966	at San Diego			nd 58, Chargers 47			2001	at Oakland		
1067	at Boston		1960	at Los Angeles			2002	at San Diego		
1967	at San Diego			at Oakland (S.F.) .			2002	at Oakland		
	at San Diego		1961	at San Diego				at San Diego		
1968	at Boston			at Oakland (S.F.) .			2003	at Oakland		
1969	at Boston		1962	at Oakland				at San Diego		
	at San Diego			at San Diego	W	31-21	2004	at San Diego		
1970	at Boston	N16-14	1963	at San Diego				at Oakland		
1973	at New England	L14-30		at Oakland	L	27-41	2005	at Oakland		
1975	at San Diego	L	1964	at Oakland	W	31-17		at San Diego	W	34-1
1977	at San Diego	L20-24		at San Diego	L	20-21	2006	at Oakland	W	27-
1978	at New England	L23-28	1965	at Oakland	W	17-6		at San Diego	W	21-1
1979	at New England	L21-27		at San Diego	W	24-14	2007	at San Diego	W	28-1
1983	at New England	L21-37	1966	at Oakland	W	29-20		at Oakland	W	30-1
1994	at New England	L17-23		at San Diego	L	19-41	2008	at Oakland	W	28-1
1996	at San Diego	L	1967	at Oakland	L	10-51		at San Diego	W	34-
1997	at New England	L7-41		at San Diego	L	21-41	2009	at Oakland	W	24-2
2001	at New England		1968	at Oakland				at San Diego		
2002	at San Diego			at San Diego	L	27-34	2010	at Oakland		
2005	at New England		1969	at San Diego				at San Diego		
2006	at San Diego**			at Oakland			2011	_		
2007	at New England		1970	at San Diego				at Oakland		
	at New England***			at Oakland			2012			
2008	at San Diego		1971	at San Diego				at San Diego		
2010	at San Diego		13/1	at Oakland				_		
2011	at New England		1972	at Oakland			_	ers 6, Philadelphia		
	_		1372	at San Diego			1974	at San Diego		
_	ers 7, New Orleans 4 (.6	•	1973	at San Diego			1980	at San Diego		
1973	at San Diego		13/3	at Oakland			1985	at San Diego		
1977	at New Orleans		1974	at San Diego			1986	at Philadelphia		
1979	at New Orleans		13/1	at Oakland			1989	at San Diego		
1988	at San Diego		1975	at San Diego			1995	at Philadelphia		
1991	at San Diego	N24-21	13/3	at Oakland			1998	at San Diego		
1994	at New Orleans		1976	at San Diego			2001	at Philadelphia		
1997	at New Orleans	N20-6	19/0				2005	at Philadelphia	L	17-2
2000	at San Diego	L27-28	1977	at Oakland at Oakland			2009	at San Diego	W	31-2
2004	at San Diego	N43-17	19//				Dittch	urgh 22, Chargers	0 (200)	
2008	at N.O. (at London)	L32-37	1070	at San Diego			1971	at Pittsburgh		17-7
2012	at New Orleans	L24-31	1978	at San Diego			1972	at San Diego		
NVG	iants 5, Chargers 5 (.50	n)	1070	at Oakland			1973	at Pittsburgh		
1971	at New York		1979	at San Diego			1975	at San Diego		
1975	at New York		1000	at Oakland			1976	at Pittsburgh		
1980	at San Diego		1980	at San Diego			1977	at San Diego		
1983	at New York			at Oakland			1977	at San Diego		
1986	at New York		1001	at San Diego*** .						
1989			1981	at Oakland			1980	at San Diego		
	at San Diego		1000	at San Diego			1982	at Pittsburgh*		
1995	at New York		1982	at Los Angeles			1983	at Pittsburgh		
1998	at San Diego		1000	at San Diego			1984	at Pittsburgh		
2005	at San Diego		1983	at San Diego			1985	at San Diego		
2009	at New York	/VZ1-ZU	100/	at Los Angeles			1987	at San Diego		
Charge	ers 20, N.Y. Jets 14, 1 Tie	(.586)	1984	at Los Angeles			1988	at San Diego		
1960	at New York			at San Diego			1989	at Pittsburgh		
	at Los Angeles		1985	at Los Angeles			1990	at Pittsburgh		
1961	at New York	N25-10		at San Diego			1991	at Pittsburgh		
	at San Diego		1986	at Los Angeles			1992	at San Diego		
1962	at San Diego			at San Diego			1993	at Pittsburgh		
	at New York		1987	at Los Angeles			1994	at San Diego		
1963	at San Diego			at San Diego				at Pittsburgh*** .		
	at New York		1988	at Los Angeles			1995	at Pittsburgh		
1964	at New York			at San Diego			1996	at Pittsburgh		
	at San Diego		1989	at Los Angeles			2000	at San Diego		
1965	at New York		1.5	at San Diego			2003	at Pittsburgh		
	at San Diego		1990	at San Diego			2005	at San Diego		
1966	at New York			at Los Angeles			2006	at San Diego		
	at San Diego		1991	at Los Angeles			2008	at Pittsburgh		
1967	at San Diego			at San Diego				at Pittsburgh** .		
1968	at New York		1992	at San Diego			2009	at Pittsburgh		
	at San Diego			at Los Angeles	W	36-14	2012	at Pittsburgh	W	34-2
1969			1993	at Los Angeles	W	30-23	C	C Chausaus / 1	(,00)	
1971		N 34-27					>T I O			10.7
	at San Diego			at San Diego	L	7-12		uis 6, Chargers 4(at Los Angeles		
9/4	at San Diego	N49-21	1994	at Los Angeles	L	7-12 26-24	1970	at Los Angeles	L	
1974 1975	at San Diego	<i>N</i> 49-21 L14-27		at Los Angeles at San Diego	L W L	7-12 26-24 17-24	1970 1975	at Los Angeles at San Diego	L	10-13, 0
1975	at San Diego	N49-21 L14-27 N24-16	1994 1995	at Los Angeles at San Diego at Oakland	W L L	7-12 26-24 17-24 7-17	1970 1975 1979	at Los Angeles at San Diego at Los Angeles		10-13, O 40-1
1975 1983	at San Diego	N	1995	at Los Angeles at San Diego at Oakland at San Diego	L L L	7-12 26-24 17-24 7-17 12-6	1970 1975 1979 1988	at Los Angeles at San Diego at Los Angeles at Los Angeles	L W W	10-13, O 40-1 38-2
1975 1983 1989	at San Diego	N .49-21 L .14-27 N .24-16 L .29-41 L .17-20		at Los Angeles at San Diego at Oakland at San Diego at Oakland	L L L W	7-12 26-24 17-24 7-17 12-6 40-34	1970 1975 1979 1988 1991	at Los Angeles at San Diego at Los Angeles at Los Angeles at Los Angeles	L W W	10-13, 0 40-1 38-2 24-3
1975 1983	at San Diego	N .49-21 L .14-27 N .24-16 L .29-41 L .17-20 N .39-3	1995	at Los Angeles at San Diego at Oakland at San Diego	L L L W	7-12 26-24 17-24 7-17 12-6 40-34	1970 1975 1979 1988 1991 1994	at Los Angeles at San Diego at Los Angeles at Los Angeles at Los Angeles at San Diego	L W W L	10-13, 0 40-1 38-2 24-3 31-1
1975 1983 1989 1990	at San Diego	N .49-21 L .14-27 N .24-16 L .29-41 L .17-20 N .39-3 N .38-17	1995	at Los Angeles at San Diego at Oakland at San Diego at Oakland at San Diego at Oakland		7-12 26-24 17-24 7-17 12-6 40-34 14-23 25-10	1970 1975 1979 1988 1991 1994 2000	at Los Angeles at San Diego at Los Angeles at Los Angeles at Los Angeles at San Diego at St. Louis	L W W L	10-13, C 40-1 38-2 24-3 31-1
1975 1983 1989 1990	at San Diego	N .49-21 L .14-27 N .24-16 L .29-41 L .17-20 N .39-3 N .38-17 L .3-24	1995 1996	at Los Angeles at San Diego at Oakland at San Diego at Oakland at San Diego		7-12 26-24 17-24 7-17 12-6 40-34 14-23 25-10	1970 1975 1979 1988 1991 1994 2000 2002	at Los Angeles at San Diego at Los Angeles at Los Angeles at Los Angeles at San Diego at San Diego at St. Louis at St. Louis	LWWLW	10-13, 0 40-1 38-2 24-3 31-1 31-5
1975 1983 1989 1990 1991 1994	at San Diego at San Diego at New York at San Diego at San Diego at San Diego at San Diego at New York at San Diego at New York at San Diego at New York	W	1995 1996	at Los Angeles at San Diego at Oakland at San Diego at Oakland at San Diego at Oakland	L	7-12 26-24 17-24 7-17 12-6 40-34 14-23 25-10 13-38	1970 1975 1979 1988 1991 1994 2000 2002 2006	at Los Angeles at San Diego at Los Angeles at Los Angeles at Los Angeles at San Diego at St. Louis at St. Louis at San Diego at St. Louis at San Diego at San Diego	LWWL	10-13, O
1975 1983 1989 1990 1991 1994 2002	at San Diego at San Diego at New York at San Diego at New York at San Diego at New York at San Diego at New York at San Diego	N 49-21 L .14-27 N .24-16 L .29-41 L .17-20 N .38-17 L .3-24 N .21-6 L .13-44	1995 1996 1997	at Los Angeles at San Diego at Oakland at San Diego	L		1970 1975 1979 1988 1991 1994 2000 2002 2006 2010	at Los Angeles at San Diego at Los Angeles at Los Angeles at Los Angeles at Los Angeles at San Diego at San Diego at St. Louis at San Diego at St. Louis at San Diego at St. Louis	LWWLWLWL	10-13, O
1975 1983 1989 1990 1991 1994	at San Diego at San Diego at New York at San Diego at New York at San Diego at San Diego at San Diego	N 49-21 L .14-27 N .24-16 L .29-41 L .17-20 N .39-3 N .3-24 L .3-24 L .13-44 L .28-34	1995 1996 1997	at Los Angeles at San Diego at Oakland at San Diego at Oakland at San Diego at Oakland at San Diego at San Diego at Oakland	L		1970 1975 1979 1988 1991 1994 2000 2002 2006 2010 San Fr	at Los Angeles at San Diego at San Diego at San Diego at San Diego at St. Louis at San Diego at St. Louis at San Diego at St. Louis ancisco 7, Charger	L W W L L W L	10-13, 0 40-1 38-2 24-3 31-1 31-5 24-2 38-2
1975 1983 1989 1990 1991 1994 2002 2004	at San Diego at San Diego at New York at San Diego at San Diego at San Diego at San Diego at New York at San Diego at New York at San Diego at New York at New York at San Diego	N	1995 1996 1997 1998	at Los Angeles at San Diego at Oakland at San Diego at San Diego at Oakland at San Diego	L		1970 1975 1979 1988 1991 1994 2000 2002 2006 2010 San Fr 1972	at Los Angeles at San Diego at Los Angeles at Los Angeles at Los Angeles at San Diego at St. Louis at San Diego at St. Louis at San Diego at St. Louis art San Diego at San Francisco	LWW	10-13, C40-138-224-331-131-524-238-2
1975 1983 1989 1990 1991 1994 2002 2004 2005	at San Diego at San Diego at New York at San Diego at San Diego at San Diego at San Diego at New York at San Diego at New York at San Diego at New York at New York at San Diego at San Diego at New York at San Diego at San Diego at San Diego at San Diego at San Diego* at New York	W	1995 1996 1997 1998	at Los Angeles at San Diego at Oakland	L		1970 1975 1979 1988 1991 1994 2000 2002 2006 2010 San Fr 1972 1976	at Los Angeles at San Diego at Los Angeles at Los Angeles at Los Angeles at Los Angeles at San Diego at St. Louis ancisco 7, Charger at San Francisco at San Diego at San Diego at San Diego at San Diego	L	10-13, C
1975 1983 1989 1990 1991 1994 2002 2004 2005 2008	at San Diego at San Diego at New York at San Diego at New York at San Diego at New York at San Diego at New York at San Diego	W	1995 1996 1997 1998 1999	at Los Angeles at San Diego at Oakland at San Diego	L		1970 1975 1979 1988 1991 1994 2000 2002 2006 2010 San Fr 1972 1976 1979	at Los Angeles at San Diego at Los Angeles at Los Angeles at Los Angeles at Los Angeles at San Diego at St. Louis at San Diego at San Diego at St. Louis at San Diego at St. Louis at San Diego	L L W W L W L W L W L W L W L W L W L W L W L W L W L W L W W W W W W W W	10-13, C
1975 1983 1989 1990 1991 1994 2002 2004 2005 2008 2009	at San Diego at San Diego at New York at San Diego at New York at San Diego at New York at San Diego at New York at San Diego at San Diego at San Diego at San Diego at San Diego* at San Diego	W	1995 1996 1997 1998 1999	at Los Angeles at San Diego at Oakland at San Diego at San Diego at San Diego at Oakland	L		1970 1975 1979 1988 1991 1994 2000 2002 2006 2010 San Fr 1972 1976	at Los Angeles at San Diego at Los Angeles at Los Angeles at Los Angeles at Los Angeles at San Diego at St. Louis ancisco 7, Charger at San Francisco at San Diego at San Diego at San Diego at San Diego	L L W W L W L W L W L W L W L W L W L W L W L W L W L W L W W W W W W W W	10-13, C
1975 1983 1989 1990 1991 1994 2002 2004 2005 2008	at San Diego at San Diego at New York at San Diego at New York at San Diego at New York at San Diego at New York at San Diego	W	1995 1996 1997 1998 1999	at Los Angeles at San Diego at Oakland at San Diego at San Diego at San Diego at Oakland	L		1970 1975 1979 1988 1991 1994 2000 2002 2006 2010 San Fr 1972 1976 1979	at Los Angeles at San Diego at Los Angeles at Los Angeles at Los Angeles at Los Angeles at San Diego at St. Louis at San Diego at San Diego at St. Louis at San Diego at St. Louis at San Diego	L L W W L W L W L W L W L W L W L W L W L W L W L W L W L W W W W W W W W	10-13, 0 40-1 38-2 24-3 31-1 31-5 24-2 17-2 17-2 3-3 13-7, 0

					HISTORY
1988	at San Diego L 10-48	1995	at San DiegoW14-10	1965	at San DiegoW31-14
1991	at San Francisco L		at Seattle		at Houston
1994	at San Diego	1996	at San DiegoW29-7	1966	at Houston
	at Miami#L26-49		at Seattle	1967	at San Diego
1997	at San Francisco L	1997	at Seattle		at Houston
2000	at San Diego L		at San Diego	1968	at San DiegoW30-14
2002	at San DiegoW20-17, OT	1998	at San Diego L	1969	at Houston
2006	at San Francisco W		at Seattle	1970	at San Diego
2010	at San Diego	1999	at San Diego	1971	at Houston
Soattl	e 26, Chargers 23 (.469)		at Seattle	1972	at San Diego
1977	at Seattle	2000	at San Diego	1974	at Houston
1978	at Seattle		at Seattle	1975	at Houston
1370	at San DiegoW37-10	2001	at Seattle	1976	at San DiegoW30-27
1979	at Seattle		at San Diego L	1978	at Houston
13/3	at San DiegoW20-10	2002	at San Diego L 28-31, OT	1979	at San Diego** L
1980	at Seattle	2006	at Seattle	1984	at San DiegoW31-14
1300	at San DiegoW21-14	2010	at Seattle	1985	at Houston
1981	at San DiegoW24-10	Charge	ers 8, Tampa Bay 2 (.800)	1986	at San Diego
1301	at SeattleL23-44	1976	at San DiegoW23-0	1987	at HoustonL18-33
1983	at Seattle L	1981	at Tampa Bay	1989	at San DiegoL27-34
1303	at San DiegoW28-21	1987	at Tampa Bay	1990	at San DiegoL7-17
1984	at Seattle	1990	at San DiegoW41-10	1992	at HoustonL0-27
	at San Diego L	1992	at San DiegoW29-14	1993	at San DiegoW18-17
1985	at San Diego L	1993	at Tampa Bay	1998	at TennesseeW13-7
	at Seattle L	1996	at San Diego L	2004	at San DiegoW38-17
1986	at Seattle L	2004	at San DiegoW31-24	2006	at San Diego
	at San Diego L	2008	at Tampa Bay	2007	at Tennessee (OT) W
1987	at Seattle	2012	at Tampa Bay L 24-34	2000	at San Diego*W17-6
1988	at San DiegoW17-6	CI		2009	at TennesseeW42-17
	at Seattle	1960	ers 26, Tennessee 16, 1 Tie (.616) at Houston	2010	at San DiegoW33-25
1989	at San Diego	1900	at Los Angeles	2012	at San DiegoW38-10
	at Seattle		at Houston+L16-24	Washi	ngton 6, Chargers 3 (.333)
1990	at Seattle	1961	at San DiegoW34-24	1973	at Washington L
	at San Diego	1301	at HoustonL13-33	1980	at Washington L
1991	at Seattle		at San Diego+ L	1983	at San Diego L
	at San Diego	1962	at San Diego L	1986	at San Diego L
1992	at San Diego	1302	at HoustonL27-33	1989	at Washington L
	at Seattle	1963	at San DiegoW27-0	1998	at Washington L
1993	at San Diego	1,000	at HoustonW20-14	2001	at San DiegoW30-3
	at Seattle	1964	at San DiegoW27-21	2005	at WashingtonW23-17, OT
1994	at Seattle	1704	at Houston	2009	at San DiegoW23-20
	at San DiegoW35-15		GETTOGSCOTT		

PRESEASON RESULTS

Preseason Record – 126-107-4 (.540)	
2012 (3-1) vs. Green Bay W .21-13 vs. Dallas W .28-20 at Minnesota W .12-10 at San Francisco L .3-35	
2011 (2-2) vs. Seattle. L .17-24 at Dallas. W .20-7 at Arizona W .34-31 vs. San Francisco L .17-20	
2010 (1-3) vs. Chicago W .25-10 vs. Dallas L .14-16 at New Orleans L .21-36 at San Francisco L .14-17	
2009 (2-2) vs. Seattle. L .14-20 at Arizona W .17-6 at Atlanta L .24-27 vs. San Francisco W .26-7	
2008 (3-1) vs. Dallas W .31-17 at St. Louis L .6-7 vs. Seattle W .18-17 at San Francisco W .20-17	
2007 (3-1) vs. Seattle. L .16-24 at St. Louis W .30-13 at Arizona W .33-31 San Francisco W .16-13	
2006 (2-2) vs. Green Bay W 17-3 at Chicago L .3-24	

vs. Seattle	
2005 (2-2) at Green Bay vs. St. Louis at Minnesota vs. San Francisco	. W 36-21 L 16-19
2004 (2-2) vs. Indianapolis. at Arizona Cardinals vs. Seattle at San Francisco	. W 38-13 L 20-26
2003 (2-2) at Seattle vs. Arizona Cardinals at Houston vs. San Francisco.	L10-16 .W19-17
2002 (2-2) vs. Arizona Cardinals vs. Seattle at St. Louis Rams at San Francisco	. W 24-14 . W 31-10
2001 (3-1) vs. San Francisco at Miami. vs. St. Louis Rams at Arizona Cardinals	. W 23-20 (OT) . W 13-10 (OT)
2000 (4-0) at San Francisco. vs. Minnesota. at Atlanta vs. Arizona Cardinals .	. W31-7 . W28-14

1999 (0-5) vs. Denver (Sydney, Aus.) L .17-20 at San Francisco L .24-31 vs. Miami. L .10-13 at St. Louis Rams L .21-24 vs. Kansas City L .27-34
1998 (3-1) vs. San Francisco W .27-21 vs. St. Louis Rams W .41-27 at Indianapolis Colts W .33-3 at Minnesota L .28-42
1997 (3-1) vs. San Francisco W .20-13 vs. Indianapolis Colts W .23-17 at Tennessee Titans W .21-7 at Minnesota L .22-28
1996 (2-3) vs. Pittsburgh (Tokyo, Japan) W
1995 (1-2) vs. Minnesota L .19-23 vs. San Francisco L .6-17 at Houston Oilers Cancelled vs. St. Louis Rams .W .17-9
1994 (1-4) vs. Atlanta in Canton, Ohio. L .17-21 vs. Houston Oilers (San Antonio) L .3-31 vs. N.Y. Giants (Berlin, Germany) L .20-28 vs. San Francisco L .24-30 vs. LA. Rams W .24-6

HISTORY

at San Francisco L 14-30

at Phoenix Cardinals......L....14-35 at New England Patriots.....W....20-10

vs. Dallas Cowboys.....L.....3-20 1988 (1-3) vs. Dallas CowboysW24-21

vs. L.A. RamsL 24-31 1987 (2-2) vs. Dallas CowboysW29-0

1986 (3-1) vs. Dallas CowboysW20-0 at L.A. Rams.....L 17-20 vs. St. Louis Cardinals......W 24-17 1985 (2-2)

vs. Cleveland Browns......WW vs. Dallas CowboysL24-27 at San Francisco.....LL10-25 1984 (2-2)

at L.A. Rams.....L 14-47 1983 (2-2) at L.A. Rams......L20-34

vs. L.A. Rams......W 27-17 1982 (2-2) vs. Chicago......W 28-27 vs. Dallas CowboysL16-26 vs. San FranciscoWW23-9

at L.A. Rams.....L 14-20 1981 (2-2) at San FranciscoW31-28 vs. Buffalo.....L24-30

at Minnesota.....L17-27 vs. San FranciscoL14-17 vs. Atlanta.....WW .17-9 at L.A. Rams.....L 17-34 * Game stopped due to severe weather conditions

with 9:17 left to play. at San Francisco.....L10-13 vs. MinnesotaW19-0 at N.Y. Giants W .7-3 vs. L.A. Rams L .7-50

1978 (2-2)	
at Seattle	L
at L.A. Rams	
vs. N.Y. Jets	L10-23
at N.Y. Giants	
1977 (4-2)	
at Dallas Cowboys	L14-34
vs. San Francisco	W32-13
vs. N.Y. Giants	W29-17
at Oakland	L
at L.A. Rams	W26-25
vs. Seattle	W38-20
1076 (2.2)	

vs. Philadelphia..... vs. N.E. Patriots (Norman, Okla.).........W 26-17 vs. San Francisco (Honolulu).....L 16-17 at Seattle.....L16-17 vs. N.Y. Giants......W 14-13 1975 (1-4-1)

vs. N.Y. Giants.......7-17 vs. MinnesotaT .14-14 (OT) 1974 (2-4)

vs. San FranciscoW20-6 1973 (1-5)

vs. St. Louis CardinalsL13-17 vs. Philadelphia......W 24-17 at L.A. Rams.....L17-30 vs. Minnesota.....L16-24 1972 (4-1-1) at Minnesota.....L13-24

vs. San FranciscoW 17-16

at New Orleans......W16-14 vs. L.A. Rams......W 14-13 vs. N.Y. Jets.....T20-20 1971 (4-2) vs. WashingtonW19-10 at San Francisco.....L17-28 vs. New Orleans......W22-7 at L.A. RamsW20-14 vs. Atlanta......W 21-14

1970 (3-3) vs. Dallas CowboysLL10-20 vs. L.A. RamsL14-16 vs. St. L. Cardinals (Cleveland)W 38-27 at New Orleans.....L14-20 1969 (2-2-1) vs. Baltimore Colts.....L......6-26

vs. Pittsburgh.....L33-36 vs. Denver in San AntonioWW

vs. New Orleans.....WW

1967 (1-4) at Miami.....W20-19 2013 MEDIA GUIDE

1966 (2-2) vs. Miami	L L	7-14 21-31
1965 (3-2) vs. Oakland at Kansas City at Denver vs. Oakland (Portland) vs. Houston Oilers (Little Rock)	W W	31-10 21-6 46-17
1964 (4-1) vs. Denver vs. Houston Oilers (Little Rock) at Kansas City vs. N.Y. Jets in Atlanta vs. Oakland	W W	44-38 26-14 6-34
1963 (4-1) vs. Kansas City vs. Boston Patriots at Denver	W	50-17

∟	Z J - J I
W	21-3
W	13-3
W	17-0
W	31-24
W	33-27
W	14-9
W	27-14
W	46-28
	WWWWW

vs. Oakland	W	35-7
vs. Dallas Texans	W	31-10
1960 (4-0)		
vs. N.Y. Jets in Los Angeles	W	27-7
vs. Houston Oilers (Los Angeles)	W	22-13
vs. Oakland in San Francisco	W	24-17

vs. Deriver in Los Angelesvvvv
Chargers Preseason Record vs.
Az. Cardinals / Phx / St.L
Atlanta
Buffalo0-1
Chicago
Cleveland Browns
Dallas Cowboys
Detroit
Denver
Green Bay
Houston Texans1-0
Indianapolic Colte / Paltimore 7-7

Houston Texans	1-0
ndianapolis Colts / Baltimore	2-2
Kansas City Chiefs / Dallas Texans	5-2
St. Louis Rams / Los Angeles	18-18
Dakland Raiders	7-7
/liami	3-1
Minnesota	. 3-10-1
New England Patriots / Boston	5-2
New Orleans	4-2
New York Giants	5-3
New York Jets	4-2-1
Philadelphia	3-1
Pittsburgh	1-2
San Francisco	20-21
Seattle	4-7
Tennessee Titans / Houston Oilers	7-2
Washington	1-C

QUARTERBACKS RECORDS AS STARTERS

Drew Brees	(.517)	John Hadl59-57-9	(.508)	Mark Malone2-6	(.250)
Postseason	(.000)	Postseason	(.000)	Jim McMahon4-7	(.363)
Virgil Carter0-1	(.000)	Jim Harbaugh	(.353)	Moses Moreno0-2	(.000)
Wayne Clark1-3	(.250)	James Harris5-6	(.454)	Rick Neuheisel2-0	(1.000)
Bobby Clatterbuck1-1	(.500)	Mark Hermann1-6	(.143)	Cliff Olander1-0	(1.000)
Marty Domres4-2	(.666)	Stan Humphries47-29	(.618)	Philip Rivers70-42	(.625)
Jim Everett1-0	(1.000)	Postseason	(.500)	Postseason	(.429)
Tom Flick	(.333)	Mike Kelley1-0	(1.000)	Tobin Rote	(.710)
Doug Flutie	(.364)	Jack Kemp22-6	(.786)	Postseason	(.500)
Dan Fouts85-84-1	(.503)	Postseason	(.000)	Sean Salisbury1-2	(.333)
Postseason	(.428)	Erik Kramer	(.500)	Billy Joe Tolliver8-11	(.421)
Jesse Freitas2-5	(.285)	Babe Laufenberg2-4	(.333)	Johnny Unitas1-3	(.250)
John Friesz6-17	(.261)	Ryan Leaf	(.222)	Mark Vlasic2-1	(.666)
Bob Gagliano0-1	(.000)	Clint Longley1-0	(1.000)	Craig Whelihan2-12	(.143)
Gale Gilbert0-2	(.000)	Ed Luther2-7	(.222)	Dick Wood	(1.000)

STARTING QUARTERBACKS BY YEAR

20	11.2
Philip Rivers)12 '-9 (regular season)
·)11
Philip Rivers 8	
·)10
Philip Rivers	
	009
Philip Rivers13	i-3 (regular season)
C	
	008
Philip Rivers 8	3-8 (regular season)
1	-1 (postseason)
20	007
Philip Rivers11	
	!-1 (postseason)
	006
Philip Rivers14	
C	
	005
Drew Brees 9	
	004
Drew Brees 11	
Brees started Weeks 1-1	
Flutie started Week 16	
20	003
Drew Brees	!-9 (regular season)
Doug Flutie 2 Brees started Weeks 1-8	!-3 (regular season)
Flutie started Weeks 9-1	
	002
Drew Brees 8	
	001
Doug Flutie5-	
_	_
Pyan Loaf 1	900 (rogular coacon)
Jim Harbaugh)-5 (regular season)
Ryan Leaf)-2 (regular season)
Leaf started Weeks 1-2,	4 & 11-16
Harbaugh started Weeks Moreno started Weeks	s 5-9
	999
Jim Harbaugh 6 Erik Kramer 2	1-7 (regular season)
Harbaugh started Week	s 1-3 & 8-16
Kramer started Weeks 4	
	998
Ryan Leaf3	l-6 (regular season)
Craig Whelihan2	!-5 (regular season)
Leaf started Weeks 1-9 Whelihan started Weeks	: 10-16
vviiellilati Starten Weeks	10 TO

Stan Humphries	& 3-9
1996	
Stan Humphries 7-6 Sean Salisbury 1-2 Humphries started Weeks 1-7 Salisbury started Weeks 8-9	(regular season) , 10-13 & 15-16
1995 Stan Humphries 9-6	(regular season)
	(postseason) (regular season)
1994	
Stan Humphries 11-4 2-1 Gale Gilbert 0-1 Humphries started Weeks 1-Gilbert started Week 9	(regular season) (postseason) (regular season) -8 & 10-16
1993	
Stan Humphries 6-4 John Friesz 2-4 Humphries started Weeks 1- Friesz started Weeks 5-10	(regular season) (regular season) ·4 & 11-16
1992	
Stan Humphries 11-4 1-1 Bob Gagliano 0-1 Humphries started Weeks 2- Gagliano started Week 1	(postseason) (regular season)
1991	/ /
John Friesz 4-12	(regular season)
Billy Joe Tolliver. 6-8 Mark Vlasic 0-1 John Friesz 0-1 Tolliver started Weeks 2-15 Vlasic started Week 1 Friesz started Week 16	(regular season) (regular season) (regular season)
1989	
Jim McMahon4-7 Billy Joe Tolliver2-3 McMahon started Weeks 1- Tolliver started Weeks 8 & 1	7 & 9-12
1988	
Babe Laufenberg 2-4 Mark Malone 2-6 Mark Vlasic 2-0 Laufenberg started Weeks 1 Malone started Weeks 7-10 Vlasic started Weeks 11-12	(regular season) (regular season) -6

BY YEAR	
1987 Dan Fouts	(regular season) 9 & 11-14
1986	
Dan Fouts	& 13-16
1985	
Dan Fouts	-15
1984	
Dan Fouts	(regular season) (regular season)
1983 Dan Fouts 5-5 Ed Luther 1-5 Fouts started Weeks 1-7 & 1 Luther started Weeks 8-12 &	(regular season) 3-15
1982 Dan Fouts 6-3	(regular season) (postseason)
1981 Dan Fouts	(regular season) (postseason)
1980 Dan Fouts	(regular season) (postseason)
1979 Dan Fouts	(regular season) (postseason)
Dan Fouts8-6 James Harris1-1 Fouts started Weeks 1-3, 5-: Harris started Weeks 4 & 11	(regular season)
1977	
James Harris	(regular season) (regular season) (regular season)
_	

Starting Quarterbacks by Year, cont.

	19/6	
Dan Fouts	. 5-8	(regular season)
Clint Longley	. 1-0	(regular season)
Fouts started Weeks 3	1-12 &	14
Longley started Week	:13	

	1975	
Dan Fouts	2-7	(regular season)
Jesse Freitas	0-4	(regular season)
Virgil Carter	0-1	(regular season)
Fourts started Weeks	7-5 7-1	9 & 17-13

Freitas started Weeks 6, 10-11 & 14 Carter started Week 1

Freitas started Weeks 12-14

1972	/
John Hadl 4-9-1	(regular season)
1971 John Hadl 6-8	(regular season)
John Hadl	(regular season) .1 & 13-14
1969	
John Hadl	(regular season) & 14
1968 John Hadl 9-5	(regular season)
1967 John Hadl 8-5-1	(regular season)
1966 John Hadl 7-6-1	(regular season)
1965 John Hadl 9-2-3 0-1	(regular season) (postseason)

20 1964	13 MEDIA GUIDE
Tobin Rote2-2-1	(regular season)
John Hadl 6-3 Rote started Weeks 1-5 Hadl started Weeks 6-14	(postseason) (regular season)
1963 Tobin Rote	(regular season) (postseason)
1962 John Hadl.	(regular season) (regular season) (regular season) 4
1961 Jack Kemp	(regular season) (postseason)
Jack Kemp 9-3 0-1 Bobby Clatterbuck 1-1 Kemp started Weeks 1-3 & 6 Clatterbuck started Weeks 4	(postseason) (regular season) 5-14

CHARGERS POSTSEASON RESULTS

10-16 overall (.38	35)						
Date	Opponent	W-L	Score	Date	Opponent	W-L	Score
Jan. 1, 1961+	at Houston	L	16-24	Jan. 10, 1993**	at Miami	L	0-31
Dec. 24, 1961+	Houston	L	3-10	Jan. 8, 1995**	Miami	W	22-21
Jan. 5, 1964+	Boston	W	51-10	Jan. 15, 1995***	at Pittsburgh	W	17-13
Dec. 27, 1964+	at Buffalo	L	7-20	Jan. 29, 1995++	San Francisco	L	26-49
Dec. 26, 1965+	Buffalo	L	0-23	Dec. 31, 1995*	Indianapolis	L	20-35
Dec. 29, 1979*	Houston	L	14-17	Jan. 8, 2005*	New York Jets	L	17-20, OT
Jan. 3, 1981**	Buffalo	W	20-14	Jan. 14, 2007**	New England	L	21-24
Jan. 11, 1981***	Oakland	L	27-34	Jan. 6, 2008*	Tennessee	W	17-6
Jan. 2, 1982**	at Miami	W	41-38, OT	Jan. 13, 2008**	at Indianapolis	W	28-24
Jan. 10, 1982***	at Cincinnati	L	7-27	Jan. 20, 2008***	at New England	L	12-21
Jan. 9, 1983*	at Pittsburgh	W	31-28	Jan. 3, 2009*	Indianapolis	W	23-17, OT
Jan. 16, 1983**	at Miami	L	13-34	Jan. 11, 2009**	at Pittsburgh	L	24-35
Jan. 2, 1993*	Kansas City	W	17-0	Jan. 18, 2010**	New York Jets	L	14-17
	+ AEL Chamni	onchin G	iama * AEC Wild	Card Playoffs ** AEC Div	vicional Playoffe		

POSTSEASON HISTORY

2009 AFC Divisional Playoffs New York Jets 17, San Diego Chargers 14 Sunday, Jan. 17, 2010 - Qualcomm Stadium (San Diego, CA)



Score by Quarters

The No. 5 seed New York Jets upset No. 2 seed Chargers. San Diego's defense opened game with four straight three-and-outs, not allowing Jets first down until 8:11 remained in second quarter. **Stephen Cooper** set up Chargers' first touchdown of game, forcing three-and-out with four-yard tackle for loss on 3rd-and-4. On ensuing drive, **Kris Wilson** caught 13-yard touchdown pass for 7-0 lead. **Antonio Gates** helped set up TD with brilliant one-handed 23-yard reception to 16. Quentin Jammer had solid afternoon, breaking up third-down pass in second quarter to force punt and intercepting another in third quarter. **Paul Oliver** provided pressure and hit on Jets'

> 03 04

Total

quarterback Mark Sanchez on interception and Steve Gregory, in coverage, tipped pass that Jammer picked off. Jacob Hester got his hand on late fourth-quarter punt by Jets, contributing to just 26-yard punt. On ensuing possession, Philip Rivers scored TD on one-yard sneak with 2:20 left. Vincent Jackson, who had game-high 111 yards receiving, set up Rivers TD with 12-yard catch to one on 3rd-and-7

01 02

Ne	w York .	lets Chargers	0 0 3 0 7 0	14 7	-	7	
Tm	Qtr	Time	Play Description (PAT & Drive)			NYJ	SD
SD	2	12:17	Wilson 13 yd pass from Rivers (Kaeding ki	ck) (4-6	9, 1:56)	0	7
NY	J 3	10:45	Feely 46 yd Field Goal (8-32, 4:15)			3	7
NY	J 4	13:35	Keller 2 yd pass from Sanchez (Feely kic	k) (4-16	5, 1:27)	10	7
NY	J 4	7:17	Greene 53 yd run (Feely kick) (4-66, 2:	10)		17	7
SD	4	2:14	Rivers 1 yd run (Kaeding kick) (7-63, 1	22)		17	14
Att	endano	e — 69,4	98				

Team Statistics NY	J SD		NYJ	SD
TOTAL FIRST DOWNS 14	+ 18	Blocked	0	0
Rushing 6		FGs - PATs Blocked	0-0	0-0
Passing 6	5 15	Net Punting Avg.	35.9	43.8
Penalty	2 1	TOTAL RETURN YARDS	96	99
3RD DOWN EFF 6-16-389	4-13-31%	Punt Returns	3-34	3-3
4TH DOWN EFF 1-1-1009	6 0-0-0%	Kickoff Returns	2-45	4-72
TOTAL NET YARDS 262	344	Interception Returns	2-17	1-24
Total Plays 63	3 60	PENALTIES No. and Yds	5-37	10-87
Average / Play 4.2	2 5.7	FUMBLES No. and Lost	0-0	3-0
NET YARDS RUSHING 169	61	TOUCHDOWNS	2	2
Total Plays 39	18	Rushing	1	1
Average / Play 4.3	3.4	Passing	1	1
TFLs - Yards Lost 3-9	9 1-1	EXTRA POINTS	2-2	2-2
NET YARDS PASSING 93	3 283	Kicking	2-2	2-2
Sacked - Yards Lost 1-7	7 2-15	FIELD GOALS	1-1	0-3
Gross Yards 100	298	RED ZONE EFF 1-	L-100%	2-3-67%
ATT-COMP-INT 23-12-1	40-27-2	GOAL TO GO EFF 1-	L-100%	1-1-100%
Avg / Play 3.9	6.7	SAFETIES	0	0
KICKOFFS-In EZ-TB 4-1-0	3-0-0	FINAL SCORE	17	14
PUNTS No. and Avg 8-38.8	6-49.5	TIME OF POSS	31:31	28:29

PUNTS No. and Av	g 8-38.8	6-49.5	TIME OF POSS	31:31	28:29
NEW	YORK JETS		SA	N DIEGO	
Rushing No Greene 23 Jones 14 Cotchery 1 Sanchez 1	Yds Avg 128 5.6 41 2.9 1 1.0 -1 -1.0		RushingNoSproles3Tomlinson12Rivers3	Yds Avg 33 11.0 24 2.0 4 1.3	Lg TD 22 0 5 0 3 1
Passing A C N Sanchez 23 12 1			: Rivers 40 27 2	'ds S-L TD 982-15 1	37 2 76.9
Receiving No Cotchery 3 Keller 3 Edwards 2 Richardson 2 Greene 1 Woodhead 1	Yds Avg 25 8.3 19 6.3 41 20.5 12 6.0 4 4.0 -1 -1.0	Lg TD 15 0 13 1 21 0 8 0 4 0 -1 0	Receiving 8 Gates 8 Jackson 7 Sproles 3 Floyd 3 Tomlinson 3 Hester 1 Wilson 1 Tolbert 1	Yds Avg 93 11.6 111 15.9 30 10.0 0 0.0 15 15.0 13 13.0 6 6.0	
INT No Leonhard 1 Revis 1	Yds Avg 11 11.0 6 6.0	Lg TD 11 0 6 0	INT No Jammer 1	Yds Avg 24.0	Lg TD 24 0
Punting No Yds Weatherford 8 310			Punting No Yds Scifres 6 297		B I20 Lg 0 3 60
Punt Ret No You Cotchery 3 3		Lg TD 25 0		s Avg FC 3 1.5 1 0 0.0 0	Lg TD 3 0 0 0
KO Ret No Smith 2	Yds Avg 45 22.5	Lg TD 36 0	KO Ret No Sproles 2	Yds Avg 44 22.0	Lg TD 27 0

Manumaleuna

Cromartie

2008 AFC Divisional Playoffs Pittsburgh Steelers 35, San Diego Chargers 24 Sunday, Jan. 11, 2009 - Heinz Field (Pittsburgh, PA)



The Chargers' run through AFC Playoffs came to abrupt end in Pitts-burgh as Steelers dealt Chargers 35-24 setback on cold and snowy day in Steel City. Chargers staked out to early lead on long touchdown catch by Vincent Jackson and led or were tied for most of first half. but game's momentum changed right before and right after halftime. Down 10-7, Pittsburgh drove 66 yards for touchdown just before halftime, giving them their first lead of night at 14-10. Steelers got ball first coming out of locker room and drove 77 yards for another score

that extended lead to 21-10. Darren Sproles' 63-yard kickoff return gave ball to Chargers at Pittsburgh's 23-yard line, but Philip Rivers' first-down pass was tipped and intercepted by Steelers. Though replays showed ball appeared to hit ground, play withstood instant replay challenge and Pittsburgh maintained possession. Chargers' defense held and forced punt, but punt inadvertently hit unknowing **Eric Weddle** and Steelers recovered and took over at Chargers' 23. Again Chargers defense would hold, stopping Pittsburgh on downs at one, but with Bolts offense unable to get out of shadow of its own goal line, Steelers got ball again in San Diego territory and 49 yards later, Steelers scored to take 28-10 lead. San Diego managed pair of late touchdowns, including 62-yarder by Sproles, who finished game with 274 all-purpose yards, but Pittsburgh held Bolts at bay and held

on for win.												
Score by Question San Diego C				Q1		Q2 3	Q3		Q4 14	Tota 24		
Pittsburgh S				7		7	7		14	35	5	
Tm Qtr SD 1 PIT 1 SD 2 PIT 2 PIT 4 SD 4 PIT 4 SD 4 Attendance 4	Time 12:59 7:41 1:56 0:40 7:04 12:52 9:09 4:11 1:53 - 63,	Jac Ho Kai Pai Mill Rui Na Pai	kson 41 Ilmes 6: eding 4 ker 3 y er 8 yd p ssell 1 y anee 4 y ker 16	. yd pa 7 yd p 2 yd f d run oass fro yd run yd pass yd rui	ess fro ount r Field ((Reed om Ro or (Ree s from n (Ree	AT & Dr m Rivers eturn (R Goal (7- d kick) (7- ethlisberd d kick) (1- n Rivers (I ed kick) m Rivers	(Kaedi leed ki 20, 3:1 7-66, 2 ger (Ree 2-49, Kaedin (9-73)	ick) 09) 1:16) ed kick 0:49) g kick) , 4:58	(13-77 (10-73	7, 7:56) 3, 3:43)	7 7 10 10 10 10 17 17 24	PIT 0 7 7 14 21 28 28 35 35
Team Statis		/NS	SD		PIT 22	Blo	cked			SD		PIT 0
Rushing			1		12		s - PAT	s Bloc	ked	0-0		0-0
Passing			13		8		t Punti			35.0		38.6
Penalty 3RD DOWN	FFF	F 13	1 -42% (c 1/	2	TOTAL	. RETU nt Retu		RDS	175 3-4		136 2-73
4TH DOWN			0-0%		-0%		koff Re		6	5-171		+-63
TOTAL NET			290		342		ercepti			0-0		1-0
Total Play			50		70	PENAL					7	7-44
Average ,		NIC	5.8		4.9	FUMB			Lost	1-1		0-0
NET YARDS Total Play		NG	15 11		165 42	TOUCH	HUUW Shing	/INS		0		5 3
Average /			1.4		3.9		sing			3		1
TFLs - Ya		st	2-6		3-6		nt Retu	ıms		0		1
NET YARDS			275		177	EXTRA		TS		3-3		5-5
Sacked -		ost	4-33 308		1-4 181	FIELD	king	-		3-3 1-1		5-5 0-0
Gross yar ATT-COMP-I		35.	-21-1		101 17-0	RED Z			1-1-	100%	4-5-8	
Avg / Pla		55	7.1	27.3	6.3	GOAL				100%	2-3-6	
KICKOFFS-Ir			5-0-0		-1-0	FINAL		_		24		35
PUNTS No. a	and Avo	g. 6	-47.2	5-	43.4	TIME	OF POS	S		23:30	3	6:30
		N DIE	GO						rsbuf			
Rushing Sproles	No 11	Yds 15	Avg	Lg 8	TD	Rushi Parker		No 27	Yds 146	Avg 5.4	Lg 27	TD 2
3pi oles	11	13	1.4	0	U	Moore		3	13	4.3	5	0
Passing A	ΙСΥ	ds S-	L TD I	Lg IN	Rt	Holme		2	7	3.5	4	0
Rivers 35	21 3	08 4-3	3 3 6	2t 1	105.4	Russel	I	4	5	1.3	3	1
Danalulaa	N.	V-I-	A	1	TD	Davis	ela.	1	0 -2	0.0	0	0
Receiving Sproles	No 5	Yds 91	Avg 18.2	Lg 62t	TD 1	Leftwi Clark	CII	1	-2 -4	-0.5 -4.0	-4	0
Gates	5	59	11.8	21	Ō							
Chambers	4	72	18.0	25	0	Passir				L TD I	Lg IN 41 0	
Jackson	2	49	24.5	4lt		Roethlist Leftwi		0 17.	0 0-		0 0	
Hester	2	13	6.5	11	0							
Manumaleun Bennett	a l l	14 6	14.0 6.0	14	0	Receiv	/ing	No	Yds	Avg	Lg	TD
Naanee	1	4	4.0	4t		Ward Miller		4	70 37	17.5 12.3	41 18	0
	_		1.0	11	_	Washi	ngton		30	10.0	18	0
INT	No	Yds	Avg	Lg	TD	Davis	3	3	7	2.3	6	0
None						Holme		2	25	12.5	15	0
Punting N	o Yds	Avg	Net T	B 120	Lg	Moore	2	2	12	6.0	9	0
	6 283			0 1		INT Foote		No 1	Yds	Avg 0.0	Lg	TD
Punt Ret N	o Ay	ς Δυ	q FC	Lq	TD		na Ni		-	Net T		-
Sproles					0					42.0		

0

0.0 0 0 0

Yds Avg Lg TD

32.8 63 0

No

5 164 1 7

Berger

Holmes

Moore

KO Ret Russell

Moore

Davis

Punt Ret No

2

4 192 48.0 42.0 1 0 51

73 36.5 1 67t 0 0.0 2 0

No Yds Avg Lg TD 2 33 16.5 19 0

18.0 12.0

Yds Avg FC Lg TD

Roethlisberger 1 25 25.0 25.0 0 1 25

18 12

Weddle

KO Ret

Cromartie

2008 AFC Wild Card Playoffs San Diego Chargers 23, Indianapolis Colts 17 (OT) Saturday, Jan. 3, 2009 - Qualcomm Stadium (San Diego, CA)



Score by Ouarters

The San Diego Chargers' miracle season of 2008 stayed alive as Bolts rallied from 17-14 fourth quarter deficit behind outstanding defensive effort and legs of **Darren Sproles** to defeat Indianapolis Colts, 23-17, in overtime in Saturday night home playoff game at Qualcomm Stadium. After trailing 7-0 and 10-7, Chargers rallied and led 14-10 at half. In third quarter, Colts caught Chargers off-guard while substituting defenders and made them pay with 72yard TD pass from **Peyton Manning** to **Reggie Wayne**. San

03 04

OT Total

Diego's defense settled down though and did not allow Colts any more points. key defensive stand late in fourth quarter, fueled by **Tim Dobbins**' sack of Manning at Colts' one-yard line, allowed offense time for one final drive in regulation.

Philip Rivers drove Bolts to Colts' eight-yard line and Nate Kaeding's field goal from 26 yards out tied game with 31 seconds left. San Diego won coin toss in overtime and Rivers led offense on 11-play, 75-yard march that ended with 22-yard touchdown run by Sproles to win game in overtime. Sproles finished night with 328 all-purpose yards, third-most ever by player in NFL Playoff game. Dobbins' sack that enabled Bolts to begin comeback was first of his career.

01 02

		s Colts Chargers	7 0	3 14	7 0	0	0 6	-	7
Tm	Qtr	Time	Play Description (P.	AT & I	Orive)			IND	SD
IND	1	2:59	Addai 1 yd run (Vina					7	0
SD	2	10:15	Tomlinson 3 yd run (Kaedii	ng kick) (4-4	4, 2:18)		7	7
IND	2	6:46	Vinatieri 43 yd Field	Goal (8-42, 3:29)			10	7
SD	2	0:42	Sproles 9 yd run (Kar	eding	kick) (6-45,	2:19)		10	14
IND	3	8:10	Wayne 72 yd pass fron	n Manr	ning (Vinatieri	kick) (5-9:	L, 1:32)	17	14
SD	4	0:31	Kaeding 26 yd Field	Goal (7-30, 1:17)			17	17
SD	5	8:40	Sproles 22 yd run (1	0-75,	6:20) (10-7	5, 6:20)		17	23
Atter	ndance	— 68 08	7						

Team Statistics IND	SD		IND	SD
TOTAL FIRST DOWNS 17	26	Blocked	0	0
Rushing 5	11	FGs - PATs Blocked	0-0	0-0
Passing 11	12	Net Punting Avg.	31.5	51.7
Penalty 1	3	TOTAL RETURN YARDS	105	178
3RD DOWN EFF 6-15-40%	6-14-43%	Punt Returns	2-6	3-72
4TH DOWN EFF 0-1-0%	1-1-100%	Kickoff Returns	4-63	4-106
TOTAL NET YARDS 366	357	Interception Returns	1-36	0-0
Total Plays 65	73	PENALTIES No. and Yds	9-74	3-40
Average / Play 5.6		FUMBLES No. and Lost	0-0	1-1
NET YARDS RUSHING 64	167	TOUCHDOWNS	2	3
Total Plays 22		Rushing	1	3
Average / Play 2.9		Passing	1	0
TFLs - Yards Lost 1-1	3-5	EXTRA POINTS	2-2	2-2
NET YARDS PASSING 302		Kicking	2-2	2-2
Sacked - Yards Lost 1-8	4-27	FIELD GOALS	1-1	1-1
Gross Yards 310	217		1-100%	2-4-50%
ATT-COMP-INT 42-25-0			1-100%	2-3-67%
Avg / Play 7.0		SAFETIES	. 0	0
KICKOFFS-In EZ-TB 5-3-1	4-0-0	FINAL SCORE	17	23
PUNTS No. and Avg 6-46.8	6-52.7	TIME OF POSS	29:11	37:09

	IND	IANAP	ULIS				SA	N DIE	30		
Rushing	No	Yds	Avg	Lg	TD	Rushing	No	Yds	Avg	Lg	TD
Addai	16	44	2.8	11	1	Sproles	22	105	4.8	22t	2
Rhodes	4	12	3.0	5	0	Tomlinson	5	25	5.0	13	1
Clark	1	9	9.0	9	0	Bennett	4	24	6.0	14	0
Manning	1	-1	-1.0	-1	0	Rivers	2	13	6.5	12	0

CAN DIECO

INDIANADOLIC

 Passing
 A
 C
 Yds
 S-L
 TD
 Lg IN
 Rt
 Passing
 A
 C
 Yds
 S-L
 TD
 Lg IN
 Rt

 Manning
 42
 25
 310
 1-8
 1
 72t
 0
 90.4
 Rivers
 36
 20
 217
 4-27
 0
 30
 1
 619

Receiving	No	Yds	Avg	Lg	TD	Receiving	No	Yds	Avg	Lg	TD
Clark	7	33	4.7	9	0	Gates	8	87	10.9	30	0
Gonzalez	6	97	16.2	36	0	Sproles	5	45	9.0	17	0
Wayne	4	129	32.3	72t	1	Chambers	4	57	14.3	25	0
Addai	4	28	7.0	8	0	Naanee	1	15	15.0	15	0
Harrison	3	20	6.7	9	0	Bennett	1	7	7.0	7	0
Robinson	1	3	3.0	3	0	Hester	1	6	6.0	6	0

INT No Yds Avg Lg TD INT 1 36 36.0 36 0 None No Yds Avg Lg TD Bethea 0 None

 Punting
 No Yds
 Avg
 Net TB I20
 Lg
 Punting
 No Yds
 Avg
 Net TB I20
 Lg

 Smith
 6 281 46.8 31.5
 1
 0 63
 Scifres
 6 316 52.7 51.7
 0
 6 67

 Punt Ret
 No
 Yds
 Avg
 FC
 Lg
 TD
 Punt Ret
 No
 Yds
 Avg
 FC
 Lg
 TD

 Ratliff
 2
 6
 3.0
 2
 4
 0
 Sproles
 3
 72
 24.0
 0
 28
 0
 Avg Lg TD KO Ret 16.7 24 0 Sproles **KO** Ret **No Yds Avg Lg TD** 4 106 26.5 32 0 No Yds Simpson Reid 13 13.0 13 0



2007 AFC Championship Game New England Patriots 21, San Diego Chargers 12 Sunday, Jan. 20, 2008 - Gillette Stadium (Foxborough, MA)



Despite playing with torn ACL in his right knee, **Philip Rivers** started and played entire game. contest was played in subfreezing weather with kickoff temperature of 23 degrees and wind-chill factor of nine degrees. Chargers were doomed by their inability to score touchdowns inside red zone, instead settling for four **Nate Kaeding** field goals. NFL rushing champion **LaDainian Tomlinson**,
who was suffering from strained MCL in his left knee, tried to go, but was unable to complete game. Chargers struck first following

02 06

Tom Brady interception. Chargers were also hurt by turnovers as second-quarter interception thrown by Rivers resulted in TD and 14-6 lead for Pats. Chargers made another run at Patriots in third quarter, intercepting Brady on opening drive. It would lead to one of game's most critical plays. After turnover, Chargers drove to New England's four, but on 3rd-and-1, Michael Turner was tackled for two-yard loss by former Bolt **Junior Seau** and Chargers had to settle for another field goal. New England made Chargers pay three series later as **Wes Welker** caught six-yard pass from Brady and Patriots extended their lead to 21-12. After San Diego punt, New England took ball with 9:13 to play in fourth quarter and killed entire clock, overcoming 2nd-and-18 early in drive. With win, Patriots advanced to Super Bowl XLII to face New

San Diego Chargore		Q2 Q3	Q4	Total
San Diego Chargers New England Patriots	3 0	6 3 14 0	0 7	12 21
Tm Qtr Time Play Descri SD 1 2:55 Kaeding 26 NE 2 13:48 Maroney 1 SD 2 9:14 Kaeding 23 NE 2 3:51 Gaffrey12y SD 2 0:08 Kaeding 40 SD 3 8:36 Kaeding 24	yd Field (yd run (Go yd Field (d pass fron yd Field (yd Field (T & Drive) foal (7-32, 2:12 sstkowski kick) foal (9-65, 4:34 n Brady (Gostkow foal (6-43, 1:38 foal (8-43, 3:56 rady (Gostkowski	(10-65, 4: ·) ski kick) (2-2 i)	SAN NE 3 0 07) 3 7 6 7 24,0:45) 6 14 9 14 12 14
4TH DOWN EFF 0-0-0% TOTAL NET YARDS 311 Total Plays 60 Average / Play 5.2 NET YARDS RUSHING 104 Total Plays 22 Average / Play 4.7 TFLs - Yards Lost 1-2 NET YARDS PASSING 207 Sacked Yards Lost 211 ATT-COMP-INT 37-19-2 Avg / Play 5.4 KICKOFFS-In EZ-TB 5-0-0 PUNTS No. and Avg 5-38.0	NE 25 13 11 1 -13-54% 0-0-0% 347 66 5.3 149 31 4.8 1-1 198 2-11 209 33-22-3 5.7 4-1-0 4-40.0	Blocked FGs - PATs I Net Punting TOTAL RETURI Punt Returr Kickoff Ret Interceptior PENALITIES No. TOUCHDOWN RUShing Passing EXTRA POINTS Kicking FIELD GOALS RED ZONE EFF GOAL TO GO E SAFETIES FINAL SCORE TIME OF POSS	y Avg. N YARDS Its Irms Returns and Yds and Lost S O-FFF O-FFF O-	SD NE 0 0 0 0-0 34.0 36.0 114 99 3-16 0-0 4-84 5-92 3-14 2-7 1-5 2-19 1-0 1-0 0 3 0 1 0 2 0-0 3-3 0-0 3-3 0-0 3-3 4-4 0-0 3-0% 3-4-75% 2-0% 2-3-67% 0 0 12 21 2640 33:20
SAN DIEGO	L. TD		EW ENGL lo Yds	
Rushing No Yds Avg Turner 17 65 3.8	Lg TD			
Sproles 3 34 11.3 Tomlinson 2 5 2.5 Passing A C Yds S-L TD Lg	12 0 26 0 3 0		25 122 1 14 1 8 2 7 2 -2	Avg Lg TD 4.9 20 1 14.0 14 0 8.0 8 0 3.5 4 0 -1.0 -1 0
Sproles 3 34 11.3 Tomlinson 2 5 2.5 Passing A C Yds S-L TD Le Rivers 37 19 211 1-4 0 2	12 0 26 0 3 0 g IN Rt 1 2 46.1	Maroney A Moss Faulk Evans Brady	25 122 1 14 1 8 2 7 2 -2	4.9 20 1 14.0 14 0 8.0 8 0 3.5 4 0 -1.0 -1 0
Sproles 3 34 11.3 Tomlinson 2 5 2.5 Passing A C Yds S-L TD Lg	12 0 26 0 3 0	Maroney A Moss Faulk Evans Brady A Brady 33 2	25 122 1 14 1 8 2 7 2 -2	4.9 20 1 14.0 14 0 8.0 8 0 3.5 4 0 -1.0 -1 0
Sproles Tomlinson 3 34 11.3 Passing Rivers A C Yds S-L TD Li Rivers 37 19 211 1-4 0 2 Receiving No Yds Avg Chambers 7 90 12.9 Jackson 6 93 15.5 Gates 2 17 8.5 Sproles 2 2 2 5 2.5 Turner 1 5 5.0	12	Maroney Zamoney Moss Faulk Evans Brady Passing A Brady 33 2 Receiving Faulk Welker Stallworth Moss	25 122 1 14 1 8 2 7 2 -2 C Yds 5- 2 209 2-1 Solution William Section 18 8 8 2 7 56 2 11 1 18	4.9 20 1 14.0 14 0 8.0 8 0 3.5 4 0 -1.0 -1 0 L TD Lg IN Rt 11 2 18 3 664 Avg Lg TD 10.3 14 0 8.0 12 1 5.5 6 0 18.0 18 0
Sproles Tomlinson 3 34 34 34 34 34 34 34 35 34 35 325 Passing A Rivers A C Yds S-L TD Le TO	12 0 26 0 3 0	Maroney 2 Moss Faulk Evans Brady Passing A Brady 33 2 Receiving Faulk Welker Stallworth Moss Gaffney	25 122 1 14 1 8 2 7 2 -2 C Yds S- 2 209 2- Slo Yds 8 82 7 56 1 11 1 18 1 13 1 12	4.9 20 1 14.0 14 0 8.0 8 0 3.5 4 0 -1.0 -1 0 L TD Lg IN Rt 11 2 18 3 664 Avg Lg TD 10.3 14 0 8.0 12 1 5.5 6 0 18.0 18 0 13.0 13 0 12.0 12t 1
Sproles Tomlinson 3 34 11.3 tomlinson Passing Rivers A C Yds S-L TD Ly Rivers 37 19 211 1 -4 0 2 2 Receiving Chambers 7 90 12.9 Jackson 6 93 15.5 Gates 2 17 8.5 Sproles 2 15 5.0 Turner 1 5 5.0 Tomlinson 1 1 1.0 INT No Yds Avg Florence 1 7 7.0 Cromartie 1 7 7.0	12 0 26 0 3 0 9 IN Rt 1 2 46.1 Lg TD 20 0 21 0 9 0 4 0 0 5 0 1 0 0 Lg TD 7 0 0 0 0	Maroney 2 Moss Faulk Evans Brady 33 2 Receiving Faulk Welker Stallworth Moss Evans Gaffney Maroney Watson	25 122 1 14 1 8 2 7 2 -2 C Yds S- 2 209 2-: lo Yds 8 82 7 56 2 11 1 18 1 18 1 12 1 9	4.9 20 1 14.0 14 0 8.0 8 0 3.5 4 0 -1.0 -1 0 L TD Lg IN Rt 11 2 18 3 66.4 Avg Lg TD 10.3 14 0 8.0 12 1 5.5 6 0 18.0 18 0 13.0 13 0 12.0 12t 1 9.0 9 0
Sproles Tominson 3 34 11.3 tominson Passing Rivers A C Yds S-L TD Lyd Receiving No Vds Avg Chambers 7 90 12.9 Jackson 6 93 15.5 Gates 2 17 8.5 Sproles 2 15 5.0 Turner 1 5 5.0 INT No Yds Avg Florence 1 7 7.0 Cromartie 1 7 7.0 Jammer 1 0 0.0	12 0 26 0 3 0 9 IN Rt 1 2 46.1 Lg TD 20 0 21 0 9 0 4 0 0 5 0 1 0 0 Lg TD 7 0 0 0 0	Maroney A Moss Faulk Evans Brady Passing A Brady Receiving Faulk Welker Stallworth Moss Evans Gaffney Maroney Watson INT Samuel Hobbs Punting No	25 122 1 14 1 14 1 2 7 2 2 -2 C Yds S- 2 2 209 2-1 No Yds 8 82 7 2 11 1 18 1 13 1 13 1 1 9 1 1 8 No Yds 1 10 1 -3	4.9 20 1 14.0 14 0 8.0 8 0 3.5 4 0 -1.0 -1 0 L TD Lg IN Rt 11 2 18 3 664 Avg Lg TD 10.3 14 0 8.0 12 1 5.5 6 0 18.0 18 0 12.0 12t 1 9.0 9 0 8.0 8 0 Avg Lg TD 10.0 10 0 -3.0 -3 0 Net TB 120 Lg
Sproles Tominison 3 34 11.3 tominison 34 5 2.5 Passing A Rivers A C Yds S-L TD Let Valvers Valvers No Zds Vds Avg Receiving Chambers 7 90 12.9 12.9 12.9 Jackson 6 93 15.5 6.5 2.5 15.5 5.0 6.5 2.5 17 8.5 8.5 8.5 5.0 1.0	122 0 26 0 3 0 7 IN Rt 1 2 46.1 Lg TD 20 0 9 0 4 0 5 0 0 1 0 Lg TD 7 0 7 0 0 0 Lg TD 7 0 0 0 Lg TD 7 0 0 0 Lg TD 7	Maroney A Moss Faulk Evans Brady Passing A Brady Receiving Faulk Welker Stallworth Moss Evans Gaffney Maroney Watson INT Samuel Hobbs Punting No	25 122 1 14 1 14 1 7 2 -2 C Yds S- 2 209 2-1 No Yds 8 82 7 56 2 201 1 18 1 13 1 12 1 19 1 8 No Yds 1 10 1 10 1 10 1 10 1 10 1 10 1 10 1 1	4.9 20 1 14.0 14 0 8.0 8 0 3.5 4 0 -1.0 -1 0 L TD Lg IN Rt 11 2 18 3 664 Avg Lg TD 10.3 14 0 8.0 12 1 5.5 6 0 18.0 18 0 12.0 12t 1 9.0 9 0 8.0 8 0 Avg Lg TD 10.3 10 0 12.0 12t 1 9.0 9 0 8.0 8 0 Avg Lg TD 10.0 10 0 -3.0 -3 0 Net TB I20 Lg 36.0 0 1 48 g FC Lg TD 0 1 0 0

2007 AFC Divisional Playoffs San Diego Chargers 28, Indianapolis Colts 24 Sunday, Jan. 13, 2008 - RCA Dome (Indianapolis, IN)



The Chargers advanced to AFC Championship game in New England with 28-24 win in final-ever game at RCA Dome. contest included multiple lead changes that were sparked by handful of reserves who were forced into action after key starters were sidelined with injuries. Down 7-0, Philip Rivers threw interception and Colts drove to Chargers' 17yard line, but **Antonio Cromartie** forced fumble by **Marvin Harrison** to end threat. Chargers capitalized, tying game on touchdown pass from Rivers to Vincent Jackson. Late in second quarter, Cromartie

snagged his second takeaway when slightly overthrown **Peyton Man-ning** pass went off **Reggie Wayne's** fingertips. Cromartie returned interception 89 yards for what appeared to be go-ahead score, but holding call during return brought play back to mid-field and teams went to locker room with Indy up 10-7. Chargers scored on their opening possession of second half and took their first lead at 14-10. Indianapolis then drove to Chargers' four, but rookie safety **Eric Weddle** interceped pass intended for **Kenton Keith**. On last play of third quarter, Rivers tossed his third touchdown pass of day, short screen that **Darren** Sproles took 56 yards to house, but euphoria of 21-17 lead was temporarily dampened as Rivers left game with sprained right knee suffered on play. With Rivers out, **LaDainian Tom-linson** also battling sore knee and Colts retaking lead 24-21, backups **Billy Volek** and **Michael Turner** were called on to carry load. And they delivered with Volek giving Chargers lead one final time on one-yard quarterback sneak with 4:54 remaining. Colts had two late tries to reclaim lead, but Bolts defense buckled down with two stops on downs, including one at Chargers' seven yard line and another that started far down field thanks to 66-yard punt by Mike Scifres as Chargers held on for victory.

San [uarters hargers Colts	Q1 Q2 Q3 Q4 Tota 0 7 14 7 28 7 3 7 7 24	3	
Tm	Qtr	Time	Play Description (PAT & Drive)	SD	IND
IND	1	9:13	Clark 25 yd pass from Manning (Vinatieri kick) (9-76, 5:47)	0	7
SD	2	8:38	Jackson 14 yd pass from Rivers (Kaeding kick) (10-78, 7:16)	7	7
IND	2	5:10	Vinatieri 46 yd Field Goal (8-44, 3:28)	7	10
SD	3	11:33	Chambers 30 yd pass from Rivers (Kaeding kick) (6-83, 3:27)	14	10
IND	3	2:53	Wayne 9 yd pass from Manning (Vinatieri kick) (5-50, 3:02)	14	17
SD	3	0:00	Sproles 56 yd pass from Rivers (Kaeding kick) (5-74, 2:53)	21	17
IND	4	10:07	Gonzalez 55 yd pass from Manning (Vinatieri kick) (3-56, 0:43)	21	24
SD	4	4:50	Volek 1 yd run (Kaeding kick) (8-78, 5:17)	28	24
Atter	ndance	— 56,95	50		

Team Statistics SI) IND	SI	IND
TOTAL FIRST DOWNS 25	9 20	Blocked () 0
Rushing	4 4	FGs - PATs Blocked 0-0	0-0
Passing 2:	l 14	Net Punting Avg. 29.0	43.7
Penalty	4 2	TOTAL RETURN YARDS 47	7 30
3RD DOWN EFF 3-11-279	6-10-60%	Punt Returns 3-46	0-0
4TH DOWN EFF 2-4-509	6 0-0-0%	Kickoff Returns 5-129	4-103
TOTAL NET YARDS 444	5 411	Interception Returns 1-1	. 2-30
Total Plays 66	5 53	PENALTIES No. and Yds 5-54	10-79
Average / Play 6.8	3 7.8	FUMBLES No. and Lost 1-1	. 1-0
NET YARDS RUSHING 44	4 99	TOUCHDOWNS 3	3 4
Total Plays 18	30	Rushing (
Average / Play 2.4	4 3.3	Passing :	3
TFLs - Yards Lost 3-9	9 0-0	EXTRA POINTS 3-3	3 4-4
NET YARDS PASSING 403	2 312	Kicking 3-3	3 4-4
Sacked - Yards Lost 0-0	0-0	FIELD GOALS 1-3	. 0-1
Gross yards passing 40.	2 312	RED ZONE EFF 1-3-33%	2-2-100%
ATT-COMP-INT 48-33-2		GOAL TO GO EFF 1-2-50%	1-1-100%
Avg. / Play 8.4	4 13.6	SAFETIES () 0
KICKOFFS-In EZ-TB 5-5-3	L 5-2-0	FINAL SCORE 24	¥ 28
PUNTS No. and Avg 1-49.	3-59.0	TIME OF POSS 30:21	. 29:39

1 01113 110. 0	iid Avg	, +	15.0	٠.	55.0	IIIVIL OI I O	55		JU.ZI	23.	
	SA	N DIE	GO				INDI	ANAP	OLIS		
Rushing Turner Tomlinson Sproles Rivers	No 17 7 1 2	Yds 71 28 1 0	4.2 4.0 1.0 0.0	19 8 1	TD 0 0 0 0 0	Rushing Addai Keith Manning	No 13 4 1	Yds 43 7 -6	1.8	Lg 10 5 -6	0 0
Volek	3 C V	-l	0.3	lt ~ IN		Passing A Manning 48					
	14 26	54 O-0 48 O-0	3 5	6t 1 27 0	133.2	Receiving Addai	No 9	Yds 67	Avg 7.4	Lg -	TD
Receiving Jackson Chambers Gates Sproles Naanee Tomlinson Davis Manumaleura	No 7 3 2 1 1 1 1 1 1 1 1 1 1 1 1 1 1 1 1 1 1	93 67 28 56 27 20 18	Avg 13.3 22.3 14.0 56.0 27.0 20.0 18.0 3.0	21 30t 23 56t 27 20 18	0	Wayne Clark Gonzalez Harrison Keith Utecht Aromashod Fletcher	7 6 4 2 2 1 u 1	76 95 79 27 23 20 13 2	10.9 15.8 19.8 13.5 11.5 20.0 13.0 2.0	21 25t 55t 17 18 20 13 2	1 1 0 0 0 0
INT Cromartie	No 1	Yds 30	Avg 30.0	Lg 30	TD	INT Hayden	No 1	Yds 1	Avg	Lg 1	TD
Weddle Punting No	l o Yds	O Avg	0.0 Net T	0 B I20	0 Lg	Punting N Smith			Net T I 29.0		
Scifres :	3 177	59.0	43.7	0 0	66	Punt Ret N	lo Yd	s Av	a FC	La	TD
Punt Ret No None	yd:	s Av	g FC	Lg	TD			5 15.			0
KO Ret Sproles	No 4	Yds 99	Avg 24.8	Lg 30	TD 0	KO Ret Rushing	No 5	Yds 129	Avg 25.8	Lg 37	TD

2007 AFC Wild Card Playoffs San Diego Chargers 17, Tennessee Titans 6 Sunday, Jan. 6, 2008 - Qualcomm Stadium (San Diego, CA)



The Chargers won their first playoff game since 1995 on cool day with intermittent rain showers before capacity crowd at Qualcomm Stadium. Bolts overcame slow start and 6-0 deficit at half to rally and outscore Titans 17-0 in third and fourth quarters to win game, 17-6. Chris Chambers and Vincent Jackson became first pair of Chargers to each record more than 100 yards receiving in playoff game since 1983 as Chambers went for 121, while Jackson tallied career-high 114, including touchdown catch that proved to be eventual game winner. **Nate Kaeding** field goal to open third quarter made score 6-3 and after defensive stop, **Philip Rivers** tossed 25-yard TD pass to

Jackson for 10-6 lead. Tennessee drove deep into San Diego territory on their next drive, but **Rob Bironas** pushed 38-yard field goal wide to left and Chargers made them pay. Rivers engineered 12-play, 72-yard drive and LaDainian Tomlinson scored from one yard out on fourth-and-one play to put game away. Chambers 39-yard catch on third-and-10 play set up score. Late in game Tennessee was stymied in its comeback effort by three-and-out and Drayton Florence interception. Titans finished their year 10-7, while Chargers advanced to face Indianapolis in AFC Divisional Playoff round.

Tenne	essee 1	Juarters Titans Chargers	Q1 Q 1 3 0	Q3 Q3 0 0 0 0 0 0 0 0 0	Q4 0 7	Total 6 17)	
Tm	Qtr	Time	Play Description (PAT	& Drive)		Т	EN	SD
TEN	1	9:37	Bironas 30 yd Field Goa	al (13-61, 5	5:23)		3	0
TEN	2	0:00	Bironas 44 yd Field Goa	al (11-39, 3	3:06)		6	0
SD	3	9:41	Kaeding 20 yd Field Go	al (12-86,	5:19)		6	3
SD	3	2:35	Jackson 25 yd pass from	Rivers (Kaed	ding kick) (7-	78, 3:54)	6	10
SD	4	8:45	Tomlinson 1 yd run (Ka	eding kick)	(12-72, 5:3	L8)	6	17
Atten	ıdance	- 65,64)					

Team Statistics	TEN	SD		TEN	SD
TOTAL FIRST DOWN	IS 15	17	Blocked	0	0
Rushing	6	5	FGs - PATs Blocker	0-0	0-0
Passing	9	11	Net Punting Avg.	37.2	37.0
Penalty	0	1	TOTAL RETURN YARD	DAGE 86	62
3RD DOWN EFF	9-16-56%	8-15-53%	Punt Returns	2-15	2-12
4TH DOWN EFF	0-0-0%	1-1-100%	Kickoff Returns	4-71	2-40
TOTAL NET YARDS	248	350	Interception Retur	ns 1-0	1-10
Total Plays	62	63	PENALTIES No. and Y	ds 6-38	5-53
Average / Play	4.0	5.6	FUMBLES No. and Lo	st 1-1	1-0
NET YARDS RUSHIN	G 119	68	TOUCHDOWNS	0	2
Total Plays	30	32	Rushing	0	1
Average / Play	4.0	2.1	Passing	0	1
TFLs - Yards Lost	1-3	5-9	EXTRA POINTS	0-0	2-2
NET YARDS PASSING	129	282	Kicking	0-0	2-2
Sacked - Yards Lo	st 3-9	1-10	FIELD GOALS	2-3	1-2
Gross Yards	138	292	RED ZONE EFF	0-3-0%	1-2-50%
ATT-COMP-INT	29-16-1	30-19-1	GOAL TO GO EFF	0-0-0%	1-1-100%
Avg. / Play	4.0	9.1	SAFETIES	0	0
KICKOFFS-In EZ-TB	2-0-0	4-0-0	FINAL SCORE	6	17
PUNTS No. and Avg	5-39.6	4-40.8	TIME OF POSS	27:41	32:19

PUNTS No. and Av		4-40.8	TIME OF POSS	27:41	32:19
TE	NNESSEE		SA	N DIEGO	
Rushing No White 19	Yds Avg 69 3.6	Lg TD	Rushing No Tomlinson 21	Yds Avg 42 2.0	Lg TD
Hall 3	14 4.7	11 0	Turner 9	28 3.1	11 0
Brown 4	13 3.3 12 6.0	5 0 9 0	Rivers 2	-2 -1.0	-1 0
Young 2 Davis 1	12 6.0 11 11.0	9 0	Passing A C \	/ds S-I TD I	la IN Rt
Henry 1	0.0	0 0	Rivers 30 19 2		39 1 92.6
Passing A C Y	ds S-L TD I	a IN Pt	Receiving No	Yds Ava	La TD
	38 3-9 0 2		Chambers 6	121 20.2	39 0
December No.	V-1- A	L. TD	Jackson 5	114 22.8	34 1
Receiving No	Yds Avg	Lg TD	Tomlinson 3	19 6.3	9 0
Troupe 3	44 14.7	26 0	Manumaleuna 2	18 9.0	9 0
Moulds 3	18 6.0	10 0	Gates 2	15 7.5	16 0
Hartsock 3	16 5.3	6 0	Davis 1	5 5.0	5 0
Ealy 2	17 8.5	9 0			
Davis 2	11 5.5	7 0	INT No	Yds Avg	Lg TD
Gage 1	19 19.0	19 0	Florence 1	10 10.0	10 0
Hall 1	16 16.0	16 0			
White 1	-3 -3.0	-3 0	Punting No Yds	Avg Net T	B 120 Lq
			Scifres 4 163	40.8 37.0	0 2 54
INT No	Yds Avg	Lg TD			
Finnegan 1	0.0	0 0	Punt Ret No Yd		Lg TD
			Sproles 2 1	2 6.0 2	10 0
Punting No Yds					
Hentrich 5 198	39.6 37.2	J U 43	KO Ret No Sproles 2	Yds Avg 40 20.0	Lg TD 22 0
Punt Ret No Yd	s Avg FC	Lg TD	phroiez Z	40 20.0	22 U

Davis

KO Ret

Henry

2 15 7.5 1 8 0

Yds Avg Lg TD

71 17.8 21

2006 AFC Divisional Playoffs New England Patriots 24, San Diego Chargers 21 Sunday, Jan. 14, 2007 - Qualcomm Stadium (San Diego, CA)



Score by Quarters

Attendance - 68.810

The Chargers' record-breaking season came to end in heartbreaking fashion when New England Patriots overcame eight point deficit in fourth quarter to defeat Chargers, 24-21, in AFC Divisional Playoff game before record crowd of 68,810 in San Diego. After sluggish start by both teams, San Diego took 14-3 lead in second quarter on touchdown runs by **LaDainian Tomlinson** and **Michael Turner**, but Bolts defense gave up late score and Patriots trailed only 14-10 at half. New England added field goal in third quarter to climb within point, but Chargers drove 83 yards in nine plays early in fourth and took 21-13 lead when Tomlinson scored from three

Total

yards out. game appeared to be all but over when **Marlon McCree** intercepted **Tom Brady** on following drive, but Patriots' **Troy Brown** stripped McCree during runback and Patriots recovered. Five plays later, **Reche Caldwell** caught four-yard touchdown pass and Pats tied it up on successful two-point conversion. Chargers got ball back with chance to reclaim lead but instead went three-and-out and New England took 24-21 lead on 31-yard field goal with 1:10 left in quarter. Chargers rallied one last time, but **Nate Kaeding's** 54-yard field goal attempt with just few seconds left came up short and Patriots escaped with win.

Q1 Q2

		nd Patrio Chargers	0 14 0 7	21		
Tm	Qtr	Time	Play Description (PAT & Drive)	1	NE	SD
NE	1	0:40	Gostkowski 50 yd Field Goal (9-33, 4:35)		3	0
SD	2	7:19	Tomlinson 2 yd run (Kaeding kick) (9-48, 4:31)		3	7
SD	2	2:04	Turner 6 yd run (Kaeding kick) (4-77, 2:23)		3	14
NE	2	0:08	Gaffney 6 yd pass from Brady (Gostkowski kick) (11-7	2, 1:56)	10	14
NE	3	2:11	Gostkowski 34 yd Field Goal (7-15, 3:09)		13	14
SD	4	8:35	Tomlinson 3 yd run (Kaeding kick) (9-83, 4:44)		13	21
NE	4	4:36	Caldwell 4 yd pass from Brady (Faulk run) (5-32, 1	:40)	21	21
NE	4	1:10	Gostkowski 31 yd Field Goal (8-72, 2:20)		24	21

Team Statistics	NE	SD		NE	SD
TOTAL FIRST DOWN	S 18	21	FGs - PATs Blocke	ed 0-0	0-0
Rushing	3	12	Net Punting Avg.	39.3	36.6
Passing	12	9	TOTAL RETURN YAR	DS 70	152
Penalty	3	0	Punt Returns	1-0	5-34
3RD DOWN EFF	4-17-24%	5-14-36%	Kickoff Returns	4-70	5-91
4TH DOWN EFF	0-1-0%	1-2-50%	Interception Retu	irns 1-0	3-27
TOTAL NET YARDS	327	352	PENALTIES No. and '	Yds 4-45	6-64
Total Plays	74	68	FUMBLES No. and L	ost 2-0	3-3
Average / Play	4.4	5.2	TOUCHDOWNS	2	3
NET YARDS RUSHING	5 51	148	Rushing	0	3
Total Plays	21	33	Passing	2	0
Average / Play	2.4	4.5	EXTRA POINTS	2-2	3-3
TFLs - Yards Lost	3-7	1-7	Kicking	1-1	3-3
NET YARDS PASSING	276	204	Rushing	1-1	0-0
Sacked - Yards Lo	st 2-4	3-26	FIELD GOALS	3-3	0-1
Gross Yards	280	230	RED ZONE EFF	2-4-50%	3-3-100%
ATT-COMP-INT	51-27-3	32-14-1	GOAL TO GO EFF	1-1-100%	2-2-100%
Avg. / Play	5.2	5.8	SAFETIES	0	0
KICKOFFS-In EZ-TB	6-0-0	4-0-0	FINAL SCORE	24	21
PUNTS No. and Avg	7-44.1	7-36.6	TIME OF POSS	29:06	30:54
Blocked	0	0			

NEW ENGLAND	SAN DIEGO
Rushing No Yds Aug Lg TD Faulk 6 25 4.2 7 0 Dillon 8 1.8 2.3 5 0 Maroney 5 5 1.0 5 0 Brady 2 3 1.5 4 0	Rushing No Yds Avg Lg TD Tomlinson 23 123 5.3 15 2 Turner 3 24 8.0 17 1 Neal 3 5 1.7 3 0 Rivers 3 3 1.0 2 0 Parker 1 -7 -7.0 -7 0
Passing A C Yds S-L TD Lg IN Rt Brady 51 27 280 2-4 2 49 3 57.6	Passing Rivers A C Yds S-L TD Lg IN Rt 2303-26 Rt 25.5
Receiving No Yds Avg Lg TD Gaffney 10 103 10.3 17 1 1 1 1 14 49 1 8 1.1 49 1 8 1 2 0 0 6 0 1 3 1	Receiving No Yds Avg Lg TD Gates 6 61 10.2 19 0 Tomlinson 2 64 32.0 58 0 Jackson 2 43 21.5 31 0 Parker 2 42 21.0 21 0 Neal 2 20 10.0 11 0
INT No Yds Avg Lg TD Colvin 1 0 0.0 0 0	INT No Yds Avg Lg TD Florence 1 17.0 17.0 17 0
Punting No Yds Avg Net TB I20 Lg Sauerbrun 7 309 44.1 39.3 0 1 56	Edwards 1 9 9.0 9 0 McCree 1 1 1.0 1 0
Punt RetNoYdsAvgFCLgTDFaulk100.0100	Punting No Yds Avg Net TB I20 Lg Scifres 7 256 36.6 36.6 0 5 51
Brown 0 0 0.0 2 0 0	Punt Ret No Yds Avg FC Lg TD Parker 5 34 6.8 2 13 0
KO Ret No Yds Avg Lg TD Maroney 2 37 18.5 25 0 Hobbs 2 33 16.5 18 0	KO Ret No Yds Avg Lg TD Turner 3 75 25.0 32 0 Cromartie 1 15 15.0 15 0 McKinney 1 1 1.0 1 0

2004 AFC Wild Card Playoffs New York Jets 20, San Diego Chargers 17 (OT)



Score by Quarters

The Chargers' 2004 postseason came to early end as in 20-17 overtime loss to New York Jets in Wild Card Playoff Game at Qualcomm Stadium. sellout crowd of 67,536 braved elements as **Drew Brees** led furious fourth quarter comeback during which Chargers outscored New York 10-0 to send game into overtime. Given new life by roughing-the-passer penalty on what appeared to be San Diego's last play of game, Brees found **Antonio Gates** in end zone for one-yard touchdown pass with 11 seconds left to send game to extra period. It was only second overtime playoff game in team history. Both teams traded possessions in extra period before **Nate Kaeding's** game-

Q1 Q2 Q3 Q4 OT Total

winning attempt from 40 yards sailed wide right, opening door for New York to drive down and kick game winner with five seconds left in overtime. **Keenan McCardell** scored game's first touchdown on 26-yard catch. He was initially ruled out of bounds, but San Diego challenged call and ruling was reversed. It was McCardell's sixth-career touchdown catch in postseason. Brees opened game by completing his first eight passes and on McCardell touchdown drive, he was 5 of 5 for 61 yards and touchdown. He finished night 31 of 42 (.738), setting team playoff record for completion percentage.

Saturday, Jan. 8, 2005 - Qualcomm Stadium (San Diego, CA)

	TOLK . Diego	Chargers	0 7	' (0	1	.7
Tm	Qtr	Time	Play Description (PAT	& Drive)			NYJ	SD
SD	2	9:26	McCardell 26 yd pass from	Brees (Kae	ding kick) (13	3-88, 8:25)	0	7
NYJ	2	2:54	Becht 13 yd pass from Pen	nington (Br	ien kick) (5-3	37, 2:19)	7	7
NYJ	3	10:29	Moss 47 yd pass from Pen	nington (Br	ien kick) (5-7	5, 2:31)	14	7
NYJ	3	1:23	Brien 42 yd field goal (8	-42, 5:31)		17	7
SD	4	10:43	Kaeding 35 yd field goa	1(12-54,	5:40)		17	10
SD	4	0:11	Gates 1 yd pass from Brees	(Kaeding k	ick) (10-80,	4:35)	17	17
NYJ	5	0:05	Brien 28 yd field goal (8	-60, 4:14)		20	17
Atter	ndance	e — 67,53	5					

Team Statistics NY TOTAL FIRST DOWNS 2	0 24	PUNTS - NoAvg	NYJ 5-39.8	SD 5-36.4
	3 11	Blocked	0	0
Passing 1		Net Punting Avg.	33.6	36.4
	3 2	TOTAL RETURN YARD	S 88	96
3RD DOWN EF 5-13-389	% 6-15-40%	Punt Returns	0-0	2-11
4TH DOWN EFF 0-0-09	% 0-0-0%	Kickoff Returns	3-66	5-85
TOTAL NET YARDS 39	6 408	Interception Return	ns 1-22	0-0
Total Plays 6	3 77	PENALTIES No. and Yo	s 8-49	9-75
Average / Play 6.	3 5.3	FUMBLES No. and Los	t 0-0	1-0
NET YARDS RUSHING 12	6 100	TOUCHDOWNS	2	2
Attempts 2	8 33	Rushing	0	0
Average / Play 4.	5 3.0	Passing	2	2
TFLs - Yards Lost 0-	0 3-5	EXTRA POINTS	2-2	2-2
NET YARDS PASSING 27	0 308	FIELD GOALS	2-3	1-2
Sacked - Yards Lost 2-	9 2-11	RED ZONE EFF	1-3-33%	1-2-50%
Gross Yards 27	9 319	GOAL TO GO EFF	0-0-0%	1-1-100%
ATT-COMP-INT 33-23-	0 42-31-1	SAFETIES	0	0
Avg. / Play 7.	7 7.0	FINAL SCORE	20	17
KICKOFFS-In EZ-TB 5-0-	0 4-1-1	TIME OF POSS	35:39	39:16
NEW YORK IF	rs	SANT	IFGO	

	IVLVV	IOKK	JLIJ			JAN DIEGO						
Rushing	No	Yds	Avg	Lg	TD	Rushing	No	Yds	Avg	Lg	TD	
Martin	18	66	3.7	12	0	Tomlinson	26	80	3.1	12	0	
Jordan	7	50	7.1	19	0	Brees	5	17	3.4	7	0	
Pennington	3	10	3.3	6	0	Neal	1	3	3.0	3	0	
						Parker	1	0	0.0	0	0	
Passing I	A CY	'ds S-I	LTDL	.g IN	Rt							
Pennington 3	3 23 2	79 2-9	9 24	7t 01	115.6	Passing A	A C Y	ds S-L	TD I	Lg IN	Rt	
						Brees 42	2 31 3	192-11	2 4	44 11	.01.2	

						Diees 42	2 DT D	TAZ-T	1 Z 4	+4 I.	LUI.Z
Receiving	No	Yds	Avg	Lg	TD						
McCareins	8	87	10.9	21	0	Receiving	No	Yds	Avg	Lg	TD
Moss	4	100	25.0	47t	1	Parker	9	93	10.3	16	0
Martin	4	47	11.8	23	0	Tomlinson	9	53	5.9	10	0
Jordan	3	18	6.0	13	0	Gates	6	89	14.8	44	1
Baker	2	7	3.5	4	0	McCardell	4	50	12.5	26t	1
Becht	1	13	13.0	13t	1	Peelle	3	34	11.3	20	0
Carter	1	7	7.0	7	0						
						INT	No	Yds	Avg	Lg	TD
INT	No	Yds	Avg	Lg	TD	None					
Tongue	1	22	22.0	22	0						

,								Punting	No	Yds	Avg	Net	TB I20	Lg
unting	No	Yds	Avg	Net	TB	120	Lg	Scifres	5	182	36.4	36.4	0 1	42
owin	5	199	39.8	33.6	1	2	47							
								Punt Ret	No	Yds	Av	g F(C Lg	TD
unt Dot	No	Vda		- E	r	۱ ~	TD	Darkor	7	1.1		ė ·	7 1/4	Ω

141033	0	0 0.	0 5	0	0						
						KO Ret	No	Yds	Avg	Lg	TD
KO Ret	No	Yds	Avg	Lg	TD	Dwight	5	85	17.0	25	0
Cotchery	3	66	22.0	25	0						

Pi

1995 AFC Wild Card Playoffs Indianapolis Colts 35, San Diego Chargers 20 Sunday, Dec. 31, 1995 - Jack Murphy Stadium (San Diego, CA)



The Colts came to San Diego for New Year's Eve showdown and knocked defending AFC Champions out of playoffs in Wild Card round with 35-20 win at Jack Murphy Stadium. Chargers outgained Indianapolis in total yardage, 429 to 333, but Colts chalked up 178 yards rushing, including 147 yards and two touchdowns by rookie running back **Zack Crockett**. game was seesaw battle that included six lead changes, however Indianapolis scored two touchdowns in fourth quarter to seal win. Stan Humphries finished day with 292 yards passing and two touch-

IND 2 14-03 Diligar 2 yd pass from Harbaugh IBbard 1-0 1-			пстссь		proved							
San Diego Chargers 3			'S									
Time Qtr Time Play Description PAT & Drive SD 1 928 Carriery 28 yd field goal (9-30, 3:25) 7 3 3 3 3 2 14:03 Dilger 2 yd pass from Harbaugh Blanchard kick (8-27, 345) 7 3 3 5 5 5 4 14 10 5 5 5 5 4 14 10 5 5 5 5 5 4 14 10 10 10 10 10 10			rs									
SD				v Desc		n (P/			_			SD
School 2 5.48 Pupuru 6 yd pass from Humphries (Camey kick) 12-68, 815 7 10								25)				
IND												-
SD 3 4-20 Jefferson 11 yd pass from Humphries 14 17 (Camey kick) (12-90, 6:50)												
IND 3 41 Dawkins 42 yd pass from Harbaugh 17 (Blanchard kick) (7-81, 3:39) 5D 4 11:53 Carrey 30 yd field goal (8-55, 3:48) 21 20 20 20 20 20 20 20			Cro	ckett 3	33 yd ri	un (E	Blanchard ki	ck) (8-8	0, 4:01	.)		
IND 3 41 Dawkins 42 yd pass from Harbaugh 17 (Blanchard kick) (7-81, 3:39) 5D 4 11:53 Carrey 30 yd field goal (8-55, 3:48) 21 20 20 20 20 20 20 20	2D 3	4:20	Jet IC-	Terson	TT Aq	pass	trom Hump	nries			14	Ι/
Blanchard kick (7-81, 3:39) 2 2 2 2 2 2 2 2 2	IND 3	-41									21	17
SD 4 11:53 Carney 30 yd field goal (8-55, 3:48) 20	טאוו	.71						agri			21	±/
IND	SD 4	11:53						48)			21	20
Team Statistics IND SD CONTROL CONT	IND 4	11:28	Cro	ockett 6	56 yd ri	un (E	Blanchard ki	ck) (1-6	6, 0:25	5)	28	20
Team Statistics IND				rbaugh	3 yd n	un (E	Blanchard ki	ck) (6-2	3, 3:3	L)	35	20
TOTAL FIRST DOWNS	Attendand	ce — 61	,182									
Rushing	Team Stat	istics		IND		SD				IND		DN
Passing 9			/NS						g. 5		2-!	
Penalty									DDC			
SAD DOWN EFF 8-13-62% 10-17-59% Kickoff Returns 5-110 6-133 TOTAL NET YARDS 333 429 Interception Returns 4-81 1-0 TOTAL PAPE 5-7 5-8 80 PENALTIES No. and Vds 4-30 4-24 Average Play 5.7 5.4 FUMBLES No. and Lost 2-0 0-0 TOTAL PAPE 2-0 0-0 0-0 0-				-					KUS			
TOTAL NET YARDS			8-13		N-17-5					-110		
Total Plays											U	
Average Play				58							7	+-24
Total Plays	Averag	e / Play		5.7			FUMBLES	No. and		2-0		
Nerroge Play			NG		1					-		
NET YARĎS PASŚING										_		
Sacked - Yards Lost			VIC.									
Secretary Company C												
No												
No	ATT-COMF	P-INT	27-							35		
Rushing	Avg. / F	Play					TIME OF P	OSS		28:51	3.	1:09
Rushing No	KICKOFFS-	-In EZ-TE	3 (6-1-0	5	3-0						
Crockett 13 147 11.3 6ft of Faulk 2 Hayden 18 80 4.4 1.5 0 Faulk 1 16 16.0 16 0 Humphries 4 32 8.0 17 0 Warren 10 5 10.2 2.0 7 1 Fletcher 3 23 7.7 20 0 Passing A C Yds S-L TD Lg IN Harmon 1 -1 -1.0 -1 0 Receiving No Yds Avg Lg TD TD Harmon 10 133 13.3 24 0 Turner 5 6 12.8 21 0 Receiving No Vds Avg Lg TD Warren 4 45 11.3 17 0 Harmon 10 133 13.0 18 0 Dusting Avg Lg TD <		IND	IANAP	OLIS				SA	N DIE	GO		
Faulk 1 16 16.0 16 0 Humphries 4 32 8.0 17 0 Harbaugh 5 10 2.0 7 1 Fletcher 3 23 77 20 0 Warren 10 5 5 5 5 5 0 Means 6 11 1.8 5 0 Harmon 1 1.5 1.0 1 1.0 0 Passing A C Yds S-L TD Lg IN Rt Harbaugh To To To To To To To Harmon 1 1.0 1.0 1.0 1.0 Receiving No Yds Avg Lg TD Turner 5 64 12.8 21 0 0 Warren 4 45 11.3 17 0 0 Dawkins 2 49 24.5 42t 1 Martin 3 39 13.0 18 0 Dawkins 2 49 24.5 42t 1 Martin 3 39 13.0 18 0 Dawkins 2 49 24.5 42t 1 Martin 3 39 13.0 18 0 Diliger 2 9 4.5 7 1 Pupunu 3 26 13.0 13 1 Humphrey 1 -2 -2.0 -2 0 Eletcher 2 42 21.0 26 0 Seay 2 19 9.5 11 0 Dawkins 1 13 13.0 13 0 Seau 1 0 0.0 0 NET No Yds Avg TB LD Lg Belser 2 68 34.0 36 0 INT No Yds Avg Lg TD McElroy 1 0 0.0 0 0 Punting No Yds Avg TB LD Lg Bennett 5 187 37.4 1 2 39 Punt Ret No Yds Avg FC Lg TD Buchanan 2 52 26.0 0 40 KO Ret No Yds Avg Lg TD Bulchanan 2 2 44 22.0 25 0 Warren 2 38 19.0 22 0 Warren 2 38 19.0 22 0	Rushing											
Harbaugh 5 10 2.0 7 1 Fletcher 3 23 7.7 20 0 Warren 10 5 0.5 4 0 Means 6 11 1.8 5 0 Harrhaugh 7 7 7 7 7 7 7 7 7 Harbaugh 7 7 7 7 7 7 7 7 7				エエ.ン		_		TO	OU	4.4		
Warren 10 5 0.5 4 0 Means Harmon 6 11 1.8 5 0 O Passing Harmon 1 -1 -1.0 -1 0 Passing Harmon 1 -1 -1.0 -1 0 Passing Harmon 1 -1 -1.0 -1 0 Receiving Receiving No Vds Avg Lg TD TD Passing Harmon No Vds Lg IN Rt Receiving Warren 5 64 12.8 21 0 Receiving Harmon No Vds Avg Lg TD Warren 4 45 11.3 17 0 Harmon 10 133 13.3 24 0 Dawkins 2 49 24.5 24° 1.1 Martin 3 33 11.0 12 1 Dilger 2 19 4.5 7 1 Pupunu 3 26 13.0 13				16.0	16	0		5 4	32	8.0		-
Passing A C Vds S-L TD Lg N Rt Harbaugh Z 1 5 2 0 2 2 1 8 7 Passing A C Vds S TD Lg N Rt Humphries 4 Z 2 2 2 4 4 5 1 Turner 5 64 12.8 21 0 N Rt Humphries 4 7 2 2 2 4 4 5 1 1 3 1 7 N N Vds Margin	Faulk	1	16				Humphries				17	Ö
Receiving No	Faulk	1 5	16 10	2.0	7	1	Humphries Fletcher	3	23	7.7	17 20	0
Humphries 47 23 292 1-8 2 26 4 475	Faulk Harbaugh Warren	1 5 10	16 10 5	2.0 0.5	7 4	0	Humphries Fletcher Means	3 6	23 11	7.7 1.8	17 20 5	0 0
Turner 5 6 64 12.8 21 0 Receiving No Yds Avg Lg TD Warren 4 45 11.3 17 0 Harmon 10 133 13.3 24 0 Dawkins 2 49 24.5 42t 1 Martin 3 39 13.0 18 0 Crockett 2 10 5.0 6 0 Jefferson 3 33 11.0 12 1 Dilger 2 9 4.5 7 1 Pupunu 3 26 13.0 13 1 Humphrey 1 -2 -2.0 -2 0 Fletcher 2 42 12.0 26 0 Seay 2 19 9.5 11 0 INT No Yds Avg Lg TD Belser 2 68 34.0 36 0 INT No Yds Avg Lg TD Grant 1 13 13.0 13 0 Seau 1 0 0.0 0 0 McElroy 1 0 0.0 0 0 McElroy 1 0 0.0 0 0 Punting No Yds Avg TB 120 Lg Gardocki 5 187 37.4 1 2 39 Punt Ret No Yds Avg TC Lg TD Buchanan 2 52 26 0 0 46 0 KO Ret No Yds Avg Lg TD Buchanan 2 52 26 0 0 46 0 KO Ret No Yds Avg Lg TD Seament 2 13 22.2 28 0 Warren 2 38 19.0 22 0	Faulk Harbaugh Warren Passing	1 5 10	16 10 5 'ds S-	2.0 0.5 L TD	7 4 Lg IN	1 0 Rt	Humphries Fletcher Means Harmon	3 6 1	23 11 -1	7.7 1.8 -1.0	17 20 5 -1	0 0 0
Warren 4 45 11.3 17 0 Harmon 10 133 13.3 24 0 Dawkins 2 49 24.5 42t 1 Martin 3 39 13.0 18 0 Crockett 2 10 5.0 6 0 Jefferson 3 33 11.0 12 1 Diliger 2 9 4.5 7 1 Puppunu 3 26 13.0 13 1 Humphrey 1 -2 -2.0 -2 0 Fletcher 2 42 21.0 26 0 Seay 2 19 9.5 1 0 5 8 7 1 0 1 0	Faulk Harbaugh Warren Passing	1 5 10	16 10 5 'ds S-	2.0 0.5 L TD	7 4 Lg IN	1 0 Rt	Humphries Fletcher Means Harmon	3 6 1 A C Y	23 11 -1 /ds S-	7.7 1.8 -1.0	17 20 5 -1 Lg IN	0 0 0 0
Dawkins	Faulk Harbaugh Warren Passing Harbaugh	1 5 10 A C Y 2716 1	16 10 5 'ds S- 752-2 Yds	2.0 0.5 L TD 0 2.4 Avg	7 4 Lg IN -2t 1 8	1 0 Rt 87.7	Humphries Fletcher Means Harmon Passing Humphries 4	3 6 1 A C Y 7 23 2	23 11 -1 /ds S- 92 1-	7.7 1.8 -1.0 L TD 1 8 2 2	17 20 5 -1 Lg IN	0 0 0 0 0 Rt 47.5
Crockett 2 10 5.0 6 0 Jefferson 3 33 11.0 12 1 Diliger 2 9 4.5 7 1 Pupunu 3 26 13.0 13 1 Humphrey 1 2 2.0 -2 0 Fletcher 2 42 21.0 26 0 INT No Vds Avg Lg TD Belser 2 68 34.0 36 0 INT No Vds Avg Lg TD Belser 1 13 13.0 13 0 Seau 1 0 <td< td=""><td>Faulk Harbaugh Warren Passing Harbaugh Receiving Turner</td><td>1 5 10 A C Y 2716 1 No 5</td><td>16 10 5 'ds S-' 752-2 Yds 64</td><td>2.0 0.5 L TD 0 2.4 Avg 12.8</td><td>7 4 Lg IN 2t 1 8 Lg 21</td><td>1 0 Rt 87.7 TD 0</td><td>Humphries Fletcher Means Harmon Passing Humphries 4</td><td>3 6 1 A C Y 7 23 2 No</td><td>23 11 -1 /ds S- 92 1- Yds</td><td>7.7 1.8 -1.0 L TD 1 8 2 2</td><td>17 20 5 -1 Lg IN 26 4</td><td>0 0 0 0 0 Rt 47.5</td></td<>	Faulk Harbaugh Warren Passing Harbaugh Receiving Turner	1 5 10 A C Y 2716 1 No 5	16 10 5 'ds S- ' 752-2 Yds 64	2.0 0.5 L TD 0 2.4 Avg 12.8	7 4 Lg IN 2t 1 8 Lg 21	1 0 Rt 87.7 TD 0	Humphries Fletcher Means Harmon Passing Humphries 4	3 6 1 A C Y 7 23 2 No	23 11 -1 /ds S- 92 1- Yds	7.7 1.8 -1.0 L TD 1 8 2 2	17 20 5 -1 Lg IN 26 4	0 0 0 0 0 Rt 47.5
Dilger 2 9 4.5 7 1 Pupunu 3 26 13.0 13 1 Humphrey 1 -2 -2.0 -2 0 1 Fletcher 2 42 21.0 26 0 Seay 2 19 9.5 11 0 INT No Yds Avg Lg TD Belser 2 68 34.0 36 0 INT No Yds Avg Lg TD Grant 1 13 13.0 13 0 Seau 1 0 0.0 0 0 McElroy 1 0 0.0 0 McElroy 1 0 0.0 0 0 McElroy 1 0 0.0 0 McElroy 1 0	Faulk Harbaugh Warren Passing Harbaugh Receiving Turner Warren	1 5 10 A C Y 2716 1 No 5 4	16 10 5 'ds S- 752-2 Yds 64 45	2.0 0.5 L TD 0 2 4 Avg 12.8 11.3	7 4 Lg IN 2t 1 8 Lg 21 17	1 0 Rt 87.7 TD 0 0	Humphries Fletcher Means Harmon Passing Humphries 4 Receiving Harmon	3 6 1 A C Y 7 23 2 No 10	23 11 -1 /ds S- 92 1- Yds 133	7.7 1.8 -1.0 L TD I 8 2 2 Avg 13.3	17 20 5 -1 Lg IN 26 4 Lg 24	0 0 0 0 0 Rt 47.5
Humphrey 1 -2 -2.0 -2 0 Fletcher 2 42 21.0 26 0 Seay 2 19 9.5 11 0 INT No Yds Avg Lg TD Belser 2 68 34.0 36 0 INT No Yds Avg Lg TD Grant 1 13 13.0 13 0 Seau 1 0 0 0.0 0 0 McElroy 1 0 0.0 0 0 Punting No Yds Avg TB 120 Lg Bennett 1 2 10 54.5 0 0 65 Gardocki 5 187 37.4 1 2 39 Buchanan 2 5 52 26.0 0 0 6 0 KO Ret No Yds Avg Lg TD KO Ret No Yds Avg Lg TD Warren 2 38 19.0 22 0	Faulk Harbaugh Warren Passing Harbaugh Receiving Turner Warren Dawkins	1 5 10 A C Y 2716 1 No 5 4 2	16 10 5 'ds S- 1 752-2 Yds 64 45 49	2.0 0.5 L TD 0 2.4 Avg 12.8 11.3 24.5	7 4 Lg IN 2t 1 3 Lg 21 17 42t	1 0 Rt 87.7 TD 0 0	Humphries Fletcher Means Harmon Passing Humphries 4 Receiving Harmon Martin	3 6 1 7 23 2 No 10 3	23 11 -1 /ds S- 92 1- Yds 133 39	7.7 1.8 -1.0 L TD I 8 2 2 Avg 13.3 13.0	17 20 5 -1 Lg IN 26 4 Lg 24 18	0 0 0 0 0 Rt 47.5 TD 0
Seay 2 19 9.5 11 0	Faulk Harbaugh Warren Passing Harbaugh Receiving Turner Warren Dawkins Crockett	1 5 10 A C Y 2716 1 S 4 2 2	16 10 5 'ds S- ' 752-2 Yds 64 45 49 10	2.0 0.5 L TD 0 2.4 Avg 12.8 11.3 24.5 5.0	7 4 Lg IN 2t 1 3 Lg 21 17 42t 6	1 0 Rt 87.7 TD 0 0 1	Humphries Fletcher Means Harmon Passing Humphries 4 Receiving Harmon Martin Jefferson	3 6 1 7 23 2 No 10 3 3	23 11 -1 /ds S- 92 1- Yds 133 39 33	7.7 1.8 -1.0 L TD 1 8 2 2 Avg 13.3 13.0 11.0	17 20 5 -1 Lg IN 26 4 Lg 24 18 12	0 0 0 0 0 Rt 47.5 TD 0 0
Belser 2 68 34.0 36 0 INT No Yds Avg Lg TD Grant 1 1 31 31.0 13 0 5eau 1 1 0 0.0 0 0 McElroy 1 0 0.0 0 0 Punting No Yds Avg TB I20 Lg Gardocki 5 187 37.4 1 2 39 Punt Ret No Yds Avg FC Lg TD Buchanan 2 52 20.0 0 46 KO Ret No Yds Avg Lg TD Warren 2 38 19.0 22 0	Faulk Harbaugh Warren Passing Harbaugh Receiving Turner Warren Dawkins Crockett Dilger	1 5 10 A C Y 2716 1 S 4 2 2 2 2	16 10 5 752-2 Yds 64 45 49 10 9	2.0 0.5 L TD 0 2 4 Avg 12.8 11.3 24.5 5.0 4.5	7 4 Lg IN 2t 1 8 Lg 21 17 42t 6 7	1 0 Rt 87.7 TD 0 0 1	Humphries Fletcher Means Harmon Passing Humphries 4 Receiving Harmon Martin Jefferson Pupunu	3 6 1 A C Y 7 23 2 No 10 3 3 3 2	23 11 -1 /ds S- 92 1- Yds 133 39 33 26	7.7 1.8 -1.0 L TD I 8 2 2 Avg 13.3 13.0 11.0 13.0	17 20 5 -1 Lg IN 26 4 Lg 24 18 12	0 0 0 0 0 Rt 47.5 TD 0 0
Grant McElroy 1 13 13.0 13 0 Seau 1 0 0.0 6 5 3 18 12 18 2 18 2 18 2 18 2 18 2 18 2 18 2 18 2 10 2 6 5 3 4 12 2 3 18 19 10 2 3 18 2 10 2 10 2 10 2 10 2 10 2 10 2 10 2 10 2 10 <th< td=""><td>Faulk Harbaugh Warren Passing Harbaugh Receiving Turner Warren Dawkins Crockett Dilger Humphrey</td><td>1 5 10 A C Y 2716 1 No 5 4 2 2 2 2 1</td><td>16 10 5 752-2 Yds 64 45 49 10 9</td><td>2.0 0.5 L TD 0 2.4 Avg 12.8 11.3 24.5 5.0 4.5 -2.0</td><td>7 4 Lg IN 2t 1 8 21 17 42t 6 7 -2</td><td>1 0 Rtt 87.7 TD 0 0 1 0</td><td>Humphries Fletcher Means Harmon Passing Humphries 4 Receiving Harmon Martin Jefferson Pupunu Fletcher</td><td>3 6 1 A C Y 7 23 2 No 10 3 3 3 2</td><td>23 11 -1 7ds S- 92 1- Yds 133 39 33 26 42</td><td>7.7 1.8 -1.0 L TD I 8 2 2 Avg 13.3 13.0 11.0 13.0 21.0</td><td>17 20 5 -1 Lg IN 26 4 Lg 24 18 12 13 26</td><td>0 0 0 0 0 Rt 47.5 TD 0 0 1</td></th<>	Faulk Harbaugh Warren Passing Harbaugh Receiving Turner Warren Dawkins Crockett Dilger Humphrey	1 5 10 A C Y 2716 1 No 5 4 2 2 2 2 1	16 10 5 752-2 Yds 64 45 49 10 9	2.0 0.5 L TD 0 2.4 Avg 12.8 11.3 24.5 5.0 4.5 -2.0	7 4 Lg IN 2t 1 8 21 17 42t 6 7 -2	1 0 Rtt 87.7 TD 0 0 1 0	Humphries Fletcher Means Harmon Passing Humphries 4 Receiving Harmon Martin Jefferson Pupunu Fletcher	3 6 1 A C Y 7 23 2 No 10 3 3 3 2	23 11 -1 7 ds S- 92 1- Yds 133 39 33 26 42	7.7 1.8 -1.0 L TD I 8 2 2 Avg 13.3 13.0 11.0 13.0 21.0	17 20 5 -1 Lg IN 26 4 Lg 24 18 12 13 26	0 0 0 0 0 Rt 47.5 TD 0 0 1
McElroy 1 0 0.0 0 0 0 0 0 0 0 0 0 0 0 0 0 0 0 0	Faulk Harbaugh Warren Passing Harbaugh Receiving Turner Warren Dawkins Crockett Dilger Humphrey INT	1 5 10 A C Y 2716 1 No 5 4 2 2 2 2 1 No No	16 10 5 752-2 Yds 64 45 49 10 9 -2 Yds	2.0 0.5 L TD 0 2.4 Avg 12.8 11.3 24.5 5.0 4.5 -2.0 Avg	7 4 Lg IN 2t 1 8 Lg 21 17 42t 6 7 -2 Lg	1 0 Rtt 87.7 TD 0 0 1 0 1	Humphries Fletcher Means Harmon Passing Humphries 4 Receiving Harmon Martin Jefferson Pupunu Fletcher Seay	3 6 1 7 23 2 No 10 3 3 3 2 2	23 11 -1 /ds S- 92 1- Yds 133 39 33 26 42 19	7.7 1.8 -1.0 L TD I 8 2 2 Avg 13.3 13.0 11.0 13.0 21.0 9.5	17 20 5 -1 Lg IN 26 4 Lg 24 18 12 13 26 11	0 0 0 0 0 Rt 47.5 TD 0 0 1 1 0
Punting No Yds Avg TB 120 Lg Bennett 2 109 54.5 0 0 0 0 0	Faulk Harbaugh Warren Passing Harbaugh Receiving Turner Warren Dawkins Crockett Dilger Humphrey INT Belser	1 5 10 A C Y 2716 1 S No 2 2 2 1 No 2	16 10 5 752-2 Yds 64 45 49 10 9 -2 Yds 68	2.0 0.5 L TD 0 2 4 Avg 12.8 11.3 24.5 5.0 4.5 -2.0 Avg 34.0	7 4 Lg IN 21 17 42t 6 7 -2 Lg 36	1 0 Rt 87.7 TD 0 0 1 0 1 0 TD	Humphries Fletcher Means Harmon Passing Humphries 4 Receiving Harmon Martin Jefferson Pupunu Fletcher Seay	3 6 1 A C N 7 23 2 No 10 3 3 3 2 2	23 11 -1 /ds S- 92 1- Yds 133 39 33 26 42 19	7.7 1.8 -1.0 L TD 1 8 2 2 Avg 13.3 13.0 11.0 13.0 21.0 9.5	17 20 5 -1 Lg IN 26 4 Lg 24 18 12 13 26 11	0 0 0 0 0 Rt 47.5 TD 0 0 1 1 0 0
Punting Gardocki No Yds Avg TB 120 Lg Bennett 2 109 54.5 0 0 65 65 Gardocki 5 187 37.4 1 2 39 Punt Ret No Yds Avg FC Lg TD Punt Ret No Yds Avg FC Lg TD Coleman 0 0 0 2 0 0 Buchanan 2 25 26.0 0 46 0 KO Ret No Yds Avg Lg TD KO Ret No Yds Avg E TD Coleman 6 133 22.2 28 0 Bailey 2 44 22.0 25 0 0 6 133 22.2 28 0 Warren 2 38 19.0 22 0 0 0 13 2.2 2 0	Faulk Harbaugh Warren Passing Harbaugh Receiving Turner Warren Dawkins Crockett Dilger Humphrey INT Belser Grant	1 5 10 A C Y 2716 1 J No 5 4 2 2 2 2 y 1 No 2 1	16 10 5 752-2 Yds 64 45 49 10 9 -2 Yds 68 13	2.0 0.5 L TD 0 2 4 Avg 12.8 11.3 24.5 5.0 4.5 -2.0 Avg 34.0 13.0	7 4 4 Lg IN 2t 1 8 21 17 42t 6 7 -2 Lg 36 13	1 0 Rt 87.7 TD 0 0 1 0 1 0 TD	Humphries Fletcher Means Harmon Passing Humphries 4 Receiving Harmon Martin Jefferson Pupunu Fletcher Seay	3 6 1 A C N 7 23 2 No 10 3 3 3 2 2	23 11 -1 /ds S- 92 1- Yds 133 39 33 26 42 19	7.7 1.8 -1.0 L TD 1 8 2 2 Avg 13.3 13.0 11.0 13.0 21.0 9.5	17 20 5 -1 Lg IN 26 4 Lg 24 18 12 13 26 11	0 0 0 0 0 Rt 47.5 TD 0 0 1 1 0 0
Gardocki 5 187 37.4 1 2 39 Punt Ret No Yds Avg FC Lg TD Buchanan 2 5 26 0 0 46 0 KO Ret No Yds Avg Lg TD Bailey 2 4 4 22.0 25 0 Warren 2 38 19.0 22 0	Faulk Harbaugh Warren Passing Harbaugh Receiving Turner Warren Dawkins Crockett Dilger Humphrey INT Belser	1 5 10 A C Y 2716 1 J No 5 4 2 2 2 2 y 1 No 2 1	16 10 5 752-2 Yds 64 45 49 10 9 -2 Yds 68 13	2.0 0.5 L TD 0 2 4 Avg 12.8 11.3 24.5 5.0 4.5 -2.0 Avg 34.0 13.0	7 4 4 Lg IN 2t 1 8 21 17 42t 6 7 -2 Lg 36 13	1 0 Rt 87.7 TD 0 0 1 0 1 0 TD	Humphries Fletcher Means Harmon Passing Humphries 4 Receiving Harmon Martin Jefferson Pupunu Fletcher Seay INT Seau	3 6 1 7 23 2 No 10 3 3 3 2 2	23 11 -1 /ds S- 92 1- Yds 133 39 33 26 42 19 Yds	7.7 1.8 -1.0 L TD I 8 2 2 Avg 13.3 13.0 11.0 13.0 21.0 9.5 Avg	17 20 5 -1 Lg IN 26 4 Lg 24 18 12 13 26 11 Lg 0	0 0 0 0 0 0 Rt 47.5 TD 0 0 1 1 0 0
Punt Ret No Yds Avg FC Lg TD Coleman 0 0 0.0 2 0 0 0 Buchanan 2 52 26.0 0 46 0 0 Ware Ware No Yds Avg Lg TD KO Ret No Yds Avg Lg TD Coleman 6 133 22.2 28 0 Bailey 2 44 22.0 25 0 0 6 133 22.2 28 0 Warren 2 38 19.0 22 0 0 6 133 22.2 28 0	Faulk Harbaugh Warren Passing Harbaugh Receiving Turner Warren Dawkins Crockett Dilger Humphrey INT Belser Grant	1 5 10 A C Y 2716 1 No 5 4 2 2 2 1 No 2 1 1	16 10 5 'ds S- 7 752-2 Yds 64 45 49 10 9 -2 Yds 68 13 0	2.0 0.5 L TD 0 2 4 Avg 12.8 11.3 24.5 5.0 4.5 -2.0 Avg 34.0 13.0 0.0	7 4 Lg IN 2t 1 8 Lg 21 17 42t 6 7 -2 Lg 36 13 0	1 0 Rt 87.7 TD 0 0 1 0 1 0 0 TD 0	Humphries Fletcher Means Harmon Passing Humphries 4 Receiving Harmon Martin Jefferson Fupunu Fletcher Seay INT Seau Punting	3 6 1 7 23 2 No 10 3 3 3 2 2 No 1	23 11 -1 7 ds S- 92 1- Yds 133 39 33 26 42 19 Yds 0	7.7 1.8 -1.0 L TD 1 8 2 2 Avg 13.3 13.0 11.0 21.0 9.5 Avg 0.0	17 20 5 -1 Lg IN 26 4 Lg 24 18 12 13 26 11 Lg 0	0 0 0 0 0 0 Rt 47.5 TD 0 0 1 1 0 0 0 TD
Buchanan 2 52 26.0 0 46 0 KO Ret No Yds Avg Lg TD KO Ret No Yds Avg Lg TD Bailey 2 44 22.0 25 0 Warren 2 38 19.0 22 0	Faulk Harbaugh Warren Passing Harbaugh Receiving Turner Warren Dawkins Crockett Dilger Humphrey INT Belser Grant McElroy	1 5 10	16 10 5 76ds S-7 752-2: Yds 64 45 49 10 9 -2 Yds 68 13 0	2.0 0.5 L TD 0 2 4 Avg 12.8 11.3 24.5 5.0 4.5 -2.0 Avg 34.0 13.0 0.0	7 4 Lg IN 2t 1 t 2t 1 t 2t 1 t 2t 1 t 2t 2t 1 t 2t 2	1 0 Rt 87.7 TD 0 0 1 0 1 0 0 TD 0 0 0	Humphries Fletcher Means Harmon Passing Humphries 4 Receiving Harmon Martin Jefferson Pupunu Fletcher Seay INT Seau Punting Bennett	3 6 1 1	23 11 -1 7ds S- 92 1- Yds 133 39 33 26 42 19 Yds 0	7.7 1.8 -1.0 L TD 1 8 2 2 Avg 13.3 13.0 11.0 21.0 9.5 Avg 0.0	17 20 5 -1 Lg IN 26 4 Lg 24 18 12 13 26 11 Lg 0	0 0 0 0 0 47.5 TD 0 0 1 1 0 0 0 TD 0
KO Ret No Yds Avg Lg TD Coleman 6 133 22.2 28 0 Bailey 2 44 22.0 25 0 Warren 2 38 19.0 22 0	Faulk Harbaugh Warren Passing Harbaugh Receiving Turner Warren Dawkins Crockett Dilger Humphrey INT Belser Grant McElroy Punting Gardocki	1 5 10 A C Y 2716 1 No 5 4 2 2 2 1 1 No 5 18	16 10 5 'ds S- 1 7752-2 Yds 64 45 49 10 9 -2 Yds 68 13 0	2.0 0.5 L TD 0 2.4 Avg 12.8 11.3 24.5 5.0 4.5 -2.0 Avg 34.0 0.0	7 4 Lg IN 2t 1 t	1 0 Rt 87.7 TD 0 0 1 0 0 1 0 0 0 0 1 0 0 0 0 0 0 0 0	Humphries Fletcher Means Harmon Passing Humphries 4 Receiving Harmon Martin Jefferson Pupunu Fletcher Seay INT Seau Punting Bennett Punt Ret I	3 6 1 No 10 3 3 3 2 2 2 No 1 No Yd Yd 2 10 Yd	23 11 -1 7ds S- 92 1- Yds 33 36 42 19 Yds 0 0	7.7 1.8 -1.0 L TD 1 1.3 13.0 11.0 13.0 0.0 9.5 Avg 0.0 vg TB 5.5 0	17 20 5 -1 Lg IN 26 4 Lg 24 18 12 13 26 11 Lg 0	0 0 0 0 0 0 0 0 0 0 0 0 0 0 0 0 0 0 0
Bailey 2 44 22.0 25 0 Warren 2 38 19.0 22 0	Faulk Harbaugh Warren Passing Harbaugh Receiving Turner Warren Dawkins Crockett Dilger Humphrey INT Belser Grant McElroy Punting Gardocki Punt Ret	1 5 10 A C Y Y 1 1 No Y Y 5 18 No Y d	16 10 5 7 ds S- 7752-2 Yds 64 45 49 10 9 -2 Yds 68 13 0	2.0 0.5 L TD 0 2 4 Avg 12.8 11.3 24.5 5.0 4.5 -2.0 Avg 34.0 0.0	7 4 Lg IN 2t 1 t 21 17 42t 6 7 -2 Lg 36 13 0 I2O 2 Lg Lg Lg	1 0 Rt 87.7 TD 0 0 1 0 0 TD 0 0 0 TD	Humphries Fletcher Means Harmon Passing Humphries 4 Receiving Harmon Martin Jefferson Pupunu Fletcher Seay INT Seau Punting Bennett Punt Ret I	3 6 1 No 10 3 3 3 2 2 2 No 1 No Yd	23 11 -1 7ds S- 92 1- Yds 33 36 42 19 Yds 0 0	7.7 1.8 -1.0 L TD I 13.3 13.0 21.0 9.5 Avg 0.0 Vg TB 5.5 0	17 20 5 -1 Lg IN 26 4 Lg 24 18 12 13 26 11 Lg 0	0 0 0 0 0 0 0 0 0 0 0 0 0 0 0 0 0 0 0
Warren 2 38 19.0 22 0	Faulk Harbaugh Warren Passing Harbaugh Receiving Turner Warren Dawkins Crockett Dilger Humphrey INT Belser Grant McElroy Punting Gardocki Punt Ret Buchanan	1 5 10 No Yd	16 10 5 7ds S-752-2 Yds 64 45 49 10 9 -2 Yds 68 13 0 0	2.0 0.5 L TD 0 2.4 Avg 12.8 11.3 24.5 5.0 4.5 -2.0 Avg 34.0 0.0 0.0 yg TB 4 1	7 4 Lg IN 2t 1 t Lg 21 17 42t 6 7 -2 Lg 36 13 0 120 2 Lg 46	1 0 Rtt 87.7 TD 0 0 1 0 0 1 0 0 0 TD 0 0 0 0 1 0 0 0 0 0 0 0 0 0 0 0 0 0 0	Humphries Fletcher Means Harmon Passing Humphries 4 Receiving Harmon Martin Jefferson Pupunu Fletcher Seay INT Seau Punting Bennett Punt Ret I Coleman KO Ret	3 6 1 1	23 11 -1 7ds S- 92 1- Yds 133 39 33 32 6 42 19 Yds 0 0 S- 92 1- Vds 133 26 42 19 Vds 0 0 0 0 0 0 0 0 0 0 0 0 0 0 0 0 0 0 0	7.7 1.8 -1.0 L TD II 8 2 2 Avg 11.0 13.0 21.0 9.5 Avg 0.0 Vg TB 0.0 C 2 Avg	17 20 5 -1 Lg IN 26 4 Lg 24 18 12 13 26 11 Lg 0 Lg 0 Lg 0	0 0 0 0 0 0 0 0 0 0 0 0 0 0 0 0 0 0 0
	Faulk Harbaugh Warren Passing Harbaugh Receiving Turner Warren Dawkins Crockett Dilger Humphrey INT Belser Grant McElroy Punting Gardocki Punt Ret Buchanan KO Ret	1 5 10	16 10 5 7ds S 752-2: Yds 64 49 10 9 -2 Yds 68 13 0 Vds 7 37 37 5 8 49 10 9 -2 Yds 7 5 2 2 4 9 10 10 10 10 10 10 10 10 10 10 10 10 10	2.0 0.5 L TD 0 2 4 Avg 12.8 11.3 24.5 5.0 4.5 -2.0 Avg 34.0 0.0 Tg TB 12 4 5 7 7 8 9 9 9 9 9 9 9 9 9 9 9 9 9 9 9 9 9	7 4 Lg IN 2t 1 8 Lg 21 17 42t 6 77 -2 Lg 36 13 0 I20 2 Lg 46 Lg	1 0 Rt 87.7 TD 0 0 1 0 1 0 0 TD 0 0 0 1 0 0 0 0 0 0 0 0 0 0 0 0 0 0 0	Humphries Fletcher Means Harmon Passing Humphries 4 Receiving Harmon Martin Jefferson Pupunu Fletcher Seay INT Seau Punting Bennett Punt Ret I Coleman KO Ret	3 6 1 1	23 11 -1 7ds S- 92 1- Yds 133 39 33 32 6 42 19 Yds 0 0 S- 92 1- Vds 133 26 42 19 Vds 0 0 0 0 0 0 0 0 0 0 0 0 0 0 0 0 0 0 0	7.7 1.8 -1.0 L TD II 8 2 2 Avg 11.0 13.0 21.0 9.5 Avg 0.0 Vg TB 0.0 C 2 Avg	17 20 5 -1 Lg IN 26 4 Lg 24 18 12 13 26 11 Lg 0 Lg 0 Lg 0	0 0 0 0 0 0 0 0 0 0 0 0 0 0 0 0 0 0 0
r y	Faulk Harbaugh Warren Passing Harbaugh Receiving Turner Warren Dawkins Crockett Dilger Humphrey INT Belser Grant McElroy Punting Gardocki Punt Ret Buchanan KO Ret Bailey	1 5 5 10 No 5 4 2 2 2 2 2 1 1 No 5 14 1 1 No 5 14 1 1 No 5 14 1 1 1 No 5 14 1 1 1 No 7 14 1 1 1 1 1 1 1 1 1 1 1 1 1 1 1 1 1	16 10 5 752-2 Yds 64 45 49 10 9 -2 Yds 68 13 0 Yds 5 8 8 13 7 37 Yds 6 4 4 5 4 9 10 4 7 5 2 4 7 5 7 5 7 5 7 5 7 5 7 5 7 5 7 5 7 5 7	2.0 0.5 L TD 0 2.4 Avg 12.8 11.3 24.5 5.0 4.5 -2.0 Avg 34.0 0.0 0.0 0.0 TB FC 0 0	7 4 Lg IN 2t 1 1 2 1 1 7 42t 6 7 -2 Lg 36 13 0 2 Lg 46 Lg 25	1 0 Rt 87.7 TD 0 0 1 0 0 1 0 0 0 1 0 0 0 0 1 0 0 0 0	Humphries Fletcher Means Harmon Passing Humphries 4 Receiving Harmon Martin Jefferson Pupunu Fletcher Seay INT Seau Punting Bennett Punt Ret I Coleman KO Ret	3 6 1 1	23 11 -1 7ds S- 92 1- Yds 133 39 33 32 6 42 19 Yds 0 0 S- 92 1- Vds 133 26 42 19 Vds 0 0 0 0 0 0 0 0 0 0 0 0 0 0 0 0 0 0 0	7.7 1.8 -1.0 L TD II 8 2 2 Avg 11.0 13.0 21.0 9.5 Avg 0.0 Vg TB 0.0 C 2 Avg	17 20 5 -1 Lg IN 26 4 Lg 24 18 12 13 26 11 Lg 0 Lg 0 Lg 0	0 0 0 0 0 0 0 0 0 0 0 0 0 0 0 0 0 0 0
	Faulk Harbaugh Warren Passing Harbaugh Receiving Turner Warren Dawkins Crockett Dilger Humphrey INT Belser Grant McElroy Punting Gardocki Punt Ret Buchanan KO Ret Bailley Warren	1 5 10 No	16 10 5 752-2 Yds 64 45 49 10 9 -2 Yds 68 13 0 Vds 87 37 5 2 2 64 49 49 49 49 49 49 49 49 49 49 49 49 49	2.0 0.5 L TD 0 2.4 Avg 11.8 11.3 24.5 5.0 4.5 -2.0 Avg 34.0 0.0 Vg TB 4 1 Qg FC 0 0 0 0	7 4 Lg IN 2t 1 8	1 0 Rt 87.7 TD 0 0 1 0 0 1 0 0 0 1 0 0 0 1 0 0 0 0 0	Humphries Fletcher Means Harmon Passing Humphries 4 Receiving Harmon Martin Jefferson Pupunu Fletcher Seay INT Seau Punting Bennett Punt Ret I Coleman KO Ret	3 6 1 1	23 11 -1 7ds S- 92 1- Yds 133 39 33 32 6 42 19 Yds 0 0 S- 92 1- Vds 133 26 42 19 Vds 0 0 0 0 0 0 0 0 0 0 0 0 0 0 0 0 0 0 0	7.7 1.8 -1.0 L TD II 8 2 2 Avg 11.0 13.0 21.0 9.5 Avg 0.0 Vg TB 0.0 C 2 Avg	17 20 5 -1 Lg IN 26 4 Lg 24 18 12 13 26 11 Lg 0 Lg 0 Lg 0	0 0 0 0 0 0 0 0 0 0 0 0 0 0 0 0 0 0 0

Super Bowl XXIX San Francisco 49ers 49, San Diego Chargers 26 Sunday, Jan. 29, 1995 - Joe Robbie Stadium (Miami, FL)



The Chargers were no match for high-powered San Francisco offense as 49ers scored early and often en route to handing San Diego 49-26 defeat. **Steve Young** passed for four first-half touchdowns as 49ers jumped out to 28-10 lead at halftime. barrage continued in second half and Young finished night with 325 yards and six touchdown passes. Chargers' offense was forced to play catch-up most of game, and as result, quarterback **Stan** Humphries passed 49 times, completing 24 for 275 yards with

one touchdown, but two interceptions proved costly. **Natrone**eans became youngest player in Super Bowl history to score touchdown when 22
ar-old dived over 49ers' defense for a

ne-yard scoring plunge in first quarter. Chargers rookie **Andre Coleman** tied Super

will record for longest kickoff return when he went 98 yards for touchdown in third

Bowl record quarter. Fol conversion touchdown conversion Junior Seau son paced (lowing in Sup pass I of gar led Ch	kickof er Bov ate in me, thi argers	f returr wl histo fourth is time with 1	n, Hur ory. L quart to A 1 tacl	mphri ater, ter, H I fred	es passed after 30-y umphries Pupunu.	to Ma /ard H compl Lineb	irk Sea lumphr eted h ackers	y for firsties to To is second Dennis	t two- ony M d two- Gibsor	point artin point and	
Score by Q San Diego (Q1	;	Q2	Q3 8	Q4 8	Tot	al 16		
San Francis	co 49e	rs		14		_	14	7		.9		
Tm Qtr SF 1 SF 1 SD 1 SF 2 SF 2 SF 3 SF 3 SD 3 SF 4 SD 4	Time 13:36 10:05 2:44 13:02 4:44 1:44 9:35 3:18 3:01 13:49 2:25	Rice Wa Me Floy Wa Car Wa Rice Cole Rice Ma (Pu	44 yd tters 51 ans 1 y yd 5 yd tters 8 y ney 31 itters 9 e 15 yd eman 98 e 7 yd p rtin 30	pass f yd pass f yd pass f yd pas yd fi yd ru pass f yd ki pass f yd pa	from \ iss fro (Carr from \ iss fror eld go in (Bri from \ ickoff rom \ iss from \ ickoff	AT & Drive Young (Brie m Young (Brie m Young (Brie m Young (Brie m Young (B pal (8-62, ; Young (Broin) (Groung (Brie return (Sea Young (Brie m Humpl Humphries)	en kick) Brien kick L3-78, en kick) Brien kick 3:00) G-62, 3 en kick) y pass en kick hries	:k) (4-79 7:21) (10-70 :k) (9-4 :45) (10-67 from Hu	9, 1:53) , 4:42) 9, 4:51) , 4:07) umphries)	5D 0 0 7 7 7 7 10 10 10 18 18 26	5F 7 14 14 21 28 35 42 42 49	
TOTAL FIRS' Rushing Passing Penalty 3RD DOWN TOTAL NET Total Play Average NET 'YARDS Total Play Average NET YARDS Sacked - Gross Ya	Passing 14 17 TOTAL RETURN YARDS 243 Penalty 1 1 1 Punt Returns 3-1 2-2 3RD DOWN EFF 6-16-38% 7-13-54% Kickoff Returns 8-242 4-4 TOTAL NET YARDS 354 449 Interception Returns 0-0 3-7 Total Plays 76 73 PENALITIES No. and Vots 6-6-3 3-7 Average / Play 47 6-2 FUMBLES No. and Lost 1-0 2-7 NET YARDS RUSHING 67 133 TOUCHDOWNS 3 1 Total Plays 19 32 Rushing 1 4 AHEYARDS PASSING 287 316 Returns 1 Sacked - Yards Lost 2-18 3-15 EXTRA POINTS 3-3 7 Gross Yards 305 331 FIELD GOALS 1-1 6 ATT-COMP-INT 55-27-3 38-25-0 FINAL SCORE 26											
	SA	N DIE	30				SA	N FRA	NCISCO			
Rushing Means Harmon Jefferson Gilbert Bieniemy Humphries		Yds 33 10 10 8 3 3 752-1	Avg 2.5 5.0 10.0 8.0 3.0 3.0 b. TD 1	Lg 11 10 10 8 3 3 Lg IN		Rushing Young Watters Floyd Rice Carter Passing Young Musgrav	A (36 24 re 1 :	5 4 5 4 9 3 1 1 2 - 2 Yds 4 3253	9 9.8 7 3.1 2 3.6 0 10.0 5 -2.5	21 13 6 10 1 Lg IN 51t 0		
		30 0-1	0 0	33 2 20 1	25.0	Grbac	1 (0-0 0		39.6	
Receiving Harmon Seay Pupunu Martin Jefferson Bieniemy Means Young	8 7 4 3 2 1 1 1 1	Yds 68 75 48 59 15 33 4	8.5 10.7 12.0 19.7 7.5 33.0 4.0 3.0	20 22 23 30t 9 33 4	TD 0 0 0 0 0 0 0 0 0 0 0 0 0 0 0 0 0 0 0	Receiving Rice Taylor Floyd Watters Jones Popson McCaffre	1	0 14 4 4 4 2 3 6 2 4	9 14.9 3 10.8 6 6.5 1 20.3	441 16 9 511 33 6	0	
INT None	No	Yds	Avg	Lg	TD	INT Sanders Cook Davis	N	1 1		15 1	TD 0 0 0 0	
Punting I Wagner	Vo Yo			120	Lg 55	Punting		Yds	-	3 120	Lg 46	

 Punt Ret
 No
 Yds
 Avg
 FC
 Lg
 TD

 Gordon
 3
 1
 0.3
 2
 1
 0
 Punt Ret
 No
 Yds
 Avg
 FC
 Lg
 TD

 Carter
 2
 1.2
 6.0
 0
 1.1
 0

Carter

No Yds Avg Lg TD 4 48 12.0 18 0

No Yds Avg Lg TD 8 242 30.3 98t 1 KO Ret

KO Ret

1994 AFC Championship Game San Diego Chargers 17, Pittsburgh Steelers 13 Sunday, Jan. 15, 1995 - Three Rivers Stadium (Pittsburgh, PA)



Score by Quarters

The Chargers advanced to Super Bowl for first time in franchise history with stunning 17-13 upset victory over heavily-favored Pittsburgh Steelers in Three Rivers Stadium. San Diego started game slowly and Pittsburgh led Bolts 10-3 at end of first half, while outgaining San Diego in total yardage, 229 to 46. Steelers opened second half with field goal to extend lead to 13-3. Later in quarter, **Stan Humphries** connected with **Al Pupunu** on 43yard touchdown strike to close gap to 13-10. score remained as such until late in fourth quarter when Humphries threw another 43-yard touchdown pass, this one to **Tony Martin**, and Bolts claimed their first lead

03

04

Total

of game at 1.7-1.3. Pittsburgh took ensuing kickoff and drove to Chargers' nine-yard line with two minutes left in game, but San Diego's defense stopped Steelers on downs, including dramatic pass defensed on fourth down by linebacker **Dennis Gib**son that sealed victory and silenced Three Rivers crowd.

01 02

San I	Diego	Chargers Steelers	(-	3 7 3	7 3	7 0	17 13	
Tm PIT	Qtr 1	Time 7:28	Play Description Williams 16 yd	pass from	O'Donnell		SD 0	PIT 7
SD	2	3:41	(Anderson kick) Carney 20 yd fi	ield goal (6	5-77, 3:11)	221	3	7
PIT	2	:09 10:37	Anderson 39 yo Anderson 23 yo	d field goa	al (9-50, 3:2	2)	3	10 13
SD	3	8:03	Pupunu 43 yd p (Carney kick) (5	-64, 2:34)			10	13
SD	4	5:13	Martin 43 yd pa (Carney kick) (8				17	13
Atte	ndance	e — 61,54	15					

Team Statistics	SD	PIT		SD	PIT
TOTAL FIRST DOWN	NS 13	22	PUNTS No. and Avg.	5-38.4	5-44.4
Rushing	4	4	Blocked	0	0
Passing	8	17	TOTAL RETURN YARDS	74	89
Penalty	1	1	Punt Returns	2-2	2-10
3RD DOWN EFF	3-11-27%1	1-20-55%	Kickoff Returns	3-72	4-73
TOTAL NET YARDS	226	415	Interception Returns	s 0-0	1-6
Total Plays	47	80	PENALTIES No. and Yds	3-15	8-111
Average / Play	4.8	5.2	FUMBLES No. and Lost	0-0	3-1
NET YARDS RUSHIN	IG 66	66	TOUCHDOWNS	2	1
Total Plays	24	26	Rushing	0	0
Average / Play	2.8	2.5	Passing	2	1
NET YARDS PASSIN	G 160	349	Returns	0	0
Sacked - Yards Lo	ost 1-5	0-0	EXTRA POINTS	2-2	1-1
Gross Yards	165	349	FIELD GOALS	1-1	2-2
ATT-COMP-INT	22-11-1	54-32-0	FINAL SCORE	17	13
Avg. / Play	7.0	6.5	TIME OF POSS	22:47	37:13

J .	,										
	SA	N DIE	GO				PIT	TSBUR	RGH		
Rushina	No	Yds	Avq	La	TD	Rushina	No	Yds	Avq	Lq	TD
Means	20	69	3.5	17	0	Foster	20	47	2.4	11	0
Humphries	4	-3	8	0	0	Williams	3	16	5.3	11	0
						Morris	2	2	1.0	1	0
Passing A					Rt	O'Donnell	1	1	1.0	1	0
Humphries 2	22111	65 1-	5 24	3t l							
						Passing A					Rt
Receiving	No	Yds	Avg		TD	O'Donnell 54	32 3	49 0-	0 1 3	33 0	
Pupunu	4	76	19.0	43t	1						
Means	2	19	9.5	15	0	Receiving	No	Yds	Avg	Lg	TD
Jefferson	2	16	8.0	11	0	Mills	8	106	13.3	19	0
Martin	1	43	43.0	43t	_	Williams	7	45	6.4	16t	
Mitchell	1	19 -8	19.0 -8.0	19 -8	0	Hastings Green	-	55	11.0	18	0
Harmon	1	-8	-8.0	-8	0		4	80 35	20.0 11.7	21	0
INT	No	Yds	Ava	Lg	TD	Thigpen Foster	3	12	4.0	6	0
None	NO	ius	Avy	Ly	טו	Haves	1	16	16.0	16	0
None						Morris	1	10	0.0	10	0
Punting N	do Vi	dς Δι	g TB	120	La	IVIOITIS		U	0.0	U	U
Wagner	5 19			1	45	INT	No	Yds	Ava	Lq	TD
***agrici	J 1.	,, ,,	. 1 0	-	15	Woodson	1	6	6.0	-6	.0
Punt Ret N	o Yd	s Av	q FC	La	TD		_	-		-	-
		2 1.		6	0	Punting N	lo Y	ds Av	g TB	120	Lq
						Royals	5 2			1	55
KO Ret	No	Yds	Avg	Lg	TD	-					
Coleman	2	49	24.5	32	0	Punt Ret N				Lg	TD
Harmon	1	23	23.0	23	0	Woodson	2 1	0 5.	0 1	10	0

KO Ret

Johnson 0 0 0.0 1 0 0

No Yds Avg Lg TD 4 73 18.3 24 0

1994 AFC Divisonal Playoffs San Diego Chargers 22, Miami Dolphins 21 Sunday, Jan. 8, 1995 - Jack Murphy Stadium (San Diego, CA)



The Chargers advanced to AFC Championship Game with 22-21 victory over Miami Dolphins in front of San Diego-record home crowd of 63,381 fans. win moved Chargers to AFC title round for only third time in team history and first time since 1982. **Dan** Marino threw three first-half touchdown passes and Dolphins led 21-6 at half. San Diego's offense came alive and dominated third quarter. Chargers took opening drive of second half and marched agated and standard and standar

kick and **Natrone Means** finished 54-yard drive with 24-yard scoring run, breaking several tackles along way and Dolphin lead was trimmed to 21-15. teams traded possessions through fourth quarter before Stan Humphries hit Mark Seay for what would prove to be game-winning touchdown. But before that could happen, Marino moved Dolphins to San Diego's 30-yard line with 35 seconds left and positioned **Pete Stoyanovich** for 48-yard field goal attempt, but kick sailed wide right. San Diego dominated game's time of possession, controlling ball 39:20 compared to Miami's 20:40. Another factor was San Diego's running game, which rolled up 202 of team's 466 total yards. Means rushed for personal best 139 yards and Humphries completed 20 of 26

attemp1	ts in	secono	d half.				-					
Score b			s		Q1			Q3	Q4	Total		
Miami [San Die			'S		7 0		14 6	0 9	0 7	21 22		
Tm O)tr	Time	Pla	v Desc	riptio	n (PA	AT & Drive	e)		N	ЛΙΑ	
SDMIA		2:24	Jac	kson 8:	yd pa	iss fro	om Marino)		-	7	
SD	2	1026					-79, 3:55)				7	
MIA	2	10:36 7:21					oal (15-72) om Marino				14	
IVIII	_	7.21	(St	oyanov	ich kic	:k) (6-	-52, 3:15)	,			1	
SD	2	2:47					oal (9-70,				14	
MIA	2	:27					from Marii -70, 2:20)				21	
SD	3	6:54					R. Davis fo		tv		21	
SD	3	2:42	Me	ans 24	yd ru	n (Cai	rney kick)	(8-54,			21	1
SD	4	:35		ay 8 yd irney ki			Humphrie	25			21	2
Attenda	ance	– 63,		iiiley kii	LK) (IL	J-01,	2.41)					
Team S t TOTAL F			NIC	MIA 17		SD 28	PUNTS N	lo and	Λια	MIA 5-45.2	7 /	SE 43.5
Rush		DUVV	CNI	2		12	Block		Avy.	0	Z-1	c+)
Pass	ing			12		15	TOTAL R		I YARDS	140		102
Pena			F 10	3		1		Return		1-14		2-14
BRD DO FOTAL N			5-10	-50% ! 282	9-17-5	53% 466		ff Retu ention	rns Returns	5-112 2-14	5	38-6 0-0
	l Play			47		85	PENALTIE			7-47	5	5-6
		Play		6.0		5.5	FUMBLE			1-0		2-
NET YAF			NG	26		202	TOUCHE		5	3		
	l Play age /			8 3.3		40 5.1	Rushi Passir			0		
NET YAF			lG	256		264	EXTRA P			3-3		2-
		Yards L	.ost	1-6		2-12	FIELD GO			0-1		2-2
Gros ATT-CO	s Yar		38.	262 -24-0	43-2	276	FINAL SO TIME OF			21 20:40	30	22 9:20
	/ Pla		50	6.6	15 2	5.9	THE OF	1 055		20.10	٠.	J.20
			MIAM	II					SAN DIE	GO		
Rushin	q	No	Yds	Avg	Lg	TD	Rushing		lo Yds	Avg	Lg	TE
Parmale	ee	7	16	2.3	13	0	Means		4 139	5.8	24t	
Craver		1	10	10.0	10	0	Bieniemy Culver	/	4 33 6 14	8.3 2.3	17 6	(
Passino	a A	СΥ	ds S-	L TD	La IN	Rt	Harmon		3 12	4.0	6	ì
Marino		24 20			31 0:		Jefferso		1 3	3.0	3	(
							Humphr	ies	2 1	0.5	2	(
Receivi Iacksor		No 8	Yds 109	Avg 13.6	Lg 31	TD 2	Passing	Δ (C Yds S	-I TD I	a IN	F
ryar		5	70	14.0	24	0	Humphries				18 2	
McDuff	fie	5	46	9.2	13	0						_
Craver Parmale	20	2	8	4.0 4.0	5	0	Receivir Harmon	ng N	lo Yds 7 57	Avg 8.1	Lg 15	TI (
William		1	16	16.0	16t	1	Seav		6 61	10.2	15	
Saxon		ī	5	5.0	5	Ō	Martin		5 62	12.4	15	(
NIT			v.:			-	Jefferson	n	3 44	14.7	16	(
I NT Smith		No 1	Yds 14	Avg 14.0	Lg 14	TD	Means Culver		3 16 2 23	5.3 11.5	6 18	(
Stewart	t	1	0	0.0	0	0	Pupunu		2 13	6.5	13	(
Puntin g Kidd		lo Y d 5 22			120	Lg 59	INT None	N	lo Yds	Avg	Lg	TE
Punt Re McDuff		o Yd:			Lg 14	TD 0	Punting Wagner	No 2		vg TB 3.5 0	120	L g
KO Ret		No	Yds	Avg	Lg	TD	Punt Ret		Yds A		Lg	TI
McDuff	fie	3	87	29.0	42	0	Coleman		14 14		14	(
Spikes William	ıc	1	18 7	18.0 7.0	18 7	0	Gordon	1	0 0	.0 1	0	(
v v iiildill	L)	Τ	/	7.U	/	U	KO Ret	N	lo Yds	Avg	Lg	TE
							Coleman		3 57	19.0	21	(

18 18.0 18 0 13 13.0 13 0

Harmon

1992 AFC Divisonal Playoffs Miami Dolphins 31, San Diego Chargers 0 Sunday, Jan. 10, 1993 - Joe Robbie Stadium (Miami, FL)



Bieniemy

Pupunu

The Chargers history-making season ended with 31-0 loss to Miami Dolphins in Joe Robbie Stadium. Intermittent downpours and soggy field slowed both teams early as each squad was forced to punt on their first four series. second quarter proved disastrous for San Diego. **Stan Humphries** was intercepted three times with each leading to Dolphins touchdown and 21-0 halftime lead for Miami. San Diego also suffered fumbled snap on punt attempt in period. Chargers could not get on track in second half either, as Miami chalked up 10 more points and forced two more San Diego turnovers. Chargers' defense was on field most of game (37:08). **Junior Seau** recorded

personal-best 19 tackles. Dolphins special teams put Chargers in poor field position on several occasions, including punts, which pinned San Diego's offense back on its own five, six, four and 15-yard lines.

five, six, fou	r and 15	-yard	lines.										Ch
Score by Q i San Diego C Miami Dolph	hargers			Q1 0 0		Q2 (0 21	Q3 0 0	Q4)	Total 0			de Kr O'
Tm Qtr MIA 2	Time 6:30	Paig	je 1 yd	pass	from	AT & Drive Marino -48, 5:00))				SD 1	MIA 7	Sc Ka Sa
MIA 2	1:46	Jack	son 9	yd pa	ss fro	m Marino 37, 0:13)					0	14	Tn SE
MIA 2	:27	Jack	son 30) yd p	ass fi	rom Marin -42, 0:27)	0				0	21	SE
MIA 4 MIA 4 Attendance	14:03 8:19 — 72,6	Sto: Crav	yanovio	:h 22	yd fie	eld goal (1 yanovich l					0	24 31	At
Team Statis	tics		SD	ľ	MIA 18	PUNTS N	o. and	Ava.	7-4	SD 46.3		/IIA +1.0	Te
Rushing Passing			3		9	Blocke TOTAL RE	ed)S	0 143		0 93	
Penalty 3RD DOWN	EFF	3-15-	0 20% 7	7-17-4	0 +1%	Punt F Kickof				1-7 136		-45 -18	3F TC
TOTAL NET ' Total Play	'S		202 62		324 69	Interce PENALTIE	Š No.	and Y	ds 4	0-0 -39		-30 0-0	
Average / NET YARDS I	RUSHIN	G	3.3 70		4.7 157	TOUCHD	OWN:		st	3-1		3-1	NE
Total Play Average / NET YARDS I	Play	-	16 4.4 132		40 3.9 167	Rushir Passin Returr	g			0 0 0		1 3 0	NE
Sacked - Gross Yar	Yards Lo		1-8 140		0-0 167	EXTRA PO	DINTS			0-0 0-0		4-4 1-1	AT
ATT-COMP-I Avg. / Pla	NT	45-	18-4 2.9	29-1		FINAL SCI	ORE			0 2:52		31 7:08	
	SAN	I DIE	5 0					MI	AMI				Rı
Rushing Bieniemy Butts Humphries Harmon	No 4 7 1 4	Yds 26 25 10 9	Avg 6.5 3.6 10.0 2.3	14 10 10 4	TD 0 0 0 0 0	Rushing Craver Humphre Parmalee Clayton	2y Z	8 23 5 1	/ds 72 71 18 0	9.0 3.1 3.6 0.0	Lg 25 15 6 0	TD 1 0 0 0 0	M Kr W
	C Yd					Mitchell Saxon		2	-1 -3	-1.0 -1.5	-1 0	0	Pa Kr
Humphries 44 Kidd 1		0-0		0 0		Passing Marino			S-L	TD I	.g IN 80 03	Rt	Re Bi
Receiving Harmon	No 9	Yds 73	Avg 8.1	Lg 18	TD	Receivin			/ds	Avg	Lg	TD	M Da
Walker Lewis	3	33 12	11.0	14 6	0	Paige Jackson	-		14 53	2.8 13.3	4 30	1	Ha M
A. Miller Jefferson	2 1	12 10	6.0 10.0	6 10	0	Humphre Duper	2y	3		7.5 19.0	20 28	0	W Ca
Butts	1	0	0.0	0	0	Craver				13.0	13	0	IN
INT None	No	Yds	Avg	Lg	TD	INT Vincent Oliver	N	2	/ds 2 21	1.0 21.0	Lg 2	TD 0	Pu
Punting N Kidd	lo Yds 7 324			120 0	Lg 55	Cox		1	7	7.0	7	Ō	Ba
Punt Ret N Lewis	o Yds 1 7	Avg		Lg 7	TD	Punting Roby	No 8	Yds 328	Avg 41.0		120 4	Lg 51	Pu Ca M
KO Ret	No	Yds	Avg	Lg	TD	Punt Ret Miller	No 5	Yds 45	Avg 9.0	FC 0	Lg	TD	K(
Lewis Bieniemy Pupunu	4 : 1 1	111 14 11	27.8 14.0 11.0	38 14 11	0	KO Ret Craver	N		/ds 18	Avg 18.0	Lg	TD	

1992 AFC Wild Card Playoffs San Diego Chargers 17, Kansas City Chiefs 0 Saturday, Jan. 2, 1993 - Jack Murphy Stadium (San Diego, CA)



San Diego defeated Kansas City Chiefs, 17-0, in AFC Wild Card playoffs in San Diego's Jack Murphy Stadium. It marked first shutout in history of Wild Card games. It was also first shutout by Chargers over Kansas City and first time Chiefs were shut out in non-strike game since 1985. two defensive powerhouses battled to scoreless first half. Chargers gained 130 total yards to Chiefs' 122 yards in half, but were sacked four times for 47 yards in losses. San Diego scored first when **Marion Butts** dashed up middle career-long 54 yards for touchdown. On Chiefs first play of their next possession, tipped pass by **Blaise Winter** was intercepted by **Leslie O'Neal** to

set up field goal. Up 10-0 in fourth quarter, Chargers put together 11-play, 91-yard drive and culminated series with five-yard scoring plunge by **SteveHendrickson**. Chargers gained 192 yards on ground, their second-most productive effort of season. lefense harassed Chiefs passing game causing two interceptions and sacking **Dave** (rieg seven times to tie season high. **Burt Grossman** had two-and-a-half sacks and

O'Neal and Shawn			a. naa tr	o ana a na	ii sacio alla						
Score by Quarters Kansas City Chiefs	Q1	Q2 0	Q3 (Q4 Tot	al 0						
San Diego Chargers		0	10		17						
Tm Qtr Time SD 3 5:53 SD 3 3:33 SD 4 4:57 Attendance — 60,6	Play Description Butts 54 yd run I Carney 34 yd fie Hendrickson 5 yd 81	(Carney kick ld goal (4-9,) (4-74, 1:57 2:03)		KC SD 0 7 0 10 0 17						
Team Statistics TOTAL FIRST DOWN Rushing Passing Penalty 3RD DOWN EFF TOTAL NET YARDS Total Plays Average / Play NET YARDS RUSHIN Total Plays Average / Play NET YARDS PASSING Sacked - Yards L Gross Yards ATT-COMP-INT Avg. / Play	NS 17 5 10 2 4-14-29% 5-13-3 251 60 4.2 IG 61 1 19 3.2 G 190 1 3ost 7-43 5 233 1 34-16-2 23-1	8 Blc 7 TOTAL 3 Pui 19% Kic 63 PENAL 5.4 FUMB 1.92 TOUCI 3.5 Ru: 5.5 Pas 1.50 Ra: 1.50 Ra: 1.50 FINAL	5 No. and Avg cked RETURN YA It Returns koff Returns erception Ret TILES No. and LES No. and HDOWNS shing sking JUMS SCOALS SCOALS SCOALS	0 RDS 72 2-5 1-5 turns 0-0 l Yds 7-62	5D 6-44.2 0 78 4-35 0-0 2-43 5-44 2-1 2 2 0 0 0 2-2 1-7 29:46						
KANSAS CITY SAN DIEGO											
RushingNoWilliams12McNair3Krieg2Word2	Yds Avg Lg 35 2.9 8 18 6.0 6 4 2.0 3 4 2.0 3 4 2.0 3	TD Rushi O Butts O Bienie O Harmo O Hendr	15 my 13 on 4 ickson 1	Yds Avg 119 7.9 38 2.9 27 6.8 5 5.0 3 3.0	54t 1 6 0 8 10 0 5t 1						
Passing A C Yd Krieq 34 16 23		Rt Hump		0 0.0							
Receiving No	Yds Avg Lg		ng A C Y hries23141	ds S-L TD 995-49 0	Lg IN Rt						
	78 19.5 24 35 8.8 13 30 10.0 13 46 23.0 24 28 28.0 28 11 11.0 11 5 5.0 5 Yds Avg Lg	0 Recei 0 Harm 0 Walke 0 Miller 0 Butts 0 Lewis Brenn	on 4 r 3 2 2 1 an 1	Yds Avg 21 5.3 60 20.0 58 29.0 17 8.5 39 39.0 8 8.0 -4 -4.0	9 0 33 0 44 0 5 9 0 1 39 0 0 8 0						
Punting No Yds		INT Lg Carrin		Yds Avg	40 0						
Barker 8 360 Punt Ret No Yds Carter 1 1 Mincy 1 4	Avg FC Lg 1.0 1	TD Punti 0 Kidd 0			B 120 Lg 0 5 53						
			et No Yds 4 35 0 0	8.8	14 0						
		KO Re	t No	Yds Avg	Lg TD						

1982 AFC Divisional Playoffs Miami Dolphins 34, San Diego Chargers 13 Sunday, Jan. 16, 1983 - Orange Bowl (Miami, FL)



San Diego and Miami met for second-straight year in playoffs with Dolphins turning outcome around, winning 34-13. game matched San Diego, with league's top offense averaging 450.4 yards game, versus Miami and NFL's top defense, allowing 256.9 yards game. Miami took 24-0 lead in second quarter as San Diego did year before in first quarter. San Diego tightened score on 28-yard touchdown pass from **Dan Fouts** to **Charlie Joiner** and oneyard touchdown run by Chuck Muncie, but it wasn't enough as

Dolphins marched on to victory.										
Score by Quarters San Diego Chargers Miami Dolphins		Q2 Q3 13 0 20 0	Q4 0 7	Total 13 34						
Tm Qtr Time MIA 1 6:52	Play Description (PA Moore 3 yd pass from			9	5D MIA 0 7					
MIA 2 1:28 MIA 2 4:31	(Von Schamann kick) Franklin 3 yd run (Von Lee 6 yd pass from V	(5-26, 2:53) Schamann kick) (Voodley	13-89, 5:	56)	0 14 0 21					
MIA 2 7:15 SD 2 11:14 MIA 2 13:55 SD 2 14:38 MIA 4 :42 Attendance — 71,3	(Von Schamann kick) Von Schamann 24 yd Joiner 28 yd pass fron Von Schamann 23 yd Muncie 1 yd run (Ber Woodley 7 yd run (Vo 83	f field goal (7-30) n Fouts (kick faile f field goal (7-70) nirschke kick) (5-	d) (3-28, (), 2:44) ·76, 0:43))	0 24 6 24 6 27 13 27 13 34					
Team Statistics TOTAL FIRST DOWN Rushing Passing Penalty 3RD DOWN EFF TOTAL NET YARDS Total Plays Average / Play NET YARDS RUSHINI Total Plays Average / Play NET YARDS PASSING Sacked - Yards Lo Gross Yards ATT-COMP-INT Avg. / Play	5 15 9 11 3 3 4-11-37% 7-14-50% 241 413 54 80 4.5 5.2 G 73 214 17 56 4.3 3.8 5 168 199	PUNTS No. and Blocked TOTAL RETURN Punt Return Kickoff Retu Interception PENALTIES No.: TOUCHDOWN Rushing Passing Returns EXTRA POINTS FIELD GOALS FINAL SCORE TIME OF POSS	N YARDS is urns i Returns and Yds and Lost S	SD 4-41.3 0 127 3-16 7-93 1-18 7-62 3-2 2 1 0 1-2 0-0 13 19:14	MIA 3-40.3 0 98 2-4 3-40 5-54 6-70 2-1 4 2 2 0 4-4 2-2 34 40:46					
SAN	I DIEGO		MIAN	11						
Muncie 12 Brooks 3 Cappelletti 1 Fouts 1	Yds Avg Lg TD 56 4.7 16 1 9 3.0 5 0 5 5.0 5 0 3 3.0 3 0 s S-L TD Lg IN Rt 13-23 1 28 5 325	Franklin 2	No Yds 23 96 83 7 14 3 14 1 11 2 2 -6	4.2 4.7 2.0 4.7 11.0 2.0 -3.0	Lg TD 11 1 13 0 12 0 7t 1 11 0 2 0 -3 0					
Receiving No Muncie 6 Chandler 2 Brooks 2	Yds Avg Lg TD 53 8.8 18 0 38 19.0 22 0 25 12.5 14 0	Woodley 22 1			IN Rt 3 1114.8 0 0118.8					
Sievers 2 Joiner 1 Winslow 1 Holohan 1	21 10.5 16 0 28 28.0 28t 1 18 18.0 18 0 8 8.0 8 0	Receiving Nathan Hardy Cefalo Vigorito	8 55 3 45 2 69 2 22	Avg 6.9 15.0 34.5 11.0	Lg TD 10 0 20 0 53 0 17 0					
INT No Y	Yds Avg Lg TD 18 18.0 18 0	Harris Lee	1 15 1 6	15.0 6.0	15 0 6t 1					
Punting No Yds Buford 4 165		Moore INT N Small	1 3 lo Yds 1 16		3t 1 Lg TD 16 0					
Punt RetNoYdsBrooks316	Avg FC Lg TD 5.3 0 10 0	G. Blackwood	2 19 1 20	19.0 20.0	19 0 20 0					
KO Ret No 'S Brooks 5 Sievers 1 Bauer 1	Yds Avg Lg TD 78 15.6 24 0 15 15.0 15 0 0 0.0 0 0	Punting No Orosz 3	Yds A	lvg TB						
-		Punt Ret No Vigorito 2 Kozlowski 0	4 2	vg FC 2.0 0 0.0 1	Lg TD 6 0 0 0					
		KO Ret N Walker	lo Yds	Avg	Lg TD					



1982 AFC Wild Card Playoffs San Diego Chargers 31, Pittsburgh Steelers 28 Sunday, Jan. 9, 1983 - Three Rivers Stadium (Pittsburgh, PA)



The Chargers, fifth-seeded AFC team in Super Bowl Tournament, played opening round of playoffs on road for first time, facing AFC's fourth-seeded team, Pittsburgh. After falling behind 14-3 in first quarter, Chargers took 17-14 lead at halftime on 18-yard James Brooks touchdown run and 10-yard scoring pass from Dan Fouts to Eric Sievers. With 14:10 remaining in game, Fouts threw eight-yard touchdown strike on fourth down to **Kellen Winslow** to move San Diego within four points at 28-24. And with 3:59 left to play, San Diego mounted its game-winning drive and Fouts hit Winslow on screen pass that he carried 12 yards for touchdown and victory. workhorse

of Chargers' offense was **Chuck Muncie**, who gained 126 yards on 25 attempts. It was Muncie's third-straight 100 yard performance and second-straight against league's number one rated run defense. Fouts threw for 333 yards against Steelers, his fifth

Score	e by C	uarte	rs		Q1		Q2	Q3	Q	4	Tota	I	
San E	Diego	Charge	ers.		3		14	0		4	31		
Pittst	ourgh	Steele	rs		14		0	7		7	28	3	
Tm	Qtr	Time					AT & Dri					SD	PIT
PIT	1	:12		itt recov ndersor		rooks	fumble	OT KIC	KOTT IF	i ena z	zone .	0	7
SD	1	4:50				d fiel	ld goal (1	1-91.	4:21)			3	7
PIT	1	10:06	5 Br	adshaw	l yd i	run (A	Andersor	ı kick)	(9-71			3	14
SD	2	:06					nirschke					10	14
SD PIT	2	14:32					i Fouts (Be ss from I			(/-64,	1:18)	17 17	14 21
	,	7.70		ndersor				ادماما	IGVV			1/	21
PIT	4	:50) St	allworth	n 9 yd	pass	from Bra		Ν			17	28
SD	4	6:18					86, 6:37) n Fouts (B		ko kiek	1/E 20	7.101	24	28
SD	4	14:00					n Fouts (B					31	28
		<u> </u>			, - p					(=)			
Team	Stati	stics		SD		PIT					SD		PIT
TOTA	L FIRS	T DOV	/NS	29		26	PUNTS		nd Avg	. 1-	-48.0	2-	32.5
	Jshing			6		6	Bloo				0		0
	essing enalty			19 4		19	TOTAL	KETUF t Retu		KDS	79 0-0		102 1-12
	DOWN	I EFF	9-14		6-12-5			off Re			3-36		5-90
		YARD9	5	479		422			on Reti		2-43		0-0
	otal Pla			71 6.7		62	PENAL [*] FUMBL				6-51 3-2	6	5-54 1-0
		/ Play RUSH	ING	146		6.8 97	TOUCH			.USL	3-Z 4		4
	otal Pla			29		23		hing	110		i		i
	/erage			5.0		4.2	Pass				3		2
		PASSII Yards		333 0-0		325 0-0	Reti EXTRA		·c		0 4-4		1 4-4
	ross Ya		LUST	333		325	FIELD				1-1		0-0
	COMP.		42	-21-0	39-2	28-2	FINAL S				31		28
A۱	/g. / Pl	ay		7.9		8.3	TIME O	F POS	S	3	30:23	2	9:37
		SA	AN DII	EGO					PITT	SBUR	GH		
Rush	ina	No	Yds	Avg	Lg	TD	Rushin	ıa	No	Yds	Avg	Lg	TD
Mun		25	126	5.0	17	0	Harris	-	10	35	3.5	7	0
Brool		5	20	6.7	18t		Pollard		9	47	5.2	18	0
Capp	elletti	1	0	0.0	0	0	Hawth Bradsh		2	3 12	1.5 6.0	2 11	0
Passi	ing .	A C	/ds S	-L TD	Lg IN	Rt	Diausii	avv	_	12	0.0	TT	1
Fouts		2 27 3	33 0	-0 3	33 0:	112.5	Passin Bradsha					Lg IN 40 2	
Rece	iving	No	Yds	Avg	Lg	TD	Diadolio	פכ אוו	20 32	.) 0 0	, ,	+U Z	32.4
Chan		9	124	13.8	33	0	Receiv	ing	No	Yds	Avg	Lg	TD
Wins		7 5	102	14.6 13.6	30 16	2	Harris Stallwo	orth	11	71 116	6.5 14.5	17 22	0
Sieve		2	17	8.5	10t	-	Cunnin		5	55	11.0	16	1
Mun		1	12	12.0	12	Ō	Pollard		2	29	14.5	20	Ō
Fitzk		1	8	8.0	8	0	Smith		1	40	40.0	40	0
Brook		1	4	4.0	4	0	Swann		1	14	14.0	14	0
Cahh	elletti	1	-2	-2.0	-2	0	INT		No	Yds	Avg	Lq	TD
INT		No	Yds	Avg	Lg	TD	None			·us	Avg	-9	
Laird		1	35	35.0	35	0							
Allen		1	8	8.0	8	0	Puntin Goods		o Yd : 2 6:			120 1	Lg 45
Punt	ing	No Y	ds A	vg TB	120	Lg	00003		2 0.	, ,,,	5 0	_	15
Bufo		1 4		3.0 0	0	48	Punt Re					Lg	TD
Punt	Ret N	No Yo	ls A	ra FC	Lg	TD	Woods	. 1	. 12	12.0	0	12	0
Brool				.0 1	0	0	KO Ret	t	No	Yds	Avg	Lg	TD
							Abercri	ombie	4	72	18.0	24	0
KU B				Δνα	Ιa	TD	Pollard		1		180	1.8	ñ

No Yds Avg Lg TD Pollard 3 36 12.0 36 0

1 18 18.0 18 0

KO Ret

Brooks

1981 AFC Championship Game Cincinnati Bengals 27, San Diego Chargers 7 Sunday, Jan. 10, 1982 - Riverfront Stadium (Cincinnati, OH)



The Chargers lost to Cincinnati in AFC Championship game on coldest day in NFL history. Temperature in Cincinnati dipped to nine-degrees-below-zero with wind chill factor measuring 59-below zero. Cincinnati won coin toss and elected to kick off, forcing San Diego to go into wind in first quarter. Bengals moved ahead 10-0 before teams switched directions in second period and Chargers scored on their first possession on 33-yard screen pass from Dan Fouts to Kellen Winslow and Cincinnati led 17-7 at halftime. Chargers were statistical leaders in first half, but three turnovers inside Bengals' 33-yard line proved costly. San Diego turned ball over to

start third quarter leading to another Cincinnati score, and three-yard touchdown pass from **Ken Anderson** to **Don Bass** culminated 8:08 drive in final period to clinch Bengals victory. Wes Chandler led all receivers with six catches for 79 yards and Chuck Muncie led all rushers with 23 carries and 94 yards.

Score by Quarters	Q1	Q2 Q3 Q4 Total
San Diego Chargers	0	7 0 0 7
Cincinnati Bengals	10	7 3 7 27
Tm Qtr Time	Play Description (P	
CIN 1 6:55 CIN 1 7:54	Breech 31 yd field go	
SD 2 1:26	Winslow 33 yard pas	** del 3011 (Dicced 11401) (L 12, 0.33) 0 1
55 2 1.20	(Benirschke kick) (6-5	
CIN 2 5:03	Johnson 1 yd run (Br	reech kick) (7-55, 3:21) 7 17
CIN 3 7:13	Breech 38 yd field go	
CIN 4 8:08 Attendance — 46,30		nderson (Breech kick) (14-68, 7:04) 7 2:
Attenuance — 40,50	JZ	
Team Statistics TOTAL FIRST DOWNS	SD CIN 5 18 19	SD CIN
Rushing	11 8	PUNTS No. and Avg. 2-29.5 3-30.6 Blocked 0 0
Passing	7 11	TOTAL RETURN YARDS 139 64
Penalty	0 0	Punt Returns 1-7 0-0
	5-12-42% 5-11-46%	Kickoff Returns 7-132 1-40
TOTAL NET YARDS Total Plays	301 318 61 59	Interception Returns 0-0 2-24 PENALTIES No. and Yds 2-15 3-25
Average / Play	4.9 5.4	FUMBLES No. and Lost 4-2 3-15
NET YARDS RUSHING		TOUCHDOWNS 1 3
Total Plays	31 36	Rushing 0 1
Average / Play	4.1 3.9	Passing 1 2
NET YARDS PASSING Sacked - Yards Los		Returns 0 0 EXTRA POINTS 1-1 3-3
Gross Yards	185 175	FIELD GOALS 0-2 2-2
ATT-COMP-INT	28-15-2 23-15-0	FINAL SCORE 7 27
Avg. / Play	5.8 7.6	TIME OF POSS 29:42 30:18
CAN	DIECO	
		CINICININIATI
	DIEGO	CINCINNATI
Rushing No Y	ds Avg Lg TD	Rushing No Yds Avg Lg TD
Rushing No Y Muncie 23	'ds Avg Lg TD 94 4.1 11 0	Rushing No Yds Avg Lg TD Johnson 21 80 3.8 11 1
Rushing No Y Muncie 23	ds Avg Lg TD	Rushing No Yds Avg Lg TD
Rushing No Y Muncie 23 Brooks 6	'ds Avg Lg TD 94 4.1 11 0 23 3.8 9 0	Rushing No Yds Avg Lg TD Johnson 21 80 3.8 11 1 Anderson 5 39 7.8 13 0
RushingNoYMuncie23Brooks6Fouts1Cappelletti1	Yds Avg Lg TD 94 4.1 11 0 23 3.8 9 0 6 6.0 6 0 5 5.0 5 0	Rushing No Yds Avg Lg TD Johnson 21 80 3.8 11 1 Anderson 5 39 7.8 13 0 Alexander 9 22 2.4 4 0 Collinsworth 1 2 2.0 2 0
RushingNoYMuncie23Brooks6Fouts1Cappelletti1	Yelds Avg Lg TD 94 4.1 11 0 23 3.8 9 0 6 6.0 6 0 5 5.0 5 0	Rushing No Yds Avg Lg TD Johnson 21 80 3.8 11 1 Anderson 5 39 7.8 13 0 Alexander 9 22 2.4 4 0 Collinsworth 1 2 2.0 2 0
Rushing No Y Muncie 23 Brooks 6 Fouts 1 Cappelletti 1	ds Avg Lg TD 94 4.1 11 0 23 3.8 9 0 6 6.0 6 0 5 5.0 5 0 c 5-L TD Lg IN Rt 2-12 1 33t 2 564	Rushing No Yds Avg Lg TD Johnson 21 80 3.8 11 1 Anderson 5 39 7.8 13 0 Alexander 9 22 2.4 4 0 Collinsworth 1 2 2.0 2 0
Rushing No Y Muncie 23 B Brooks 6 6 Fouts 1 C Cappellett 1 2 Passing Fouts 28 15 185 Receiving No Y	ds Avg Lg TD 94 4.1 11 0 23 3.8 9 0 6 6.0 6 0 5 5.0 5 0 8 5-L TD Lg IN Rt 2-12 1 33t 2 564 (ds Avg Lg TD	Rushing No Yds Avg Lg TD Johnson 21 80 3.8 11 1 Anderson 5 39 7.8 13 0 Alexander 9 22 2.4 4 0 Collinsworth 1 2 2.0 2 0 Passing A C Yds S-L TD Lg IN R Anderson 22 14 161 0-0 2 19 01158 Thompson 1 1 14 0-0 0 14 0118
Rushing No Y Muncie 23 B Brooks 6 E Fouts 1 C Cappellett 1 V Vassing 28 15 185 Receiving No Y Chandler 6 6	ds Avg Lg TD 94 4.1 11 0 23 3.8 9 0 6 6 6.0 6 0 5 5.0 5 0 6 S-L TD Lg IN Rt 2-12 1 33t 2 564 dds Avg Lg TD 79 13.2 25 0	No Yds Avg Lg TD
Rushing No Y Muncie 23 Brooks 6 Fouts 1 Cappelletti 1 Cappelletti 1 2 1 Passing of the fouts 28 15 185 185 Receving Chandler No Y Chandler 6 Winslow 6	ds Avg Lg TD 94 4.1 11 0 23 3.8 9 0 6 6.0 6 0 5 5.0 5 0 8 5-L TD Lg IN Rt 2-12 1 33t 2 564 (ds Avg Lg TD	Rushing No Yds Avg Lg TD Johnson 21 80 3.8 11 1 Anderson 5 39 7.8 13 0 Alexander 9 22 2.4 4 0 Collinsworth 1 2 2.0 2 0 Passing A C Yds S-L TD Lg IN R Anderson 22 14 161 0-0 2 19 01158 Thompson 1 1 14 0-0 0 14 0118
Rushing No Y Muncie 23 Brooks 6 Fouts 1 1 Cappellett 1 1 Passing A C Vds Fouts 28 15 185 Receiving No Y Chandler 6 Winslow 3 Joiner 3 3 Brooks 2 2	ds Avg Lg TD 94 4.1 11 0 23 3.8 9 0 6 6 0.0 6 0 5 5.0 5 0 6 S-L TD Lg IN Rt 2-12 1 33t 2 56.4 ds Avg Lg TD 79 13.2 25 0 47 15.7 33t 1 11 13.7 21 0 5 2.5 4 0	Rushing
Rushing No Y Muncie 23 Brooks 6 Fouts 1 1 Cappellett 1 1 Passing A C Vds Fouts 28 15 185 Receiving No Y Chandler 6 Winslow 3 Joiner 3 3 Brooks 2 2	ds Avg Lg TD 94 4.1 11 0 23 3.8 9 0 6 6.0 6 0 5 5 5.0 5 0 8 5-L TD Lg IN Rt 2-12 1 33t 2 564 ds Avg Lg TD 79 13.2 25 0 79 13.2 25 0 47 15.7 33t 1 41 13.7 21 0	Rushing
Rushing 23 Brooks 6 Fouts 1 Cappellett 1 Passing A C Yds Fouts 28 15 185 Receiving No Y Winslow 6 Winslow 3 Joiner 3 Brooks 2 2 Sievers 12	ds Avg Lg TD 94 4.1 11 0 23 3.8 9 0 6 6.0 6 0 5 5.0 5 0 8 S-L TD Lg IN Rt 2-12 1 33t 2 564 ds Avg Lg TD 47 15.7 33t 1 41 13.7 21 0 5 2.5 4 0 13 13.0 13 0	No Yds Avg Lg TD
Rushing 23 Brooks 6 Fouts 1 Cappellett 1 Passing A C Yds Fouts 28 15 185 Receiving No Y Winslow 6 Winslow 3 Joiner 3 Brooks 2 2 Sievers 12	ds Avg Lg TD 94 4.1 11 0 23 3.8 9 0 6 6 0.0 6 0 5 5.0 5 0 6 S-L TD Lg IN Rt 2-12 1 33t 2 56.4 ds Avg Lg TD 79 13.2 25 0 47 15.7 33t 1 11 13.7 21 0 5 2.5 4 0	Rushing
Numrice Numrice 23 Brooks 6 Fouts 1 Cappelletti 1 Passing A C Vascount Fouts 28 15 185 185 Receiving Numrice Chandler 3 Joiner 3 Brooks 2 Sievers 1 None Numrice Numrice Numr	ds Avg Lg TD 94 4.1 11 0 23 3.8 9 0 6 6.0 6 0 5 5.0 5 5 5 5.0 5 5 6 6.0 6 0 6 5 5.0 5 6 2 138 R 6 2 133 2 7 13.2 25 6 6 4 0 1 7 13.7 21 0 5 2.5 4 0 13 13.0 13 0	Rushing
Number	ds Avg Lg TD 94 4.1 11 0 23 3.8 9 0 6 6.0 6 6 0 5 5.0 5 0 8 S-L TD Lg IN Rt 2-12 1 33t 2 56.4 Y 79 13.2 25 0 0 47 15.7 33t 1 1 0 1 1 1 1 1 1 0 1 0 1 0 1 0 1 0 1 0 1 0 0 1 0 1 0	Rushing
Numrice Numrice 23 Brooks 6 Fouts 1 Cappelletti 1 Passing A C Vascount Fouts 28 15 185 185 Receiving Numrice Chandler 3 Joiner 3 Brooks 2 Sievers 1 None Numrice Numrice Numr	ds Avg Lg TD 94 4.1 11 0 23 3.8 9 0 6 6.0 6 0 5 5.0 5 5 5 5.0 5 5 6 6.0 6 0 6 5 5.0 5 6 2 138 R 6 2 133 2 7 13.2 25 6 6 4 0 1 7 13.7 21 0 5 2.5 4 0 13 13.0 13 0	Rushing
Number	ds Avg Lg TD 94 4.1 11 0 23 3.8 9 0 6 6.0 6 0 6 5.5 0 5 cs S-L TD Lg IN Rt t-2-12 1 33t 2 564 ds Avg Lg TD 47 15.7 33t 1 41 13.7 21 0 5 2.5 4 0 13 13.0 13 0 ds Avg Lg TD	Rushing
Numrie Numerie Nume	ds Avg Lg TD 94 4.1 11 0 23 3.8 9 0 6 6.0 6 0 6 5.5 0 5 cs S-L TD Lg IN Rt t-2-12 1 33t 2 564 ds Avg Lg TD 47 15.7 33t 1 41 13.7 21 0 5 2.5 4 0 13 13.0 13 0 ds Avg Lg TD	Rushing
Number Number Number	ds Avg Lg TD 94 4.1 11 0 23 3.8 9 0 6 6.0 6 0 6 5.0 5 0 5.5-L TD Lg IN Rt 2-12 1.33t 2 564 6 Avg Lg TD 47 15.7 33t 1 41 13.7 21 0 65 2.5 4.9 TD 41 13.7 21 0 13 13.0 13 0 7ds Avg Lg TD 4 4 4 4 4 4 15.7 33t 1 0 7ds Avg Lg TD	Rushing
Number	ds Avg Lg TD 94 4.1 11 0 23 3.8 9 0 6 6.0 6 6 5 5.0 5 0 8 S-L TD Lg IN Rt 2-12 1 33t 2 56.4 Y TD TD	Rushing
Rushing 23 Power Mincie 23 Prooks 6 6 Fouts 1 Passing 28 15 185 Power Mincie 29 Power Mincie 2	ds Avg Lg TD 94 4.1 11 0 23 3.8 9 0 6 6 6 6 6 6 0 0 5 0 0 5 0 0 5 0 0 8 5 0 0 0 5 5 0 0 0 0 7 0 0 0 0 0 0 0 0 0 0 32 0 0 0 3 2 0 0 0 3 0 0 0 3 0 0 0 3 0 0 3 0 0 3 0 0 0 3 0 0 0 3 0 0 0 3 0 0 0 0 0 0 0 0 0 0 0 0 0 0 0 0 0	Rushing
Numrice 23 10 10 10 10 10 10 10 1	ds Avg Lg TD 94 4.1 11 0 23 3.8 9 0 6 6.0 6 6 5 5.0 5 0 8 S-L TD Lg IN Rt 2-12 1 33t 2 56.4 Y TD TD	Rushing
Number Number	ds Avg Lg TD 94 4.1 11 0 23 3.8 9 0 6 0 0 6 0 <	Rushing
Number Number	ds Avg Lg TD 94 4.1 11 0 23 3.8 9 0 6 0 0 6 0 <	Rushing

1981 AFC Divisional Playoffs San Diego Chargers 41, Miami Dolphins 38 (OT) Saturday, Jan. 2, 1982 - Orange Bowl (Miami, FL)



The Chargers traveled to Miami's Orange Bowl to face AFC East Division champion Miami and won epic struggle, 41-38, on 29-yard **Rolf Benirscke** field goal at 13:52 mark of first overtime period. San Diego jumped out to early 24-0 lead, only to have Dolphins close gap under direction of substitute quarterback **Don Strock**. score was 24-17 at halftime and in second half Dolphins knotted score at 24 and again at 31 before assuming their first lead, 38-31, on 12-yard run by **Tony Nathan**. But late in fourth quarter after Dolphin turnover, **Dan Fouts** threw eight-yard TD pass to **James Brooks** with 58 seconds left in regulation to tie game, 38-38. With

four seconds left Dolphins had chance to win it but Miami's 43-yard field goal try was blocked by **Kellen Winslow**, sending game into overtime. In OT Benirschke missed 27-yard attempt and Uwe Von Schamann had another attempt blocked, this time by **Leroy Jones**. Ultimately, Chargers' game-winning drive was highlighted by receptions of 20 and 29 yards by **Wes Chandler** and **Charlie Joiner**, respectively. Fouts set division playoff passing records for completions, attempts and yards, as did Winslow with 13 catches. Chandler had 56-yard punt return for touchdown for Chargers, first-ever punt return for touchdown in AFC divisional playoff game. Chargers broke total 15 divisional playoff team records and tied two others.

	Quarter			and tie		Q2 Q3	3	Q4	OŢ	Tota	
San Diego Miami Dolp	Charge			24 0		0 7	7	7 7	3	4	
Tm Qtr SD 1 SD 1 SD 1 SD 1 MIA 2 MIA 2 MIA 2 MIA 3 SD 3 MIA 3 MIA 3 MIA 4 SD 4 SD 5 Attendance	5:11 7:36 11:02 13:29 6:29 12:15 15:00 4:10 10:45 13:32 :07 14:02 13:52	Berro Chair Mu Bro Vori Ross Nati pass Ross Wiri Harri Nati Bro Berro	nirschke andler S incie 1 y oks 8 yd n Schar ie 1 yd p ithan 25 is from ie 15 yd p nslow 25 dy 50 yd than 12 oks 9 yd	ription 3 2 yo 6 yd run 1 pass fron syd rur Strock pass fron yd pass yd pass	d fiel punt (Ber rom F 84 yc m Stro m Stro ss fror rom St in (Vo rom F	AT & Drive) d goal (9-64 return (Beni rirschke kick rotus (Benirsch d field goal (1) ook (Von Schan lateral from n ook (Von Schan Fouts (Benirsch ook) (Von Schan fouts (Benirsch d goal (6-74	, 5:11 rschk) (7-2 ike kic 10-63 mann k kick) I mann k ichke kic ike kic ike kic	L) e kick) 9, 3:16) k) (3-11, 3, 3:34) kick) (7-39 s after 1 (4-63, 0 kick) (6-60 kick) (6-82 k) (2-15, k) (10-82	0:48) 9; 3:59) 1:5 yd 1:30) 1; 4:10) 10; 2:24) 13; 2:47) 10; 0:54)		MIA 0 0 0 0 0 3 10 17 24 24 31 38 38
Team Stati TOTAL FIRS Rushing Passing Penalty 3RD DOWN TOTAL NET TOTAL NET TOTAL NET TOTAL Pla Average NET YARDS TOTAL Pla Average NET YARDS Sacked Gross Y& ATT-COMP Avg. / Pl	N EFF YARDS YES Play RUSHI RYS Play Play FRASIN YARDS	8-15- ; NG NG Lost	\$D 33 10 21 2 -53% 8 564 85 6.6 149 29 5.1 415 2-18 433 -33-1 7.4	8-16-5 4 3- 41-3(466 78 6.0 78 28 2.8 388 -29 417	PUNTS No. Blocked TOTAL RETI Punt Re Kickoff I Intercep PENMBLES I TOUCHDO' Rushing Returns EXTRA POII FINAL SCOI TIME OF PC	URN ' turns Return vition F No. a No. ar WNS NTS LS RE	YARDS ns Returns nd Yds nd Lost	\$D 4-40.3 0 189 2-64 6-90 2-35 8-45 3-3 5 1 5-5 2-4 41 37:44	5-4 1 6 1 7	MIA 42.0 0 140 1-12 5-98 1-30 7-44 2-1 5 1-3 38 6:08
-		N DIE	GO					MIAM	1		
Rushing Muncie Brooks	No 24 3 2	Yds 120 19 10	Avg 5.0 6.3 5.0	18 14 8	TD 1 0 0	Rushing Nathan Franklin Woodley Hill	No 14 9	Yds 48 6 10	Avg 3.4 0.7 10.0 2.7	Lg 12t 3 10	0
Fouts					D+					4	0
Passing 5 Fouts 5 Muncie Receiving	A C Y 3 33 4 1 0	0 0-0	8 3 4 0 0 Avg	0 0 3 Lg	TD		2 28	Yds S- 397 0- 20 3-2	6.0 - L TD -0 4.5	6	0 Rt 118.8
Fouts 5 Passing 5 Fouts 5 Muncie Receiving Winslow Joiner Chandler Brooks Muncie Scales INT Edwards	A C Y 3 33 4 1 0 No 13 7 6 4 2 1 No 1	33 2-1: 0 0-0 Yds 166 108 106 31 5 17 Yds 35	8 3 4 0 0 0 Avg 12.8 15.4 17.7 7.8 2.5 17.0 Avg 35.0	47 1 1 1 0 0 3 1 39 47 9t 8 17 Lg 35	99.0 39.6 TD 1 0 0 2 0 0	Passing Strock 4	A C	Yds S-397 0-20 3-2 Yds 108 106 89 37 8 62 12	6.0 - L TD -0 4.5	6 Lg IN 50t 1:	0 Rt 1188 12.5 TD 1 0 1 2 0
Fouts Passing Fouts 5 Muncie Receiving Winslow Joiner Chandler Brooks Muncie Scales INT Edwards Buchanon	A C Y 3 33 4 1 0 No 13 7 6 4 2 1 No	33 2-1: 0 0-1 Yds 166 108 106 31 5 17 Yds 35 0	8 3 4 0 0 0 Avg 12.8 15.4 17.7 7.8 2.5 17.0 Avg 35.0 0.0	47 1 9 1 9 1 1 1 1 1 1 1 1 1 1 1 1 1 1 1	99.0 39.6 TD 0 0 2 0 0 TD 0	Passing Strock 4 Woodley Receiving Nathan Harris Hardy Rose Cefalo Vigorito	A C 2 28 5 2 NG 8 6 5 4 3 2 2 2 NG	Yds S-397 0-20 3-2 Yds 108 106 89 37 62 12 3	6.0 -L TD -0 4 5 29 0 Avg 13.5 17.7 17.8 9.3 20.7 6.0	6 Lg IN 50t 1: 15 1 Lg 27 30 50t 15t 23 8 2 Lg 8	0 R: 1188 12.5 TD 1 0
Fouts Passing Fouts 5 Fouts 5 Muncie FReceiving Winslow Joiner Chandler Frooks Muncie Scales INT Edwards Buchanon Punting Roberts Punt Ret N	A C Y 3 33 4 1 0 No 13 7 6 4 2 1 No 11 1 No Y 6 4 16 No Y do Y	33 2-13 0 0-1 Yds 166 108 106 31 5 17 Yds 35 0	8 3 4 0 0 0 Avg 12.8 15.4 17.7 7.8 2.5 17.0 Avg 35.0 0.0 /g TB 1.3 3	47 1 9 1 9 1 1 1 1 1 1 1 1 1 1 1 1 1 1 1	99.0 39.6 TD 1 0 0 2 0 0 0 TD 0 0 TD	Passing Strock 4 Woodley Receiving Nathan Harris Hardy Rose Cefalo Vigorito Hill INT Blackwood	A C 2 28 5 2 Nd 8 6 5 4 3 2 2 2 Nd 1 1 0 0 0 0 0 0 0 0 0 0 0 0 0 0 0 0 0	Yds S-397 0-20 3-2 Yds 108 108 106 89 37 62 12 3 Yds 8 22	6.0 -L TD 100 4 5 29 0 20	6	0 Ri 1118.8 12.5 TD 1 0 0 0 0 0 TD 0 0
Fouts Passing Fouts 5 Fouts 5 Muncie Receiving Winslow Joiner Chandler Brooks Muncie Scales INT Edwards Buchanon Punting	A C Y 3 33 4 1 0 No 13 7 6 4 2 1 No 11 1 No Y 6 4 16 No Y do Y	33 2-1: 0 0-1 Yds 166 108 106 31 5 17 Yds 35 0 ds Av	8 3 4 0 0 0 Avg 12.8 15.4 17.7 7.8 2.5 17.0 Avg 35.0 0.0 /g TB 1.3 3	47 1 9 0 0 3 1 3 1 3 9 4 7 9 t 8 1 7	99.0 39.6 TD 1 0 0 0 TD 0 0 TD 0 1 TD 1	Passing Strock 4 Woodley Receiving Nathan Harris Hardy Rose Cefalo Vigorito Hill INT Blackwood Small Punting Orosz Punt Ret N	A C 2 288 5 2 No 8 6 6 5 4 3 2 2 2 No 1 1 1 0 0 5 2 2 1 No 1 1 1 0 0 1 1 1 1 1 1 1 1 1 1 1 1 1 1	Yds S 397 0-0-20 3-2 Yds 8 108 8 108 6 106 6 89 9 37 8 62 2 12 2 3 Yds Av 12 12 12	Avg 13.5 17.7 17.8 9.3 20.7 6.0 1.5 Avg TB 8.0 	6	0 Rt 118.1 12.5 TD 1 0 0 0 0 0 0

1980 AFC Championship Game Oakland Raiders 34, San Diego Chargers 27 Sunday, Jan. 11, 1981 - Jack Murphy Stadium (San Diego, CA)



Score by Quarters

Whittington 4

67 36 16.8

Oakland took 28-7 lead in first half and then held off late San Diego bid to beat Chargers for American Football Conference championship. On third play from scrimmage, Raiders quarterback Jim Plunkett had pass bounce off hands of his intended receiver $\mbox{\bf Kenny King}$ and into grasp of $\mbox{\bf Raymond Chester},$ who took pass in for 65-yard score. San Diego's initial drive was halted when **John Jefferson** slipped on wet turf and **Dan Fouts**' pass zipped into hands of defender Lester Hayes. Chargers tied score minutes later on 48-yard pass from Fouts to **Charlie Joiner** but Oakland retaliated with 76-yard scoring drive, aided by Plunkett pass to **Cliff Branch** for 48

yards and pass interference penalty. By end of the first quarter, Oakland led 21-7, and two quarterbacks had combined for 314 yards passing. Oakland later scored on three-yard run by **Mark Van Eeghen**, making score 28-7. San Diego scored near end of first half on eight-yard pass from Fouts to Joiner. In third quarter, Rolf Benirschke kicked field goal and **Chuck Muncie** scored from six yards to narrow Raiders' lead to 28-24. Oakland then marched 68 and 37 yards to set up two Chris Bahr field goals while running 10:38 off clock. Trailing 34-24 Chargers drove for field goal from Benirschke that left them one touchdown behind with 6:52 to play, but Oakland controlled ball for final 6:52 and held on for victory.

Q1 Q2

Oakla San E		aiders Chargers	21 7 3 3 7 7 10 3	34 3 27		
Tm	Qtr	Time	Play Description (PAT & Drive)		AK	SD
OAK	1	1:35	Chester 65 yd pass from Plunkett (Bahr kick) (3	1-71, 1:26)	0	7
SD	1	7:04	Joiner 48 yd pass from Fouts (Benirschke kick) (3-62, 1:21)	7	7
OAK	1	11:14	Plunkett 5 yd run (Bahr kick) (7-76, 4:00)		14	7
OAK	1	13:25	King 21 yd pass from Plunkett (Bahr kick) (4-4		21	7
OAK	2	8:34	Van Eeghen 3 yd run (Bahr kick) (7-29, 3:3		28	7
SD	2	13:55	Joiner 8 yd pass from Fouts (Benirschke kick) (3	L3-64, 5:00)	28	14
SD	3	4:34	Benirschke 26 yd field goal (12-68, 4:26)		28	17
SD	3	8:47	Muncie 6 yd run (Benirschke kick) (6-41, 2	:29)	28	24
OAK	3	14:11	Bahr 27 yd field goal (9-68, 5:15)		31	24
OAK	4	5:14	Bahr 33 yd field goal (10-37, 5:14)		34	24
SD	4	8:08	Benirschke 27 yd field goal (12-72, 2:48)		34	27
Atten	danc	e — 52,42	8			

Team Statistics	OAK	SD		OAK	SD
TOTAL FIRST DOWNS	21	26	PUNTS No. and Avg.	4-56.0	2-40.5
Rushing	8	6	Blocked	0	0
Passing	12	17	TOTAL RETURN YARDS	164	140
Penalty	1	3	Punt Returns	2-20	2-41
3RD DOWN EFF 9-16	5-56%	8-13-62%	Kickoff Returns	6-103	6-99
TOTAL NET YARDS	362	434	Interception Returns	2-41	0-0
Total Plays	66	71	PENALTIES No. and Yds	7-54	6-45
Average / Play	5.5	6.1	FUMBLES No. and Lost	0-0	5-1
NET YARDS RUSHING	138	83	TOUCHDOWNS	4	3
Total Plays	42	23	Rushing	2	1
Average / Play	3.3	3.6	Passing	2	2
NET YARDS PASSING	224	351	Returns	0	0
Sacked - Yards Lost	6-37	2-13	EXTRA POINTS	4-4	3-3
Gross Yards	261	364	FIELD GOALS	2-2	2-2
	3-14-0	46-23-2	FINAL SCORE	34	27
Avg. / Play	9.3	7.3	TIME OF POSS	35:03	24:57

Gross Yards ATT-COMP-INT Avg. / Play	261	364 46-23-2	FIELD GOALS FINAL SCORE TIME OF POSS	2-2 34 35:03	2-2 27 24:57
0	AKLAND		SA	N DIEGO	
Rushing No Van Eeghen 20 King 11 Jensen 2 Plunkett 4 Whittington 5	5 1.0	5t 1 2 0	Thomas 12 Muncie 9 Fouts 1 Smith 1	48 4.0 34 3.8 2 2.0 -1 -1.0	9 0 16 1 2 0 -1 0
			Winslow 1 1		28 0118.8
Chester 5 Branch 3 King 2	Yds Avg 102 20.4 78 26.0 43 21.5 27 13.5 11 5.5	Lg TD 65t 1 48 0 22 1 16 0 6 0	Receiving No Joiner 6 Thomas 5 Jefferson 4 Smith 3 Winslow 3 Muncie 2	Yds Avg 130 21.7 40 8.0 71 17.8 76 25.3 42 14.0 5 2.5	
INT No Owens 1 Hayes 1	Yds Avg 25 25.0 16 16.0	Lg TD 25 0 16 0	INT No None	Yds Avg	Lg TD
	ds Avg TB 24 56.0 1		Punting No Yo Partridge 2		120 Lg 0 41
Punt Ret No Yd Matthews 2 2		Lg TD 14 0	Punt Ret No Yd Fuller 2 4	s Avg FC 1 20.5 1	
KO Ret No Whittington 4		Lg TD 24 0	KO Ret No Bauer 5	Yds Avg 89 17.8	Lg TD 27 0

10

0 Duncan

21

1980 AFC Divisonal Playoffs San Diego Chargers 20, Buffalo Bills 14 Saturday, Jan. 3, 1981 - San Diego Stadium (San Diego, CA)



Quarterback Dan Fouts connected with Ron Smith on 50-yard touchdown pass with 2:08 remaining in fourth quarter for gamewinning score. Fouts completed pass on 3rd-and-10 with Chargers trailing 14-13. With win Chargers advanced to American Football Conference Championship Game against Oakland. Fouts completed 22 of 37 passes for 314 yards and two touchdowns, 20th 300-yard game of his career. San Diego's defense held Buffalo to 97 yards rushing. 50-yard, game-winning touchdown catch was longest of Smith's career. Down 14-3 at half, momentum changed in third quarter with Chargers going 70 yards in four plays for touch-

down on first series. **Chuck Muncie** ran for 18 yards, then **Charlie Joiner** caught 45-yard pass and two plays later, Joiner capped off drive with nine-yard scoring reception, making score 14-10. Down 14-13 after field goal, Chargers started their

reception, making score 14-10. Down 14-15 after fried goal, charges started trien final drive at Buffalo 31-yard line with 3:59 to play. Passes to Mike Thomas and John Jefferson put ball at midfield, setting stage for Fouts' game-winner to Smith.												
Score by Quarters Buffalo Bills San Diego Chargers	Q1 0 3	Q2 Q3 14 0 7	Q4 0 10	Total 14 20								
SD 1 11:16 Benirschke BUF 2 :44 Leaks 1 yd BUF 2 14:44 Lewis 9 yd p SD 3 1:34 Joiner 9 yd p SD 4 :51 Benirschke	22 yd fiel run (Mike ass from Fer pass from Fc 22 yd fiel	AT & Drive) d goal (12-69, -Mayer kick) (1 rguson (Mike-Ma outs (Benirschke d goal (8-45, 4 Fouts (Benirschke	.2-72, 4:20 yer kick) (4-3 kick) (4-70, 1 +:13)) 3,1:32) 14 :25) 14	3 7 3 4 3 4 10 4 13							
Team Statistics BUF TOTAL FIRST DOWNS 1.7 Rushing 6 Passing 9 Penalty 2 3RD DOWN EFF 5-14-36% TOTAL NET YARDS 244 Total Plays 3.7 NET YARDS RUSHING 97 Total Plays 2.9 NET YARDS PASSING 147 Sacked - Yards Lost 133 Gross Yards 180 ATT-COMP-INT 30-15-3 Avg / Play 4.5	\$D 21 6 14 1 1-11-18% 397 64 6.2 96 25 38 301 2-13 314 37-22-1 7.7	PUNTS No. ar Blocked TOTAL RETUR Punt Retu Kickoff Re Interceptic PENALTIES N FUMBLES NO TOUCHDOW Rushing Passing Returns EXTRA POINT FIELD GOALS FINAL SCORE TIME OF POS	RN YARDS rns turns turns on Returns o. and Yds . and Lost NS	BUF 5-44.5 0 97 2-13 5-84 1-0 5-40 0-0 2 1 1 0 2-2 0-2 14 33:14	4-27.8 1 126 3-29 3-50 3-47 6-66 3-2 2 0 2-2 2-3 2-3 26:46							
BUFFALO			SAN DIE									
Rushing No Yds Avg Cribbs 18 53 2.9 Manucci 2 21 10.5 Brown 9 17 1.9 Leaks 4 6 1.5	9 0 15 0 5 0 2 1	Rushing Muncie Thomas Fouts	No Yds 18 80 5 22 2 -6	4.4 1 4.4	. g TD .8 0 .8 0 .3 0							
Passing A C Yds S-L TD L Ferguson 24 15 180 3-33 1 1	.g IN Rt .9 3 59.7		C Yds S- 22 314 2-1		IN Rt 1 93.8							
	0 0 39.6 Lg TD	Receiving Jefferson Muncie Joiner	No Yds 7 102 6 53 4 83	14.6 2 8.8 1	.g TD 14 0 .6 0							
Brammer 4 62 15.5 Cribbs 4 36 9.0 Lewis 3 45 15.0 Butler 2 19 9.5 Leaks 1 17 17.0 Hooks 1 1 1.0	19 0 11 0 18 1 12 0 17 0 1 0	McCrary Smith Winslow Thomas	4 83 2 19 1 50 1 5 1 2	9.5 1	1 0 00t 1 5 0 2 0							
INT No Yds Avg Simpson 1 0 0.0	Lg TD 0	INT Edwards Fuller	No Yds 2 27 1 20	Avg L 13.5 1 20.0 2	5 0							
PuntingNoYdsAvgTBCater626744.52	I20 Lg 0 55			vg TB I2 7.0 0	.0 Lg 0 52							

 Avg
 FC
 Lg
 TD
 Punt Ret
 No
 Yds
 Avg
 FC
 Lg
 TD

 6.5
 0
 7
 0
 Fuller
 3
 29
 9.7
 1
 11
 0

3 29 9.7

 No
 Yds
 Avg
 Lg
 TD

 2
 39
 19.5
 25
 0

 1
 11
 11.0
 11
 0

0 Fuller

Bauer Duncan

 No
 Yds
 Avg
 Lg
 TD
 KO Ret

 5
 84
 16.8
 26
 0
 Bauer

Punt Ret No Yds 2 13 6.5 0

Solomon

1979 AFC Divisonal Playoffs Houston Oilers 17, San Diego Chargers 14 Saturday, Dec. 29, 1979 - San Diego Stadium (San Diego, CA)



The Chargers 1979 season, featuring one of best teams in franchise history, ended in disappointment as Bolts fell to Houston Oilers, 17-14, in Divisonal Playoff game at San Diego Stadium. Chargers were rolling early and took 7-0 lead on **Clarence Williams**' one-yard touchdown on Bolts first offensive possession of game. But Houston scored 10 unanswered points in second quarter and led at half, 10-7. On opening drive of third quarter, San Diego reclaimed lead when Lydell Mitchell scored on eight-yard run for 14-10 lead. Houston came back later in quarter as Mike Renfro caught 47-yard touchdown pass from Gifford Nielsen and Oilers jumped back out to

02 04

17-14 lead. Chargers tried to fight back in fourth quarter, but two **Dan Fourts** interceptions proved costly and Houston upset Chargers and eliminated them from playoffs.

01 02

Houston O		0 10		0	17							
San Diego	Chargers	7 () 7	0	14							
Tm Qtr	Time	Play Description (PAT	& Drive)		HOU	SD						
SD 1	10:11		Williams 1 yd run (Wood kick) (11-81, 4:08)									
HOU 2	10:58	Fritsch 26 yd field goal			3	7						
HOU 2	14:41	Clark 1 yd run (Fritsch k	ick) (8-38, 2	:40)	10	7						
SD 3	1:52	Mitchell 8 yd run (Wooi Renfro 47 yd pass from Ni			10	14						
HOU 3) 17	14										
Attendance												

Team Statistics HOL	J SD		HOU	SD
TOTAL FIRST DOWNS 15	5 25	PUNTS No. and Avg.	6-40.7	2-32.0
Rushing 9	9 6	Blocked	0	0
Passing 5	17	TOTAL RETURN YARDS	89	113
Penalty 1	. 2	Punt Returns	1-25	3-29
3RD DOWN EFF 8-16-50%	7-13-54%	Kickoff Returns	3-53	4-84
TOTAL NET YARDS 259	380	Interception Returns	5-11	1-0
Total Plays 59	68	PENALTIES No. and Yds	5-45	6-30
Average / Play 4.4	5.6	FUMBLES No. and Lost	0-0	0-0
NET YARDS RUSHING 148	63	TOUCHDOWNS	2	2
Total Plays 40) 19	Rushing	1	2
Average / Play 3.7	3.3	Passing	1	0
NET YARDS PASSING 111	. 317	Returns	0	0
Sacked - Yards Lost 0-0	2-16	EXTRA POINTS	2-2	2-2
Gross Yards 111	. 333	FIELD GOALS	1-1	0-1
ATT-COMP-INT 19-10-1	47-25-5	FINAL SCORE	17	14
Avg. / Play 5.8	6.5	TIME OF POSS	30:06	29:54

	00510	אוע			JAN DIEGO							
No	Yds	Avg	Lg	TD	Rushing	No	Yds	Avg	Lg	TD		

SAN DIEGO

No **Yds** 60 Avg

Owens

Bauer

HOUSTON

Punt Ret No Yds Avg FC Lg TD

1 25 0 KO Ret

Avg Lg TD

185

16 16.0

1 25 25.0

No Yds

Rushina

Ellender

Hartwig Ellender

Rusillig	IVO	Tus	Avy	Ly	טו	Rusilling	INO	ius	Avy	Ly	טו
Carpenter	18	67	3.7	11	0	Mitchell	8	33	4.1	8t	1
Wilson	11	39	3.5	14	0	C. Williams	11	30	2.7	8	1
Clark	9	30	3.3	11	1						
Nielsen	2	12	6.0	14	0	Passing A	C١	'ds S-L	. TD	La IN	Rt
								33 2-16			
Passing A	CY	ds S-I	L TD I	a IN	Rt						
			14			Receiving	No	Yds	Ava	Lg	TD
111000011 10	10 1				00.5	Joiner	4	81	20.3	30	0
Receiving	No	Yds	Avg	Lg	TD	lefferson	4	70	17.5	21	0
Carpenter	4	23	5.8	7	.0	Klein	5	41	8.2	16	0
T. Wilson	3	16	5.3	10	0	C. Williams	4	30	7.5	12	0
Renfro	í	47	47.0	47t	1	Mitchell	4	26	6.5	9	0
					_					-	-
Coleman	1	13	13.0	13	0	Floyd	3	51	17.0	23	0
Barber	1	12	12.0	12	0	McCrary	1	34	34.0	34	0
INT	No	Yds	Avq	Lg	TD	INT	No	Yds	Ava	Lg	TD
Perry	4	0	0.0	-0	0	M. Williams	1	0	0.0	-0	0
Reinfeldt	Ó	8		8	0	TVI. VVIIIIGITIS	_	0	0.0		
J.C. Wilson	1	3	3.0	3	0	Punting N	o Y	de Av	q TB	120	La
J.C. VVIIJOIT			5.0		U			54 32.		0	35
Punting N	lo Yo	ls Av	q TB	120	Lg	******	_ (, , ,,,,,,,,,,,,,,,,,,,,,,,,,,,,,,,,,,,		0	23
	6 24			2	50	Punt Ret No	yd c	s Avo	ı FC	Lg	TD
. G. S.Cy	0 2		., 0	_	20		3 2			15	.0

1965 AFL Championship Game Buffalo Bills 23, San Diego Chargers 0 Sunday, Dec. 26, 1965 - Balboa Stadium (San Diego, CA)



It was same two teams that met in 1964 Championship game with scene shifting from East to West Coast. But there obviously was no hometown advantage for San Diego Chargers. Coach **Lou Saban's** Buffalo Bills found 59-degree weather much to their liking in San Diego's Balboa Stadium, rolling to 23-0 victory before 30,361 downhearted fans. San Diego's offensive unit was unable to generate any type of serious attack after first quarter and **Jack** Kemp-led Bills broke loose in second period. Kemp teamed with end Ernie Warlick for initial score, 18-yard pass play capping 60-yard drive. Just 2:20 later, Bills struck again on 74-yard punt return by Butch Byrd and

at halftime, Buffalo was ahead 14-0. In second half, Chargers were able to contain Buffalo's ground game and Kemp's passing, but couldn't stop talented toe of place-kicker **Pete Gogolak**. His soccer-style kicks connected twice in third quarter from 11 and 39 yards and once more in final period from 32 yards.

Score by Quarters Buffalo Bills San Diego Chargers		Q1 Q2 Q3 Q4 10 0 0 0 0 0							
Tm Qtr Time BUF 2 4:59 BUF 2 2:29 BUF 3 9:21 BUF 3 :45 BUF 4 11:45 Attendance - 30,3	Play Descrip Warlick 18 yd Byrd 74 yd p Gogolak 11 y Gogolak 39 y Gogolak 32 y	d pass f unt retu od field od field	rom Ke urn (Go goal (7 goal (4	mp (Gogo glak kick) -20) 9)		1 1 2	7 0 4 0 7 0 0 0 0 0		
Team Statistics TOTAL FIRST DOWN Rushing Passing	BUF IS 14 4 9	SD 12 5 7	In	RCEPTION terception IBER OF P		BUF 36 2 4	SD 0 1 7		

Team Statistics	BUF	SD		BUF	SD
TOTAL FIRST DOWNS	14	12	INTERCEPTION RET. YARDS	36	0
Rushing	4	5	Interceptions	2	1
Passing	9	7	NUMBER OF PUNTS	4	7
Penalty	1	0	Punt Yards	185	285
NET YARDS RUSHING	108	104	Blocked	0	0
Total Plays	36	27	PUNT RETURN YARDS	87	12
Yards Gained	112	127	Returns	3	1
Yards Lost	4	23	KICKOFF RETURN YARDS	17	97
Average / Play	3.0	3.9	Returns	1	3
NET YARDS PASSING	152	119	PENALTY YARDS	21	41
Attempts	20	25	Penalties	2	3
Completions	9	12	FUMBLES/LOST	1/0	1/0
Interceptions	1	2			
TOTAL OFFENSE	260	223			
Total Plays	58	57			
Avg. / Play	4.5	3.9			

Rushing Carlton	No	Yds 63	Avg	Lg 8	TD	Rushing	No	Yds 57	Avg 4.8	Lg	TD
Joe	16	35	2.2	11	-	Hadl	8	24	3.0	8	0
Stone	3	5	1.7	2	0	Lincoln	4	16	4.0	10	0
Smith	1	5	5.0	5	0	Foster	2	9	4.5	10	0
						Breaux	1	-2	-2.0	-2	0
Passing	A C Y	/ds S-l	L TD L	.g IN	Rt						

SAN DIEGO

Yds

2 28 14.0 0 0 19

Avg Lg TD

BUFFALO

Punting No Yds Avg TB I20 Lg INT

									Passing Hadl								
Latriurilla	1		17	U	U	17	U	TT0./									
									Breaux	2	1	24	2-15	0	24	0	93.8
Receiving	g	No	Y	ds	Avg	L	.g	TD									
Roberson	1	3	8	38	29.3	4	١9	0	Receivin	g	No	Y	ds	Avg	- 1	_g	TD
Warlick		3	1	35	117	1	8	1	Δlworth		4	. 8	3.7	20.5	-	25	Λ

Koneizoii	2	00	29.3	49	U	Receiving	INO	ras	Avg	Lg	ıυ
Warlick	3	35	11.7	18	1	Alworth	4	82	20.5	25	0
Costa	2	32	16.0	22	0	Lowe	3	3	1.0	2	0
Tracy	1	12	12.0	12	0	Norton	1	35	35.0	35	0
						Farr	1	24	24.0	24	0
INT	No	Yds	Avg	Lg	TD	MacKinnon	1	10	10.0	10	0
Byrd	1	24	24.0	24	0	Lincoln	1	7	7.0	7	0
Jacobs	1	12	12.0	12	0	Kocourek	1	3	3.0	3	0

Maguire	4	185	46.3	0	3	59	Warren		1	0	0.0	0	0
Punt Ret	No	Yds	Avg	FC	Lg	TD	Punting	No	Yds	Avg	ТВ	120	Lg
Bvrd	3	87	29.0	0	74t	1	Hadl	5	257	51.4	1	0	64

KO Ret	No	Yds	Avg	Lg	TD		_					
Warner	1	17	17.0	17	0	Punt Ret	No	Yds	Avg	FC	Lg	TD
						Duncan	1	12	12.0	0	12	0
						Graham	0	0	0.0	1	0	0
						KO Bot	,	۱ ما	/dc	Λνα	l۵	TD

Duncan

Allison

1964 AFL Championship Game Buffalo Bills 20, San Diego Chargers 7 Sunday, Dec. 26, 1964 - War Memorial Stadium (Buffalo, NY)



Lou Saban sent his Buffalo Bills out for post-Christmas gift after three lean years and one near miss in American Football League. Bills found what they were looking for and wrapped up defending champion San Diego Chargers, 20-7, for AFL Championship before 40,242 howling hometown fans. Chargers started out as if they meant to repeat their 51-10 conquest of Boston Patriots in 1963 title game. They boomed from their own 20 in four plays with payoff 26-yard strike from retiring quarterback **Tobin Rote** to tight end **Dave Kocourek**. **Keith Lincoln's** PAT at 2:16 of first period was last time San Diego got on scoreboard. Disaster soon struck visitors when Lincoln

was forced out of action with broken rib on "the tackle heard around world" by Buffalo linebacker **Mike Stratton**. Coupled with absence of **Lance Alworth**, injury to Lincoln left Chargers offense impotent. Buffalo forged to 13-7 halftime lead on field goals from 12 and 17 yards by rookie ace **Pete Gogolak** and four-yard touchdown run by halfback **Wray Carlton**. Bills tallied again in final quarter on sneak by quarterback **Jack Kemp**.

vviay Carito	II. DIIIS	tailleu	ayaiiii	II III IC	ii quai	tel Oli Sile	an Dy	quartert	Jack Jack	Kellip.
Score by Qu	arters	;		Q1		Q2 (Q3	Q4	Tota	l
San Diego Cl	harger:	5		7		0	0	0	7	,
Buffalo Bills				3		10	0	7	20)
Tm Qtr	Time	Dlav	Doce	rintio	n (D/	T & Drive	J			SD BUF
•	11:49					from Rote		olo kick)	(/ ₁ _8∩)	7 0
BUF 1	4:20					oal (8-61)		UII I KICK)	(4 00)	7 3
BUF 2	7:11					iolak kick)		١		7 10
								1		
BUF 2	2:28					oal (7-51)				
BUF 4	9:12		ртуа	run (Gogo	lak kick) (3	5-521			7 20
Attendance -	— 40,∠	42								
Team Statist	ice		SD		BUF				SD	BUF
TOTAL FIRST		VIS.	15		21	PUNTING	/\/FR	۸GE	36.4	46.8
Rushing	DOVVI	V	7		12	Punts	I AV LIV	AGL	5	5
			7		8	PUNT RE	TLIDAL	VADDC	58	6
Passing			1		1			TARDS		1
Penalty			_		_	Return			2	
NET YARDS F			124		219	KICKOFF		KIN YARD		71
NET YARDS F	'ASSIN	G	135		168	Returi			4	2
Attempts			36		20	PENALTY	YARD:	S	20	45
Completic	การ		13		10	Penalt	ies		3	3
Interception	ons		3		0	FUMBLES	5/LOS	T	1/0	0/0
TOTAL OFFEI	NSE		259		387					
INTERCEPTION	N RET. Y	/ARDS	0		8					
Interception	ons		0		3					
	SAI	N DIEG	0					BUFFA	LO	
Dualda	NI-	V-I-	۸	1	TD	Ducking	N.	- V-I-	A	L TD
Rushing	No	Yds 34	Avg 4.9	Lg	TD	Rushing	Ņ		Avg 7.6	Lg TD 39 0
Lowe	7			16	0	Gilchrist				
Kinderman	4	14	3.5	7	0	Carlton		8 70		13 1
Lincoln	3		15.7	38	0	Kemp		5 16		12 1
MacKinnon	1		17.0	17	0	Dubenior		1 9	9.0	9 0
Hadl	1		13.0	13	0	Lamonica	3	1 2	2.0	2 0
Rote	1	6	6.0	6	0					
Norton	1	-7	-7.0	-7	0	Passing			L TD I	
	c .v				ъ.	Kemp	20 10	188 3-	21 0 5	50 0 82.9
		ls S-L			Rt	Describer	NI	- V-I-	A	L. TD
		8 1-14		22 2		Receivin			Avg 18.7	Lg TD
Hadl 10	3 3	1 0-0	0 2	(b I	0.4	Dubenior		3 56		26 0
						Bass		2 70		50 0
Receiving	No	Yds	Avg	Lg	TD	Warlick		2 41	20.5	26 0
Kinderman	4		13.0	22	0	Gilchrist		2 22	11.0	15 0
MacKinnon	3	12	4.0	7	0	Ross		1 -1	-1.0	-1 0
Kocourek	2		26.0	26	1					
Lowe	2	9	4.5	8	0	INT	N	o Yds	Avg	Lg TD
Norton	1	13	13.0	13	0	Warner		1 8	8.0	8 0
Lincoln	1	11	11.0	11	0	Stratton		1 0	0.0	0 0
						Byrd		1 0	0.0	0 0
INT	No	Yds	Avg	Lg	TD					
None						Punting	No			120 Lg
						Maguire	5	234 4	6.8 0	3 64
Punting N				120	Lg					
Hadl	5 183	36.6	0	1	43	Punt Ret			vg FC	Lg TD
						Clarke	1		5.0 0	0 0
Punt Ret No		Avg	FC	Lg	TD	Byrd	0	0 0	0.0 1	0 0
Robinson 1			0	30	0					
Duncan 1	28	28.0	0	28	0	KO Ret	N		Avg	Lg TD
						Rutkows		1 27	27.Ō	27 0
KO Ret	No	Yds	Avg	Lg	TD	Warner		1 17	17.0	17 0

3 147 49.0 72

Duncan

0



1963 AFL Championship Game San Diego Chargers 51, Boston Patriots 10 Sunday, Jan. 5, 1964 - Balboa Stadium (San Diego, CA)



Before 30,127 in Balboa Stadium and 30 million more on national television, **Keith Lincoln** ran, caught and passed like no other athlete ever has in professional title match as Californians crum-bled Boston Patriots, 51-10. Chargers' offense produced 610 yards. Lincoln accounted for 349 of them in virtuoso performance that included touchdown sprint of 67 yards, touchdown reception of 25 yards, 206 yards gained rushing, 123 gained pass receiving and 20 gained passing. Lincoln's heroics were mightily abated by others on San Diego team that played with brilliance. It was powerhouse show by team that had failed in two previous tries to win AFL title.

But Patriots, with league's proudest defensive outfit, were no match for San Diegans. Splendidly prepared by **Sid Gilman** to combat Boston's almost constantly rushing linebackers, Chargers scored on their fourth scrimmage play, as well as their sixth and 10th. Patriots' ground attack suffered after fullback **Larry Garron** incurred head injury midway through second period. Garron later returned to game but remained in

it only briefly.						
Score by Quarters Boston Patriots	Q1 7	Q2 3	Q3	Q4 0	Total 10	
San Diego Chargers	21	10	7	13	51	
Figure 1 Operation Operation SD 1 13:31 SD 1 10:48 BOS 1 7:01 SD 2 7:05 BOS 2 2:41 SD 2 2:48 SD 3 9:14 SD 4 6:47 SD 4 1:19 Attendance -30:12 -30:12	Play Description Rote 2 yd run (Bl Lincoln 67 yd run Garron 7 yd run Lowe 58 yd run Blair 11 yd field d Cappelletti 15 yd Norton 14 yd pa: Alworth 48 yd pa: Lincoln 25 yd pa: Hadl 1 yd run (Bl 27	air kick) (4 n (Blair kick) (Cappellett (Blair kick) goal (7-74 I field goal ss from Ro ss from Ro ss from Ha	-72) k) (2-67) ti kick) (7-6 (4-73)) (11-68) ote (Blair ki ote (Blair kadl (pass fa	ck) (8-57) ick) (6-80) 10	7 14 14 21 24 24 31 38 44 51
Team Statistics TOTAL FIRST DOWN Rushing Passing Penalty NET YARDS RUSHING Attempts Yards Gained Yards Lost NET YARDS PASSING Attempts Completions Interceptions TOTAL OFFENSE Total Plays	S 14 6 8 0 75 16 77 2 5 186 2 37 17 2 2 2 263 6	11 Ir 9 PUN' 1 P 818 B 32 PUN' 828 R 10 KICKI 192 R 26 PENA 17 P	RCEPTION of the receptions of the receptions of the reception of the recep	AGE YARDS N YARDS	BOS 5 0 0 47 7 0 0 0 122 9 18 1 1-0	5D 15 2 44 2 0 0 70 3 30 6 1-1
во	STON		9	SAN DIE	i0	
Rushing No Y Crump 7 Garron 3 Lott 3 Yewcic 1 Parilli 1 Burton 7	/ds Avg Lg 18 2.6 6 15 5.0 7t 15 5.0 6 14 14.0 14 10 10.0 10 3 3.0 3	TD Rush O Linco 1 Lowe O Rote O McD O Hadl O Jacks	oln 1 e 1 ougall	3 206	Avg Lg 15.8 67t 7.8 58t 3.8 10 2.0 2 1.0 1t 0.0 0	1 1 0
Parilli 29 14 189		Rt Pass 55.1 Rote 14.1 Hadl Linco	15 10 10 6	Yds S-I 173 2-13 112 0-0 20 0-0	3 2 48 0 0 1 38 0	145.3 132.1
Receiving No Cappelletti 2 Garron 2 Burton 4 Crump 2 Coleclough 3 Graham 2 Lott 2	/ds Avg Lg / 72 0 49 6 0 5 12 0 8 28 26 0 10 68 0 45 16 0 11	TD O Rece O Linco O Alwo O Koco O Nort O Macl	eiving Noble orth ourek on Kinnon		Avg Lg 1 32 1 48t 0 5 1 30 0 33 0 4	TD
INT No N	ds Avg Lg	TD INT Magi Mitir		o Yds 1 10 1 5	Avg Lg 10.0 10 5.0 5	TD 0 0
PuntingNoYdsYewcic7328	46.7 3 0	Lg 68 Punt Mag	ing No	Yds Av 87 43.	rg TB 120	Lg
Punt Ret No Yds Suci 0 0	0.0 1 0	TD 0 Punt Harri		Yds Avg		TD 0
KO Ret No Your Crump 2 Garron 2 Yates 1 Burton 2 Suci 1 Romeo 1	/ds Avg Lg 31 16.5 22 32 16.0 17 5 5.0 5 27 13.5 18 18 18.0 18 9 9.0 9	TD	orth	o Yds 2 47 1 23	Avg Lg 23.5 28 23.0 23	TD 0 0

1961 AFL Championship Game Houston Oilers 10, San Diego Chargers 3 Sunday, Dec. 24, 1961 - Balboa Stadium (San Diego, CA)



The 1961 American Football League Championship game in San Diego's Balboa Stadium was carbon copy of previous season's title game in that Houston Oilers beat San Diego Chargers 10-3. On Jan. 1, 1961, Oilers edged Chargers, 24-16, in Houston's Jeppesen Stadium. live audience of 29,556 fans and nationwide television audience estimated in vicinity of 40 million viewers withnessed monument to defensive football at its best. crowd at stadium was limited because game was played on Christmas Eve and game was telecast into Los Angeles area and many San Diegans received LA's ABC affiliate, Channel 7. Oilers scored on 46-yard field goal by

George Blanda midway through second quarter and added clincher, 35-yard touch-down pass by Blanda to Billy Cannon, late in third quarter. Chargers only scoring came on 12-yard field goal early in final period. Indication of eveness of ballgame is that both clubs had total net offense of 256 yards.

that both c	lubs ha	d total	net of	fense	of 2	56 yards.						
core by Q Houston O		5		Q1 0		3	Q3 7		0	Tota 10		
San Diego (Charger	S		0		0	0		3	3		
Tm Qtr HOU 2 HOU 3 SD 4 Attendance	Time 8:06 11:39 :39 - 29,5	Blai Can Blai	nda 46	-yard yd pa:	field ss fro	AT & Drive goal (4-0) m Blanda (B (7-33)		kick)	(10-4		3 10 10	0 0 3
Team Statis TOTAL FIRS Rushing Passing Penalty NET YARDS Attempt Yards Ga Yards Lo NET YARDS Attempt Complet Intercept TOTAL OFFI Total Pla	RUSHIN s iined st PASSIN s ions tions ENSE	NS NG	18 6 8 4 96 33 113 17 160 41 18 6 256 74		5D 15 6 8 1 79 20 100 21 177 32 17 4 256 58	INTERCEP Interce PUNTING Punts Blocke PUNT REI Returr KICKOFF I Returr PENALTY Penalt FUMBLES	eptior AVEF ed FURN is RETUI is YARD ies	ns RAGE YARE RN YA	'ARDS	HOU 60 4 41.5 4 0 0 0 0 68 5 5/1		5D 7 6 33.3 6 0 16 1 50 2 106 10 2/2
	но	USTO	N					SAN	DIEC	50		
Blanda 4	No 15 16 2 A C Yo 0 18 16				TD 0 0 0 0 Rt 25.0 0.0	Rushing Roberson Lowe Kemp Lincoln Passing Kemp	Α	8 5 4 3 C Yd	Yds 37 30 5 7 s S-I 6 6-48	Avg 4.6 6.0 1.3 2.3 L TD I	23 12 17 4 -g IN	
Receiving Cannon Hennigan Groman Dewveall McLeod Tolar	No 5 5 3 2 1 2	Yds 53 43 32 10 20 2	Avg 10.6 8.6 16.0 5.0 20.0 1.0	Lg 35 14 19 11 20 8	1 0 0 0 0 0	Receiving Kocourek Norton Flowers Roberson Lowe Scarpitto Hayes			Yds 123 48 17 11 10 9	Avg 17.6 16.0 8.5 11.0 10.0 9.0 5.0	Lg 40 28 9 11 10 9 5	TD 0 0 0 0 0 0 0 0
INT Cline Glick Johnston	No	Yds 7 0 0 0	7.0 0.0 0.0 0.0	Lg 7 0 0 0	TD 0 0 0 0 0	Lincoln INT Whitehea		1	3 Yds 45 15	3.0 Avg 22.5 7.5	3 Lg 41	0 TD
Norton	No Yd 4 16	s Av 6 41.	g TB 5 0	1 20	Lg 53	Zeman Punting Maguire	No 6	2 2 Yds 199	0 Av	0.0 rg TB	15 0 120	0 0 Lg 52
Punt Ret N None KO Ret	lo Yds No	Avg Yds	FC Avg	Lg Lg	TD TD	Punt Ret Lincoln Team	No 1 0	Yds 16 0	Avg 16.0	0	Lg 16 0	TD 0 0
None				•		KO Ret Lowe	N	lo '	Yds 27	Avg 27.0	Lg 27	TD

1960 AFL Championship Game Houston Oilers 24, Los Angeles Chargers 16 Sunday, Jan. 1, 1961 - Jeppesen Stadium (Houston, TX)



The American Football League's first championship game took place Jan. 1, 1961 between Eastern Divison champion Houston Oilers and Western Division champion Los Angeles Chargers in Jeppesen Stadium, home of Eastern titlists. outcome: Houston 24, Los Angeles 16. In 50 degree weather with 70 percent humidity due to week-long rains, Chargers took on Oilers before live crowd of 32,183 and television audience of approximately 45 million viewers. Ben Agajanian kicked field goals of 38 and 22 yards to give Chargers 6-0 first quarter lead. In second quarter, Houston's **George Blanda** hit **Dave Smith** on 17-yard touchdown pass, added con-

version and kicked 18-yard field goal. Agajanian kicked 27-yard field goal with five seconds left in half to make score Houston 10, Los Angeles 9 at half. In third quarter, Blanda completed seven-yard touchdown pass to Bill Groman and kicked conversion. Chargers responded when **Paul Lowe** slanted over from two-yard line and with Aga-janian's conversion score was Houston 17, Los Angeles 16, at end of three quarters. In fourth quarter, Blanda and Billy Cannon teamed up on 88-yard pass-run touchdown play to conclude scoring. Player of game honors went to Cannon, with Blanda and Lowe deadlocked vote behind. Lowe's total yardage on day was 271 yards compared to Cannon's 259. inability of Chargers to take ball in for touchdowns early in game, settling for three first-half field goals on each occasion, and several bad breaks late in game proved to be difference.

	Diego	Quarters Chargers Oilers	Q1 6 0	Q2 3 10	Q3 7 7	Q4 0 7	Total 16 24	
Tm SD SD HOU HOU SD HOU	Qtr 1 1 2 2 2 3	Time 10:58 6:44 11:09 5:15 :05 N/A	Play Description Agajanian 38 yd f Agajanian 22 yd f Smith 17 yd pass f Blanda 18 yd field Agajanian 27 yd f Groman 7 yd pass	(PAT & C field goal field goal from Bland d goal [12 field goal]	[9-46] [5-33] da (Blanda 2-40] [4-11]		SD 3 6 6 9	HOU 0 0 7 10 10
SD HOU	3 4 ndance	N/A N/A e — 32,18	Lowe 2 yd run (A Cannon 88 yd pass	gajanian k	kick) [8-63	[]	16	17 24

Team Statistics	SD	HOU		SD	HOU
TOTAL FIRST DOWNS	21	17	INTERCEPTION RET. YARDS	0	35
Rushing	11	4	Interceptions	0	2
Passing	9	13	PUNTING AVERAGE 4	1.0	34.0
Penalty	1	0	Punts	4	5
NET YARDS RUSHING	162	100	Blocked	0	0
Attempts	33	40	PUNT RETURN YARDS	42	0
Yards Gained	208	107	Returns	2	0
Yards Lost	46	7	KICKOFF RETURN YARDS	123	128
NET YARDS PASSING	171	301	Returns	5	5
Attempts	41	32	PENALTY YARDS	15	54
Completions	21	16	Penalties	3	4
Interceptions	2	0	FUMBLES/LOST	2/0	0/0
TOTAL OFFENSE	333	401			
Total Plays	74	72			

iotal Plays		/4	12	
9	AN DIEGO)		HOUSTON
Rushing No Lowe 21 Ferguson 2 Ford 2 Kemp 6	165 11 -5	Avg Lg 7.9 30 2.8 7 -2.5 1 -1.5 14	1 0 0 0	Rushing No Yds Avg Lg TD Cannon 18 50 2.8 6 0 Smith 19 45 2.4 14 0 Hall 3 5 1.7 3 0
Passing A C Kemp 41 21				Passing A C Yds S-L TD Lg IN Rt Blanda 31 16 301 0-0 3 88t 01178 Cannon 1 0 0 0-0 0-0 0 0 039.6
Receiving Not Norton 6 Womble Kocourek Lowe Ferguson Flowers	55 529 57 1 5 5	Avg Lg 9.2 18 4.8 8 19.0 33 1.7 6 9.5 13 6.0 6	TD 0 0 0 0 0	
INT No	-	Avg Lg	_	INT No Yds Avg Lg TD Gordon 1 27 27.0 27 0 Dukes 1 8 8.0 8 0
	Yds Avg 164 41.0		Lg 49	Punting No Yds Avg TB L20 Lg Milstead 5 169 33.8 0 2 43
	/ds Avg 27 27.0 15 15.0	FC Lg 0 27 1 15	TD 0 0	Cannon 0 0 0.0 1 0 0
KO Ret No Lowe A Ford 3	101 2	Avg Lg 25.3 34 22.0 22	TD 0 0	KO Ret No Yds Avg Lg TD Cannon 3 81 27.0 42 0 Hall 2 47 23.5 24 0

Roberson 1 23 23.0 23 0

NFL HONORS

PRO FOOTBALL HALL OF FAME

- 1978 Lance Alworth, WR, 1962-1970
- 1979 **Ron Mix**, T, 1960-69
- 1983 **Sid Gillman**, Head Coach, 1960-69, 1971
- 1993 **Dan Fouts**, QB, 1973-1987
- 1995 Kellen Winslow, TE, 1979-1987
- 1996 **Charlie Joiner**, WR, 1976-1986
- 2008 Fred Dean, DE, 1975-81

NFL COACH OF YEAR

- 1992 **Bobby Ross** (PFWA, Pro Football Weekly, Football News, Football Digest)
- 1994 **Bobby Ross** (Sports Illustrated)
- 2004 **Marty Schottenheimer** (AP, PFWA, Pro Football Weekly, Maxwell Football Club)

AFC COACH OF YEAR

- 1979 **Don Coryell** (PFWA)
- 1992 **Bobby Ross** (UPI)

NFL EXECUTIVE OF YEAR

- 1979 **John Sanders** (Sporting News)
- 2004 A.J. Smith (PFWA, Pro Football Weekly)

NFL MOST VALUABLE PLAYER

- 1982 **Dan Fouts** (NEA, PFWA, College and Pro
- 2006 LaDainian Tomlinson (AP, CBS SportsLine.com, Dallas Moming News, PFWA, Pro Football Weekly)

NFL PLAYER OF YEAR

- 1979 Dan Fouts (Football Digest)
- 2006 **LaDainian Tomlinson** (Maxwell Football Club, Sporting News, Sports Illustrated)

NFL MAN OF YEAR

- 1971 **John Hadl**
- 1983 Rolf Benirschke
- 1994 -Junior Seau
- $2006-{\bf LaDainian\ Tomlinson}$

${\sf AFC\ PLAYER\ OF\ YEAR}$

1979 — Dan Fouts (UPI, Sporting News)

AFC MOST VALUABLE PLAYER

1982 -Dan Fouts (UPI)

NFL OFFENSIVE PLAYER OF YEAR

- 1982 **Dan Fouts** (AP, *Pro Football Weekly*)
- 2006 **LaDainian Tomlinson** (AP, CBS Sports Line.com, Dallas Morning News, PFWA, Pro Football Weekly)

NFL DEFENSIVE PLAYER OF YEAR

- 1992 **Junior Seau** (UPI, Football Digest)
- 1998 Junior Seau (Football Digest)

NFL ROOKIE OF YEAR

- 1974 **Don Woods** (Newspaper Enterprise Association, Football News, Pro Football Weekly)
- 2005 **Shawne Merriman** (Sporting News)

NFL OFFENSIVE ROOKIE OF YEAR

1974 — **Don Woods** (AP, Football Digest)

NFL DEFENSIVE ROOKIE OF YEAR

- 1986 **Leslie O'Neal** (AP, Pro Football Weekly*)
- 2005 **Shawne Merriman** (AP, PFWA, Pro Football Weekly)
- *shared award with Miami's John Offerdahl

AFC ROOKIE OF YEAR

1974 — **Don Woods** (UPI, Sporting News)

NFL COMEBACK PLAYER OF YEAR

2004 — Drew Brees (AP)

NEL MOST IMPROVED PLAYER

 $2004 \, - \textbf{Drew Brees} \, (\text{PFWA}, \textit{Pro Football Weekly})$

NFL OUTSTANDING BLOCKER AWARD

1971 — **Walt Sweeney** (National 1,000 Yard Club Foundation)

NFL RUNNING BACK OF YEAR

2006 — LaDainian Tomlinson (NFL Alumni Assoc.)

ALL-AFL SELECTIONS

- 1960 Dick Harris, Jack Kemp, Paul Lowe, Ron Mix, Volney Peters
- .961 Chuck Allen, Earl Faison, Dick Harris, Charlie McNeil, Ron Mix
- 1962 Dave Kocourek, Ron Mix
- 1963 Lance Alworth, Earl Faison, Keith Lincoln, Ron Mix, Tobin Rote
- 1964 Lance Alworth, Earl Faison, Keith Lincoln, Ron Mix
- 1965 Lance Alworth, Earl Faison, Ernie Ladd, Paul Lowe
- 1966 Lance Alworth, Ron Mix
- 1967 Lance Alworth, Ron Mix, Walt Sweeney
- 1968 Lance Alworth, Ron Mix, Walt Sweeney
- 1969 Lance Alworth

AFL ALL-TIME TEAM (FIRST-TEAM)

1970 — Lance Alworth, Paul Lowe, Ron Mix (Selected by Pro Football Hall of Fame)

AFL ALL-TIME TEAM (SECOND-TEAM)

1970 — Sid Gillman, Miller Farr, Ken Graham, Dave Kocourek, Bob Scarpitto, Walt Sweeney (Selected by Pro Football Hall of Fame)

ALL-NFL FIRST-TEAM SELECTIONS

- 1970 **Walt Sweeney** (Newspaper Enterprise Assoc.)
- 1977 Louie Kelcher (NEA)
- 1978 Louie Kelcher (AP, NEA, PFWA) Russ Washington, T, (NEA)
- 1979 Dan Fouts (AP, PFWA, UPI, Pro Football Weekly) John Jefferson (AP, NEA, PFWA, Football Digest)
- 1980 Fred Dean (AP, College and Pro Football Newsweekly, Football Digest, Pro Football Weekly) John Jefferson (AP, NEA, PFWA, Pro Football Weekly, Sporting News, College and Pro Football Newsweekly, Football Digest)

Gary Johnson (AP, NEA, PFWA, Sporting News, Pro Football Weekly, Football Digest) Charlie Joiner (AP)

Kellen Winslow (AP, NEA, PFWA, Pro Football Weekly, Sporting News, College and Pro Football Newsweekly, Football Digest)

- 981 **Gary Johnson** (AP, PFWA, College and Pro Football Newsweekly)
 - **Kellen Winslow** (AP, NEA, PFWA, Sporting News, Pro Football Weekly, College and Pro Football Newsweekly)
- 982 Wes Chandler (AP, NEA, PFWA, College and Pro Football Newsweekly, Football Digest) Dan Fouts (AP, NEA, PFWA, College and Pro Football Newsweekly)
 - **Doug Wilkerson** (AP, NEA, PFWA, Football Digest)
 - **Kellen Winslow** (AP, NEA, PFWA, College and Pro Football Newsweekly, Football Digest)
- 985 **Dan Fouts** (NEA) **Lionel James** (College and Pro Football
- Newsweekly) .989 — **Gill Byrd** (Sporting News)
- Leslie O'Neal (Football News) Lee Williams (Sporting News) 1990 — Marion Butts (Football Digest),
- **Gill Byrd** (Football Digest) 1991 — **Junior Seau** (NEA)
 - 92 Junior Seau (AP, NEA, PFWA, College and Pro Football Newsweekly, Pro Football Weekly, Sporting News, Football Digest)
- 1993 **Junior Seau** (AP, PFWA, Football Digest, Sporting News)
 - 994 John Carney (AP, College and Pro Football Newsweekly, Sporting News, USA Today) Leslie O'Neal (Football Digest) Junior Seau (AP, PFWA, College and Pro Football Newsweekly, Football Digest, Pro Football Weekly, Sporting News)
- 995 Darren Bennett (AP, PFWA, College and Pro Football Newsweekly, Football Digest, Pro Football Weekly, Sporting News, American Football Quarterly)

Dwayne Harper (Sports Illustrated)
Junior Seau (PFWA, Football Digest, Pro
Football Weekly, Sporting News, USA Today)

- 1996- **Ju-nior Seau** (AP, Sporting News)
- 1997 **Eric Metcalf** (AP, College and Pro Football Newsweekly)
- 1.998 Rodney Harrison (AP, Sports Illustrated, Pro Football Weekly, Sporting News, Football Digest) Junior Seau (AP, Pro Football Weekly, Sporting News, Football Digest)
- 2000 Junior Seau (AP)
- 2001 **Rodney Harrison** (Sporting News) **Ronney Jenkins** (College and Pro Football

 Newsweekly)
 - 002 **Donnie Edwards** (Football Digest)
- 003 **LaDainian Tomlinson** (Sports Illustrated)
- 004 Donnie Edwards (College and Pro Football Newsweekly, Football Digest, Sports Illustrated) Antonio Gates (AP, Football Digest, Pro Football Weekly, Sporting News, Sports Illustrated) Mike Scifres (Sports Illustrated)
 - **LaDainian Tomlinson** (AP, College and Pro Football Newsweekly)
- O5 Antonio Gates (AP, PFWA, Pro Football Weekly, Sporting News, Sports Illustrated, USA Today Sports Weekly)

Mike Goff (Sports Illustrated)

Shawne Merriman (Sporting News, Sports Illustrated)

LaDainian Tomlinson (Sporting News)
Jamal Williams (AP, Sporting News)

06 — Kris Dielman (ESPN.com)

Antonio Gates (AP, ESPN.com, PFWA, Pro Football Weekly, Sporting News, Sports Illustrated, USA Today Sports Weekly)

Mike Goff (Sports Illustrated)

Marcus McNeill (USA Today Sports Weekly) Shawne Merriman (AP, ESPN.com, PFWA, Pro Football Weekly, Sporting News, Sports Illustrated, USA Today Sports Weekly)

Lorenzo Neal (AP, ESPN.com, USA Today Sports Weekly)

LaDainian Tomlinson (AP, ESPN.com, PFWA, Pro Football Weekly, Sporting News, Sports Illustrated, USA Today Sports Weekly)

Jamal Williams (AP, PFWA, Pro Football Weekly, Sporting News, USA Today Sports Weekly)

007 — Antonio Cromartie (AP, PFWA, Pro Football Weekly, USA Today Sports Weekly) Shawne Merriman (USA Today Sports Weekly) Lorenzo Neal (AP)

Kassim Osgood (PFWA, Pro Football Weekly) LaDainian Tomlinson (AP, PFWA, Pro Football Weekly, Sporting News, USA Today Sports Weekly)

- 2009 Antonio Gates (Sports Illustrated)
 Vincent Jackson (Sports Illustrated)
 Nate Kaeding (AP, PFWA, Pro Football Weekly)
 Kassim Osgood (PFWA, Pro Football Weekly)
- 2010 Eric Weddle (AP, PFWA, Pro Football Weekly, Sporting News, Sports Illustrated)
- 2012 **Eric Weddle** (CBS Sports.com, PFWA, Pro Football Weekly)

ALL-NFL SECOND-TEAM SELECTIONS

- 1976 Charlie Joiner (NEA)
- 1978 John Jefferson (UPI)
- 1979 John Jefferson (UPI)

1980 — Rolf Benirschke (AP)

Dan Fouts (AP) Charlie Joiner (AP) Louie Kelcher (AP)

- **Doug Wilkerson** (UPI) 1981 — **Louie Kelcher** (AP)
- 1982 **Tim Fox** (AP)
 - Gary Johnson (AP)
 Chuck Muncie (UPI)
 - Russ Washington (AP)
- 1983 Dan Fouts (UPI) 1985 — Wes Chandler (Coll. & Pro FB Newsweekly) Dan Fouts (AP, UPI) Lionel James (UPI) Jim Lachev (UPI)

- 1986 Lee Williams (UPI)Billy Ray Smith (UPI)
- 1987 Chip Banks (UPI) Jim Lachey (AP) Ralf Mojsiejenko (AP, NEA) Billy Ray Smith (UPI) Kellen Winslow (AP)
- Lee Williams (UPI) Ralf Mojsiejenko (UPI)
- 1989 Anthony Miller (Coll. & Pro FB Newsweekly)
- Leslie O'Neal (Coll. & Pro FB Newsweekly) Lee Williams (AP, Coll. & Pro FB Newsweekly) Marion Butts (AP, Coll. & Pro FB Newsweekly)
- 1991 Junior Seau (Coll. & Pro FB Newsweekly)
- 1992 Gill Byrd (AP, Coll. & Pro FB Newsweekly) Anthony Miller (Coll. & Pro FB Newsweekly) Leslie O'Neal (NEA, Coll. & Pro FB Newsweekly) David Richards (NEA)
- 1993 **Junior Seau** (Coll. & Pro FB Newsweekly)
- 1994 John Carney (Football Digest), Leslie O'Neal (AP, Coll. & Pro FB Newsweekly)
- **Dwayne Harper** (Football Digest) Junior Seau (AP, Coll. & Pro FB Newsweekly)
- 1996 Tony Martin (AP, Football Digest) Junior Seau (Football Digest)
- 1999 **Darren Bennett** (Sports Illustrated) Junior Seau (AP, Coll. & Pro FB Newsweekly)
- 2001 Marcellus Wiley (Coll. & Pro FB Newsweekly)
- Donnie Edwards (AP)
- LaDainian Tomlinson (AP, Football Digest) 2003 - LaDainian Tomlinson (AP, Football Digest)
- 2004 Drew Brees (Coll. & Pro FB Newsweekly, Football Digest and Pro Football Weekly) Donnie Edwards (AP) Antonio Gates (Coll. & Pro FB Newsweekly) Mike Goff (Football Digest) Jamal Williams (AP, Football Digest)
- Lorenzo Neal (AP) LaDainian Tomlinson (AP)
- Nate Kaeding (AP)
- 2007 Shawne Merriman (AP)
- 2008 Kris Dielman (AP)
- Kris Dielman (AP) 2009 Antonio Gates (AP)
- 2010 -Antonio Gates (AP) Eric Weddle (AP)
- 2012 Eric Weddle (AP)

ALL-AFC SELECTIONS

- 1970 Walt Sweeney (AP)
- $1971- \textbf{Walt Sweeney} \; (\text{AP, UPI})$
- $1973-\textbf{Walt Sweeney} \, (\textit{Sporting News})$
- 1974 Russ Washington (AP)
- 1977 Louie Kelcher (UPI) 1978 - Louie Kelcher (UPI)
- 1979 Fred Dean (AP)
 - Dan Fouts (AP) John Jefferson (AP) Wilbur Young (UPI)
- 1980 Fred Dean (Pro Football Weekly) John Jefferson (UPI, Pro Football Weekly) Gary Johnson (UPI, Pro Football Weekly) Louie Kelcher (Pro Football Weekly) Kellen Winslow (UPI, Pro Football Weekly)
- 1981 James Brooks (Coll. & Pro FB Newsweekly) Dan Fouts (Coll. & Pro FB Newsweekly) Chuck Muncie (UPI, Coll. & Pro FB Newsweekly) Doug Wilkerson (UPI)
- Kellen Winslow (UPI, Coll. & Pro FB Newsweekly) Rolf Benirschke (UPI) Wes Chandler (UPI) Dan Fouts (UPI)
- Doug Wilkerson (UPI) Kellen Winslow (UPI)
- 1984 Earnest Jackson (Pro Football Weekly)
- 1985 **Lionel James** (Football News)
- 1987 Lionel James (Pro Football Weekly) Jim Lachey (UPI) Ralf Mojsiejenko (UPI and Football News) Kellen Winslow (UPI and Football News)
- 1989 **Anthony Miller** (Pro Football Weekly) Leslie O'Neal (UPI, Pro Football Weekly) Lee Williams (UPI, Pro Football Weekly)
- 1990 Marion Butts (UPI, Football News) Gill Byrd (Football News)
- 1991 Gill Byrd (Football News, Pro Football Weekly) Nate Lewis (Pro Football Weekly) Junior Seau (Football News)

- 1992 Gill Byrd (UPI)Anthony Miller (UPI) Leslie O'Neal (UPI) Junior Seau (UPI)
- 1993 **Anthony Miller** (UPI, Football News) Junior Seau (UPI, Football News)
- John Carney (UPI, Football News) Andre Coleman, (Football News) Darrien Gordon, (Football News) Leslie O'Neal (UPI, Football News) Junior Seau (UPL Football News)
- Darren Bennett (UPI, Football News) Junior Seau (UPI, Football News)
- 1996 -Darrien Gordon (Football News) Tony Martin (Football News) Junior Seau (UPI, Football News)
- Rodney Harrison (Pro Football Weekly, Football News) Junior Seau (Pro Football Weekly, Football News)
- Darren Bennett (Football News)
- Rodney Harrison (Pro Football Weekly) Marcellus Wiley (Pro Football Weekly)
- 2004 Antonio Gates (Pro Football Weekly)
- Antonio Gates (Pro Football Weekly) Jamal Williams (Pro Football Weekly) Hanik Milligan (Pro Football Weekly)
- Antonio Gates (PFWA, Pro Football Weekly) Nate Kaeding (PFWA, Pro Football Weekly) Shawne Merriman (PFWA, Pro Football Weekly) Kassim Osgood (PFWA, Pro Football Weekly) LaDainian Tomlinson (PFWA, Pro Football Weekly) Jamal Williams (PFWA, Pro Football Weekly)
- 2007 Antonio Cromartie (PFWA, Pro Football Weekly) Antonio Gates (PFWA, Pro Football Weekly) Kassim Osgood (PFWA, Pro Football Weekly) LaDainian Tomlinson (PFWA, Pro Football Weekly)

ALL-ROOKIE SELECTIONS

- 1974 Don Woods (PFWA)
- Gary Johnson (PFWA)
- Louie Kelcher (PFWA) 1976 — Don Macek (PFWA)
- 1977 Bob Rush (PFWA)
- 1978 John Jefferson (PFWA) 1982 — Andre Young (PFWA)
- 1983 Mike Green (PFWA)
- Danny Walters (PFWA) Gary Anderson (PFWA) John Hendy (PFWA)
- Jim Lachey (PFWA) 1986 - Leslie O'Neal (PFWA, UPI)
- 1988 -David Richards (UPI)
- 1989 -Burt Grossman (PFWA, UPI) Courtney Hall (PFWA, UPI)
- Leo Goeas (PFWA, UPI) Junior Seau (UPI)
- 1991 -Eric Moten (PFWA) Stanley Richard (PFWA)
- 1992 -Chris Mims (PFWA)
- 1993 -Darrien Gordon (PFWA)
 - Andre Coleman (PFWA, College and Pro Football Newsweekly, Football News, Pro Football Weekly)
- 1999 Jason Perry (PFWA, Pro Football Weekly)
- 2001 LaDainian Tomlinson (PFWA, Pro Football Weekly)
- 2003 Jason Ball (PFWA, Pro Football Weekly) Quentin Jammer (PFWA, Pro Football Weekly) Ben Leber (PFWA, Pro Football Weekly)
- Nate Kaeding (PFWA, Pro Football Weekly) Shane Olivea (PFWA, Pro Football Weekly)
- Luis Castillo (PFWA, Pro Football Weekly) Shawne Merriman (PFWA, Pro Football Weekly)
- Marcus McNeill (PFWA, Pro Football Weekly)
- 2007 Brandon Siler (PFWA, Pro Football Weekly)
- 2009 Louis Vasquez (PFWA, Pro Football Weekly)
- 2012 **Kendall Reyes** (ESPN)

AMERICAN FOOTBALL LEAGUE ALL-STAR

- GAME (Starters capitalized) Year game
- EARL FAISON, DICK HARRIS, BILL HUDSON, EMIL KARAS, JACK KEMP, DAVE KOCUREK, CHARLIE McNEIL, RON MIX, DON NORTON, ERNIE WRIGHT, George Blair
- 1963 REG CAROLAN, EARL FAISON, EMIL KARAS. DAVE KOCUREK, ERNIE LADD, Keith Lincoln, Paul Maguire, RON MIX, Don Norton, Bob

- 1964 -Lance alworth, earl faison, emil KARAS, ERNIE LADD, KEITH LINCOLN, RON MIX, TOBIN ROTE, Chuck Allen, Paul Lowe, **Frnie Wright**
- 1965 CHUCK ALLEN, LANCE ALWORTH, FRANK BUNCOM, EARL FAISON, DAVE KOCUREK, ERNIE LADD, KEITH LINCOLN, RON MIX, WALT SWEENEY, John Hadl
- 1966 EARL FAISON, KENNY GRAHAM, JOHN HADL, ERNIE LADD, PAUL LOWE, Lance Alworth, Frank Buncom, Leslie "Speedy" Duncan, Willie Frazier, Keith Lincoln, Ron Mix, Walt Sweeney, Ernie Wright
- 1967 LANCE ALWORTH, RON MIX, Leslie "Speedy" Duncan, Willie Frazier, Jacque MacKinnon, Walt Sweeney, Dick Van Raaphorst
- LANCE ALWORTH, FRANK BUNCOM, LESLIE "SPEEDY" DUNCAN, KENNY GRAHAM, RON MIX, WALT SWEENEY, Willie Frazier, Brad Hubbert, Dick Post, Rick Redman
- LANCE ALWORTH, KENNY GRAHAM, JOHN HADL, JACQUE MacKINNON, RON MIX, WALT SWEENEY, Gary Garrison
- LANCE ALWORTH, STEVE DeLONG, KENNY GRAHAM, JOHN HADL, DICK POST, WALT **SWEENEY**

AFC-NFC PRO BOWL

- (Starters capitalized) Year game played
- WALT SWEENEY, Gary Garrison WALT SWEENEY, Gary Garrison
- GARY GARRISON, DEACON JONES, John 1973 -Hadl, Walt Sweeney
- 1975 Russ Washington
- 1976 Russ Washington
- 1977 Charlie Joiner
- 1978 Louie Kelcher, Russ Washington
- 1979 -LOUIE KELCHER, RUSS WASHINGTON, John Jefferson
- FRED DEAN, DAN FOUTS, JOHN JEFFERSON, RUSS WASHINGTON, Gary Johnson, Charlie Joiner, Ed White
- FRED DEAN KELLEN WINSLOW LOUIE KELCHER JOHN JEFFERSON GARY JOHN-SON, Dan Fouts, Charlie Joine, Doug Wilkerson
- KELLEN WINSLOW, DOUG WILKERSON, GARY JOHNSON, Dan Fouts, Chuck Muncie
- WES CHANDLER, DAN FOUTS, GARY JOHNSON, DOUG WILKERSON, KELLEN WINSLOW, Rolf Benirschke, Chuck Muncie
- 1984 DAN FOUTS, Kellen Winslow, Wes Chandler
- 1985 Earnest Jackson
- 1986 DAN FOUTS, Wes Chandler
- 1987 GARY ANDERSON
- KELLEN WINSLOW, Jim Lachey, Ralf 1988 Mojsiejenko
- LEE WILLIAMS
- 1990 LEE WILLIAMS, Anthony Miller, Leslie O'Neal
- MARION BUTTS, ANTHONY MILLER, LESLIE 1991 -O'NFAI
- GILL BYRD, JUNIOR SEAU, Marion Butts
- GILL BYRD, ANTHONY MILLER, LESLIE O'NEAL, JUNIOR SEAU, Ronnie Harmon
- ANTHONY MILLER, LESLIE O'NEAL, JUNIOR SEAU
- NATRONE MEANS, LESLIE O'NEAL, JUNIOR SEAU, John Carney
- JUNIOR SEAU, Darren Bennett, Leslie O'Neal
 - TONY MARTIN, JUNIOR SEAU
- Eric Metcalf, Junior Seau RODNEY HARRISON, JUNIOR SEAU
- 2000 Junior Seau
- 2001 JUNIOR SEAU, Darren Bennett
- RODNEY HARRISON, MARCELLUS WILEY, 2002 RYAN McNEIL, Junior Seau
- Donnie Edwards, Junior Seau, LaDainian **Tomlinson**
- ANTONIO GATES, LaDAINIAN TOMLINSON, **Drew Brees**
- ANTONIO GATES, LORENZO NEAL, JAMAL WILLIAMS, SHAWNE MERRIMAN, Hanik Milligan, LaDainian Tomlinson
- 2007 MARCUS McNEILL. SHAWNE MERRIMAN. LORENZO NEAL LaDAINIAN TOMLINSON. JAMAL WILLIAMS, David Binn, Antonio Gates, Nick Hardwick, Nate Kaeding, Kassim Osgood, Philip Rivers*

Continued next page

2008 — ANTONIO GATES*. LORENZO NEAL LaDAIN-

2010 - ANTONIO GATES, Kris Dielman, Vincent Jackson, Nate Kaeding*, Kassim Osgood, Philip Rivers*

2011 — KRIS DIELMAN, ANTONIO GATES*, PHILIP RIVERS, Shaun Phillips

ANTONIO GATES, ERIC WEDDLE, Vincent Jackson, Ryan Mathews, Philip Rivers

* Selected, but did not play due to injury

PRO BOWL PLAYER OF GAME

1982 - Dan Fouts and John Jefferson

MOST PRO BOWLS PLAYED

- Junior Seau (1991-2002)

Dan Fouts (1980-84, 1986)

Leslie O'Neal (1990-91, 1993-96) - Antonio Gates (2005-07, 2010, 2012) LaDainian Tomlinson (2003-2008)

> Russ Washington (1975-76, 1979-80) Kellen Winslow (1981-84, 1988)

Kris Dielman (2008-11) Gary Johnson (1980-83)

Anthony Miller (1990-91, 1993-94)

Wes Chandler (1983-84, 1986) Gary Garrison (1971-73) John Jefferson (1979-81) Charlie Joiner (1977, 1980-81)

Louie Kelcher (1978-79, 1981) Shawne Merriman (2006-08)

Lorenzo Neal (2006-08) Kassim Osgood (2007-08, 2010) Walt Sweeney (1971-73)

Doug Wilkerson (1981-83) Darren Bennett (1996, 2001) Marion Butts (1991-92)

Gill Bvrd (1992-93) Fred Dean (1980-81) Rodney Harrison (1999, 2002)

Vincent Jackson (2010, 2012) Marcus McNeill (2007-08)

Chuck Muncie (1982-83) Philip Rivers (2011-12) Jamal Williams (2006-07)

Lee Williams (1989-90)

Gary Anderson (1987) Rolf Benirschke (1983)

David Binn (2007) Drew Brees (2005)

John Carney (1995)

Antonio Cromartie (2008)

Donnie Edwards (2004)

John Hadl (1973)

Nick Hardwick (2007)

Ronnie Harmon (1993)

Earnest Jackson (1985)

Deacon Jones (1973)

Nate Kaeding (2007)

Jim Lachey (1988)

Tony Martin (1997) Ryan Mathews (2012)

Ryan McNeil (2002)

Natrone Means (1995)

Eric Metcalf (1998)

Hanik Milligan (2006)

Ralf Mojsiejenko (1988) Shaun Phillips (2011)

Eric Weddle (2012)

Ed White (1980)

Marcellus Wiley (2002)

AFC OFFENSIVE PLAYER OF WEEK

1984 — **Dan Fouts** (Week 6)

1985 -Lionel James (Weeks 3, 10) Dan Fouts (Week 9)

1986 — Charlie Joiner (Week 5)

1987 — **Dan Fouts** (Week 8) - Gary Anderson (Week 11)

- Marion Butts (Week 13)

1991 - Rod Bernstine (Week 16) Rod Bernstine (Week 7)

Stan Humphries (Week 8

1994 — Natrone Means (Week 6) Stan Humphries (Week 16)

Tony Martin (Week 16)

1996 - Stan Humphries (Week 4) 1997 — **Tony Martin** (Week 5)

Gary Brown (Week 6) - LaDainian Tomlinson (Weeks 4, 13)

2003 - LaDainian Tomlinson (Week 7)

Doug Flutie (Week 10) 2004 — **Drew Brees** (Week 8)

LaDainian Tomlinson (Weeks 3, 6, 12) 2005 -Drew Brees (Week 4)

Philip Rivers (Week 6)

LaDainian Tomlinson (Weeks 9, 11, 14, 15)

Philip Rivers (Week 5)

2008 - Philip Rivers (Week 14)

AFC DEFENSIVE PLAYER OF WEEK

1986 — Billy Ray Smith (Week 1) Jeff Dale (Week 10)

- Gill Byrd (Week 15)

1989 — **Gill Byrd** (Week 3)

Leslie O'Neal (Weeks 9, 16)

- Gill Byrd (Week 8)

1991 — Billy Ray Smith (Week 12)

1993 — Junior Seau (Week 3) Donald Frank (Week 9)

1994 — Junior Seau (Week 1)

Rodney Harrison (Week 2)

Leslie O'Neal (Week 8) 1996 Junior Seau (Weeks 5, 10)

- Norman Hand (Week 7)

1999 - Rodney Harrison (Week 5)

2002 - Marcellus Wiley (Week 3) 2004 - Drayton Florence (Week 13)

Donnie Edwards (Week 14)

2005 — **Shawne Merriman** (Week 15) Jamal Williams (Week 4)

Shawne Merriman (Week 16)

Antonio Cromartie (Week 10) Shawne Merriman (Week 13) Jyles Tucker (Week 17)

2008 — **Antonio Cromartie** (Week 3)

2010 - Shaun Phillips (Week 4) 2011 — Antwan Barnes (Week 15)

2012 — **Donald Butler** (Week 4)

AFC SPECIAL TEAMS PLAYER OF WEEK

1993 - John Carney (Weeks 1, 3)

1994 — John Carney (Week 4) Darrien Gordon (Week 13) Andre Coleman (Week 17)

1995 — Andre Coleman (Week 3)

1996 - John Carney (Weeks 1, 5)

Eric Metcalf (Week 10) 1997 -

1998 — **John Carney** (Week 1)

1999 - John Carney (Week 14)

2000 — Ronney Jenkins (Week 2) John Carney (Week 13)

2001 — **Tim Dwight** (Week 1)

Wade Richey (Week 2)

Mike Scifres (Week 8) Antonio Cromartie (Week 9)

Darren Sproles (Week 10)

2009 — Nate Kaeding (Week 17) 2011 - Richard Goodman (Week 17)

2012 - Micheal Spurlock (Week 16)

AFC OFFENSIVE PLAYER OF MONTH

1989 - Anthony Miller (November)

1992 — **Stan Humphries** (October) 1994 — Stan Humphries (September) Natrone Means (October)

Tony Martin (December)

2006 — **LaDainian Tomlinson** (November)

2008 — Philip Rivers (December)

2009 — Philip Rivers (December) 2010 — Philip Rivers (October)

AFC DEFENSIVE PLAYER OF MONTH

1997 — Chris Mims (November)

Leslie O'Neal (December)

2001 - Ryan McNeil (September) 2002 — Junior Seau (September)

2007 — Antonio Cromartie (December)

AFC SPECIAL TEAMS PLAYER OF MONTH 1993 — John Carney (September)

1994 — **John Carney** (October)

Andre Coleman (December)

1995 — Andre Coleman (September)

1996 — John Carney (September)

Greg Davis (October) 1997 -

Eric Metcalf (November) 2001 — **Ronney Jenkins** (October)

2008 — Darren Sproles (September)

NFL OFFENSIVE ROOKIE OF MONTH

2006 — Marcus McNeill (September)

AFC OFFENSIVE ROOKIE OF MONTH

2001 — LaDainian Tomlinson (September)

AFC DEFENSIVE ROOKIE OF MONTH

1997 — Paul Bradford (November)

FED EX GROUND NFL PLAYER OF YEAR

2006 — LaDainian Tomlinson

FED EX AIR NFL PLAYER OF WEEK

2003 — Doug Flutie (Week 10)

2004 — **Drew Brees** (Weeks 8, 9)

2005 — **Drew Brees** (Week 11)

2006 — Philip Rivers (Week 6)

2007 - Philip Rivers (Week 5) 2008 - Philip Rivers (Weeks 3,6)

FED EX GROUND NFL PLAYER OF WEEK 2003 — LaDainian Tomlinson (Week 10)

2004 — LaDainian Tomlinson (Week 14)

2005 — **LaDainian Tomlinson** (Weeks 3, 4, 6, 9, 12)

2006 — LaDainian Tomlinson (Weeks 1, 6, 9, 10, 11, 13, 14, 15)

LaDainian Tomlinson (Week 13)

Michael Turner (Week 5) 2008 - LaDainian Tomlinson (Week 16)

GMC DEFENSIVE PLAYER OF WEEK

2007 — Antonio Cromartie (Week 10)

SAN DIEGO CHARGERS HONORS

		<i>57</i>
988	_	RS RETIRED NUMBERS Dan Fouts (number 14) Lance Alworth (number 19) Junior Seau (number 55)
		RS HALL OF FAME Frank Buncom,* LB, 1962-67 Emil Karas,* LB, 1960-64, 66
977 978		Bob Laraba,* LB, 1960-61 Jacque MacKinnon,* TE, 1961-69 Lance Alworth, WR, 1962-70 Ron Mix, T, 1960-69
979 980	_	Paul Lowe, RB, 1960-68 Barron Hilton, Majority Owner, 1960-66 Keith Lincoln, RB, 1961-66, 1968
981 983		Ernie Ladd, DT, 1961-65 Walt Sweeney, G, 1963-73 John Hadl, QB, 1962-72
984 985	_	Chuck Allen, LB, 1961-69 Gary Garrison, WR, 1966-76
986 993		Sid Gillman , Head Coach, 1960-69, 1971 Earl Faison , DE, 1961-66 Dan Fouts , QB, 1973-87
994	_	Charlie Joiner, WR, 1976-86 Don Coryell, Head Coach, 1978-86
995 995 995	_	Leslie "Speedy" Duncan, CB, 1964-70 Kellen Winslow, TE, 1979-87 Russ Washington, T, 1968-82
996	_	George Pernicano , Minority Owner, 1961-present
997 998 999	_	Rolf Benirschke, K, 1977-86 Gill Byrd, CB, 1983-92 Gary "Big Hands" Johnson, DL, 1975-84
000 001	_	Doug Wilkerson, OL, 1971-84 Wes Chandler, WR, 1981-87
002		Stan Humphries, QB, 1992-97 Bobby Ross, Head Coach, 1992-96 Louie Kelcher, DT, 1975-83
004	_	Don Macek, C, 1976-89 Ed White, G, 1978-85 Fred Dean, DE, 1975-81
011 012	_	Junior Seau, LB, 1990-02 Darren Bennett, P, 1995-03
		y Members (Inducted posthumously) RS MOST VALUABLE PLAYER
961	_	Earl Faison Ron Mix

CI

```
1967 - Ron Mix
1963 — Tobin Rote
1964 — Keith Lincoln
1965 \; - \; \textbf{Lance Alworth}
1966 - Lance Alworth
1967 - John Hadl
1968 - John Hadl
1969 — Steve DeLong
1970 — Gary Garrison
1971 — John Hadl
1972 — Cid Edwards
1973 - Russ Washington
1974 — Don Woods
1975 - Pat Curran
1976 - Charlie Joiner
1977 — Louie Kelcher
1978 — John Jefferson
1979 - Dan Fouts
1980 - John Jefferson
1981 — Dan Fouts
1982 - Dan Fouts
1983 — Charlie Joiner
1984 - Earnest Jackson
1985 — Lionel James
1986 — Gary Anderson
1987 — Billy Ray Smith
1988 \ - \ \textbf{Gary Anderson}
1989 — Anthony Miller
1990 — Marion Butts
1991 — Ronnie Harmon
1992 — Ronnie Harmon
1993 — Leslie O'Neal, Junior Seau
1994 — Natrone Means
1995 — Dwayne Harper, Leslie O'Neal
```

413	U	O CHARGER.
1996	_	Tony Martin
1997	_	Junior Seau
1998		Junior Seau
1999		Junior Seau
2000	-	Junior Seau
2001		Junior Seau
2002		LaDainian Tomlinson LaDainian Tomlinson
		Drew Brees
2005	_	LaDainian Tomlinson
2006	_	LaDainian Tomlinson
2007	_	LaDainian Tomlinson
2008	_	Philip Rivers, Jamal Williams
		Philip Rivers
		Philip Rivers
		Philip Rivers
2012	_	Eric Weddle
CHAR	GFI	RS LINEMAN OF YEAR
1971		Walt Sweeney
1972	_	Deacon Jones
1973	_	Russ Washington
1974		Doug Wilkerson
1975	_	Doug Wilkerson
	-	Doug Wilkerson
1977	-	Doug Wilkerson
19/8	_	Fred Dean Wilbur Young
1000	_	Wilbur Young
1001	_	Gary "Big Hands" Johnson Doug Wilkerson
1982	_	Doug Wilkerson
1983	_	Ed White
1984	_	Ed White, Doug Wilkerson
1985	_	Fd White
1986	_	Jim Lachey Jim Lachey
	_	Jim Lachey
1988	-	Lee Williams
1989	_	Leslie O'Neal, Lee Williams
1990	_	Lee Williams Courtney Hall, Harry Swayne
1991 1992	_	Leslie O'Neal
1993	_	Courtney Hall
1994	_	Leslie O'Neal
1995	_	Shawn Lee
1996	_	Eric Moten
1997	_	Raleigh McKenzie, John Parrell
1998		Norman Hand
1999	-	Norman Hand, Raylee Johnson
2000	-	John Parrella
2001	_	Raylee Johnson
		Jason Ball Cory Raymer, DeQuincy Scott
2003		Jamal Williams
2005	_	Jamal Williams
2006	_	Kris Dielman, Marcus McNeill,
		Jamal Williams
		Kris Dielman
2008	_	Jamal Williams
	_	Marcus McNeill
2010	_	Kris Dielman, Antonio Garay
2011	-	Nick Hardwick
		BUCK Hardwick

CHARGERS MOST INSPIRATIONAL PLAYER (Emil Karas Memorial Award)

1977	_	Pat Curran
1978	_	Hank Bauer
1979	_	Glen Edwards
1980	_	Rolf Benirschke, Glen Edwards,
		Charlie Joiner
1981	_	Charlie Joiner
1982	_	Charlie Joiner
1983	_	Charlie Joiner
1984	_	Charlie Joiner
1985	_	Charlie Joiner
1986	_	Charlie Joiner
1987	_	Woodrow Lowe
1988	_	Gill Byrd
1989	_	Gill Byrd

2012 - Nick Hardwick

1975 — **Pat Curran**

 $1976 \; - \; \mathbf{Tom\; Graham}$

1990 —	Gill Byrd
	Gill Byrd
	Gill Byrd
	Gill Byrd
1994 —	Eric Bieniemy, Eric Moten
	Eric Moten
1996 -	Kevin Ross
1997 —	Junior Seau
1998 —	Charles Dimry
	Charles Dimry
	John Parrella
2001 —	John Parrella
	Junior Seau
	Doug Flutie, LaDainian Tomlinson
	Drew Brees
	Randall Godfrey
	Randall Godfrey
	Carlos Polk, Philip Rivers
	Quentin Jammer
	Stephen Cooper
	Stephen Cooper, Nick Hardwick
	Takeo Spikes
2012 —	Takeo Spikes
CHARGE	RS DEFENSIVE PLAYER OF YEAR
	ggs Memorial Award)
	Rodney Harrison
	Rodney Harrison

2009 — Quentin Jammer, Shaun Phillips 2010 — Shaun Phillips 2011 — Eric Weddle

2012 — Corey Liuget

2008 — Jamal Williams

CHARGERS OFFENSIVE PLAYER OF YEAR

(Nouriey Cuiver Memorial Awaru)			
1996	 Tony Martin 		
1997	 Gary Brown 		
1998	Natrone Means		
1999	 Jeff Graham 		
2000	 Freddie Jones 		
2001	 LaDainian Tomlinson 		
2002	 LaDainian Tomlinson 		
2003	 LaDainian Tomlinson 		
2004	Antonio Gates		
2005	- Antonio Gates, LaDainian Tomlinson		
2006	 Philip Rivers 		
2007	 LaDainian Tomlinson 		

2008 — Philip Rivers 2009 — Antonio Gates, Vincent Jackson 2010 — Mike Tolbert

2011 — Ryan Mathews 2012 — Malcom Floyd

CHARGERS SPECIAL TEAMS PLAYER OF YEAR 1978 — Artie Owens, Pete Shaw

979	_	Pete Shaw
980	_	Hank Bauer
981	_	Hank Bauer
982	_	Ray Preston
983	_	Derrie Nelson
984	_	Vince Osby
985	_	Derrie Nelson
986	_	Ty Allert
987	_	Daniel Hunter
988	_	Randy Kirk
989	_	Ken Woodard
990	_	John Carney
991	_	Darren Carrington
992	_	Darren Carrington
993	_	Lew Bush

Special Teams Player of the Year, cont. 1994 — Andre Coleman 1995 — Andre Coleman 1996 - Mark Montreuil

1997 — Fric Metcalf

1998 — Steve Tovar

1999 - Fred McCrary 2000 - Darren Bennett 2001 - Ronney Jenkins

2002 — Carlos Polk

2003 — Leon Johnson, Carlos Polk

2004 — Mike Scifres 2005 — Kassim Osqood

2006 - Kassim Osgood

2007 - Kassim Osgood Darren Sproles

2009 - Kassim Osgood

2010 — Jacob Hester

2011 - Mike Tolbert

Mike Scifres

CAPTAINS

1961 - Jack Kemp, Bill Hudson

1962 - Dave Kocourek, Chuck Allen

1963 - Ron Mix, Emil Karas

1964 - Tobin Rote, Earl Faison 1965 — John Hadl, Chuck Allen

1966 — John Hadl, Chuck Allen 1967 John Hadl, Sam Gruneisen, Chuck Allen Frank Buncom

1968 John Hadl, Sam Gruneisen, Chuck Allen, Frank Buncom

John Hadl, Ron Mix, Chuck Allen, Rick Redman 1970 -John Hadl, Sam Gruneisen, Kenny Graham,

Rick Redman 1971 John Hadl, Pettis Norman, Rick Redman,

Pete Barnes John Hadl, Sam Gruneisen, Deacon Jones

John Unitas, Deacon Jones

1974 - Russ Washington, Coy Bacon, Dave Rowe

1975 - Russ Washington, Chris Fletcher 1976 — Russ Washington, Chris Fletcher

1977 — James Harris, Louie Kelcher, Ray Preston

1978 — Russ Washington, Louie Kelcher

1979 - Russ Washington, Louie Kelcher Woodrow Lowe, Doug Wilkerson, 1980

Ed White, Louie Kelcher Woodrow Lowe, Doug Wilkerson,

Ed White, Louie Kelcher 1982 Woodrow Lowe Doug Wilkerson

Ed White, Hank Bauer Woodrow Lowe, Doug Wilkerson, 1983

Ed White, Ray Preston 1984 Woodrow Lowe, Doug Wilkerson,

Charlie Joiner, Ray Preston Woodrow Lowe, Billy Ray Smith, Ed White, Charlie Joiner

1986 -Woodrow Lowe Charlie Joiner 1987 — Dan Fouts, Don Macek, Billy Ray Smith, Lee Williams

Billy Ray Smith, Dennis McKnight, Lee Willams Don Macek

1989 Billy Ray Smith, Leslie O'Neal, Anthony Miller, Lee Williams

Martin Bayless, Richard Brown, **Broderick Thompson**

91-93 - Alternated each game

1994 -Stan Brock, Courtney Hall, Leslie O'Neal, Junior Seau

 Stan Brock, Courtney Hall, Leslie O'Neal, Junior Seau

1996 Tony Martin, Eric Moten, Kevin Ross, Junior Seau

97-02 - Alternated each game

2003 — Drew Brees, Donnie Edwards, Carlos Polk LaDainian Tomlinson

2004 - Donnie Edwards, Carlos Polk, LaDainian Tomlinson, Jamal Williams 2005

Drew Brees, Steve Foley, Hanik Milligan, Kassim Osgood, LaDainian Tomlinson, Jamal Williams

2006 - Randall Godfrey, Kassim Osgood, Philip Rivers, LaDainian Tomlinson

Shawne Merriman Kassim Osgood Philip Rivers, LaDainian Tomlinson, Jamal Williams

2008 — Philip Rivers, LaDainian Tomlinson, Jamal Williams, Clinton Hart, Kassim Osgood Philip Rivers, LaDainian Tomlinson, Stephen 2009

Cooper, Jamal Williams, Kassim Osgood Philip Rivers, Nick Hardwick, Antonio

Gates, Stephen Cooper, Ouentin Jammer, Darren Sproles, David Binn

2011 -Philip Rivers, Nick Hardwick, Takeo Spikes, Eric Weddle, Jacob Hester

Philip Rivers, Nick Hardwick, Antonio Gates, Takeo Spikes, Eric Weddle, Darrell Stuckey

2004 ALUMNI PLAYER OF WEEK

Wk 1 - Drew Brees

Wk 2 Stephen Cooper

Wk 3 - Jamal Williams

Wk 4 - Reche Caldwell

Wk 5 - Jesse Chatman

Wk 6 - Eric Parker Wk 7 - Terrence Kiel

Wk 8 - Ben Leber

Wk9 - Antonio Gates

Wk 10 - LaDainian Tomlinson

Wk 11 - Offensive Line Wk 12 - Donnie Edwards

Wk 13 - Mike Scifres

Wk 14 - Lorenzo Neal

Wk 15 - Steve Foley Wk 16 - Doug Flutie

2005 ALUMNI PLAYER OF WEEK

Wkl - Kassim Osgood

- Randall Godfrey Wk 3 - LaDainian Tomlinson

Wk 4 - Drew Brees

Wk 5 -**Donnie Edwards**

Wk 6 -Roman Oben Wk 7 - Jamar Fletcher

Wk8 -Antonio Gates Wk9 - Shaun Phillips

Wk 10 - Keenan McCardell

Wk 11 - Eric Parker

Wk 12 - Clinton Hart

Wk 13 - Jamal Williams

 $Wk\ 14-\ \textbf{Nate Kaeding}$

Wk 15 - Luis Castillo

2006 ALUMNI PLAYER OF WEEK

Wkl - Shawne Merriman

Wk 2 -Philip Rivers

Wk 3 Jamal Williams

Wk 4 -Eric Parker

Wk 5 -LaDainian Tomlinson

Wk 6 -Nate Kaeding

Wk 7 Marlon McCree

Wk 8 -Randall Godfrey

Malcom Floyd Wk 9 -

Wk 10 - Offensive Line

Wk 11 - Quentin Jammer Wk 12 - Lorenzo Neal

Wk 13 - Antonio Gates

Wk 14 - Vincent Jackson

Wk 15 - Jacques Cesaire

Wk 16 - Shaun Phillips

November

2007 ALUMNI PLAYERS OF MONTH

September - Antonio Gates, Jamal Williams,

Carlos Polk

LaDainian Tomlinson, Stephen Cooper, October

Kassim Osgood Kris Dielman, Antonio Cromartie,

Mike Scifres Chris Chambers, Clinton Hart, December -

Brandon Siler

Philip Rivers, Quentin Jammer, January

Mike Scifres

2008 ALUMNI PLAYERS OF MONTH

September - Philip Rivers, Quentin Jammer, Darren Sproles

Vincent Jackson, Jamal Williams, October

Kassim Osqood

November Malcom Floyd, Stephen Cooper

Brandon Siler

December Antonio Gates, Brandon Manumaleuna, Shaun Phillips, Antwan Applewhite

CHRONOLOGY

1959

- Aug. 14—First meeting of proposed football league held in Chicago with representatives of six teams, including Los Angeles entry headed by Barron Hilton.
- Aug. 22—Second meeting of proposed football league is held in Dallas with announcement that league will be known as "American Football League."
- Oct. 14-Frank Leahy, former Notre Dame football coach, is named general manager of Los Angeles team.
- Oct. 28—Gerald Courtney of Hollywood wins trip to Mexico City and Acapulco for submitting "Chargers" in name-the-team contest. organization liked name, Chargers, because "Charge" is what fans yelled at USC games in Coliseum.

1960

- Jan. 7–Sid Gillman signs three-year contract to be first head coach of Chargers.
 March 20 Owner Barron Hilton unveils Chargers uniforms at cocktail party at his Santa Monica residence. Uniforms are blue and gold with lightning bolts on sides of helmets and trousers. Jack Kemp and Ron Mix model uniforms. Hilton chose lightning bolts because he associated "Charge" of lightning with lightning bolt. He also liked bolts that were on helmets of Air Force Academy football team, but wanted something slightly different, so he had "Chargers Bolt" designed to be different and placed them on uniforms.
- **April 9-12**—A total of 207 candidates is reduced to three who are invited back to summer training camp after four-day tryout camp in Burbank.
- **July 1**–General manager Frank Leahy resigns because of poor health.
- July 8-Chargers open training camp at Chapman College in Orange, Calif.
- July 9-Sid Gillman assumes dual role of coach and general manager
- Aug. 6-Paul Lowe returns opening kick 105 yards for TD as Chargers defeat NY Titans, 27-7, before 27,778 in LA Coliseum in first preseason game.
- Sept. 10-Chargers overcome 20-7 deficit in 4Q to defeat Dallas, 21-20, before 17,724 at Coliseum in first-ever AFL game.
- **Dec. 10**—Chargers top Denver 41-33 at Coliseum to clinch AFL Western Division title.
- **Dec. 23**–Hilton will accept invitation to visit SD for possible move from LA.

1961

- Jan. 1–32,183 in Houston's Jeppesen Stadium and national-TV audience on ABC see Oilers defeat Chargers, 24-16, for AFL Championship.
- Jan. 6-Civic leaders form Greater San Diego Sports Association to attract majorleague sports following Hilton's visit to San Diego.
- **Feb. 10**–AFL gives Hilton formal approval to move Chargers to San Diego.
- **May 1**–Workers begin enlarging Chargers future home, Balboa Stadium, which will add upper deck and increase capacity from 23,000 to 34,000.
- July 22 Chargers open training camp at University of San Diego.
- Aug. 6-Chargers defeat Houston, 27-14, on 93-degree day before 12,304 in first preseason game at Balboa Stadium.
- Nov. 19 Chargers defeat Dallas, 24-14, and clinch AFL West. Charlie McNeil records club's 43rd pass interception, professional record.
- **Dec.17**–Against Boston at Balboa Stadium, Dick Harris intercepts Babe Parilli pass, Chargers' 49th interception of season, new professional record.
- Dec. 24 Houston defeats Chargers, 10-3, before 29,556 in Balboa Stadium to win second AFL championship.

1962

- Jan. 7-West defeats East, 47-27, in Balboa Stadium in first AFL All-Star Game, which features 11 Chargers players and coaches.
- $\begin{tabular}{ll} \bf Sept. \ 16 \mbox{Keith Lincoln's } 103 \mbox{ yard } \mbox{KOR vs. NY Titans is first regular-season } \mbox{KOR TD in team history.} \end{tabular}$

1963

- Jan. 13—Earl Faison is named Outstanding Defensive Player as West defeats East, 21-14, in AFL All-Star game before 27,641 at Balboa Stadium.
- April 30 Barron Hilton and father, Conrad, sell one-third of their interest in Chargers to San Diego businessmen John Mabee, George Pernicano, Kenneth Swanson and James Copley, and Los Angeles businessman M.L. Bengston.
- July 10-Chargers open training camp at Rough Acres Ranch near Boulevard, hamlet of 100 persons in mountains 60 miles east of San Diego.
- Nov. 23-24—AFL postpones games following Nov. 22 assassination of JFK.

 Dec. 22—Eight Chargers score and Paul Lowe rushes for 183 yards and two

 TDs as Chargers clinch AFL West title with 58-20 victory over Denver.

1964

- **Jan. 5**–Keith Lincoln totals 349 yards of offense as Chargers win AFL Championship, defeating Boston 51-10 before 30,127 in Balboa Stadium.
- Jan. 19—Lincoln named MVP after gaining 121 yards on 14 carries as West defeats East, 27-14, before 20,016 in AFL All-Star game at Balboa Stadium.
- Jan. 29 AFL signs five-year deal with NBC, starting in 1965, for record \$36 million.
- July 15 Chargers open training camp at TraveLodge in Escondido.
- Oct. 3—Chargers and NY Jets tie, 17-17, before AFL-record crowd of 50,222, including 46,828 paid, in New York's Shea Stadium.
- Nov. 26—Balboa Stadium record crowd (34,865) sees Buffalo defeat Chargers, 27-24, on Thanksqiving Day.
- **Dec. 6**–Chargers clinch fourth AFL West title in five years, defeating NY Jets, 38-3, before 25,753 at Balboa Stadium.
- Dec. 26 With Lance Alworth out (knee) and Keith Lincoln sidelined by first-quarter rib fracture, Buffalo beats Chargers, 20-7, for AFL Championship.

1965

- Jan. 16 Keith Lincoln runs 80 yards for TD as West defeats East 38-14 in AFL All-Star game at Houston's Jeppesen Stadium. Game, originally moved from San Diego to New Orleans, was switched to Houston on one day's notice after black players experienced mistreatment in New Orleans.
- April 27–San Diego City Council endorses construction of multipurpose stadium in Mission Valley, dropping idea of floating stadium in Mission Bay.
- May 17–SDCC approves expenditure of \$750,000 for architectural and engineering drawings of 50,000-seat stadium at SW corner of Friars Road and Murphy Canyon Road in Mission Valley.
- Nov. 2 Construction of \$27 million stadium is authorized by 73 percent "yes" vote by San Diego citizens.
- **Dec. 12**—San Diego wins fifth AFL West title in six years, defeating Houston, 37-26.
- **Dec. 23**—Paul Lowe and Lance Alworth finish 1-2 in player voting for AFL POY honors.
- **Dec. 24**—Groundbreaking ceremonies are conducted for San Diego Stadium.
- Dec. 26 Buffalo defeats Chargers, 23-0, before 30,361 in Balboa Stadium for AFL Championship. New "Charger," introduced by Chrysler at halftime.

1966

- **Jan. 15** AFL All-Stars beat Buffalo, 30-19, before 35,572 in Houston's Rice Stadium. Lance Alworth catches two TDs and Frank Buncom named Defensive POG.
- **June 8**–AFL and NFL announce plans to merge in 1970. Chargers and LA Rams plan to play three preseason games in SD Stadium beginning in 1967.
- **Aug. 25**—Eugene V. Klein of Beverly Hills heads group of 21 executives who purchase Chargers for \$10 million, record price in professional football.

196

- **Aug. 20**–San Diego Stadium is dedicated before 45,988. Detroit defeats Chargers, 38-17, in SDs first meeting with NFL team.
- Oct. 15—Leslie "Speedy" Duncan has AFL-record 100-yard INT ret for TD and 35-yard FR for another TD, as Chargers defeat K.C., 45-31, in game that features 897 yards of total offense and 622 yards in returns.
- **Dec. 3**–Chargers face Oakland before 52,661, first sellout in SD Stadium history, as 2,018 persons watch game on closed-circuit TV at SD Sports Arena.

1968

- **Aug. 3**—Chargers score first victory over NFL team, defeating S.F., 30-18, in preseason game at SD Stadium.
- Nov. 24 "Speedy" Duncan sets AFL-record with 95-yard PR for TD vs. N.Y. Jets at SD Stadium.

1969

- Sept. 28 Chargers defeat defending SB Champion NY Jets before record crowd of 54.042 at SD Stadium.
- Nov. 14-Offensive backfield coach Charlie Waller is named head coach following resignation of Sid Gillman, who is suffering from stomach ulcer and chest hernia. Gillman remains with team as general manager.
- **Dec. 14**—Lance Alworth sets professional record with catch in 96th consecutive game. Chargers defeat Buffalo, 45-6.

1970

- $\mbox{{\bf Jan.\,17}}\mbox{-}\mbox{John Hadl leads West to 26-3 victory in final AFL All-Star game at Houston Astrodome.}$
- Sept. 27 Smoke and ash from huge fire in SD's east county darken skies over SD Stadium as Hadl hurls TD passes of 65 yards to Jeff Queen and 37 yards to Alworth in final 5:18 to salvage 27-27 tie with Oakland.
- **Dec. 30** Gillman returns as head coach and Waller becomes offense coach in staff reorganization announced by President Gene Klein.

1971

- Feb. 13 Harland Svare is named general manager.
- May 19 Chargers trade Lance Alworth to Dallas for tight end Pettis Norman, tackle Tony Liscio and defensive tackle Ron East.
- Nov. 15 Dennis Partee's 45-yard FG at 0:00 lifts Chargers to 20-17 MNF victory over St. Louis.
- Nov. 22–After 34-33 loss at Oakland leaves San Diego 4-6, Gillman resigns and is replaced on interim basis by Harland Svare.
- **Dec. 19**-Svare is named head coach in locker room press conference in Houston.

1972

- Jan. 18 Hadl is named NFL "Man of Year" as top citizen-athlete of 1971; \$25,000 scholarship fund in Hadl's name will benefit San Diego students.
- March 28 Alworth inducted into SD Hall of Fame at Balboa Park Hall of Champions.

 Sept. 5 Chargers trade DT George Wright to Cleveland. In 221-day period GM-Head Coach Harland Svare consummates NFL-record 21 trades.

- Jan. 22—Chargers obtain future Hall-of-Fame QB Johnny Unitas from Baltimore.
 Sept. 30—Unitas completes 30-yard pass to Mike Garrett vs. Cincinnati and becomes first quarterback to pass for more than 40,000 yards.
- Nov. 5 Svare resigns as head coach but remains general manager. Ron Waller is named interim head coach.

Dec. 15-Don Woods sets team and NFL rookie season record with 1,162 yards. Chargers 17-0 victory over Denver is first shutout in 105 games.

1975

Jan. 2-Don Woods named NFL Rookie of Year.

March 10-Tackle Ron Mix is inducted into SD Hall of Fame.

Dec. 7-Chargers defeat Kansas City, 28-20, to end 11-game losing streak.

1976

Jan. 20 - Harland Svare resigns as general manager.

Feb. 16 – John Sanders is named team's new general manager

July 5 – UC-San Diego becomes sixth training camp base in club history.

Aug. 15-St. Louis defeats Chargers, 20-10, in Tokyo's Korakuen Stadium.

Aug. 21—Chargers complete international trip with 17-16 loss to S.F. in Honolulu. Sept. 28-Chargers score 27 points in 2Q and demolish St. Louis, 43-24, for 3-0

start, best since 1968. Oct. 17-Chargers celebrate alumni weekend in San Diego with 30-27 win over Houston. Late Frank Buncom, Bob Laraba, Emil Karas and Jacque MacKinnon are made honorary members of new Chargers Hall of Fame.

1977

Oct. 30 – Rolf Benirschke PAT at 0:00 following James Harris' five-yard TD run on fourth down, gives Chargers 14-13 win at Miami.

Nov. 13 – Lance Alworth becomes first member of Chargers Hall of Fame during induction at halftime of Chargers' game against Denver

Nov. 20-With QBs James Harris and Bill Munson injured, and Dan Fouts not with team, rookie QB Cliff Olander leads Chargers to 12-7 win over defending Super Bowl Champion Oakland before 50,887 in San Diego.

1978

Jan. 23-Alworth becomes first AFL player named to Pro Football Hall of Fame. It is announced at halftime of AFC-NFC Pro Bowl in Tampa.

Sept. 25 – Don Coryell is named sixth head coach of Chargers by Gene Klein after Tommy Prothro resigns.

Oct. 8 - Chargers control ball 45:17 and defeat Denver, 23-0, for Coryell's first win. Nov. 5 - Ron Mix is inducted into Chargers Hall of Fame

Nov. 12-Dan Fouts' 14-yard pass to John Jefferson with no time remaining gives Chargers 29-23 OT win against Kansas City.

1979

Jan. 29-Ron Mix becomes second AFL player and Charger named to Pro Football Hall of Fame. Announcement is made at halftime of Pro Bowl.

May 3-Chargers trade 20th and 47th picks in '79 NFL Draft to Cleveland for 13th choice and use pick to choose tight end Kellen Winslow.

Oct. 21- Dan Fouts passes for 326 yards in 40-16 victory at Los Angeles, his third-consecutive 300-yard passing, tying NFL record.

Oct. 25-Fouts sets NFL record with fourth-consecutive 300-yard game, throwing for 303 yards at Oakland.

Nov. 18-Paul Lowe is inducted into Chargers Hall of Fame.

Dec. 11-Chargers clinch first playoff berth in 14 years, scoring all their points in first half of 35-0 victory at New Orleans.

Dec. 17-Chargers defeat Denver to clinch first division title since 1965 in game played before 51,910 in SD Stadium and national-TV audience on ABC's MNF.

1980

Jan. 14-General Manager John Sanders is named NFL Executive of Year in balloting of other NFL executives conducted by Sporting News.

Jan. 27-Don Coryell and his staff, along with Russ Washington, Dan Fouts, Gary Johnson, Fred Dean, John Jefferson, Charlie Joiner and Ed White represent Chargers on AFC squad in Pro Bowl at Honolulu's Aloha Stadium.

Sept. 14-Fouts' 24-yard TD pass to John Jefferson in OT gives Chargers 30-24 victory over Oakland before 51,943 at SD Stadium.

Sept. 28 - Chargers defeat Kansas City, 24-7, at Arrowhead Stadium to improve to 4-0 in AFC West play, their best division start since 1966.

Oct. 19-Fouts passes for club-record 444 yards in 44-7 win over NY Giants for most one-sided win since 1969.

Nov. 30 – Keith Lincoln and Barron Hilton are inducted into Chargers Hall of Fame. Dec. 22-On MNF before 51,785 at SD Stadium, Kellen Winslow catches 10 passes for 171 yards as Chargers clinch second-straight AFC West title by defeating Pittsburgh, 26-17. San Diego Mayor Pete Wilson announces stadium will be renamed San Diego Jack Murphy Stadium in honor of Jack

Murphy, late sports editor of San Diego Union.

Feb. 1-For first time in Pro Bowl history, three defensive linemen from same team, Gary Johnson, Louie Kelcher and Fred Dean are in starting lineup.

Sept. 7-Dan Fouts (330 yards and three TDs), Chuck Muncie (161 rush yards) and Charlie Joiner (six catches, 191 yards) lead Chargers in 44-14 rout before 78,904 fans in MNF season-opener in Cleveland.

Nov. 22-Fouts passes for six TDs, including four to Kellen Winslow, who also catches fifth from Chuck Muncie, in 55-21 win at Oakland.

Nov. 29-Ernie Ladd and Walt Sweeney are inducted into Chargers Hall of Fame. Dec. 21–Chargers clinch third-straight AFC West title on final Monday night of season, defeating Oakland 23-10.

1982

Jan. 2-Rolf Benirschke's 27-yard FG after 13:52 of OT gives Chargers dramatic 41-38 victory over Miami in Orange Bowl in one of most epic playoff games in NFL history.

Jan. 10-Chargers lose AFC Championship, 27-7, at Cincinnati in coldest-ever NFL game. Temperature at kickoff is (-9) and wind-chill factor is (-59).

Sept. 12-SD's defense doesn't allow TD for first time since Dec. 9, 1979 and Chargers win season opener, 23-3, in Denver.

Sept. 21-NFL Players Association walks out on strike.

Nov. 16-Management Council and NFLPA agree and end eight-week strike.

Dec. 11–Dan Fouts ties club records with 444 yards and 33 completions as SD beats defending Super Bowl Champion SF, 41-37.

Dec. 20 – Chargers set four team records, including total yards (661), in defeating defending AFC Conference Champion Cincinnati, 50-34.

1983

Jan. 9-Chuck Muncie runs for 126 yards and Dan Fouts throws for 333 as Chargers win Wild Card playoff game in Pittsburgh, 31-28.

April 11—Chargers sign 20-year lease with San Diego to continue to play in Jack Murphy Stadium, with plans to expand stadium capacity to 60,100.

Oct. 10 - Expansion construction begins on Jack Murphy Stadium.

Nov. 27-John Hadl is inducted into Chargers Hall of Fame.

1984

Jan. 16-Rolf Benirschke is named NFL/Miller Man of Year.

May 1-Expansion construction at Jack Murphy Stadium is completed.

May 24-NFL announces San Diego will host Super Bowl XXII, Jan. 31, 1988. Aug. 1-Alex G. Spanos purchases majority interest in Chargers from Eugene V. Klein. Spanos is one of nation's leading apartment complex builders.

Aug. 28–Spanos is officially approved as majority owner of Chargers by vote of NFL owners. "I'm on cloud nine," said Spanos. "This is the culmination of a dream, a lifelong dream. I'm a very happy man today.

Oct. 7-Kellen Winslow catches team-record 15 passes at Green Bay.

Oct. 29 - Chuck Allen is inducted into Chargers Hall of Fame.

Nov. 25 - Charlie Joiner records NFL-record 650th career catch at Pittsburgh.

Dec. 11-Charlie Joiner Day in SD is declared by Mayor Roger Hedgecock.

1985

Nov. 3 – Gary Garrison and Sid Gillman are inducted into Chargers Hall of Fame. Nov. 10-Lionel James gains 345 all-purpose yards, including GW 17-yard TD run in OT in 40-34 victory over LA Raiders. It's second-most all-purpose yards in game in NFL history.

Dec. 22 – Ed White plays in NFL-record 241st career game at Kansas City, most all-time among offensive linemen. Mark Herrmann sets club records for completions (37) and attempts (58) while starting for injured Dan Fouts.

1986

Sept. 7-San Diego opens season with 500 yards of total offense, 224 rushing and 276 passing, in 50-28 victory over Miami.

Oct. 29-Assistant Head Coach Al Saunders is named head coach following resignation of Don Coryell. At 39, Saunders becomes youngest head coach in NFL.

Nov. 9-Chargers (1-8) win in Denver, 9-3, for Saunders' first NFL win.

Dec. 29-Leslie O'Neal is named Defensive Rookie of Year by Associated Press.

1987

Jan. 6-Al Saunders signs five-year contract to remain as head coach.

Jan. 12-Charlie Joiner retires with 750 career receptions, most in NFL history, and is immediately named wide receivers coach for Chargers.

Jan. 27-Steve Ortmayer is named director of football operations.

Sept. 22-NFLPA begins strike which lasts 24 days, causing cancellation of Week 3 games before replacement teams are fielded.

Oct. 15 - NFI PA strike ends

Oct. 18-Chargers finish as one of two undefeated (3-0) strike teams, winning all thee games in 4Q. Chargers' 23-17 win over LA Raiders (23-17) is firstever at LA Coliseum.

Nov. 15-SD beats LA Raiders for eighth-straight win. Chargers have best record in NFL (8-1) and earn first season sweep of Raiders since 1981.

1988

Jan. 31-Washington defeats Denver, 42-10 in SB XXII at Jack Murphy Stadium. March 24 - Dan Fouts retires after setting seven NFL records, 42 club records,

and becoming NFL's second all-time leading passer with 43,040 yards. Sept. 18-Chargers end eight-game regular-season losing streak with 17-6 win over Seattle. It's first win against Seahawks since 1983.

Nov. 27-Fouts' No. 14 is retired at halftime of "Dan Fouts Day" in San Diego. Dec. 18-Gary Anderson sets club records with 34 carries and 217 yards in

24-13 win vs. Kansas Citv. Dec. 19-Head coach Al Saunders is terminated.

1989

Feb. 9–Former Chargers quarterback, Redskins assistant and Falcons head coach, Dan Henning, is named head coach.

Dec. 17-Marion Butts sets club record with 39 carries and team rookie record with 176 yards in 20-13 win over Kansas City.

Dec. 18-Director of Football Operations Steve Ortmayer is terminated.

Dec. 24-Chargers' 19-16 win over AFC Champion Denver is 14th-consecutive game holding opponent to 20-points-or-less, and Chargers' 13th game of season decided by seven points or less.

1990

- Jan. 3-Bobby Beathard is named general manager.
- March 11-Former team president Eugene V. Klein dies.
- April 17—Chargers announce formation of cheerleading dance team to be known as "The Charger Girls."
- Oct. 28–Gill Byrd INTs two passes vs. TB, team-record 29th and 30th of his career, surpassing Dick Harris.
- Dec. 16 Marion Butts sets new team single-season record with 1,225 rush yards.

1991

- Feb. 19-Ed White is inducted into Breitbard Hall of Fame.
- April 5—Alex Spanos serves as National Chairman of USO's Golden Anniversary Salute Luncheon in Los Angeles and produces USO's most successful fund-raising event in history. It raises more than \$4.5 million.
- Oct. 6–The 0-5 Chargers defeat 3-2 Raiders, 21-13, for SD's first non-strike win in Coliseum since Raiders moved to Los Angeles.
- Dec. 23 Henning and entire coaching staff are terminated.

1992

- Jan. 2 Former Georgia Tech head coach Bobby Ross is named head coach.
- Aug. 13—Chargers acquire QB Stan Humphries via trade with Washington.
- **Nov. 1**–Chargers defeat Indianapolis, 34-1, and become first team in NFL history to win four straight games after starting season 0-4.
- Dec. 20 Chargers clinch first playoff berth since 1983 with 36-14 win at LA Raiders and make history as only team to start season 0-4 and finish by posting winning record and making playoffs.
- Dec. 27-Chargers win AFC West with 31-14 victory in Seattle.

1993

- Jan. 2—Marion Butts runs for 119 yards and TD on rain-soaked field at Jack Murphy Stadium as Chargers shut out KC 17-0 in AFC Wild Card playoff game. San Diego's defense has seven sacks and two INTs.
- Sept. 19 Dan Fouts and Charlie Joiner are inducted into Chargers Hall of Fame. Team also salutes all former players and 1963 AFL Championship team. John Carney kicks six FGs as Chargers edge Houston 18-17. Carney's six FGs give him 29 consecutive, breaking Morten Andersen's NFL record (25).
- Oct. 27–NFL owners award Super Bowl XXXII (January 25, 1998) to San Diego.

 Nov. 9–In recognition of his efforts to secure Super Bowl XXXII, Mayor Susan
 Golding proclaims Nov. 9, 1993, "Alex G. Spanos Day" in San Diego.
- Nov. 29 The Chargers make their first appearance on ABC's MNF since Oct. 6, 1986, and defeat Indianapolis at Hoosier Dome, 31-0.
- Dec. 12—Barron Hilton is honored with tribute and bronze sculpture at Jack Murphy Stadium. One of AFL's founding members in 1959, Hilton brought Chargers to SD in 1961 as city's first major league sports franchise.

1994

- July 30 Chargers face Atlanta in Hall of Fame game in Canton, Ohio.
- Aug. 13 San Diego makes its first appearance in American Bowl, falling to NY Giants, 28-20, in Olympic Stadium in Berlin, Germany.
- Sept. 4–Stanley Richard returns INT 99 yards for TD and 27-24 halftime lead on way to 37-34 come-from-behind win in Denver to open season.
- Sept. 18 Stan Humphries and Tony Martin connect on NFL-record-tying 99yard TD pass in 27-10 win vs. Seattle at Husky Stadium.
- Sept. 25—Chargers defeat Raiders in LA, 26-24, on 33-yard John Carney FG with 0:02 remaining. Bolts improved to 4-0 for best start since 1980.
- Oct. 16-San Diego is NFL's only unbeaten team (6-0) after win at New Orleans.
- Dec. 18—Chargers clinch AFC West title with 21-6 road win over NY Jets.

1995

- Jan. 8-Chargers overcome 21-6 3Q deficit and advance to AFC Championship game with 22-21 victory over Miami before record home crowd of 63,381.
- Jan. 15-Chargers advance to first Super Bowl in franchise history after 17-13 win over heavily-favored Steelers at Three Rivers Stadium. Dennis Gibson knocks down Neil O'Donnell pass to stop Steelers on downs at Chargers' three with 1:04 left in game. Upon return to SD following game, estimated crowd of 70,000 fans were packed inside Jack Murphy Stadium.
- Jan. 29-Chargers suffer 49-26 loss to San Francisco 49ers in Super Bowl XXIX in Miami, Florida. Andre Coleman ties Super Bowl record with 98yard KOR TD in 3Q.
- Jan. 30 More than 100,000 fill streets downtown for post-Super Bowl parade. Feb. 1 Defensive Coordinator Bill Arnsparger retires.
- March 6 Chargers President Dean Spanos announces agreement with City of SD to extend lease through 2020. Agreement includes plan to expand seating capacity to more than 70,000 and modernize stadium.
- **May 2**-Dean Spanos signs Bobby Beathard and Bobby Ross to contract extensions through 1999.
- May 18—Alex Spanos announces plan to create Alex G. Spanos San Diego Foundation, nonprofit organization designed to "help San Diego build on its strengths by supporting individuals, activities and organizations that work to make city better place to live." He also announces \$1.5 million donation to San Diego Hall of Champions.
- June 19 Linebacker David Griggs is killed in one-car accident in Davie, Florida.

 He is first player in team history to die while on active roster.
- **July 29**–Kellen Winslow is inducted into Pro Football Hall of Fame.
- Aug. 19 San Diego's preseason game at Houston is cancelled due to "unsafe" field at Astrodome. It is first-ever NFL game cancelled.
- ${\bf Sept.\,3-} Chargers\,face\,Raiders\,in\,first\,regular-season\,game\,at\,Oakland\,Colise-um\,since\,1981.$

- **Dec. 17** John Carney passes Rolf Benirschke to become team's all-time leader for career made FGs in 27-24 win at Indianapolis.
- Dec. 23 Shaun Gayle's 99-yard INT TD through barrage of snowballs seals 27-17 road win over NY Giants to clinch SD's third playoff berth in four seasons.

1996

- Jan. 27-Charlie Joiner is selected for induction to Pro Football Hall of Fame.
- **April 3** Dean Spanos announces that minority owner George Pernicano has been selected as the 19th member of Chargers Hall of Fame.
- May 11 Running back Rodney Culver and his wife, Karen, are killed in crash of ValuJet Flight 592 in Florida Everglades.
- **July 27**–Chargers defeat Pittsburgh, 20-10, American Bowl in Tokyo, Japan. Charlie Joiner is inducted into Pro Football Hall of Fame in Canton, Ohio.
- Sept. 8-Pernicano is inducted into Chargers Hall of Fame.
- Nov. 2 Alex Spanos receives Gloria Swanson Humanitarian Award at American Cinema Awards 11th Annual All-Star Gala in Beverly Hills. Award is given to individual who contributes beyond all others to those who are less fortunate in the United States and around the world.

1997

- **Jan. 3**-Head Coach Bobby Ross resigns and coaching staff is released.
- Jan. 10 Alex Spanos donates \$1 million to American Red Cross to assist flood victims in Northern California.
- Jan. 19-Bobby Beathard names Kevin Gilbride head coach.
- Feb. 13 The Alex G. Spanos Sports Fields are dedicated at Kate Sessions Elementary School in Pacific Beach, culminating \$102,000 donation from Alex Spanos family. Fields are for students from Kate Sessions and Bishops School, as well as community of Pacific Beach.
- May 23 Dean Spanos introduces Rolf Benirschke as 20th selectee to Chargers Hall of Fame. Induction ceremonies are set for Sept. 28.
- **Aug. 2**–62,542 fans watch Chargers defeat San Francisco, 20-13, in preseason game, first played in newly renovated and expanded Qualcomm Stadium.
- **Sept. 14** John Carney surpasses Benirschke as Chargers' all-time leading scorer with 767th career point against Carolina.

1998

- Feb. 27–Stan Humphries announces his retirement. Alex Spanos donates \$100,000 to create Brooke Humphries Heart Fund at Children's Hospital.
- March 12 Chargers obtain second overall pick in '98 NFL Draft from Arizona.
 Sept. 6 Chargers defeat Buffalo Bills, 16-14, in front of 64,037 fans, largest crowd to attend home opener in team history.
- Oct. 13—Kevin Gilbride is fired after sixth game of season. Quarterbacks coach June Jones takes over as interim head coach.
- Nov. 29—Home record crowd of 66,532 turns out to see Bolts play defending Super Bowl Champion and undefeated Denver. At halftime, Gill Byrd is inducted into Chargers Hall of Fame.

1999

- Jan. 20 Mike Riley is named head coach after June Jones accepts job as head coach at University of Hawaii.
- **Sept. 19**—Chargers win in Cincinnati, 34-7. Riley is first Chargers head coach to win debut game since Sid Gillman in 1960.
- Oct. 24—Chargers set new home attendance record when 68,274 fans fill stadium for game against Green Bay.
- Nov. 21–Gary "Big Hands" Johnson is inducted into Chargers Hall of Fame.
- Nov. 28 Jim Harbaugh passes for career-high 404 yards at Minnesota. Becomes second quarterback in Chargers history to top 400 yards in game.

2000

- March 22—The Spanos family and Chargers contribute more than \$3 million toward new Chargers Champions community outreach initiative benefiting students, schools and educators who are "making difference" for San Diego's future. Chargers Champions also encompasses team's ongoing support of youth and high school football as well as its long-standing community service programs, such as Blood Drive.
- April 25—Bobby Beathard retires after 37 years in NFL. Dean Spanos names Ed McGuire vice president of football operations.
- June 6-The Spanos family contributes \$250,000 through Chargers Champions to create and fund freshman football and volleyball in San Diego City Schools beginning in Fall, 2000.
- **Sept. 24**–Doug Wilkerson is inducted into Chargers Hall of Fame.

2001

- Jan. 5 Dean Spanos names John Butler executive vice president and GM.
- Jan. 9-Norv Turner is named offensive coordinator. He was Dallas' offensive coordinator during back-to-back Super Bowl titles in 1992 and '93.
- **March 9**–Chargers sign quarterback Doug Flutie to six-year contract.
- April 20—Chargers trade No. 1 pick in 2001 NFL Draft to Atlanta for Falcons' first (No. 5) and third-round picks in '01. Chargers also receive WR-KR Tim Dwight and Falcons' second-round pick in '02.
- April 22—Chargers use top two selections in draft to select Heisman Trophy finalists LaDainian Tomlinson of TCU and Drew Brees of Purdue.
- Nov. 25 Wes Chandler is inducted into Chargers Hall of Fame.
- **Dec. 31**–Mike Riley's tenure as head coach comes to close when team announces his contract will not be renewed for '02 season.

- Jan. 29-Marty Schottenheimer is named Chargers' 13th head coach.
- **May 9**–Chargers sign five-year agreement to move training camp to Home Depot Center at Cal State-Dominguez Hills beginning in 2003.

- May 14-Dean Spanos announces hiring of Mark Fabiani as Special Counsel to President. Fabiani's primary function is to work with San Diego community to secire new state-of-the-art stadium in San Diego region.
- Sept. 8 Schottenheimer leads Chargers to 34-6 win over Cincinnati in debut. He leads Chargers to 4-0 start to become only coach in team history to win first four games.
- Nov. 3-Bobby Ross and Stan Humphries are inducted into team's Hall of Fame.
- Dec. 1-LaDainian Tomlinson rushes for team-record 220 yards vs. Denver
- Dec. 8-Tomlinson breaks Natrone Means' team record of 1,350 yards (1994). He ends season with 1,683 yards and is selected to Pro Bowl.
- Dec. 22 Junior Seau plays in his team-record-tying 200th career game.

2003

- Jan. 26-Super Bowl XXXVII is played at Qualcomm Stadium. Tampa Bay defeats Oakland, 48-21, for its first-ever Super Bowl championship.
- March 4-Chargers activate trigger in their lease with City of San Diego to begin negotiations to replace 36-year-old Qualcomm Stadium.
- April 11-GM John Butler succumbs after nine-month battle with cancer.
- April 16-Chargers trade Junior Seau to Miami.
- April 22-A.J. Smith is promoted to executive vice president-general manager
- July 22-Chargers open training camp at Home Depot Center
- Oct. 27-MNF game vs. Miami is moved to Arizona's Sun Devil Stadium while Qualcomm Stadium is used as evacuation site during wildfires that ravage San Diego County. Admission to Sun Devil Stadium is free as volunteers collect donations for fire relief. More than \$225,000 is raised.
- Oct. 31-Alex Spanos donates \$1 million to San Diego Fire Relief Fund.
- Nov. 9-Louie Kelcher is inducted into Chargers Hall of Fame.
- Dec. 14-Tomlinson amasses 195 total yards against Green Bay, raising his season total to 2,011. Becomes first player in team history and only eighth player in NFL history to record consecutive 2,000-yard seasons.
- Dec. 28-Tomlinson rushes for new team-record 243 yards in 21-14 win over Raiders. Also catches eight passes vs. Oakland to become first player in NFL history to rush for 1,000 yards and catch 100 passes in same season.

2004

- April 24-San Diego selects Eli Manning No. 1 in NFL Draft and hour later trades him to NY Giants for Philip Rivers, whom New York had selected with fifth-overall choice. Chargers also acquire Giants' third-round choice in '04 and first and fifth-round choices in '05.
- July 2-Chargers and City of SD sign new lease agreement that brings end to controversial seat guarantee. New lease runs through '08 and helps pave way for referendum to give San Diegans opportunity to vote for new football-only stadium for San Diego in 2006.
- July 26-Ed White and Don Macek are chosen for Chargers Hall of Fame.
- Aug. 14-Chargers preseason game against Indianapolis is blacked out locally. It's first local television blackout since Sept. 27, 1998. As part of team's previous lease, all Iblackouts had been lifted since Oct. 18, 1998.
- Oct. 31–Drew Brees completes 22-of-25 for 281 yards with five TDs and no INTs in 42-14 win over Oakland. He finishes game with career-high passer rating of 153.1 and is named AFC Offensive Player of Week
- Nov. 15-Jim Steeg, who helped Super Bowl become one of world's premier sporting events, is named executive VP and chief operating officer.
- Dec. 16—Chargers announce training camp will move to Chargers Park in 2005
- Dec. 19 Chargers clinch first AFC West title since '94 with 21-0 win in Cleveland on cold, snowy day. Game-time temperature is 18 degrees with wind-chill factor of (-10). It's Chargers' first shutout since Nov. 29, 1993.

2005

- Jan. 7-Alex Spanos makes \$150,000 donation to provide aid to victims of devastating tsunami that rocked Southeast Asia on Dec. 26, 2004.
- Jan. 8-Chargers fall to NY Jets, 20-17 in OT, in Wild Card playoff game, team's first postseason game since 1995.
- **Jan. 14**—Marty Schottenheimer agrees to two-year contract extension through 2007. March 7-Dean Spanos extends A.J. Smith's contract through 2009 season.
- July 29-Training camp opens for first time at Chargers Park.
- Sept. 18-LaDainian Tomlinson rushes for TD in NFL-record 14th straight game. Oct. 2 - A 41-17 win ends New England's NFL-record 21-game home win streak.
- Oct. 10-New stadium record 68,537 fans turn out to see Chargers face Pittsburgh Steelers on Monday Night Football.
- Oct. 16-Tomlinson scores TD on 35-yard catch-and-run to tie Lenny Moore's NFL record of 18 straight games with TD.
- Nov. 20-Lance Alworth's No. 19 is retired at halftime of game vs. Buffalo.
- Dec. 18-A 26-17 win in Indianapolis ends Colts' 13-0 start to season. It had been only fourth-ever 13-0 start in NFL history.
- Dec. 24-Streak of 28 straight games, including playoffs, not losing by more than four points ends in 20-7 loss at KC. It's NFL's third-longest streak since 1950.
- Dec. 31-Tomlinson passes Alworth to become team's all-time leader in career yards from scrimmage. LT also scores 20th TD of season, breaking Chuck Muncie's team record of 19.
- Dec. 31-San Diego leads NFL in run defense (84.3 ypg). Chargers hold three teams to less than 40 yards rushing for first time since 1965.

2006

- Jan. 4-Shawne Merriman is named AP Defensive Rookie of Year.
- Feb. 12-Six Chargers, most since 1983, play in Pro Bowl in Hawaii.
- May 1-San Diego City Council amends Chargers' lease, allowing team to explore options for new stadium within San Diego County.

- May 9-Dean Spanos is presented with 44th annual Golden Achievement Award by Boys & Girls Clubs of San Diego.
- Sept. 11-Season-opening 27-0 win in Oakland on ESPN's MNF is San Diego's first shutout win over Raiders since 1961.
- Oct. 8-Chargers beat defending Super Bowl Champion Pittsburgh, 23-13, on NBC's Sunday Night Football.
- Oct. 15-LaDainian Tomlinson ties team record with four TDs at San Francisco, and he passes Lance Alworth as team's all-time touchdown leader.
- Nov. 12-Chargers overcome 21-point first-half deficit for 49-41 win in front of stunned crowd at Cincinnati's Paul Brown Stadium. Bolts trailed 28-7 at half and outscored Bengals 42-13 in second half.
- Nov. 19-Tomlinson scores four TDs in 35-27 win at Denver. Bolts overcome 24-7 3Q deficit and become first-ever team to overcome 17-point deficits in consecutive weeks. LT becomes first NFL player to score four TDs three times in season and fastest player in NFL history to 100 TDs (89 games).
- Nov. 26-Tomlinson sets new team record for rushing TDs (21).
- Dec. 10-Tomlinson scores three TDs against Denver and sets NFL record for single-season touchdowns (29). Chargers win game, 48-20, and claim second AFC West title in three seasons.
- **Dec. 17**-Against KC, Tomlinson becomes fastest player in NFL history to score 100 rush TDs. On first, breaks Paul Hornung's NFL record for points in season. His second is career-long (85 yards) and team's longest since 1962. They are his 27th and 28th rush TDs for new NFL single-season record. It's also his NFL-record eighth-consecutive multi-TD game.
- Dec. 24-Chargers win in Seattle, 20-17, on 37-yard TD pass from Philip Rivers to Vincent Tackson with 0:29 left for team-record 13th win of season.
- Dec. 31-Chargers clinch No. 1 seed and home-field advantage in playoffs with 27-20 win over Arizona. It's third No. 1 seed in team history (1979 & '80) and team-record 14th win. Marty Schottenheimer wins 200th regular-season game, Tomlinson claims his first NFL rushing title (1,815 yards), and Shawne Merriman claims NFL sack title (17).

2007

- Jan. 4-LaDainian Tomlinson is named NFL MVP and Offensive Player of Year by Associated Press. He is team's first-ever MVP by AP.
- Jan. 14-New stadium-record 68,810 fill Qualcomm Stadium for AFC Divisional Playoffs vs. New England. Patriots win, 24-21.
- Feb. 2-Tomlinson and Drew Brees share 2006 NFL Man of Year award, which recognizes community service and playing excellence.
- Feb. 10-Team-record 10 Chargers play in Pro Bowl. Philip Rivers also is selected, but does not play due to foot injury.
- Feb. 12-Marty Schottenheimer is relieved of his duties as head coach.
- Feb. 19-Norv Turner is named 14th head coach in franchise history.
- March 14-Chargers unveil new uniforms at U.S. Grant Hotel in San Diego. Most noticeable change is metallic-white helmet that features Gold bolt, outlined in both powder blue and Navy.
- Sept 9-Record-crowd for home opener (67,837) sees Chargers defeat defending NFC Champion Chicago Bears, 14-3.
- Oct. 7-Chargers end three-game skid and hand Denver worst home loss in 41 years (41-3). It's Chargers' largest-ever margin of victory in Denver.
- Oct. 14-Tomlinson scores all four TDs in 28-14 win over Raiders
- Oct. 23-With wildfires raging throughout SD and smoke-filled air, Chargers practice three days at Cardinals' Training Facility in Tempe, Arizona.
- Oct. 27-Alex and Dean Spanos pledge \$1 million to aid victims of wildfires and support firefighting efforts. It's largest personal financial commitment to relief effort. Spanoses made similar donation following fires of 2003.
- Oct. 28-Days after Qualcomm Stadium is cleared as evacuation site, Chargers beat Houston, 35-10, under smoky haze from fires. Antonio Cromartie and Antonio Gates both score two TDs in win.
- Nov. 4-Cromartie's 109-yard TD return of missed FG at end of first half in Minnesota sets record for longest touchdown in NFL history.
- Nov. 11-In 23-21 win over defending Super Bowl Champion Colts on NBC's SNF, Darren Sproles has KOR and PR for TDs, while Cromartie intercepts reigning Super Bowl MVP Peyton Manning three times in first half. Manning throws career-high six INTs.
- **Dec. 9**–A 14-point 4Q deficit is overcome in 23-17 OT win at Tennessee. Bolts tied game with 0:09 left in 4Q and won on 16-yard run by Tomlinson in OT.
- Dec. 16-Chargers clinch second-straight AFC West title and third in four years with 51-14 home rout of Detroit. Norv Turner becomes second Chargers coach to win AFC West in first season. Following game, he presents Dean Spanos with Game Ball in locker room.

- Jan. 1-A.J. Smith receives five-year contract extension through 2014.
- Jan. 6-Down 6-0 at half, Bolts score 17 unanswered points and beat Tennessee in AFC Wild Card Playoffs at Oualcomm Stadium, team's first playoff win since 1995, LaDainian Tomlinson scores twice, including leaping one-yard score that puts away game in 4Q.
- Jan. 13-Chargers knock reigning SB Champion Colts out of playoffs in divisional round, 28-24, in final game at RCA Dome. With Philip Rivers out with knee injury, Billy Volek scores GW TD on one-yard sneak with 4:50 left in 4Q. SD's defense made two late stands, including one inside 10yard line with just over two minutes remaining.
- Jan. 20-New England wins AFC Championship Game, 21-12, on frigid day in Foxborough. Heroic Rivers plays with torn ACL in right knee.
- Oct. 26-Chargers play their first-ever regular-season game overseas, facing New Orleans before 83,226 in London's Wembley Stadium.

- Oct. 12-Fred Dean is inducted into team's Hall of Fame.
- Dec. 14–Down 21-10 to start 4Q, Rivers rallies Chargers to 22-21 win at KC with two TD passes in final 1:13. After first TD, Antwan Applewhite's FF and Kassim Osgood's FR of onsides kick sets up GW drive.
- **Dec. 21**–Flying home after 41-24 win at Tampa Bay, Chargers learn that Buffalo upsets Denver at Invesco Field, filling plane with cheers and setting stage for Dec. 28 AFC West title game with Broncos.
- Dec. 28—Record home crowd of 69,131 sees Chargers rush for team-record 289 yards and stomp Denver, 52-21, for AFC West crown. Bolts become first team in NFL history to make playoffs after starting 4-8, and first NFL team since divisions were aligned in 1967 to win division when trailing by three games with three to play.

2009

- Jan. 3-Down 17-14 entering 4Q, SD rallies for game-tying FG and beats Indianapolis, 23-17, in OT in AFC Wild Card Playoffs at Qualcomm Stadium. Darren Sproles racks up 328 all-purpose yards and wins it with 22-yard run in OT.
- **Aug. 24**—Philip Rivers signs six-year contract extension through 2015. **Sept. 14**—Sproles racks up 246 total yards and five-yard TD run with 0:18 remain-
- Sept. 14–Sproles racks up 246 total yards and five-yard TD run with 0:18 remaining gives Chargers 24-20 season-opening win in Oakland on ESPN's MNF.
- Nov. 8—Rivers' 18-yard TD pass to Vincent Jackson with 0:21 left caps 21-20 comeback victory on road over NY Giants.
- Nov. 22–Chargers erase 3.5-game deficit and take over first place in AFC West following 32-3 thrashing of Denver at Invesco Field.
- Nov. 27–Fifty-three Greatest Chargers of All-Time, as voted by fans and media are honored at Block Party in Downtown San Diego. They are introduced at KC game two days later where Chargers honor alumni with 43-14 win.
- Dec. 20—Nate Kaeding's 52-yard FG with 0.03 left is good for 27-24 win over Cincinnati. Moments later, Oakland upsets Denver at Invesco Field and Chargers officially clinch fourth-straight AFC West title.
- **Dec. 25**—Chargers' 42-17 win at Tennessee in first-ever game on Christmas Day improves Bolts' record to 12-3 and clinches No. 2 seed in playoffs.

2010

- Jan. 18-Dean Spanos signs Norv Turner to three-year contract extension.
- **Feb. 22**—After nine seasons in SD, including MVP season in 2006, two rushing titles and five Pro Bowls, LaDainian Tomlinson is released. He leaves holding 28 team records, including career rushing yards and touchdowns.
- Sept. 26-Philip Rivers passes for team-record 455 yards at Seattle.
- Oct. 3–Shaun Phillips has career-high four sacks, tied for second-most in game in team history, in 41-10 home win over Arizona.
- Oct. 10—Malcom Floyd racks up 213 receiving yards at Oakland, most yards by Chargers receiver since 1985 and tied for fourth-most all-time. Rivers passes for 431 yards vs. Raiders, ninth-most in team history.
- Oct. 31-Rivers throws TD pass in team-record 21st-straight game
- Nov. 7–With Antonio Gates missing first-ever game to injury, backup Randy McMichael and rookie Seyi Ajirotutu each catch two TD passes and Chargers rally for 29-23 come-from-behind win at Houston.
- Nov. 22—Rivers throws four TD passes vs. Denver to become third QB in team history with consecutive four-TD games.
- Nov. 28—San Diego defense INTs Peyton Manning four times and returns two for TDs as Bolts hand Colts 36-14 loss on NBC SNF at Lucas Oil Stadium. Rivers' team-record streak of 23-straight games with TD pass ends.
- **Dec. 12**–Rivers throws 25th TD pass of season to become first-ever QB in franchise annals with three-straight 25-TD seasons.
- Dec. 16-Vincent Jackson has team's first 100-yard, three-TD receiving performance since 1997. Rivers goes over 4,000 yards for third-straight season, tying Dan Fouts' team record.

2011

- March 11-The NFL Players Association files paperwork to decertify.
- March 12NFL owners lock out the players.
- July 25–NFL owners and players agree to a new 10-year collective bargaining agreement, thus ending the 136-day NFL Lockout, the longest-ever work stoppage in NFL history.
- **July 27**–Players report to start training camp at Chargers Park.
- Sept. 11–Norv Turner wins his 100th career game as the Chargers open the season with a 24-17 win over the Minnesota Vikings. Punter Mike Scifres has to fill in at placekicker for an injured Nate Kaeding and hits a gametying 40-yard field goal with 10:05 left in the game and Philip Rivers throws a game-winning 19-yard touchdown pass to Mike Tolbert with 5:01 left in the fourth quarter.
- **Sept. 18**–Philip Rivers passes for 378 yards at New England and goes over 20.000 yards for his career on his first completion of the game.
- Oct. 9–Nick Novak hits a career-high five field goals, one shy of the team record, including a 35-yarder with 24 seconds left to lead the Bolts to a 29-24 road win over the Denver Broncos.
- Nov.6–Philip Rivers has four touchdown passes but throws three interceptions in a 45-38 loss to the defending Super Bowl champion Green Bay Packers. It's the first three-interception game of his career (90 games) and ends his NFL record streak for the start of a career. Hall of Fame quarterback Joe Montana had set the previous mark of 57 games.
- Nov. 20-Philip Rivers throws his 150th career touchdown pass at Chicago.
- Nov. 27-Junior Seau is formally inducted into the Chargers Hall of Fame.
- **Dec. 11**–Antonio Gates catches his 75th career touchdown pass in a 37-10 win over the Buffalo Bills. Takeo Spikes plays in his 200th career game.
- Dec. 24-Antonio Gates catches his 587th career pass in his hometown of

Detroit, Mich. to pass Charlie Joiner and become the Chargers' all-time leading receiver.

2012

- Jan. 1–Philip Rivers passes for 310 yards in a season-ending win at Oakland and becomes only the fifth quarterback in NFL history with back-to-back 4.500-vard passing seasons.
- May 2–Twelve-time Pro Bowl linebacker Junior Seau dies of a self-inflicted gunshot wound in his Oceanside, Calif. home. Hundreds of fans flock to his home to pay tribute to the fallen Chargers great.
- May 11–A crowd of 20,000 fans attend a Celebration of Life memorial service at Qualcomm Stadium for Junior Seau. Guest speakers include Bobby Ross, Dan Fouts, LaDainian Tomlinson Billy Ray Smith and John Lynch. The evening concludes with Chargers' President Dean Spanos announcing that Seau's No. 55 will be retired during ceremonies that will take place at the team's 2012 home opener on Sept. 16 against the Tennessee Titans.
- June 18-LaDainian Tomlinson, the Chargers' first-round pick in the 2001 NFL Draft and the NFL's fifth all-time leading rusher, signs a one-day contract and retires as a San Diego Charger after 11 seasons in the NFL. A press conference to announce his retirement is held at Chargers Park and is attended by nearly 200 friends, family, former teammates and media.
- Dec. 9—The Chargers shock the heavily-favored Pittsburgh Steelers, 34-24, at Heinz Field for the Bolts first-ever regular-season win in the Steel City.

 After the game Spanos presents a game ball to embattled Head Coach Norv Turner
- **Dec. 31**–Spanos announces that A.J. Smith and Norv Turner will not return for the 2013 season.

- Jan. 9–Spanos names former Indianapolis Colts Vice President of Football Operations Tom Telesco as the Chargers general manager. At age 40, Telesco becomes the youngest GM in Chargers history.
- Jan. 15–Spanos introduces Mike McCoy as the 15th head coach in Chargers history. At age 40, McCoy becomes the second-youngest active head coach in the NFL and the second-youngest in team history.

DRAFT HISTORY

1960 (First selections to stock franchises) Nov. 22, 1959 Monty Stickles, E, Notre Dame (6, Territorial) Ted Aucreman, E, Indiana Bob Bercich, HB, Michigan State Barney Berlinger, E, Pennsylvania Charles Boone, C, Richmond Bobby Boyd, QB, Oklahoma Byron Bradfute, T, Southern Mississippi Rodney Breedlove, G, Maryland Tom Budrewicz, T, Brown James Cameron, C, East Texas State Jack Crouthamel, HB, Dartmouth Pete Davidson, T-G, Citadel Floyd Faucette, HB, Georgia Tech Charles Flowers, FB, Mississippi Bobby Franklin, QB, Mississippi Bob Jeter, HB, Iowa Bill Linder, T, Pittsburgh Billy Locklin, T, New Mexico State William Lopasky, G, West Virginia Paul Maguire, É, Citadel Ed McDaniel, E, Oklahoma Charles Milstead, QB, Texas A&M Ed Pitts, T, South Carolina Bob Schlotz, C, Notre Dame Ed Serieka, FB, Xavier, Ohio Russ Sloan, E, Missouri John Stalte, T, Kansas City Ron Stehouwer, T, Colorado Wayne Stewart, G, Citadel Leonard Wilson, HB, Purdue Bob Zeman, DB, Wisconsin (Second selections to stock franchises) Gary Beabout, T-G, Purdue George Blair, DB, Mississippi Fran Brixius, T-G, Minnesota Joe Davis, T-G, Citadel Robert DeMarco, T-G, Dayton Bob Hain, T-G, Iowa Chuck Janssen, T-G, Tulsa Gordon Kelley, E, Georgia Larry Lancaster, G-T, Georgia Mary Lasater, HB, Texas Christian Warren Lashua, E, Whitworth (Wash.) Perry McGriff, E, Florida Kirk Phares, T-G, South Carolina Lamar Rawson, HB, Auburn Ronald Ray, T-G, Howard Payne (Tex.) Ken Talkington, QB, Texas Tech John Talley, QB, Northwestern Bob Waters, HB, Presbyterian, S.C. Bob Wehking, C, Florida Larry Womack, HB, Colorado State

1961 — (Drafted 7-8) Rounds 1-6, Nov. 23, 1960; Rounds 7-30, Dec. 5, 1960

- Earl Faison, DE, Indiana (7)
- Keith Lincoln, HB, Washington State (16)
- Marlin McKeever, E, Southern California (23)
- Jimmy Johnson, HB, UCLA (32)
- Bill Kilmer, QB, UCLA (39)
- Calvin Bird, HB, Kentucky (46)
- Cliff Roberts, T, Illinois (48)
- Claude Gibson, DB, North Carolina State (55)
- Charley Johnson, QB, New Mexico State (64)
- Bob Scarpitto, QB, Notre Dame (71)
- Willie Hector, G, Pacific (80) 10.
- Greg Larson, C, Minnesota (87) 11.
- Hezekiah Braxton, FB, Virginia Union (96) 12.
- 13. Dale Messer, FB, Fresno State (103)
- Ernie Ladd, T, Grambling (119)
- Bud Whitehead, DB, Florida State (128)
- 18. Ed Dyas, FB, Auburn (144)
- 19. Jack Espenship, HB, Florida (151)
- Gene Gaines, HB, UCLA (167) 21.
- Glenn Bass, HB, East Carolina (183) 23.
- 24. Ben Balme, G, Yale (192)
- 26. Bill Kinnune, G, Washington (208)
- 27. Luther Hayes, E, Southern California (215) Chuck Allen, G, Washington (224)
- Dan Ficca, T, Southern California (231)

30. Mike McKeever, G, Southern California (240)

Future Selections

- Billy Wilson, T, Auburn (112)
- Reg Carolan, E, Idaho (135) Mike Lucci, C, Tennessee (160) 20
- John Brown, T, Syracuse (176)
- 25. Don Coffee, E, Memphis State (199)

1962 - (Drafted 8)

- Bob Ferguson, FB, Ohio State (8)
- Dick Hudson, T, Memphis State (16)
- John Hadl, QB, Kansas (24)
- Bob Hill, T, Notre Dame (31)
- Mack Burton, HB, San Jose State (32)
- Bob Mitinger, DE, Penn State (34)
- John Cornett, T, Rice (40)
- Roy Winston, G, Louisiana State (42) 6.
- Frank Buncom, LB, Southern California (48) 6.
- Wendell Harris, HB, Louisiana State (51)
- Bob Jackson, FB, New Mexico State (56)
- 8. Jerry Robinson, HB, Grambling (64) 9. Tommy Minter, HB, Baylor (72)
- 10. Dan Sullivan, T, Boston College (80)
- Irv Bishop, G, Fresno State (88)
- Ralph Smith, E, Mississippi (93)
- George Andrie, E, Marquette (96) 12.
- 13. Charles Bryant, E, Ohio State (104)
- 17 Frank Gardner, T, North Carolina College (136)
- Ron Hermann, QB, Bradley (160) 20.
- Homer Jones, HB, Texas Southern (192) (voided)
- Sam Gruneisen, E, Villanova (200) 25

Future Selections

- Bert Coan, HB, Kansas (105)
- James Bates, HB, Southern California (112)
- Fred Moore, T, Memphis State (120) 15 George Gross, T, Auburn (128) 16.
- Denny Biodrowski, E, Memphis State (144) 18
- Mike Lind, FB, Notre Dame (152) 19.
- Jesse Williams, E, Fresno State (168) 21.
- 22. Jim Thibert, E, Toledo (176)
- 23. Dick Farris, G, North Texas State (184)
- Mike Woufle, G, Colorado (208) 26.
- Mel Rideout, QB, Richmond (216)
- 28. Ben Wilson, FB, Southern California (224)

1963 — (Drafted 2) Dec. 1, 1962

- Walt Sweeney, E, Syracuse (2)
- Rufus Guthrie, G, Georgia Tech (10)
- Dave Robinson, E, Penn State (17)
- Keith Kinderman, HB, Florida State (18)
- Roy Williams, T, Pacific (26)
- Larry Glueck, HB, Villanova (34)
- Pat Emerick, LB, Western Michigan (42) 6.
- Choice to Denver
- Gene Heeter, E, West Virginia (58)
- Steve Barnett, T, Oregon (66)
- Don Scott, T, Tampa (74) 10.
- Bob Petrich, T, West Texas State (82) 11.
- Terry Baker, QB, Oregon State (90)
- 13. Dick Walton, G, Iowa State (98)
- 18. Choice to Oakland
- 19. Ernest Park, T, McMurry (Tex.) (146)
- Bill Frank, T, Colorado (186) 24.
- Jerry Jazzanti, T, Arkansas (194)

Future Selections

- Frank Lasky, T, Florida (106)
- Harrison Rosdahl, G, Penn State (107)
- Jack Cverko, G, Northwestern (109)
- 15 Mike Fracchia, HB, Alabama (114)
- Gene Breen, LB, Virginia Tech (122) 16.
- 17 Dick Drummond, HB, Geo. Washington (130) 20
- Buddy Soefker, LB, Louisiana State (154) Dan Points, T, Cincinnati (162) 21
- 22. Roger Gill, HB, Texas Tech (170)
- 23 Paul Watters, T, Miami, Ohio (178)
- Ken Dill, C, Mississippi (202) Harry Butsko, G, Maryland (210)
- 28. Steve Berzansky, FB, West Virginia (218)
- Herman Hamp, HB, Fresno State (226)

- 1964 (Drafted 8) Nov. 30, 1963
- Ted Davis, E, Georgia Tech (8)
- John Kirby, LB, Nebraska (16)
- Perry Lee Dunn, DB, Mississippi (24)
- Dave Parks, E, Texas Tech (32)
- Pete Goimarac, C, West Virginia (36)
- Gary Kirner, T, Southern California (40)
- Willie Brown, S. Southern California (48)
- Roger Anderson, T, Virginia Union (51)
- Pat Batten, FB, Hardin-Simmons (56)
- George Seals, T, Missouri (64)
- Choice to Oakland
- Bob Long, E, Wichita State (74)
- Dick Bowman, E, Syracuse (80)
- Bob Horton, FB, Boston University (88)
- Ron Carpenter, E, Texas A&M (96)
- Kenny Graham, S, Washington State (104)

Future Selections

- Howard Kindig, C, Los Angeles State (8)
- Ed Mitchell, T, Southern (La.) (16)
- Bob Daugherty, HB, Tulsa (24)
- John Farris, T, San Diego State (32)
- Bobby Robinson, G-LB, Mississippi (40)
- Paul Cercel, C-LB, Pittsburgh (48)
- Dick Klein, T, Wichita State (56) Allen Robinson, HB, Brigham Young (64)
- Charles Hinton, C, Mississippi (72)
- Ron Smith, QB, Richmond (80)
- Bill Ban Burkelo, HB, Tulsa (88)
- Tom Lucas, G, Mississippi (96)
- Frank Kinard, FB, Mississippi (104)

1965 - (Drafted 6) Nov. 28, 1964

- Steve DeLong, G, Tennessee (6)
- 2. Roy Jefferson, E, Utah (14)
- Allen Brown, E, Mississippi (22)
- Steve Tensi, QB, Florida State (30) Rick Redman, LB, Washington (38)
- Will Beasley, FB, North Carolina A&T (46)
- Jack Snow, E, Notre Dame (54)
- 8. Clancy Williams, HB, Washington State (62) Jerry Whelchel, QB, Massachusetts (70)
- Gene Foster, HB, Arizona State (78)
- Veran Smith, G, Utah State (86)
- Jim Allison, FB, San Diego State (94)
- Bill Quigley, LB, Villanova (102)
- Don Floyd, E, Florida State (110)
- 15. Mike Howell, DB, Grambling (118)
- John Godden, LB, San Diego State (126) 16.
- Leon Hardy, T, Texas Southern (134) 18 Bobby Evans, T, Texas A&M (142)
- Braden Beck, K, Stanford (150) Jack Edwards, C, Florida State (158)

Future Selections

- Gary Garrison, E, San Diego State (6)
- Larry Martin, T, San Diego State (14)
- Stan Dzura, T-DE, California (22)
- Doug Woodlief, LB, Memphis State (30) Jim Weatherwax, T, Los Angeles State (38)
- Tom Good, LB, Marshall (46) Wayne Waff, E, East Tennessee State (54)
- Roy Shivers, HB, Utah State (62)
- Tony Carey, HB, Notre Dame (70)
- 10. Dave Plump, HB, Fresno State (78)
- Jeff White, E, Texas Tech (86)

Mike Cicollella, LB, Dayton (94)

- 1966 (Drafted 8) Nov. 28, 1965 Don Davis, T, Los Angeles State (7)
- Nick Rassas, HB, Notre Dame (17)
- Milt Morin, E, Massachusetts (26) Charles Brown, HB, Syracuse (35)
- Russ Smith, HB, Miami, Fla. (44) Gary Pettigrew, DE, Stanford (54)
- Jim Tolbert, E, Lincoln (Mo.) (63)
- 8. Doug Buffone, LB, Louisville (72)
- Taft Reed, E-DB, Jackson State (81) Danny Pride, LB, Tennessee A&I (90) Terry Owens, E, Jacksonville State (Ala.) (99)
- Ray Jones, HB, Los Angeles State (108)
- Houston Ridge, DE, San Diego State (117)

- 14. Mike London, E, Wisconsin (126)
- Shelly Novack, E, Long Beach State (135)
- Bill Scott, DB, Idaho (144)
- 17 Ron Ogle, DT, Long Beach State (153)
- 18. John Travis, HB, San Jose State (162)
- Jerome Bell, C, Oklahoma (171) 19.
- Bill McDowell, LB, Florida State (180)

Future Selections

- Bob Windsor, E, Kentucky (8)
- Diron Talbert, T, Texas (17)
- Jeff Staggs, LB, San Diego State (26)
- LaVerle Pratt, LB, Idaho (35)
- Rhome Nixon, E, Southern (La.) (44)
- Joe Beauchamp, S, Iowa State (53)
- Brad Hubbert, HB, Arizona (62)
- St. Saffold, E, San Jose State (71)
- Wayne Page, DB, Clemson (80)
- Wayne Becker, T, Montana (89)
- Hugh Wright, FB, Adams State (Colo.) (98)

1967 — (Drafted 14) Mar. 14-16

- Ron Billingsley, DT, Wyoming (14)
- Ron McCall, LB, Weber State (40)
- Bob Howard, CB, San Diego State (48)
- Harold Akin, T, Oklahoma State (67)
- Dickie Post, HB, Houston (94)
- Bernard Erickson, LB, Abilene Christian (121)
- Nate Johns, FL, San Diego State (147)
- David Conway, K, Texas (173)
- John Mills, E, Tennessee (199)
- Steve Newell, E, Long Beach State (225)
- 10. Torre Ossmo, T, Western Michigan (251)
- Carroll Jarvis, HB, Virginia (277)
- Choice to Kansas City
- 13. Leon Carr, DB, Prairie View A&M (Tex.) (329)
- Martin Baccaglio, DT, San Jose State (355) 14.
- Craig Scoggins, E, San Diego State (381) 15. 16.
- Paul Phillips, T, South Carolina (407) 17.
- John Gibbs, HB, South Carolina State (433)

1968 — (Drafted alternately 18-17) Jan. 21-23

- Russ Washington, T, Missouri (4)
- Jim Hill, S, Texas A&I (18)
- Bill Lenkaitis, C, Penn State (43) Choice to Miami
- Ken Dyer, FL, Arizona State (100)
- William Perry, TE, Kent State (129)
- Choice to Cincinnati
- Lane Fenner, FL, Florida State (183)
- Elliott Gammage, TE, Tennessee (209)
- Grundy Harris, RB, Southern (La.) (237)
- 10. Choice to Houston
- 11. Dennis Partee, K, Southern Methodist (291)
- Jeff Queen, LB, Morgan State (317)
- Fred Combs, DB, North Carolina State (345)
- Jim Campbell, LB, West Texas State (371)
- 15.
- Dan Kramarczyk, T, Dayton (399) Robert Wells, T, Johnson C. Smith, N.C, (403) 15
- 16. Dick Farley, DB, Boston University (425)
- 17 Dan Andrews, TE, West Texas State (453)

1969 - (Drafted 18) Jan. 28-30

- Marty Domres, OB, Columbia (9)
- Bob Babich, LB, Miami, Ohio (15) Ron Sayers, RB, Nebraska-Omaha (44)
- Eugene Ferguson, T, Norfolk State (70)
- Choice to Houston
- Harry (Skip) Orszulak, FL, Pittsburgh (122)
- Terry Swam, FL, Colorado State (147)
- Choice to Miami
- Craig Cotton, FL, Youngstown (Ohio) (200)
- Joe Williams, DB, Southern (La.) (226) 10 David Arnold, G, Northwest Louisiana (251)
- 11. Willie Norwood, TE, Alcorn A&M (278)
- 12. Jim White, RB, Arkansas AM&N (304)
- Mike Simpson, DB, Houston (330)
- Bill Ackman, DT, New Mexico State (356)
- 15. Charlie Jarvis, RB, Army (382)
- Willie Davenport, FL, Southern (La.) (408) 16
- Larry Rentz, DB, Florida (434)

1970 — (Drafted alternately 15-16) Jan. 27-28

- Walker Gillette, WR, Richmond (15)
- Tom Williams, DT, California-Davis (42) Choice to Buffalo for WR Richard Trapp
- Bill Maddox, TE, Syracuse (94)
- Pettus Farrar, RB, Norfolk State (119)
- Billy Parks, WR, Long Beach State (146)

- Jim Fabish, DB, Texas-El Paso (171)
- Wayne Clark, QB, U.S. International (198)
- Chris Fletcher, S, Temple (223)
- 10 Mac Steen, G. Florida (250)
- 11 Jack Protz, LB, Syracuse (275)
- 12. Howard Gravelle, TE, California-Davis (302)
- 13. Bernard Bradley, DB, Utah State (327)
- Tyronne Caldwell, DT, S. Carolina State (354)
- Eugene Childs, RB, Texas-El Paso (379) 15.
- Mike Green, RB, Nebraska (406) 16.
- 17. David Sanks, G, Louisville (431)

1971 — (Drafted 13) Jan. 28-29

- Leon Burns, RB, Long Beach State (13)
- Mike Montgomery, RB, Kansas State (65)
- Bryant Salter, S, Pittsburgh (115) Ray White, LB, Syracuse (117)
- Phil Asack, DE, Duke (119)
- Jacob Mayes, RB, Tennessee State (143)
- Chuck Dicus, WR, Arkansas (169) Leon Van Gorkum, DE, San Diego State (195)
- John Tanner, TE, Tennessee Tech (221)
- Gary Nowak, TE, Michigan State (247) 10.
- Don Pinson, DB, Tennessee State (273) 11. Wesley Garnett, WR, Utah State (299) 12.
- 13. Sammy Milner, WR, Mississippi State (325)
- 14. Ed O'Daniel, DE, Texas Southern (351)
- Eric Humston, LB, Muskingum (Ohio) (377)
- Ed Foote, C, Hawaii (403)
- 17. Chip Kell, C, Tennessee (429)

1972 — (Drafted alternately 11-10-9-13-12) Feb. 1-2

- Pete Lazetich, DE, Stanford (36)
- Bill McClard, K, Arkansas (61)
- Jim Bishop, TE, Tennessee Tech (116)
- Harry Gooden, DE, Alcorn A&M (130)
- Bruce Ward, G, San Diego State (141) 6. Fran Schmitz, DT, St. Norbert (Wisc.) (221) 9.
- 10. Lon Kolstad, LB, Whitewater (Wisc.) (246)
- 11 John Turner, TE, Long Beach State (270)
- Sam Key, LB, Elon, N.C. (295) 12.
- Andy Selfridge, LB, Virginia (321)
- John Van Reenen, DE, Washington State (351) 15. Charles Neugent, DB, Tuskegee, Ala. (376)
- 16 James Shaw, DB, Tulsa (401)
- Oscar Dragon, RB, Arizona State (423) 17.
- 17. Bob Tackett, T, Texas-El Paso (426)

1973 — (Drafted alternately (6-5-8-7) Jan. 30-31

- Johnny Rodgers, WR, Nebraska (25)
- 3 Dan Fouts, QB, Oregon (64)
- James Thaxton, TE, Tennessee State (84) Willie McGee, WR-KR, Alcorn A&M (123)
- John Knoble, LB, Weber State (125)
- Marvin Roberts, C, Michigan State (135) Tab Bennett, LB, Illinois (214)
- 10. Cliff Burnett, DE, Montana (239)
- Jay Douglas, C, Memphis State (268) Lynn Ahrens, T, Eastern Montana (293) 11. 12
- 13. Alfred Reese, RB, Tennessee State (318)
- Tony Adams, QB, Utah State (343) 15. Gary Parris, TE, Florida State (372)
- Joe Petty, DB, Arizona State (397)

Barry Darrow, T, Montana (422) 1974 — (Drafted alternately (2-3) Jan. 29-30

- Bo Matthews, RB, Colorado (2)
- Don Goode, LB, Kansas (15) Mark Markovich, C, Penn State (43)
- Harrison Davis, WR, Virginia (81)
- John Teerlink, DT, Western Illinois (105)
- 6
- Jesse Freitas. QB, San Diego State (133) Tom Forrest, G, Cincinnati (185)
- 8 Bon Boatwright, T, Oklahoma State (206)
- 9 Danny Colbert, S, Tulsa (210)
- 10. John Ketchoyian, LB, Santa Clara (237)
- 11. Dave Grannell, TE, Arizona State (262) Sam Williams, DB, California (289)
- 13. Brian Vertefeuille, T. Idaho State (314) 14
- Greg Bailey, DB, Long Beach State (341) 15
- Charles Anthony, LB, Southern California (366) 15 Greg Meczka, TE, Bowling Green (386)
- Neal Skarin, DE, Arizona State (393) 16. Charles DeJurnett, DT, San Jose State (418)

1975 — (Drafted alternately (8-7-6) Jan. 28-29

- Gary Johnson, DT, Grambling (8)
- Mike Williams, CB, Louisiana State (22) Louie Kelcher, DT, Southern Methodist (30)

- HISTORY 2. Fred Dean, LB, Louisiana Tech (33)
- Mike Fuller, DB, Auburn (73)
- Ken Bernich, LB, Auburn (101)
- Kevin Nosbusch, DT, Notre Dame (111)
- Charles Waddell, TE, North Carolina (125)
- John Carroll, WR, Oklahoma (134)
- Billy Shields, T, Georgia Tech (136
- Rickey Young, RB, Jackson State (164)
- Barry Collier, T, Georgia (203)
- Ralph Perretta, G, Purdue (206) Larry Keller, LB, Houston (214)
- Otha Bradley, DT, Southern California (242)
- Vince Phason, DB, Arizona (267)
- Ike McBee, WR, San Jose State (284)
- Jerry Dahl, LB, North Dakota State (292) Pete Demmerle, WR, Notre Dame (320)
- Glen Printers, RB, Southern California (335) 13.
- Reggie Barnett, DB, Notre Dame (345)
- John Rousch, G. Oklahoma (370) 15.
- Chip Salvestrini, G, Yankton (S.D.) (398) Neal Jeffrey, QB, Baylor (423)
- 1976 (Drafted alternately (4-3) April 8-9
- Joe Washington, RB, Oklahoma (4)
- Don Macek, G, Boston College (31) 3. Larry Dorsey, WR, Tennessee State (64)
- Bob Horn, MLB, Oregon State (94)
- Ron Singleton, TE, Grambling (113) Artie Owens, WR, West Virginia (115)
- Woodrow Lowe, LB, Alabama (131)
- Tony DiRienzo, K, Oklahoma (212) Glynn Harrison, RB, Georgia (251)
- Jeff Perlinger, DE, Michigan (268) Ray Preston, LB, Syracuse (295)
- Ron Lee, S, Oregon (322)
- John Lee, DT, Nebraska (351) Ed Jones, G, Cincinnati (378)
- Jack Hoffman, DL, Indiana (407) Jack Harrison, G, California (434)
- Clarence Sanders, LB, Cincinnati (463) 1977 — (Drafted alternately 14-13-12) May 3-4
- Bob Rush, C, Memphis State (24) Keith King, S, Colorado State (77)
- Clarence Williams, RB, South Carolina (124)
- Cliff Olander, P-QB, New Mexico State (128) Dave Lindstrom, DE, Boston University (146) 6.
- Lawrence Barnes, RB, Tennessee State (151)
- Pete Shaw, S, Northwestern (152) Ron Bush, CB, Southern California (181)
- Gene Washington, WR, Georgia (234) Curtis Townsend, LB, Arkansas (265)

12. Jim Stansik, TE, Eastern Michigan (319)

- 1978 (Drafted alternately 14-13-15) May 2-3
- John Jefferson, WR, Arizona State (14)
- Milton Hardaway, T, Oklahoma State (41) Rickey Anderson, RB, South Carolina State (71)
- John Choma, G, Virginia (135)
- Cliff Featherstone, CB, Colorado State (180) Gavin Hedrick, P, Washington State (200)
- Henry Bradley, DT, Alcorn State (237) 9 Blake Whitlatch, LB, Louisiana State (248)

Charles Price, TE, Cincinnati (264) Kevin Bell, WR, Lamar (Tex.) (321)

- 1979 (Drafted alternately 20-19-18-17-21) May 3-4 Kellen Winslow, TE, Missouri (13)
- Cliff Thrift, MLB, East Central Oklahoma (73) John Floyd, WR, NE Louisiana (104)
- Wilburt Haslip, RB, Hawaii (210)
- Alvin Garrett, WR, Angelo State (Tex.) (237)
- Tony Petruccio, DT, Penn State (265) Al Green, S, Louisiana State (269)
- Dave Rader, QB, Tulsa (295) 12. Frank Duncan, S, San Francisco State (321)
- 1980 (Drafted 26th) April 29-30
- Ed Luther, QB, San Jose State (101) Bob Gregor, S, Washington State (108)
- La Rue Harrington, RB, Norfolk State (151) Wayne Hamilton, LB, Alabama (163)

Curtis Sirmones, RB, North Alabama (219)

- Chuck Loewen, G, South Dakota State (175) Stuart Dodds, P, Montana State (191)
- Steve Whitman, RB, Alabama (247) 11. John Singleton, DE, Texas-El Paso (303)
- 12. Harry Price, WR, McNeese State (331)

1981 - (Drafted 24) April 28-29

- James Brooks, RB-KR, Auburn (24)
- Irvin Phillips, CB, Arkansas Tech (77)
- Amos Lawrence, RB, North Carolina (103)
- Eric Sievers, TE, Maryland (107)
- Keith Ferguson, LB, Ohio State (131)
- Andrew Gissinger, T, Syracuse (141)
- Bobby Duckworth, WR, Arkansas (162)
- Pete Holohan, TE, Notre Dame (189)
- Robert Parham, FB, Grambling (268)
- 11. Matt Petrzelka, T, Iowa (280)
- Carlos Bradley, LB, Wake Forest (300) 11.
- Stacy Charles, WR, Bethune-Cookman (327)

- (Drafted alt. 23-22-21-20-23) April 27-28

- Hollis Hall, CB, Clemson (188)
- Maury Buford, P, Texas Tech (215)
- Warren I vles, DT, Alabama (246)
- Andre Young, S, Louisiana Tech (273)
- 11. Anthony Watson, S, New Mexico (299)

1983 — (Drafted alt. 22-21-24-23-22) May 2

- Billy Ray Smith, LB, Arkansas (5)
- Gary Anderson, RB, Arkansas (20)
- Gill Byrd, CB, San Jose State (22)
- Danny Walters, CB, Arkansas (95)
- Trumaine Johnson, WR, Grambling (141)
- Bill Elko, DT, Louisiana State (192)
- Earnest Jackson, RB, Texas A&M (202)
- Mike Green, LB, Oklahoma State (245)
- Bruce Mathison, QB, Nebraska (272) 10.
- Tim Kearse, WR, San Jose State (303) Tim Spencer, RB, Ohio State (308)
- Billy Blalock, S, Tennessee Tech (314)
- Chuck Ehin, DE, Brigham Young (330)

1984 — (Drafted alternately 6-5) May 1

- Mossy Cade, CB, Texas (6)
- Mike Guendling, LB, Northwestern (33)
- Lionel James, RB-KR, Auburn (118)
- Keith Guthrie, NT, Texas A&M (144)
- Jesse Bendross, WR, Alabama (173)
- Ray Woodard, DE, Texas (199)
- 8. Bob Craighead, RB, Northeast Louisiana (219)
- 9. Zachary Barnes, DE, Alabama State (230)
- 11 Buford McGee, RB, Mississippi (286)
- Paine Harper, WR, LaVerne (331)

1984 Supplemental Draft — (Drafted 6-5-6) June 5 Lee Williams, DE, Bethune-Cookman (6)

- (Previous: Los Angeles, USFL) Steve Smith, QB, Michigan (33)
- (Previous: Montreal, CFL)
- Clarence Collins, WR, Southern Illinois (62) (Previous: New Jersey, USFL)

1985 — (Drafted alternately 12-11-10) April 30

- Jim Lachey, T, Ohio State (12)
- Wayne Davis, CB, Indiana State (39)
- Jeff Dale, S, Louisiana State (55) John Hendy, CB, Long Beach State (69)
- Ralf Mojsiejenko, P-K, Michigan State (96)
- Terry Lewis, CB, Michigan State (150)
- Mark Fellows, OLB, Montana State (196)
- Curtis Adams, RB, Central Michigan (207)
- Paul Berner, QB, Pacific (234)
- Dan Remsberg, T, Abilene Christian (252)
- David King, CB, Auburn (264)
- 11. Jeff Smith, NT, Kentucky (291)
- Tony Simmons, DE, Tennessee (318)
- Bret Pearson, TE, Wisconsin (329)

1986 — (Drafted alternately 14-17-16) April 29

- 1. Leslie O'Neal, DE, Oklahoma State (8)
- James FitzPatrick, T. Southern California (13)
- Terry Unrein, DE, Colorado State (67)
- Jeff Walker, T, Memphis State (71)
- Ty Allert, OLB, Texas (95)
- Tommy Taylor, ILB, UCLA (97)
- Doug Landry, OLB, Louisiana Tech (118)
- Donald Brown, CB, Maryland (129)
- Matt Johnson, S, Southern California (133) Curtis Pardridge, WR, Northern Illinois (155)
- Fred Smalls, OLB, West Virginia (182)
- Mike Perrino, T, Notre Dame (209)
- Mike Zordich, S, Penn State (235)

- 11. Charles Sanders, RB, Slippery Rock, Pa. (293)
- Drew Smetana, T, Oregon (298)
- Jeff Sprowls, S, Brigham Young (320)
- 12. Mike Travis, S, Georgia Tech (333)

1987 — (Drafted alternately 5-4-3) April 28

- Rod Bernstine, TE, Texas A&M (24) 1.
- Louis Brock, CB, Southern California (53)
- Karl Wilson, OE, LSU (59)
- 4 Mark Vlasic, QB, Iowa (88)
- Nelson Jones, CB, North Carolina State (115)
- Jamie Holland, WR, Ohio State (173)
- Joe Mac Esker, T, Texas-El Paso (199)
- 8. Ron Brown, OLB, Southern California (204)
- Tom Wilcher, RB, Michigan (226) Anthony Anderson, DB, Grambling (256) 10.
- Joe Goebel, C, UCLA (284)
- Marcus Greenwood, RB, UCLA (310)

1988 — (Drafted alt. 15-19-18-17-16) April 24-25

- Anthony Miller, WR. Tennessee (15)
- Quinn Early, WR, Iowa (60)
- Joe Campbell, DE, New Mexico State (91)
- 4 Stacy Searels, C-G, Auburn (93)
- David Richards, T, UCLA (98)
- Cedric Figaro, LB, Notre Dame (152)
- Joey Howard, T, Tennessee (238)
- Ed Miller, C, Pittsburgh (285) 11.
- George Hinkle, DE, Arizona (292)
- 12. Wendell Phillips, S, North Alabama (324)

1989 — (Drafted alternately 8-9) April 23-24

- Burt Grossman, DE, Pittsburgh (8)
- Courtney Hall, C, Rice (37)
- Billy Joe Tolliver, QB, Texas Tech (51)
- Elliot Smith, CB, Alcorn State (120)
- Marion Butts, FB, Florida State (183)
- Terence Jones, QB, Tulane (195)
- 8 Dana Brinson, WR/KR, Nebraska (204) 9 Pat Davis, TE, Syracuse (231)
- Ricky Andrews, ILB, Washington (260)

11. Victor Floyd, RB, Florida State (287)

- 1990 (Drafted alternately 7-8) April 23-24
- Junior Seau, LB, Southern California (5)
- Jeff Mills, OLB, Nebraska (57)
- Leo Goeas, T. Hawaii, (60)
- Walter Wilson, WR, East Carolina (67)
- John Friesz, QB Idaho (138) 6 Frank Cornish, C-G, UCLA (143)
- David Pool, CB, Carson-Newman, Tenn. (145) Derrick Walker, TE, Michigan (163)
- Jeff Novak, G, Southwest Texas State (172)
- Joe Staysniak, T, Ohio State (185)
- Nate Lewis, WR, Oregon Tech (187) Keith Collins, CB, Appalachian State (193)
- J.J. Flannigan, RB, Colorado (201)
- Chris Goetz, G, Pittsburgh (227)
- 10. Ken Berry, CB, Miami (256)
- Tommie Stowers, HB, Missouri (283) Elliot Searcy, WR, Southern (La.) (326)

1991 — (Drafted alt. 10-9-8-7-12-11) April 21-22

- Stanley Richard, S, Texas (9)
- George Thornton, DT, Alabama (36)
- Eric Bieniemy, RB, Colorado (39)
- Eric Moten, G, Michigan State (47)
- Yancey Thigpen, WR, Winston-Salem St. (90) Duane Young, TE, Michigan State (123)
- Floyd Fields, S, Arizona State (127)
- Jimmy Laister, OT, Oregon Tech (150)
- David Jones, WR, Delaware State (177)
- Terry Beauford, OL, Florida A&M (192) Andy Katoa, LB, Oregon State (230)
- Roland Poles, FB, Tennessee (254)
- Mike Heldt, C, Notre Dame (257) 10
- Joe Weinberg, WR, Johnson C. Smith (N.C.) (290)

Chris Samuels, RB, Texas (317) 1992 — (Drafted alternately 5-6-7) April 26-27

- Chris Mims, DE, Tennessee (23) Marguez Pope, CB, Fresno State (33)
- Ray Ethridge, WR, Pasadena CC (63)
- Curtis Whitley, C, Clemson (117)
- Kevin Little, LB, North Carolina A&T (131) Eric Jonassen, T, Bloomsburg College (140)
- Reggie White, DT, North Carolina A&T (149) 6. Deems May, TE, North Carolina (174)
- James Fuller, S, Portland State (201)

9

- 2013 MEDIA GUIDE
- 10. Arthur Paul, DT, Arizona State (258)
 - Keith McAfee, RB, Texas A&M (285)
- Carlos Huerta, K. Miami (315)
- 1993 (Drafted alternately 20-24) April 25-26
- Darrien Gordon, CB, Stanford (22)
- Natrone Means, RB, North Carolina (41)
- Joe Cocozzo, G, Michigan (64)
- 4 Raylee Johnson, DE, Arkansas (95) Lew Bush, OLB, Washington State (99)
- Walter Dunson, WR, Middle Tennessee State (134)
- Eric Castle, FS, Oregon (161)
- Doug Miller, OLB, South Dakota State (188)
- Trent Green, QB, Indiana (222)

1994 — (Drafted alternately 12-17) April 24-25

- Isaac Davis, G, Arkansas (43)
- Vaughn Parker, G, UCLA (63)*
- Andre Coleman, WR, Kansas State (70)
- Willie Clark, CB, Notre Dame (82)*
- Aaron Laing, TE, New Mexico State (137)
- Rodney Harrison, S. Western Illinois, (145)
- Darren Krein, DE, Miami (150)
- Tony Vinson, RB, Towson State (Md.) (160)*
- Zane Beehn, LB, Kentucky (207)

1995 — (Drafted 29) April 22-23

- Terrance Shaw, CB, Stephen F. Austin (34)
- Terrell Fletcher, RB, Wisconsin (51)
- Jimmy Oliver, WR, Texas Christian (61)
- Don Sasa, DT, Washington State (93)
- Preston Harrison, LB, Ohio State (98)
- Chris Cowart, LB, Florida State (100) Aaron Hayden, RB, Tennessee (104)
- 'OMar Ellison, WR, Florida State (162)
- 6 Troy Sienkiewicz, G, New Mexico State (177)
- 6. Brandon Harrison, WR, Howard Payne (183) Craig Whelihan, QB, Pacific (197)
- Tony Berti, T, Colorado (200)

Mark Montreuil, CB, Concordia (Can.) (237)

- 1996 (Drafted alt. 21-20-19-23-22) April 20-21
- Bryan Still, WR, Virginia Tech (41)
- Patrick Sapp, OLB, Clemson (50) Brian Roche, TE, San Jose State (81)
- Charlie Jones, WR, Fresno State (114)
- Junior Soli, DT. Arkansas (155) Jim Mills, T, Idaho (190) 6
- Bryan Stoltenberg, C, Colorado (192)
- Freddie Bradley, RB, Sonoma State (Ca.) (231)
- 1997 (Drafted alternately 16-15-14-13) April 19-20 Freddie Jones, TE, North Carolina (45)
- Michael Hamilton, OLB, North Carolina A&T (74)
- Raleigh Roundtree, T, South Carolina State (109) Kenny Bynum, RB, South Carolina State (138)
- Paul Bradford, CB, Portland State (146) Daniel Palmer, T, Air Force Academy (178)
- Toran James, LB, North Carolina A&T (218) Tony Corbin, QB, Sacramento State (237)*
- 1998 (Drafted alternately 3-2-5-4) April 18-19
- Ryan Leaf, QB, Washington State (2)
- Mikhael Ricks, WR, Stephen F. Austin (59) Cedric Harden, DE, Florida A&M (126)
- Clifford Ivory, CB, Troy State (155) Jon Haskins, LB Stanford (194)

Kio Sanford, WR, Kentucky (234)* 1998 Supplemental Draft — (Drafted 4) July 9

- Jamal Williams, DT, Oklahoma State (1) 1999 — (Drafted alternately 8-9) April 19-20
- Pick used in 1998 Supplemental Draft for Jamal Williams, DT, Oklahoma State
- Jermaine Fazande, FB, Oklahoma (60) Steve Heiden, TE, South Dakota State (69)
- Adrian Dingle, DE, Clemson (139) Reginald Nelson, G, McNeese State (141)

Tyrone Bell, DB, North Alabama (178) 2000 — (Drafted alt. 13-12-21-19-19-18-16) April 15-16

Jason Perry, DB, North Carolina State (104)

- Rogers Beckett, S, Marshall (43) Damion McIntosh, T, Kansas State (83)
- Trevor Gaylor, WR, Miami, Ohio (111) Leonardo Carson, DT, Auburn (113)
- Shannon Taylor, LB, Virginia (184) 6. 6. Damen Wheeler, CB, Colorado (203)*
- la laun Seider, OB, Florida A&M (205)* Jason Thomas, G, Hampton (222)

2001 — (Drafted 1) April 21-22

- LaDainian Tomlinson, RB, Texas Christian (5)
- Drew Brees, QB, Purdue (32)
- Tay Cody, CB, Florida State (67)
- Carlos Polk, LB, Nebraska (112)
- Elliot Silvers, T, Washington (132)
- Zeke Moreno, LB, Southern California (139)
- Brandon Gorin, T, Purdue (201)
- Robert Carswell, FS, Clemson (244)*

2002 — (Drafted 5) April 20-21

- Quentin Jammer, CB, Texas (5)
- Toniu Fonoti, G, Nebraska (39)
- Reche Caldwell, WR, Florida (48)
- Ben Leber, LB, Kansas State (71)
- Justin Peelle, TE, Oregon (103)
- Terry Charles, WR, Portland State (142)
- Matt Anderle, T, Minnesota (178) 6.
- Seth Burford, QB, Cal Poly-SLO (216)

2003 - (Drafted 15) April 26-27

- Sammy Davis, CB, Texas A&M (30)
- Drayton Florence, CB, Tuskegee (46)
- Terrence Kiel, S, Texas A&M (62)
- Courtney VanBuren, T, Arkansas-Pine Bluff (80)
- Matt Wilhelm, LB, Ohio State (112) Mike Scifres, P, Western Ilinois (149)
- Hanik Milligan, FS, Houston (188)
- Andrew Pinnock, FB, South Carolina (229)

2004 — (Drafted 1) April 24-25

- Eli Manning, QB, Mississippi (1)
- Igor Olshansky, DT, Oregon (35)
- Nate Kaeding, K, Iowa (65)
- Nick Hardwick, C, Purdue (66)
- Shaun Phillips, LB, Purdue (98)
- Dave Ball, DE, UCLA (133)
- Michael Turner, RB, Northern Illinois (154)
- Ryan Krause, TE, Nebraska-Omaha (169)
- Ryon Bingham, DT, Nebraska (204)
- Shane Olivea, G-T, Ohio State (209)
- Carlos Joseph, T, Miami (254)*

2005 — (Drafted 28) April 23-24

- Shawne Merriman, OLB, Maryland (12)
- Luis Castillo, DE, Northwestern (28)
- Vincent Jackson, WR, Northern Colorado (61)
- Darren Sproles, RB, Kansas State (130)
- Wesley Britt, T, Alabama (164)
- Wes Sims, G, Oklahoma (177)
- Scott Mruczkowski, C, Bowling Green (242)

2006 — (Drafted alt. 19-18-17-16) April 29-30

- Antonio Cromartie, CB, Florida State (19)
- Marcus McNeill, T, Auburn (50)
- Charlie Whitehurst, QB, Clemson (81)
- Tim Dobbins, LB, Iowa State (151)
- Jeromey Clary, T, Kansas State (187)
- Kurt Smith, K, Virginia (188) 6.
- Chase Page, DT, North Carolina (225)
- Jimmy Martin, T, Virginia Tech (227)

2007 — (Drafted 30) April 28-29

- Buster Davis, WR, Louisiana State (30)
- Eric Weddle, S, Utah (37)
- Anthony Waters, LB, Clemson (96)*
- Scott Chandler, TE, Iowa (129)
- Legedu Naanee, WR, Boise State (172)
- Brandon Siler, LB, Florida (240)

2007 Supplemental Draft — (Drafted 28) July 12

Paul Oliver, CB, Georgia (28)

2008 - (Drafted 27) April 26-27

- 1. Antoine Cason, CB, Arizona (27)
- Jacob Hester, FB, Louisiana State (69) Pick used in 2007 Supplemental Draft to
- select Paul Oliver, CB, Georgia
- Marcus Thomas, RB, Texas-El Paso (166) DeJuan Tribble, CB, Boston College (192)
- Corey Clark, T, Texas A&M (234)

2009 — (Drafted 16) April 25-26

- Larry English, LB, Northern Illinois (16)
- Louis Vasquez, G, Texas Tech (78)
- Vaughn Martin, DE, Western Ontario (Can.) (113)
- Tyronne Green, G, Auburn (133)
- Gartrell Johnson, RB, Colorado State (134)
- Brandon Hughes, CB, Oregon State (148)
- Kevin Ellison, S, Southern California, (189)
- Demetrius Byrd, WR, Louisiana State (224)

HISTORY

2010 — (Drafted 28) April 22-24

- 1. Ryan Matthews, RB, Fresno State (12)
- 3. Donald Butler, LB, Washington (79)
- 4. Darrell Stuckey, SS, Kansas (110)
- Cam Thomas, DT, North Carolina (146)
- Jonathan Crompton, QB, Tennessee (168)*
- Dedrick Epps, TE, Miami (235)

2011 — (Drafted 18) April 28-30

- Corey Liuget, DE, Illinois (18)
- Marcus Gilchrist, CB-KR, Clemson (50)
- Jonas Mouton, LB, Michigan (61) Vincent Brown, WR-KR, San Diego State (82)
- Shareece Wright, CB, Southern California (89)
- Jordan Todman, RB, Connecticut (183)
- Stephen Schilling, T, Michigan (201)*
- Andrew Gachkar, LB, Missouri (234)*

2012 — (Drafted 18) April 26-28

- Melvin Ingram, OLB, South Carolina (18)
- Kendall Reyes, DE, Connecticut (49)
- Brandon Taylor, SS, Louisiana State (73)
- Ladarius Green, TE, Louisiana-Lafayette (110)
- Johnnie Troutman, G, Penn State (149)
- David Molk, C, Michigan (226)
- Edwin Baker, RB, Michigan State (250)*

2013 - (Drafted 11) April 25-27

- 1. D.J. Fluker, T, Alabama (11)
- Manti Te'o, LB, Notre Dame (38)
- Keenan Allen, WR, California (76)
- Steve Williams, CB, California (145) Tourek Williams, OLB, Florida International (179)
- Brad Sorenson, QB, Southern Utah (221)
- * Compensatory Selection

ALL-TIME DRAFT PICKS BY SCHOOL

Southern California	
Notre Dame	
San Diego State	
Auburn	
Louisiana State	
Mississippi	
Tennessee	
Arkansas	
Nebraska	
Ohio State10	
San Jose State	
Syracuse10	
Texas A&M	
UCLA10	
Alabama	
Arizona State9	
Clemson	
Colorado9	
Oklahoma9	
Washington State	
Florida	
Fresno State	
Long Beach State	
Michigan	
Michigan State	
New Mexico State	
Penn State	
Texas	
lowa	
North Carolina	
Oregon	
Pittsburgh	
Purdue	
Texas Tech	
Colorado State 6	
Georgia6	
Kansas State 6	
Miami (Fla.)	
Missouri 6	
Oklahoma State 6	
South Carolina6	
Southern (La.)	
Tennessee State	
Texas-El Paso	
Tulsa	
Virginia	
Washington	
West Virginia	
C-PC	
Cincinnati	
Georgia Tech	
Idaho5	
Kentucky	
Maryland 5	
North Carolina A&T 5	
Northwestern	
South Carolina State	
Stanford5	
Utah State	
Arizona	
Citadel4	
Houston4	
Indiana 4	
Kansas	
Los Angeles State	
North Carolina State	
Oregon State4	
Pacific	
Richmond	
Wisconsin	
Boston	
9	
Brigham Young	
Florida A&M	
Hawaii	

lowa State	_
Louisiana Tech	. 3
Miami (Ohio)	. 3
Minnesota	
Montana.	
Norfolk State	
North Alabama	
Northern Illinois	. 3
Portland State	
South Dakota State	
Tennessee Tech	
Texas Christian	
Texas Southern	
Villanova	. 3
Virginia Tech	
West Texas State	
Western Illinois	
Abilene Christian	
Arkansas-Pine Bluff/Arkansas (AM&N)	. 2
Baylor	
Bethune-Cookman.	
Bowling Green	
California-Davis	
Connecticut	. 2
East Carolina	
Hampton	
Howard Payne (Tex.)	
Jackson State	
Johnson C. Smith (N.C.)	. 2
Louisville	
Marshall	
Massachusetts	
McNeese State	. 2
Montana State	. 2
NE Louisiana/Louisiana-Monroe	
Nebraska-Omaha	
Oregon Tech	. 2
Rice	. 2
Southern Methodist	. 2
Stephen F. Austin	7
Tuskegee (Ala.)	. 2
Tuskegee (Ala.) Utah	. 2 . 2
Tuskegee (Ala.) Utah Virginia Union	. 2 . 2 . 2
Tuskegee (Ala.) Utah	. 2 . 2 . 2
Tuskegee (Ala.) Utah Virginia Union Weber State	. 2 . 2 . 2 . 2
Tuskegee (Ala.) Utah Virginia Union Weber State Western Michigan	. 2 . 2 . 2 . 2
Tuskegee (Ala.) Utah Virginia Union Weber State Western Michigan Wichita State	. 2 . 2 . 2 . 2 . 2
Tuskegee (Ala.) Utah Virginia Union Weber State Western Michigan Wichita State Adams State (Colo.)	. 2 . 2 . 2 . 2 . 2
Tuskegee (Ala.) Utah Virginia Union Weber State Western Michigan Wichita State Adams State (Colo.) Air Force	. 2 . 2 . 2 . 2 . 2 . 1
Tuskegee (Ala.) Utah Virginia Union Weber State Western Michigan Wichita State Adams State (Colo.)	. 2 . 2 . 2 . 2 . 2 . 1
Tuskegee (Ala.) Utah Virginia Union Weber State Western Michigan Wichita State Adams State (Colo.) Air Force. Alabama State.	. 2 . 2 . 2 . 2 . 1 . 1
Tuskegee (Ala.) Utah Virginia Union Weber State Western Michigan Wichita State Adams State (Colo.) Air Force Alabama State. Angelo State (Tex.)	.2 .2 .2 .2 .1 .1
Tuskegee (Ala.) Utah Virginia Union Weber State Western Michigan Wichita State Adams State (Colo.) Air Force Alabama State. Angelo State (Tex.) Appalachian State	.2 .2 .2 .2 .1 .1
Tuskegee (Ala.) Utah Virginia Union Weber State Western Michigan Wichita State Adams State (Colo.) Air Force Alabama State. Angelo State (Tex.) Appalachian State Arkansas Tech	.2 .2 .2 .2 .1 .1 .1
Tuskegee (Ala.) Utah Virginia Union Weber State Western Michigan Wichita State Adams State (Colo.) Air Force Alabama State Angelo State (Tex.) Appalachian State Arkansas Tech Army	.2 .2 .2 .2 .1 .1 .1
Tuskegee (Ala.) Utah Virginia Union Weber State Western Michigan Wichita State Adams State (Colo.) Air Force Alabama State Angelo State (Tex.) Appalachian State Arkansas Tech Army	.2 .2 .2 .2 .1 .1 .1
Tuskegee (Ala.) Utah Virginia Union Weber State Western Michigan Wichita State Adams State (Colo.) Air Force Alabama State. Angelo State (Tex.) Appalachian State Arkansas Tech	.2 .2 .2 .2 .1 .1 .1
Tuskegee (Ala.) Utah Virginia Union Weber State Western Michigan Wichita State Adams State (Colo.) Air Force Alabama State Angelo State (Tex.) Appalachian State Arkansas Tech Army Bloomsburg (Pa.) Boise State.	.2 .2 .2 .2 .1 .1 .1
Tuskegee (Ala.) Utah Virginia Union Weber State Western Michigan Wichita State Adams State (Colo.) Air Force Alabama State Angelo State (Tex.) Appalachian State Arkansas Tech Army Bloomsburg (Pa.) Boise State Bradley	.2 .2 .2 .2 .1 .1 .1 .1
Tuskegee (Ala.) Utah Virginia Union Weber State Western Michigan Wichita State Adams State (Colo.) Air Force Alabama State. Angelo State (Tex.) Appalachian State Arkansas Tech Army Bloomsburg (Pa.) Boise State. Bradley Brown	.2 .2 .2 .1 .1 .1 .1 .1
Tuskegee (Ala.) Utah Virginia Union Weber State Western Michigan Wichita State Adams State (Colo.) Air Force Alabama State. Angelo State (Tex.) Appalachian State Arkansas Tech Army Bloomsburg (Pa.) Boise State. Bradley Brown. Cal Poly-San Luis Obispo	.2 .2 .2 .2 .1 .1 .1 .1 .1
Tuskegee (Ala.) Utah Virginia Union Weber State Western Michigan Wichita State Adams State (Colo.) Air Force Alabama State. Angelo State (Tex.) Appalachian State Arkansas Tech Army Bloomsburg (Pa.) Boise State. Bradley Brown Cal Poly-San Luis Obispo Carson-Newman (Tenn.)	.2 .2 .2 .2 .1 .1 .1 .1 .1 .1
Tuskegee (Ala.) Utah Virginia Union Weber State Western Michigan Wichita State Adams State (Colo.) Air Force Alabama State. Angelo State (Tex.) Appalachian State Arkansas Tech Army Bloomsburg (Pa.) Boise State. Bradley Brown. Cal Poly-San Luis Obispo	.2 .2 .2 .2 .1 .1 .1 .1 .1 .1
Tuskegee (Ala.) Utah Virginia Union Weber State Western Michigan Wichita State Adams State (Colo.) Air Force Alabama State. Angelo State (Tex.) Appalachian State Arkansas Tech Army Bloomsburg (Pa.) Boise State. Bradley Brown Cal Poly-San Luis Obispo Carson-Newman (Tenn.)	.2 .2 .2 .2 .1 .1 .1 .1 .1 .1
Tuskegee (Ala.) Utah Virginia Union Weber State Western Michigan Wichita State Adams State (Colo.) Air Force Alabama State Angelo State (Tex.) Appalachian State Arkansas Tech Army Bloomsburg (Pa.) Boise State Bradley Brown Cal Poly-San Luis Obispo Carson-Newman (Tenn.) Central Michigan Columbia	.2 .2 .2 .1 .1 .1 .1 .1 .1
Tuskegee (Ala.) Utah Virginia Union Weber State Western Michigan Wichita State Adams State (Colo.) Air Force Alabama State. Angelo State (Tex.) Appalachian State Arkansas Tech Army Bloomsburg (Pa.) Boise State. Bradley Brown Cal Poly-San Luis Obispo Carson-Newman (Tenn.) Central Michigan Columbia Concordia (Can.)	.2 .2 .2 .2 .1 .1 .1 .1 .1 .1 .1
Tuskegee (Ala.) Utah Virginia Union Weber State Western Michigan Wichita State Adams State (Colo.) Air Force Alabama State. Angelo State (Tex.) Appalachian State Arkansas Tech Army Bloomsburg (Pa.) Boise State. Bradley Brown Cal Poly-San Luis Obispo Carson-Newman (Tenn.) Central Michigan Columbia Concordia (Can.) Dartmouth	.2 .2 .2 .1 .1 .1 .1 .1 .1 .1
Tuskegee (Ala.) Utah Virginia Union Weber State Western Michigan Wichita State Adams State (Colo.) Air Force Alabama State Angelo State (Tex.) Appalachian State Arkansas Tech Army Bloomsburg (Pa.) Boise State. Bradley Brown Cal Poly-San Luis Obispo Carson-Newman (Tenn.) Central Michigan Columbia Concordia (Can.) Dattmouth Delaware State	.2 .2 .2 .2 .1 .1 .1 .1 .1 .1 .1 .1
Tuskegee (Ala.) Utah Virginia Union Weber State Western Michigan Wichita State Adams State (Colo.) Air Force. Alabama State. Angelo State (Tex.) Appalachian State Arkansas Tech Army Bloomsburg (Pa.) Boise State. Bradley Brown. Cal Poly-San Luis Obispo Carson-Newman (Tenn.) Central Michigan Columbia Concordia (Can.) Dartmouth. Delaware State Duke	.2 .2 .2 .2 .1 .1 .1 .1 .1 .1 .1 .1 .1
Tuskegee (Ala.) Utah Virginia Union Weber State Western Michigan Wichita State Adams State (Colo.) Air Force Alabama State Angelo State (Tex.) Appalachian State Arkansas Tech Army Bloomsburg (Pa.) Boise State. Bradley Brown Cal Poly-San Luis Obispo Carson-Newman (Tenn.) Central Michigan Columbia Concordia (Can.) Dattmouth Delaware State	.2 .2 .2 .2 .1 .1 .1 .1 .1 .1 .1 .1 .1
Tuskegee (Ala.) Utah Virginia Union Weber State Western Michigan Wichita State Adams State (Colo.) Air Force. Alabama State. Angelo State (Tex.) Appalachian State Arkansas Tech Army Bloomsburg (Pa.) Boise State. Bradley Brown. Cal Poly-San Luis Obispo Carson-Newman (Tenn.) Central Michigan Columbia Concordia (Can.) Dartmouth. Delaware State Duke	.2 .2 .2 .2 .1 .1 .1 .1 .1 .1 .1 .1 .1
Tuskegee (Ala.) Utah Virginia Union Weber State Western Michigan Wichita State Adams State (Colo.) Air Force Alabama State. Angelo State (Tex.) Appalachian State Arkansas Tech Army Bloomsburg (Pa.) Bloomsburg (Pa.) Brown Cal Poly-San Luis Obispo Carson-Newman (Tenn.) Central Michigan Columbia Concordia (Can.) Dartmouth Delaware State Duke East Central Oklahoma East Tennessee State	.2 .2 .2 .1 .1 .1 .1 .1 .1 .1 .1 .1
Tuskegee (Ala.) Utah Virginia Union Weber State Western Michigan Wichita State Adams State (Colo.) Air Force Alabama State. Angelo State (Tex.) Appalachian State Arkansas Tech Army Bloomsburg (Pa.) Boise State. Bradley Brown Cal Poly-San Luis Obispo Carson-Newman (Tenn.) Central Michigan Columbia Concordia (Can.) Dartmouth Delaware State Duke East Central Oklahoma East Tennessee State East Texas State	.2 .2 .2 .2 .1 .1 .1 .1 .1 .1 .1 .1 .1 .1
Tuskegee (Ala.) Utah Virginia Union Weber State Western Michigan Wichita State Adams State (Colo.) Air Force Alabama State Angelo State (Tex.) Appalachian State Arkansas Tech Army Bloomsburg (Pa.) Boise State. Bradley Brown Cal Poly-San Luis Obispo Carson-Newman (Tenn.) Central Michigan Columbia Concordia (Can.) Dartmouth Delaware State Duke East Central Oklahoma East Tennessee State East Tennessee State East Texas State Eastern Michigan	.2 .2 .2 .1 .1 .1 .1 .1 .1 .1 .1 .1 .1 .1
Tuskegee (Ala.) Utah Virginia Union Weber State Western Michigan Wichita State Adams State (Colo.) Air Force. Alabama State. Angelo State (Tex.) Appalachian State Arkansas Tech Army Bloomsburg (Pa.) Boise State. Bradley Brown Cal Poly-San Luis Obispo Carson-Newman (Tenn.) Central Michigan Columbia Concordia (Can.) Dartmouth Delaware State Duke East Central Oklahoma East Tennessee State East Texas State Eastern Michigan Eastern Michigan Eastern Michigan	.2 .2 .2 .1 .1 .1 .1 .1 .1 .1 .1 .1 .1 .1
Tuskegee (Ala.) Utah Virginia Union Weber State Western Michigan Wichita State Adams State (Colo.) Air Force. Alabama State. Angelo State (Tex.) Appalachian State Arkansas Tech Army Bloomsburg (Pa.) Bloomsburg (Pa.) Boise State. Bradley Brown Cal Poly-San Luis Obispo Carson-Newman (Tenn.) Central Michigan Columbia Concordia (Can.) Dartmouth Delaware State East Central Oklahoma East Texas State East Texas State Eastern Michigan Eastern Montana Elon	.2 .2 .2 .1 .1 .1 .1 .1 .1 .1 .1 .1 .1 .1
Tuskegee (Ala.) Utah Virginia Union Weber State Western Michigan Wichita State Adams State (Colo.) Air Force. Alabama State. Angelo State (Tex.) Appalachian State Arkansas Tech Army Bloomsburg (Pa.) Boise State. Bradley Brown Cal Poly-San Luis Obispo Carson-Newman (Tenn.) Central Michigan Columbia Concordia (Can.) Dartmouth Delaware State Duke East Central Oklahoma East Tennessee State East Texas State Eastern Michigan Eastern Michigan Eastern Michigan	.2 .2 .2 .1 .1 .1 .1 .1 .1 .1 .1 .1 .1 .1
Tuskegee (Ala.) Utah Virginia Union Weber State Western Michigan Wichita State Adams State (Colo.) Air Force. Alabama State. Angelo State (Tex.) Appalachian State Arkansas Tech Army Bloomsburg (Pa.) Boise State. Bradley Brown. Cal Poly-San Luis Obispo Carson-Newman (Tenn.) Central Michigan Columbia Concordia (Can.) Dartmouth Delaware State East Texas State East Texas State East Texas State Eastern Michigan Eastern Montana Elon. Florida International.	.2 .2 .2 .2 .1 .1 .1 .1 .1 .1 .1 .1 .1 .1 .1 .1 .1
Tuskegee (Ala.) Utah Virginia Union Weber State Western Michigan Wichita State Adams State (Colo.) Air Force Alabama State. Angelo State (Tex.) Appalachian State Arkansas Tech Army Bloomsburg (Pa.) Bloomsburg (Pa.) Brown Cal Poly-San Luis Obispo Carson-Newman (Tenn.) Central Michigan Columbia Concordia (Can.) Dartmouth Delaware State Duke East Central Oklahoma East Tennessee State East Texas State Eastern Michigan Eastern Montana Elon Florida International George Washington	.2 .2 .2 .2 .1 .1 .1 .1 .1 .1 .1 .1 .1 .1 .1 .1 .1
Tuskegee (Ala.) Utah Virginia Union Weber State Western Michigan Wichita State Adams State (Colo.) Air Force. Alabama State. Angelo State (Tex.) Appalachian State Arkansas Tech Army Bloomsburg (Pa.) Boise State. Bradley Brown Cal Poly-San Luis Obispo Carson-Newman (Tenn.) Central Michigan Columbia Concordia (Can.) Dartmouth Delaware State Duke East Central Oklahoma East Tennessee State East Tensessee State Eastern Michigan Eastern Montana Elon Florida International George Washington Hardin-Simmons	.2 .2 .2 .2 .1 .1 .1 .1 .1 .1 .1 .1 .1 .1 .1 .1 .1
Tuskegee (Ala.) Utah Virginia Union Weber State Western Michigan Wichita State Adams State (Colo.) Air Force. Alabama State. Angelo State (Tex.) Appalachian State Arkansas Tech Army Bloomsburg (Pa.) Boise State. Bradley Brown Cal Poly-San Luis Obispo Carson-Newman (Tenn.) Central Michigan Columbia Concordia (Can.) Dartmouth Delaware State Duke East Central Oklahoma East Tennessee State East Texas State Eastern Michigan Eastern Michigan Eastern Michigan Eastern Michigan East Tennessee State East Texas State East Texas State Eastern Michigan Eastern Montana Elon Florida International. George Washington Idaho State	.2 .2 .2 .2 .1 .1 .1 .1 .1 .1 .1 .1 .1 .1 .1 .1 .1
Tuskegee (Ala.) Utah Virginia Union Weber State Western Michigan Wichita State Adams State (Colo.) Air Force. Alabama State. Angelo State [Tex.) Appalachian State Arkansas Tech Army Bloomsburg (Pa.) Bloomsburg (Pa.) Boise State. Bradley Brown. Cal Poly-San Luis Obispo Carson-Newman (Tenn.) Central Michigan Columbia Concordia (Can.) Dartmouth Delaware State East Central Oklahoma East Tennessee State East Texas State. Eastern Michigan Eastern Montana Elon. Florida International. George Washington. Hardin-Simmons Idaho State Indiana State	.2 .2 .2 .2 .1 .1 .1 .1 .1 .1 .1 .1 .1 .1 .1 .1 .1
Tuskegee (Ala.) Utah Virginia Union Weber State Western Michigan Wichita State Adams State (Colo.) Air Force. Alabama State. Angelo State (Tex.) Appalachian State Arkansas Tech Army Bloomsburg (Pa.) Boise State. Bradley Brown. Cal Poly-San Luis Obispo Carson-Newman (Tenn.) Central Michigan Columbia Concordia (Can.) Dartmouth Delaware State East Texas State. East Texas State. East Texas State. Eastern Michigan Elon. Florida International. George Washington. Hardin-Simmons Idaho State Indiana State Jacksonville State (Ala.)	.2 .2 .2 .2 .1 .1 .1 .1 .1 .1 .1 .1 .1 .1 .1 .1 .1
Tuskegee (Ala.) Utah Virginia Union Weber State Western Michigan Wichita State Adams State (Colo.) Air Force. Alabama State. Angelo State [Tex.) Appalachian State Arkansas Tech Army Bloomsburg (Pa.) Bloomsburg (Pa.) Boise State. Bradley Brown. Cal Poly-San Luis Obispo Carson-Newman (Tenn.) Central Michigan Columbia Concordia (Can.) Dartmouth Delaware State East Central Oklahoma East Tennessee State East Texas State. Eastern Michigan Eastern Montana Elon. Florida International. George Washington. Hardin-Simmons Idaho State Indiana State	.2 .2 .2 .2 .1 .1 .1 .1 .1 .1 .1 .1 .1 .1 .1 .1 .1
Tuskegee (Ala.) Utah Virginia Union Weber State Western Michigan Wichita State Adams State (Colo.) Air Force. Alabama State. Angelo State (Tex.) Appalachian State Arkansas Tech Army Bloomsburg (Pa.) Boise State. Bradley Brown. Cal Poly-San Luis Obispo Carson-Newman (Tenn.) Central Michigan Columbia Concordia (Can.) Dartmouth Delaware State East Texas State. East Texas State. East Texas State. Eastern Michigan Elon. Florida International. George Washington. Hardin-Simmons Idaho State Indiana State Jacksonville State (Ala.)	.2 .2 .2 .2 .1 .1 .1 .1 .1 .1 .1 .1 .1 .1 .1 .1 .1
Tuskegee (Ala.) Utah Virginia Union Weber State Western Michigan Wichita State Adams State (Colo.) Air Force. Alabama State. Angelo State (Tex.) Appalachian State Arkansas Tech Army Bloomsburg (Pa.) Boise State. Bradley Brown Cal Poly-San Luis Obispo Carson-Newman (Tenn.) Central Michigan Columbia Concordia (Can.) Dartmouth Delaware State Duke East Central Oklahoma East Tennessee State Eastern Michigan Eastern Michigan Eastern Montana Elon Florida International George Washington Hardin-Simmons Idaho State Jacksonville State (Ala.) Kansas City Kent State	.2 .2 .2 .2 .1 .1 .1 .1 .1 .1 .1 .1 .1 .1 .1 .1 .1
Tuskegee (Ala.) Utah Virginia Union Weber State Western Michigan Wichita State Adams State (Colo.) Air Force Alabama State. Angelo State (Tex.) Appalachian State Arkansas Tech Army Bloomsburg (Pa.) Bloomsburg (Pa.) Boise State. Bradley Brown Cal Poly-San Luis Obispo Carson-Newman (Tenn.) Central Michigan Columbia Concordia (Can.) Dartmouth Delaware State Duke East Central Oklahoma East Tennessee State East Texas State Eastern Michigan Eastern Michigan Elon Florida International George Washington Hardin-Simmons Idaho State Jacksonville State (Ala.) Kansas City	.2.2.2.2.2.2.1.1.1.1.1.1.1.1.1.1.1.1.1.

Lincoln (Mo.)
ouisiana-Lafayette1
Marguette
McMurray (Tex.)
Middle Tennessee State
Mississippi State1
Morgan State1
Muskingum (Ohio)
New Mexico
Norbert (Wisc.)
North Carolina College1
North Dakota State
North Texas
Northern Colorado1
Northwestern State/Northwest Louisiana1
Pasadena CC (Ca.)
Pennsylvania
Prairie View A&M
Presbyterian
Sacramento State
San Francisco State
Santa Clara
Slippery Rock (Pa.)
Sonoma State (Ca.)
Southern Illinois
Southern Mississippi
Southern Utah
outhwest Texas State
Fampa
Femple
Tennessee A&I
Fexas A&I/Texas A&M Kingsville
Toledo
Towson State (Md.)
Froy
Tulane
J.S. International
Wake Forest
Western Ontario (Can.)
Whitewater (Wisc.)
Whitworth (Wash.)
Winston-Salem State (N.C.)
Wyoming
Kavier
/ale
/ankton (S.D.)
oungstown State

TRADE HISTORY

1970 4/28 5/3	TE Jacque MacKinnon to Green Bay for 1971 5th (115, Bryan Salter) DE Joe Owens from New Orleans for 1971 4th	9/5 9/5 9/6	DT Bob Brown from Green Bay for 1975 3rd (58) DT Dave Costa to Buffalo for 1975 5th (125, Charles Waddell) CB Willie Mcgee to Los Angeles Rams for 1975 6th	
8/4 10/15	SS Kenny Graham to Cincinnati for 1971 5th (119, Phil Asack) RB Mike Garrett from Kansas City for 1971 2nd (39)	9/24	TE James Thaxton to Cleveland for 1975 6th (134, John Carroll)	
1971 5/19 5/26 6/24 9/8 9/8 11/19	WR Lance Alworth to Dallas for TE Pettis Norman, T Tony Liscio and DT Ron East CB Leslie Duncan to Washington for 1973 5th (123, Willie McGee) DT Kevin Hardy from Green Bay for 1972 1st (11) C Carl Mauck from Miami for 1972 4th (91) RB Eddie Ray from New England for 1972 7th(165) T Tony Liscio to Dallas for 1972 5th (130, Harry Gooden)	1975 1/28 1/28 1/29 2/7 5/29 5/29	RB Cid Edwards to Chicago for 1975 3rd (73, Mike Fuller) RB Jim Harrison from Chicago for 1975 6th DT Ray Carr, DT Blenda Gay and T Harold Paul to Oakland for 1975 11th (284, Ike McBee) and 13th (335, Glen Printers) WR Joe Sweet from New England for past considerations C Ed Flanagan from Detroit for 1976 2nd C Carl Mauck to Houston for rights to T Booker Brown and compensation rights to CB Benny Johnson	
1972 1/29	DE Deacon Jones, DT Greg Wojcik and RB Lee White from Los Angeles	6/13 6/17 7/3	S Reggie Berry to Denver for S Maurice Tyler WR Jerry Levias to Houston for 1976 12th CB Bob Howard to New England for 1976 5th (131, Woodrow Lowe)	
1/31 1/31 2/2 3/27 4/19 5/5 5/9 6/19 7/11 7/22 7/26 7/31 7/31 7/31 8/1 8/8 9/4 9/6 1973 1/22 1/25	Rams for LB Jeff Staggs, 1972 2nd and 1973 2nd (31) and 3rd (60) DT George Wright from Baltimore for 1972 4th (91) and 8th (191), and 1973 4th (85) RB Leon Burns and WR Walker Gillette to St. Louis for RB Cid Edwards and WR Dave Williams C Cal Winthrow to Green Bay for 1972 17th (423, Oscar Dragon) LB Ed Philpott from New England for 1973 7th S Jim Hill to Green Bay for DE Lionel Aldridge and 1974 3rd DT Andy Rice to Kansas City for 1973 7th LB Bob Bruggers to Cincinnati for T ERNIE WRIGHT DE Cal Snowden from Buffalo for 1973 5th DT John Richardson from Mia for 1973 6th T Gary Nowak to Kansas City for 1973 9th TE Jim Bishop to Kansas City for 1973 9th TE Jim Bishop to Kansas City for 1973 6th DE Steve DeLong to Chicago for 1973 4th (84, James Thaxton) Cash to Rams for TE Luther Palmer RB Jesse Taylor and 1974 8th (206, Bon Boatwright) from Los Angeles Rams for 1974 7th (158) RB Jeff Queen to Oakland for 1973 3rd (64, Dan Fouts) WR Billy Parks and RB Mike Montgomery to Dallas for RB Duane Thomas LB Tim Rossovich from Philadelphia for 1973 1st (6) RB Eddie Ray and San Francisco's 1972 3rd (via Washington) to Denver for DT Dave Costa QB Marty Domres to Baltimore for Washington's 1972 1st (25) and TE John Andrews CB Leonard Dunlap from Baltimore for 1973 4th (85) DT George Wright to Cleveland for 1973 5th (125, John Knoble)	7/16 7/22 7/22 7/28 7/29 8/7 8/13 8/13 8/13 8/13 8/22 9/9 9/15 9/23 1976 4/2 4/2 4/2 4/8 4/8 4/8 4/8 4/8 4/	DT Ron East to Cleveland for 1977 5th (128, Cliff Olander) CB Leonard Dunlap to New York Giants for 1976 5th LB Pete Lazetich to Miami for LB Bruce Bannon WR John Carroll to Chicago for 1977 7th TE Ron Mayo from Baltimore for 1976 6th DT Greg Wojcik to Chicago for 1977 8th TE Pat Curran and RB Howard Strickland from Los Angeles Rams for 1973 3rd (68) LB Bruce Bannon to New York Giants for 1976 9th (251, Glynn Harrison) 1976 6th (159) to St. Louis for WR Marlin Briscoe BE Ken Hutcherson from Dallas for 1976 7th (186) RB Tony Baker from LA Rams for 1976 5th (128) DT Dave Rowe to Oakland for 1976 4th (113, Ron Singleton) QB Bobby Douglass and 1976 3rd to New Orleans for LB Rick Middleton DE Coy Bacon to Cincinnati for WR Charlie Joiner LB Franklin Tate to Oakland for LB Mike Dennery S Sam Williams to Atlanta for CB Tom Hayes and 1977 6th (146, Dave Lindstrom) 1976 4th and 8th to Oakland for 1976 4th and 6th T Halvor Hagen from Buffalo for 1976 9th (241) LB Floyd Rice to Oakland for cash LB Drew Mahalic to Philadelphia for \$100 cash DT Kevin Nosbusch to \$F for 1977 8th C Mark Markovich to Detroit for G Guy Dennis and 1977 6th (152, Pete Shaw) P Mitch Hoopes from Dallas for 1977 10th T Halvor Hagen to New Orleans for 1977 9th (241) RB Mercury Morris from Miami for 1977 4th (98) QB Clint Longley and 1977 1st (24, Bob Rush) from Dallas for 1977 1st (14) and 2nd (41)	
1/26 4/10	QB John Hadl to Los Angeles Rams for DE Coy Bacon and RB Bob Thomas S Chuck Detwiler, DE Lee Thomas and player to be named later to Buffalo for 1974 2nd (43, Mark Markovich)	9/6 9/6	K Toni Fritsch and 1977 10th from Dallas for 1977 8th (208) DE Leroy Jones from Washington for 1977 2nd and \$12,500	
5/22 7/20 8/1 8/7 8/27 8/31 9/5 9/5 9/5	S Ron Smith from Chicago for 1974 3rd RB Duane Thomas to Washington for 1975 1st (22, Mike Williams) and 1976 2nd CB Ray Jones to Denver for cash K Bill McClard to Los Angeles Rams for 1974 5th WR Bill Malinchak to Washington for 1975 8th (203, Barry Collier) and 1974 15th (386, Greg Meczka) DE Louis Ross from Atlanta for 1974 8th LB Mike Stratton from Buffalo for 1974 5th LB Bob Babich and 1975 4th (86) to Cleveland for 1974 1st (15, Don Goode) and 1975 2nd (30, Louie Kelcher) LB Carl Gersbach and RB Clint Jones from Minnesota for 1974 2nd (29) and 3rd	1977 3/1 4/27 6/7 6/24 7/14 7/14 8/5 8/11 8/16	WR Chip Myers from Cincinnati for 1977 11th (292) DE Art Riley to Philadelphia for \$20,000 (\$7,500 up front and \$12,500 if on Eagles' payroll 7-or-more games) QB James Harris from Los Angeles Rams for 1979 4th (99) S Clarence Duren from St. Louis for 1978 4th (98) C Ed Flanagan to Los Angeles Rams for 1978 5th (135, John Choma) Rights to TE Jim Stansik to Miami for 1978 10th (if Stansik makes roster during 1977 season) QB Neal Jeffrey to Houston for 1979 4th (104, John Floyd) DB Gregg Butler from Los Angeles Rams for 1978 11 TE Robert Klein from Los Angeles Rams for 1980 2nd (55)	
1974 1/9 1/29 2/25 3/1 4/10 8/2 8/6 8/6 8/12 8/15 8/23 8/29	QB Wayne Clark to Cincinnati for QB Virgil Carter G Walt Sweeney to Washington for 1974 5th (105, John Teerlink), 1975 6th and 1976 4th (115, Artie Owens) (from Oakland) DE Dennis Wirgowski from Philadelphia for 1975 8th (Choice was rescinded because he did not make squad) RB Reece Morrison from Cincinnati for \$1.00 and clear title rights to QB Wayne Clark S Bryant Salter and 1975 8th to Washington for 1976 3rd and 1977 2nd and 3rd (77, Keith King) LB Fred Forsberg from Buffalo for \$100 LB John Knoble from Rams for \$100 G Tom Forrest to Chicago for \$100 DE Deacon Jones and 1975 8th (189) to Washington for 1977 3rd (77, Keith King) S Ron Smith to Oakland for 1975 4th (101, Ken Bernich) and 8th (206, Ralph Perretta) DT Dave Rowe from New England (via Washington) for 1975 6th RB Bill Rudder to NY Giants for 1975 7th	1978 3/28 4/26 5/2 5/3 5/3 7/27 7/28 8/4 8/6 8/18 8/22 8/28 9/25	RB Lydell Mitchell from Baltimore for 1979 5th (131) LB Tom Graham to Philadelphia for 1979 10th (265, Tony Petruccio) LB Jim Laslavic from Detroit for 1978 5th (125) and 6th (155) WR Larry Dorsey to Kansas City for DE Wilbur Young 1978 8th (222) and 11th (293) to Oakland for 1978 8th (200, Gavin Hedrick) and 9th (248, Blake Whitlatch) Considerations to Philadelphia for T Harvey Goodman RB Rickey Young to Minnesota for past considerations G Ed White from Minnesota for past considerations T Booker Brown to Tampa Bay for 1980 4th (101, Ed Luther) C Richard Keys to Buffalo for past considerations QB Bill Munson to Buffalo for 1980 7th (175, Chuck Loewen) FS Glen Edwards from Pittsburgh for 1979 6th (157) RB Joe Washington and 1979 5th for RB Lydell Mitchell 1980 3rd (83) to St. Louis for right to hire HC Don Coryell	

	Trade History, cont.			2013 MEDIA GUIDE		
	1979		1985			
	4/26	CB Willie Buchanon from Green Bay for 1979 7th (184) and 1980 1st (26)	3/27	QB Mark Herrmann from Indianapolis for 1986 10th (266)		
	5/3 5/29	1979 1st (20) and 2nd (47) to Cleveland for 1979 1st (13, Kellen Winslow)	5/20 7/20	RB Mark Schellen from San Francisco for 1986 12th RB Chuck Muncie to Minnesota for 1986 6th		
	5/31	RB Mike Thomas from Washington for 1980 5th (139) RB Charlie White from Tampa Bay for 1980 10th (279)	8/1	LB Vernon Maxwell from Indianapolis for 1986 5th (126)		
	8/10	RB Rickey Anderson to Cleveland for 1980 6th (151, LaRue Harrington)	8/20	P Maury Buford to Chicago for 1986 12th (333, Mike Travis)		
	1980	The Nickey Anderson to develope for 1900 off [191, Earder Fallington]	8/30	CB Mossy Cade to Green Bay for 1986 1st (14) and 1987 5th (115, Nelson Jones)		
	3/21	RB John Cappaletti from Los Angeles Rams for 1982 3rd (49)	9/2	WR Bobby Duckworth to Los Angeles Rams for 1986 5th (133, Matt		
	8/15	RB Bo Matthews to New York Giants for 1981 6th (141, Andrew Gissinger)	3,2	Johnson) and T Gary Kowalski		
4600	8/27	LB Don Goode to Cleveland for 1981 4th (107, Eric Sievers) and	9/2	RB Earnest Jackson to Philadelphia for 1986 4th (95, Ty Allert) and		
0.00 (Mark		1983 4th (95, Danny Walters)		1987 8th (204, Ron Brown)		
	9/1	QB Cliff Olander to New York Giants for 1981 11th (280, Matt Petrzelka)				
111111	9/1	P Rick Partridge from New Orleans for 1981 8th(215)	1986	1006 1-1/1/1-12-1/1/1/6 C D- 1 Misses 6 1006		
	9/8 9/29	WR Ron Smith from Los Angeles Rams for 1983 5th (134) RB Chuck Muncie from New Orleans for 1981 2nd (51)	4/29	1986 1st (14) and 2nd (44) (from Green Bay) to Minnesota for 1986 1st (8, Leslie O'Neal) and 3rd (67, Terry Unrein)		
11111	2/22	ND CHack Maricle Holli New Orleans for 1901 Zha (51)	5/13	WR Jesse Bendross to Tampa Bay for 1987 12th		
	1981		5/21	RB Mark Schellen to Houston for 1987 12th		
	5/15	DT Wilbur Young to Washington for T Jeff Williams	7/25	LB Thomas Benson from Atlanta for 1987 6th		
	8/10	WR Billy Mullins to Chicago for 1982 12th	8/14	QB Ed Luther to Atlanta for LB Ronnie Washington and 1987 6th		
	0/17	(if Mullins is active during 1981 season)	8/20	LB Andy Hawkins from Tampa Bay for 1987 6th (143)		
	8/17 8/18	WR Stacy Charles to Chicago for considerations G Dan Audick to San Francisco for 1982 3rd (83)	9/29	FS Vencie Glenn from New England for 1987 5th (116)		
	8/25	TE Gregg Mccrary to Washington for 1983 11th (308, Tim Spencer)	1987			
	8/31	K Mike Wood to Baltimore for 1983 6th (141, Trumaine Johnson)	4/27	WR Tim Smith from Houston for 1988 12th		
	8/31	P George Roberts from Miami for 1982 6th (161)	4/28	LB Chip Banks and 1987 1st (24, Rod Bernstine) and 2nd (53, Louis		
<u>o</u>	9/10	RB Amos Lawrence to San Francisco for 1984 4th (107)		Brock) from Cleveland for 1987 1st (5) and 2nd (32)		
HISTORY	9/15	DT John Woodcock from Detroit for 1982 12th (326)	6/12	RB Buford Mcgee, 1988 2nd (45) and 1989 6th (148) to Los Angeles		
エ	9/17	WR John Jefferson to Green Bay for 1982 1st (22) and 2nd, 1983 1st (20, Gary Anderson), 2nd in '82, '83 or '84, and WR Aundra Thompson	7/22	Rams for RB Barry Redden LB Tim Lucas from St. Louis for 1988 11th		
	9/30	WR Wes Chandler from New Orleans for WR Aundra Thompson,	8/21	WR Bobby Johnson from New York Giants for 1988 10th (256)		
	3/30	1982 1st (22) (from Green Bay) and San Diego's 1982 3rd (76)	8/27	CB Wayne Davis to Buffalo for SS Martin Bayless		
	10/2	DE Fred Dean to San Francisco for 1983 1st (5, Billy Ray Smith) and 2nd	9/1	WR Trumaine Johnson and 1988 7th (184) to Buffalo for LB David		
San Care	10/8	CB Allan Ellis from Chicago for 1982 5th (134)		Brandon and 1988 4th (93, Stacy Searels)		
100 mm	1003		9/2	K Rolf Benirschke to Dallas for 1989 12th		
111111000000000000000000000000000000000	1982 1/27	LB David Lewis from Tampa Bay for 1982 3rd (83) (from San Francis-	9/9 10/13	G-T Jeff Walker to Los Angeles Rams for 1988 11th (285, Ed Miller) LB James Johnson from San Francisco for past considerations		
4416	1/2/	co) and 1984 4th (107)	10/13	Eb James Johnson Hom Sair Handisco for past considerations		
733000	3/4	RB Ricky Bell from Tampa Bay for 1982 4th (103)	1988			
1000	3/29	LB Dewey Selmon from Tampa Bay for 1984 4th (89) (from San Francisco)	3/25	T Emil Slovacek to Denver for past considerations		
	4/27	S Tim Fox from New England for 1982 2nd (40) (from Green Bay) and	4/13	QB Mark Malone from Pittsburgh for 1988 8th (211)		
	r /ac	1983 3rd (80)	4/24	TE Pete Holohan to Los Angeles Rams for 1988 4th (91, Joe Campbell)		
	5/26 5/28	S Bruce Laird from Baltimore for 1983 6th (161) LB Jeff Siemon from Minnesota for 1983 6th	4/24 4/26	1988 3rd (72) and 5th (125) to Houston for 1988 3rd (60, Quinn Early) QB Mark Herrmann to Indianapolis for 1989 11th		
	6/8	LB Bob Horn to San Francisco for 1983 8th (202, Earnest Jackson) and	4/28	DT Blaise Winter to Green Bay for past considerations		
	-, -	1985 7th (196, Mark Fellows)	6/2	WR Wes Chandler to San Francisco for C Fred Quillan — Chargers		
	7/13	S Pete Shaw to NY Giants for 1984 8th (199, Ray Woodard)		received 1989 7th (195, Terence Jones) and 1990 7th (193, Keith Collins)		
	8/31	T Jeff Williams to Chicago for 1983 12th (314, Billy Blalock)	6/20	when Quillan DNR		
	1983		6/29 7/8	Selection rights to WR Brian Bedford from Dallas for 1989 9th S Leonard Coleman from Indianapolis for 1990 12th (311)		
	4/20	CB Reuben Henderson from Chicago for 1983 4th (107) and 8th (219)	8/1	T Jim Lachey to Los Angeles Raiders for T John Clay, 1989 3rd and 1990 4th		
	4/22	1983 2nd (49) and 1983 2nd (from San Francisco) to San Francisco	8/4	G-T Curtis Rouse to Atlanta for past considerations		
		for 1983 1st (22, Gill Byrd) (from San Diego)	8/22	LB Thomas Benson to New England for 1989 7th (183, Marion Butts)		
	5/3	S Ken Greene from St. Louis for 1984 3rd (62) and 8th (201)	10/11	RB Napoleon Mccallum from Los Angeles Raiders for 1990 4th (89)		
	7/11	C Bob Rush to Kansas City for 1985 3rd (69, John Hendy) and 1986 5th (118, Doug Landry)	1989			
	7/18	CB Jeff Allen to San Francisco for 1984 12th	4/11	1989 3rd and 1990 4th to Los Angeles Raiders (past considerations)		
	7/27	G Derrel Gofourth from Green Bay for 1984 12th (313)	4/23	1989 3rd (64), 4th (93) and 7th (175) to New York Giants for 1989		
	8/13	CB Mike Williams to Buffalo for WR Lou Piccone		2nd (51, Billy Joe Tolliver)		
	8/24	WR Roger Carr from Seattle for 1984 5th (125) (from Chicago) and	4/24	1989 12th (316) to Washington for 1990 12th (326, Elliot Searcy)		
		1985 5th (123)	8/18 8/30	QB Jim Mcmahon from Chicago for 1990 2nd (33) P Palf Moisigianko to Washington for 1990 7th (187, Nato Lowis)		
	1984		9/4	P Ralf Mojsiejenko to Washington for 1990 7th (187, Nate Lewis) RB Barry Redden to Cleveland for 1990 7th (185, Joe Staysniak)		
	2/13	DE Kenny Neil and DT Abdul Salaam from New York Jets for 1984	10/17	LB Chip Banks to Indianapolis for 1990 3rd (67, Walter Wilson)		
	,	2nd (from Green Bay)	10/17	RB Darrin Nelson from Dallas for 1990 5th (116)		
	3/28	DT Louie Kelcher to San Francisco for 1984 8th (219, Bob Craig-				
	2/20	head), 12th (331, Paine Harper) and 1985 9th (252, Dan Remsberg)	1990	DD C A-d t- T D f 1000 2-d [E7 -ff M/L] d 1001		
	3/29 4/30	LB Brian Kelley from New York Giants for 1984 10th (257) RB Jewerl Thomas from Kansas City for 1985 7th (180)	4/21	RB Gary Anderson to Tampa Bay for 1990 3rd (57, Jeff Mills) and 1991 2nd (39, Eric Bieniemy)		
	5/3	G Walt Downing from San Francisco for 1986 12th	4/22	1991 3rd to Dallas for 1990 6th (138, John Friesz), New England's		
	5/29	RB James Brooks to Cincinnati for RB Pete Johnson	,	1990 6th (163, Derrick Walker) and New York Giants' 1990 6th (143,		
	7/24	RB Robert Alexander from Los Angeles Rams for 1985 11th		Frank Cornish)		
	8/10	T Billy Shields and 1985 3rd (66) to Minnesota for S John Turner	4/27	RB Napoleon McCallum to Los Angeles Raiders for 1991 11th		
	8/15 8/20	P Dave Finzer to Chicago for 1985 12th (329, Bret Pearson) DE Ken Neil to San Francisco for 1985 5th	5/4 8/28	WR Jamie Holland to Los Angeles Raiders for 1991 7th (192, Terry Beauford) P. Keith English to Los Angeles Rams for 1991 10th (254, Poland Poles)		
	9/10	RB Chuck Muncie to Miami for 1985 2nd (nullified – DNP physical)	8/29	P Keith English to Los Angeles Rams for 1991 10th (254, Roland Poles) G Mike Zandofsky from Phoenix for 1991 9th		
	9/22	RB Pete Johnson to Miami for 1985 2nd (55, Jeff Dale) and rights to	-,			
		DL Dewey Forte	1991			
	9/29	DT Gary Johnson to San Francisco for 1986 5th (129, Donald Brown) and	4/21	1992 1st (5) to Washington for 1991 2nd (47, Eric Moten) and 1992		
		11th (298, Drew Smetana)	/,/>>	5th (140, Eric Jonassen)		
			4/22	1991 11th (from Los Angeles Raiders) and 1992 4th (90) to New England for 1991 5th (127, Floyd Fields)		
			8/23	DE Lee Williams to Houston for 1992 1st (23, Chris Mims) and WR		
				Shawn Jefferson		
			8/28	QB Billy Joe Tolliver to Atlanta for 1992 5th (131, Kevin Little)		

	2006	HISTORY	
	4/13 4/30 9/19	CB Sammy Davis to San Francisco for WR Rashaun Woods 2006 4th (113) to St. Louis for TE Brandon Manumaleuna 2007 6th (204) to Tennessee for QB Billy Volek	
41,	2007 4/28	2007 2nd (62), 3rd (93), 5th (167) and 2008 3rd to Chicago for 2007	
	10/16	2nd (37, Eric Weddle) WR Chris Chambers from Miami for 2008 2nd (57)	
om an- ay)	2008 4/27	2008 5th (160) and 2009 2nd (47) to New England for 2008 3rd (69, Jacob Hester)	
,	2009 8/31	2010 6th (197) to Houston for DT Travis Johnson	
icz)	2010 3/5	CB Antonio Cromartie to New York Jets for 2011 2nd (61, Jonas	
on) en)	3/18	Mouton) QB Charlie Whitehurst and 2010 2nd (60) to Seattle for 2010 2nd	
3rd	4/22	(40) and 2011 3rd (89, Shareece Wright) 2010 1st (28), 2nd (40) (from Seattle), 4th (126) and LB Tim Dobbins to Miami for 2010 1st (12, Ryan Mathews), 4th (110, Darrell Stuckey) and 6th (173)	
98.	4/23	2010 3rd (91), 6th (173) (from Miami) and 2011 4th (115) to San Francisco for 2010 3rd (79, Donald Butler)	
,	4/24	2010 5th (159) and 2011 5th (149) to Philadelphia for 2010 5th (146, Cam Thomas)	
	9/3	WR Patrick Crayton from Dallas for 2011 7th (220)	
rg)	2012 3/5	2012 3rd (78) and 6th (183) to Miami for 2012 3rd (73, Brandon Taylor)	
,	2013 4/25	2013 2nd (45) and 4th (110) to Arizona for 2013 2nd (38, Manti Te'o)	in a
ınd			100
LB			

1992 8/13 8/26	QB Stan Humphries from Washington for 1993 4th LB Kevin Murphy from Tampa Bay for 1993 8th
1993 4/15 4/25 4/25 4/25 4/25	T Leo Goeas to Los Angeles Rams for 1993 4th 1993 2nd (48) and 1994 1st (15) to San Francisco for 1993 2nd (41, Natrone Means), 3rd (82), 4th (110) and 5th (138) T Broderick Thompson to Philadelphia for 1993 4th (104) 1993 3rd (82) (from San Francisco) and 1993 4th (104) (from Philadelphia) to Tampa Bay for 1993 3rd (64, Joe Cocozzo) 1993 4th (110) (from San Francisco) and 5th (138) (from San Francisco) to New England for 1993 4th (99), Lew Bush) (from Green Bay)
4/26	1994 6th (175) to San Francisco for 1993 8th (222, Trent Green)
1994 3/4 3/18 3/24 4/7 4/11 4/25 4/25	CB Donald Frank to Cleveland for 1995 6th (197, Craig Whelihan) WR Nate Lewis to Los Angeles Rams for 1995 6th (177, Troy Sienkiewicz) 1994 4th (107) to Arizona through Miami for WR Tony Martin DE Burt Grossman to Philadelphia for 1995 6th (183, Brandon Harrison) CB Marquez Pope to Los Angeles Rams for 1995 4th (104, Aaron Hayden) RB Marion Butts and 1994 3rd (78) to New England for 1994 3rd (70, Andre Coleman) and 5th (137, Aaron Laing) 1995 4th (126) to Seattle for 1994 5th (150, Darren Krein)
1995 4/22 4/22	1995 1st (29) to Carolina for 1995 2nd (34, Terrance Shaw), 3rd (98, Preston Harrison) and 4th (100, Chris Cowart) 1996 1st (21) to Detroit for 1995 2nd (51, Terrell Fletcher)
1996 4/20 4/21	1997 1st (16) to Tampa Bay for 1996 2nd (41, Bryan Still) 1997 5th (146) to Pittsburgh for 1996 6th (192, Bryan Stoltenberg)
1997 4/20 4/20 7/2	1997 7th (215) and 1998 4th (95) to St. Louis for 1997 5th (138, Kenny Bynum) 1998 3rd (65) to Pittsburgh for 1997 5th (146, Paul Bradford) and 7th (218, Toran James) 1999 7th (214) to Pittsburgh for RB Erric Pegram
1998 3/12	1998 1st (3) and 2nd (32), 1999 1st (8), WR Eric Metcalf and LB

Patrick Sapp to Arizona for 1998 1st (2, Ryan Leaf)

QB Jim Harbaugh from Baltimore for 2000 5th (148)

WR Nate Jacquet from Miami for 2001 6th (164)

TE Steve Heiden to Cleveland for 2003 7th

5th (139, Zeke Moreno)

2nd (62, Terrence Kiel)

Jamar Fletcher

2000 1st (13) to Tampa Bay for 1998 2nd (59, Mikhael Ricks)

WR Tony Martin to Atlanta for 1999 2nd (60, Jermaine Fazande)

DT Shawn Lee to Chicago for 1999 5th (141, Reginald Nelson)

TE John Burke from New York Jets for 2001 conditional 7th

2001 3rd (63) to Philadelphia for 2000 4th (111, Trevor Gaylor)

2001 1st (1) to Atlanta for 2001 1st (5, LaDainian Tomlinson) and 3rd

2001 4th (96) to New England for 2001 4th (112, Carlos Polk) and

(67, Tay Cody), 2002 2nd (48, Reche Caldwell) and WR Tim Dwight

WR Trevor Gaylor to Atlanta for 2004 7th (209, Shane Olivea) 10/12 G Kelvin Garmon from Dallas for 2003 7th (from Cleveland)

LB Junior Seau to Miami for 2004 5th (154, Michael Turner)

2003 1st (15) to Philadelphia for 2003 1st (30, Sammy Davis) and

WR David Boston to Miami for 2005 6th (177, Wes Sims) and CB

QB Eli Manning to New York Giants for QB Philip Rivers, 2004 3rd $\dot{\mbox{\ }}$

(65, Nate Kaeding), 2005 1st (12, Shawne Merriman) and 5th (144)

T Roman Oben from Tampa Bay for 2005 5th (144) (from New York Giants) 10/19 WR Keenan Mccardell from Tampa Bay for 2005 3rd (91) and 6th (203)

10/18 QB Cleo Lemon to Miami for 2006 6th (188, Kurt Smith) and QB A.J. 10/18 G Toniu Fonoti to Minnesota for 2006 7th (227, Jimmy Martin)

4/18

6/3

6/8

1999 3/22

8/9

2000 4/16

8/22

2001

4/20

4/22

2002 8/31

9/1

2003

4/16 4/26

2004 3/15

4/24

6/9

2005

HISTORY OF CHARGERS UNIFORM

1960

Helmet was white with gray facemask. It had dark blue bolt and black numbers outlined in gold. Home jersey was Collegiate blue with white numbers on front, back and sleeves outlined in gold. White strip on each shoulder had dark blue bolt outlined in gold. Road jersey was white with Collegiate blue numbers on front, back and sleeves outlined in gold and white lightning bolts on sleeves outlined in gold. Was also Collegiate blue strip on each shoulder with white bolt outlined in gold. Pants were white with dark blue lightning bolt outlined in gold running down each leg. Owner Barron Hilton chose lightning bolts because he associated "Charge" of lightning with lightning bolt. He also liked bolts that were on helmets of Air Force Academy football team, but wanted something slightly different, so had "Chargers Bolt" designed to be different and placed on uniforms.

1961-65

Bolt on helmet, shoulders and pants is changed to gold. On home jersey, helmet and pants, bolt is outlined in blue. On road jersey, it is outlined in white.

Bolt on helmet is changed to dark blue. Pants are changed to gold with solid white stripe running down each leg, outlined in blue. Stripe replaces lightning bolt.

Gold bolt is placed back on helmet with blue outline. Home jersey is darker shade of blue and has white numbers on front, back and sleeves, and white strip on each shoulder with gold lightning bolt. Road jersey had darker blue numbers also on front, back and sleeves and blue strip on each shoulder with gold lightning bolt. Lightning bolt is placed back on pants, dark blue and out-

1968-71

Home jersey is changed to Powder blue with white numbers on front, back and sleeves with white strip on each shoulder and gold lightning bolt outlined in blue. Road jersey is still white with Powder blue numbers on front, back and sleeves, and Powder blue strip on each shoulder with gold lightning bolt outlined in white.

Lightning bolt on pants is again replaced by solid white stripe running down each leg, outlined in Powder blue.

1973-78

Numbers on home uniform are changed to gold outlined in white. Numbers on road uniform remain Powder blue outlined in gold.

1979-83

Helmet is changed to Navy blue with gold facemask and gold lightning bolt outlined in Navy blue and white. Primary jersey is white with Royal blue numbers outlined in white and gold. Secondary jersey is Royal blue and features gold numbers on front, back and sleeves outlined in blue and white. Lightning bolt is brought back to pants. It is white with Royal blue outline.

1984

White lightning bolt on pants is placed inside blue strip. Patch is worn on front of jersey celebrating Silver Anniversary of Chargers being original AFL franchise.

Home jersey is changed to Navy blue with gold numbers on front, back and sleeves outlined in Navy blue and white. There was white strip on each shoulder that had gold lightning bolt outlined in Navy blue. Road jersey is white with Navy blue numbers on front, back and sleeves outlined in white and gold,

and Navy blue strip on each shoulder with gold lightning bolt outlined in Navy blue and white. Strip on pants is changed to Navy blue. Lightning bolt on pants is gold with Navy blue and white outline.

1986-87

Number on front, back and sleeves of home jersey is changed to white with Navy blue and gold outline.

1988-89

Lightning bolt on helmet is changed from gold to white and features Navy blue and gold outline. Facemask on helmet is changed from gold to Navy blue. White strip on Navy blue home jersey is removed, leaving white lightning bolt outlined in Navy blue and gold. Lightning bolt on shoulders of road jersey is changed to white with Navy blue and gold outline and remains on Navy blue strip. Lightning bolt on pants is removed and replaced with Navy blue strip outlined in white and gold.

1990-91

Road pants are changed to Navy blue with white stripe down each pant leg outlined in Navy blue and gold.

1992-06

White lightning bolt returns to pants. On home white pants, it is outlined in Navy blue and gold and is in blue strip down each pant leg. On road Navy blue pants, there is just white lightning bolt outlined in Navy blue and gold down each pant leg. There is no strip on road pants.

2007-11

Uniforms feature Navy blue jerseys and white pants for most home games, white jerseys and Navy pants for road games, and Powder blue jerseys with white pants for designated home games. On all jerseys, bolt has been moved down sleeve, below shoulder. Bolt is Gold and outlined in both powder blue and Navy. On Navy and Powder blue jerseys, bolt is in white strip, and on white jerseys, bolt is in Navy blue strip. Numbers are now on shoulder above bolt. Front of all jerseys have Chargers scripted across front above numbers and below NFL shield. Team name, numbers and player's names all feature new font. Home white pants feature strip down side of each pant leg with curved bolt in Navy strip to be worn with Navy pierseys and Powder blue strip to be worn with Powder blue jerseys. Navy pants feature same bolt inside of white strip down each pant leg. Helmet is changed to metallic-white and features Gold bolt outlined in Powder blue and Navy.

2012

In 2012, Nike became the official uniform provider for the NFL. The Chargers' color scheme did not change. The only changes to the uniform were a thin white flap that previously followed the V-neck line now stops just below the shoulder numbers, and Nike's emblematic swoosh appears on the left hip of the pants as well as on the right shoulder pad. Nike's uniform technology is hailed as less restrictive with greater ventilation.

2013

The Chargers made some slight modifications to the team's jerseys for 2013. The home jersey (Navy blue) will now have a blue collar that is the same color as the jersey. The nameplate has changed to two colors. The white road jerseys will feature a Navy blue nameplate outlined with gold, the Navy blue home jerseys will feature a gold font on the nameplate outlined in powder blue and the "Power Blue" alternate jerseys will be white outlined in Navy blue. Socks will feature a gold stripe. The helmets and pants will remain the same.



Ernie Ladd – 1965



Gary Johnson – 1980



Junior Seau – 1998



Donald Butler — 2012



Keith Lincoln - 1966



Wes Chandler – 1986



LaDainian Tomlinson – 2005



D.J. Fluker — 20



Dan Fouts - 1979




Stan Humphries – 1996



Philip Rivers - 2010

HEAD COACHES



Sid Gillman 1960-69, '71 Reg. 86-53-6 (.614) Post. 1-4-0 (.200)



Charlie Waller 1969-1970 Reg. 9-7-3 (.553)



Harland Svare 1971-73 Reg. 7-17-2 (.308)



Ron Waller 1973 Reg. 1-5-0 (.167)



Tommy Prothro 1974-78 Reg. 21-39-0 (.350)



Don Coryell 1978-1986 Reg. 69-56-0 (.552) Post. 3-4-0 (.429)



Al Saunders 1986-88 Reg. 17-22-0 (.436)



Dan Henning 1989-1991 Reg. 16-32-0 (.333)



Bobby Ross 1992-96 Reg. 47-33-0 (.588) Post. 3-3-0 (.500)



Kevin Gilbride 1997-98 Reg. 6-16-0 (.273)



June Jones 1998 Reg. 3-7-0 (.300)



Mike Riley 1999-2001 Reg. 14-34-0 (.292)



Marty Schottenheimer 2002-06 Reg. 47-33, (.588) Post. 0-2-0 (.000)



Norv Turner 2007-12 Reg. 56-40 (.583) Post. 3-3 (.500)



Mike McCoy 2013 Reg. 0-0 (.000) Post. 0-0 (.000)

ASSISTANT COACHES

Adolph, Dave	1985, 95-96
Alexander, DelVaughn	1999-00
Arnsparger, Bill	1992-94, 02
Aukerman, Craig	2013-current
Baker, Brian	1996
Banker, Mark	1999-01
Barone, Clancy	2007-08
Barry, Joe	2012-current
Bass, Tom	. 1964-67, 82-85

Bauer, Hank
Beightol, Larry
Bengtson, Phil
Bisaccia, Rich
Braden, Marv
Bradley, Bill
Brewster, Tim
Brown, Greg
Bugel, Joe

Cameron, Cam
Carmichael, Pete
Cavanaugh, Mike
Chryst, Geep
Chryst, Paul
Chudzinski, Rob
Clausen, Chuck
Cochran, Red
Coley, Max

Assistant Coaches, cont.	
Cottrell, Ted	2007-08
Coury, Dick	1975
Croom, Sylvester	1992-96
Crosby, Steve	2002-10
Crow, John	1974-75
Cunningham, Gunther	1985-90
D'Alessandris, Joe	2013-current
Davis, Al	
Dees, Andrew	
DeLeone, George	1997
Dickenson, Craig	
Dishman, Cris	2009-12
Dixon, Tyrone	1997
Dunn, John	1990-96
Durden, Earnel	1974-86
Dickson, George	
Fairchild, Steve	
Falks, Frank	1994-96
Faulkner, Jack	1961-62
Feldman, Rudy	1974-77
Fox, John	1992-93
Friedgen, Ralph	1992-96
Gera, Steve	2010-12
Gibbs, Alex	1990-91
Gibbs, Joe	1979-80
Graves, Fred	2013-current
Gregg, Forrest	1972-73
Grimm, Chad	2013-current
Hackett, Walt	1962-66
Haluchak, Mike	1986-91
Hanifan, Jim	1979
Hastings, John	1997-01
Henry, John "Jack"	1996, 2006-08
Herring, Hal	1970
Hodgson, Pat	
Holmes, Jerry	2002-03
Houck, Hudson	
Hunter, Hal	
Hurd, Jeff	
Jackson, Bobby	
Johnson, Don	
Johnson, Mike	
Johnston, Harry	
Johnston, Kent	
Joiner, Charlie	
Jones, June	1998

Lempa, Kevin		1997-90
Levy, Dave		1980-88
Lindsey, Dale	1997-96	2002-03
Lofton, James	. 1332 30,	2002 0.
Lundy Lamar		1071
Lundy, Lamar	٠٠٠٠٠٠٠٠٠٠	19/1
Lyle, Rick	201	3-curren
Lynn, Ron.		1986-91
Macdermott, Bill		1997-98
Madden, Joe		1989
Madro, Joe		1960-/1
Manusky, Greg	200	02-06, 11
Mauck, Carl	1992	-95, 2005
McClave, Andrew		
McDaniel, LeCharls		1990-91
McKittrick, Bobb		1974-78
Meeks, Ron		2012
Michael, Jason	201	1-curren
Milus, Ron	201	3-curren
Misciagna, John		1992-96
Mora, (Jr.) Jim		1986-91
Mudd, Howard		
Murphy, Dennis		
Nicolau, Nick		
Noll, Chuck		
Novak, Frank		1997-98
Nunnely, Wayne		1997-08
O'Leary, George		1997-97
Pagano, John		
Painter, Dwain		
Pardee, Jack		1981
Pascale, Joe		1997-07
Pasquale, Larry		1990-91
Perkins, Ray		1079
Perry, Rod		1997-01
Phillips, Bum		1967-71
Phillips, Jim		1060-71
Phillips, Wade		1900-71
Polk, Carlos		7010-17
Priefer, Chuck		1992-90
Ramsdell, John		
Read, Bruce		1999-01
Redding, Dave		2002-06
Redman, Rick		19/2-/:
Reich, Frank	201	3-curren
Reilly, Jack		1990-92
Rhome, Jerry		1988

1	2013 MEDIA GUIDE
Rivera, Ron	2007-10
loss, Kevin	2007-08
anford, Mike	1999-01
aunders, Al	1983-86
	2002-06
chnelker, Bob	1972-73
chottenheimer, Bria	ın2002-05
	1979-80, 1987-88, 1998
haw, Willie	
helmon, Clarence	2002-11
	1997-98
hively, Doug	
imon, Matt	
impson, Jackie	1967-71, 1974-80
	2013-current
	1981-83
	1977-83
	2013-current
	2007-12
	2004-06
torer, Byron	2012-current
	1992-96
	2009-12
	1963
	1987
	1998-99
	1989-91
	2001
yne, Phil	1978-88
	1997-01
	1981-85
	1976
	1988
Veaver, Larrye	1977-82
Veber, Chuck	1968-69, 1982-85
	2009-11
	1997-01, 2008-current
	1972-74
	2003-06
	1972-73
.ampese, Ernie	1976, 1979-86

ALL-TIME ALPHABETICAL ROSTER

Α
Abbott, Vince, K, Cal State Fullerton 1987-88
Ackerman, Rich, DE, Memphis1982-84
Adams, Curtis, RB, Central Michigan 1985-88
Agajanian, Ben, K, New Mexico 1960-61, 1964
Aiu, Charles, G, Hawaii
Ajirotutu, Seyi, WR, Freson State2010, '12
Akin, Harold, T, Oklahoma State1967-68
Albright, Ethan, LS, North Carolina
Aldridge, Lionel, DE, Utah State1972-73
Ale, Arnold, LB, UCLA
Alexander, Danario, WR, Missouri2012
Alexander, Stephen, TE, Oklahoma2002-03
Allen, Anthony, WR, Washington
Allen, Chuck, LB, Washington 1961-69
Allen, Jeff, CB, California-Davis
Allert, Ty, ILB, Texas
Allison, Jim, RB, San Diego State1965-68
Alworth, Lance, FL, Arkansas
Anderson, Anthony, S, Grambling
Anderson, Gary, RB, Arkansas
Anderson, Ralph, TE, Cal State-LA1960
Anderson, Rickey, RB, So. Carolina St 1978
Andrews, Billy, LB, SE Louisiana
Andrews, John, TE, Indiana
Anno, Sam, LS, Southern California 1992-93
Anthony, Charles, LB, Southern California1974
Appleton, Scott, DT, Texas
Applewhite, Antwan, LB, San Diego St2008-10
Archer, David, QB, Iowa State
Atkins, Dave, RB, Texas-El Paso
Audick, Dan, G, Hawaii

Babich, Bob, LB, Miami, Ohio	1970-72
Baccaglio, Martin, DE, San Jose St	1968
Bacon, Coy, DE, Jackson State	
Bahr, Chris, K, Penn State	
Baker, John, LB, Mississippi State	1967
Baker, Mel, WR, Texas Southern	1975
Baker, Tony, RB, Iowa State	
Baldwin, Keith, DE, Texas A&M	1987-88
Ball, Dave, DE, UCLA	2004-05
Ball, Jason, C, New Hampshire	2002-04
Banks, Chip, OLB, Southern California	
Banks, Gary, WR, Troy	2010
Bansavage, Al, G, Southern California	1960
Barnes, Antwan, OLB, Florida Intl	2010-12
Barnes, Ernie, G, No. Carolina Central	1960-62
Barnes, Johnnie, WR, Hampton, Va	1992-94
Barnes, Lawrence, RB, Tennessee St	1977-78
Barnes, Pete, LB, Southern, La	
Barrie, Sebastian, DT, Liberty	1995
Barry, Al, G, Southern California	1960
Batteaux, Patrick, WR, Texas Christian .	2001
Battle, Jackie, RB, Houston	2012
Battle, Tra, S, Georgia	2008
Bauer, Hank, RB, Cal-Lutheran	1977-82
Baxter, Colin, C, Arizona	2011-12
Bayless, Martin, S, Bowling Green	1987-91
Beauchamp, Joe, CB, Iowa State	1966-75
Beaudoin, Doug, S, Minnesota	1981
Beckett, Rogers, S, Marshall	2000-02
Beckwith, Darry, LB, Louisiana State	
Beirne, Jim, WR, Purdue	
Bell, Eddie, WR, Idaho State	1976

Bell, Ricky, RB, Southern California	1982
Belotti, George, G, Southern California .	
Bendross, Jesse, WR, Alabama	
Benirschke, Rolf, K, California-Davis	
Bennett, Darren, P, No College	
Bennett, Fred, CB, South Carolina	
Bennett, Michael, RB, Wisconsin	
Bennett, Monte, DE, Kansas	
Bennett, Roy, CB, Jackson State	
Benson, Mitchell, DT, Texas Christian	
Benson, Thomas, ILB, Oklahoma	
Bernstine, Rod, TE-RB, Texas A&M	1987-92
Berry, Ed, CB, Utah State	1987
Berry, Reggie, S, Long Beach State	1972-74
Berti, Tony, T, Colorado	1995-97
Bethune, Bob, S, Mississippi State	1962
Bieniemy, Eric, RB, Colorado	1991-94
Bigby, Atari, S, Central Florida	2012
Billingsley, Ron, DT, Wyoming	1967-70
Bingham, Craig, OLB, Syracuse	1985
Bingham, Ryon, DT, Nebraska	2005-08
Binn, David, TE, California	1994-10
Bird, Bront, LB, Texas Tech	2011-12
Bird, Steve, WR, Eastern Kentucky	1984
Blair, George, K, Mississippi	1961-64
Blaylock, Tony, CB, Winston-Salem St	1991
Boatright, Bon, DT, Oklahoma State	1974
Bobo, Hubert, LB, Ohio State	1960
Bogle, Phil, G, New Haven	2003
Bonner, Glen, RB, Washington	1974-75
Boone, Alfonso, DE, Mt. San Antonio	2009-10
Bordelon, Ben, G, Louisiana State	1997
Boston, David, WR, Ohio State	2003

D. I. D. I. D. C. I. I. I.	1000	CI I CI : WI
Botchan, Ron, LB, Occidental		Chambers, Chris, WF
Bouie, Kevin, RB, Mississippi		Chancey, Robert, RB
Bradford, Paul, CB, Portland State		Chandler, Scott, TE,
Bradley, Carlos, LB, Wake Forest		Chandler, Wes, WR,
Bradley, Chuck, TE, Oregon		Charles, Mike, NT, Sy
Bradley, Freddie, RB, Sonoma State		Chatman, Jesse, RB,
Brady, Jeff, LB, Kentucky		Chickillo, Tony, NT, N
Brandon, David, OLB, Memphis1987-	-89, 1995	Chorovich, Dick, DT,
Brandt, David, C, Michigan	2004	Christie, Steve, K, Wi
Braxton, Hezekiah, RB, Virginia Union	1962	Claiborne, Robert, W
Brazley, Carl, DB, Western Kentucky	1987	Claphan, Sam, T, Okl
Breaux, Don, QB, McNeese State		Clark, Corey, T, Texas
Breedlove, Kevin, G, Georgia		Clark, Greg, LB, Arizo
Brees, Drew, QB, Purdue		Clark, Howard, TE, Te
Brennan, Brian, WR, Boston College		Clark, Wayne, QB, US
Brew, Dorian, CB, Kansas		Clark, Willie, CB, Not
Briggs, Bob, DE, Heidelberg, Ohio		Clary, Jeromey, T, Kai
		,, ,, ,, ,
Brilz, Darrick, G, Oregon		Clatterbuck, Bobby,
Brinkley, Curtis, RB, Syracuse		Clay, John, T, Missou
Brinson, Dana, RB, Nebraska		Clayton, Carey, C, Tex
Briscoe, Marlin, WR, Nebraska-Omaha		Cline, Doug, LB, Clen
Brittenum, Jon, QB, Arkansas		Coan, Bert, RB, Kans
Brock, Lou, CB, Southern California		Cocozzo, Joe, G, Mic
Brock, Stan, T, Colorado		Cody, Tay, CB, Florida
Brohm, Jeff, QB, Louisville	1994	Colbert, Danny, CB, 1
Brooks, Billy, WR, Oklahoma	1981	Colbert, Lewis, P, Aul
Brooks, James, RB, Auburn	.1981-83	Cole, Fred, G, Maryla
Brooks, Michael, FS, North Carolina St	1989	Coleman, Andre, DE,
Brown, Bob, DT, Arkansas-Pine Bluff	1974	Coleman, Andre, WR
Brown, Booker, T, Southern California		Coleman, Ben, T, Wa
Brown, Don, T, Santa Clara		Coleman, Leonard, S
Brown, Donald, CB, Maryland		Coleman, Marco, DE
Brown, Everette, LB, Florida State		Collins, Jim, ILB, Syra
Brown, Fakhir, CB, Grambling		Conway, Curtis, WR,
Brown, Gary, RB, Penn State	1997	Cooper, Stephen, LB
Brown, Kris, K, Nebraska		Cordill, Ollie, WR, Me
Brown, Richard, LB, San Diego State		Corley, Anthony, RB,
Brown, Ronnie, RB, Auburn		Cornish, Frank, UCLA
Brown, Vincent, WR, San Diego State		Costa, Dave, DT, Uta
Brown, Wilbert, G, Houston	1999	Cotton, Craig, TE, Yo
Browner, Keith, OLB, Southern California	1988	Cox, Arthur, TE, Texa
Brueckman, Charlie, LB, Pittsburgh	1960	Craver, Aaron, RB, Fr
Bruggers, Bob, LB, Minnesota	.1968-71	Crayton, Patrick, WR
Buchanon, Willie, CB, San Diego St	.1979-82	Crews, Terry, LB, We
Buford, Maury, P, Texas Tech		Crittenden, Ray, WR,
Butler, Donald, LB, Washington		Cromartie, Antonio,
Buncom, Frank, LB, Southern California .		Croudip, David, CB, S
Burgess, James, LB, Miami, Fla		Culver, Rodney, RB, N
Burke, John, TE, Virginia Tech		Cummings, Joe, LB, \
Burnett, Kevin, OLB, Tennessee		Curran, Pat, TE, Lake
Burns, Leon, RB, Long Beach State		Curry, Markus, CB, W
		Curry, Iviarkus, CD, IV
Burton, Larry, WR, Purdue		
Bush, Lew, LB, Washington State		Dale, Jeff, S, Louisian
Busick, Steve, LB, Southern California		Dallafior, Ken, G, Mir
Butler, Robb, S, Robert Morris		Darden, Tony, CB, Te
Butts, Marion, RB, Florida State		Davis, Brian, CB, Neb
Byers, Scott, S, Long Beach State		Davis, Bruce, WR, Ba
Bynum, Kenny, RB, So. Carolina St		Davis, Buster, WR, Le
Byrd, Gill, CB-S, San Jose State	.1983-92	Davis, Greg, K, Citade
С		Davis, Harrison, WR,
	1072	
Caffey, Lee Roy, LB, Texas A&M		Davis, Isaac, G, Arkar
Caldwell, Reche, WR, Florida		Davis, Mike, SS, Colo
Camarillo, Greg, WR, Stanford		Davis, Reggie, TE, W
Campbell, Jim, LB, West Texas State		Davis, Reuben, DT, N
Campbell, Joe, OLB, New Mexico St		Davis, Sammy, CB, Te
Cappelletti, John, FB, Penn State		Davis, Wayne, CB, In
Caravello, Joe, HB, Tulane	.1989-90	Davis, Wendell, TE, T
Carney, John, K, Notre Dame	.1990-00	Day, Tom, DE, North
Carolan, Reg, TE, Idaho	.1962-63	Dean, Fred, DE, Louis
Carpenter, Ron, LB, Texas A&M	.1964-65	Degan, Dick, LB, Lon
Carr, Chris, CB-KR, Boise State	2012	DeJurnett, Charles, D
Carr, Levert, T, North Central Illinois		DeLine, Steve, K, Col
Carr, Roger, WR, Louisiana Tech		DeLong, Steve, DE, 1
Carrington, Darren, S, Northern Arizona .		DeLuca, Sam, G, So.
Carson, Kern, HB, San Diego State		Demaree, Chris, DE,
Carson, Leonardo, DT, Auburn		Dennis, Al, G, Gramb
Carswell, Robert, S, Clemson		Dennis, Mike, CB, W
Carter, Mike, WR, Cal State-Sacramento		Denton, Tim, CB, Sar
Carter, Tyrone, S, Minnesota		Detwiler, Chuck, S, L
Carter, Virgil, QB, Brigham Young		Diaz-Infante, David,
Cason, Antoine, CB, Alabana		Dicus, Chuck, WR, A
Castille, Simeon, CB, Alabama	2009	Dielman, Kris, G, Indi
	2005 77	
Castillo, Luis, DE, Northwestern		Diggs, Na'il, LB, Ohio
Castillo, Luis, DE, Northwestern	.1993-96	DiGiacomo, Curt, G,
Castillo, Luis, DE, Northwestern	.1993-96	DiGiacomo, Curt, G, A Dimry, Charles, CB, N
Castillo, Luis, DE, Northwestern	.1993-96	DiGiacomo, Curt, G,

Shambara Chris M/D Missansia 2007 00	Diver Al TE leve Chaha	HISTORY
Chambers, Chris, WR, Wisconsin2007-09 Chancey, Robert, RB, No College1997, 2000	Dixon, Al, TE, Iowa State Dixon, Gerald, LB, South Carolina	
Chandler, Scott, TE, Iowa2007	Dobbins, Tim, LB, Iowa State	
Chandler, Wes, WR, Florida	Dodge, Dedrick, S, Florida State	
Charles, Mike, NT, Syracuse	Doerger, Jerry, T, Wisconsin	
Chatman, Jesse, RB, E. Washington 2002-04	Dombrowski, Brandyn, G-T, San Diego St	
Chickillo, Tony, NT, Miami, Fla	Domres, Marty, QB, Columbia	
Chorovich, Dick, DT, Miami, Ohio	Donnell, Ben DE, Vanderbilt	
Christie, Steve, K, William & Mary2001-03	Dorsey, Larry, WR, Tennessee St	
Claiborne, Robert, WR, San Diego St1992	Douglas, Jay, T, Memphis	1973-74
Claphan, Sam, T, Oklahoma	Douglass, Bobby, QB, Kansas	
Clark, Corey, T, Texas A&M2009	Douglass, Mike, OLB, San Diego State	
Clark, Greg, LB, Arizona State	Dove, Jerome, CB, Colorado State	
Clark, Howard, TE, TennChattanooga1960-61	Downing, Eric, DT, Syracuse	
Clark, Wayne, QB, US International 1970-73	Dragon, Oscar, RB, Arizona State	
Clark, Willie, CB, Notre Dame 1994-96, 1998	Duckworth, Bob, WR, Arkansas	
Clary, Jeromey, T, Kansas State	Duriek, Joe, QB, Yale	
Clay, John, T, Missouri,	Duncan, Frank, S, San Francisco State .	
Clayton, Carey, C, Texas-El Paso2001	Duncan, Leslie, CB, Jackson State	
Cline, Doug, LB, Clemson	Dunlap, Leonard, CB, North Texas	
Coan, Bert, RB, Kansas	Duren, Clarence, S, California	
Cocozzo, Joe, G, Michigan	Dwight, Tim, WR, Iowa	
Cody, Tay, CB, Florida State	Dyal, Mike, TE, Texas A&I	
Colbert, Danny, CB, Tulsa	Dyer, Ken, WR, Arizona State	1968
Colbert, Lewis, P, Auburn	Dykes, Donald, CB, SE Louisiana	1982
Cole, Fred, G, Maryland	E	
Coleman, Andre, DE, Albany2009	Early, Quinn, WR, Iowa	1988-90
Coleman, Andre, WR-KR, Kansas St 1994-96	East, Ron, DT, Montana State	
Coleman, Ben, T, Wake Forest	Eber, Rick, WR, Tulsa.	
Coleman, Leonard, S, Vanderbilt	Edwards, Cid, RB, Tennessee State	1972-74
Coleman, Marco, DE, Georgia Tech 1996-98 Collins, Jim, ILB, Syracuse	Edwards, Donnie, LB, UCLA	2002-06
Conway, Curtis, WR, So. California	Edwards, Glen, FS, Florida A&M	
Cooper, Stephen, LB, Maine2003-11	Edwards, Vernon, DE, So. Methodist	
Cordill, Ollie, WR, Memphis	Egloff, Ron, TE, Wisconsin	
Corley, Anthony, RB, Nevada	Ehin, Chuck, DE-NT, Brigham Young	
Cornish, Frank, UCLA	Elder, Donnie, CB, Memphis	
Costa, Dave, DT, Utah	Elko, Bill, NT, Louisiana State	
Cotton, Craig, TE, Youngstown State1975	Ellis, Allan, CB, UCLA	
Cox, Arthur, TE, Texas Southern	Ellison, Kevin, SS, Southern California	
Craver, Aaron, RB, Fresno State,	Ellison, 'OMar, WR, Florida State	
Crayton, Patrick, WR, NW Oklahoma St2010-11	Engel, Greg, C, Illinois	
Crews, Terry, LB, Western Michigan	English, Larry, OLB, Northern Illinois	
Crittenden, Ray, WR, Virginia Tech	Enis, Hunter, QB, Texas Christian	
Cromartie, Antonio, CB, Florida St 2006-09	Erickson, Bernard, LB, Abilene Christian	1967-68
Croudip, David, CB, San Diego State1985	Erlandson, Tom, LB, Washington State .	1968
Culver, Rodney, RB, Notre Dame1994-95 Cummings, Joe, LB, Wyoming1996	Estes, Don, G, Louisiana State	1966
Curran, Pat, TE, Lakeland, Wis	Evans, Larry, LB, Mississippi College	
Curry, Markus, CB, Michigan2006	Everett, Jim, QB, Purdue	1997
	F	
D Dale, Jeff, S, Louisiana State 1985-86, 1988	Faison, Earl, DE, Indiana	1961-66
Dallafior, Ken, G, Minnesota	Farley, Dick, S, Boston University	
Darden, Tony, CB, Texas Tech	Farr, Miller, CB, Wichita State	
Davis, Brian, CB, Nebraska	Farris, John, G, San Diego State	
Davis, Bruce, WR, Baylor1987	Faucette, Chuck, ILB, Maryland	
Davis, Buster, WR, Louisiana State2007-10	Faulkner, Chris, TE, Florida	
Davis, Greg, K, Citadel	Fazande, Jermaine, RB, Oklahoma Feasel, Greg, T, Abilene Christian	
Davis, Harrison, WR, Virginia	Fellows, Mark, OLB, Montana State	
Davis, Isaac, G, Arkansas	Fenner, Lane, WR, Florida State	
Davis, Mike, SS, Colorado	Ferguson, Eugene, T, Norfolk State	
Davis, Reggie, TE, Washington	Ferguson, Howard, RB, No College	
Davis, Reuben, DT, North Carolina	Ferguson, Keith, DE, Ohio State	
Davis, Sammy, CB, Texas A&M	Ferguson, Kevin, TE, Virginia	1987
Davis, Wayne, CB, Indiana State1985-86 Davis, Wendell, TE, Temple1998	Ferrante, Orlando, G, So. California	1960-61
Day, Tom, DE, North Carolina A&T	Fetherston, Jim, LB, California	
Dean, Fred, DE, Louisiana Tech	Fields, Floyd, S, Arizona State	
Degan, Dick, LB, Long Beach State 1965-66	Figaro, Cedric, ILB, Notre Dame	
DeJurnett, Charles, DT, San Jose St 1976-80	Finneran, Gary, DT, Southern California .	
DeLine, Steve, K, Colorado State	Fisk, Jason, DT, Stanford	
DeLong, Steve, DE, Tennessee1965-71	FitzPatrick James T. So. California	
DeLuca, Sam, G, So. Carolina 1960-61, 1963	FitzPatrick, James, T, So. California Flanagan, Ed, C, Purdue	
Demaree, Chris, DE, Kentucky	Fletcher, Chris, S, Temple	
Dennis, Al, G, Grambling	Fletcher, Jamar, CB, Wisconsin	
Dennis, Mike, CB, Wyoming	Fletcher, Terrell, RB, Wisconsin	
Denton, Tim, CB, Sam Houston State 2000	Flick, Tom, QB, Washington	
Detwiler, Chuck, S, Utah State1970-72	Florence, Drayton, CB, Tuskegee	
Diaz-Infante, David, G, San Jose State 1987	Flowers, Charlie, RB, Mississippi	
Dicus, Chuck, WR, Arkansas	Floyd, Eric, OL, Auburn	
Dielman, Kris, G, Indiana	Floyd, John, WR, NE Louisiana	
Diggs, Na II, EB, OTIIO State	Floyd, Malcom, WR, Wyoming 20	
Dimry, Charles, CB, Nevada-Las Vegas1998-99	Floyd, Victor, RB, Florida State	
Dingle, Adrian, DE, Clemson2000-04	Flutie, Darren, WR, Boston College	1988
5 , , , , , , , , , , , , , , , ,	Continu	ad novt ass
	COITUITU	ed next page

Doerger, Jerry, T, Wisconsin .1985 Dombrowski, Brandyn, G-T, San Diego St. .2009-11 Domres, Marty, QB, Columbia .1969-71 Donnell, Ben DE, Vanderbilt .1960-77 Donnell, Ben DE, Vanderbilt .1966-77 Douglass, Jay, T, Memphis .1973-74 Douglass, Bobby, QB, Kansas .1975 Douglass, Mike, OLB, San Diego State .1978-80 Downing, Eric, DT, Syracuse .2004 Dragon, Oscar, RB, Arizona State .1972-80 Duckworth, Bob, WR, Arkansas .1982-84 Dufek, Joe, QB, Yale .1985 Duncan, Frank, S, San Francisco State .1979-70 Duncan, Leslie, CB, Jackson State .1964-70 Dunlap, Leonard, CB, North Texas .1972-74 Duren, Clarence, S, California .1977 Dwight, Tim, WR, Iowa .2001-04 Dyal, Mike, TE, Texas A&I .1993 Dyer, Ken, WR, Arizona State .1972-74 Eerarly, Quinn, WR, Iowa .198-90 East, Ron, DT, Montana State .1971-73 Eber, Rick, WR, Tulsa .1969 Edwards, Gid, RB, Tennessee State <th></th> <th></th>		
Dixon, Gerald, LB, South Carolina 1998-01 Dobbins, Tim, LB, Iowa State 2006-09 Dodge, Dedrick, S, Florida State 1998 Doerger, Jerry, T, Wisconsin 1985 Dombrowski, Brandyn, G-T, San Diego St. 2009-11 Domres, Marty, QB, Columbia 1969-71 Donnell, Ben DE, Vanderbilt 1966-77 Dounlass, Jay, T, Memphis 1973-74 Douglass, Bobby, QB, Kansas 1975 Douglass, Mike, OLB, San Diego State 1986 Dove, Jerome, CB, Colorado State 1977-80 Downing, Eric, DT, Syracuse 2004 Dragon, Oscar, RB, Arizona State 1972-80 Durkoworth, Bob, WR, Arkansas 1982-84 Dufek, Joe, QB, Yale 1985 Duncan, Eslie, CB, Jackson State 1979-70 Duncan, Eslie, CB, Jackson State 1979-70 Duncan, Leslie, CB, Jackson State 1964-70 Dunlap, Leonard, CB, Scalifornia 1977-74 Durce, Kern, WR, Arizona State 1978-74 Durce, Larre, WR, Arizona State 1978-74 Durki, Tim, WR, Iowa 198-80 East, Ron, DT, Montana Sta		HISTORY
Dixon, Gerald, LB, South Carolina 1998-01 Dobbins, Tim, LB, Iowa State 2006-09 Dodge, Dedrick, S, Florida State 1998 Doerger, Jerry, T, Wisconsin 1985 Dombrowski, Brandyn, G-T, San Diego St. 2009-11 Domres, Marty, QB, Columbia 1969-71 Donnell, Ben DE, Vanderbilt 1966-77 Dounlass, Jay, T, Memphis 1973-74 Douglass, Bobby, QB, Kansas 1975 Douglass, Mike, OLB, San Diego State 1986 Dove, Jerome, CB, Colorado State 1977-80 Downing, Eric, DT, Syracuse 2004 Dragon, Oscar, RB, Arizona State 1972-80 Durkoworth, Bob, WR, Arkansas 1982-84 Dufek, Joe, QB, Yale 1985 Duncan, Eslie, CB, Jackson State 1979-70 Duncan, Eslie, CB, Jackson State 1979-70 Duncan, Leslie, CB, Jackson State 1964-70 Dunlap, Leonard, CB, Scalifornia 1977-74 Durce, Kern, WR, Arizona State 1978-74 Durce, Larre, WR, Arizona State 1978-74 Durki, Tim, WR, Iowa 198-80 East, Ron, DT, Montana Sta	Dixon. Al. TE. Iowa State	1984
Dobbins, Tim, LB, Iowa State 2006-09 Dodge, Dedrick, S, Florida State 1.998 Doerger, Jerry, T, Wisconsin 1.985 Dombrowski, Brandyn, G-T, San Diego St. 2009-11 Domres, Marty, QB, Columbia 1.969-71 Donnell, Ben DE, Vanderbilt 1.960 Dorsey, Larry, WR, Tennessee St. 1.976-77 Douglass, Jay, T, Memphis 1.973-74 Douglass, Bobby, QB, Kansas 1.975 Douglass, Mike, OLB, San Diego State 1.978-80 Downing, Eric, CT, Syracuse 2.004 Downing, Eric, CT, Syracuse 2.004 Durdk, Joe, QB, Yale 1.985 Durds, Joe, QB, Yale 1.985 Dursas, Michael, S, Indiana 1.997-81 Duncan, Leslie, CB, Jackson State 1.978-81 Duncan, Leslie, CB, Jackson State 1.979-81 Duncan, Leslie, CB, Jackson State 1.972-74 Duren, Clarence, S, California 1.977 Dwight, Tim, WR, Iowa 2.001-04 Dyal, Mike, TE, Tensas A&il 1.993 Dyer, Ken, WR, Arizona State 1.972-74 Edwards, Glen, FS, Florida A&M		
Dodge, Dedrick, S, Florida State .1998 Doerger, Jerry, T, Wisconsin .1985 Dombrowski, Brandyn, G-T, San Diego St. .2009-11 Domres, Marty, QB, Columbia. .1969-71 Donnell, Ben DE, Vanderbilt. .1960 Dorsey, Larry, WR, Tennessee St. .1976-77 Douglass, Jay, T, Memphis .1973-74 Douglass, Bobby, QB, Kansas .1975 Douglass, Mike, OLB, San Diego State .1986 Dove, Jerome, CB, Colorado State .1977-80 Downing, Eric, DT, Syracuse .2004 Dragon, Oscar, RB, Arizona State .1972 Duckworth, Bob, WR, Arkansas .1982-84 Dufek, Joe, QB, Yale .1985 Dumas, Michael, S, Indiana .1997-00 Duncan, Frank, S, San Francisco State .1979-81 Duncan, Leslie, CB, Jackson State .1994-70 Dunlap, Leonard, CB, North Texas .1972-74 Duren, Clarence, S, California .1972-74 Duren, Clarence, S, California .1972-74 Dykes, Donald, CB, SE Louisiana .1982 Early, Quinn, WR, Iowa .1988-90 East, Ron		
Doerger, Jerry, T, Wisconsin .1985 Dombrowski, Brandyn, G-T, San Diego St. .2009-11 Domres, Marty, QB, Columbia .1969-71 Donnell, Ben DE, Vanderbilt .1960-77 Donnell, Ben DE, Vanderbilt .1966-77 Douglass, Jay, T, Memphis .1973-74 Douglass, Bobby, QB, Kansas .1975 Douglass, Mike, OLB, San Diego State .1978-80 Downing, Eric, DT, Syracuse .2004 Dragon, Oscar, RB, Arizona State .1972-80 Duckworth, Bob, WR, Arkansas .1982-84 Dufek, Joe, QB, Yale .1985 Duncan, Frank, S, San Francisco State .1979-70 Duncan, Leslie, CB, Jackson State .1964-70 Dunlap, Leonard, CB, North Texas .1972-74 Duren, Clarence, S, California .1977 Dwight, Tim, WR, Iowa .2001-04 Dyal, Mike, TE, Texas A&I .1993 Dyer, Ken, WR, Arizona State .1972-74 Eerarly, Quinn, WR, Iowa .198-90 East, Ron, DT, Montana State .1971-73 Eber, Rick, WR, Tulsa .1969 Edwards, Gid, RB, Tennessee State <td>Dodge, Dedrick, S. Florida State</td> <td>1998</td>	Dodge, Dedrick, S. Florida State	1998
Dombrowski, Brandyn, G-T, San Diego St. 2009-11 Domres, Marty, QB, Columbia. 1969-71 Donnell, Ben DE, Vanderbilt. 1960 Dorsey, Larry, WR, Tennessee St. 1973-74 Douglass, Jay, T, Memphis 1973-74 Douglass, Mike, OLB, San Diego State 1986 Dove, Jerome, CB, Colorado State 1977-80 Downing, Eric, DT, Syracuse 2004 Dragon, Oscar, RB, Arizona State 1972 Duckworth, Bob, WR, Arkansas 1982-84 Dufek, Joe, QB, Yale 1985 Dumas, Michael, S, Indiana 1997-00 Duncan, Leslie, CB, Jackson State 1964-70 Duncan, Leslie, CB, Jackson State 1972-74 Duren, Clarence, S, California 1977-74 Duren, Clarence, S, California 1972-74 Duren, Clarence, S, California 1978-81 Dyer, Ken, WR, Arizona State 1993 Dyer, Ken, WR, Rizona State 1993 Dyer, Ken, WR, Rizona State 1993 Dyer, Ken, WR, Rizona State 1972-74 Eerast, Ron, DT, Montana State 1972-74 Edwards, Gien, FS, Florida A&M		
Domres, Marty, QB, Columbia. 1969-71 Donnell, Ben DE, Vanderbilt. 1.960 Dorsey, Larry, WR, Tennessee St. 1.976-77 Douglas, Jay, T, Memphis. 1.973-74 Douglass, Bobby, QB, Kansas 1.975 Douglass, Mike, OLB, San Diego State 1.986 Downing, Eric, DT, Syracuse 2.004 Downing, Eric, DT, Syracuse 2.004 Durdk, Joe, QB, Yale 1.985 Durds, Joe, QB, Yale 1.985 Durnas, Michael, S, Indiana 1.997-00 Duncan, Frank, S, San Francisco State 1.979-81 Duncan, Leslie, CB, Jackson State 1.964-70 Dunlap, Leonard, CB, North Texas 1.972-74 Durlean, Leonard, CB, North Texas 1.972-74 Durlean, Leslie, CB, Jackson State 1.968-70 Duyla, Mike, TE, Texas A&I 1.993 Dyer, Ken, WR, Arizona State 1.993 Dyer, Ken, WR, Arizona State 1.982 Early, Quinn, WR, Iowa 1.982 Early, Quinn, WR, Iowa 1.982 Edwards, Cid, RB, Tennessee State 1.97-74 Edwards, Cid, RB, Tennessee State <td< td=""><td></td><td></td></td<>		
Donnell, Ben DE, Vanderbilt. .1960 Dorsey, Larry, WR, Tennessee St. .1976-77 Douglas, Jay, T, Memphis .1973-74 Douglass, Bobby, QB, Kansas .1975 Douglass, Mike, OLB, San Diego State .1986 Dove, Jerome, CB, Colorado State .1977-80 Downing, Eric, DT, Syracuse .2004 Dragon, Oscar, RB, Arizona State .1972-80 Duckworth, Bob, WR, Arkansas .1982-84 Dufek, Joe, QB, Yale .1985 Durnan, Michael, S, Indiana .1997-81 Duncan, Leslie, CB, Jackson State .1979-81 Duncan, Leslie, CB, Jackson State .1979-81 Durlap, Leonard, CB, North Texas .1972-74 Durlan, Leonard, CB, North Texas .1972-74 Durlan, Leonard, CB, Salifornia .1972-74 Durlan, WR, Iwa .2001-04 Dyal, Mike, TE, Texas A&I .1993 Dyer, Ken, WR, Arizona State .1996 Dykes, Donald, CB, SE Louisiana .1982 E E Early, Quinn, WR, Iona .200-10 Early, Quinn, WR, Iona .200-10		
Dorsey, Larry, WR, Tennessee St. 1976-77 Douglass, Jay, T, Memphis 1973-74 Douglass, Bobby, QB, Kansas 1975 Douglass, Mike, OLB, San Diego State 1986 Dove, Jerome, CB, Colorado State 1977-80 Downing, Eric, DT, Syracuse 2004 Dragon, Oscar, RB, Arizona State 1972-20 Duckworth, Bob, WR, Arkansas 1982-84 Duffek, Joe, QB, Yale 1995-00 Duncan, Frank, S. San Francisco State 1979-70 Duncan, Frank, S. San Francisco State 1979-70 Dunlap, Leonard, CB, North Texas 1972-74 Durlar, Leslie, CB, Jackson State 1964-70 Durlap, Leonard, CB, North Texas 1972-74 Durlar, Clarence, S. California 1977-74 Durlar, Leslie, CB, Jackson State 1964-70 Durlay, Mike, TE, Texas A&I 1993 Dyer, Ken, WR, Arizona State 1998 Dyer, Ken, WR, Arizona State 1998 Early, Quinn, WR, Iowa 1988-90 East, Ron, DT, Montana State 1971-73 Eber, Rick, WR, Tulsa 196 Edwards, Cid, RB, Tennessee Stat		
Douglass, Jay, T, Memphis 1973-74 Douglass, Bobby, QB, Kansas 1.975 Douglass, Mike, OLB, San Diego State 1.986 Dove, Jerome, CB, Colorado State 1.977-80 Downing, Eric, DT, Syracuse 2.004 Dragon, Oscar, RB, Arizona State 1.972 Duckworth, Bob, WR, Arkansas 1.982-84 Durlek, Joe, QB, Yale 1.985 Dumas, Michael, S, Indiana 1.997-00 Duncan, Frank, S, San Francisco State 1.964-70 Dunlap, Leonard, CB, North Texas 1.972-74 Durlen, Leonard, CB, North Texas 1.972-74 Durlen, Clarence, S, California 1.977 Dwight, Tim, WR, Iowa 2001-04 Dyal, Mike, TE, Texas A&I 1.993 Dyer, Ken, WR, Arizona State 1.968 Early, Quinn, WR, Iowa 1.982 Eerlik, WR, Tulsa 1.969 Edwards, Cid, RB, Tennessee State 1.972-74 Edwards, Cid, RB, Tennessee State 1.972-74 Edwards, Gien, FS, Florida A&M 1.978-81 Edwards, Donnie, LB, UCLA 2.002-06 Edwards, Glen, FS, Florida Farly <td< td=""><td></td><td></td></td<>		
Douglass, Bobby, QB, Kansas 1.975 Douglass, Mike, OLB, San Diego State 1.986 Dove, Jerome, CB, Colorado State 1.977-80 Downing, Eric, DT, Syracuse 2.004 Dragon, Oscar, RB, Arizona State 1.972 Duckworth, Bob, WR, Arkansas 1.982-84 Dufek, Joe, QB, Yale 1.985 Duras, Michael, S, Indiana 1.997-00 Duncan, Leslie, CB, Jackson State 1.964-70 Dunlap, Leonard, CB, North Texas 1.972-74 Duren, Clarence, S, California 1.973 Dwight, Tim, WR, Iowa 2.001-04 Dyal, Mike, TE, Texas A&I 1.993 Dyer, Ken, WR, Arizona State 1.968 Dykes, Donald, CB, SE Louisiana 1.982 E E Early, Quinn, WR, Iowa 1.988-90 East, Ron, DT, Montana State 1.971-73 Eber, Rick, WR, Tulsa 1.969 Edwards, Cid, RB, Tennessee State 1.972-74 Edwards, Glen, FS, Florida A&M 1.978-81 Edwards, Verron, DE, So. Methodist 1.996 Edwards, Verron, DE, So. Methodist 1.996 <tr< td=""><td></td><td></td></tr<>		
Douglass, Mike, OLB, San Diego State .1986 Dove, Jerome, CB, Colorado State .1977-80 Downing, Eric, DT, Syracuse .2004 Dragon, Oscar, RB, Arizona State .1972 Duckworth, Bob, WR, Arkansas .1982-84 Duffek, Joe, QB, Yale .1985 Dumas, Michael, S, Indiana .1979-81 Duncan, Leslie, CB, Jackson State .1979-81 Duncan, Leslie, CB, Jackson State .1972-74 Durlap, Leonard, CB, North Texas .1972-74 Durlap, Leonard, CB, North Texas .1972-74 Durlap, Leonard, CB, Salifornia .1993 Dyer, Ken, WR, Julsa .1968 Dyer, Ken, WR, Arizona State .1982 E E Early, Quinn, WR, Iowa .1988-90 East, Ron, DT, Montana State .1971-74 Edwards, Cid, RB, Tennessee State .1971-74 Edwards, Cid, RB, Tennessee State .1971-74 Edwards, Glen, FS, Florida A&M		
Dove, Jerome, CB, Colorado State 1977-80 Downing, Eric, DT, Syracuse 2004 Dragon, Oscar, RB, Arizona State 1.972 Duckworth, Bob, WR, Arkansas 1.985 Durbek, Joe, QB, Yale 1.985 Dumas, Michael, S, Indiana 1.997-00 Duncan, Leslie, CB, Jackson State 1.964-70 Dunlap, Leonard, CB, North Texas 1.972-74 Duren, Clarence, S, California 1.977 Dwight, Tim, WR, Iowa 2001-04 Dyal, Mike, TE, Texas A&I 1.993 Dyer, Ken, WR, Arizona State 1.968 Boykes, Donald, CB, SE Louisiana 1.982 E E Early, Quinn, WR, Iowa 1.982 E Early, Quinn, WR, Iowa 1.988-90 East, Ron, DT, Montana State 1.971-73 Eber, Rick, WR, Tulsa 1.969 Edwards, Cid, RB, Tennessee State 1.972-74 Edwards, Cid, RB, Tennessee State 1.972-74 Edwards, Vernon, DE, So. Methodist 1.996 Edwards, Glen, FS, Florida A&M 1.978-81 Edwards, Glen, TE, Righam Young 1.983-84 <td></td> <td></td>		
Downing, Eric, DT, Syracuse 2004 Dragon, Oscar, RB, Arizona State 1.972 Duckworth, Bob, WR, Arkansas 1.982-84 Dufek, Joe, QB, Yale 1.985 Dumas, Michael, S, Indiana 1.997-00 Duncan, Frank, S, San Francisco State 1.979-81 Duncan, Leslie, CB, Jackson State 1.964-70 Durlap, Leonard, CB, North Texas 1.972-74 Durlen, Clarence, S, California 1.977 Dwight, Tim, WR, Iowa 2001-04 Dyal, Mike, TE, Texas A&I 1.993 Dyer, Ken, WR, Arizona State 1.968 Dykes, Donald, CB, SE Louisiana 1.982 E E Early, Quinn, WR, Iowa 1.988-90 East, Ron, DT, Montana State 1.971-73 Eber, Rick, WR, Tulsa 1.969 Edwards, Glen, FS, Florida A&M 1.978-81 Edwards, Glen, FS, Florida A&M 1.978-81 Edwards, Vernon, DE, So. Methodist 1.996 Egloff, Ron, TE, Wisconsin 1.984 Eblis, Allan, CB, UCLA 1.981-84 Ellis, Allan, CB, UCLA 1.991-91 Ellis,		
Dragon, Oscar, RB, Árizona State 1972 Duckworth, Bob, WR, Arkansas 1982-84 Durfek, Joe, QB, Yale 1985 Durmas, Michael, S, Indiana 1997-00 Duncan, Frank, S, San Francisco State 1979-81 Duncan, Leslie, CB, Jackson State 1964-70 Dunlap, Leonard, CB, North Texas 1972-74 Durlen, Clarence, S, California 1977 Dwight, Tim, WR, Iowa 2001-04 Dyal, Mike, TE, Texas A&I 1993 Dyer, Ken, WR, Arizona State 1968 Dykes, Donald, CB, SE Louisiana 1982 E 1971-73 Early, Quinn, WR, Iowa 1988-90 East, Ron, DT, Montana State 1971-73 Eber, Rick, WR, Tulsa 1969 Edwards, Cid, RB, Tennessee State 1971-73 Edwards, Glen, FS, Florida A&M 1978-81 Edwards, Glen, FS, Florida A&M 1978-81 Edwards, Vernon, DE, So. Methodist 1996 Egloff, Ron, TE, Wisconsin 1984 Elhio, Thuoisiana State 1983-87 Ellor, Donnie, CB, Memphis 1990-91 Elli		
Duckworth, Bob, WR, Arkansas 1982-84 Dufek, Joe, QB, Yale 1985 Dumas, Michael, S, Indiana 1997-00 Duncan, Eslie, CB, Jackson State 1979-81 Duncan, Leslie, CB, Jackson State 1964-70 Dunlap, Leonard, CB, North Texas 1972-74 Duren, Clarence, S, California 1977 Dwight, Tim, WR, Iowa 2001-04 Dyal, Mike, TE, Texas A&I 1993 Dyer, Ken, WR, Arizona State 1968 Dykes, Donald, CB, SE Louisiana 1982 E E Early, Quinn, WR, Iowa 1988-90 East, Ron, DT, Montana State 1971-73 Eber, Rick, WR, Tulsa 1968 Edwards, Gid, RB, Tennessee State 1972-74 Edwards, Glen, FS, Florida A&M 1978-81 Edwards, Glen, FS, Florida A&M 1978-81 Edwards, Verron, DE, So. Methodist 1996 Egloff, Ron, TE, Wisconsin 1996 Ellor, Bill, NT, Louisiana State 1983-84 Ellis, Ed, T, Buffalo 2001-03 Ellis, Ed, T, Buffalo 2001-03 Ellis, Ed, T, Buffalo<		
Dufek, Joe, QB, Yale .1985 Dumas, Michael, S, Indiana 1.997-00 Duncan, Frank, S, San Francisco State 1.979-81 Duncan, Leslie, CB, Jackson State 1.964-70 Dunlap, Leonard, CB, North Texas 1.972-74 Duren, Clarence, S, California 1.977 Dwight, Tim, WR, Iowa 2001-04 Dyal, Mike, TE, Texas A&I 1.968 Dykes, Donald, CB, SE Louisiana 1.982 E E Early, Quinn, WR, Iowa 1.988-90 East, Ron, DT, Montana State 1.971-73 Eber, Rick, WR, Tulsa. 1.969 Edwards, Cid, RB, Tennessee State 1.972-74 Edwards, Cid, RB, Tennessee State 1.972-74 Edwards, Oponnie, LB, UCLA 2.002-06 Edwards, Glen, FS, Florida A&M 1.978-81 Edwards, Verron, DE, So. Methodist 1.996 Egloff, Ron, TE, Wisconsin 1.984 Ehin, Chuck, DE-NT, Brigham Young 1.983-84 Eldier, Donnie, CB, Memphis 1.990-91 Eldis, Bill, NT, Louisiana State 1.983-84 Ellis, Ed, T, Buffalo 2.001-03		
Dumas, Michael, S, Indiana 1997-00 Duncan, Frank, S, San Francisco State 1979-81 Duncan, Leslie, CB, Jackson State 1964-70 Dunlap, Leonard, CB, North Texas 1972-74 Duren, Clarence, S, California 1972-74 Durgh, Tim, WR, Iowa 2001-04 Dyal, Mike, TE, Texas A&I 1993 Dyer, Ken, WR, Arizona State 1968 Dykes, Donald, CB, SE Louisiana 1982 E 1982 Early, Quinn, WR, Iowa 1988-90 East, Ron, DT, Montana State 1971-73 Eber, Rick, WR, Tulsa. 1969 Edwards, Cid, RB, Tennessee State 1972-74 Edwards, Cid, RB, Tennessee State 1972-74 Edwards, Glen, FS, Florida A&M 1978-81 Edwards, Glen, FS, Florida A&M 1978-81 Edwards, Vernon, DE, So. Methodist 1996 Egloff, Ron, TE, Wisconsin 1988-84 Ellico, Bill, NT, Louisiana State 1983-84 Ellis, Blil, MT, Louisiana State 1983-84 Ellis, Allan, CB, UCLA 1981-96 Ellison, Kevin, SS, Southern California 190-91		
Duncan, Frank, S, San Francisco State 1979-81 Duncan, Leslie, CB, Jackson State 1964-70 Dunlap, Leonard, CB, North Texas 1972-74 Durren, Clarence, S, California 1977 Dwight, Tim, WR, Iowa 2001-04 Dyal, Mike, TE, Texas A&I 1993 Dyer, Ken, WR, Arizona State 1968 Dykes, Donald, CB, SE Louisiana 1982-90 East, Ron, DT, Montana State 1971-73 Eber, Rick, WR, Tulsa 1969 Edwards, Cid, RB, Tennessee State 1972-74 Edwards, Glen, FS, Florida A&M 1978-81 Edwards, Glen, FS, Florida A&M 1978-81 Edwards, Vernon, DE, So. Methodist 1996 Egloff, Ron, TE, Wisconsin 1983-87 Elder, Donnie, CB, Memphis 1990-91 Elko, Bill, NT, Louisiana State 1983-84 Ellis, Allan, CB, UCLA 1981 Ellis, Allan, CB, UCLA 1981 Ellis, Ed, T, Buffalo 2001-03 Ellison, YoMar, WR, Florida State 1995-96 English, Larry, OLB, Northern Illinois 2009-12 Ernis, Hunter, QB, Pexas Christian		
Duncan, Leslie, CB, Jackson State 1964-70 Dunlap, Leonard, CB, North Texas 1972-74 Duren, Clarence, S, California 1977 Dwight, Tim, WR, Iowa 2001-04 Dyal, Mike, TE, Texas A&I 1993 Dyer, Ken, WR, Arizona State 1968 Dykes, Donald, CB, SE Louisiana 1982 E Early, Quinn, WR, Iowa 1988-90 East, Ron, DT, Montana State 1971-73 Eber, Rick, WR, Tulsa 1969 Edwards, Cid, RB, Tennessee State 1972-74 Edwards, Cid, RB, Tennessee State 1972-74 Edwards, Glen, FS, Florida A&M 1978-81 Edwards, Glen, FS, Florida A&M 1978-81 Edwards, Vernon, DE, So. Methodist 1968 Egloff, Ron, TE, Wisconsin 1984 Eldier, Donnie, CB, Memphis 1990-91 Elko, Bill, NT, Louisiana State 1983-87 Elko, Bill, NT, Louisiana State 1983-84 Ellis, Allan, CB, UCLA 1995-96 Engle, Greg, C, Illinois 2001-03 Ellis, Larry, OLB, Northern Illinois 2009-12 En		
Dunlap, Leonard, CB, North Texas 1972-74 Duren, Clarence, S, California 1977 Dwight, Tim, WR, Iowa 2001-04 Dyal, Mike, TE, Texas A&I 1993 Dyer, Ken, WR, Arizona State 1968 Dykes, Donald, CB, SE Louisiana 1982 E E Early, Quinn, WR, Iowa 1988-90 East, Ron, DT, Montana State 1971-73 Eber, Rick, WR, Tulsa 1969 Edwards, Cid, RB, Tennessee State 1972-74 Edwards, Donnie, LB, UCLA 2002-06 Edwards, Glen, FS, Florida A&M 1978-81 Edwards, Gern, TE, Wisconsin 1988-87 Elder, Donnie, CB, Memphis 1990-91 Eliko, Bill, NT, Louisiana State 1983-87 Ellis, Ed, T, Buffalo 2001-03 Ellis, Ed, T, Buffalo 2001-03 Ellis, Ed, T, Buffalo 2001-03 Ellis, Ch, Weir, SS, Southern California 2009-91 Ellis, Hunter, QB, Texas Christian 1995-96 Engel, Greg, C, Illinois 1994-97 Engils, Larry, OLB, Morthern Illinois 2009-12 Enis, H		
Duren, Clarence, S, California 1977 Dwight, Tim, WR, Iowa 2001-04 Dyal, Mike, TE, Texas A&I 1993 Dyer, Ken, WR, Arizona State 1968 Dykes, Donald, CB, SE Louisiana 1982 E E Early, Quinn, WR, Iowa 1988-90 East, Ron, DT, Montana State 1971-73 Eber, Rick, WR, Tulsa 1969 Edwards, Cid, RB, Tennessee State 1972-74 Edwards, Glen, FS, Florida A&M 1978-81 Edwards, Glen, FS, Florida A&M 1978-81 Edwards, Vernon, DE, So. Methodist 1996 Egloff, Ron, TE, Wisconsin 1988-84 Elider, Donnie, CB, Memphis 1990-91 Elder, Donnie, CB, Memphis 1990-91 Ellis, Allan, CB, UCLA 1981-84 Ellis, Bill, NT, Louisiana State 1983-84 Ellis, Ed, T, Buffalo 2001-03 Ellis, Ed, T, Buffalo 2001-03 Ellis, C, Milan, WR, Florida State 1995-96 Engel, Greg, C, Illinois 1994-97 English, Larry, OLB, Northern Illinois 2009-12 Enis, Hunter, QB		
Dwight, Tim, WR, Iowa 2001-04 Dyal, Mike, TE, Texas A&I 1993 Dyer, Ken, WR, Arizona State 1968 Dykes, Donald, CB, SE Louisiana 1982 E E Early, Quinn, WR, Iowa 1982 Early, Quinn, WR, Iowa 1971-73 Eber, Rick, WR, Tulsa 1969 Edwards, Cid, RB, Tennessee State 1972-74 Edwards, Donnie, LB, UCLA 2002-06 Edwards, Donnie, LB, UCLA 2002-06 Edwards, Vernon, DE, So. Methodist 1996 Egloff, Ron, TE, Wisconsin 1988-81 Edler, Donnie, CB, Memphis 1990-91 Ellor, Donnie, CB, Memphis 1990-91 Ellor, Donnie, CB, Memphis 1990-91 Ellis, Allan, CB, UCLA 1981-84 Ellis, Allan, CB, UCLA 1981-86 Ellis, Allan, CB, UCLA 1981-96 Ellis, Allan, CB, UCLA 1981-96 Engles, GT, Ruffalo 2001-03		
Dyal, Mike, TE, Texas A&I 1993 Dyer, Ken, WR, Arizona State 1968 Dykes, Donald, CB, SE Louisiana 1982 E E Early, Quinn, WR, Iowa 1988-90 East, Ron, DT, Montana State 1971-73 Eber, Rick, WR, Tulsa 1969 Edwards, Cid, RB, Tennessee State 1972-74 Edwards, Glen, FS, Florida A&M 1978-81 Edwards, Glen, FS, Florida A&M 1978-81 Edwards, Vernon, DE, So. Methodist 1996 Egloff, Ron, TE, Wisconsin 1983-87 Elder, Donnie, CB, Memphis 1990-91 Elko, Bill, NT, Louisiana State 1983-84 Ellis, Allan, CB, UCLA 1981 Ellis, Allan, CB, UCLA 1981 Ellis, AT, Buffalo 2001-03 Ellison, Yowa, Florida State 1995-96 Engel, Greg, C, Illinois 1994-97 English, Larry, OLB, Northern Illinois 2009-12 Enis, Hunter, QB, Texas Christian 1967-68 Erlardson, Tom, LB, Washington State 1968 Estes, Don, G, Louisiana State 1968 Estes, Don, G		
Dyer, Ken, WR, Arizona State .1968 Dykes, Donald, CB, SE Louisiana .1982 E .1988-90 East, Ron, DT, Montana State .1971-73 Eber, Rick, WR, Tulsa .1969 Edwards, Cid, RB, Tennessee State .1972-74 Edwards, Donnie, LB, UCLA .2002-06 Edwards, Glen, FS, Florida A&M .1978-81 Edwards, Vernon, DE, So. Methodist .1998-81 Edwards, Vernon, DE, So. Methodist .1984 Ehin, Chuck, DE-NT, Brigham Young .1983-87 Elder, Donnie, CB, Memphis .1990-91 Elko, Bill, NT, Louisiana State .1983-84 Ellis, Allan, CB, UCLA .1981 Ellis, Ed, T, Buffalo .2001-03 Ellis, Sill, AT, Louisiana State .1995-96 Engle, Greg, C, Illinois .2001-03 Ellison, Kevin, SS, Southern California .2009-12 Ellis, Hunter, QB, Texas Christian .1961-66 Engel, Greg, C, Illinois .1994-97 English, Larry, OLB, Northern Illinois .2009-12 Eniss, Hunter, QB, Texas Christian .1961-66 Erladson, Tom, LB, Washington		
Dykes, Donald, CB, SE Louisiana .1982 E Early, Quinn, WR, Iowa .1988-90 East, Ron, DT, Montana State .1971-73 Eber, Rick, WR, Tulsa .1969 Edwards, Cid, RB, Tennessee State .1972-74 Edwards, Donnie, LB, UCLA .2002-06 Edwards, Glen, FS, Florida A&M .1978-81 Edwards, Vernon, DE, So. Methodist .1996 Egloff, Ron, TE, Wisconsin .1983-87 Elder, Donnie, CB, Memphis .1998-91 Elko, Bill, NT, Louisiana State .1983-84 Ellis, Ed, T, Buffalo .2001-03 Ellis, Ed, T, Buffalo .2001-03 Ellis, Ed, T, Buffalo .2001-03 Ellis, Crey, C, Illinois .1994-97 English, Larry, OLB, Northern Illinois .2009-12 Engis, Hunter, QB, Texas Christian .1967-68 Erlandson, Tom, LB, Washington State .1968 Erlandson, Tom, LB, Washington State .1968 Estes, Don, G, Louisiana State .1966-68 Erlandson, Earl, DE, Indiana .1967-68 Erlaison, Earl, DE, Indiana .1966-66		
E Early, Quinn, WR, Iowa		
Early, Quinn, WR, Iowa	Dykes, Donald, CB, SE Louisiana	1982
East, Ron, DT, Montana State 1971-73 Eber, Rick, WR, Tulsa. 1969 Edwards, Cid, RB, Tennessee State 1972-74 Edwards, Donnie, LB, UCLA 2002-06 Edwards, Glen, FS, Florida A&M 1978-81 Edwards, Vernon, DE, So. Methodist 1996 Egloff, Ron, TE, Wisconsin 1988-81 Edwards, Vernon, DE, So. Methodist 1996 Egloff, Ron, TE, Wisconsin 1983-87 Elder, Donnie, CB, Memphis 1990-91 Elko, Bill, NT, Louisiana State 1983-84 Ellis, Allan, CB, UCLA 1981 Ellis, Allan, CB, UCLA 1981 Ellis, Allan, CB, UCLA 1981 Ellison, 'OMar, WR, Florida State 1995-96 Engel, Greg, C, Illinois 1994-97 English, Larry, OLB, Northern Illinois 2009-12 Enis, Hunter, QB, Texas Christian 1967-68 Erlandson, Tom, LB, Washington State 1968 Estes, Don, G, Louisiana State 1968 Estes, Don, G, Louisiana State 1968 Estes, Don, G, Louisiana State 1966 Farns, Larry, LB, Mississispi College 1983 Everett, Jim, QB, Purdue 1997 Faision, Earl, DE, Indiana 1961-66 Farley, Dick, S, Boston University 1968-69 Farr, Miller, CB, Wichita State 1965-66 Faruectte, Chuck, ILB, Maryland 1987-88 Faculkner, Chris, Te, Florida 1987-88 Faculkner, Chris, Te, Florida 1999-00 Feasel, Greg, T, Abilene Christian 1997 Ferguson, Howard, RB, No College 1999-00 Feasel, Greg, T, Abilene Christian 1998-96 Ferguson, Howard, RB, No College 1996-61 Ferguson, Howard, RB, No College 1998-96 Ferguson, Howard, RB, No College	E	
East, Ron, DT, Montana State 1971-73 Eber, Rick, WR, Tulsa. 1969 Edwards, Cid, RB, Tennessee State 1972-74 Edwards, Donnie, LB, UCLA 2002-06 Edwards, Glen, FS, Florida A&M 1978-81 Edwards, Vernon, DE, So. Methodist 1996 Egloff, Ron, TE, Wisconsin 1988-81 Edwards, Vernon, DE, So. Methodist 1996 Egloff, Ron, TE, Wisconsin 1983-87 Elder, Donnie, CB, Memphis 1990-91 Elko, Bill, NT, Louisiana State 1983-84 Ellis, Allan, CB, UCLA 1981 Ellis, Allan, CB, UCLA 1981 Ellis, Allan, CB, UCLA 1981 Ellison, 'OMar, WR, Florida State 1995-96 Engel, Greg, C, Illinois 1994-97 English, Larry, OLB, Northern Illinois 2009-12 Enis, Hunter, QB, Texas Christian 1967-68 Erlandson, Tom, LB, Washington State 1968 Estes, Don, G, Louisiana State 1968 Estes, Don, G, Louisiana State 1968 Estes, Don, G, Louisiana State 1966 Farns, Larry, LB, Mississispi College 1983 Everett, Jim, QB, Purdue 1997 Faision, Earl, DE, Indiana 1961-66 Farley, Dick, S, Boston University 1968-69 Farr, Miller, CB, Wichita State 1965-66 Faruectte, Chuck, ILB, Maryland 1987-88 Faculkner, Chris, Te, Florida 1987-88 Faculkner, Chris, Te, Florida 1999-00 Feasel, Greg, T, Abilene Christian 1997 Ferguson, Howard, RB, No College 1999-00 Feasel, Greg, T, Abilene Christian 1998-96 Ferguson, Howard, RB, No College 1996-61 Ferguson, Howard, RB, No College 1998-96 Ferguson, Howard, RB, No College		1988-90
Eber, Rick, WR, Tulsa		
Edwards, Cid, RB, Tennessee State 1972-74 Edwards, Donnie, LB, UCLA 2002-06 Edwards, Glen, FS, Florida A&M 1978-81 Edwards, Vernon, DE, So. Methodist 1.996 Edlorff, Ron, TE, Wisconsin 1.984 Ehin, Chuck, DE-NT, Brigham Young 1.983-87 Elder, Donnie, CB, Memphis 1.990-91 Ellko, Bill, NT, Louisiana State 1.983-84 Ellis, Allan, CB, UCLA 1.981 Ellis, Ed, T, Buffalo 2001-03 Ellison, Kevin, SS, Southern California 2009 Ellison, YoMar, WR, Florida State 1.995-96 Engel, Greg, C, Illinois 1.994-97 Engel, Greg, C, Illinois 1.994-97 English, Larry, OLB, Northern Illinois 2.009-12 Enis, Hunter, QB, Texas Christian 1.961 Erickson, Bernard, LB, Abilene Christian 1.967-68 Erlandson, Tom, LB, Washington State 1.968 Estes, Don, G, Louisiana State 1.966 Estes, Don, G, Louisiana State 1.966 Estes, Don, G, Louisiana State 1.967 Faison, Earl, DE, Indiana 1.961-66 Farl		
Edwards, Donnie, LB, UCLA 2002-06 Edwards, Glen, FS, Florida A&M 1978-81 Edwards, Vernon, DE, So. Methodist 1.9984 Edwards, Vernon, DE, So. Methodist 1.984 Edwards, Vernon, DE, So. Methodist 1.984 Ehin, Chuck, DE-NT, Brigham Young 1.983-87 Elder, Donnie, CB, Memphis 1.990-91 Elko, Bill, NT, Louisiana State 1.983-84 Ellis, Ed, T, Buffalo 2001-03 Ellis, Ed, T, Buffalo 2001-03 Ellison, Kevin, SS, Southern California 2009-12 Ellisson, Kevin, SS, Southern California 2009-12 Ellisson, Kevin, SS, Southern California 2001-03 Ellison, Kevin, SS, Southern California 2009-12 English, Larry, OLB, Northern Illinois 2009-12 English, Larry, OLB, Southern California 1.966-68 Erlasdon, Tom, LB, Washington State 1.966 Estes, Don, G, Louisiana State 1.966 Evars, Larry, LB, Miss		
Edwards, Glen, FS, Florida A&M 1978-81 Edwards, Vernon, DE, So. Methodist 1.996 Egloff, Ron, TE, Wisconsin 1.984 Ehin, Chuck, DE-NT, Brigham Young 1.983-87 Elder, Donnie, CB, Memphis 1.990-91 Elko, Bill, NT, Louisiana State 1.983-84 Ellis, Ed, T, Buffalo 2001-03 Ellis, GL, T, Buffalo 2001-03 Ellison, Kevin, SS, Southern California 2009-12 Ellis, Carry, OLB, Northern Illinois 1.995-96 Engel, Greg, C, Illinois 1.994-97 English, Larry, OLB, Northern Illinois 2009-12 Enis, Hunter, QB, Texas Christian 1.967-68 Erickson, Bernard, LB, Abilene Christian 1.967-68 Erlandson, Torn, LB, Washington State 1.968 Estes, Don, G, Louisiana State 1.966 Evans, Larry, LB, Mississippi College 1.983 Everett, Jim, QB, Purdue 1.997 <td< td=""><td></td><td></td></td<>		
Edwards, Vernon, DE, So. Methodist .1996 Egloff, Ron, TE, Wisconsin .1984 Egloff, Ron, TE, Wisconsin .1984 Ehlin, Chuck, DE-NT, Brigham Young .1983-87 Elder, Donnie, CB, Memphis .1990-91 Ellos, Bill, NT, Louisiana State .1983-84 Ellis, Allan, CB, UCLA .1981 Ellis, Allan, CB, UCLA .1981 Ellis, Allan, CB, UCLA .1981 Ellis, Allan, CW, Florida State .1995-96 Engel, Greg, C, Illinois .2001-03 Ellison, YoMar, WR, Florida State .1995-96 Engel, Greg, C, Illinois .1994-97 English, Larry, OLB, Northern Illinois .2009-12 Enis, Hunter, QB, Texas Christian .1961-66 Erickson, Bernard, LB, Abilene Christian .1967-68 Erickson, Bernard, LB, Mississippi College .1983 Evers, Larry, LB, Mississippi College .1983 Everett, Jim, QB, Purdue .1997 F Faison, Earl, DE, Indiana .1966-66 Farry, Miller, CB, Wichita State .1968-69 Farry, Mi		
Egloff, Ron, TE, Wisconsin .1984 Ehin, Chuck, DE-NT, Brigham Young .1983-87 Elder, Donnie, CB, Memphis .1990-91 Elko, Bill, NT, Louisiana State .1983-84 Ellis, Allan, CB, UCLA .1981 Ellis, Allan, CB, UCLA .1981 Ellis, Ed, T, Buffalo .2001-03 Ellison, YoMar, WR, Florida State .1995-96 Engel, Greg, C, Illinois .1994-97 English, Larry, OLB, Northern Illinois .2009-12 Enis, Hunter, QB, Texas Christian .1961 Erickson, Bernard, LB, Abilene Christian .1967-68 Erlandson, Tom, LB, Washington State .1968 Estes, Don, G, Louisiana State .1966 Evans, Larry, LB, Mississippi College .1983 Everett, Jim, QB, Purdue .1997 F F Faison, Earl, DE, Indiana .1966-66 Farris, John, G, San Diego State .1968-69 Farris, John, G, San Diego State .1968-66 Faruis, John, G, San Diego State .1965-66 Faucette, Chuck, ILB, Maryland .1987-88 Faulkner, Chris, TE, Florida		
Ehin, Chuck, DE-NT, Brigham Young 1983-87 Elder, Donnie, CB, Memphis 1990-91 Elde, Bill, NT, Louisiana State 1983-84 Ellis, Allan, CB, UCLA 1981 Ellis, Ed, T, Buffalo 2001-03 Ellison, Kevin, SS, Southern California 2009 Ellison, Kevin, SS, Southern California 2009 Ellison, YoMar, WR, Florida State 1995-96 Engel, Greg, C, Illinois 1994-97 English, Larry, OLB, Northern Illinois 2009-12 Enis, Hunter, QB, Texas Christian 1961 Erickson, Bernard, LB, Abilene Christian 1967-68 Erlandson, Tom, LB, Washington State 1968 Estes, Don, G, Louisiana State 1968 Estes, Don, G, Louisiana State 1968 Estes, Don, G, Louisiana State 1996 Eyans, Larry, LB, Mississippi College 1993 Everett, Jim, QB, Purdue 1997 F Faison, Earl, DE, Indiana 1961-66 Farley, Dick, S, Boston University 1968-69 Farr, Miller, CB, Wichita State 1965-66 Farley, Dick, S, Boston University 1987-88 Faucette, Chuck, ILB, Maryland 1987-88 Faulkner, Chris, TE, Florida 1987-88 Faulkner, Chris, TE, Florida 1987-86 Farzande, Jermaine, RB, Oklahoma 1999-00 Feasel, Greg, T, Abilene Christian 1987 Fellows, Mark, OLB, Montana State 1968-70 Ferguson, Eugene, T, Norfolk State 1969-70 Ferguson, Eugene, T, Norfolk State 1960-76 Ferguson, Keith, DE, Ohio State 1960-76 Ferguson, Keith, DE, Ohio State 1981-85 Ferguson, Kevin, TE, Virginia 1987 Ferrante, Orlando, G, So. California 1960-61 Fields, Floyd, S, Arizona State 1991-93 Figaro, Cedric, ILB, Notre Dame 1988-90 Finneran, Gary, DT, Southern California 1960-61 Fields, Floyd, S, Arizona State 1991-93 Figaro, Cedric, ILB, Notre Dame 1988-89 Finneran, Gary, DT, Stanford 2002-04 Fitzkee, Scott, WR, Penn State 1991-93 Figaro, Cedric, ILB, Notre Dame 1986-89 Flanagan, Ed, C, Purdue 1975-76 Fletcher, Chris, S, Temple 1970-76 Fletcher, Jamar, CB, Wisconsin 2004-05 Fletcher, Jamar, CB, Wisconsin 2004-05 Fletcher, Jamar, CB, Wisconsin 2004-05 Flick,		
Elder, Donnie, CB, Memphis		
Elko, Bill, NT, Louisiana State 1983-84 Ellis, Allan, CB, UCLA 1981 Ellis, CA, T, Buffalo 2001-03 Ellis, CA, T, Buffalo 2001-03 Ellison, Kevin, SS, Southern California 2009 Ellison, CoMar, WR, Florida State 1995-96 Engel, Greg, C, Illinois 1994-97 English, Larry, OLB, Northern Illinois 2009-12 Enis, Hunter, QB, Texas Christian 1967-68 Eriandson, Tom, LB, Washington State 1968 Eriandson, Tom, LB, Washington State 1966 Estes, Don, G, Louisiana State 1966 Evans, Larry, LB, Mississippi College 1983 Everett, Jim, QB, Purdue 1997 F Faison, Earl, DE, Indiana 1961-66 Farley, Dick, S, Boston University 1968-69 Farr, Miller, CB, Wichita State 1965-66 Farris, John, G, San Diego State 1965-66 Farris, John, G, San Diego State 1965-66 Faucette, Chuck, ILB, Maryland 1987-88 Fazuente, Chris, TE, Florida 1987-88 Fazuente, Chris, TE, Florida 1987-88 Ferlows, Mark, OLB, Montana State 1988-86 <t< td=""><td></td><td></td></t<>		
Ellis, Allan, CB, UCLA		
Ellis, Ed, T, Buffalo		
Ellison, Kevin, SS, Southern California		
Ellison, 'OMar, WR, Florida State 1995-96 Engel, Greg, C, Illinois 1994-97 English, Larry, OLB, Northern Illinois 2009-12 Enis, Hunter, QB, Texas Christian 1961 Erickson, Bernard, LB, Abilene Christian 1967-68 Erlandson, Tom, LB, Washington State 1968 Estes, Don, G, Louisiana State 1966 Evans, Larry, LB, Mississippi College 1983 Everett, Jim, QB, Purdue 1997 F Faison, Earl, DE, Indiana 1961-66 Farley, Dick, S, Boston University 1968-69 Farr, Miller, CB, Wichita State 1965-66 Farley, Dick, S, Boston University 1965-66 Farris, John, G, San Diego State 1965-66 Farsucette, Chuck, ILB, Maryland 1987-88 Faucette, Chuck, ILB, Maryland 1987-88 Fauzende, Jermaine, RB, Oklahoma 1999-00 Feasel, Greg, T, Abilene Christian 1987 Fellows, Mark, OLB, Montana State 1968-70 Ferguson, Eugene, T, Norfolk State 1969-70 Ferguson, Eugene, T, Norfolk State 1960-70 Ferguson, Howard, RB, No College 1960 Ferguson, Keith, DE, Ohio State 1981-85 Ferguson, Kevin, TE, Virginia 1987 Ferrante, Orlando, G, So. California 1960-61 Fields, Floyd, S, Arizona State 1991-93 Figaro, Cedric, ILB, Notre Dame 1988-90 Finneran, Gary, DT, Southern California 1960 Fisk, Jason, DT, Stanford 2002-04 Fitzkee, Scott, WR, Penn State 1981-82 Flanagan, Ed, C, Purdue 1970-76 Fletcher, Jamar, CB, Wisconsin 2004-05 Fletcher, Terrell, RB, Wisconsin 2004-05 Flick, Tom, QB, Washington 1986 Florence, Drayton, CB, Tuskegee 2003-07		
Engel, Greg, C, Illinois		
English, Larry, OLB, Northern Illinois .2009-12 Enis, Hunter, QB, Texas Christian .1961 Erickson, Bernard, LB, Abilene Christian .1967-68 Erlandson, Tom, LB, Washington State .1968 Estes, Don, G, Louisiana State .1968 Evans, Larry, LB, Mississippi College .1983 Everett, Jim, QB, Purdue .1997 F Faison, Earl, DE, Indiana .1961-66 Farrely, Dick, S, Boston University .1968-69 Farr, Miller, CB, Wichita State .1965-66 Faris, John, G, San Diego State .1965-66 Farusette, Chuck, ILB, Maryland .1987-88 Faulkner, Chris, TE, Florida .1987-88 Faulkner, Chris, TE, Florida .1987-88 Fellows, Jermaine, RB, Oklahoma .1999-00 Feasel, Greg, T, Abilene Christian .1987-88 Fellows, Mark, OLB, Montana State .1985-86 Fenner, Lane, WR, Florida State .1968-89 Ferguson, Eugen, T, Norfolk State .1969-70 Ferguson, Keith, DR, Ohio State .1981-85 Ferguson, Keith, DR, Ohio State .1981-85		
Enis, Hunter, QB, Texas Christian		
Erickson, Bernard, LB, Abilene Christian 1967-68 Erlandson, Tom, LB, Washington State 1968 Estes, Don, G, Louisiana State 1968 Estes, Don, G, Louisiana State 1968 Evens, Larry, LB, Mississippi College 1983 Everett, Jim, QB, Purdue 1997 F Faison, Earl, DE, Indiana 1961-66 Farley, Dick, S, Boston University 1968-69 Farr, Miller, CB, Wichita State 1965-66 Farris, John, G, San Diego State 1965-66 Farris, John, G, San Diego State 1987-88 Faucette, Chuck, ILB, Maryland 1987-88 Faucette, Chuck, ILB, Maryland 1987-88 Faucher, Chris, TE, Florida 1987 Fazande, Jermaine, RB, Oklahoma 1999-00 Feasel, Greg, T, Abilene Christian 1987 Fellows, Mark, OLB, Montana State 1968-70 Ferguson, Eugene, T, Norfolk State 1969-70 Ferguson, Howard, RB, No College 1960-76 Ferguson, Keith, DE, Ohio State 1981-85 Ferguson, Kevin, TE, Virginia 1960-61 Fetherston, Jim, LB, California 1960-61 Fetherston, Jim, LB, California 1960-61 Fields, Floyd, S, Arizona State 1991-93 Figaro, Cedric, ILB, Notre Dame 1988-90 Finneran, Gary, DT, Southern California 1960 Fisk, Jason, DT, Stanford 2002-04 Fitzkee, Scott, WR, Penn State 1981-82 FitzPatrick, James, T, So. California 1986-89 Flanagan, Ed, C, Purdue 1975-76 Fletcher, Chris, S, Temple 1970-76 Fletcher, Jamar, CB, Wisconsin 2004-05 Fletcher, Terrell, RB, Wisconsin 1995-02 Flick, Tom, QB, Washington 1986 Florence, Drayton, CB, Tuskegee 2003-07		
Erlandson, Tom, LB, Washington State 1968 Estes, Don, G, Louisiana State 1966 Evans, Larry, LB, Mississippi College 1983 Everett, Jim, QB, Purdue 1997 F Faison, Earl, DE, Indiana 1961-66 Farley, Dick, S, Boston University 1968-69 Farr, Miller, CB, Wichita State 1965-66 Farris, John, G, San Diego State 1965-66 Farris, John, G, San Diego State 1985-86 Faucette, Chuck, ILB, Maryland 1987-88 Faulkner, Chris, TE, Florida 1987-88 Faulkner, Chris, TE, Florida 1987-88 Fazande, Jermaine, RB, Oklahoma 1999-00 Feasel, Greg, T, Abilene Christian 1987 Ferllows, Mark, OLB, Montana State 1968-70 Ferguson, Eugene, T, Norfolk State 1969-70 Ferguson, Eugene, T, Norfolk State 1969-70 Ferguson, Keith, DE, Ohio State 1981-85 Ferguson, Kevin, TE, Virginia 1987 Ferrante, Orlando, G, So. California 1960-61 Fields, Floyd, S, Arizona State 1991-93 Figaro, Cedric, ILB, Notre Dame 1988-90 Finneran, Gary, DT, Southern California 1960 Fisk, Jason, DT, Stanford 2002-04 Fitzkee, Scott, WR, Penn State 1981-82 FitzPatrick, James, T, So. California 1986-89 Flanagan, Ed, C, Purdue 1975-76 Fletcher, Chris, S, Temple 1970-76 Fletcher, Jamar, CB, Wisconsin 2004-05 Flick, Tom, QB, Washington 1986 Florence, Drayton, CB, Tuskegee 2003-07		
Estes, Don, G, Louisiana State		
Evans, Larry, LB, Mississippi College 1983 Everett, Jim, QB, Purdue 1997 F Faison, Earl, DE, Indiana 1961-66 Farley, Dick, S, Boston University 1968-69 Farr, Miller, CB, Wichita State 1965-66 Farris, John, G, San Diego State 1965-66 Farris, John, G, San Diego State 1965-66 Faucette, Chuck, ILB, Maryland 1987-88 Faulkner, Chris, TE, Florida 1987 Fazlande, Jermaine, RB, Oklahoma 1999-00 Feasel, Greg, T, Abilene Christian 1987 Fellows, Mark, OLB, Montana State 1985-86 Fenner, Lane, WR, Florida State 1968-76 Ferguson, Eugene, T, Norfolk State 1969-70 Ferguson, Howard, RB, No College 1960 Ferguson, Keith, DE, Ohio State 1981-85 Ferguson, Kevin, TE, Virginia 1987 Ferrante, Orlando, G, So. California 1960-61 Fetherston, Jim, LB, California 1966-61 Fetherston, Jim, LB, California 1968-69 Fileds, Floyd, S, Arizona State 1991-93 Fineran, Gary, DT, Southern California 1960 Fisk, Jason, DT, Stanford 2002-04 Fitzkee, Scott, WR, Penn State 1981-82 FitzPatrick, James, T, So. California 1986-89 Flanagan, Ed, C, Purdue 1975-76 Fletcher, Chris, S, Temple 1970-76 Fletcher, Jamar, CB, Wisconsin 2004-05 Fletcher, Terrell, RB, Wisconsin 1995-02 Flick, Tom, QB, Washington 1986 Florence, Drayton, CB, Tuskegee 2003-07		
Fraison, Earl, DE, Indiana		
F Faison, Earl, DE, Indiana		
Faison, Earl, DE, Indiana	Everett, Jim, QB, Purdue	1997
Farley, Dick, S, Boston University 1968-69 Farr, Miller, CB, Wichita State 1965-66 Farris, John, G, San Diego State 1965-66 Farris, John, G, San Diego State 1987-88 Faulkner, Chris, TE, Florida 1985 Fazande, Jermaine, RB, Oklahoma 1999-00 Feasel, Greg, T, Abilene Christian 1987 Fellows, Mark, OLB, Montana State 1968 Ferner, Lane, WR, Florida State 1969-70 Ferguson, Eugene, T, Norfolk State 1960-70 Ferguson, Keith, DE, Ohio State 1981-85 Ferguson, Kevin, TE, Virginia 1980-76 Ferguson, Kevin, TE, Virginia 1960-61 Fertherston, Jim, LB, California 1960-61 Fertherston, Jim, LB, California 1968-69 Fields, Floyd, S, Arizona State 1991-93 Figaro, Cedric, ILB, Notre Dame 1988-90 Finneran, Gary, DT, Stanford 2002-04 Fitzkee, Scott, WR, Penn State 1981-82 Fitzpatrick, James, T, So. California 1986-89 Flanagan, Ed, C, Purdue 1975-76 Fletcher, Chris, S, Temple 1970-76	F	
Farley, Dick, S, Boston University 1968-69 Farr, Miller, CB, Wichita State 1965-66 Farris, John, G, San Diego State 1965-66 Farris, John, G, San Diego State 1987-88 Faulkner, Chris, TE, Florida 1985 Fazande, Jermaine, RB, Oklahoma 1999-00 Feasel, Greg, T, Abilene Christian 1987 Fellows, Mark, OLB, Montana State 1968 Ferner, Lane, WR, Florida State 1969-70 Ferguson, Eugene, T, Norfolk State 1960-70 Ferguson, Keith, DE, Ohio State 1981-85 Ferguson, Kevin, TE, Virginia 1980-76 Ferguson, Kevin, TE, Virginia 1960-61 Fertherston, Jim, LB, California 1960-61 Fertherston, Jim, LB, California 1968-69 Fields, Floyd, S, Arizona State 1991-93 Figaro, Cedric, ILB, Notre Dame 1988-90 Finneran, Gary, DT, Stanford 2002-04 Fitzkee, Scott, WR, Penn State 1981-82 Fitzpatrick, James, T, So. California 1986-89 Flanagan, Ed, C, Purdue 1975-76 Fletcher, Chris, S, Temple 1970-76	Faison, Farl, DF, Indiana	.1961-66
Farr, Miller, CB, Wichita State 1965-66 Farris, John, G, San Diego State 1965-66 Farus, John, G, San Diego State 1985-86 Faucette, Chuck, ILB, Maryland 1985-86 Faucher, Chris, TE, Florida 1995-00 Feasande, Jermaine, RB, Oklahoma 1999-00 Feasel, Greg, T, Abilene Christian 1987-86 Fenner, Lane, WR, Florida State 1985-86 Fernenc, Lane, WR, Florida State 1969-70 Ferguson, Eugene, T, Norfolk State 1960-70 Ferguson, Howard, RB, No College 1960-70 Ferguson, Keith, DE, Ohio State 1981-85 Ferguson, Kevin, TE, Virginia 1986-85 Ferrante, Orlando, G, So. California 1960-61 Fietderston, Jim, LB, California 1968-69 Fields, Floyd, S, Arizona State 1991-93 Figaro, Cedric, ILB, Notre Dame 1988-90 Finnera, Gary, DT, Southern California 1960 Finsek, Jason, DT, Stanford 2002-04 Fitz/Betrick, James, T, So. California 1986-89 Flanagan, Ed, C, Purdue 1975-76 Fletcher, Chris, S, Temple 1970-76 <	Farley, Dick, S. Boston University	1968-69
Farris, John, G, San Diego State 1965-66 Farucette, Chuck, ILB, Maryland 1987-88 Faulkner, Chris, TE, Florida 1987-88 Fazande, Jermaine, RB, Oklahoma 1999-00 Feasel, Greg, T, Abilene Christian 1987 Fellows, Mark, OLB, Montana State 1985-86 Fenner, Lane, WR, Florida State 1968 Ferguson, Eugene, T, Norfolk State 1969-70 Ferguson, Keith, DE, Ohio State 1981-85 Ferguson, Kevin, TE, Virginia 1987-85 Ferrante, Orlando, G, So. California 1960-61 Fetherston, Jim, LB, California 1960-61 Fetherston, Jim, LB, California 1960-61 Fields, Floyd, S, Arizona State 1991-93 Figaro, Cedric, ILB, Notre Dame 1988-90 Finneran, Gary, DT, Southern California 1960 Fisk, Jason, DT, Stanford 2002-04 Fitzkee, Scott, WR, Penn State 1981-82 Filanagan, Ed, C, Purdue 1975-76 Fletcher, Chris, S, Temple 1970-76 Fletcher, Jamar, CB, Wisconsin 2004-05 Fletcher, Terrell, RB, Wisconsin 1995-02		
Faucette, Chuck, ILB, Maryland 1987-88 Faulkner, Chris, TE, Florida 1985 Fazande, Jermaine, RB, Oklahoma 1999-00 Feasel, Greg, T, Abilene Christian 1987 Fellows, Mark, OLB, Montana State 1985-86 Fenner, Lane, WR, Florida State 1968 Ferguson, Eugene, T, Norfolk State 1969-70 Ferguson, Howard, RB, No College 1960 Ferguson, Keith, DE, Ohio State 1981-85 Ferguson, Kevin, TE, Virginia 1987 Ferrante, Orlando, G, So. California 1960-61 Fetherston, Jim, LB, California 1968-69 Fields, Floyd, S, Arizona State 1991-93 Figaro, Cedric, ILB, Notre Dame 1988-90 Finneran, Gary, DT, Southern California 1960-61 Fisk, Jason, DT, Stanford 2002-04 Fisk, Jason, DT, Stanford 1988-89 Fitzkee, Scott, WR, Penn State 1981-82 FitzPatrick, James, T, So. California 1986-89 Flanagan, Ed, C, Purdue 1975-76 Fletcher, Chris, S, Temple 1970-76 Fletcher, Jamar, CB, Wisconsin 2004-05 Fletcher, Terrell, RB, Wisconsin 1985-07 Fletcher, Terrell, RB, Wisconsin 1986-89 Florence, Drayton, CB, Tuskegee 2003-07		
Faulkner, Chris, TE, Florida .1985 Fazande, Jermaine, RB, Oklahoma .1999-00 Feasel, Greg, T, Abilene Christian .1987-8 Fellows, Mark, OLB, Montana State .1985-86 Fenner, Lane, WR, Florida State .1968-70 Ferguson, Eugene, T, Norfolk State .1969-70 Ferguson, Howard, RB, No College .1960 Ferguson, Keith, DE, Ohio State .1981-85 Ferguson, Kevin, TE, Virginia .1960-61 Ferrante, Orlando, G, So. California .1960-61 Fertherston, Jim, LB, California .1968-69 Fields, Floyd, S, Arizona State .1991-93 Figaro, Cedric, ILB, Notre Dame .1988-90 Finneran, Gary, DT, Southern California .1960-20-20 Fitzkee, Scott, WR, Penn State .1981-82 FitzPatrick, James, T, So. California .1986-89 Flanagan, Ed, C, Purdue .1975-76 Fletcher, Chris, S, Temple .1970-76 Fletcher, Jamar, CB, Wisconsin .2004-05 Flick, Tom, QB, Washington .1986-80 Florence, Drayton, CB, Tuskegee .2003-07		
Fazande, Jermaine, RB, Oklahoma		
Feasel, Greg, T, Abilene Christian		
Fellows, Mark, OLB, Montana State		
Fenner, Lane, WR, Florida State		
Ferguson, Eugene, T, Norfolk State 1969-70 Ferguson, Howard, RB, No College 1960 Ferguson, Keith, DE, Ohio State 1981-85 Ferguson, Keith, DE, Ohio State 1981-85 Ferguson, Kevin, TE, Virginia 1987 Ferrante, Orlando, G, So. California 1960-61 Fetherston, Jim, LB, California 1968-69 Fields, Floyd, S, Arizona State 1991-93 Figaro, Cedric, ILB, Notre Dame 1988-90 Finneran, Gary, DT, Southern California 1960-61 Fisk, Jason, DT, Stanford 2002-04 Fitzkee, Scott, WR, Penn State 1981-82 FitzPatrick, James, T, So. California 1986-89 Flanagan, Ed, C, Purdue 1975-76 Fletcher, Chris, S, Temple 1970-76 Fletcher, Jamar, CB, Wisconsin 2004-05 Fletcher, Terrell, RB, Wisconsin 2095-02 Flitck, Tom, QB, Washington 1986 Florence, Drayton, CB, Tuskegee 2003-07		
Ferguson, Howard, RB, No College 1960 Ferguson, Keith, DE, Ohio State 1981-85 Ferguson, Kevin, TE, Virginia 1987 Ferrante, Orlando, G, So. California 1960-61 Fetherston, Jim, LB, California 1966-69 Fields, Floyd, S, Arizona State 1991-93 Figaro, Cedric, ILB, Notre Dame 1988-90 Finneran, Gary, DT, Southern California 1960-61 Fisk, Jason, DT, Stanford 2002-04 Fitzkee, Scott, WR, Penn State 1981-82 FitzPatrick, James, T, So. California 1986-89 Flanagan, Ed, C, Purdue 1975-76 Fletcher, Chris, S, Temple 1970-76 Fletcher, Jamar, CB, Wisconsin 2004-05 Fletcher, Terrell, RB, Wisconsin 1995-02 Flick, Tom, QB, Washington 1986 Florence, Drayton, CB, Tuskegee 2003-07		
Ferguson, Keith, DE, Ohio State 1981-85 Ferguson, Kevin, TE, Virginia 1987 Ferrante, Orlando, G, So. California 1960-61 Fetherston, Jim, LB, California 1968-69 Fields, Floyd, S, Arizona State 1991-93 Figaro, Cedric, ILB, Notre Dame 1988-90 Finneran, Gary, DT, Southern California 1960 Fisk, Jason, DT, Stanford 2002-04 Fitzkee, Scott, WR, Penn State 1981-82 FitzPatrick, James, T, So. California 1986-89 Flanagan, Ed, C, Purdue 1975-76 Fletcher, Chris, S, Temple 1970-76 Fletcher, Jamar, CB, Wisconsin 2004-05 Fletcher, Terrell, RB, Wisconsin 1986-02 Flick, Tom, QB, Washington 1986 Florence, Drayton, CB, Tuskegee 2003-07	Forguson, Laward DD No College	1060
Ferguson, Kevin, TE, Virginia		
Ferrante, Orlando, G, So. California		
Fetherston, Jim, LB, California		
Fields, Floyd, S, Arizona State	Ferfante, Onando, G, So. California	1960-61
Figaro, Cedric, ILB, Notre Dame		
Finneran, Gary, DT, Southern California .1960 Fisk, Jason, DT, Stanford .2002-04 Fitzkee, Scott, WR, Penn State .1981-82 FitzPatrick, James, T, So. California .1986-89 Flanagan, Ed, C, Purdue .1975-76 Fletcher, Chris, S, Temple .1970-76 Fletcher, Jamar, CB, Wisconsin .2004-05 Fletcher, Terrell, RB, Wisconsin .1995-02 Flick, Tom, QB, Washington .1986 Florence, Drayton, CB, Tuskegee .2003-07		
Fisk, Jason, DT, Stanford .2002-04 Fitzkee, Scott, WR, Penn State .1981-82 FitzPatrick, James, T, So. California .1986-89 Flanagan, Ed, Cr, Cyurdue .1975-76 Fletcher, Chris, S, Temple .1970-76 Fletcher, Jamar, CB, Wisconsin .2004-05 Fletcher, Terrell, RB, Wisconsin .1995-02 Flick, Tom, QB, Washington .1986 Florence, Drayton, CB, Tuskegee .2003-07		
Fitzkee, Scott, WR, Penn State		
FitzPatrick, James, T, So. California		
Flanagan, Ed, C, Purdue		
Fletcher, Chris, S, Temple		
Fletcher, Jamar, CB, Wisconsin		
Fletcher, Terrell, RB, Wisconsin		
Flick, Tom, QB, Washington		
Florence, Drayton, CB, Tuskegee2003-07		
Florence, Drayton, CB, Tuskegee2003-07		
Flowers, Charlie, RB, Mississippi 1960-61	Florence, Drayton, CB, Tuskegee	2003-07
	Flowers, Charlie, RB, Mississippi	.1960-61

Continued next page

	All-Time Alphabetical Roster, cont.	
	Flutie, Doug, QB, Boston College	
	Foley, Steve, LB, NE Louisiana	
	Fontenot, Al, DE, Baylor	.1999-01
	Ford, Fred, RB, Cal Poly-SLO	
	Forsberg, Fred, LB, Washington Fortin, Roman, OL, San Diego State	
	Fortune, Hosea, WR, Rice	
	Foster, Gene, RB, Arizona State	.1965-70
	Fouts, Dan, QB, Oregon	
	Fox, Vernon, SS, Fresno State	
	Frank, Donald, CB, Winston-Salem St	
	Franklin, Aubrayo, DT, Tennessee Frazier, Wayne, C, Auburn	
ı	Frazier, Willie, TE, Arkansas-Pine Bluff	
ì	Freitas, Jesse, QB, San Diego State	
	Friesz, John, QB, Idaho	
ı	Fuller, James, S, Portland State	
ı	Fuller, Joe, CB, Northern Iowa	
	Fuller, Mike, S, Auburn Fuller, William, DE, North Carolina	
ı	G	
ı	Gachkar, Andrew, LB, Missouri	.2011-12
ı	Gaffney, Jeff, K, Virginia	1991-97
ı	Gaiter, Tony, WR-KR, Miami, Fla	1998
ı	Gaither, Jared, T, Maryland	
ı	Gamble, Darryl, LB, Georgia	
ı	Gannon, Chris, TE, SW Louisiana	
ı	Garay, Antonio, DT, Boston College	
	Gardner, Carwell, FB, Louisville	
i	Garner, Bob, CB, Fresno State	
ı	Garnett, Scott, NT, Washingon	1985
ı	Garrett, Mike, RB, Southern California Garrison, Gary, SE, San Diego State	.1970-73
ı	Gates, Antonio, TE, Kent State	
ı	Gatson, Greg, CB, Arkansas	2012
ı	Gayla Shaup SS Objo State	
	Gayle, Shaun, SS, Ohio State	
	Gbaja-Biamila, Akbar, LB, San Diego State	e2006
	Gerela, Roy, K, New Mexico	
	Gersbach, Carl, LB, West Chester Gibson, Claude, CB, No. Carolina St	
	Gibson, Dennis, LB, Iowa State	.1994-95
	Gilbert, Gale, QB, California	
	Gillett, Fred, LB, Cal State-Los Angeles	
	Gillette, Walker, WR, Richmond	.1970-71
	Gilliam, Dondre, WR, Millersville, Pa Gissinger, Andrew, T, Syracuse	.2002-03
	Glenn, Vencie, FS, Indiana State	.1986-90
	Glick, Gary, S, Colorado State	1963
	Gob, Art, LB, Pittsburgh	
	Goeas, Leo, T, Hawaii	
	Goebel, Joe, C, UCLA	1987
	Goff, Mike, G, Iowa	.2004-08
	Gofourth, Derrel, G, Oklahoma St	.1983-84
	Gogan, Kevin, G, Washington	2000
	Good, Tom, LB, Marshall	
	Goode, Don, LB, Kansas	.2010-12
	Goodspeed, Joey, FB, Notre Dame	2002
	Gordon, Cletis, CB, Jackson State	
	Gordon, Darrien, CB, Stanford Gordon, Dick, WR, Michigan State	
	Gordon, Dwayne, LB, New Hampshire	
	Gordon, Ira, T, Kansas State	.1970-75
	Gouveia, Kurt, LB, Brigham Young Graham, DeMingo, G, Hofstra	
	Graham, Jeff, WR, Ohio State	.1999-01
	Graham, Kenny, S, Washington St	.1964-69
	Graham, Tom, LB, Oregon	
	Grant, Wes, DE, UCLA	
	Grayson, David Jr., LB, Fresno State	1991
	Green, Ladarius, TE, Louisiana-Lafayette Green, Mike, LB, Oklahoma State	
	Green, Tyronne, G, Auburn	.2009-12
	Greene, Ken, S, Washington State	.1983-84

Greene, Tom, QB, Holy Cross	1961
Gregor, Bob, S, Washington State	
Gregory, Steve, CB, Syracuse	
Grennan, Keith, DE, Eastern Washington	
Griffin, Jim, DT, Grambling	
Griggs, David, OLB, Virginia	
Gross, George, DT, Auburn	
Grossman, Burt, DE, Pittsburgh	
Gruneisen, Sam, C, Villanova.	.1962-72
Guendling, Mike, OLB, Northwestern	
Guthrie, Keith, NT, Texas A&M	
Guyton, Gary, LB, Georgia Tech	2012
н	
Hadl, John, QB, Kansas	1967-77
Hadnot, Rex, G, Houston	
Hagood, Rickey, NT, South Carolina	
Hall, Courtney, C, Rice	
Hall, Delton, S, Clemson	
Hallen, Bob, G, Kent State	
Hamilton, Michael, LB, No. Carolina A&T	
Hand, Norman, DT, Mississippi	
Hand, Omari, DE, Tennessee	
Harbaugh, Jim, QB, Michigan	.1999-00
Hardaway, Milton, T, Oklahoma State	1978
Harden, Čedric, DE, Florida A&M	1999
Hardison, Dee, DE, North Carolina	
Hardwick, Nick, C, Purdue	
Hardy, Kevin, DT, Notre Dame	
Harmon, Ronnie, RB, Iowa	
Harper, Dwayne, CB, So. Carolina St	
Harrington, LaRue, RB, Norfolk State	
Harris, Dick, CB, McNeese State	
Harris, Derrick, FB, Miami, Fla	
Harris, James, QB, Grambling	.19//-81
Harris, Marques, LB, Southern Utah	.2005-09
Harris, Michael, T, UCLA	
Harris, Tommie, DE, Oklahoma	2011
Harris, Walter, S, Stanford	1987
Harrison, Lloyd, CB, No. Carolina St	2001
Harrison, Rodney, S, Western Illinois	
Hart, Clinton, S, Central Florida CC	
Hartley, Frank, TE, Illinois	
Harvey, Richard, LB, Tulane	
Haskins, Jon, LB, Stanford	
Haslam, Kevin, T, Rutgers	
Hatcher, Armon, S, Oregon State	
Hawkins, Andy, OLB, Texas A&I	
Hayden, Aaron, RB, Tennessee	
Hayes, Luther, SE, Southern California .	
Hayes, Tom, CB, San Diego State	
Heiden, Steve, TE, So. Dakota St	
Henderson, Reuben, CB, San Diego St	.1983-84
Henderson, Wyatt, CB, Fresno State	1981
Hendrickson, Steve, HB-LB, California	.1990-94
Hendrix, David, S, Georgia Tech	.1995-97
Hendy, John, CB, Long Beach State	
Henning, Dan, QB, William & Mary	
Herrmann, Mark, QB, Purdue	
Herron, David, LB, Michigan State	
Hester, Jacob, RB-FB, Louisiana State	
Hill, Eric, LB, Louisiana State	
Hill, Jim, S, Texas A&I	
Hinkle, George, DT, Arizona	
Hoey, George, CB, Michigan	
Holecek, John, LB, Illinois	
Holiday, Ron, WR, Pittsburgh	
Holland, Jamie, WR, Ohio State	.1987-89
Holmes, Robert, RB, Southern, La	1973
Holohan, Pete, TE, Notre Dame	.1981-87
Holt, Harry, TE, Arizona	
Holt, James, LB, Kansas	
Hoopes, Mitch, P, Arizona	.2009-10
Hoppes, Darrell, CB, Southern California	.2009-10
	.2009-10 1976
	.2009-10 1976 1987
Horn, Bob, MLB, Oregon State	.2009-10 1976 1987 .1976-81
Horn, Bob, MLB, Oregon State Horn, Don, QB, San Diego State	.2009-10 1976 1987 .1976-81 1974
Horn, Bob, MLB, Oregon State	.2009-10 1976 1987 .1976-81 1974 .1964-65
Horn, Bob, MLB, Oregon State	.2009-10 1976 1987 .1976-81 1974 .1964-65 .2002-03
Horn, Bob, MLB, Oregon State	.2009-10 1976 1987 .1976-81 1974 .1964-65 .2002-03 1997
Horn, Bob, MLB, Oregon State	.2009-10 1976 1987 .1976-81 1974 .1964-65 .2002-03 1997 .1967-74
Horn, Bob, MLB, Oregon State	.2009-10 1976 1987 .1976-81 1974 .1964-65 .2002-03 1997 .1967-74 1989
Horn, Bob, MLB, Oregon State	.2009-10 1976 1987 .1976-81 1974 .1964-65 .2002-03 1997 .1967-74 1989
Horn, Bob, MLB, Oregon State	.2009-10 1976 1987 .1976-81 1974 .1964-65 .2002-03 1997 .1967-74 1989 .1967-70 .1961-62
Horn, Bob, MLB, Oregon State	.2009-10 1976 1987 .1976-81 1974 .1964-65 .2002-03 1997 .1967-74 1989 .1967-70 .1961-62
Horn, Bob, MLB, Oregon State Horn, Don, QB, San Diego State Horton, Bob, LB, Boston University House, Kevin, CB, South Carolina Houston, Bobby, LB, No. Carolina St. Howard, Bob, CB, San Diego State Howard, Joey, T, Tennessee Hubbert, Brad, RB, Arizona Hudson, Bill, DT, Clemson Hudson, Mike, S, Oklahoma State Hudson, Richard, T, Memphis	.2009-10 1976 1987 .1976-81 1974 .1964-65 .2002-03 1997 .1967-74 1989 .1967-62 1987 1987 1962
Horn, Bob, MLB, Oregon State	.2009-10 1976 1987 .1976-81 1974 .1964-65 .2002-03 1997 .1967-74 1989 .1967-62 1987 1987 1962

		DIA GUIDI
61	Humiston, Mike, ILB, Weber State	
84	Humphrey, Deon, LB, Florida St	
11 08	Humphries, Stan, QB, NE Louisiana Hunter, Daniel, CB, Henderson St	
67	Hutcherson, Ken, LB, Livingston, Ala	
94	_	
67	I-J Ilesic, Hank, P, No College	1000
93	Ingram, Melvin, LB, South Carolina	
72	Jackson, Bernard, CB, Washington St	
85	Jackson, Bob, FB, New Mexico St	
84 12	Jackson, Earnest, RB, Texas A&M	1983-84
12	Jackson, Greg, S, Louisiana State	
77	Jackson, Jeff, LB, Auburn	
72 12	Jackson, John, OL, Eastern Kentucky Jackson, Vincent, WR, No. Colorado	
84	Jacox, Kendyl, OL, Kansas State	
96	Jacquet, Nate, WR-PR, San Diego St	
92	James, Lionel, RB-KR, Auburn	
05	James, Toran, LB, No. Carolina A&T	
99	Jammer, Quentin, CB, Texas	
99 no	Jefferson, John, WR, Arizona St	
03 00	Jefferson, Shawn, WR, Central Florida Jeffrey, Neal, QB, Baylor	
78	Jenkins, DeRon, CB, Tennessee	
99	Jenkins, Keyvan, RB, Nevada-Las Vegas	
87	Jenkins, Ronney, RB-KR, No. Arizona	2000-02
12	Jodat, Jim, RB, Carthage, Wis	
72	Johnson, AJ, CB, SW Texas State	
95 98	Johnson, Gary, DT, Grambling Johnson, James, LB, San Diego State	
80	Johnson, Jarret, LB, Alabama	
65	Johnson, Leon, RB, North Carolina	
01	Johnson, Pete, FB, Ohio State	
81	Johnson, Raylee, DE, Arkansas1993-	
09	Johnson, Travis, DT, Florida State	
12	Johnson, Trumaine, WR, Grambling	
11 87	Joiner, Charlie, WR, Grambling Jonassen, Eric, T, Bloomsburg, Pa	
01	Jones, Anthony, TE, Wichita State	
02	Jones, Charlie, WR, Fresno State	
09	Jones, Clint, RB, Michigan State	
98	Jones, Curtis, G, Missouri	
00	Jones, Freddie, TE, North Carolina	
98 12	Jones, Deacon DE, So. Carolina St Jones, Harris, G, Johnson C. Smith	
00	Jones, Leroy, DE, Norfolk State	
87	Jones, Ray, CB, Southern, La	
96	Jones, Reggie, WR, Louisiana State	
61	Jordan, Leander, T, Indiana, Pa	
76	Jue, Bhawoh, FS, Penn State	2005-06
01 84	K	
81	Kaeding, Nate, K, Iowa	
94	Karas, Emil, LB, Dayton	
97	Kay, Bill, CB, Purdue	
85	Keckin, Val, QB, Southern Mississippi	
66	Kelcher, Louie, DT, So. Methodist	
87	Kelley, Mike, QB, Georgia Tech	
10 11	Kemp, Jack, QB, Occidental	.1960-62
99	Kempinski, Charles, G, Mississippi	
71	Keys, Tyrone, DE, Mississippi State Kidd, John, P, Northwestern	
91	Kiel, Terrence, S, Texas A&M	
74	Kinderman, Keith, RB, Florida State	
01	Kindig, Howard, DE, Cal State-LA	
73 89	King, David, CB, Auburn	
73	King, Linden, LB, Colorado State	
87	Kirk, Randy, LB, San Diego State 19	
87	Kirner, Gary, T, Southern California Klein, Bob, TE, Southern California	
10	Klotz, Jack, DT, Penn Military	
76	Kocourek, Dave, TE, Wisconsin	
87 01	Kompara, John, DT, South Carolina	
81 74	Kowalski, Gary, T, Boston College	
65	Kramer, Erik, QB, No. Carolina St	
03	Krause, Ryan, TE, Nebraska-Omaha	2004-05
97	L	
74	LaBoy, Travis, LB, Hawaii	
89	Lachey, Jim, T, Ohio State	
70 62	Ladd, Ernie, DT, Grambling	
62 87	Laird, Bruce, S, American Intl. (Mass.)	
62	Lane, Bob, LB, Baylor	
69	Lang, Brandon, LB, Troy	2010
11	Laraba, Bob, QB-LB, Texas Western	.1960-61

N 2013 MEDIA GUIDE

Laslavic, Jim, MLB, Penn State 1978, 80-81	McMichael, Randy, TE, Georgia2010-12	0
Lassiter, Kwamie, S, Kansas	McNeil, Charlie, CB, Compton JC	O'Bard, Ron, CB, Brigham Young
Latsko, Billy, FB, Florida2010	McNeil, Ryan, CB, Miami, Fla	Oben, Roman, T, Louisville2004-07
Latzke, Paul, C, Pacific	McNeill, Marcus, T, Auburn2006-11	Obiozor, Cyril, LB, Texas A&M
Laufenberg, Babe, QB, Indiana	McPherson, Miles, S, New Haven 1982-85	Okanlawon, Tony, CB, Maryland2003
Layne, George, FB, Texas Christian	Meachem, Robert, WR, Tennessee2012	Olander, Cliff, QB, New Mexico St 1977-79
Lazetich, Pete, LB, Stanford	Means, Natrone, RB, No. Carolina1993-95, 98-99	Olivea, Shane, T, Ohio State2004-07
Leaf, Ryan, QB, Washington State 1998-00	Merriman, Shawne, LB, Maryland2005-10	Oliver, Jimmy, WR, Texas Christian
Leber, Ben, LB, Kansas State2002-05	Mendez, Mario, WR, San Diego State1964	
Lee, John, DT, Nebraska	Mercer, Mike, K, Northern Arizona	Oliver, Paul, S, Georgia
		Olshansky, Igor, DE, Oregon
Lee, Lloyd, S, Dartmouth	Metcalf, Eric, WR-KR, Texas	O'Neal, Leslie, DE, Oklahoma St 1986, 1988-95 Orlando, Bo, FS, West Virginia
Lee, Mike, LB, Nevada-Las Vegas	Mialik, Larry, TE, Wisconsin	
Lee, Shawn, DT, North Alabama	Micho, Bob, TE, Texas	Orr, Terry, HB, Texas
Lekkerkerker, Cory, T, California-Davis	Mickell, Darren, DE, Florida	Osby, Vince, LB, Illinois
Lenkaitis, Bill, G, Penn State	Mickles, Joe, RB, Mississippi	Osgood, Kassim, WR, San Diego St 2003-09
Leonard, Jim, G, Santa Clara	Middleton, Frank, RB, Florida A&M	Owens, Artie, WR, West Virginia
Leverette, Otis, DE, AlaBirmingham	Middleton, Rick, LB, Ohio State1976-78	Owens, Joe, DE, Alcorn A&M
LeVias, Jerry, WR, So. Methodist	Middleton, Ron, TE, Auburn	Owens, Terry, T, Jacksonville St., Ala 1966-75
Lewis, Darryll, CB, Arizona	Mikolajewski, Pete, QB, Kent State	P
Lewis, David, LB, Southern California1982	Milburn, Glyn, RB, Stanford	Page, Solomon, T, West Virginia2003
Lewis, Nate, WR, Oregon Tech	Milinichik, Joe, G, No. Carolina St	Park, Ernest, G, McMurry, Tex
Lewis, Terry, CB, Michigan State	Milks, Jack, LB, San Diego State	Parker, Andy, TE, Utah
Lilly, Sam, CB, Georgia Tech	Miller, Anthony, WR, Tennessee	Parker, Eric, WR, Tennessee2002-06
Lincoln, Keith, RB, Washington St1961-66, 68	Miller, Brett, T, Iowa	Parker, Vaughn, T, UCLA
Little, Larry, G, Bethune-Cookman 1967-68	Miller, Doug, LB, So. Dakota St	Parks, Billy, WR, Long Beach State
Liuget, Corey, DE, Illinois2011-12	Miller, Les, DE, Fort Hays St1987-90, 94	Parrella, John, DT, Nebraska1994-01
Loewen, Chuck, G-T, So. Dakota St 1980-82, 84	Miller, Pat, LB, Florida	Parris, Gary, TE, Florida State
London, Mike, LB, Wisconsin	Miller, Paul, DT, Louisiana State	Partee, Dennis K, So. Methodist 1968-75
Longley, Clint, QB, Abilene Christian1976	Milligan, Hanik, S, Houston	Partridge, Rick, P, Utah
Lott, Andre, S, Tennessee	Mills, Jeff, LB, Nebraska	Patten, Joel, T, Duke
Loudd, Rommie, LB, UCLA	Mills, Jim, G-T, Idaho1996-97	Patterson, Elvis, CB, Kansas
Lowe, Paul, RB, Oregon State1960-68	Mims, Chris, DE, Tennessee 1992-96, 98-99	Pattillo, Darrell, CB-S, Long Beach St 1983
Lowe, Woodrow, LB, Alabama1976-86	Mitchell, Ed, G, Southern, La	Peelle, Justin, TE, Oregon
Luther, Ed, QB, San Jose State	Mitchell, Lydell, RB, Penn State1978-79	Pegram, Erric, RB, North Texas
Lynch, Corey, S, Appalachian State2012	Mitchell, Shannon, TE, Georgia1994-97	Penn, Chris, WR, Tulsa
Lyle, Keith, FS, Virginia2002	Mitinger, Bob, LB, Penn State1963-66, 68	Perretta, Ralph, G, Purdue
Lyles, Lester, SS, Virginia1989-90	Mix, Ron, T, Southern California 1960-69	Perry, Jason, S, No. Carolina St
M	Moffett, Tim, WR, Mississippi1987	Perry, Scott, CB, Williams, Mass
Macek, Don, C, Boston College	Mohring, Michael, DT, Pittsburgh 1997-01	Peters, Volney, DT, Southern California 1960
Mack, Cedric, CB, Baylor	Mojsiejenko, Ralf, P-K, Michigan St 1985-88	Petrich, Bob, DE, W. Texas State1963-66
Mackey, John, TE, Syracuse	Molden, Alex, CB, Oregon2001-02	Pettitt, Duane, DE, San Diego State
	Molk, David, C, Michigan2012	
MacKinnon, Jacque, TE, Colgate1961-69 Maquire, Paul, LB-K, Citadel1960-63	Moll, Tony, G-T, Nevada2011	Philcox, Todd, QB, Syracuse
Mahalic, Drew, LB, Notre Dame	Montgomery, Mike, RB, Kansas State 1971	Phillips, Joe, DE, So. Methodist
Malone, Mark, QB, Arizona State	Montreuil, Mark, CB, Concordia, Quebec .1995-97	Phillips, Shaun, LB, Purdue
Manumaleuna, Brandon, TE, Arizona2006-09	Mooney, Mike, T, Georgia Tech	Pinnock, Andrew, FB, So. Carolina
Markovich, Mark, C, Penn State1975	Moore, Brandon, LB, Oklahoma2010	Pippens, Jerrell, S, Nebraska2004-05
	Moore, Fred, DT, Memphis1964-66	
Marsh, Frank, CB, Oregon State	Moore, Mack, DE, Texas A&M	Plummer, Gary, ILB, California
Martin, David, CB, Villanova	Moreno, Moses, QB, Colorado St 1999-00	Plunkett, Sherman, T, MdEast. Shore1961-62
Martin, Larry, DT, San Diego State	Moreno, Zeke, LB, So. California2001-04	Polk, Carlos, LB, Nebraska
Martin, Tony, WR, Mesa, Colo	Morris, Mercury, RB, West Texas St	Pollard, Robert, DE, Texas Christian2004
Martin, Vaughn, DE, Western Ontario 2009-12	Morris, Wayne, RB, So. Methodist	Pope, Marquez, DB, Fresno State
Marve, Eugene, LB, Saginaw Valley St 1992	Moss, Roland, TE, Toledo	Post, Dick, RB, Houston
Mathews, Ryan, RB, Fresno State2010-12	Moten, Eric, G-T, Michigan St 1991-93, 95-96	Powell, Jeff, RB, Tennessee
	Mouton, Jonas, LB, Michigan2012	
Mathison, Bruce, QB, Nebraska 1983-84, 86	Mruczkowski, Scott, C, Bowling Green 2005-11	Preston, Ray, LB, Syracuse
Matsos, Archie, LB, Michigan State1966 Matthews, Bo, RB, Colorado1974-79	Muhammad, Calvin, WR, Texas Southern 1987	Price, Marcus, T, Louisiana State1997-98
Mattos, Grant, WR, Southern California	Muncie, Chuck, RB, California	Price, Shawn, DT, Pacific
Mauck, Carl, C, Southern Illinois1971-74	Munson, Bill, QB, Utah State	Pringley, Mike, DE, North Carolina2000
May, Deems, TE, North Carolina	Murphy, Kevin, LB, Oklahoma1992	Print, Bob, LB, Dayton
May, Mark, G-T, Pittsburgh	Myrtle, Chip, LB, Maryland	Prokop, Joe, P, Cal Poly-Pomona
Mays, Jerry, RB, Georgia Tech	N	Protz, Jack, LB, Syracuse
McCall, Ron, LB, Weber State1967-68	Naanee, Legedu, TE-WR, Boise St2007-10	Pupunu, Alfred, TE-HB, Weber St 1992-97, 99
McCardell, Keenan, WR, Nevada-LV 2004-06	Ndukwe, Ikechuku, G-T, Northwestern2011	Tapana, Amea, TE HB, Weber St1992 97, 99
McClain, Le'Ron, FB, Alabama2012	Neal, Lorenzo, FB, Fresno State2003-07	Q-R
McClard, Bill, K, Arkansas	Neill, Ryan, LS, Rutgers2010	Queen, Jeff, RB, Morgan State
McClendon, Skip, DE, Arizona State	Nelson, Darrin, RB, Stanford	Raab, Marc, LS, Southern California 1998
McCoy, Lloyd, G, San Diego State	Nelson, Derrie, LB, Nebraska	Rachal, Latario, WR, Fresno State1997-98
McConkey, Phil, WR-PR, Navy	Nelson, Kyle, LS, New Mexico State	Ray, Eddie, RB, Louisiana State
McCrary, Fred, FB, Mississippi State 1999-02	Nelson, Reginald, G-T, McNeese St	Raymer, Cory, C, Wisconsin
		Rayner, Dave, K, Michigan State
McCray, Gregg, TE, Clark, Ga	Nery, Ron, DE, Kansas State1960-62 Neuheisel, Rick, QB, UCLA1987	Redden, Barry, RB, Richmond1987-88
McCree, Marlon, S, Kentucky2006-07 McDonald Dwight WR San Diego St. 1975-78	, , ,	Redman, Rick, LB, Washington 1965-73
McDonald, Dwight, WR, San Diego St 1975-78	Newberry, Jeremy, C, California	Reed, Robert, WR, Lambuth1999
McDougall, Gerry, RB, UCLA1962-64, 68 McEwen, Craig, HB, Utah1989-91	Newell, Steve, WR, Long Beach St	Reese, Don, DE, Jackson State
9	Nix, Doyle, CB, Southern Methodist	Reeves, John, LB, Purdue
McGan Ruford, RR. Mississippi 1984-86	Norman, Dennis, C, Princeton	Reeves, Walter, TE, Auburn
McGee, Buford, RB, Mississippi1984-86	Norman, Josh, TE, Oklahoma2002-03 Norman, Pettis, TE, Johnson C. Smith1971-73	Rentz, Larry, CB, Florida
McGee, Carl, LB, Duke		Reveiz, Fuad, K, Tennessee
McGee, Willie, CB, Alcorn A&M	Norris, Trusse, WR, UCLA	Reyes, Kendall, DE, Connecticut2012
McIntosh, Damion, T, Kansas State 2000-03	Norton, Don, WR, Iowa	Ricardo, Benny, K, San Diego State1984
McKenzie, Raleigh, OL, Tennessee	Novak, Nick, K, Maryland	Rice, Andy, DT, Texas Southern
McKinney, Brandon, DT, Michigan St 2006-07	Nowak, Gary, T, Michigan State	Rice, Floyd, LB, Alcorn A&M1973-75
McKnight, Dennis, G-C, Drake	Nwagbuo, Ogemdi, DE, Michigan State2009-11	Richard, Stanley, FS, Texas
McMahon, Jim, QB, Brigham Young		Richards, David, T, UCLA1988-92

All-Time Alphabetical Roster, cont.	
Richey, Wade, K, Louisiana State	
Ricks, Mikhael, WR, Stephen F. Austin	
Ridge, Houston, DT, San Diego State	.1966-69
Rivers, Philip, QB, No. Carolina State	
Roberson, Bo, WR, Cornell	1961
Roberts, George, P, Virginia Tech Robinson, Derreck, DE, Iowa	
Robinson, Fred, DE, Miami, Fla.	
Robinson, Gerald, DE, Auburn	
Robinson, Jerry, WR, Grambling	
Roche, Brian, TE, San Jose State	
Rockford, Jim, CB, Oklahoma	
Rodenhauser, Mark, C, Illinois St	
Rodgers, Johnny, WR-RB, Nebraska Rogers, Don, C, South Carolina	
Rogers, Mel, LB, Florida A&M19	
Rogers, Sam, LB, Colorado	
Rolling, Henry, LB, Nevada	.1990-92
Rome, Tag, WR, NE Louisiana	
Romes, Charles, CB, No. Carolina Central	
Rosado, Dan, G, Northern Illinois Rosario, Dante, TE, Oregon	
Ross, Kevin, S, Temple	
Ross, Micah, WR, Jacksonville	
Rossovich, Tim, LB, So. California	
Rote, Tobin, QB, Rice	.1963-64
Roundtree, Raleigh, T, So. Carolina St	
Rouse, Curtis, G, TennChattanooga	
Rowe, Dave, DT, Penn State	
Ruff, Orlando, LB, Furman	
Runyan, Jon, T, Michigan	
Rush, Bob, C, Memphis	
Rusk, Reggie, S, Kentucky	.1999-00
Russell, Booker, RB, SW Texas State	
Russell, Leonard, RB, Arizona State	1996
S	
Salave'a, Joe, DT, Arizona	
Salisbury, Sean, QB, Southern California Salter, Bryant, S, Pittsburgh	1996
Samuels, Chris, RB, Texas	
Sanchez, Davis, CB, Oregon	
Sanders, Bob, S, Iowa	
Sapp, Patrick, LB, Clemson	.1996-97
Sartin, Dan, C, Mississippi	
Sasa, Don, DT, Washington State	
Savage, Tony, NT, Washington St	
Scafe, Damik, DE, Boston College	
Scales, Dwight, WR, Grambling	
Scarber, Sam, RB, New Mexico	
Scarpitto, Bob, DB, Notre Dame	1961
Schleicher, Maury, DE, Penn State	
Schmedding, Jim, G, Weber State Schilling, Stephen, T, Michigan	
Schmidt, Henry, DT, So. California	
Schwedes, Scott, WR, Syracuse	
Scifres, Mike, P, Western Illinois	.2003-12
Scott, DeQuincy, DT, So. Mississippi	
Scott, lan, DT, Florida	
Scott, Kevin, RB, Stanford Seale, Sam, CB, Western St., Colo	
Searcey, Bill, G, Alabama	
Sears, Jim, S, Southern California	
Seau, Junior, LB, Southern California	
Seay, Mark, WR, Long Beach State	
Selawski, Gene, T, Purdue	
Selmon, Dewey, MLB, Oklahoma	
Shaw, Bobby, WR, California	
Shaw, Terrance, CB, Stephen F. Austin	
Shea, Pat, G, Southern California	
Shelton, Anthony, CB, Tennessee St	
Shelton, L.J., T, Eastern Michigan	2008
Shields, Billy, T, Georgia Tech	
Sienkiewicz, Troy, G, New Mexico St	
Sievers, Eric, TE, Maryland	
Simien, Tracy, LB, Texas Christian	
Simmons, King, S, Texas Tech	
Simmons, Tony, DE, Tennessee 19	985, 1987
Simpson, Antoine, DT, Houston	
Sims, Wes, G, Oklahoma	
Singleton, Ron, T, Grambling	19/6

Richey, Wade, K, Louisiana State	.2001-02	Slaughter, Webster, WR, San Diego St.	1998
Ricks, Mikhael, WR, Stephen F. Austin		Slovacek, Emil, T, Stephen F. Austin	1987
Ridge, Houston, DT, San Diego State	.1966-69	Smith, Billy Ray, LB, Arkansas	1983-92
Rivers, Philip, QB, No. Carolina State	.2004-12	Smith, Charlie, RB, Utah State	1975
Roberson, Bo, WR, Cornell	1961	Smith, Dave, RB, Utah	1970
Roberts, George, P, Virginia Tech	1981	Smith, Derek, LB, Arizona State	2008
Robinson, Derreck, DE, Iowa		Smith, Elliot, CB, Alcorn State	
Robinson, Fred, DE, Miami, Fla		Smith, Johnny Ray, CB, Lamar	
Robinson, Gerald, DE, Auburn		Smith, Lucious, CB, Cal State-Fullerton	
Robinson, Jerry, WR, Grambling		Smith, Neil, DE, Nebraska	
Roche, Brian, TE, San Jose State		Smith, Ron, S, Wisconsin	
Rockford, Jim, CB, Oklahoma		Smith, Ron, WR, San Diego State	
Rodenhauser, Mark, C, Illinois St		Smith, Russ, RB, Miami, Fla	
Rodgers, Johnny, WR-RB, Nebraska		Smith, Sherman, RB, Miami, Ohio	
Rogers, Don, C, South Carolina		Smoot, Ray, G, Louisiana State	
Rogers, Mel, LB, Florida A&M19		Snipes, Angelo, OLB, West Georgia	
Rogers, Sam, LB, Colorado	2001	Snowden, Cal, DE, Indiana	1972-73
Rolling, Henry, LB, Nevada	.1990-92	Speights, Dick, WR, Wyoming	1968
Rome, Tag, WR, NE Louisiana	1987	Spencer, Jimmy, CB, Florida	1998-99
Romes, Charles, CB, No. Carolina Central	1987	Spencer, Tim, RB, Ohio State	1985-90
Rosado, Dan, G, Northern Illinois		Spencer, Todd, RB, Southern California	
Rosario, Dante, TE, Oregon		Sperry, Kory, TE, Colorado State	
Ross, Kevin, S, Temple		Spikes, Takeo, LB, Auburn	
Ross, Micah, WR, Jacksonville		Spillman, C.J., FS, Marshall	
Rossovich, Tim, LB, So. California		Sproles, Darren, RB-KR, Kansas St 2	
Rote, Tobin, QB, Rice			
		Spurlock, Micheal, WR-KR, Mississippi	
Roundtree, Raleigh, T, So. Carolina St		Stadnik, John, C, W. Illinois	
Rouse, Curtis, G, TennChattanooga		Staggs, Jeff, LB, San Diego State 1	
Rowe, Dave, DT, Penn State		Stanley, Walter, WR, Mesa, Colo	
Royal, Eddie, WR, Virginia Tech		Steels, Anthony, RB, Nebraska	
Ruff, Orlando, LB, Furman	.1999-02	Stein, Bob, LB, Minnesota	1975
Runyan, Jon, T, Michigan		Stephens, Tremayne, RB, No. Carolina St.	1998-99
Rush, Bob, C, Memphis	77, 79-82	Stephenson, Kay, QB, Florida	1967
Rusk, Reggie, S, Kentucky	.1999-00	Stewart, Wayne, TE, California	1974
Russell, Booker, RB, SW Texas State	1980	Still, Bryan, WR, Virginia Tech	1996-99
Russell, Leonard, RB, Arizona State	1996	Stoltenberg, Bryan, C, Colorado	
		Stratton, Mike, LB, Tennesee	
S		Strickland, Donald, CB, Colorado	
Salave'a, Joe, DT, Arizona		Stringert, Hal, CB, Hawaii	
Salisbury, Sean, QB, Southern California .		Strozier, Art, TE, Kansas State	
Salter, Bryant, S, Pittsburgh	.1971-73	Strozier, Wilbur, TE, Georgia	
Samuels, Chris, RB, Texas	1991		
Sanchez, Davis, CB, Oregon	.2001-02	Stuckey, Darrell, S, Kansas	
Sanders, Bob, S, Iowa	2011	Sullivan, John, SS, California	
	.1996-97	Sullivan, Kent, P, Cal-Lutheran	
Sapp, Patrick, LB, Clemson		Swayne, Harry, T, Rutgers	1991-96
Sapp, Patrick, LB, Clemson Sartin, Dan, C, Mississippi	1969	Swayne, Harry, T, Rutgers Sweeney, Walt, G, Syracuse	1991-96 1963-73
Sapp, Patrick, LB, Clemson	1969 .1995-96	Swayne, Harry, T, Rutgers Sweeney, Walt, G, Syracuse Sweet, Joe, WR, Tennessee State	1991-96 1963-73 1975
Sapp, Patrick, LB, Clemson Sartin, Dan, C, Mississippi Sasa, Don, DT, Washington State Savage, Tony, NT, Washington St.	1969 .1995-96 .1990, 92	Swayne, Harry, T, Rutgers Sweeney, Walt, G, Syracuse Sweet, Joe, WR, Tennessee State Swift, Michael, CB, Austin Peay	1991-96 1963-73 1975 1997
Sapp, Patrick, LB, Clemson Sartin, Dan, C, Mississippi Sasa, Don, DT, Washington State Savage, Tony, NT, Washington St. Sayers, Ron, RB, Nebraska-Omaha	1969 .1995-96 .1990, 92 1969	Swayne, Harry, T, Rutgers Sweeney, Walt, G, Syracuse Sweet, Joe, WR, Tennessee State	1991-96 1963-73 1975 1997
Sapp, Patrick, LB, Clemson Sartin, Dan, C, Mississippi Sasa, Don, DT, Washington State Savage, Tony, NT, Washington St. Sayers, Ron, RB, Nebraska-Omaha Scafe, Damik, DE, Boston College	1969 .1995-96 .1990, 92 1969 2012	Swayne, Harry, T, Rutgers Sweeney, Walt, G, Syracuse Sweet, Joe, WR, Tennessee State Swift, Michael, CB, Austin Peay Sykes, John, RB, Morgan State	1991-96 1963-73 1975 1997
Sapp, Patrick, LB, Clemson Sartin, Dan, C, Mississippi Sasa, Don, DT, Washington State Savage, Tony, NT, Washington St. Sayers, Ron, RB, Nebraska-Omaha Scafe, Damik, DE, Boston College Scales, Dwight, WR, Grambling	1969 .1995-96 .1990, 92 1969 2012 .1981-83	Swayne, Harry, T, Rutgers Sweeney, Walt, G, Syracuse Sweet, Joe, WR, Tennessee State Swift, Michael, CB, Austin Peay Sykes, John, RB, Morgan State T	1991-96 1963-73 1975 1997
Sapp, Patrick, LB, Clemson Sartin, Dan, C, Mississippi Sasa, Don, DT, Washington State Savage, Tony, NT, Washington St. Sayers, Ron, RB, Nebraska-Omaha Scafe, Damik, DE, Boston College Scales, Dwight, WR, Grambling Scarber, Sam, RB, New Mexico	1969 .1995-96 .1990, 92 1969 2012 .1981-83 .1975-76	Swayne, Harry, T, Rutgers Sweeney, Walt, G, Syracuse Sweet, Joe, WR, Tennessee State Swift, Michael, CB, Austin Peay Sykes, John, RB, Morgan State T Tanner, John, LB, Tennesee State	1991-96 1963-73 1975 1997 1972
Sapp, Patrick, LB, Clemson Sartin, Dan, C, Mississippi Sasa, Don, DT, Washington State Savage, Tony, NT, Washington St. Sayers, Ron, RB, Nebraska-Omaha Scafe, Damik, DE, Boston College Scales, Dwight, WR, Grambling Scarber, Sam, RB, New Mexico Scarpitto, Bob, DB, Notre Dame	1969 .1995-96 .1990, 92 1969 2012 .1981-83 .1975-76 1961	Swayne, Harry, T, Rutgers Sweeney, Walt, G, Syracuse Sweet, Joe, WR, Tennessee State Swift, Michael, CB, Austin Peay Sykes, John, RB, Morgan State T Tanner, John, LB, Tennesee State Tanuvasa, Maa, DT, Hawaii	1991-96 1963-73 1975 1997 1972 1971 2001
Sapp, Patrick, LB, Clemson Sartin, Dan, C, Mississippi Sasa, Don, DT, Washington State Savage, Tony, NT, Washington St. Sayers, Ron, RB, Nebraska-Omaha Scafe, Damik, DE, Boston College Scales, Dwight, WR, Grambling Scarber, Sam, RB, New Mexico Scarpitto, Bob, DB, Notre Dame Schleicher, Maury, DE, Penn State	1969 .1995-96 .1990, 92 1969 2012 .1981-83 .1975-76 1961 .1960-62	Swayne, Harry, T, Rutgers Sweeney, Walt, G, Syracuse Sweet, Joe, WR, Tennessee State Swift, Michael, CB, Austin Peay Sykes, John, RB, Morgan State T Tanner, John, LB, Tennesee State Tanuvasa, Maa, DT, Hawaii Tate, Franklin, LB, No. Carolina Central	1991-96 1963-73 1975 1977 1972 1971 2001 1975
Sapp, Patrick, LB, Clemson Sartin, Dan, C, Mississippi Sasa, Don, DT, Washington State Savage, Tony, NT, Washington St. Sayers, Ron, RB, Nebraska-Omaha Scafe, Damik, DE, Boston College Scales, Dwight, WR, Grambling Scarber, Sam, RB, New Mexico Scarpitto, Bob, DB, Notre Dame Schleicher, Maury, DE, Penn State Schmedding, Jim, G, Weber State	1969 .1995-96 .1990, 92 1969 2012 .1981-83 .1975-76 1961 .1960-62 .1968-70	Swayne, Harry, T, Rutgers Sweeney, Walt, G, Syracuse Sweet, Joe, WR, Tennessee State Swift, Michael, CB, Austin Peay Sykes, John, RB, Morgan State T Tanner, John, LB, Tennesee State Tanuvasa, Maa, DT, Hawaii Tate, Franklin, LB, No. Carolina Central Taylor, Aaron, OL, Notre Dame	1991-96 1963-73 1975 1997 1972 1971 2001 1975 1998-99
Sapp, Patrick, LB, Clemson Sartin, Dan, C, Mississippi Sasa, Don, DT, Washington State Savage, Tony, NT, Washington St. Sayers, Ron, RB, Nebraska-Omaha Scafe, Damik, DE, Boston College Scales, Dwight, WR, Grambling Scarber, Sam, RB, New Mexico Scarpitto, Bob, DB, Notre Dame Schleicher, Maury, DE, Penn State Schmedding, Jim, G, Weber State Schilling, Stephen, T, Michigan	1969 .1995-96 .1990, 92 1969 2012 .1981-83 .1975-76 1961 .1960-62 .1968-70 .2011-12	Swayne, Harry, T, Rutgers Sweeney, Walt, G, Syracuse Sweet, Joe, WR, Tennessee State Swift, Michael, CB, Austin Peay Sykes, John, RB, Morgan State T Tanner, John, LB, Tennesee State Tanuvasa, Maa, DT, Hawaii Tate, Franklin, LB, No. Carolina Central Taylor, Aaron, OL, Notre Dame Taylor, Brandon, S, Louisiana State	1991-96 1963-73 1975 1997 1972 1971 2001 1975 1998-99 2012
Sapp, Patrick, LB, Clemson Sartin, Dan, C, Mississippi Sasa, Don, DT, Washington State Savage, Tony, NT, Washington St. Sayers, Ron, RB, Nebraska-Omaha Scafe, Damik, DE, Boston College Scales, Dwight, WR, Grambling Scarber, Sam, RB, New Mexico Scarpitto, Bob, DB, Notre Dame Schleicher, Maury, DE, Penn State Schmedding, Jim, G, Weber State Schmidt, Henry, DT, So. California	1969 .1995-96 .1990, 92 1969 2012 .1981-83 .1975-76 1961 .1960-62 .1968-70 .2011-12 .1961-64	Swayne, Harry, T, Rutgers Sweeney, Walt, G, Syracuse Sweet, Joe, WR, Tennessee State Swift, Michael, CB, Austin Peay Sykes, John, RB, Morgan State T Tanner, John, LB, Tennesee State Tanuvasa, Maa, DT, Hawaii Tate, Franklin, LB, No. Carolina Central Taylor, Aaron, OL, Notre Dame Taylor, Brandon, S, Louisiana State Taylor, Jessie, RB, Cincinnati	1991-96 1963-73 1975 1997 1972 2001 1975 198-99 2012
Sapp, Patrick, LB, Clemson Sartin, Dan, C, Mississippi Sasa, Don, DT, Washington State Savage, Tony, NT, Washington St. Sayers, Ron, RB, Nebraska-Omaha Scafe, Damik, DE, Boston College Scales, Dwight, WR, Grambling Scarber, Sam, RB, New Mexico Scarpitto, Bob, DB, Notre Dame Schleicher, Maury, DE, Penn State Schmedding, Jim, G, Weber State Schilling, Stephen, T, Michigan Schmidt, Henry, DT, So. California Schwedes, Scott, WR, Syracuse	1969 .1995-96 .1990, 92 1969 2012 .1981-83 .1975-76 1961 .1960-62 .1968-70 .2011-12 .1961-64 1990	Swayne, Harry, T, Rutgers Sweeney, Walt, G, Syracuse Sweet, Joe, WR, Tennessee State Swift, Michael, CB, Austin Peay Sykes, John, RB, Morgan State T Tanner, John, LB, Tennesee State Tanuvasa, Maa, DT, Hawaii Tate, Franklin, LB, No. Carolina Central Taylor, Aaron, OL, Notre Dame Taylor, Brandon, S, Louisiana State Taylor, Jessie, RB, Cincinnati Taylor, John, LB, Hawaii	1991-96 1963-73 1975 1997 1972 2001 1975 1998-99 2012 1972 1987
Sapp, Patrick, LB, Clemson Sartin, Dan, C, Mississippi Sasa, Don, DT, Washington State Savage, Tony, NT, Washington St. Sayers, Ron, RB, Nebraska-Omaha Scafe, Damik, DE, Boston College Scales, Dwight, WR, Grambling Scarber, Sam, RB, New Mexico Scarpitto, Bob, DB, Notre Dame Schleicher, Maury, DE, Penn State Schmedding, Jim, G, Weber State Schilling, Stephen, T, Michigan Schwidt, Henry, DT, So. California Schwedes, Scott, WR, Syracuse Scifres, Mike, P, Western Illinois	1969 .1995-96 .1990, 92 1969 2012 .1981-83 .1975-76 1961 .1960-62 .1968-70 .2011-12 .1961-64 1990 .2003-12	Swayne, Harry, T, Rutgers Sweeney, Walt, G, Syracuse Sweet, Joe, WR, Tennessee State Swift, Michael, CB, Austin Peay Sykes, John, RB, Morgan State T Tanner, John, LB, Tennesee State Tanuvasa, Maa, DT, Hawaii Tate, Franklin, LB, No. Carolina Central Taylor, Aaron, OL, Notre Dame Taylor, Brandon, S, Louisiana State Taylor, Jessie, RB, Cincinnati Taylor, John, LB, Hawaii Taylor, Ken, CB, Oregon State	1991-96 1963-73 1975 1997 1972 1971 2001 1975 1986 2012 1972 1987
Sapp, Patrick, LB, Clemson Sartin, Dan, C, Mississippi Sasa, Don, DT, Washington Sate Savage, Tony, NT, Washington St. Sayers, Ron, RB, Nebraska-Omaha Scafe, Damik, DE, Boston College Scales, Dwight, WR, Grambling Scarber, Sam, RB, New Mexico Scarpitto, Bob, DB, Notre Dame Schleicher, Maury, DE, Penn State Schmedding, Jim, G, Weber State Schilling, Stephen, T, Michigan Schmidt, Henry, DT, So. California Schwedes, Scott, WR, Syracuse Scifres, Mike, P, Western Illinois Scott, DeQuincy, DT, So. Mississippi	1969 .1995-96 .1990, 92 1969 2012 .1981-83 .1975-76 1961 .1960-62 .1968-70 .2011-12 .1961-64 1990 .2003-12 .2002-05	Swayne, Harry, T, Rutgers Sweeney, Walt, G, Syracuse Sweet, Joe, WR, Tennessee State Swift, Michael, CB, Austin Peay Sykes, John, RB, Morgan State T Tanner, John, LB, Tennesee State Tanuvasa, Maa, DT, Hawaii Tate, Franklin, LB, No. Carolina Central Taylor, Aaron, OL, Notre Dame Taylor, Brandon, S, Louisiana State Taylor, Jessie, RB, Cincinnati Taylor, John, LB, Hawaii	1991-96 1963-73 1975 1997 1972 1971 2001 1975 1986 2012 1972 1987
Sapp, Patrick, LB, Clemson Sartin, Dan, C, Mississippi Sasa, Don, DT, Washington State Savage, Tony, NT, Washington St. Sayers, Ron, RB, Nebraska-Omaha Scafe, Damik, DE, Boston College Scales, Dwight, WR, Grambling Scarber, Sam, RB, New Mexico Scarpitto, Bob, DB, Notre Dame Schleicher, Maury, DE, Penn State Schmedding, Jim, G, Weber State Schmidt, Henry, DT, So. California Schwedes, Scott, WR, Syracuse Scifres, Mike, P, Western Illinois Scott, DeQuincy, DT, So. Mississippi Scott, Ian, DT, Florida	1969 .1995-96 .1990, 9219602012 .1981-83 .1975-761961 .1960-62 .1968-70 .2011-12 .1961-641990 .2003-12 .2002-05 .2008-09	Swayne, Harry, T, Rutgers Sweeney, Walt, G, Syracuse Sweet, Joe, WR, Tennessee State Swift, Michael, CB, Austin Peay Sykes, John, RB, Morgan State T Tanner, John, LB, Tennesee State Tanuvasa, Maa, DT, Hawaii Tate, Franklin, LB, No. Carolina Central Taylor, Aaron, OL, Notre Dame Taylor, Brandon, S, Louisiana State Taylor, Jessie, RB, Cincinnati Taylor, John, LB, Hawaii Taylor, Ken, CB, Oregon State Taylor, Kitrick, WR, Washington St. Taylor, Sammie, WR, Grambling	1991-96 1963-73 1975 1997 1972 1971 2001 1975 1998-99 2012 1972 1986 1986 1990-91
Sapp, Patrick, LB, Clemson Sartin, Dan, C, Mississippi Sasa, Don, DT, Washington State Savage, Tony, NT, Washington St. Sayers, Ron, RB, Nebraska-Omaha Scafe, Damik, DE, Boston College Scales, Dwight, WR, Grambling Scarber, Sam, RB, New Mexico Scarpitto, Bob, DB, Notre Dame Schleicher, Maury, DE, Penn State Schleicher, Maury, DE, Penn State Schmedding, Jim, G, Weber State Schilling, Stephen, T, Michigan Schmidt, Henry, DT, So. California Schwedes, Scott, WR, Syracuse Scifres, Mike, P, Western Illinois Scott, DeQuincy, DT, So. Mississippi Scott, Ian, DT, Florida Scott, Kevin, RB, Stanford	1969 .1995-96 .1990, 92 1960 2012 .1981-83 .1975-76 1961 .1960-62 .1968-70 .2011-12 .1961-64 1990 .2003-12 .2002-05 .2002-05 .2008-09	Swayne, Harry, T, Rutgers Sweeney, Walt, G, Syracuse Sweet, Joe, WR, Tennessee State Swift, Michael, CB, Austin Peay Sykes, John, RB, Morgan State T Tanner, John, LB, Tennesee State Tanuvasa, Maa, DT, Hawaii Tate, Franklin, LB, No. Carolina Central Taylor, Aaron, OL, Notre Dame Taylor, Brandon, S, Louisiana State Taylor, Jessie, RB, Cincinnati Taylor, John, LB, Hawaii Taylor, Ken, CB, Oregon State Taylor, Kitrick, WR, Washington St. Taylor, Sammie, WR, Grambling Taylor, Shannon, LB, Virginia	1991-96 1963-73 1975 1997 1972 1972 1972 198-99 2012 1987 1986 1990-91 1964 2000
Sapp, Patrick, LB, Clemson Sartin, Dan, C, Mississippi Sasa, Don, DT, Washington State Savage, Tony, NT, Washington St. Sayers, Ron, RB, Nebraska-Omaha Scafe, Damik, DE, Boston College Scales, Dwight, WR, Grambling Scarber, Sam, RB, New Mexico Scarpitto, Bob, DB, Notre Dame Schleicher, Maury, DE, Penn State Schmedding, Jim, G, Weber State Schmidt, Henry, DT, So. California Schwedes, Scott, WR, Syracuse Scifres, Mike, P, Western Illinois Scott, DeQuincy, DT, So. Mississippi Scott, Ian, DT, Florida	1969 .1995-96 .1990, 92 1960 2012 .1981-83 .1975-76 1961 .1960-62 .1968-70 .2011-12 .1961-64 1990 .2003-12 .2002-05 .2002-05 .2008-09	Swayne, Harry, T, Rutgers Sweeney, Walt, G, Syracuse Sweet, Joe, WR, Tennessee State Swift, Michael, CB, Austin Peay Sykes, John, RB, Morgan State T Tanner, John, LB, Tennesee State Tanuvasa, Maa, DT, Hawaii Tate, Franklin, LB, No. Carolina Central Taylor, Aaron, OL, Notre Dame Taylor, Brandon, S, Louisiana State Taylor, Jessie, RB, Cincinnati Taylor, John, LB, Hawaii Taylor, Ken, CB, Oregon State Taylor, Kitrick, WR, Washington St. Taylor, Sammie, WR, Grambling	1991-96 1963-73 1975 1997 1972 1972 1972 198-99 2012 1987 1986 1990-91 1964 2000
Sapp, Patrick, LB, Clemson Sartin, Dan, C, Mississippi Sasa, Don, DT, Washington State Savage, Tony, NT, Washington St. Sayers, Ron, RB, Nebraska-Omaha Scafe, Damik, DE, Boston College Scales, Dwight, WR, Grambling Scarber, Sam, RB, New Mexico Scarpitto, Bob, DB, Notre Dame Schleicher, Maury, DE, Penn State Schleicher, Maury, DE, Penn State Schmedding, Jim, G, Weber State Schilling, Stephen, T, Michigan Schmidt, Henry, DT, So. California Schwedes, Scott, WR, Syracuse Scifres, Mike, P, Western Illinois Scott, DeQuincy, DT, So. Mississippi Scott, Ian, DT, Florida Scott, Kevin, RB, Stanford	1969 .1995-96 .1990, 92 1969 2012 .1981-83 .1975-76 1961 .1960-62 .1968-70 .2011-12 .1961-64 1990 .2003-12 .2002-05 .2008-09 1988	Swayne, Harry, T, Rutgers Sweeney, Walt, G, Syracuse Sweet, Joe, WR, Tennessee State Swift, Michael, CB, Austin Peay Sykes, John, RB, Morgan State T Tanner, John, LB, Tennesee State Tanuvasa, Maa, DT, Hawaii Tate, Franklin, LB, No. Carolina Central Taylor, Aaron, OL, Notre Dame Taylor, Brandon, S, Louisiana State Taylor, Jessie, RB, Cincinnati Taylor, John, LB, Hawaii Taylor, Ken, CB, Oregon State Taylor, Kitrick, WR, Washington St. Taylor, Sammie, WR, Grambling Taylor, Shannon, LB, Virginia	1991-96 1963-73 1975 1997 1972 1971 2001 1975 1998-99 2012 1972 1986 1986 1990-91 1964 2000 2010
Sapp, Patrick, LB, Clemson Sartin, Dan, C, Mississippi Sasa, Don, DT, Washington State Savage, Tony, NT, Washington St. Sayers, Ron, RB, Nebraska-Omaha Scafe, Damik, DE, Boston College Scales, Dwight, WR, Grambling Scarber, Sam, RB, New Mexico Scarpitto, Bob, DB, Notre Dame Schleicher, Maury, DE, Penn State Schmedding, Jim, G, Weber State Schilling, Stephen, T, Michigan Schwedes, Scott, WR, Syracuse Scifres, Mike, P, Western Illinois Scott, DeQuincy, DT, So. Mississippi Scott, Lan, DT, Florida Scott, Kevin, RB, Stanford Seale, Sam, CB, Western St., Colo. Searcey, Bill, G, Alabama	1969 .1995-96 .1990, 92 1969 1961 .1961-83 .1975-76 1961 .1960-62 .1968-70 .2011-12 .2011-12 .2002-05 .2008-09 1988-89 1985	Swayne, Harry, T, Rutgers Sweeney, Walt, G, Syracuse Sweet, Joe, WR, Tennessee State Swift, Michael, CB, Austin Peay Sykes, John, RB, Morgan State T Tanner, John, LB, Tennesee State Tanuvasa, Maa, DT, Hawaii Tate, Franklin, LB, No. Carolina Central Taylor, Aaron, OL, Notre Dame Taylor, Brandon, S, Louisiana State Taylor, Jessie, RB, Cincinnati Taylor, John, LB, Hawaii Taylor, Kitrick, WR, Washington St. Taylor, Sammie, WR, Grambling Taylor, Shannon, LB, Virginia Teal, Quinton, S, Coastal Carolina Teerlinck, John, DT, Western Illinois	1991-96 1963-73 1975 1997 1997 2001 1975 1988-99 2012 1986 1990-91 1986 1960 2000 2010
Sapp, Patrick, LB, Clemson Sartin, Dan, C, Mississippi Sasa, Don, DT, Washington Sate Savage, Tony, NT, Washington St. Sayers, Ron, RB, Nebraska-Omaha Scafe, Damik, DE, Boston College Scales, Dwight, WR, Grambling Scarber, Sam, RB, New Mexico Scarpitto, Bob, DB, Notre Dame Schleicher, Maury, DE, Penn State Schmedding, Jim, G, Weber State Schilling, Stephen, T, Michigan Schmidt, Henry, DT, So. California Schwedes, Scott, WR, Syracuse Scifres, Mike, P, Western Illinois Scott, DeQuincy, DT, So. Mississippi Scott, Lan, DT, Florida Scott, Kevin, RB, Stanford Seale, Sam, CB, Western St., Colo. Searcey, Bill, G, Alabama Sears, Jim, S, Southern California	1969 .1995-96 .1990, 92 1969 2012 .1981-83 .1975-76 1961 .1960-62 .1968-70 .2011-12 .1961-64 1990 .2003-12 .2003-12 .2002-05 .2008-09 1988 .1988-89 1960	Swayne, Harry, T, Rutgers Sweeney, Walt, G, Syracuse Sweet, Joe, WR, Tennessee State Swift, Michael, CB, Austin Peay Sykes, John, RB, Morgan State T Tanner, John, LB, Tennessee State Tanuvasa, Maa, DT, Hawaii Tate, Franklin, LB, No. Carolina Central Taylor, Aaron, OL, Notre Dame Taylor, Brandon, S, Louisiana State Taylor, Jessie, RB, Cincinnati Taylor, Jessie, RB, Cincinnati Taylor, Kitrick, WR, Washington St. Taylor, Sammie, WR, Grambling Taylor, Shannon, LB, Virginia Teal, Quinton, S, Coastal Carolina Teerlinck, John, DT, Western Illinois Tensi, Steve, QB, Florida State	1991-96 1963-73 1975 1997 2001 1975 1986 2012 1987 1986 1990-91 1964 2000 2010 2010
Sapp, Patrick, LB, Clemson Sartin, Dan, C, Mississippi Sasa, Don, DT, Washington State Savage, Tony, NT, Washington St. Sayers, Ron, RB, Nebraska-Omaha Scafe, Damik, DE, Boston College Scales, Dwight, WR, Grambling Scarber, Sam, RB, New Mexico Scarpitto, Bob, DB, Notre Dame Schleicher, Maury, DE, Penn State Schmedding, Jim, G, Weber State Schilling, Stephen, T, Michigan Schmidt, Henry, DT, So. California Schwedes, Scott, WR, Syracuse Sciffres, Mike, P, Western Illinois Scott, DeQuincy, DT, So. Mississippi Scott, Ian, DT, Florida Scott, Kevin, RB, Stanford Seale, Sam, CB, Western St., Colo. Searcey, Bill, G, Alabama Sears, Jim, S, Southern California	1969 .1995-96 .1990, 921960, 921961 .1961-83 .1975-761961 .1960-62 .1968-70 .2011-12 .1961-641990 .2003-12 .2003-12 .2002-05 .2008-091988 .1988-8919601960	Swayne, Harry, T, Rutgers Sweeney, Walt, G, Syracuse Sweet, Joe, WR, Tennessee State Swift, Michael, CB, Austin Peay Sykes, John, RB, Morgan State T Tanner, John, LB, Tennesee State Tanuvasa, Maa, DT, Hawaii Tate, Franklin, LB, No. Carolina Central Taylor, Aaron, OL, Notre Dame Taylor, Brandon, S, Louisiana State Taylor, Jessie, RB, Cincinnati Taylor, John, LB, Hawaii Taylor, Ken, CB, Oregon State Taylor, Kitrick, WR, Washington St. Taylor, Sammie, WR, Grambling Taylor, Shannon, LB, Virginia Teal, Quinton, S, Coastal Carolina Teerlinck, John, DT, Western Illinois Tensi, Steve, QB, Florida State Terry, Adam, T, Syracuse	1991-96 1963-73 1975 1997 1971 2001 1975 1998-99 2012 1986 1986 1986 2010 2010 2010
Sapp, Patrick, LB, Clemson Sartin, Dan, C, Mississippi Sasa, Don, DT, Washington State Savage, Tony, NT, Washington St. Sayers, Ron, RB, Nebraska-Omaha Scafe, Damik, DE, Boston College Scales, Dwight, WR, Grambling Scarber, Sam, RB, New Mexico Scarpitto, Bob, DB, Notre Dame Schleicher, Maury, DE, Penn State Schnedding, Jim, G, Weber State Schmedding, Jim, G, Weber State Schmidt, Henry, DT, So. California Schwedes, Scott, WR, Syracuse Scifres, Mike, P, Western Illinois Scott, DeQuincy, DT, So. Mississippi Scott, Ian, DT, Florida Scott, Kevin, RB, Stanford Seale, Sam, CB, Western St., Colo Searcey, Bill, G, Alabama Sears, Jim, S, Southern California Seau, Junior, LB, Southern California Seau, Junior, LB, Southern California Seau, Junior, LB, Southern California	1969 .1995-96 .1990, 921960, 921961 .1981-83 .1975-761961 .1968-70 .2011-12 .1961-641990 .2003-12 .2002-05 .2008-091988 .1988-8919851985 .1990-02	Swayne, Harry, T, Rutgers Sweeney, Walt, G, Syracuse Sweet, Joe, WR, Tennessee State Swift, Michael, CB, Austin Peay Sykes, John, RB, Morgan State T Tanner, John, LB, Tennesee State Tanuvasa, Maa, DT, Hawaii Tate, Franklin, LB, No. Carolina Central Taylor, Aaron, OL, Notre Dame Taylor, Brandon, S, Louisiana State Taylor, John, LB, Hawaii Taylor, John, LB, Hawaii Taylor, Ken, CB, Oregon State Taylor, Kitrick, WR, Washington St. Taylor, Sammie, WR, Grambling Taylor, Shannon, LB, Virginia Teal, Quinton, S, Coastal Carolina Teerlinck, John, DT, Western Illinois Tensi, Steve, QB, Florida State Terry, Adam, T, Syracuse Thaxton, Galand, LB, Wyoming	1991-96 1963-73 1975 1977 1977 1971 2001 1975 1988-99 2012 1972 1987 1986 1990-91 2000 2010 2010 1974-75 1965-66 2010 1991
Sapp, Patrick, LB, Clemson Sartin, Dan, C, Mississippi Sasa, Don, DT, Washington State Savage, Tony, NT, Washington St. Sayers, Ron, RB, Nebraska-Omaha Scafe, Damik, DE, Boston College Scales, Dwight, WR, Grambling Scarber, Sam, RB, New Mexico Scarpitto, Bob, DB, Notre Dame Schleicher, Maury, DE, Penn State Schleicher, Maury, DE, Penn State Schleiding, Jim, G, Weber State Schilling, Stephen, T, Michigan Schmidt, Henry, DT, So. California Schwedes, Scott, WR, Syracuse Scifres, Mike, P, Western Illinois Scott, DeQuincy, DT, So. Mississippi Scott, Ian, DT, Florida Scott, Kevin, RB, Stanford Seale, Sam, CB, Western St., Colo. Searcey, Bill, G, Alabama Seau, Junior, LB, Southern California Seau, Junior, LB, Southern California Seay, Mark, WR, Long Beach State Selawski, Gene, T, Purdue	1969 .1995-96 .1990, 9219602012 .1981-83 .1975-761961 .1960-62 .1968-70 .2011-12 .1961-641990 .2003-12 .2002-05 .2002-05 .2008-091988 .1988-891960 .1990-02 .1993-951961	Swayne, Harry, T, Rutgers Sweeney, Walt, G, Syracuse Sweet, Joe, WR, Tennessee State Swift, Michael, CB, Austin Peay Sykes, John, RB, Morgan State T Tanner, John, LB, Tennesee State Tanuvasa, Maa, DT, Hawaii Tate, Franklin, LB, No. Carolina Central Taylor, Aaron, OL, Notre Dame Taylor, Brandon, S, Louisiana State Taylor, Brandon, S, Louisiana State Taylor, Jessie, RB, Cincinnati Taylor, John, LB, Hawaii Taylor, Ken, CB, Oregon State Taylor, Kitrick, WR, Washington St. Taylor, Sammie, WR, Grambling Taylor, Shannon, LB, Virginia Teal, Quinton, S, Coastal Carolina Teerlinck, John, DT, Western Illinois Tensi, Steve, QB, Florida State Terry, Adam, T, Syracuse Thaxton, Galand, LB, Wyoming Thaxton, James, TE, Tennessee St.	1991-961963-73197519971971200119751998-9920121972198719861990-911964200020101974-751965-66201019911991
Sapp, Patrick, LB, Clemson Sartin, Dan, C, Mississippi Sasa, Don, DT, Washington State Savage, Tony, NT, Washington St. Sayers, Ron, RB, Nebraska-Omaha Scafe, Damik, DE, Boston College Scales, Dwight, WR, Grambling Scarber, Sam, RB, New Mexico Scarpitto, Bob, DB, Notre Dame Schleicher, Maury, DE, Penn State Schmedding, Jim, G, Weber State Schilling, Stephen, T, Michigan Schmedding, Jim, G, Weber State Schilling, Stephen, T, Michigan Schmeddes, Scott, WR, Syracuse Scifres, Mike, P, Western Illinois Scott, DeQuincy, DT, So. Mississippi Scott, Ian, DT, Florida Scott, Kevin, RB, Stanford Seale, Sam, CB, Western St., Colo. Searcey, Bill, G, Alabama Sears, Jim, S, Southern California Seau, Junior, LB, Southern California Seau, Junior, LB, Southern California Seay, Mark, WR, Long Beach State Selawski, Gene, T, Purdue Selmon, Dewey, MLB, Oklahoma	1969 .1995-96 .1990, 921961 .2012 .1981-83 .1975-761961 .1960-62 .1960-7 .2011-12 .1961-641990 .2003-12 .2002-05 .2008-091988 .1988-89198819851960 .1990-02 .1993-9519611982	Swayne, Harry, T, Rutgers Sweeney, Walt, G, Syracuse Sweet, Joe, WR, Tennessee State Swift, Michael, CB, Austin Peay Sykes, John, RB, Morgan State T Tanner, John, LB, Tennesee State Tanuvasa, Maa, DT, Hawaii Tate, Franklin, LB, No. Carolina Central Taylor, Aaron, OL, Notre Dame Taylor, Brandon, S, Louisiana State Taylor, Brandon, S, Louisiana State Taylor, Jessie, RB, Cincinnati Taylor, John, LB, Hawaii Taylor, John, LB, Hawaii Taylor, Kitrick, WR, Washington St. Taylor, Sammie, WR, Grambling Taylor, Shannon, LB, Virginia Teal, Quinton, S, Coastal Carolina Teerlinck, John, DT, Western Illinois Tensi, Steve, QB, Florida State Terry, Adam, T, Syracuse Thaxton, Galand, LB, Wyoming Thaxton, James, TE, Tennessee St. Thelwell, Ryan, WR, Minnesota	1991-961963-7319751997197120011975198-992012197219861990-911964200020101974-751965-66201019911993-74
Sapp, Patrick, LB, Clemson Sartin, Dan, C, Mississippi Sasa, Don, DT, Washington State Savage, Tony, NT, Washington St. Sayers, Ron, RB, Nebraska-Omaha Scafe, Damik, DE, Boston College Scales, Dwight, WR, Grambling Scarber, Sam, RB, New Mexico Scarpitto, Bob, DB, Notre Dame Schleicher, Maury, DE, Penn State Schmedding, Jim, G, Weber State Schilling, Stephen, T, Michigan Schwedes, Scott, WR, Syracuse Scifres, Mike, P, Western Illinois Scott, DeQuincy, DT, So. Mississippi Scott, Lan, DT, Florida Scott, Kevin, RB, Stanford Seale, Sam, CB, Western St., Colo. Searcey, Bill, G, Alabama Sears, Jim, S, Southern California Seau, Junior, LB, Southern California Seay, Mark, WR, Long Beach State Selawski, Gene, T, Purdue Selmon, Dewey, MLB, Oklahoma Shaw, Bobby, WR, California	1969 .1995-96 .1990, 9219692012 .1981-83 .1975-761961 .1960-62 .1968-70 .2011-12 .1961-641990 .2003-12 .2003-12 .2002-05 .2008-091988 .1988-851960 .1990-02 .1993-951961	Swayne, Harry, T, Rutgers Sweeney, Walt, G, Syracuse Sweet, Joe, WR, Tennessee State Swift, Michael, CB, Austin Peay Sykes, John, RB, Morgan State T Tanner, John, LB, Tennesee State Tanuvasa, Maa, DT, Hawaii Tate, Franklin, LB, No. Carolina Central Taylor, Aaron, OL, Notre Dame Taylor, Brandon, S, Louisiana State Taylor, Jessie, RB, Cincinnati Taylor, John, LB, Hawaii Taylor, Kitrick, WR, Washington St. Taylor, Sammie, WR, Grambling Taylor, Shannon, LB, Virginia Teal, Quinton, S, Coastal Carolina Teerlinck, John, DT, Western Illinois Tensi, Steve, QB, Florida State Terry, Adam, T, Syracuse Thaxton, Galand, LB, Wyoming Thaxton, James, TE, Tennessee St. Thelwell, Ryan, WR, Minnesota Thigpen, Yancey, WR, Winston-Salen S	1991-961963-73197519971971200119751988-9919861990-911964200020101974-751965-66201019911998 5t1991
Sapp, Patrick, LB, Clemson Sartin, Dan, C, Mississippi Sasa, Don, DT, Washington State Savage, Tony, NT, Washington St. Sayers, Ron, RB, Nebraska-Omaha Scafe, Damik, DE, Boston College Scales, Dwight, WR, Grambling Scarber, Sam, RB, New Mexico Scarpitto, Bob, DB, Notre Dame Schleicher, Maury, DE, Penn State Schmedding, Jim, G, Weber State Schilling, Stephen, T, Michigan Schmidt, Henry, DT, So. California Schwedes, Scott, WR, Syracuse Scifres, Mike, P, Western Illinois Scott, DeQuincy, DT, So. Mississippi Scott, Ian, DT, Florida Scott, Kevin, RB, Stanford Seale, Sam, CB, Western St., Colo. Searcey, Bill, G, Alabama Sears, Jim, S, Southern California Seay, Mark, WR, Long Beach State Selawski, Gene, T, Purdue Selmon, Dewey, MLB, Oklahoma Shaw, Bobby, WR, California Shaw, Pete, S, Northwestern	1969 .1995-96 .1990, 9219692012 .1981-83 .1975-761961 .1960-62 .1968-70 .2011-12 .1961-641990 .2003-12 .2003-12 .2002-05 .2008-091988 .1988-891960 .1990-02 .1993-951961196519611985	Swayne, Harry, T, Rutgers Sweeney, Walt, G, Syracuse Sweet, Joe, WR, Tennessee State Swift, Michael, CB, Austin Peay Sykes, John, RB, Morgan State T Tanner, John, LB, Tennesee State Tanuvasa, Maa, DT, Hawaii Tate, Franklin, LB, No. Carolina Central Taylor, Aaron, OL, Notre Dame Taylor, Brandon, S, Louisiana State Taylor, Jessie, RB, Cincinnati Taylor, John, LB, Hawaii Taylor, Ken, CB, Oregon State Taylor, Kitrick, WR, Washington St. Taylor, Stammie, WR, Grambling Taylor, Shannon, LB, Virginia Teal, Quinton, S, Coastal Carolina Tearlinck, John, DT, Western Illinois Teerlinck, John, DT, Western Illinois Tensi, Steve, QB, Florida State Terry, Adam, T, Syracuse Thaxton, Galand, LB, Wyoming Thaxton, James, TE, Tennessee St. Thelwell, Ryan, WR, Minnesota Thigpen, Yancey, WR, Winston-Salem S Thomas, Bob, K, Notre Dame	1991-961963-73197519771977197719781978197819781986199620101974-751965-6620101971-7119911998 5t1991
Sapp, Patrick, LB, Clemson Sartin, Dan, C, Mississippi Sasa, Don, DT, Washington State Savage, Tony, NT, Washington St. Sayers, Ron, RB, Nebraska-Omaha Scafe, Damik, DE, Boston College Scales, Dwight, WR, Grambling Scarber, Sam, RB, New Mexico Scarpitto, Bob, DB, Notre Dame Schleicher, Maury, DE, Penn State Schleicher, Maury, DE, Penn State Schilling, Stephen, T, Michigan Schmidt, Henry, DT, So. California Schwedes, Scott, WR, Syracuse Scifres, Mike, P, Western Illinois Scott, DeQuincy, DT, So. Mississippi Scott, Ian, DT, Florida Scott, Kevin, RB, Stanford Seale, Sam, CB, Western St., Colo. Searcey, Bill, G, Alabama Sears, Jim, S, Southern California Seau, Junior, LB, Southern California Seau, Junior, LB, Southern California Seay, Mark, WR, Long Beach State Selamski, Gene, T, Purdue Selmon, Dewey, MLB, Oklahoma Shaw, Bobby, WR, California Shaw, Pete, S, Northwestern Shaw, Terrance, CB, Stephen F. Austin	1969 .1995-96 .1990, 9219602012 .1981-83 .1975-761961 .1960-62 .1968-70 .2011-12 .1961-641990 .2002-05 .2008-091988 .1988-8919851960 .1990-02 .1993-95196119822004 .1977-81	Swayne, Harry, T, Rutgers Sweeney, Walt, G, Syracuse Sweet, Joe, WR, Tennessee State Swift, Michael, CB, Austin Peay Sykes, John, RB, Morgan State T Tanner, John, LB, Tennesee State Tanuvasa, Maa, DT, Hawaii Tate, Franklin, LB, No. Carolina Central Taylor, Aaron, OL, Notre Dame Taylor, Brandon, S, Louisiana State Taylor, Jessie, RB, Cincinnati Taylor, John, LB, Hawaii Taylor, Ken, CB, Oregon State Taylor, Kitrick, WR, Washington St. Taylor, Sammie, WR, Grambling Taylor, Shannon, LB, Virginia Teal, Quinton, S, Coastal Carolina Teerlinck, John, DT, Western Illinois Tensi, Steve, QB, Florida State Terry, Adam, T, Syracuse Thaxton, Galand, LB, Wyoming Thaxton, James, TE, Tennessee St. Thelwell, Ryan, WR, Minnesota Thigpen, Yancey, WR, Winston-Salem S Thomas, Bob, K, Notre Dame Thomas, Bob, K, Notre Dame	1991-961963-731975197719771978197919791987198719861990-911964200020101974-751965-66200020101974-751995199119951991
Sapp, Patrick, LB, Clemson Sartin, Dan, C, Mississippi Sasa, Don, DT, Washington State Savage, Tony, NT, Washington St. Sayers, Ron, RB, Nebraska-Omaha Scafe, Damik, DE, Boston College Scales, Dwight, WR, Grambling Scarber, Sam, RB, New Mexico Scarpitto, Bob, DB, Notre Dame Schleicher, Maury, DE, Penn State Schnedding, Jim, G, Weber State Schling, Stephen, T, Michigan Schmidt, Henry, DT, So. California Schwedes, Scott, WR, Syracuse Scifres, Mike, P, Western Illinois Scott, DeQuincy, DT, So. Mississippi Scott, Lan, DT, Florida Scott, Kevin, RB, Stanford Seale, Sam, CB, Western St., Colo. Searcey, Bill, G, Alabama Sears, Jim, S, Southern California Seay, Mark, WR, Long Beach State Selawski, Gene, T, Purdue Selmon, Dewey, MLB, Oklahoma Shaw, Bobby, WR, California Shaw, Pete, S, Northwestern Shaw, Terrance, CB, Stephen F. Austin Shea, Pat, G, Southern California	1969 .1995-96 .1990, 9219602012 .1981-83 .1975-761961 .1960-62 .1960-62 .1961-641990 .2003-12 .2002-05 .2002-05 .2002-05 .2002-05 .2008-091988 .1988-89198519611990199119822004 .1977-81 .1995-99	Swayne, Harry, T, Rutgers Sweeney, Walt, G, Syracuse Sweet, Joe, WR, Tennessee State Swift, Michael, CB, Austin Peay Sykes, John, RB, Morgan State T Tanner, John, LB, Tennesee State Tanuvasa, Maa, DT, Hawaii Tate, Franklin, LB, No. Carolina Central Taylor, Aaron, OL, Notre Dame Taylor, Brandon, S, Louisiana State Taylor, Brandon, S, Louisiana State Taylor, Jessie, RB, Cincinnati Taylor, John, LB, Hawaii Taylor, Ken, CB, Oregon State Taylor, Kitrick, WR, Washington St. Taylor, Sammie, WR, Grambling Taylor, Shannon, LB, Virginia Teal, Quinton, S, Coastal Carolina Teerlinck, John, DT, Western Illinois Tensi, Steve, QB, Florida State Terry, Adam, T, Syracuse Thaxton, Galand, LB, Wyoming Thaxton, James, TE, Tennessee St. Thelwell, Ryan, WR, Minnesota Thigpen, Yancey, WR, Winsoton-Salem S Thomas, Bob, K, Notre Dame Thomas, Bob, K, Notre Dame Thomas, Bob, RB, Arizona State Thomas, Cam, DT, North Carolina	1991-961963-7319751997197120011975198-99198719861990-911964200020101974-751965-66199119911998 st1998 st19911985199119851991
Sapp, Patrick, LB, Clemson Sartin, Dan, C, Mississippi Sasa, Don, DT, Washington State Savage, Tony, NT, Washington St. Sayers, Ron, RB, Nebraska-Omaha Scafe, Damik, DE, Boston College Scales, Dwight, WR, Grambling Scarber, Sam, RB, New Mexico Scarpitto, Bob, DB, Notre Dame Schleicher, Maury, DE, Penn State Schmedding, Jim, G, Weber State Schilling, Stephen, T, Michigan Schmedding, Jim, G, Weber State Schilling, Stephen, T, Michigan Schwedes, Scott, WR, Syracuse Scifres, Mike, P, Western Illinois Scott, DeQuincy, DT, So. Mississippi Scott, Ian, DT, Florida Scott, Kevin, RB, Stanford Seale, Sam, CB, Western St., Colo. Searcey, Bill, G, Alabama Sears, Jim, S, Southern California Seau, Junior, LB, Southern California Seay, Mark, WR, Long Beach State Selawski, Gene, T, Purdue Selmon, Dewey, MLB, Oklahoma Shaw, Bobby, WR, California Shaw, Pete, S, Northwestern Shaw, Terrance, CB, Stephen F. Austin Shea, Pat, G, Southern California	19691995-96 .1990, 9219692012 .1981-83 .1975-761961 .1960-62 .1968-70 .2011-12 .1961-64 .1.990 .2003-12 .2002-05 .2008-0919881988198819861990-02 .1993-921993-921993-99	Swayne, Harry, T, Rutgers Sweeney, Walt, G, Syracuse Sweet, Joe, WR, Tennessee State Swift, Michael, CB, Austin Peay Sykes, John, RB, Morgan State T Tanner, John, LB, Tennesee State Tanuvasa, Maa, DT, Hawaii Tate, Franklin, LB, No. Carolina Central Taylor, Aaron, OL, Notre Dame Taylor, Brandon, S, Louisiana State Taylor, Brandon, S, Louisiana State Taylor, Jessie, RB, Cincinnati Taylor, John, LB, Hawaii Taylor, Ken, CB, Oregon State Taylor, Kitrick, WR, Washington St. Taylor, Sammie, WR, Grambling Taylor, Shannon, LB, Virginia Teal, Quinton, S, Coastal Carolina Teerlinck, John, DT, Western Illinois Tensi, Steve, QB, Florida State Terry, Adam, T, Syracuse Thaxton, Galand, LB, Wyoming Thaxton, James, TE, Tennessee St. Thelwell, Ryan, WR, Minnesota Thigpen, Yancey, WR, Winston-Salem S Thomas, Bob, K, Notre Dame Thomas, Bob, RB, Arizona State Thomas, Carn, DT, North Carolina Thomas, Cornell, DE, West Georgia	1991-961963-73197519971997197519861990-911964200020101974-751985-662010199119911993-741998 5t199119851991198519911985
Sapp, Patrick, LB, Clemson Sartin, Dan, C, Mississippi Sasa, Don, DT, Washington State Savage, Tony, NT, Washington St. Sayers, Ron, RB, Nebraska-Omaha Scafe, Damik, DE, Boston College Scales, Dwight, WR, Grambling Scarber, Sam, RB, New Mexico Scarpitto, Bob, DB, Notre Dame Schleicher, Maury, DE, Penn State Schmedding, Jim, G, Weber State Schilling, Stephen, T, Michigan Schwedes, Scott, WR, Syracuse Scifres, Mike, P, Western Illinois Scott, DeQuincy, DT, So. Mississippi Scott, Lan, DT, Florida Scott, Kevin, RB, Stanford Seale, Sam, CB, Western St., Colo. Searcey, Bill, G, Alabama Sears, Jim, S, Southern California Seau, Junior, LB, Southern California Seay, Mark, WR, Long Beach State Selawski, Gene, T, Purdue Selmon, Dewey, MLB, Oklahoma Shaw, Bobby, WR, California Shaw, Pete, S, Northwestern Shaw, Terrance, CB, Stephen F. Austin Shea, Pat, G, Southern California	1969 .1995-96 .1990, 9219692012 .1981-83 .1975-761961 .1960-62 .1968-70 .2011-12 .1961-641990 .2003-12 .2003-12 .2002-05 .2008-091988 .1988-891960 .1990-02 .1993-95196119822004 .1977-81 .1995-99 .1962-65 .1990-912008	Swayne, Harry, T, Rutgers Sweeney, Walt, G, Syracuse Sweet, Joe, WR, Tennessee State Swift, Michael, CB, Austin Peay Sykes, John, RB, Morgan State T Tanner, John, LB, Tennesee State Tanuvasa, Maa, DT, Hawaii Tate, Franklin, LB, No. Carolina Central Taylor, Aaron, OL, Notre Dame Taylor, Brandon, S, Louisiana State Taylor, Jessie, RB, Cincinnati Taylor, John, LB, Hawaii Taylor, John, LB, Hawaii Taylor, Kitrick, WR, Washington St. Taylor, Sammie, WR, Grambling Taylor, Shannon, LB, Virginia Teal, Quinton, S, Coastal Carolina Teerlinck, John, DT, Western Illinois Tensi, Steve, QB, Florida State Terry, Adam, T, Syracuse Thaxton, Galand, LB, Wyoming Thaxton, James, TE, Tennessee St. Thelwell, Ryan, WR, Minnesota Thigpen, Yancey, WR, Winston-Salem S Thomas, Bob, K, Notre Dame Thomas, Bob, RB, Arizona State Thomas, Cam, DT, North Carolina Thomas, Cornell, DE, West Georgia Thomas, Duane, RB, West Texas St.	1991-961963-731975199719971975198619961965-6620101974-7519981998 5t19911985199819851991198519911985199119941994
Sapp, Patrick, LB, Clemson Sartin, Dan, C, Mississippi Sasa, Don, DT, Washington State Savage, Tony, NT, Washington St. Sayers, Ron, RB, Nebraska-Omaha Scafe, Damik, DE, Boston College Scales, Dwight, WR, Grambling Scarber, Sam, RB, New Mexico Scarpitto, Bob, DB, Notre Dame Schleicher, Maury, DE, Penn State Schmedding, Jim, G, Weber State Schilling, Stephen, T, Michigan Schmidt, Henry, DT, So. California Schwedes, Scott, WR, Syracuse Scifres, Mike, P, Western Illinois Scott, DeQuincy, DT, So. Mississippi Scott, Ian, DT, Florida Scott, Kevin, RB, Stanford Seale, Sam, CB, Western St., Colo. Searcey, Bill, G, Alabama Sears, Jim, S, Southern California Seay, Mark, WR, Long Beach State Selawski, Gene, T, Purdue Selmon, Dewey, MLB, Oklahoma Shaw, Bobby, WR, California Shaw, Pete, S, Northwestern Shaw, Terrance, CB, Stephen F. Austin Sheal, LJ, T, Eastern Michigan Shields, Billy, T, Georgia Tech	1969 .1995-96 .1990, 9219692012 .1981-83 .1975-761961 .1960-62 .1968-70 .2011-12 .1961-641990 .2003-12 .2003-12 .2002-05 .2008-091988 .1988-891960 .1990-02 .1993-95196119852004 .1977-81 .1995-99 .1962-65 .1990-90 .1995-93	Swayne, Harry, T, Rutgers Sweeney, Walt, G, Syracuse Sweet, Joe, WR, Tennessee State Swift, Michael, CB, Austin Peay Sykes, John, RB, Morgan State T Tanner, John, LB, Tennesee State Tanuvasa, Maa, DT, Hawaii Tate, Franklin, LB, No. Carolina Central Taylor, Aaron, OL, Notre Dame Taylor, Brandon, S, Louisiana State Taylor, Jessie, RB, Cincinnati Taylor, John, LB, Hawaii Taylor, John, LB, Hawaii Taylor, Ken, CB, Oregon State Taylor, Kitrick, WR, Washington St. Taylor, Sammie, WR, Grambling Taylor, Shannon, LB, Virginia Teal, Quinton, S, Coastal Carolina Teerlinck, John, DT, Western Illinois Tensi, Steve, QB, Florida State Terry, Adam, T, Syracuse Thaxton, Galand, LB, Wyoming Thaxton, James, TE, Tennessee St. Thelwell, Ryan, WR, Minnesota Thomas, Bob, K, Notre Dame Thomas, Bob, K, Notre Dame Thomas, Bob, RB, Arizona State Thomas, Cornell, DE, West Georgia Thomas, Duane, RB, West Texas St. Thomas, Jesse, S, Michigan State	1991-961963-7319751977197719771978198619861986198619961996199619961991198519911985199119851991198519911985199119851991198519911985
Sapp, Patrick, LB, Clemson Sartin, Dan, C, Mississippi Sasa, Don, DT, Washington State Savage, Tony, NT, Washington St. Sayers, Ron, RB, Nebraska-Omaha Scafe, Damik, DE, Boston College Scales, Dwight, WR, Grambling Scarber, Sam, RB, New Mexico Scarpitto, Bob, DB, Notre Dame Schleicher, Maury, DE, Penn State Schleicher, Maury, DE, Penn State Schilling, Stephen, T, Michigan Schmidt, Henry, DT, So. California Schwedes, Scott, WR, Syracuse Sciffres, Mike, P, Western Illinois Scott, DeQuincy, DT, So. Mississippi Scott, Ian, DT, Florida Scott, Kevin, RB, Stanford Seale, Sam, CB, Western St., Colo. Searcey, Bill, G, Alabama Sears, Jim, S, Southern California Seau, Junior, LB, Southern California Seay, Mark, WR, Long Beach State Selawski, Gene, T, Purdue Selmon, Dewey, MLB, Oklahoma Shaw, Bobby, WR, California Shaw, Pete, S, Northwestern Shaw, Terrance, CB, Stephen F. Austin Shea, Pat, G, Southern California Shelton, Anthony, CB, Tennessee St. Shelton, LJ., T, Eastern Michigan Shields, Billy, T, Georgia Tech. Sienkiewicz, Troy, G, New Mexico St.	1969 .1995-96 .1990, 921960 .1990, 921961 .1961-62 .1966-62 .1966-62 .1961-64196119611960 .2001-12 .2002-05 .2008-091988 .1988-8919651966 .1990-02 .1993-95196119822004 .1977-81 .1995-99 .1962-65 .1990-912008 .1975-83	Swayne, Harry, T, Rutgers Sweeney, Walt, G, Syracuse Sweet, Joe, WR, Tennessee State Swift, Michael, CB, Austin Peay Sykes, John, RB, Morgan State T Tanner, John, LB, Tennesee State Tanuvasa, Maa, DT, Hawaii Tate, Franklin, LB, No. Carolina Central Taylor, Aaron, OL, Notre Dame Taylor, Brandon, S, Louisiana State Taylor, Jessie, RB, Cincinnati Taylor, John, LB, Hawaii Taylor, Ken, CB, Oregon State Taylor, Kitrick, WR, Washington St. Taylor, Kitrick, WR, Washington St. Taylor, Sammie, WR, Grambling Taylor, Shannon, LB, Virginia Teal, Quinton, S, Coastal Carolina Teerlinck, John, DT, Western Illinois Tensi, Steve, QB, Florida State Terry, Adam, T, Syracuse Thaxton, Galand, LB, Wyoming Thaxton, James, TE, Tennessee St. Thelwell, Ryan, WR, Minnesota Thomas, Bob, K, Notre Dame Thomas, Bob, K, Notre Dame Thomas, Bob, RB, Arizona State Thomas, Carn, DT, North Carolina Thomas, Jesse, S, Michigan State	1991-961963-73197519771977197819791979198719861990-911964200020101974-751965-6620101974-7519981991199819911998199119851991198519911985199119851991
Sapp, Patrick, LB, Clemson Sartin, Dan, C, Mississippi Sasa, Don, DT, Washington State Savage, Tony, NT, Washington St. Sayers, Ron, RB, Nebraska-Omaha Scafe, Damik, DE, Boston College Scales, Dwight, WR, Grambling Scarber, Sam, RB, New Mexico Scarpitto, Bob, DB, Notre Dame Schleicher, Maury, DE, Penn State Schleicher, Maury, DE, Penn State Schmedding, Jim, G, Weber State Schilling, Stephen, T, Michigan Schmedding, Jim, G, Weber State Schilling, Stephen, T, Michigan Schmedding, Jim, G, Weber State Schilling, Stephen, T, Michigan Schmedding, Jim, G, Weber State Schilling, Stephen, T, Michigan Schwedes, Scott, WR, Syracuse Scifres, Mike, P, Western Illinois Scott, DeQuincy, DT, So. Mississippi Scott, Ian, DT, Florida Scott, Kevin, RB, Stanford Seale, Sam, CB, Western St., Colo. Searcey, Bill, G, Alabama Sears, Jim, S, Southern California Seau, Junior, LB, Southern California Seay, Mark, WR, Long Beach State Selawski, Gene, T, Purdue Selmon, Dewey, MLB, Oklahoma Shaw, Bobby, WR, California Shaw, Pete, S, Northwestern Shaw, Terrance, CB, Stephen F, Austin Shea, Pat, G, Southern California Shelton, Anthony, CB, Tennessee St. Shelton, LJ, T, Eastern Michigan Shields, Billy, T, Georgia Tech Sienkiewicz, Troy, G, New Mexico St. Sievers, Eric, TE, Maryland	1969 .1995-96 .1990, 9219602012 .1981-83 .1975-761961 .1960-62 .1960-62 .1961-641990 .2003-12 .2002-05 .2002-05 .2002-05 .2002-05 .2002-05 .2002-05 .1988 .1988-89198519611990-02 .1993-9519611977-81 .1997-99 .1962-65 .1990-912008 .1995-98 .1995-88 .1995-88	Swayne, Harry, T, Rutgers Sweeney, Walt, G, Syracuse Sweet, Joe, WR, Tennessee State Swift, Michael, CB, Austin Peay Sykes, John, RB, Morgan State T Tanner, John, LB, Tennesee State Tanuvasa, Maa, DT, Hawaii Tate, Franklin, LB, No. Carolina Central Taylor, Aaron, OL, Notre Dame Taylor, Brandon, S, Louisiana State Taylor, Brandon, S, Louisiana State Taylor, Jessie, RB, Cincinnati Taylor, John, LB, Hawaii Taylor, Ken, CB, Oregon State Taylor, Kitrick, WR, Washington St. Taylor, Sammie, WR, Grambling Taylor, Shannon, LB, Virginia Teal, Quinton, S, Coastal Carolina Teerlinck, John, DT, Western Illinois Tensi, Steve, QB, Florida State Terry, Adam, T, Syracuse Thaxton, Galand, LB, Wyoming Thaxton, James, TE, Tennessee St. Thelwell, Ryan, WR, Minnesota Thigpen, Yancey, WR, Winston-Salem S Thomas, Bob, K, Notre Dame Thomas, Bob, RB, Arizona State Thomas, Cornell, DE, West Georgia Thomas, Jewerl, RB, San Jose State	1991-961963-73197519971971200119751988-9920121972198719861990-911974-751965-662000197119911973-741998 5t19911985199119851991198519911985199119851991
Sapp, Patrick, LB, Clemson Sartin, Dan, C, Mississippi Sasa, Don, DT, Washington State Savage, Tony, NT, Washington St. Sayers, Ron, RB, Nebraska-Omaha Scafe, Damik, DE, Boston College Scales, Dwight, WR, Grambling Scarber, Sam, RB, New Mexico Scarpitto, Bob, DB, Notre Dame Schleicher, Maury, DE, Penn State Schmedding, Jim, G, Weber State Schilling, Stephen, T, Michigan Schmedding, Jim, G, Weber State Schilling, Stephen, T, Michigan Schwedes, Scott, WR, Syracuse Scifres, Mike, P, Western Illinois Scott, DeQuincy, DT, So. Mississippi Scott, Ian, DT, Florida Scott, Kevin, RB, Stanford Seale, Sam, CB, Western St., Colo. Searcey, Bill, G, Alabama Sears, Jim, S, Southern California Seau, Junior, LB, Southern California Seay, Mark, WR, Long Beach State Selawski, Gene, T, Purdue Selmon, Dewey, MLB, Oklahoma Shaw, Bobby, WR, California Shaw, Pete, S, Northwestern Shaw, Terrance, CB, Stephen F. Austin Shea, Pat, G, Southern California Shelton, Anthony, CB, Tennessee St. Shelton, LJ, T, Eastern Michigan Shields, Billy, T, Georgia Tech Sienkiewicz, Troy, G, New Mexico St. Sievers, Eric, TE, Maryland Siler, Brandon, LB, Florida	19691995-96 .1990, 9219692012 .1981-83 .1975-761961 .1960-62 .1968-70 .2011-12 .1961-64 .1.990 .2003-12 .2002-05 .2008-091988 .1988-8919851960 .1990-02 .1993-9519822004 .1977-81 .1995-99 .1962-65 .1990-912008 .1975-83 .1995-98 .1981-88 .2007-10	Swayne, Harry, T, Rutgers Sweeney, Walt, G, Syracuse Sweet, Joe, WR, Tennessee State Swift, Michael, CB, Austin Peay Sykes, John, RB, Morgan State T Tanner, John, LB, Tennesee State Tanuvasa, Maa, DT, Hawaii Tate, Franklin, LB, No. Carolina Central Taylor, Aaron, OL, Notre Dame Taylor, Brandon, S, Louisiana State Taylor, Brandon, S, Louisiana State Taylor, Jessie, RB, Cincinnati Taylor, John, LB, Hawaii Taylor, Ken, CB, Oregon State Taylor, Kitrick, WR, Washington St. Taylor, Sammie, WR, Grambling Taylor, Shannon, LB, Virginia Teal, Quinton, S, Coastal Carolina Teerlinck, John, DT, Western Illinois Tensi, Steve, QB, Florida State Terry, Adam, T, Syracuse Thaxton, Galand, LB, Wyoming Thaxton, James, TE, Tennessee St. Thelwell, Ryan, WR, Minnesota Thigpen, Yancey, WR, Winston-Salem S Thomas, Bob, K, Notre Dame Thomas, Bob, RB, Arizona State Thomas, Carnell, DE, West Georgia Thomas, Carnell, DE, West Georgia Thomas, Jewerl, RB, San Jose State	1991-961963-73197519971997197519861990-911964200020101974-7519851991199119911991199119911998 5t19911998 5t1991198519911985199119851991
Sapp, Patrick, LB, Clemson Sartin, Dan, C, Mississippi Sasa, Don, DT, Washington State Savage, Tony, NT, Washington St. Sayers, Ron, RB, Nebraska-Omaha Scafe, Damik, DE, Boston College Scales, Dwight, WR, Grambling Scarber, Sam, RB, New Mexico Scarpitto, Bob, DB, Notre Dame Schleicher, Maury, DE, Penn State Schmedding, Jim, G, Weber State Schilling, Stephen, T, Michigan Schwedes, Scott, WR, Syracuse Scifres, Mike, P, Western Illinois Scott, DeQuincy, DT, So. California Schwedes, Scott, WR, Syracuse Scifres, Mike, P, Western Illinois Scott, DeQuincy, DT, So. Mississippi Scott, Ian, DT, Florida Scott, Kevin, RB, Stanford Seale, Sam, CB, Western St., Colo. Searcey, Bill, G, Alabama Sears, Jim, S, Southern California Seay, Mark, WR, Long Beach State Selawski, Gene, T, Purdue Selmon, Dewey, MLB, Oklahoma Shaw, Bobby, WR, California Shaw, Pete, S, Northwestern Shaw, Terrance, CB, Stephen F. Austin Shea, Pat, G, Southern California Shaw, Terrance, CB, Stephen F. Austin Shea, Pat, G, Southern California Shelton, Anthony, CB, Tennessee St. Shelton, L.J., T, Eastern Michigan Shields, Billy, T, Georgia Tech Sienkiewicz, Troy, G, New Mexico St. Sievers, Eric, TE, Maryland Siler, Brandon, LB, Florida Simien, Tracy, LB, Texas Christian	1969 .1995-96 .1990, 9219692012 .1981-83 .1975-761961 .1960-62 .1968-70 .2011-12 .1961-641990 .2003-12 .2003-12 .2002-05 .2008-091988 .1988-891960 .1990-02 .1993-95196119822004 .1977-81 .1995-99 .1962-65 .1990-912008 .19975-83 .1995-98 .1995-98 .1995-98	Swayne, Harry, T, Rutgers Sweeney, Walt, G, Syracuse Sweet, Joe, WR, Tennessee State Swift, Michael, CB, Austin Peay Sykes, John, RB, Morgan State T Tanner, John, LB, Tennesee State Tanuvasa, Maa, DT, Hawaii Tate, Franklin, LB, No. Carolina Central Taylor, Aaron, OL, Notre Dame Taylor, Brandon, S, Louisiana State Taylor, Jessie, RB, Cincinnati Taylor, John, LB, Hawaii Taylor, John, LB, Hawaii Taylor, John, LB, Hawaii Taylor, Kitrick, WR, Washington St. Taylor, Sammie, WR, Grambling Taylor, Shannon, LB, Virginia Teal, Quinton, S, Coastal Carolina Teerlinck, John, DT, Western Illinois Tensi, Steve, QB, Florida State Terry, Adam, T, Syracuse Thaxton, Galand, LB, Wyoming Thaxton, James, TE, Tennessee St. Thelwell, Ryan, WR, Minnesota Thigpen, Yancey, WR, Winston-Salem S Thomas, Bob, K, Notre Dame Thomas, Bob, RB, Arizona State Thomas, Carn, DT, North Carolina Thomas, Cornell, DE, West Georgia Thomas, Jesse, S, Michigan State Thomas, Jesse, S, Michigan State Thomas, Lee, DE, Jackson State Thomas, Lee, DE, Jackson State Thomas, Mike, RB, Nevada-LV	1991-961963-73197519971997199719861986199620101965-6620101974-751985199119911991199219941994199419941994199419981972198019891971-721980
Sapp, Patrick, LB, Clemson Sartin, Dan, C, Mississippi Sasa, Don, DT, Washington State Savage, Tony, NT, Washington St. Sayers, Ron, RB, Nebraska-Omaha Scafe, Damik, DE, Boston College Scales, Dwight, WR, Grambling Scarber, Sam, RB, New Mexico Scarpitto, Bob, DB, Notre Dame Schleicher, Maury, DE, Penn State Schmedding, Jim, G, Weber State Schilling, Stephen, T, Michigan Schmedding, Jim, G, Weber State Schilling, Stephen, T, Michigan Schwedes, Scott, WR, Syracuse Scifres, Mike, P, Western Illinois Scott, DeQuincy, DT, So. Mississippi Scott, Ian, DT, Florida Scott, Kevin, RB, Stanford Seale, Sam, CB, Western St., Colo. Searcey, Bill, G, Alabama Sears, Jim, S, Southern California Seau, Junior, LB, Southern California Seay, Mark, WR, Long Beach State Selawski, Gene, T, Purdue Selmon, Dewey, MLB, Oklahoma Shaw, Bobby, WR, California Shaw, Pete, S, Northwestern Shaw, Terrance, CB, Stephen F. Austin Shea, Pat, G, Southern California Shelton, Anthony, CB, Tennessee St. Shelton, LJ, T, Eastern Michigan Shields, Billy, T, Georgia Tech Sienkiewicz, Troy, G, New Mexico St. Sievers, Eric, TE, Maryland Siler, Brandon, LB, Florida	1969 .1995-96 .1990, 9219692012 .1981-83 .1975-761961 .1960-62 .1968-70 .2011-12 .1961-641990 .2003-12 .2003-12 .2002-05 .2008-091988 .1988-891960 .1990-02 .1993-95196119822004 .1977-81 .1995-99 .1962-65 .1990-912008 .19975-83 .1995-98 .1995-98 .1995-98	Swayne, Harry, T, Rutgers Sweeney, Walt, G, Syracuse Sweet, Joe, WR, Tennessee State Swift, Michael, CB, Austin Peay Sykes, John, RB, Morgan State T Tanner, John, LB, Tennesee State Tanuvasa, Maa, DT, Hawaii Tate, Franklin, LB, No. Carolina Central Taylor, Aaron, OL, Notre Dame Taylor, Brandon, S, Louisiana State Taylor, Brandon, S, Louisiana State Taylor, Jessie, RB, Cincinnati Taylor, John, LB, Hawaii Taylor, Ken, CB, Oregon State Taylor, Kitrick, WR, Washington St. Taylor, Sammie, WR, Grambling Taylor, Shannon, LB, Virginia Teal, Quinton, S, Coastal Carolina Teerlinck, John, DT, Western Illinois Tensi, Steve, QB, Florida State Terry, Adam, T, Syracuse Thaxton, Galand, LB, Wyoming Thaxton, James, TE, Tennessee St. Thelwell, Ryan, WR, Minnesota Thigpen, Yancey, WR, Winston-Salem S Thomas, Bob, K, Notre Dame Thomas, Bob, RB, Arizona State Thomas, Carnell, DE, West Georgia Thomas, Carnell, DE, West Georgia Thomas, Jewerl, RB, San Jose State	1991-961963-73197519971997199719861986199620101965-6620101974-751985199119911991199219941994199419941994199419981972198019891971-721980
Sapp, Patrick, LB, Clemson Sartin, Dan, C, Mississippi Sasa, Don, DT, Washington State Savage, Tony, NT, Washington St. Sayers, Ron, RB, Nebraska-Omaha Scafe, Damik, DE, Boston College Scales, Dwight, WR, Grambling Scarber, Sam, RB, New Mexico Scarpitto, Bob, DB, Notre Dame Schleicher, Maury, DE, Penn State Schmedding, Jim, G, Weber State Schilling, Stephen, T, Michigan Schwedes, Scott, WR, Syracuse Scifres, Mike, P, Western Illinois Scott, DeQuincy, DT, So. California Schwedes, Scott, WR, Syracuse Scifres, Mike, P, Western Illinois Scott, DeQuincy, DT, So. Mississippi Scott, Ian, DT, Florida Scott, Kevin, RB, Stanford Seale, Sam, CB, Western St., Colo. Searcey, Bill, G, Alabama Sears, Jim, S, Southern California Seay, Mark, WR, Long Beach State Selawski, Gene, T, Purdue Selmon, Dewey, MLB, Oklahoma Shaw, Bobby, WR, California Shaw, Pete, S, Northwestern Shaw, Terrance, CB, Stephen F. Austin Shea, Pat, G, Southern California Shaw, Terrance, CB, Stephen F. Austin Shea, Pat, G, Southern California Shelton, Anthony, CB, Tennessee St. Shelton, L.J., T, Eastern Michigan Shields, Billy, T, Georgia Tech Sienkiewicz, Troy, G, New Mexico St. Sievers, Eric, TE, Maryland Siler, Brandon, LB, Florida Simien, Tracy, LB, Texas Christian	1969 .1995-96 .1990, 9219692012 .1981-83 .1975-761961 .1960-62 .1968-70 .2011-12 .1961-641990 .2003-12 .2002-05 .2008-091988 .1988-891960 .1990-02 .1993-951961 .1995-99 .1962-65 .1990-91 .1995-98 .1995-98 .1995-98 .1995-98 .1991-88 .2007-10	Swayne, Harry, T, Rutgers Sweeney, Walt, G, Syracuse Sweet, Joe, WR, Tennessee State Swift, Michael, CB, Austin Peay Sykes, John, RB, Morgan State T Tanner, John, LB, Tennesee State Tanuvasa, Maa, DT, Hawaii Tate, Franklin, LB, No. Carolina Central Taylor, Aaron, OL, Notre Dame Taylor, Brandon, S, Louisiana State Taylor, Jessie, RB, Cincinnati Taylor, John, LB, Hawaii Taylor, John, LB, Hawaii Taylor, John, LB, Hawaii Taylor, Kitrick, WR, Washington St. Taylor, Sammie, WR, Grambling Taylor, Shannon, LB, Virginia Teal, Quinton, S, Coastal Carolina Teerlinck, John, DT, Western Illinois Tensi, Steve, QB, Florida State Terry, Adam, T, Syracuse Thaxton, Galand, LB, Wyoming Thaxton, James, TE, Tennessee St. Thelwell, Ryan, WR, Minnesota Thigpen, Yancey, WR, Winston-Salem S Thomas, Bob, K, Notre Dame Thomas, Bob, RB, Arizona State Thomas, Carn, DT, North Carolina Thomas, Cornell, DE, West Georgia Thomas, Jesse, S, Michigan State Thomas, Jesse, S, Michigan State Thomas, Lee, DE, Jackson State Thomas, Lee, DE, Jackson State Thomas, Mike, RB, Nevada-LV	1991-961963-7319751977197719771978198619861986198619961996199119851991198519911985199119851991198519911985199119851991198519911985199119851991198519911986199119941998
Sapp, Patrick, LB, Clemson Sartin, Dan, C, Mississippi Sasa, Don, DT, Washington State Savage, Tony, NT, Washington St. Sayers, Ron, RB, Nebraska-Omaha Scafe, Damik, DE, Boston College Scales, Dwight, WR, Grambling Scarber, Sam, RB, New Mexico Scarpitto, Bob, DB, Notre Dame Schleicher, Maury, DE, Penn State Schmedding, Jim, G, Weber State Schilling, Stephen, T, Michigan Schmidt, Henry, DT, So. California Schwedes, Scott, WR, Syracuse Scifres, Mike, P, Western Illinois Scott, DeQuincy, DT, So. Mississippi Scott, Ian, DT, Florida Scott, Kevin, RB, Stanford Seale, Sam, CB, Western St., Colo. Searcey, Bill, G, Alabama Sears, Jim, S, Southern California Seau, Junior, LB, Southern California Seay, Mark, WR, Long Beach State Selawski, Gene, T, Purdue Selmon, Dewey, MLB, Oklahoma Shaw, Bobby, WR, California Shaw, Pete, S, Northwestern Shaw, Terrance, CB, Stephen F. Austin Shea, Pat, G, Southern California Shea, Pat, G, Southern California Shea, Pat, G, Southern California Sheiton, Anthony, CB, Tennessee St. Shelton, LJ., T, Eastern Michigan Shields, Billy, T, Georgia Tech Sienkiewicz, Troy, G, New Mexico St. Sievers, Eric, TE, Manyland Simmons, King, S, Texas Tech	1969 .1995-96 .1990, 921960, 921961 .1961-83 .1975-761961 .1960-62 .1961-641990 .2011-12 .1961-641990 .2008-091988 .1988-89196119651960 .1990-02 .1993-95196119822004 .1977-81 .1995-99 .1962-65 .1990-912008 .1975-83 .1995-98 .1981-88 .2007-101997	Swayne, Harry, T, Rutgers Sweeney, Walt, G, Syracuse Sweet, Joe, WR, Tennessee State Swift, Michael, CB, Austin Peay Sykes, John, RB, Morgan State T Tanner, John, LB, Tennesee State Tanuvasa, Maa, DT, Hawaii Tate, Franklin, LB, No. Carolina Central Taylor, Aaron, OL, Notre Dame Taylor, Brandon, S, Louisiana State Taylor, Jessie, RB, Cincinnati Taylor, John, LB, Hawaii Taylor, John, LB, Hawaii Taylor, Ken, CB, Oregon State Taylor, Kitrick, WR, Washington St. Taylor, Sammie, WR, Grambling Taylor, Shannon, LB, Virginia Teal, Quinton, S, Coastal Carolina Teerlinck, John, DT, Western Illinois Tensi, Steve, QB, Florida State Terry, Adam, T, Syracuse Thaxton, Galand, LB, Wyoming Thaxton, James, TE, Tennessee St. Thelwell, Ryan, WR, Minnesota Thomas, Bob, K, Notre Dame Thomas, Bob, K, Notre Dame Thomas, Bob, RB, Arizona State Thomas, Cornell, DE, West Georgia Thomas, Duane, RB, West Texas St. Thomas, Jesse, S, Michigan State Thomas, Jesse, S, Michigan State Thomas, Jewerl, RB, San Jose State Thomas, Jewerl, RB, San Jose State Thomas, Mike, RB, Nevada-LV Thompson, Aundra, WR, E. Texas St.	1991-961963-73197519771977197819791979198719861990-911964200020101974-751965-6620101974-74199819911995199119951991199819911998199119981991199819911998
Sapp, Patrick, LB, Clemson Sartin, Dan, C, Mississippi Sasa, Don, DT, Washington State Savage, Tony, NT, Washington St. Sayers, Ron, RB, Nebraska-Omaha Scafe, Damik, DE, Boston College Scales, Dwight, WR, Grambling Scarber, Sam, RB, New Mexico Scarpitto, Bob, DB, Notre Dame Schleicher, Maury, DE, Penn State Schmedding, Jim, G, Weber State Schilling, Stephen, T, Michigan Schmidt, Henry, DT, So. California Schwedes, Scott, WR, Syracuse Sciffres, Mike, P, Western Illinois Scott, DeQuincy, DT, So. Mississippi Scott, Ian, DT, Florida Scott, Kevin, RB, Stanford Seale, Sam, CB, Western St., Colo. Searcey, Bill, G, Alabama Sears, Jim, S, Southern California Seay, Mark, WR, Long Beach State Selawski, Gene, T, Purdue Selmon, Dewey, MLB, Oklahoma Shaw, Bobby, WR, California Shaw, Pete, S, Northwestern Shaw, Terrance, CB, Stephen F. Austin Shea, Pat, G, Southern California Shelton, Anthony, CB, Tennessee St. Shelton, L.J., T, Eastern Michigan Shields, Billy, T, Georgia Tech Sienkiewicz, Troy, G, New Mexico St. Sievers, Eric, TE, Maryland Siler, Brandon, LB, Florida Simien, Tracy, LB, Texas Christian Simmons, King, S, Texas Tech Simmons, Tony, DE, Tennessee	1969 .1995-96 .1990, 921960, 921961 .1961-83 .1975-761961 .1968-70 .2011-12 .1961-641990 .2003-12 .2002-05 .2008-091988 .1988-89198519611990-02 .1993-9519611990-02 .1993-9519611995-99 .1962-65 .1990-912008 .1975-83 .1995-98 .1995-98 .1995-98 .1995-98 .1995-98 .1995-98 .1995-98 .1995-98 .1995-98 .1995-98 .1991-88 .2007-10199919991987	Swayne, Harry, T, Rutgers Sweeney, Walt, G, Syracuse Sweet, Joe, WR, Tennessee State Swift, Michael, CB, Austin Peay Sykes, John, RB, Morgan State T Tanner, John, LB, Tennesee State Tanuvasa, Maa, DT, Hawaii Tate, Franklin, LB, No. Carolina Central Taylor, Aaron, OL, Notre Dame Taylor, Brandon, S, Louisiana State Taylor, Jessie, RB, Cincinnati Taylor, John, LB, Hawaii Taylor, Ken, CB, Oregon State Taylor, Kitrick, WR, Washington St. Taylor, Sammie, WR, Grambling Taylor, Shannon, LB, Virginia Teal, Quinton, S, Coastal Carolina Teerlinck, John, DT, Western Illinois Tensi, Steve, QB, Florida State Terry, Adam, T, Syracuse Thaxton, Galand, LB, Wyoming Thaxton, James, TE, Tennessee St. Thelwell, Ryan, WR, Minnesota Thigpen, Yancey, WR, Winston-Salem S Thomas, Bob, K, Notre Dame Thomas, Bob, RB, Arizona State Thomas, Cornell, DE, West Georgia Thomas, Dane, RB, West Texas St. Thomas, Jesse, S, Michigan State Thomas, Jesse, S, Michigan State Thomas, Jesse, S, Michigan State Thomas, Jesverl, RB, San Jose State Thomas, Jewerl, RB, San Jose State Thomas, Jewerl, RB, San Jose State Thomas, Jewerl, RB, San Jose State Thomas, Mike, RB, Nevada-LV Thompson, Aundra, WR, E. Texas St. Thompson, Broderick, T, Kansas	1991-961963-73197519971972197519871987198719861990-911964200020101974-751965-6619911973-7419981991199819911973-74199819911973-74199819911973-74199819911973-741998199119741979-80198419891987-92
Sapp, Patrick, LB, Clemson Sartin, Dan, C, Mississippi Sasa, Don, DT, Washington State Savage, Tony, NT, Washington St. Sayers, Ron, RB, Nebraska-Omaha Scafe, Damik, DE, Boston College Scales, Dwight, WR, Grambling Scarber, Sam, RB, New Mexico Scarpitto, Bob, DB, Notre Dame Schleicher, Maury, DE, Penn State Schmedding, Jim, G, Weber State Schilling, Stephen, T, Michigan Schwedes, Scott, WR, Syracuse Scifres, Mike, P, Western Illinois Scott, DeQuincy, DT, So. California Schwedes, Scott, WR, Syracuse Scifres, Mike, P, Western Illinois Scott, DeQuincy, DT, So. Mississippi Scott, Ian, DT, Florida Scott, Kevin, RB, Stanford Seale, Sam, CB, Western St., Colo. Searcey, Bill, G, Alabama Sears, Jim, S, Southern California Seau, Junior, LB, Southern California Seau, Junior, LB, Southern California Seay, Mark, WR, Long Beach State Selawski, Gene, T, Purdue Selmon, Dewey, MLB, Oklahoma Shaw, Bobby, WR, California Shaw, Pete, S, Northwestern Shaw, Terrance, CB, Stephen F. Austin Shaw, Terrance, CB, Stephen F. Austin Shaw, Terrance, CB, Stephen F. Austin Shea, Pat, G, Southern California Shelton, Anthony, CB, Tennessee St. Shelton, LJ., T, Eastern Michigan Shields, Billy, T, Georgia Tech Sienkiewicz, Troy, G, New Mexico St. Sievers, Eric, TE, Maryland Siller, Brandon, LB, Florida Simien, Tracy, LB, Texas Christian Simmons, Tony, DE, Tennessee Simpson, Antoine, DT, Houston Sims, Wes, G, Oklahoma	19691995-961990, 92196920121961-831975-7619611961196119611961196119622003-122002-052008-0919881988198819881986198119601993-921993-9519611962-651995-991962-651995-9919881995-9819872007-10199919871987	Swayne, Harry, T, Rutgers Sweeney, Walt, G, Syracuse Sweet, Joe, WR, Tennessee State Swift, Michael, CB, Austin Peay Sykes, John, RB, Morgan State T Tanner, John, LB, Tennesee State Tanuvasa, Maa, DT, Hawaii Tate, Franklin, LB, No. Carolina Central Taylor, Aaron, OL, Notre Dame Taylor, Brandon, S, Louisiana State Taylor, Jessie, RB, Cincinnati Taylor, John, LB, Hawaii Taylor, John, LB, Hawaii Taylor, Ken, CB, Oregon State Taylor, Kitrick, WR, Washington St. Taylor, Sammie, WR, Grambling Taylor, Shannon, LB, Virginia Teal, Quinton, S, Coastal Carolina Teerlinck, John, DT, Western Illinois Tensi, Steve, QB, Florida State Terry, Adam, T, Syracuse Thaxton, Galand, LB, Wyoming Thaxton, Galand, LB, Wyoming Thaxton, James, TE, Tennessee St. Thelwell, Ryan, WR, Minnesota Thigpen, Yancey, WR, Winston-Salem S Thomas, Bob, K, Notre Dame Thomas, Bob, RB, Arizona State Thomas, Carn, DT, North Carolina Thomas, Carnell, DE, West Georgia Thomas, Jewerl, RB, San Jose State Thomas, Johnny, CB, Baylor Thomas, Jewerl, RB, Son Illinois Thompson, Tommy, RB, So. Illinois Thornton, George, DT, Alabama	1991-961963-731975199719971971200119751988-9919861990-911964200020101974-751965-662010199119851991198519911985199119891991-92
Sapp, Patrick, LB, Clemson Sartin, Dan, C, Mississippi Sasa, Don, DT, Washington State Savage, Tony, NT, Washington St. Sayers, Ron, RB, Nebraska-Omaha Scafe, Damik, DE, Boston College Scales, Dwight, WR, Grambling Scarber, Sam, RB, New Mexico Scarpitto, Bob, DB, Notre Dame Schleicher, Maury, DE, Penn State Schmedding, Jim, G, Weber State Schilling, Stephen, T, Michigan Schwedes, Scott, WR, Syracuse Scifres, Mike, P, Western Illinois Scott, DeQuincy, DT, So. California Schwedes, Scott, WR, Syracuse Scifres, Mike, P, Western Illinois Scott, DeQuincy, DT, So. Mississippi Scott, Ian, DT, Florida Scott, Kevin, RB, Stanford Seale, Sam, CB, Western St., Colo. Searcey, Bill, G, Alabama Sears, Jim, S, Southern California Seay, Mark, WR, Long Beach State Selawski, Gene, T, Purdue Selmon, Dewey, MLB, Oklahoma Shaw, Bobby, WR, California Shaw, Pete, S, Northwestern Shaw, Terrance, CB, Stephen F. Austin Shaw, Pete, S, Northwestern Shaw, Terrance, CB, Stephen F. Austin Shea, Pat, G, Southern California Shelton, Anthony, CB, Tennessee St. Shelton, L.J., T, Eastern Michigan Shields, Billy, T, Georgia Tech Sienkiewicz, Troy, G, New Mexico St. Sievers, Eric, TE, Maryland Siller, Brandon, LB, Florida Simien, Tracy, LB, Texas Christian Simmons, Tony, DE, Tennessee Simpson, Antoine, DT, Houston Sims, Wes, G, Oklahoma Singleton, Ron, T, Grambling	19691995-961990, 9219692012196119611961196119611961196119611961196219631960	Swayne, Harry, T, Rutgers Sweeney, Walt, G, Syracuse Sweet, Joe, WR, Tennessee State Swift, Michael, CB, Austin Peay Sykes, John, RB, Morgan State T Tanner, John, LB, Tennesee State Tanuvasa, Maa, DT, Hawaii Tate, Franklin, LB, No. Carolina Central Taylor, Aaron, OL, Notre Dame Taylor, Brandon, S, Louisiana State Taylor, Jessie, RB, Cincinnati Taylor, Jessie, RB, Cincinnati Taylor, John, LB, Hawaii Taylor, Sammie, WR, Grambling Taylor, Sammie, WR, Grambling Taylor, Shannon, LB, Virginia Teal, Quinton, S, Coastal Carolina Teal, Quinton, S, Coastal Carolina Tearlinck, John, DT, Western Illinois Tensi, Steve, QB, Florida State Terry, Adam, T, Syracuse Thaxton, Galand, LB, Wyoming Thaxton, James, TE, Tennessee St. Thelwell, Ryan, WR, Minnesota Thigpen, Yancey, WR, Winston-Salem S Thomas, Bob, RB, Arizona State Thomas, Campll, DE, West Georgia Thomas, Cornell, DE, West Georgia Thomas, Joane, RB, West Texas St. Thomas, Jesse, S, Michigan State Thomas, Jese, B, Jackson State Thomas, Jee, DE, Jackson State Thomas, Jeke, RB, Nevada-LV Thompson, Aundra, WR, E. Texas St. Thompson, Broderick, T, Kansas Thompson, Tommy, RB, So. Illinois Thornton, George, DT, Alabama Thrift, Cliff, LB, E. Central Oklahoma	1991-961963-73197519771977197719771978197819781986199620101974-751965-6620101971-7219851991198519911973-742010-121973-742010-121973-742010-121973-742010-121973-742010-12199419721994197219941972199419721979-8019811987-921979-84
Sapp, Patrick, LB, Clemson Sartin, Dan, C, Mississippi Sasa, Don, DT, Washington State Savage, Tony, NT, Washington St. Sayers, Ron, RB, Nebraska-Omaha Scafe, Damik, DE, Boston College Scales, Dwight, WR, Grambling Scarber, Sam, RB, New Mexico Scarpitto, Bob, DB, Notre Dame Schleicher, Maury, DE, Penn State Schmedding, Jim, G, Weber State Schilling, Stephen, T, Michigan Schwedes, Scott, WR, Syracuse Scifres, Mike, P, Western Illinois Scott, DeQuincy, DT, So. California Schwedes, Scott, WR, Syracuse Scifres, Mike, P, Western Illinois Scott, DeQuincy, DT, So. Mississippi Scott, Ian, DT, Florida Scott, Kevin, RB, Stanford Seale, Sam, CB, Western St., Colo. Searcey, Bill, G, Alabama Sears, Jim, S, Southern California Seau, Junior, LB, Southern California Seau, Junior, LB, Southern California Seay, Mark, WR, Long Beach State Selawski, Gene, T, Purdue Selmon, Dewey, MLB, Oklahoma Shaw, Bobby, WR, California Shaw, Pete, S, Northwestern Shaw, Terrance, CB, Stephen F. Austin Shaw, Terrance, CB, Stephen F. Austin Shaw, Terrance, CB, Stephen F. Austin Shea, Pat, G, Southern California Shelton, Anthony, CB, Tennessee St. Shelton, LJ., T, Eastern Michigan Shields, Billy, T, Georgia Tech Sienkiewicz, Troy, G, New Mexico St. Sievers, Eric, TE, Maryland Siller, Brandon, LB, Florida Simien, Tracy, LB, Texas Christian Simmons, Tony, DE, Tennessee Simpson, Antoine, DT, Houston Sims, Wes, G, Oklahoma	19691995-961990, 921969201219611966-9619611966-6219611961196119611961196119611961196119651961196519601961196519611965196019931983198519601995-99198119851995-99198720081995-981995-981995-981995-98199719971997	Swayne, Harry, T, Rutgers Sweeney, Walt, G, Syracuse Sweet, Joe, WR, Tennessee State Swift, Michael, CB, Austin Peay Sykes, John, RB, Morgan State T Tanner, John, LB, Tennesee State Tanuvasa, Maa, DT, Hawaii Tate, Franklin, LB, No. Carolina Central Taylor, Aaron, OL, Notre Dame Taylor, Brandon, S, Louisiana State Taylor, Jessie, RB, Cincinnati Taylor, John, LB, Hawaii Taylor, John, LB, Hawaii Taylor, Ken, CB, Oregon State Taylor, Kitrick, WR, Washington St. Taylor, Sammie, WR, Grambling Taylor, Shannon, LB, Virginia Teal, Quinton, S, Coastal Carolina Teerlinck, John, DT, Western Illinois Tensi, Steve, QB, Florida State Terry, Adam, T, Syracuse Thaxton, Galand, LB, Wyoming Thaxton, Galand, LB, Wyoming Thaxton, James, TE, Tennessee St. Thelwell, Ryan, WR, Minnesota Thigpen, Yancey, WR, Winston-Salem S Thomas, Bob, K, Notre Dame Thomas, Bob, RB, Arizona State Thomas, Carn, DT, North Carolina Thomas, Carnell, DE, West Georgia Thomas, Jewerl, RB, San Jose State Thomas, Johnny, CB, Baylor Thomas, Jewerl, RB, Son Illinois Thompson, Tommy, RB, So. Illinois Thornton, George, DT, Alabama	1991-961973197519771977197719771987198719861990-911964200020101974-751998-991974-751998199119851991198519911985199119851991198619911986199119881973-74199819711960198419891971-721970198419891971-7219741991-9219741991-9219741991-921979-841991-92

2013 M	IEDIA GUIDI
olbert, Mike, FB, Coastal Carolina	2008-11
olliver, Billy Joe, QB, Texas Tech	1989-90
omlinson, LaDainian, RB, TCU	2001-09
oth, Tom, T, Western Michigan	1990
ovar, Steve, LB, Ohio State	.1998, 2000
rapp, Richard, WR, Florida	1969
ravenio, Herb, K, Texas College	1964-65
ucker, Jyles, LB, Wake Forest	2007-10
uckett, Phil, WR, Weber State	1968
uinei, Van, DE, Arizona	1997
uipulotu, Peter, RB, Brigham Young .	1992
urner, John, DB, Miami, Fla	
urner, Michael, RB, No. Illinois	2004-07
urner, Nate, WR, Nevada-Las Vegas	
urner, Scott, CB, Illinois	
uthill, James, K, Cal Poly-SLO	
yler, Maurice, S, Morgan State	1975
U-V	
Jmphrey, Rich, G, Colorado	1985
Jnitas, Johnny, QB, Louisville	1973
Inrein, Terry, NT, Colorado State	1986-87
Jsher, Darryl, WR-KR, Illinois	1989

Umphrey, Rich, G, Colorado	1985
Unitas, Johnny, QB, Louisville	1973
Unrein, Terry, NT, Colorado State	1986-87
Usher, Darryl, WR-KR, Illinois	1989
VanBuren, Courtney, T, ArkPine Bluff .	2003-04
Van Raaphorst, Dick, K, Ohio State	1966-67
Vanhorse, Sean, CB, Howard	1992-94
Vanover, Tamarick, WR, Florida State .	2002
Vasquez, Louis, G, Texas Tech	2009-12
Vertefeuille, Brian, G, Idaho State	1974
Vlasic, Mark, QB, Iowa	987-88, 90
Volek, Billy, QB, Fresno State 2006	5-07, 09-11

voiek, billy, QB, Fresho State 2000	07,05 11
W	100/
Wagner, Bryan, P, Cal State-Northridge	
Walczak, Mark, TE, Arizona	1989, 91
Walker, Derrick, TE, Michigan	1990-93
Walker, Jeff, G, Memphis	1986
Walker, Wayne, WR, Texas Tech	1989
Wallace, C.J., S, Washington	2011
Wallace, Henry, CB, Pacific	
Waller, Ron, RB, Maryland	
Walters, Bryan, WR-KR, Cornell	
Walters, Danny, CB, Arkansas	
Ware, Timmie, WR, So. California	
Warren, Jim, DB, Illinois	
Washington, Joe, RB, Oklahoma	
Washington, Kelley, WR, Tennessee	
Washington, Russ, T, Missouri	
Waters, Anthony, LB, Clemson	
Watkins, Pat, S, Florida State	
Watts, Ted, S. Texas Tech	1987
Webb, Jimmy, DT, Mississippi State	
Weddle, Eric, S, Utah	
Weldon, Casey, QB, Florida State	
Welker, Wes, WR, Texas Tech	
Wells, Reggie, T, Clarion	2012
Wells, Robert, T, Johnson C. Smith	
Wenzel, Ralph, G, San Diego State	
Wersching, Ray, K, California	
West, Jeff, P, Cincinnati	
Westmoreland, Dick, CB, No. Car. A&T .	
Wheeler, Dwight, G, Clemson	
Whelihan, Craig, QB, Pacific	
White, Andre, TE, Florida A&M	
White, Ed, G, California	
White, Lee, RB, Weber State	
White, Ray, LB, Syracuse	
White, Reggie, DT, No. Carolina A&T	
Whitehead, Bud, S, Florida State	
Whitehurst, Charlie, QB, Clemson	
Whitley, Curtis, C, Clemson	
Whitman, Josh, TE, Illinois	
Whitmyer, Nat, CB, Washington	
Wilcher, Mike, LB, North Carolina	
Wiley, Marcellus, DE, Columbia	
Wilhelm, Matt, LB, Ohio State	
Wilkerson, Doug, G, No. Carolina Cent.	
Williams, Al, WR, Nevada	
Williams, Clarence, RB, So. Carolina	
Williams, Dave, WR, Washington	
Williams, Demorrio, LB, Nebraska	
Williams, Eric, LB, Southern California	
Williams, Gerome, S, Houston	
Williams, Henry, CB, San Diego State	
Williams, Jamal, DT, Oklahoma St	
Williams, Jeff, T, Rhode Island	
Williams, Jerrol, OLB, Purdue Williams, Lee, DE, Bethune-Cookman	
vvimaris, Lee, DE, Detriurie Cookilldil	± JU4-JU

Williams, Lester, NT, Miami, Fla	Winter, Blaise, DE, Syracuse1986-87, 92-94	
Williams, Mike, CB, Louisiana St 1975-82	Withrow, Cal, C, Kentucky1970	Youn
Williams, Sam, S, California1974-75	Withrow, Cory, C, Washington St 2006-07	Youn
Williams, Sammy, T, Oklahoma2002	Wojcik, Greg, DT, So. California	Youn
Williams, Tom, DT, California-Davis 1970-71	Womble, Royce, FL, North Texas1960	Youn
Wilson, Earl, DE, Kentucky	Wood, Dick, QB, Auburn	Youn
Wilson, Jerry, S, Southern, La2002-05	Wood, Mike, K, SW Missouri	Youn
Wilson, Karl, DE, Louisiana State1987-88	Woodard, Ken, LB, Tuskegee	Zacha
Wilson, Kion, LB, South Florida	Woodcock, John, DE, Hawaii1981-82	Zand
Wilson, Kris, TE, Pittsburgh2008-10	Woods, Don, RB, New Mexico1974-80	Zema
Wilson, Walter, WR, East Carolina1990	Wright, Ernie, T, Ohio State1960-67, 72	
Windt, Mike, LB, Cincinnati2010-12	Wright, Shareece, CB, Southern California2011-12	

Y-Z ng, Duane, TE, Michigan State 1991-95 ng, Rickey, RB, Jackson State 1975-77 ng, Wilbur, DE, William Penn, Iowa . . .1978-82 nan, Bob, S, Wisconsin 1960-61, 65-66

ALL-TIME COLLEGES

Abilene Christian
Alabama
Alabama-Birmingham1
Albany1
Alcorn A&M
Alcorn State
American International, Mass 1
Appalachian State
Arizona12
Arizona State12
Arkansas12
Arkansas-Pine Bluff
Arkansas State1
Arkansas Tech1
Auburn
Austin Peay1
Baylor
Bethune-Cookman
Bloomsberg, Pa
Boise State
Boston University
Bowling Green2
Brigham Young
Buffalo1
California
California-Davis
California Lutheran
Cal Poly-Pomona1
Cal Poly-San Luis Obispo2
Cal State-Fullerton 2
Cal State-Los Angeles 3
Cal State-Northridge1
Cal State-Sacramento1
Carthage, Wis
Central Florida
Central Florida CC
Central Michigan
Central Oklahoma
The Citadel
Clarion, Pa
Clark, Ga
Clemson
Coastal Carolina2
Colgate1
Colorado
Colorado State7
Columbia
Concordia, Quebec
Connecticut
Cornell2
Dartmouth1
Dayton
Drake
Duke
East Texas State
Eastern Kentucky2
Eastern Michigan
Eastern Washington2
Fayetteville State
Florida
Florida A&M 5
Florida International

Florida State18

Fresno State13
Furman1
Georgia8
Georgia Tech8
Grambling
Hampton, Va
Hawaii 8
Heidelberg, Ohio
Henderson State, Ark
Hofstra1
Holy Cross1
Houston
Howard
Idaho3
Idaho State2
Illinois10
Illinois State
Indiana6
Indiana. Pa
Indiana State2
lowa12
lowa State6
Jackson State7
Jacksonville1
Jacksonvillo Stato Ala 1
Johnson C. Smith
Kansas11
Kansas State
Kent State
Kentucky
Lakeland, Wis
Lamar
Lambuth
Liberty
Lincoln, Mo
Livingston Ala 1
Livingston, Ala
Livingston, Ala. 1 Long Beach State 9 Louisiana-Lafayette 2 Louisiana-Monroe 4 Louisiana State 18 Louisiana Tech 3 Louisville 4 Maine 1 Marshall 3
Livingston, Ala. .1 Long Beach State .9 Louisiana-Lafayette .2 Louisiana-Monroe .4 Louisiana State .18 Louisiana Tech .3 Louisville .4 Maine .1 Marshall .3 Maryland .10
Livingston, Ala. 1 Long Beach State 9 Louisiana-Lafayette 2 Louisiana State 18 Louisiana Tech 3 Louisville 4 Maine 1 Maryland 10 Maryland-Eastern Shore 1
Livingston, Ala. 1 Long Beach State 9 Louisiana-Lafayette 2 Louisiana State 18 Louisiana Tech 3 Louisville 4 Maine 1 Maryland 10 Maryland-Eastern Shore 1
Livingston, Ala. 1 Long Beach State 9 Louisiana-Lafayette 2 Louisiana Monroe .4 Louisiana State .18 Louisiana Tech .3 Louisville .4 Maine .1 Marshall .3 Maryland .10 Maryland-Eastern Shore .1 McMurray, Tex. .1 McNeese State .3
Livingston, Ala. 1 Long Beach State 9 Louisiana-Lafayette 2 Louisiana-Monroe 4 Louisiana State 18 Louisiana Tech 3 Louisville 4 Maine 1 Marshall 3 Maryland 10 Maryland-Eastern Shore 1 McNurray, Tex 1 McNeese State 3 Memphis 9
Livingston, Ala. 1 Long Beach State 9 Louisiana-Lafayette 2 Louisiana State 18 Louisiana Tech 3 Louisiville 4 Maine 1 Marshall 3 Maryland-Eastern Shore 1 McNery, Tex 1 McNeese State 3 Memphis 9 Mesa, Colo. 2
Livingston, Ala. 1 Long Beach State 9 Louisiana-Lafayette 2 Louisiana State 18 Louisiana Tech 3 Louisile 4 Maine 1 Marshall 3 Maryland 10 Maryland-Eastern Shore 1 McMurray, Tex 1 McNeese State 3 Memphis 9 Mesa, Colo 2 Miami, Fla 9
Livingston, Ala. 1 Long Beach State 9 Louisiana-Lafayette 2 Louisiana State 18 Louisiana Tech 3 Louisiana Tech 4 Maine 1 Marshall 3 Maryland 10 Maryland-Eastern Shore 1 McMurray, Tex 1 McNeese State 3 Memphis 9 Mesa, Colo 2 Miami, Fla 9 Miami, Fla 9 Miami, Ohio 4
Livingston, Ala. 1 Long Beach State 9 Louisiana-Lafayette 2 Louisiana-Monroe 4 Louisiana State 18 Louisiana Tech 3 Louisiville 4 Maine 1 Marshall 3 Maryland 10 Maryland-Eastern Shore 1 McNeese State 3 McNeese State 3 Memphis 9 Mesa, Colo. 2 Miami, Fla. 9 Miami, Ohio 4 Michinan 10
Livingston, Ala. 1 Long Beach State 9 Louisiana-Lafayette 2 Louisiana-Monroe 4 Louisiana State 18 Louisiana Tech 3 Louisiville 4 Maine 1 Marshall 3 Maryland 10 Maryland-Eastern Shore 1 McNuese State 3 McNeese State 3 Memphis 9 Mesa, Colo 2 Miami, Fla 9 Miami, Ohio 4 Michigan 10 Michigan State 15
Livingston, Ala. 1 Long Beach State 9 Louisiana-Lafayette 2 Louisiana State 18 Louisiana Tech 3 Louisiana Tech 4 Maine 1 Marshall 3 Maryland 10 Maryland-Eastern Shore 1 McNurray, Tex 1 McNeses State 3 Memphis 9 Mesa, Colo. 2 Miami, Fla. 9 Miami, Ohio 4 Michigan 10 Michigan State 15 Millersville, Pa 1
Livingston, Ala. 1 Long Beach State 9 Louisiana-Lafayette 2 Louisiana State 18 Louisiana Tech 3 Louisiana Tech 4 Maine 1 Marshall 3 Maryland 10 Maryland-Eastern Shore 1 McMurray, Tex 1 McNeese State 3 Memphis 9 Mesa, Colo. 2 Miami, Fla 9 Miami, Ohio 4 Michigan 10 Michigan State 15 Millersville, Pa 1 Minnesota 7
Livingston, Ala. 1 Long Beach State 9 Louisiana-Lafayette 2 Louisiana State 18 Louisiana Tech 3 Louisiana Tech 4 Maine 1 Marshall 3 Maryland 10 Maryland-Eastern Shore 1 McMurray, Tex 1 McNeese State 3 Memphis 9 Mesa, Colo 2 Miami, Fla 9 Miami, Ohio 4 Michigan 10 Michigan State 15 Millersville, Pa. 1 Minnesota 7 Mississippi 10
Livingston, Ala. 1 Long Beach State 9 Louisiana-Lafayette 2 Louisiana-Monroe 4 Louisiana State 18 Louisiana Tech 3 Louisiana Tech 4 Maine 1 Marshall 3 Maryland 10 Maryland-Eastern Shore 1 McNeese State 3 McNeese State 3 Memphis 9 Mesa, Colo. 2 Miami, Ohio 4 Michigan 10 Michigan State 15 Millersville, Pa. 1 Minnesota 7 Mississippi 10
Livingston, Ala. 1 Long Beach State 9 Louisiana-Lafayette 2 Louisiana-Monroe 4 Louisiana State 18 Louisiana Tech 3 Louisiana Tech 4 Maine 4 Marshall 3 Maryland 10 Maryland-Eastern Shore 1 McNeese State 3 McNeese State 3 Memphis 9 Mesa, Colo. 2 Miami, Fla. 9 Miami, Ohio 4 Michigan 10 Michigan State 15 Millersville, Pa. 1 Mississippi 10 Mississippi College 1 Mississippi State 5
Livingston, Ala. 1 Long Beach State 9 Louisiana-Lafayette 2 Louisiana-Monroe 4 Louisiana State 18 Louisiana Tech 3 Louisiana Tech 4 Maine 4 Marshall 3 Maryland 10 Maryland-Eastern Shore 1 McNeese State 3 Memphis 9 Mesa, Colo. 2 Miami, Fla. 9 Michigan 10 Michigan State 15 Millersville, Pa. 1 Mississippi 10 Mississippi College 1 Mississippi State 5 Missouri 6
Livingston, Ala. 1 Long Beach State 9 Louisiana-Lafayette 2 Louisiana-Monroe 4 Louisiana State 18 Louisiana Tech 3 Louisiana Tech 4 Maine 4 Marshall 3 Maryland 10 Maryland-Eastern Shore 1 McNeese State 3 McNeese State 3 Memphis 9 Mesa, Colo. 2 Miami, Fla. 9 Miami, Ohio 4 Michigan 10 Michigan State 15 Millersville, Pa. 1 Mississippi 10 Mississippi College 1 Mississippi State 5

Mt. San Antonio1

INEDIASKA-UITIATIA
Nevada
Nevada-Las Vegas6
New Hampshire2
New Haven
New Mexico
New Mexico State 6
No College 5 Norfolk State 3 North Alabama 1
Norfolk State 3
North Alabama 1
North Carolina 11
North Carolina
North Carolina Central
North Carolina Central
North Carolina State9 North Central Illinois1
North Central IIII IOIS
North Texas
Northern Arizona3 Northern Colorado1
Northern Colorado
Northern Illinois
Northern Iowa
Northwestern
Northwestern Oklahoma State1
Notre Dame
Occidental 2
Ohio State
Oklahoma14 Oklahoma State9
Oklahoma State9
Oregon
Oregon
Oregon Tech
Oregon Tech
Penn Military1
Penn State 12
Penn State
Portland State
Princeton 1
Princeton
Rhode Island1
Rice3
NICE
Richmond
RODERT MORRIS
Robert Morris
Saginaw Valley State
Sam Houston State
San Diego State
San Francisco State
San Jose State
Santa Clara
SE Louisiana2 Sonoma State1
Sonoma State
South Carolina
South Carolina State
South Dakota State3
South Florida
Southern California39
Southern California
Southern Illinois
Southern Illinois
Southern Methodist
Southern Mississinni 2
Southern Methodist
Stanford 10
Stanford
SW Missouri

SW Texas State 2

Syracuse	1
Temple	
Tennessee	
Tennessee-Chattanooga	_
Tennessee State	
Texas	
Texas A&I	•
Texas A&M	
Toyac Christian	_
Texas Christian Texas College	•
Texas-El Paso	•
Texas Southern	•
Texas State	
Toyas Tosh	•
Texas Tech	•
Texas Western	•
Toledo	•
Troy	
Tulane	
Tulsa	
Tuskegee	
UCLA	L
United States International	
Utah	
Utah State	
Vanderbilt	
Villanova	
Virginia	
Virginia Tech	
Virginia Union	
Wake Forest	
Washington	L
Washington State	L
Weber State	
West Chester	
West Georgia	
West Texas State	
West Virginia	
Western Illinois	
Western Kentucky Western Michigan	
Western Michigan	
Western Ontario	
Western State, Colo	
Wichita State	
William & Mary	
William Penn, İowa	
Williams, Mass.	
Winston-Salem State	
Wisconsin	1
Wyoming	
Yale	
Youngstown State	
ŭ	

ALL-TIME NUMERICAL ROSTER

1	Ricardo, Benny, K (1984)	15	Mercer, Mike, K (1970)	23	Gayle, Shaun, SS (1995)
1	Sullivan, Kent, P (1993)	15	Wersching, Ray, K (1973-75)*	23	Williams, Gerome, S (1997-98)
2	Mojsiejenko, Ralf, P-K (1985-88)	15	Fritsch, Toni, K (1976)	23	Jenkins, DeRon, CB (2000)
2	Bennett, Darren, P (1995-03) Agajanian, Ben, K (1960-61, 1964)	15 15	Archer, David, QB (1989) Philcox, Todd, QB (1997)	23 24	Jammer, Quentin, CB (2002-12) Hayes, Luther, SE (1961)
3	Bahr, Chris, K (1989)	15	Goodman, Richard, WR (2010-12)	24	Alworth, Lance, FL (1962)*
3	Carney, John, K (1990-00)	16	Keckin, Val, QB (1962)	24	Kinderman, Keith, RB (1963-64)
3	Brown, Kris, K (2010)	16	Longley, Clint, QB (1976)	24	Howard, Bob, CB (1967-74)
4	Roberts, George, P (1981)	16	Wood, Mike, K (1979-80)	24	Owens, Artie, WR (1979)*
4	Gaffney, Jeff, K (1987)	16	Thomas, Bob, K (1985)	24	Washington, Joe, RB (1976-77)
4	Harbaugh, Jim, QB (1999-00)	16	Malone, Mark, QB (1988)	24	McPherson, Miles, S (1982-85)
5	Colbert, Lewis, P (1989)	16	Gagliano, Bob, QB (1991-92)	24	Smith, Johnny Ray, CB (1984)
5 5	Whelihan, Craig, QB (1995-98) Richey, Wade, K (2001-02)	16 16	Leaf, Ryan, QB (1998-00) Rayner, Dave, K (2007)	24 24	Taylor, Ken, CB (1986) Anderson, Anthony, S (1987)
5	Scifres, Mike, P (2003-12)	16	Banks, Gary, WR (2010)	24	Scott, Kevin, RB (1988)
6	Wersching, Ray, K (1976)*	17	Laraba, Bob, QB-LB (1960-61)	24	Lyles, Lester, SS (1989-90)
6	Benirschke, Rolf, K (1977-86)	17	Enis, Hunter, QB (1961)	24	Richard, Stanley, FS (1991-94)
6	DeLine, Steve, K (1988)	17	Greene, Tom, QB (1961)	24	Hayden, Aaron, RB (1995-96)
6	Turner, Nate, WR (2001)	17	Wood, Dick, QB (1962)	24	Pegram, Erric, RB (1997)
6	Whitehurst, Charlie, QB (2006)	17	Freitas, Jesse, QB (1974-75)	24	Brown, Fakhir, CB (1999-00)
7	Carter, Virgil, QB (1975)	17	Partridge, Rick, P (1980)	24	Milburn, Glyn, RB (2001)
7 7	Bell, Eddie, WR (1976) Buford, Maury, P (1982-84)	17 17	Friesz, John, QB (1990-91, 93) Tuthill, James, K (2002)	24 24	Chatman, Jesse, RB (2002-04) Lott, Andre, S (2006)
7	Mathison, Bruce, QB (1983-84, 86)	17	Rivers, Philip, QB (2004-12)	24	Gordon, Cletis, CB (2006-08)
7	Neuheisel, Rick, QB (1987)	18	Rote, Tobin, QB (1963-64)	24	Mathews, Ryan, RB (2010-12)
7	Reveiz, Fuad, K (1990)	18	Stephenson, Kay, QB (1967)	25	Gibson, Claude, CB (1961-62)
7	Davis, Greg, K (1997)	18	Joiner, Charlie, WR (1976-86)	25	Westmoreland, Dick, CB (1963-65)
7	Flutie, Doug, QB (2001-04)	19	Clatterbuck, Bobby, QB (1960)	25	Newell, Steve, WR (1967)
7	Volek, Billy, QB (2006-07, 09-11)	19	Alworth, Lance, FL (1963-70)*	25	LeVias, Jerry, WR (1971-74)
8	West, Jeff, P (1979)*	19	Unitas, Johnny, QB (1973)	25	Tyler, Maurice, S (1975)
8	Prokop, Joe, P (1987)	19	Jeffrey, Neal, QB (1976)	25	Cappelletti, John, FB (1980-83)
8	llesic, Hank, P (1989) Salisbury, Sean, QB (1996)	19 20	Munson, Bill, QB (1977) Ford, Fred, RB (1960)	25 25	Morris, Wayne, RB (1984) Glenn, Vencie, FS (1986-90)
8	Weldon, Casey, QB (1997)	20	Thomas, Jesse, S (1960)	25	Vanhorse, Sean, CB (1992-94)
8	Christie, Steve, K (2001-03)	20	McDougall, Gerry, RB (1962-64, 68)	25	Bradford, Paul, CB (1997)
9	Gerela, Roy, K (1979)	20	Farr, Miller, CB (1965-66)	25	Rusk, Reggie, S (1999-00)
9	Herrmann, Mark, QB (1985-87)	20	Smith, Russ, RB (1967-70)	25	Molden, Alex, CB (2001-02)
9	McMahon, Jim, QB (1989)	20	Garrett, Mike, RB (1970-73)	25	Fletcher, Jamar, CB (2004-05)
9	Wagner, Bryan, P (1994)	20	Rodgers, Johnny, WR-RB (1977-78)	25	Cromartie, Antonio, CB (2006)*
9	Brees, Drew, QB (2001-05)	20	Henderson, Reuben, CB (1983-84)	25 25	Ellison, Kevin, S (2009)
9 10	Novak, Nick, K (2011-12) McClard, Bill, K (1972)	20 20	Davis, Wayne, CB (1985-86) Redden, Barry, RB (1987-88)	26	Stuckey, Darrell, S (2010-12) Sears, Jim, S (1960)
10	Douglass, Bobby, QB (1975)	20	Nelson, Darrin, RB (1989-90)	26	Roberson, Bo, WR (1961)
10	Hoopes, Mitch, P (1976)	20	Samuels, Chris, RB (1991)	26	Coan, Bert, RB (1962)
10	Olander, Cliff, QB (1977-79)	20	Means, Natrone, RB (1993-95, 98-99)	26	Carson, Kern, HB (1965)
10	Kelley, Mike, QB (1987)	20	Dumas, Michael, S (1997, 2000)*	26	Hubbert, Brad, RB (1967-70)
10	Abbott, Vince, K (1987-88)	20	Wilson, Jerry, S (2002-05)	26	Jones, Clint, RB (1973)
10	Kidd, John, P (1990-94)	20	McCree, Marlon, S (2006-07)	26	Atkins, Dave, RB (1975)
10 11	Kaeding, Nate, K (2004-12) Luther, Ed, QB (1980-84)	20 21	Cason, Antoine, CB (2008-12) Hadl, John, QB (1962-72)	26 26	Mitchell, Lydell, RB (1978-79) Jackson, Bernard, CB (1980)
11	Tolliver, Billy Joe, OB (1989-90)	21	Bonner, Glen, RB (1974-75)	26	Dykes, Donald, CB (1982)
11	Brohm, Jeff, OB (1994)	21	Duren, Clarence, S (1977)	26	James, Lionel, RB-KR (1984-88)
11	Everett, Jim, QB (1997)	21	Brooks, James, RB (1981-83)	26	Usher, Darryl, WR-KR (1989)
11	Ross, Micah, WR (2003-04)	21	McGee, Buford, RB (1984-86)	26	Lilly, Sam, CB (1990)
11	Naanee, Legedu, TE-WR (2008-10)*	21	McConkey, Phil, WR-PR (1989)	26	Fields, Floyd, S (1991-93)
11	Royal, Eddie, WR (2012)	21	Gordon, Darrien, CB (1993-96)	26	Orlando, Bo, FS (1995)
12 12	Harris, James, QB (1977-81) Dufek, Joe, QB (1985)	21 21	Metcalf, Eric, WR-KR (1997) Tomlinson, LaDainian, RB (2001-09)	26 26	Lewis, Darryll, CB (1999-00) Castille, Simeon, CB (2009)
12	Laufenberg, Babe, QB (1985, 1988)	22	Lincoln, Keith, RB (1961-66, 68)	26	Watkins, Pat, S (2010)
12	Flick, Tom, OB (1986)	22	Post, Dick, RB (1967-70)	26	Wallace, C.J., S (2011)
12	Humphries, Stan, QB (1992-97)	22	Hayes, Tom, CB (1976)	26	Bigby, Atari, S (2012)
12	Kramer, Erik, QB (1999)	22	Thomas, Mike, RB (1979-80)	27	Waller, Ron, RB (1960)
12	Crayton, Patrick, WR (2010-11)	22	Byrd, Gill, CB (1983-92)	27	McNeil, Charlie, CB (1960-64)
12	Meachem, Robert, WR (2012)	22	Culver, Rodney, RB (1995)*	27	Garrison, Gary, SE (1966-76)
13 13	Tensi, Steve, QB (1965-66) Clark, Wayne, QB (1970-73)	22 22	Brew, Dorian, CB (1997) Spencer, Jimmy, CB (1998-99)	27 27	Edwards, Glen, FS (1978-81) Allen, Jeff, CB (1982)
13	Horn, Don, OB (1974)	22	Denton, Tim, CB (2000)	27	Turner, John, DB (1984)
13	Vlasic, Mark, QB (1987-88, 90)	22	Harrison, Lloyd, CB (2001)	27	O'Bard, Ron, CB (1985)
13	Brennan, Brian, WR (1992)	22	Davis, Sammy, CB (2003-05)	27	Hunter, Daniel, CB (1986-87)
13	Gilbert, Gale, QB (1994-95)	22	Hester, Jacob, RB-FB (2008-11)	27	Floyd, Victor, RB (1989)
13	Moreno, Moses, QB (1999-00)	22	Carr, Chris, CB-KR (2012)	27	Frank, Donald, CB (1990-93)
13	Floyd, Malcom, WR (2004)*	23	Lowe, Paul, RB (1960-68)	27	Swift, Michael, CB (1997)
13 13	Walters, Bryan, WR (2011) Ajirotutu, Seyi, WR (2012)*	23 23	Montgomery, Mike, RB (1971) Jones, Ray, CB (1972)	27 27	Dimry, Charles, CB (1998-99) Darden, Tony, QB (2000)
13	Ajirotutu, Seyi, WR (2012)* Domres, Marty, QB (1969-71)	23	Hoev, George, CB (1972)	27	Cody, Tay, CB (2001-03)
14	Fouts, Dan, QB (1973-87)	23	Smith, Charlie, RB (1975)	27	Jue, Bhawoh, FS (2005-06)
15	Kemp, Jack, QB (1960-62)	23	Morris, Mercury, RB (1976)	27	Oliver, Paul, S (2008-11)
15	Breaux, Don, QB (1964-65)	23	Phillips, Irvin, CB (1981)	28	Womble, Royce, FL (1960)
15	Henning, Dan, QB (1966)	23	Walters, Danny, CB (1983-87)	28	Mendez, Mario, WR (1964)
15	Brittenum, Jon, QB (1968)	23	Bennett, Roy, CB (1988-89)	28	Speights, Dick, WR (1968)
15	Mikolajewski, Pete, QB (1969)	23	Shelton, Anthony, CB (1990-91)	28	McGee, Willie, CB (1973)

					HISTO
28	Buchanon, Willie, CB (1979-82)	33	McClain, Le'Ron, FB (2012)	41	Spillman, C.J., FS (2009-10)
28	Greene, Ken, S (1983-84)	34	Zeman, Bob, S (1960-61, 65-66)	41	Lynch, Corey, S (2012)
28	Croudip, David, CB (1985)	34	Dragon, Oscar, RB (1972)	42	Fenner, Lane, WR (1968)
28 28	Rockford, Jim, CB (1985) Hudson, Mike, S (1987)	34 34	Young, Rickey, RB (1975-77) Harrington, LaRue, RB (1980)	42 42	Smith, Dave, RB (1970) Taylor, Jessie, RB (1972)
28	Watts, Ted, S (1987)	34	Patterson, Elvis, CB (1987-89)	42	Fuller, Mike, S (1975-80)
28	Smith, Elliot, CB (1989)	34	Hendrickson, Steve, HB-LB (1990-94)	42	Bell, Ricky, RB (1982)
28	Elder, Donnie, CB (1990-91)	34	Craver, Aaron, RB (1997)	42	Johnson, Pete, FB (1984)
28	Harper, Dwayne, CB (1994-98)	34 34	Stephens, Tremayne, RB (1998-99)	42 42	Adams, Curtis, RB (1985-88)
28 28	Jenkins, Ronney, RB-KR (2000-02) Pippens, Jerrell, S (2004-05)	34	Okanlawon, Tony, CB (2003) Pinnock, Andrew, FB (2003-07)	42	Russell, Leonard, RB (1996) Jackson, Greq, S (1997-99)*
28	Gregory, Steve, S (2006-10)	34	Latsko, Billy, FB (2010)	42	Beckett, Rogers, S (2000-02)
28	Taylor, Brandon, S (2012)	35	Garner, Bob, CB (1960)	42	Lassiter, Kwamie, S (2003)
29	Nix, Doyle, CB (1960)	35	Braxton, Hezekiah, RB (1962)	42	Hart, Clinton, S (2004-09)
29	Robinson, Jerry, WR (1962-64)	35	Travenio, Herb, K (1964-65)	42	Wilson, Kion, LB (2010)
29 29	Partee, Dennis K (1968-75) Williams, Mike, CB (1975-82)	35 35	Sartin, Dan, C (1969)* Detwiler, Chuck, S (1970-72)	42 43	Nelson, Kyle, LS (2012) Bethune, Bob, S (1962)
29	Hendy, John, CB (1985)	35	Thomas, Bob, RB (1973-74)	43	Glick, Gary, S (1963)
29	Romes, Charles, CB (1987)	35	Baker, Tony, RB (1975)	43	Tolbert, Jim, S (1966-71, 76)
29	Fuller, Joe, CB (1990)	35	Barnes, Lawrence, RB (1977-78)	43	Anderson, Rickey, RB (1978)
29	Carrington, Darren, CB (1991-94)	35	Butts, Marion, RB (1989-93)	43	Gregor, Bob, S (1981-84)
29 29	Shaw, Terrance, CB (1995-99) Turner, Scott, CB (1998-01)	35 35	Culver, Rodney, RB (1994)* Bradley, Freddie, RB (1996)	43 43	Spencer, Tim, RB (1985-90) Tuipulotu, Peter, RB (1992)
29	Hatcher, Armon, S (2000)	35	Gardner, Carwell, FB (1997)	43	Young, Lonnie, S (1994)
29	Florence, Drayton, CB (2003-07)	35	Fazande, Jermaine, RB (1999-00)	43	Bynum, Kenny, RB (1997-00)
29	Bennett, Michael, RB (2008-09)	35	Lyle, Keith, FS (2002)	43	Sproles, Darren, RB-KR (2005, 07-10)
29	Bennett, Fred, CB (2010)	35	Johnson, Leon, RB (2003)	44	Norris, Trusse, WR (1960)
29 30	Wright, Shareece, CB (2011-12) Horton, Bob, LB (1964-65)	35 36	Tolbert, Mike, FB (2008-11) Harris, Dick, CB (1960-65)	44 44	Cordill, Ollie, WR (1967) Trapp, Richard, WR (1969)
30	Salter, Bryant, S (1971-73)	36	Marsh, Frank, CB (1967)	44	Fletcher, Chris, S (1970-76)
30	Scarber, Sam, RB (1975-76)	36	Farley, Dick, S (1968-69)	44	Shaw, Pete, S (1977-81)
30	Laird, Bruce, S (1982-83)	36	Ray, Eddie, RB (1971)	44	Bayless, Martin, S (1987-91)
30	Byers, Scott, S (1984)	36	Davis, Mike, SS (1987)	44	Castle, Eric, FS (1993-96)
30	King, David, CB (1985)	36	Mickles, Joe, RB (1990)	44	McCrary, Fred, FB (1999-02)
30 30	Wyatt, Kevin, CB (1986) Middleton, Frank, RB (1987)	36 36	Hall, Delton, S (1992) Ross, Kevin, S (1996)	44 44	McGarrahan, Scott, S (2005) Brinkley, Curtis, RB (2010-11)*
30	Seale, Sam, CB (1988-89)	36	Lee, Lloyd, S (1998)	44	Battle, Jackie, RB (2012)
30	Pope, Marquez, DB (1992-93)	36	Fox, Vernon, S (2002-03)	45	Wallace, Henry, CB (1960)
30	Carswell, Robert, S (2001-02)	36	Curry, Markus, CB (2006)	45	Duncan, Leslie, CB (1964-70)
30 30	Strickland, Donald, CB (2010) Brown, Ronnie, RB (2012)	36 36	Battle, Tra, S (2008) Teal, Quinton, S (2010)	45 45	Berry, Reggie, S (1972-74) Stringert, Hal, CB (1975-80)
31	Sayers, Ron, RB (1969)	36	Brinkley, Curtis, RB (2012)*	45	Beaudoin, Doug, S (1981)
31	Pattillo, Darrell, CB-S (1983)	37	Ferguson, Howie, RB (1960)	45	Williams, Henry, CB (1983)
31	Kay, Bill, CB (1984)	37	Foster, Gene, RB (1965-70)	45	Dennis, Mike, CB (1984)
31	Corley, Anthony, RB (1985)	37	Edwards, Cid, RB (1972-74)	45	Steels, Anthony, RB (1985, 1987)
31 31	Powell, Jeff, RB (1987) Coleman, Leonard, S (1988)	37 37	Bauer, Hank, FB (1977-82) Dale, Jeff, S (1985-86, 1988)	45 45	Goodspeed, Joey, FB (2002) Butler, Robb, S (2004)
31	McEwen, Craig, HB (1989-91)	37	Orr, Terry, HB (1990)	46	Scarpitto, Bob, DB (1961)
31	Davis, Brian, CB (1993)	37	Blaylock, Tony, CB (1991)	46	Sykes, John, RB (1972)
31	Clark, Willie, CB (1994-96, 1998)	37	Harrison, Rodney, S (1994-02)	46	Colbert, Danny, CB (1974-76)
31	Perry, Jason, S (1999-01)	38	MacKinnon, Jacque, TE (1961-69)	46	Muncie, Chuck, RB (1980-84)
31 31	Milligan, Hanik, S (2004-05) Cromartie. Antonio. CB (2007-09)*	38 38	Moss, Roland, TE (1970) Burns, Leon, RB (1971)	46 46	Harris, Walter, S (1987) Caravello, Joe, HB (1989-90)
31	Carter, Tyrone, S (2010)	38	White, Lee, RB (1972)	46	Reeves, Walter, TE (1996)
31	Sanders, Bob, S (2011)	38	Holmes, Robert, RB (1973)	46	Beckwith, Darry, LB (2010)
31	Gatson, Greg, CB (2012)	38	Thompson, Tommy, RB (1974)	47	Whitehead, Bud, S (1961-68)
32	Allison, Jim, RB (1965-68)	38	Berry, Ed, CB (1987)	47	Queen, Jeff, RB (1969-71)
32 32	Parks, Billy, WR (1971) Perry, Scott, CB (1980)	38 38	Brock, Lou, CB (1987) Hendrix, David, S (1995-97)	47 47	Williams, Sam, S (1974-75) Duncan, Frank, S (1979-81)
32	Henderson, Wyatt, CB (1981)	38	Dumas, Michael, S (1998-99)*	47	Smith, Sherman, RB (1983)
32	Thomas, Jewerl, RB (1984)	38	Layne, George, FB (2004)	47	Hoppes, Darrell, CB (1987)
32	Lewis, Terry, CB (1985)	38	Gilchrist, Marcus, CB (2011-12)	47	Thomas, Johnny, CB (1989)
32	Brown, Donald, CB (1986) Spencer, Todd, RB (1987)	39 39	Blair, George, K (1961-64) Van Raaphorst, Dick, K (1966-67)	47 47	Mays, Jerry, RB (1990) Mack, Cedric, CB (1991)
32 32	Brooks, Michael, FS (1989)	39	Hill, Jim, S (1969-71)	47	Johnson, AJ, CB (1995)
32	Bieniemy, Eric, RB (1991-94)	39	Dunlap, Leonard, CB (1972-74)	47	Middleton, Ron, TE (1995)
32	Chancey, Robert, FB (1997, 2000)	39	Jenkins, Keyvan, RB (1987)	47	Jackson, Greg, S (2000)*
32	House, Kevin, CB (2002-03)	40	Jackson, Bob, FB (1962-63)	47	McNeil, Ryan, CB (2001-02)
32 33	Weddle, Eric, S (2007-12) Martin, Blanche, RB (1960)	40 40	Beauchamp, Joe, CB (1966-75) Williams, Clarence, RB (1977-81)	47 48	Windt, Mike, LB (2010-12) Rentz, Larry, CB (1969)
33	Gillett, Fred, LB (1962)	40	Jodat, Jim, RB (1982-83)	48	Smith, Ron, S (1973)
33	Graham, Kenny, S (1964-69)	40	Anderson, Gary, RB (1985-88)	48	Dove, Jerome, CB (1977-80)
33	Thomas, Duane, RB (1972)	40	Fuller, James, S (1992-93)	48	Ellis, Allan, CB (1981)
33	Woods, Don, RB (1974-80)	40	Montreuil, Mark, CB (1995-97)	48	Fox, Tim, S (1982-84)
33 33	Smith, Lucious, CB (1984-85) Martin, David, CB (1986)	40 40	Harris, Derrick, FB (2001) Naanee, Legedu, TE-WR (2007)*	48 48	Brazley, Carl, DB (1987) Miller, Pat, LB (1987-88)
33	Sullivan, John, SS (1986)	40	Cattouse, Sean, S (2012)	48	Kiel, Terrence, S (2003-06)
33	Zachary, Ken, RB (1987)	41	Flowers, Charlie, RB (1960-61)	49	Warren, Jim, DB (1964-65)
33	Brinson, Dana, RB (1989)	41	Whitmyer, Nat, CB (1966-67)	49	Dyer, Ken, WR (1968)
33	Harmon, Ronnie, RB (1990-95)	41	Tuckett, Phil, WR (1968)	49 49	Eber, Rick, WR (1969)
33 33	Bouie, Kevin, RB (1996) Brown, Gary, RB (1997)	41 41	Matthews, Bo, RB (1974-79) Russell, Booker, RB (1980)	49 49	Young, Andre, S (1982-84) Moore, Brandon, LB (2010)
33	Dodge, Dedrick, S (1998)	41	Jackson, Earnest, RB (1983-84)	50	Donnell, Ben, DE (1960)
33	Sanchez, Davis, CB (2001-02)	41	Simmons, King, S (1987)	50	Allen, Chuck, LB (1961-69)
33	Turner, Michael, RB (2004-07)	41	Fletcher, Terrell, RB (1995-02)	50	Protz, Jack, LB (1970)
33	Hughes, Dante, CB (2009-11)	41	Neal, Lorenzo, FB (2003-07)	50	Caffey, Lee Roy, LB (1972)

69

69

Gordon, Ira, T (1970-75)

Lee. John, DT (1976-80)

Gofourth, Derrel, G (1983-84)

Milks, Jack, LB (1966)

Dennis, Al, G (1973)

Fetherston, Jim, LB (1968-69)

61

61

61

56

56

56

Osby, Vince, LB (1984-85)

Allert, Tv. I B (1986-87)

Banks, Chip, LB (1987)

HISTORY Brooks, Billy, WR (1981) Duckworth, Bobby, WR (1982-84) 82 Rome, Tag, WR (1987) Bernstine, Rod, TE-RB (1987-92) 82 82 Dyal, Mike, TE (1993) Seay, Mark, WR (1993-95) 82 82 Jones, Charlie, WR (1996-99) 82 Gaylor, Trevor, WR (2001) 82 Caldwell, Reche, WR (2002-05) 82 Camarillo, Greg, WR (2006) 82 Sperry, Kory, TE (2010-11) 83 Kocourek, Dave, TE (1960-65) 83 Frazier, Willie, TE (1966-70) 83 Carter, Mike, WR (1972) 83 Sweet, Joe, WR (1975) 83 Mialik, Larry, TE (1976) 83 Jefferson, John, WR (1978-80) 83 Micho, Bob, TE (1984) Johnson, Trumaine, WR (1985-86) 83 Davis, Bruce, WR (1987) 83 83 Miller, Anthony, WR (1988-93) 83 Coleman, Andre, WR-KR (1994-96) 83 Burke, John, TE (1998) 83 Heiden, Steve, TE (1999-01) 83 Norman, Josh, TE (2002-03) Shaw, Bobby, WR (2004) Welker, Wes, WR (2004) 83 83 83 Jackson, Vincent, WR (2005-11) Maguire, Paul, LB-K (1960-63) 84 84 Baker, John, LB (1967) Baccaglio, Martin, DE (1968) 84 Gillette, Walker, WR (1970-71) Williams, Dave, WR (1972) 84 84 Klein, Bob, TE (1977-80) 84 Smith, Ron, WR (1980-81) 84 Fortune, Hosea, WR (1983) 84 Dixon, AI, TE (1984) 84

59	Bennett, Monte, DE (1987)
59	Miller, Les, DE (1988-89)*
59	Bordelon, Ben, G (1997)
59 59	Ellis, Ed, T (2001-03)
70	Green, Tyronne, G (2009-12) Peters, Volney, DT (1960)
70	Plunkett, Sherman, T (1961-62)
70	Appleton, Scott, DT (1967-68)
70	Washington, Russ, T (1968-82)
70 70	FitzPatrick, James, T (1986-89) Zandofsky, Mike, G (1990-93)
70	Parker, Vaughn, T (1994-03)
70	Olivea, Shane, T (2004-07)
70	Shelton, L.J., T (2008)
70 70	Boone, Alfonso, DE (2009-10) Schilling, Stephen, T (2011)*
70	Haslam, Kevin, T (2012)
71	Chorovich, Dick, DT (1960)
71	Moore, Fred, DT (1964-66)
71 71	Akin, Harold, T (1967-68) Carr, Levert, T (1969)
71	Snowden, Cal, DE (1972-73)
71	Lazetich, Pete, LB (1974)*
71	Dean, Fred, DE (1975-81)
71 71	Wheeler, Dwight, G (1987)
71	Charles, Mike, NT (1987-89) Milinichik, Joe, G (1993-94)
71	Graham, DeMingo, G (1999-01)
71	Fonoti, Toniu, G (2002, 04-05)
71	VanBuren, Courtney, T (2004)*
71 71	Lekkerkerker, Cory, T (2006)* Garay, Antonio, DT (2009-12)
72	Kirner, Gary, T (1964-69)
72	Owens, Joe, DE (1970)
72	Singleton, Ron, T (1976)
72 72	Williams, Jeff, T (1981) Hagood, Rickey, NT (1984)
72	Walker, Jeff, G (1986)
72	Slovacek, Emil, T (1987)
72	Wilson, Karl, DE (1987-88)
72 72	Swayne, Harry, T (1991-96) Sienkiewicz, Troy, G (1998)*
72	Pringley, Mike, DE (2000)
72	VanBuren, Courtney, T (2003)*
72	Oben, Roman, T (2004-07)
72 73	Schilling, Stephen, T (2012) Martin, Larry, DT (1966)
73	Little, Larry, G (1967-68)
73	Thomas, Lee, DE (1971-72)
73	Boatright, Bon, DT (1974)
73 73	DeJurnett, Charles, DT (1976-80) Guthrie, Keith, NT (1984)
73	Brilz, Darrick, G (1988)
73	Toth, Tom, T (1990)
73	May, Mark, G-T (1991)
73 73	Mooney, Mike, T (1993) Davis, Isaac, G (1994-96)*
73	Taylor, Aaron, OL (1998-99)
73	McNeill, Marcus, T (2006-11)
74	Mix, Ron, T (1960-69)
74 74	Rowe, Dave, DT (1974-75) Kelcher, Louie, DT (1975-83)
74	Lachey, Jim, T (1985-87)
74	Gambol, Chris, T (1988)
74	Miller, Brett, T (1989)
74 74	Jonassen, Eric, T (1993-94) Roundtree, Raleigh, T (1998-01)
74	Cesaire, Jacques, DE (2003-11)
74	Wells, Reggie, T (2012)
75	Wright, Ernie, T (1960-67)*
75	Ferguson, Eugene, T (1969-70)
75 75	Nowak, Gary, T (1971) Jones, Deacon DE (1972-73)
75	Tipton, Dave, DE (1974-75)
75	Gissinger, Andrew, T (1982-84)
75	DiGiacomo, Curt, G (1986)
75 75	Phillips, Joe, DE (1987-91) Miller, Les, DE (1987)*
75 75	Berti, Tony, T (1995-97)
75	Wiley, Marcellus, DE (2001-03)
75	Jordan, Leander, T (2004-05)
75 75	Clark, Corey, T (2009)
75 75	Moll, Tony, T (2011) Scafe, Damik, DE (2012)
76	Finneran, Gary, DT (1960)
76	Schmidt, Henry, DT (1961-64)

Owens, Terry, T (1966-75) Ferguson, Keith, DE (1981-85) Goff, Willard, DE (1987) Thompson, Broderick, T (1987-92) Williams, Jamal, DT (1998-09) Thomas, Cam, DT (2010-11)* Ladd, Ernie, DT (1961-65) Griffin, Jim, DT (1966-67) Wells, Robert, T (1968-70) East, Ron, DT (1971-73) Teerlinck, John, DT (1974-75) Hardaway, Milton, T (1978) Claphan, Sam, T (1981-87) Rouse, Curtis, G (1987)* McIntosh, Damion, T (2000-03) Selawski, Gene (1961) Hudson, Richard, T (1962) Sweeney, Walt, G (1963-73) Brown, Bob, DT (1974) Ehin, Chuck, DE-NT (1983-87) Batten, Joel, T (1989-90) Coteman, Andre, DE (2009) Terry, Adam, T (2010) Gaither, Jared, T (1972)* Hudson, Bill, DT (1961-62) Gross, George, DT (1963-67) Bacon, Coy, DE (1973-75) Johnson, Gary, DT (1975-84) Rouse, Curtis, G (1999) Savage, Tony, NT (1990, 92) Thomas, Cornell, DE (1994) Price, Marcus, T (1990) Hurry, Alom, T (2002) Page, Solomon, T (2003) Goff, Mike, G (2004-08) Ruryan, Jon, T (2009) Harris, Michael, T (2012) Nery, Ron, DE (1966-62) Ridge, Houston, DT (1977-71) Roy, Ron, DE (1960-62) Ridge, Houston, DT (1976-78)* Williams, Sammy, T (2002) Alexander, Stephen, TE (2003) Goff, Mike, G (2004-08) Hardy, Kevin, DT (1971-72) Horn, Dave, WR (1966-63) Hardy, Kevin, DT (1971-72) Holdon, Malker, Wayne, WR (1996-62) Ridge, Houston, DT (1966-63) Hardy, Kevin, DT (1971-72) Holdon, Malker, Wayne, WR (1996) Staggs, Jeff, LB (1966-71, 74) Holiday, Ron, WR (1906-12)* Schleicher, Maury, DE (1960-62) Ridge, Houston, DT (1966-63) Hardy, Kevin, DT (1971-72) Holiday, Ron, WR (1996-99) Conway, Curtis, WR (2000-02) Alexander, Stephen, TE (2003)* Goff, Mike, G (2004-08) Harris, Gary, TE (1973-74) West, Jeff, P (1976-78)* Winslow, Kellen, TE (1979-87) Walker, Wayne, WR (1986-81) Hump, Dave, WR (1986-81) Hump, Dave, WR (1986-82) Hardy, Kevin, DT (1988-87) Humph, Sammy, T (2000-12)* Schleicher, Maury, DE (1966-62) Raylor, Sammy, WR (1999-91) Alexander, Stephen, TE (2003)* Alexander, Stephen, TE (2003)* Alexander, Stephen, TE (2003-9) Alexander, Stephen, TE (2003-9) Alexander, Stephen, TE (2003-9		
Ferguson, Keith, DE (1981-85) Goff, Willard, DE (1987) Thompson, Broderick, T (1987-92) Williams, Jamal, DT (1998-09) Thomas, Cam, DT (2010-11)* Ladd, Ernie, DT (1961-65) Griffin, Jim, DT (1966-67) Wells, Robert, T (1968-70) East, Ron, DT (1971-73) Teerlinck, John, DT (1974-75) Hardaway, Milton, T (1978) Claphan, Sam, T (1981-87) Rouse, Curtis, G (1987)* McIntosh, Damion, T (2000-03) Selawski, Gene (1961) Hudson, Richard, T (1962) Sweeney, Walt, G (1963-73) Brown, Bob, DT (1974) Ehin, Chuck, DE-NT (1983-87) Ratten, Joel, T (1989-90) Scott, DeQuincy, DT (2002-05) Coleman, Andre, DE (2009) Terry, Adam, T (2010) Gaither, Jared, T (2011-12) Wright, Ernie, T (1970-71) Bacon, Coy, DE (1973-75) Johnson, Gary, DT (1975-84) Rouse, Curtis, G (1987)* Howard, Joey, T (1989) Miller, Les, DE (1990)* Savage, Torny, NT (1990, 92) Thomas, Cornell, DE (1994) Price, Marcus, T (1989) Miller, Les, DE (1990) Savage, Torny, NT (1990, 92) Thomas, Cornell, DE (1994) Price, Marcus, T (1970-71) Bacon, Coy, DE (1973-75) Johnson, Gary, DT (1970-71) Bacon, Coy, DE (1960-62) Ridge, Houston, DT (1966-69) Hardy, Kevin, DT (1966-69) Hardy, Kevin, DT (1966-69) Hardy, Kevin, DT (1966-69) Hardy, Kevin, DT (1970-78)* West, Jeff, P (1976-78)* Winslow, Kellen, TE (1973-74) West, Jeff, P (1976-78)* Winslow, Kellen, TE (1979-87) Holiday, Ron, WR (1981) Hitzkee, Scott, WR (1981) Hitzkee, Scott, WR (1981) Hitzkee, Scott, WR (1981-82) Carr, Roger, WR (1983) Hitzkee, Scott, WR (1981-81) Holiday, Ron, WR (1996-93) Alexander, Stephen, TE (2003-9) McMichael, Randy, TE (2000-03) Alexander, Stephen, TE (2003-9) McMichael, Randy, TE (2010-12) Hordy, Willen, Re (1988) Hordy, Willen, Re (1988) Hordy, Willen, Re (1988) Hordy, Willen, Re (1989-91) Harris	76	Owons Torny T (1966-75)
Goff, Willard, DE (1987) Thompson, Broderick, T (1987-92) Williams, Jamal, DT (1998-09) Thomas, Cam, DT (2010-11)* Ladd, Ernie, DT (1961-65) Griffin, Jim, DT (1966-67) Wells, Robert, T (1968-70) East, Ron, DT (1971-73) Teerlinck, John, DT (1974-75) Hardaway, Milton, T (1978) Claphan, Sam, T (1981-87) Rouse, Curtis, G (1987)* Clay, John, T (1988) Moten, Eric, G-T (1991-93, 95-96) Davis, Isaac, G (1997)* McIntosh, Damion, T (2000-03) Selawski, Gene (1961) Hudson, Richard, T (1962) Sweeney, Walt, G (1963-73) Brown, Bob, DT (1974) Behin, Chuck, DE-NT (1983-87) Patten, Joel, T (1989-90) Scott, DeQuincy, DT (2002-05) Coleman, Andre, DE (2009) Terry, Adam, T (2010) Gaither, Jared, T (2011-12) Wright, Ernie, T (1972)* Hudson, Bill, DT (1961-62) Gross, George, DT (1963-67) Rice, Andy, DT (1970-71) Bacon, Coy, DE (1973-75) Johnson, Gary, DT (1975-84) Rouse, Curtis, G (1987)* Phoward, Joey, T (1989) Miller, Les, DE (1990)* Savage, Torny, NT (1990, 92) Thomas, Cornell, DE (1994) Price, Marcus, T (1997-98) Williams, Sammy, T (2002) Page, Solomon, T (2003) Goff, Mike, G (2004-08) Runyan, Jon, T (2009) Harris, Michael, T (2012) Nery, Ron, DE (1960-62) Ridge, Houston, DT (1966-69) Hardy, Kevin, DT (1971-72) Holiday, Rovin, UR (1990-92) Alexander, Stephen, TE (2003)* Floyd, Malcom, WR (1966) Staggs, Jeff, LB (1966-71, 74) Andrews, John, TE (1973-74) West, Jeff, P (1976-78)* Wilser, Wayne, WR (1989) Jefferson, Shawn, WR (1989) Jefferson, Shawn, WR (1991-95) Still, Bryan, WR (1966-62) Ridge, Houston, DT (1966-62) Ridge, Houston, DT (1966-63) Hardy, Kevin, DT (1971-72) Alexander, Stephen, TE (2003)* Floyd, Malcom, WR (2006-12)* Schleicher, Maury, DE (1960-62) Ridge, Houston, DT (1966-69) Hardy, Kevin, DT (1977-74) Andrews, John, TE (1979-87) Walker, Wayne, WR (1989) Jefferson, Shawn, WR (1989) Jefferson, Shawn, WR (1989) Jefferson, Shawn, WR (1989) Jefferson, Shawn, WR (1989) Alexander, Stephen, TE (2003)* Scott, Walter, WR (1984) Ware, Timmie, WR (1986-87) Muhammad, Calvin, WR (1988) Holiday, Ron, WR (1999-91) Alexander, Stephen,		
76 Williams, Jamal, DT (1998-09) 76 Thomas, Cam, DT (2010-11)* 77 Ladd, Ernie, DT (1961-65) 78 Griffin, Jim, DT (1966-67) 79 Wells, Robert, T (1968-70) 70 East, Ron, DT (1971-73) 71 Teerlinck, John, DT (1974-75) 71 Hardaway, Milton, T (1978) 72 Claphan, Sam, T (1981-87) 73 Rouse, Curtis, G (1987)* 74 Clay, John, T (1988) 75 Moten, Eric, G-T (1991-93, 95-96) 76 Davis, Isaac, G (1997)* 77 McIntosh, Damion, T (2000-03) 78 Selawski, Gene (1961) 78 Hudson, Richard, T (1962) 78 Sweeney, Walt, G (1963-73) 78 Brown, Bob, DT (1974) 78 Ehin, Chuck, DE-NT (1983-87) 79 Patten, Joel, T (1989-90) 70 Scott, DeQuincy, DT (2002-05) 71 Coleman, Andre, DE (2009) 72 Terry, Adam, T (2010) 73 Gaither, Jared, T (2011-12) 74 Wright, Ernie, T (1972)* 75 Hudson, Bill, DT (1961-62) 76 Gross, George, DT (1963-67) 77 Rice, Andy, DT (1970-71) 78 Bacon, Coy, DE (1973-75) 79 Johnson, Gary, DT (1975-84) 79 Rouse, Curtis, G (1987)* 79 Howard, Joey, T (1989) 79 Miller, Les, DE (1990)* 79 Savage, Tony, NT (1990, 92) 70 Thomas, Cornell, DE (1994) 71 Price, Marcus, T (1997-98) 72 Williams, Sammy, T (2002) 73 Page, Solomon, T (2003) 74 Goff, Mike, G (2004-08) 75 Runyan, Jon, T (2002) 76 Page, Solomon, T (2003) 77 Goff, Mike, G (2004-08) 78 Runyan, Jon, T (2002) 79 Page, Solomon, T (2003) 79 Goff, Mike, G (2004-08) 79 Runyan, Jon, T (2002) 79 Page, Solomon, T (2003) 79 Goff, Mike, G (2004-08) 79 Runyan, Jon, T (2002) 79 Page, Solomon, T (2003) 79 Goff, Mike, G (2004-08) 79 Runyan, Jon, T (2002) 70 Page, Solomon, T (2003) 71 Goff, Mike, G (2004-08) 72 Runyan, Jon, T (2002) 73 Page, Solomon, T (2003) 74 Back, Jeff, P (1976-78)* 75 Walker, Wayne, WR (1986-6) 76 Still, Byan, WR (1996-99) 77 Conway, Curtis, WR (1966-62) 78 Rick, Jeff, P (1976-78)* 78 Walker, Wayne, WR (1989) 79 Jefferson, Shawn, WR (1991-95) 79 Johnson, Anthony, TE (1988) 79 Hump, Dave, WR (1986-87) 70 Hump, Dave, WR (1986-87) 71 Hump, Dave, WR (1988-88) 71 Hump, Dave, WR (1988-88) 72 Holiday, Ron, WR (1998-97) 73 Lake, Walczak, Mark, TE (1998) 74 Lewis, Net, Willer, TE (1988) 75 Holday,		
Thomas, Cam, DT (2010-11)* Ladd, Errie, DT (1961-65) Griffin, Jim, DT (1966-67) Wells, Robert, T (1968-70) East, Ron, DT (1971-73) Teerlinck, John, DT (1974-75) Hardaway, Milton, T (1978) Claphan, Sam, T (1981-87) Rouse, Curtis, G (1987)* Moten, Eric, G-T (1991-93, 95-96) Davis, Isaac, G (1997)* McIntosh, Damion, T (2000-03) Selawski, Gene (1961) Hudson, Richard, T (1962) Sweeney, Walt, G (1963-73) Brown, Bob, DT (1974) Ehin, Chuck, DE-NT (1983-87) Atten, Joel, T (1989-90) Scott, DeQuincy, DT (2002-05) Coleman, Andre, DE (2009) Terry, Adam, T (2010) Gaither, Jared, T (2011-12) Wright, Ernie, T (1972)* Hudson, Bill, DT (1963-67) Rice, Andy, DT (1970-71) Bacon, Coy, DE (1973-75) Johnson, Gary, DT (1975-84) Rouse, Curtis, G (1987)* Howard, Joey, T (1989) Miller, Les, DE (1990)* Savage, Tony, NT (1990, 92) Thomas, Cornell, DE (1990) Price, Marcus, T (1997-98) Williams, Sammy, T (2002) Page, Solomon, T (2003) Goff, Mike, G (2004-08) Runyan, Jon, T (2009) Harris, Michael, T (2012) Nery, Ron, DE (1966-62) Ridge, Houston, DT (1976-77) Walker, Wayne, WR (1996-69) Harris, Gary, TE (1973-74) West, Jeff, P (1976-78)* Winslow, Kellen, TE (1979-87) Walker, Wayne, WR (1996-99) Conway, Curtis, WR (2006-12)* Schleicren, Maury, DR (1971-72) Raper, Solomon, T (2003) Fill, Bryan, WR (1996-78) Williams, Sammy, T (2002) Page, Solomon, T (2003) Fill, Bryan, WR (1996-79) Rody, Maiker, Wayne, WR (1996-8) Hardy, Kevin, DT (1971-72) Raper, Sagy, Jeff, LB (1966-71, 74) Holiady, Keyn, DR (1973-74) West, Jeff, P (1976-78)* Winslow, Kellen, TE (1979-87) Walker, Wayne, WR (1986) Lexander, Stephen, TE (2003)* Floyd, Micher, Maury, DR (1988) Hird, Steve, WR (1984) Hump, Dave, WR (1996-99) Conway, Curtis, WR (1996-91) Alexander, Stephen, TE (2003)* Floyd, Micher, Maury, DR (1996-91) Alexander, Stephen, TE (2003)* Floyd, Micher, Maury, DR (1998-97) Alexander, Stephen, TE (2003)* Hompson, Anthony, TE (1988) Hompson, Anthony, TE (1988) Hompson, Anthony, TE (1988) Hompson, Anthony, TE (1988) Hompson, Anthony, TE (1998) Hartin, Tony, WR (1994-97) Ale	76	
Add, Ernie, DT (1961-65) Griffin, Jim, DT (1966-67) Wells, Robert, T (1968-70) East, Ron, DT (1971-73) Teerlinck, John, DT (1974-75) Hardaway, Milton, T (1978) Claphan, Sam, T (1981-87) Claphan, Sam, T (1981-87) Clay, John, T (1988) Moten, Eric, G-T (1991-93, 95-96) Davis, Isaac, G (1997)* McIntosh, Damion, T (2000-03) Selawski, Gene (1961) Hudson, Richard, T (1962) Sweeney, Walt, G (1963-73) Brown, Bob, DT (1974) Ehin, Chuck, DE-NT (1983-87) Scott, DeQuincy, DT (2002-05) Coleman, Andre, DE (2009) Terry, Adam, T (2011-12) Wright, Ernie, T (1972)* Hudson, Bill, DT (1961-62) Gross, George, DT (1963-67) Rice, Andy, DT (1970-71) Bacon, Coy, DE (1973-75) Johnson, Gary, DT (1975-84) Rouse, Curtis, G (1987)* Howard, Joey, T (1989) Miller, Les, DE (1990)* Savage, Forny, NT (1990, 92) Thomas, Cornell, DE (1994) Price, Marcus, T (1991-98) Williams, Sammy, T (2002) Page, Solomon, T (2003) Goff, Mike, G (2004-08) Runyan, Jon, T (2009) Harris, Michael, T (2012) Nery, Ron, DE (1966-62) Ridge, Houston, DT (1966-69) Hardy, Kevin, DT (1971-72) Parris, Gary, TE (1973-74) West, Leff, P (1976-78)* Winslow, Kellen, TE (1979-87) Walker, Wayne, WR (1966) Staggs, Jeff, LB (1966-71, 74) Andrews, John, TE (1972) Holiday, Wayne, WR (1966) Staggs, Jeff, LB (1966-71, 74) Andrews, John, TE (1972) Holiday, Nanne, WR (1966) Laydr, Sammie, WR (1981) Fitzkee, Scott, WR (1981) Fitzkee, Scott, WR (1981) Jones, Anthony, TE (1988) Walczak, Mark, TE (1988) Huhammad, Calvin, WR (1987) Alexander, Stephen, TE (2003-9) McMichael, Randy, TE (2001-12) Alexander, Stephen, TE (2003-9) McMichael, Randy, TE (2010-12)		
77 Griffin, Jim, DT (1966-67) 78 Wells, Robert, T (1968-70) 79 East, Ron, DT (1971-73) 79 Teerlinck, John, DT (1974-75) 70 Hardaway, Milton, T (1978) 71 Claphan, Sam, T (1981-87) 72 Rouse, Curtis, G (1987)* 73 Clay, John, T (1988) 74 Moten, Eric, G-T (1991-93, 95-96) 75 Davis, Isaac, G (1997)* 76 McIntosh, Damion, T (2000-03) 77 Selawski, Gene (1961) 78 Hudson, Richard, T (1962) 78 Sweeney, Walt, G (1963-73) 78 Brown, Bob, DT (1974) 78 Ehin, Chuck, DE-NT (1983-87) 79 Patten, Joel, T (1989-90) 70 Scott, DeQuincy, DT (2002-05) 71 Coleman, Andre, DE (2009) 72 Terry, Adam, T (2010) 73 Gaither, Jared, T (2011-12) 74 Wright, Ernie, T (1972)* 75 Hudson, Bill, DT (1961-62) 76 Gross, George, DT (1963-67) 77 Rice, Andy, DT (1970-71) 78 Bacon, Coy, DE (1973-75) 79 Johnson, Gary, DT (1975-84) 79 Rouse, Curtis, G (1987)* 79 Howard, Joey, T (1989) 70 Miller, Les, DE (1990)* 79 Savage, Tony, NT (1990, 92) 79 Thomas, Cornell, DE (1994) 79 Price, Marcus, T (1997-98) 79 Williams, Sammy, T (2002) 79 Page, Solomon, T (2003) 79 Goff, Mike, G (2004-08) 79 Harris, Michael, T (2012) 79 Page, Solomon, T (1966-69) 79 Harris, Michael, T (2012) 70 Nery, Ron, DE (1960-62) 71 Rice, Wayne, WR (1989) 72 Harris, Garly, T (1971-72) 73 Harry, Kevin, DT (1971-72) 74 Holiday, Revin, DT (1971-72) 75 Harry, Garly, T (1971-73) 76 Walker, Wayne, WR (1989) 77 Harry, Garly, T (1971-74) 78 Harry, Ron, DE (1960-62) 79 Harris, Michael, T (2012) 79 Harris, Michael, T (2013) 79 Goff, Mike, G (2004-08) 79 Harris, Michael, T (2012) 79 Harris, Gary, TE (1973-74) 70 Harry, Ron, DE (1960-62) 71 Harry, Ron, DE (1960-62) 72 Harris, Gary, TE (1973-74) 73 Harry, Serine, WR (1989) 74 Harris, Gary, TE (1998-99) 75 Harris, Gary, TE (1998-99) 76 Harry, WR (1998-99) 77 Harris, Gary, TE (1998-99) 78 Harry, WR (1998-99) 79 Harris, Marris, WR (1988) 79 Harris, WR (1999-01) 70		
77 Wells, Robert, T (1968-70) East, Ron, DT (1971-73) 77 Teerlinck, John, DT (1974-75) 78 Hardaway, Milton, T (1978) 79 Claphan, Sam, T (1981-87) 70 Rouse, Curtis, G (1987)* 71 Clay, John, T (1988) 72 Clay, John, T (1988) 73 Moten, Eric, G-T (1991-93, 95-96) 74 Davis, Isaac, G (1997)* 75 McIntosh, Damion, T (2000-03) 76 Selawski, Gene (1961) 77 Hudson, Richard, T (1962) 78 Sweeney, Walt, G (1963-73) 78 Brown, Bob, DT (1974) 78 Ehin, Chuck, DE-NT (1983-87) 79 Patten, Joel, T (1989-90) 70 Scott, DeQuincy, DT (2002-05) 71 Coleman, Andre, DE (2009) 72 Terry, Adam, T (2010) 73 Gaither, Jared, T (2011-12) 74 Wright, Ernie, T (1972)* 75 Hudson, Bill, DT (1961-62) 76 Gross, George, DT (1963-67) 77 Rice, Andy, DT (1970-71) 78 Bacon, Coy, DE (1973-75) 79 Johnson, Gary, DT (1975-84) 79 Rouse, Curtis, G (1987)* 79 Howard, Joey, T (1989) 79 Miller, Les, DE (1990)* 79 Savage, Tony, NT (1990, 92) 79 Thomas, Cornell, DE (1994) 79 Price, Marcus, T (1997-98) 79 Williams, Sammy, T (2002) 79 Page, Solomon, T (2003) 79 Goff, Mike, G (2004-08) 79 Runyan, Jon, T (2009) 79 Harris, Michael, T (2012) 79 Page, Solomon, T (2003) 79 Goff, Mike, G (2004-08) 79 Runyan, Jon, T (2009) 79 Harris, Michael, T (2012) 70 Nery, Ron, DE (1960-62) 71 Rick, Wayne, WR (1996-99) 72 Alexander, Stephen, TE (1979-87) 73 Walker, Wayne, WR (1996-99) 74 Holiday, Ron, WR (1996-99) 75 Conway, Curtis, WR (2000-02) 76 Alexander, Stephen, TE (2003)* 77 Holiday, Ron, WR (1996-99) 78 Conway, Curtis, WR (2006-12)* 79 Schleicher, Maury, DE (1960-62) 79 Rick, Malcom, WR (1966) 70 Stalgs, Jeff, LB (1966-71, 74) 71 Holiday, Ron, WR (1988) 71 Holiday, Ron, WR (1966) 71 Harris, Michael, T (1972) 72 Holiday, Ron, WR (1966) 73 Harris, Michael, T (1972) 74 Holiday, Ron, WR (1996-99) 75 Conway, Curtis, WR (2000-02) 76 Alexander, Stephen, TE (2003)* 77 Hompson, Aundra, WR (1981) 78 Hory, Sammie, WR (1986) 79 Harris, Michael, T (1998) 70 Harris, Michael, T (1998) 71 Hompson, Aundra, WR (1981) 71 Hompson, Aundra, WR (1981) 71 Hore, Sammie, WR (1984) 72 Hory, Sammie, WR (1999-01) 7		
Tast, Ron, DT (1971-73) Teerlinck, John, DT (1974-75) Hardaway, Milton, T (1978) Claphan, Sam, T (1981-87) Rouse, Curtis, G (1987)* Clay, John, T (1988) Moten, Eric, G-T (1991-93, 95-96) Davis, Isaac, G (1997)* McIntosh, Damion, T (2000-03) Selawski, Gene (1961) Hudson, Richard, T (1962) Sweeney, Walt, G (1963-73) Brown, Bob, DT (1974) Behin, Chuck, DE-NT (1983-87) Acten, Joel, T (1989-90) Coleman, Andre, DE (2009) Terry, Adam, T (2010) Gaither, Jared, T (2011-12) Wright, Ernie, T (1972)* Hudson, Bill, DT (1961-62) Gross, George, DT (1963-67) Rice, Andy, DT (1970-71) Bacon, Coy, DE (1973-75) Johnson, Gary, DT (1975-84) Rouse, Curtis, G (1987)* Howard, Joey, T (1989) Miller, Les, DE (1990)* Savage, Tony, NT (1990, 92) Thomas, Cornell, DE (1994) Price, Marcus, T (1997-98) Williams, Sammy, T (2002) Page, Solomon, T (2003) Goff, Mike, G (2004-08) Runyan, Jon, T (2002) Raye, Solomon, T (2003) Goff, Mike, G (2004-08) Runyan, Jon, T (2002) Raye, Solomon, T (2003) Goff, Mike, G (2004-08) Runyan, Jon, T (2002) Alexander, Stephen, TE (1973-74) West, Jeff, P (1976-78)* Winslow, Kellen, TE (1973-79) Walker, Wayne, WR (1996) Lardy, Kevin, DT (1971-72) Raye, Solomon, Shawn, WR (1991-95) Still, Bynan, WR (1996-99) Conway, Curtis, WR (2000-02) Alexander, Stephen, TE (2003)* Floyd, Malcom, WR (2006-12)* Schleicher, Maury, DE (1960-62) Taylor, Sammie, WR (1966) Staggs, Jeff, LB (1966-71, 74) Andrews, John, TE (1973-78) Walker, Wayne, WR (1981) Hirtzkee, Scott, WR (1981-82) Carr, Roger, WR (1986) Still, Bynan, WR (1996-99) Conway, Curtis, WR (2006-12)* Schleicher, Maury, DE (1960-62) Ridge, Houston, DT (1978-87) Alexander, Stephen, TE (2003)* Baker, Roy, WR (1988) Sill, Strozier, Wilbur, TE (1988) Ware, Finmie, WR (1986-87) Huhammad, Calvin, WR (1987-98) Alexander, Stephen, TE (2003-99) McMichael, Randy, TE (2003-09) McMichael, Randy, TE (2003-09) McMichael, Randy, TE (2003-09) Rodichael, Randy, TE (2001-12)		
77 Hardaway, Milton, T (1978) 77 Claphan, Sam, T (1981-87) 78 Rouse, Curtis, G (1987)* 79 Clay, John, T (1988) 70 Moten, Eric, G-T (1991-93, 95-96) 71 Davis, Isaac, G (1997)* 71 McIntosh, Damion, T (2000-03) 72 Selawski, Gene (1961) 73 Hudson, Richard, T (1962) 74 Sweeney, Walt, G (1963-73) 75 Brown, Bob, DT (1974) 76 Ehin, Chuck, DE-NT (1983-87) 77 Patten, Joel, T (1989-90) 78 Scott, DeQuincy, DT (2002-05) 78 Coleman, Andre, DE (2009) 78 Terry, Adam, T (2010) 79 Gaither, Jared, T (2011-12) 79 Wright, Ernie, T (1972)* 79 Hudson, Bill, DT (1961-62) 79 Gross, George, DT (1963-67) 79 Rice, Andy, DT (1970-71) 79 Bacon, Coy, DE (1973-75) 79 Johnson, Gary, DT (1975-84) 79 Rouse, Curtis, G (1987)* 79 Howard, Joey, T (1989) 79 Miller, Les, DE (1990)* 79 Savage, Torny, NT (1990, 92) 71 Homas, Cornell, DE (1994) 72 Price, Marcus, T (1997-98) 73 Williams, Sammy, T (2002) 74 Page, Solomon, T (2003) 75 Goff, Mike, G (2004-08) 76 Runyan, Jon, T (2009) 77 Harris, Michael, T (2012) 78 Nery, Ron, DE (1960-62) 79 Rice, Houston, DT (1966-69) 79 Harris, Michael, T (2012) 79 Pagris, Gany, TE (1973-74) 70 West, Jeff, P (1976-78)* 71 Wilsler, Wayne, WR (1989) 72 Jefferson, Shawn, WR (1991-95) 73 Still, Bryan, WR (1996-99) 74 Conway, Curtis, WR (2000-02) 75 Alexander, Stephen, TE (2003)* 76 Floyd, Malcom, WR (2006-12)* 77 Schleicher, Maury, DE (1966-62) 78 Holiday, Ron, WR (1966) 78 Staggs, Jeff, LB (1966-71, 74) 79 Andrews, John, TE (1972) 71 Holiday, Ron, WR (1981) 71 Holiday, Ron, WR (1984) 72 Holiday, Ron, WR (1986) 73 Holiday, Ron, WR (1966) 74 Staggs, Jeff, LB (1966-71, 74) 75 Andrews, John, TE (1972) 76 Holiday, Ron, WR (1986) 77 Hompson, Aundra, WR (1981) 78 Holiday, Ron, WR (1986) 79 Horm, Dave, WR (1986) 70 Stall, Bryan, WR (1996-99) 71 Hompson, Aundra, WR (1981) 71 Holiday, Ron, WR (1998-99) 72 Hompson, Aundra, WR (1981) 73 Holiday, Ron, WR (1998-99) 74 Holiday, Ron, WR (1998-99) 75 Hompson, Aundra, WR (1981) 76 Holiday, Ron, WR (1998-99) 77 Hompson, Aundra, WR (1988) 78 Holiday, Ron, WR (1998-99) 79 Hompson, Aundra, WR (19		
77 Claphan, Sam, T (1981-87) 78 Rouse, Curtis, G (1987)* 77 Clay, John, T (1988) 78 Moten, Eric, G-T (1991-93, 95-96) 79 Davis, Isaac, G (1997)* 77 McIntosh, Damion, T (2000-03) 78 Selawski, Gene (1961) 78 Hudson, Richard, T (1962) 78 Sweeney, Walt, G (1963-73) 78 Brown, Bob, DT (1974) 78 Ehin, Chuck, DE-NT (1983-87) 78 Patten, Joel, T (1989-90) 79 Scott, DeQuincy, DT (2002-05) 70 Coleman, Andre, DE (2009) 70 Terry, Adam, T (2010) 71 Gaither, Jared, T (2011-12) 72 Wright, Ernie, T (1972)* 73 Hudson, Bill, DT (1961-62) 74 Gross, George, DT (1963-67) 75 Rice, Andy, DT (1970-71) 76 Bacon, Coy, DE (1973-75) 77 Johnson, Gary, DT (1975-84) 78 Rouse, Curtis, G (1987)* 79 Howard, Joey, T (1989) 79 Miller, Les, DE (1990)* 79 Savage, Torny, NT (1990, 92) 79 Thomas, Cornell, DE (1994) 79 Price, Marcus, T (1997-98) 79 Williams, Sammy, T (2002) 79 Page, Solomon, T (2003) 79 Goff, Mike, G (2004-08) 79 Runyan, Jon, T (2009) 79 Harris, Michael, T (2012) 79 Nery, Ron, DE (1960-62) 79 Ridge, Houston, DT (1966-69) 79 Harris, Michael, T (2012) 79 Parris, Gary, TE (1977-74) 70 West, Jeff, P (1976-78)* 71 Willser, Wayne, WR (1989) 72 Jefferson, Shawn, WR (1991-95) 73 Still, Bryan, WR (1996-99) 74 Hardy, Kevin, DT (1977-74) 75 Conway, Curtis, WR (2000-02) 76 Alexander, Stephen, TE (2003)* 77 Floyd, Malcom, WR (1977-74) 78 Holiday, Ron, WR (1986) 78 Staggs, Jeff, LB (1966-71, 74) 79 Andrews, John, TE (1972) 71 Holiday, Ron, WR (1966) 71 Staggs, Jeff, LB (1966-71, 74) 72 Andrews, John, TE (1972) 73 Holiday, Ron, WR (1988) 74 Holiday, Ron, WR (1984) 75 Still, Bryan, WR (1986) 76 Staggs, Jeff, LB (1966-71, 74) 77 Andrews, John, TE (1979-81) 78 Alexander, Stephen, TE (2003)* 79 Alexander, Stephen, TE (2003)* 70 Alexander, Stephen, TE (2003)* 71 Holiday, Ron, WR (1984) 72 Alexander, Stephen, TE (2003)* 73 Alexander, Stephen, TE (2003)* 74 Holiday, Ron, WR (1984) 75 Alexander, Stephen, TE (2003)* 76 Alexander, Stephen, TE (2003)* 77 Alexandre, Stephen, TE (2003)* 78 Alexander, Stephen, TE (2003)* 79 Alexander, Stephen, TE (2003-9) 70 Alexan	77	
77 Rouse, Curtis, G (1987)* 77 Clay, John, T (1988) 77 Moten, Eric, G-T (1991-93, 95-96) 78 Davis, Isaac, G (1997)* 79 McIntosh, Damion, T (2000-03) 78 Selawski, Gene (1961) 78 Hudson, Richard, T (1962) 78 Sweeney, Walt, G (1963-73) 78 Brown, Bob, DT (1974) 78 Ehin, Chuck, DE-NT (1983-87) 78 Patten, Joel, T (1989-90) 78 Scott, DeQuincy, DT (2002-05) 78 Coleman, Andre, DE (2009) 78 Terry, Adam, T (2010) 79 Gaither, Jared, T (2011-12) 79 Wright, Ernie, T (1972)* 79 Hudson, Bill, DT (1963-67) 79 Rice, Andy, DT (1970-71) 79 Bacon, Coy, DE (1973-75) 79 Johnson, Gary, DT (1975-84) 79 Rouse, Curtis, G (1987)* 79 Howard, Joey, T (1989) 79 Miller, Les, DE (1990)* 79 Savage, Tony, NT (1990, 92) 79 Thomas, Cornell, DE (1994) 70 Price, Marcus, T (1997-98) 71 Williams, Sammy, T (2002) 72 Page, Solomon, T (2003) 73 Goff, Mike, G (2004-08) 74 Runyan, Jon, T (2002) 75 Page, Solomon, T (2003) 76 Goff, Mike, G (2004-08) 77 Runyan, Jon, T (2003) 78 Goff, Mike, G (2004-08) 79 Harris, Michael, T (2012) 70 Nery, Ron, DE (1960-62) 71 Ridge, Houston, DT (1966-69) 72 Harris, Garry, TE (1973-74) 73 West, Jeff, P (1976-78)* 74 West, Jeff, P (1976-78)* 75 Wulker, Wayne, WR (1991-95) 76 Still, Byan, WR (1996-99) 77 Conway, Curtis, WR (2000-02) 78 Alexander, Stephen, TE (2003)* 79 Floyd, Malcom, WR (2006-12)* 70 Staggs, Jeff, LB (1966-71, 74) 71 Andrews, John, TE (1972) 72 Holiday, Ron, WR (1966) 73 Staggs, Jeff, LB (1966-71, 74) 74 Andrews, John, TE (1973) 75 Baker, Mel, WR (1975) 76 Hump, Dave, WR (1988) 77 Stroier, WR (1988) 78 Hoyd, Walter, WR (1984) 79 Runyan, John, TE (1972) 79 Holiday, Ron, WR (1986) 70 Staggs, Jeff, LB (1966-71, 74) 71 Hump, Dave, WR (1988) 72 Stroier, WR (1984) 73 Holiday, Ron, WR (1996-93) 74 Holiday, Ron, WR (1998-93) 75 Hoyd, Salemie, WR (1986) 76 Staggs, Jeff, LB (1998-87) 77 Holiday, Ron, WR (1998-97) 78		
77 Clay, John, T (1988) 77 Moten, Eric, G-T (1991-93, 95-96) 78 Davis, Isaac, G (1997)* 78 McIntosh, Damion, T (2000-03) 78 Selawski, Gene (1961) 78 Hudson, Richard, T (1962) 78 Sweeney, Walt, G (1963-73) 78 Brown, Bob, DT (1974) 78 Ehin, Chuck, DE-NT (1983-87) 78 Patten, Joel, T (1989-90) 78 Scott, DeQuincy, DT (2002-05) 78 Coleman, Andre, DE (2009) 78 Terry, Adam, T (2010) 79 Gaither, Jared, T (2011-12) 79 Wright, Ernie, T (1972)* 79 Hudson, Bill, DT (1961-62) 79 Gross, George, DT (1963-67) 79 Rice, Andy, DT (1970-71) 79 Bacon, Coy, DE (1973-75) 79 Johnson, Gary, DT (1975-84) 79 Rouse, Curtis, G (1987)* 79 Howard, Joey, T (1989) 79 Miller, Les, DE (1990)* 79 Savage, Tony, NT (1990, 92) 70 Thomas, Cornell, DE (1994) 71 Price, Marcus, T (1997-98) 72 Williams, Sammy, T (2002) 73 Page, Solomon, T (2003) 74 Goff, Mike, G (2004-08) 75 Runyan, Jon, T (2003) 76 Goff, Mike, G (2004-08) 77 Ruris, Michael, T (2012) 78 Nery, Ron, DE (1960-62) 79 Rick, Jeff, P (1976-78)* 79 Walker, Wayne, WR (1996-99) 70 Larris, Gary, TE (1973-74) 71 West, Jeff, P (1976-78)* 72 Winslow, Kellen, TE (1979-87) 73 Walker, Wayne, WR (1991-95) 74 Still, Byan, WR (1996-99) 75 Conway, Curtis, WR (2000-02) 76 Alexander, Stephen, TE (2003)* 77 Floyd, Malcom, WR (2006-12)* 78 Schleicher, Maury, DE (1960-62) 79 Rick, Malcom, WR (1966) 70 Still, Byan, WR (1996-99) 71 Holiday, Ron, WR (1996-99) 72 Conway, Curtis, WR (1986) 73 Still, Byan, WR (1996-99) 74 Holiday, Ron, WR (1996-99) 75 Carr, Roger, WR (1984) 76 Ware, Timmie, WR (1986-87) 77 Holiday, Ron, WR (1987) 78 Jones, Anthony, TE (1988) 78 Strozier, Willy, WR (1987) 79 Jones, Anthony, TE (1988) 79 Horis, Martin, Tony, WR (1998-97) 70 Jones, Anthony, TE (1988) 71 Holiday, Ron, WR (1998-97) 71 Jones, Anthony, TE (1998) 72 Holiday, Ron, WR (1998-97) 73 Jones, Anthony, TE (1998) 74 Holiday, Ron, WR (1998-97) 75 Jones, Anthony, TE (1998) 76 Jones, Anthony, TE (1998) 77 Jones, Anthony, TE (1998) 78 Jones, Anthony, TE (1998) 79 Jones, Anthony, TE (1998) 70 Jones, Anthony, TE (1998) 71 Holiday, Ron, WR (19		
Moten, Eric, G-T (1991-93, 95-96) Davis, Isaac, G (1997)* McIntosh, Damion, T (2000-03) Selawski, Gene (1961) Hudson, Richard, T (1962) Sweeney, Walt, G (1963-73) Brown, Bob, DT (1974) Ehin, Chuck, DE-NT (1983-87) Patten, Joel, T (1989-90) Scott, DeQuincy, DT (2002-05) Coleman, Andre, DE (2009) Terry, Adam, T (2010) Gaither, Jared, T (2011-12) Wright, Ernie, T (1972)* Hudson, Bill, DT (1963-67) Rice, Andy, DT (1970-71) Bacon, Coy, DE (1973-75) Johnson, Gary, DT (1975-84) Rouse, Curtis, G (1987)* Howard, Joey, T (1989) Miller, Les, DE (1990)* Savage, Tony, NT (1990, 92) Thomas, Cornell, DE (1994) Price, Marcus, T (1997-98) Williams, Sammy, T (2002) Page, Solomon, T (2003) Goff, Mike, G (2004-08) Runyan, Jon, T (2009) Harris, Michael, T (2012) Nery, Ron, DE (1960-62) Ridge, Houston, DT (1966-69) Hardy, Kevin, DT (1971-72) Harris, Gary, TE (1973-74) West, Jeff, P (1976-78)* Winslow, Kellen, TE (1979-87) Walker, Wayne, WR (1989) Jefferson, Shawn, WR (1991-95) Still, Bryan, WR (1996-99) Conway, Curtis, WR (2000-02) Alexander, Stephen, TE (2003)* Floyd, Malcom, WR (1964) Plump, Dave, WR (1964) Plump, Dave, WR (1964) Plump, Dave, WR (1981) Hitzkee, Scott, WR (1981) Fitzkee, Scott, WR (1981) Hitzkee, Scott, WR (1981) Hitzkee, Scott, WR (1981) Hitzkee, Scott, WR (1981-82) Carr, Roger, WR (1988) Hodrews, John, TE (1973) Alexander, Stephen, TE (2003)* Hompson, Aundra, WR (1981) Hitzkee, Scott, WR (1981) Hitzkee, Scott, WR (1981-82) Carr, Roger, WR (1988) Hodrews, John, TE (1972) Alexander, Stephen, TE (1998) Hompson, Aundra, WR (1981) Hitzkee, Scott, WR (1981-82) Carr, Roger, WR (1988) Hord, Steve, WR (1984) Hompson, Aundra, WR (1990-93) Hardin, Tony, WR (1990-93) Hardin, Ter, Lews, Sarier, Reder, Te (20		
77 Davis, Isaac, G (1997)* 77 McIntosh, Damion, T (2000-03) 78 Selawski, Gene (1961) 78 Hudson, Richard, T (1962) 78 Sweeney, Walt, G (1963-73) 78 Brown, Bob, DT (1974) 78 Ehin, Chuck, DE-NT (1983-87) 78 Patten, Joel, T (1989-90) 78 Scott, DeQuincy, DT (2002-05) 78 Coleman, Andre, DE (2009) 78 Terry, Adam, T (2010) 78 Gaither, Jared, T (2011-12) 79 Wright, Ernie, T (1972)* 79 Hudson, Bill, DT (1961-62) 79 Gross, George, DT (1963-67) 79 Rice, Andy, DT (1970-71) 79 Bacon, Coy, DE (1973-75) 79 Johnson, Gary, DT (1975-84) 79 Rouse, Curtis, G (1987)* 79 Howard, Joey, T (1989) 79 Miller, Les, DE (1990)* 79 Savage, Torny, NT (1990, 92) 71 Thomas, Cornell, DE (1994) 72 Price, Marcus, T (1997-98) 73 Williams, Sammy, T (2002) 74 Page, Solomon, T (2003) 75 Goff, Mike, G (2004-08) 76 Runyan, Jon, T (2009) 77 Harris, Michael, T (2012) 78 Nery, Ron, DE (1960-62) 78 Ridge, Houston, DT (1966-69) 79 Harris, Michael, T (2012) 70 Parris, Gary, TE (1977-72) 71 Parris, Gary, TE (1977-74) 72 Walker, Wayne, WR (1966-69) 73 Hardy, Kevin, DT (1971-72) 74 Parris, Gary, TE (1973-74) 75 Walker, Wayne, WR (1989) 76 Jefferson, Shawn, WR (1991-95) 77 Still, Bryan, WR (1996-99) 78 Conway, Curtis, WR (2000-02) 79 Alexander, Stephen, TE (2003)* 79 Floyd, Malcom, WR (1966) 70 Staggs, Jeff, LB (1966-71, 74) 71 Andrews, John, TE (1972) 72 Holiday, Ron, WR (1966) 73 Staggs, Jeff, LB (1966-71, 74) 74 Andrews, John, TE (1972) 75 Holiday, Ron, WR (1981) 76 Floyd, Malcom, WR (1966) 77 Alexander, Stephen, TE (2003)* 78 Floyd, Malcom, WR (1966) 78 Staggs, Jeff, LB (1966-71, 74) 79 Andrews, John, TE (1972) 79 Hump, Dave, WR (1988) 70 Holiday, Ron, WR (1996-93) 71 Holiday, Ron, WR (1998-93) 72 Holiday, Ron, WR (1998-93) 73 Holiday, Ron, WR (1998-93) 74 Holiday, Ron, WR (1998-93) 75 Holiday, Ron, WR (1998-93) 76 Holiday, Ron, WR (1998-93) 77 Holiday, Ron, WR (1998-93) 78 Holiday, Ron, WR (1998-93) 79 Holiday, Ron, WR (1998-93) 70 Holiday, Ron, WR (1998-93) 71 Hompson, Aundra, WR (1998-93) 72 Holiday, Ron, WR (1998-93) 73 Holiday, Ron, WR (1998-93) 74 Holida		
78 Selawski, Gene (1961) 78 Hudson, Richard, T (1962) 78 Sweeney, Walt, G (1963-73) 78 Brown, Bob, DT (1974) 78 Ehin, Chuck, DE-NT (1983-87) 78 Patten, Joel, T (1989-90) 78 Scott, DeQuincy, DT (2002-05) 78 Coleman, Andre, DE (2009) 78 Terry, Adam, T (2010) 78 Gaither, Jared, T (2011-12) 79 Wright, Ernie, T (1972)* 79 Hudson, Bill, DT (1961-62) 79 Gross, George, DT (1963-67) 79 Rice, Andy, DT (1970-71) 79 Bacon, Coy, DE (1973-75) 79 Johnson, Gary, DT (1975-84) 79 Rouse, Curtis, G (1987)* 79 Howard, Joey, T (1989) 79 Miller, Les, DE (1990)* 79 Savage, Tony, NT (1990, 92) 79 Thomas, Cornell, DE (1994) 79 Price, Marcus, T (1997-98) 79 Williams, Sammy, T (2002) 79 Page, Solomon, T (2003) 79 Goff, Mike, G (2004-08) 79 Runyan, Jon, T (2009) 79 Harris, Michael, T (2012) 80 Nery, Ron, DE (1960-62) 80 Ridge, Houston, DT (1966-69) 81 Hardy, Kevin, DT (1971-72) 80 Parris, Garry, TE (1973-74) 80 West, Jeff, P (1976-78)* 80 Winslow, Kellen, TE (1979-87) 80 Walker, Wayne, WR (1989) 81 Jefferson, Shawn, WR (1991-95) 82 Still, Bryan, WR (1996-99) 83 Conway, Curtis, WR (2000-02) 84 Alexander, Stephen, TE (2003)* 85 Floyd, Malcom, WR (2006-12)* 86 Staggs, Jeff, LB (1966-71, 74) 87 Andrews, John, TE (1972) 88 Holiday, Ron, WR (1966) 89 Staggs, Jeff, LB (1966-71, 74) 80 Holiday, Ron, WR (1966) 81 Staggs, Jeff, LB (1966-71, 74) 81 Holiday, Ron, WR (1981) 82 Floyd, Malcom, WR (1966) 83 Staggs, Jeff, LB (1966-71, 74) 84 Andrews, John, TE (1972) 85 Holiday, Ron, WR (1988) 86 Holiday, Ron, WR (1988) 87 Strozier, WR (1988) 88 Strozier, WR (1984) 89 Jeffesson, Shawnie, WR (1986) 80 Hardy, Swentie, WR (1987) 81 Holiday, Ron, WR (1988) 82 Strozier, WR (1984) 83 Strozier, WR (1984) 84 Ware, Timmie, WR (1986-87) 85 Howard, Swentie, WR (1989-97) 86 Johns, Alexander, Stephen, TE (2003-98) 86 Hardy, WR (1999-93) 87 Martin, Tony, WR (1999-93) 88 Martin, Tony, WR (1999-93) 89 McMichael, Randy, TE (2010-12)	77	
78 Hudson, Richard, T (1962) 78 Sweeney, Walt, G (1963-73) 78 Brown, Bob, DT (1974) 78 Ehin, Chuck, DE-NT (1983-87) 78 Patten, Joel, T (1989-90) 78 Scott, DeQuincy, DT (2002-05) 78 Coleman, Andre, DE (2009) 78 Terry, Adam, T (2010) 79 Gaither, Jared, T (2011-12) 79 Wright, Ernie, T (1972)* 79 Hudson, Bill, DT (1961-62) 79 Gross, George, DT (1963-67) 79 Rice, Andy, DT (1970-71) 79 Bacon, Coy, DE (1973-75) 79 Johnson, Gary, DT (1975-84) 79 Howard, Joey, T (1989) 79 Miller, Les, DE (1990)* 79 Savage, Tony, NT (1990, 92) 79 Thomas, Cornell, DE (1994) 79 Price, Marcus, T (1997-98) 79 Williams, Sammy, T (2002) 79 Page, Solomon, T (2003) 79 Goff, Mike, G (2004-08) 79 Runyan, Jon, T (2009) 79 Harris, Michael, T (2012) 79 Nery, Ron, DE (1960-62) 79 Rice, Marcus, T (1971-72) 79 Roy, TE (1973-74) 70 West, Jeff, P (1976-78)* 71 West, Jeff, P (1976-78)* 72 Walker, Wayne, WR (1991-95) 73 Still, Bryan, WR (1996-99) 74 Conway, Curtis, WR (2000-02) 75 Alexander, Stephen, TE (2003)* 76 Floyd, Malcom, WR (2006-12)* 77 Schleicher, Maury, DE (1966-61) 78 Taylor, Sammie, WR (1996-99) 79 Conway, Curtis, WR (2006-12)* 79 Longe, Solomon, Aundra, WR (1991-95) 79 Still, Bryan, WR (1996-99) 70 Conway, Curtis, WR (2006-12)* 71 Holiday, Ron, WR (1973) 72 Baker, Mel, WR (1973) 73 Baker, Mel, WR (1973) 74 Holiday, Ron, WR (1973) 75 Baker, Mel, WR (1981) 76 Floyd, Malcom, WR (1981) 77 Hompson, Aundra, WR (1981) 78 Fitzkee, Scott, WR (1981) 78 Fitzkee, Scott, WR (1981) 79 Horis, Nate, WR (1988) 70 Horis, Nate, WR (1988) 71 Hompson, Aundra, WR (1987) 71 Holiday, Ron, WR (1998-91) 71 Holiday, Ron, WR (1998-91) 72 Holiday, Ron, WR (1998-91) 73 Hompson, Aundra, WR (1998-91) 74 Holiday, Ron, WR (1998-91) 75 Hompson, Aundra, WR (1998-91) 76 Horis, Nate, WR (1998-91) 77 Hompson, Aundra, WR (1998-91) 78 Horis, Nate, WR (1998-91) 78 Horis, Nate, WR (1998-91) 79 Harris, Martin, Tony, WR (1998-91) 79 Harris, Martin, Tony, WR (1998-91) 70 Harris, Martin, Tony, WR (1998-91) 71 Hompson, Aundra, WR (1998-91) 71 Horis, Nate, WR (1998-91) 71 Horis, Nate, WR (19		
Sweeney, Walt, G (1963-73) Brown, Bob, DT (1974) Ehin, Chuck, DE-NT (1983-87) Patten, Joel, T (1989-90) Scott, DeQuincy, DT (2002-05) Coleman, Andre, DE (2009) Terry, Adam, T (2010) Gaither, Jared, T (2011-12) Wright, Ernie, T (1972)* Hudson, Bill, DT (1961-62) Gross, George, DT (1963-67) Rice, Andy, DT (1970-71) Bacon, Coy, DE (1973-75) Johnson, Gary, DT (1975-84) Rouse, Curtis, G (1987)* Howard, Joey, T (1989) Miller, Les, DE (1990)* Savage, Tony, NT (1990, 92) Thomas, Cornell, DE (1994) Price, Marcus, T (1997-98) Williams, Sammy, T (2002) Page, Solomon, T (2003) Goff, Mike, G (2004-08) Runyan, Jon, T (2009) Harris, Michael, T (2012) Nery, Ron, DE (1960-62) Ridge, Houston, DT (1966-69) Hardy, Kevin, DT (1971-72) Royard, Sayar, TE (1973-74) West, Jeff, P (1976-78)* Winslow, Kellen, TE (1979-87) Walker, Wayne, WR (1991-95) Still, Bryan, WR (1996-89) Conway, Curtis, WR (2000-02) Alexander, Stephen, TE (2003)* Floyd, Malcom, WR (2006-12)* Schleicher, Maury, DE (1966-61) Alador, Staggs, Jeff, LB (1966-71, 74) Andrews, John, TE (1973) Holiday, Ron, WR (1973) Baker, Mel, WR (1973) Holiday, Ron, WR (1973) Baker, Mel, WR (1981) Fitzkee, Scott, WR (1981) Fitzkee, Scott, WR (1981) Fitzkee, Scott, WR (1981-82) Carr, Roger, WR (1988) Hord, Steve, WR (1984) Huhammad, Calvin, WR (1997) Alexander, Stephen, TE (1998) Harris, Nate, WR (1998-97) Alexander, Stephen, TE (1998) Hord, Steve, WR (1984) Holiday, Ron, WR (1998-97) Alexander, Stephen, TE (1998) Hord, Steve, WR (1984) Holiday, Ron, WR (1998-97) Alexander, Stephen, TE (2003-99) McMichael, Randy, TE (2001-12)		
8 Brown, Bob, DT (1974) 8 Ehin, Chuck, DE-NT (1983-87) 8 Patten, Joel, T (1989-90) 8 Scott, DeQuincy, DT (2002-05) 7 Coleman, Andre, DE (2009) 8 Terry, Adam, T (2010) 8 Gaither, Jared, T (2011-12) 9 Wright, Ernie, T (1972)* 9 Hudson, Bill, DT (1961-62) 9 Gross, George, DT (1963-67) 9 Rice, Andy, DT (1970-71) 9 Bacon, Coy, DE (1973-75) 9 Johnson, Gary, DT (1975-84) 79 Rouse, Curtis, G (1987)* 9 Howard, Joey, T (1989) 9 Miller, Les, DE (1990)* 9 Savage, Torry, NT (1990, 92) 9 Thomas, Cornell, DE (1994) 9 Price, Marcus, T (1997-98) 9 Williams, Sammy, T (2002) 9 Page, Solomon, T (2003) 9 Goff, Mike, G (2004-08) 9 Runyan, Jon, T (2009) 9 Harris, Michael, T (2012) 80 Ridge, Houston, DT (1966-69) 81 Hardy, Kevin, DT (1971-72) 80 Parris, Gary, TE (1973-74) 80 West, Jeff, P (1976-78)* 80 Winslow, Kellen, TE (1979-87) 80 Walker, Wayne, WR (1989) 81 Jefferson, Shawn, WR (1991-95) 82 Still, Bryan, WR (1996-99) 83 Conway, Curtis, WR (2000-02) 84 Alexander, Stephen, TE (2003)* 85 Floyd, Malcom, WR (2006-12)* 86 Staggs, Jeff, LB (1966-71, 74) 87 Andrews, John, TE (1972) 88 Holiday, Ron, WR (1966) 89 Lardy, Revin, DT (1971) 80 Holiday, Ron, WR (1966) 81 Staggs, Jeff, LB (1966-71, 74) 83 Holiday, Ron, WR (1973) 84 Baker, Mel, WR (1975) 85 Hommon, Lardin, WR (1981) 86 Fitzkee, Scott, WR (1988) 87 Holiday, Ron, WR (1973) 88 Baker, Mel, WR (1973) 89 Harris, Nate, WR (1984) 80 Hump, Dave, WR (1986) 81 Strozier, Wilbur, TE (1988) 82 Hords, Steve, WR (1984) 83 Hird, Steve, WR (1986) 84 Houston, TE (1998) 85 Hoyas, Wardell, TE (1998) 86 Graham, Jeff, WR (1990-91) 87 Alexander, Stephen, TE (2003)* 88 Graham, Jeff, WR (1990-91) 88 Alexander, Stephen, TE (2003-9) 89 McMichael, Randy, TE (2010-12)		
8 Ehin, Chuck, DE-NT (1983-87) 8 Patten, Joel, T (1989-90) 8 Scott, DeQuincy, DT (2002-05) 78 Coleman, Andre, DE (2009) 78 Terry, Adam, T (2010) 78 Gaither, Jared, T (2011-12) 79 Wright, Ernie, T (1972)* 79 Hudson, Bill, DT (1961-62) 79 Gross, George, DT (1963-67) 79 Rice, Andy, DT (1970-71) 79 Bacon, Coy, DE (1973-75) 79 Johnson, Gary, DT (1975-84) 79 Howard, Joey, T (1989) 79 Miller, Les, DE (1990)* 79 Savage, Torry, NT (1990, 92) 79 Thomas, Cornell, DE (1994) 79 Price, Marcus, T (1997-98) 79 Williams, Sammy, T (2002) 79 Page, Solomon, T (2003) 79 Goff, Mike, G (2004-08) 79 Rurryan, Jon, T (2009) 79 Harris, Michael, T (2012) 80 Nery, Ron, DE (1960-62) 80 Ridge, Houston, DT (1966-69) 80 Hardy, Kevin, DT (1971-72) 80 West, Jeff, P (1976-78)* 80 Winslow, Kellen, TE (1979-87) 80 Walker, Wayne, WR (1989) 81 Jefferson, Shawn, WR (1991-95) 82 Still, Bryan, WR (1996-99) 80 Conway, Curtis, WR (2000-02) 81 Alexander, Stephen, TE (2003)* 81 Floyd, Malcom, WR (2006-12)* 82 Schleicher, Maury, DE (1960-62) 83 Holiday, Ron, WR (1966) 84 Staggs, Jeff, LB (1966-71, 74) 85 Andrews, John, TE (1972) 86 Holiday, Ron, WR (1981) 87 Floyd, Malcom, WR (1966) 88 Staggs, Jeff, LB (1966-71, 74) 89 Andrews, John, TE (1972) 80 Holiday, Ron, WR (1981) 81 Fitzkee, Scott, WR (1981-82) 82 Carr, Roger, WR (1983) 83 Bird, Steve, WR (1984) 84 Ware, Timmie, WR (1984) 85 Howard, Calvin, WR (1987) 86 Jones, Anthony, TE (1988) 87 Strozier, Wilbur, TE (1988) 88 Graham, Jeff, WR (1990-93) 89 McMichael, Randy, TE (2003-09) 80 McMichael, Randy, TE (2001-12)		
78 Scott, DeQuincy, DT (2002-05) 78 Coleman, Andre, DE (2009) 78 Terry, Adam, T (2010) 78 Gaither, Jared, T (2011-12) 79 Wright, Ernie, T (1972)* 79 Hudson, Bill, DT (1961-62) 79 Gross, George, DT (1963-67) 79 Rice, Andy, DT (1970-71) 79 Bacon, Coy, DE (1973-75) 79 Johnson, Gary, DT (1975-84) 79 Rouse, Curtis, G (1987)* 79 Howard, Joey, T (1989) 79 Miller, Les, DE (1990)* 79 Savage, Tony, NT (1990, 92) 79 Thomas, Cornell, DE (1994) 79 Price, Marcus, T (1997-98) 79 Williams, Sammy, T (2002) 79 Page, Solomon, T (2003) 79 Goff, Mike, G (2004-08) 79 Runyan, Jon, T (2009) 79 Harris, Michael, T (2012) 80 Rey, Ron, DE (1960-62) 80 Ridge, Houston, DT (1966-69) 81 Hardy, Kevin, DT (1971-72) 80 Parris, Gary, TE (1973-74) 80 West, Jeff, P (1976-78)* 80 Winslow, Kellen, TE (1979-87) 80 Walker, Wayne, WR (1998) 81 Jefferson, Shawn, WR (1991-95) 82 Still, Bryan, WR (1996-99) 83 Conway, Curtis, WR (2000-02) 84 Alexander, Stephen, TE (2003)* 86 Floyd, Malcom, WR (2006-12)* 87 Schleicher, Maury, DE (1960-62) 88 Taylor, Sammie, WR (1964) 89 Plump, Dave, WR (1966) 81 Staggs, Jeff, LB (1966-71, 74) 81 Andrews, John, TE (11972) 82 Holiday, Ron, WR (1973) 83 Baker, Mel, WR (1973) 84 Baker, Mel, WR (1975) 85 Thompson, Aundra, WR (1981) 86 Fitzkee, Scott, WR (1981) 87 Strozier, Wilbur, TE (1988) 88 Strozier, Wilbur, TE (1988) 89 Jefferson, Shawn, WR (1990-93) 80 McMichael, Randy, TE (2003-09) 81 McMichael, Randy, TE (20010-12) 81 Lewis, Nate, WR (1990-93) 82 Martin, Tony, WR (1990-93) 83 Martin, Tony, WR (1990-93) 84 McMichael, Randy, TE (20010-12)	78	Ehin, Chuck, DE-NT (1983-87)
78 Coleman, Ándre, DE (2009) 78 Terry, Adam, T (2010) 78 Gaither, Jared, T (2011-12) 79 Wright, Ernie, T (1972)* 79 Hudson, Bill, DT (1961-62) 79 Gross, George, DT (1963-67) 79 Rice, Andy, DT (1970-71) 79 Bacon, Coy, DE (1973-75) 79 Johnson, Gary, DT (1975-84) 79 Rouse, Curtis, G (1987)* 79 Howard, Joey, T (1989) 79 Miller, Les, DE (1990)* 79 Savage, Torny, NT (1990, 92) 79 Thomas, Cornell, DE (1994) 79 Price, Marcus, T (1997-98) 79 Williams, Sammy, T (2002) 79 Page, Solomon, T (2003) 79 Goff, Mike, G (2004-08) 79 Runyan, Jon, T (2009) 79 Harris, Michael, T (2012) 80 Nery, Ron, DE (1960-62) 80 Ridge, Houston, DT (1971-72) 80 Hardy, Kevin, DT (1971-72) 80 Parris, Gary, TE (1973-74) 80 West, Jeff, P (1976-78)* 80 Winslow, Kellen, TE (1979-87) 80 Walker, Wayne, WR (1989) 81 Jefferson, Shawn, WR (1991-95) 82 Still, Bryan, WR (1996-99) 83 Conway, Curtis, WR (2000-02) 84 Alexander, Stephen, TE (2003)* 85 Floyd, Malcom, WR (1966) 81 Staggs, Jeff, LB (1966-71, 74) 81 Andrews, John, TE (1972) 81 Holiday, Ron, WR (1973) 81 Baker, Mel, WR (1975) 81 Thompson, Aundra, WR (1981) 81 Fitzkee, Scott, WR (1981) 81 Fitzkee, Scott, WR (1984) 81 Ware, Timmie, WR (1988) 82 Hord, Stew, WR (1984) 83 Bird, Steve, WR (1984) 84 Ware, Timmie, WR (1988) 85 Hord, Stew, WR (1984) 86 Holman, Calvin, WR (1987) 87 Jones, Anthony, TE (1988) 88 Strozier, Wilbur, TE (1988) 89 Lewis, Nate, WR (1990-93) 80 McMichael, Randy, TE (2003-09) 81 McMichael, Randy, TE (2001-12)		
78 Terry, Adam, T (2010) 78 Gaither, Jared, T (2011-12) 79 Wright, Ernie, T (1972)* 79 Hudson, Bill, DT (1961-62) 79 Gross, George, DT (1963-67) 79 Rice, Andy, DT (1970-71) 79 Bacon, Coy, DE (1973-75) 79 Johnson, Gary, DT (1975-84) 79 Rouse, Curtis, G (1987)* 79 Howard, Joey, T (1989) 79 Miller, Les, DE (1990)* 79 Savage, Torry, NT (1990, 92) 79 Thomas, Cornell, DE (1994) 79 Price, Marcus, T (1997-98) 79 Williams, Sammy, T (2002) 79 Page, Solomon, T (2003) 79 Goff, Mike, G (2004-08) 79 Runyan, Jon, T (2009) 79 Harris, Michael, T (2012) 80 Ridge, Houston, DT (1966-69) 81 Hardy, Kevin, DT (1971-72) 82 Parris, Gary, TE (1973-74) 83 West, Jeff, P (1976-78)* 84 Winslow, Kellen, TE (1979-87) 85 Wills, Ryan, WR (1989) 86 Jefferson, Shawn, WR (1991-95) 87 Still, Bryan, WR (1996-99) 88 Conway, Curtis, WR (2000-02) 89 Alexander, Stephen, TE (2003)* 80 Floyd, Malcom, WR (2006-12)* 81 Schleicher, Maury, DE (1960-62) 82 Taylor, Sammie, WR (1966) 83 Staggs, Jeff, LB (1966-71, 74) 84 Andrews, John, TE (1972) 85 Holidays, Ron, WR (1973) 86 Baker, Mel, WR (1975) 87 Thompson, Aundra, WR (1981) 88 Fitzkee, Scott, WR (1984) 89 Ware, Timmie, WR (1984) 80 Huhammad, Calvin, WR (1987) 81 Jones, Anthony, TE (1988) 82 Strozier, Wilbur, TE (1988) 83 Strozier, Wilbur, TE (1988) 84 Strozier, Wilbur, TE (1988) 85 Graham, Jeff, WR (1990-93) 86 McMichael, Randy, TE (2001-12)		
78 Gaither, Jared, T (2011-12) 79 Wright, Ernie, T (1972)* 79 Wright, Ernie, T (1972)* 79 Hudson, Bill, DT (1961-62) 79 Gross, George, DT (1963-67) 79 Rice, Andy, DT (1970-71) 79 Bacon, Coy, DE (1973-75) 79 Johnson, Gary, DT (1975-84) 79 Rouse, Curtis, G (1987)* 79 Howard, Joey, T (1989) 79 Miller, Les, DE (1990)* 79 Savage, Tony, NT (1990, 92) 79 Thomas, Cornell, DE (1994) 70 Price, Marcus, T (1997-98) 71 Williams, Sammy, T (2002) 72 Page, Solomon, T (2003) 73 Goff, Mike, G (2004-08) 74 Runyan, Jon, T (2009) 75 Harris, Michael, T (2012) 76 Nery, Ron, DE (1960-62) 77 Ridge, Houston, DT (1971-72) 78 West, Jeff, P (1976-78)* 78 Winslow, Kellen, TE (1979-87) 78 Winslow, Kellen, TE (1979-87) 79 Walker, Wayne, WR (1989) 70 Jefferson, Shawn, WR (1991-95) 71 Still, Bryan, WR (1996-99) 72 Conway, Curtis, WR (2000-02) 73 Alexander, Stephen, TE (2003)* 74 Floyd, Malcom, WR (2006-12)* 75 Schleicher, Maury, DE (1960-62) 76 Taylor, Sammie, WR (1966) 77 Staggs, Jeff, LB (1966-71, 74) 78 Andrews, John, TE (1972) 78 Holiday, Ron, WR (1981) 79 Holiday, Ron, WR (1981) 79 Horn, Dave, WR (1984) 70 Hump, Dave, WR (1988) 71 Baker, Mel, WR (1973) 71 Holiday, Ron, WR (1981) 71 Hompson, Aundra, WR (1987) 71 Hompson, Aundra, WR (1988) 71 Hompson, Aundra, WR (1988) 72 Howard (1986) 73 Howard (1986) 74 Howard (1986) 75 Howard (1986) 75 Howard (1986) 76 Howard (1986) 77 Howard (1986) 78 Howard (1986) 78 Howard (1986) 79 Howard (1986) 79 Howard (1986) 79 Howard (1986) 70 Howard (19		
79 Wright, Ernie, T (1972)* 79 Hudson, Bill, DT (1961-62) 79 Gross, George, DT (1963-67) 79 Rice, Andy, DT (1970-71) 79 Bacon, Coy, DE (1973-75) 79 Johnson, Gary, DT (1975-84) 79 Rouse, Curtis, G (1987)* 79 Howard, Joey, T (1989) 79 Miller, Les, DE (1990)* 79 Savage, Tony, NT (1990, 92) 79 Thomas, Cornell, DE (1994) 79 Price, Marcus, T (1997-98) 79 Williams, Sammy, T (2002) 79 Page, Solomon, T (2003) 79 Goff, Mike, G (2004-08) 79 Runyan, Jon, T (2009) 79 Harris, Michael, T (2012) 80 Nery, Ron, DE (1960-62) 80 Ridge, Houston, DT (1966-69) 80 Hardy, Kevin, DT (1971-72) 80 Parris, Gary, TE (1973-74) 80 West, Jeff, P (1976-78)* 80 Winslow, Kellen, TE (1979-87) 80 Winslow, Kellen, TE (1979-87) 80 Walker, Wayne, WR (1996) 80 Jefferson, Shawn, WR (1991-95) 81 Still, Byan, WR (1996-99) 80 Conway, Curtis, WR (2000-02) 81 Alexander, Stephen, TE (2003)* 82 Floyd, Malcom, WR (2006-12)* 83 Schleicher, Maury, DE (1960-62) 84 Taylor, Sammie, WR (1964) 85 Plump, Dave, WR (1966) 81 Staggs, Jeff, LB (1966-71, 74) 81 Andrews, John, TE (1973) 81 Baker, Mel, WR (1975) 81 Thompson, Aundra, WR (1981) 81 Fitzkee, Scott, WR (1983) 81 Bird, Steve, WR (1984) 81 Ware, Timmie, WR (1986-87) 81 Muhammad, Calvin, WR (1987) 81 Jones, Anthony, TE (1988) 81 Strozier, Wilbur, TE (1988) 81 Strozier, Wilbur, TE (1988) 81 Strozier, Wilbur, TE (1988) 81 Graham, Jeff, WR (1999-01) 81 McMichael, Randy, TE (2001-12)		
79 Gross, George, DT (1963-67) 79 Rice, Andy, DT (1970-71) 79 Bacon, Coy, DE (1973-75) 79 Johnson, Gary, DT (1975-84) 79 Rouse, Curtis, G (1987)* 79 Howard, Joey, T (1989) 79 Miller, Les, DE (1990)* 79 Savage, Torny, NT (1990, 92) 79 Price, Marcus, T (1997-98) 79 Williams, Sammy, T (2002) 79 Page, Solomon, T (2003) 79 Goff, Mike, G (2004-08) 79 Runyan, Jon, T (2009) 79 Harris, Michael, T (2012) 80 Nery, Ron, DE (1960-62) 810 Ridge, Houston, DT (1966-69) 810 Hardy, Kevin, DT (1971-72) 810 West, Jeff, P (1976-78)* 811 Winslow, Kellen, TE (1979-87) 812 Walker, Wayne, WR (1989) 813 Jefferson, Shawn, WR (1991-95) 814 Schleicher, Maury, DE (1960-62) 815 Alaxander, Stephen, TE (2003)* 816 Floyd, Malcom, WR (2006-12)* 817 Schleicher, Maury, DE (1966-62) 81 Taylor, Sammie, WR (1966) 81 Staggs, Jeff, LB (1966-71, 74) 81 Andrews, John, TE (1972) 81 Holiday, Ron, WR (1973) 81 Baker, Mel, WR (1995) 81 Thompson, Aundra, WR (1981) 81 Fitzkee, Scott, WR (1981) 81 Fitzkee, Scott, WR (1984) 81 Ware, Timmie, WR (1984) 81 Ware, Timmie, WR (1988) 81 Strozier, Wilbur, TE (1988) 82 Strozier, Wilbur, TE (1988) 83 Strozier, Wilbur, TE (1988) 84 Strozier, Wilbur, TE (1998) 85 Graham, Jeff, WR (1990-91) 86 Alexander, Stephen, TE (2003-9) 87 McMichael, Randy, TE (2001-12)	79	
79 Rice, Andy, DT (1970-71) 79 Bacon, Coy, DE (1973-75) 79 Johnson, Gary, DT (1975-84) 79 Rouse, Curtis, G (1987)* 79 Howard, Joey, T (1989) 79 Miller, Les, DE (1990)* 79 Savage, Torry, NT (1990, 92) 79 Thomas, Cornell, DE (1994) 79 Price, Marcus, T (1997-98) 79 Williams, Sammy, T (2002) 79 Page, Solomon, T (2003) 79 Goff, Mike, G (2004-08) 79 Runyan, Jon, T (2009) 79 Harris, Michael, T (2012) 80 Nery, Ron, DE (1960-62) 80 Ridge, Houston, DT (1966-69) 80 Hardy, Kevin, DT (1971-72) 80 Parris, Gary, TE (1973-74) 80 West, Jeff, P (1976-78)* 80 Winslow, Kellen, TE (1979-87) 80 Walker, Wayne, WR (1989) 81 Jefferson, Shawn, WR (1991-95) 82 Still, Bryan, WR (1996-99) 83 Conway, Curtis, WR (2000-02) 84 Alexander, Stephen, TE (2003)* 85 Floyd, Malcom, WR (2006-12)* 86 Staggs, Jeff, LB (1966-71, 74) 87 Andrews, John, TE (1972) 88 Holiday, Ron, WR (1964) 89 Plump, Dave, WR (1981) 80 Staggs, Jeff, LB (1966-71, 74) 81 Andrews, John, TE (1972) 81 Holiday, Ron, WR (1973) 82 Baker, Mel, WR (1975) 83 Thompson, Aundra, WR (1981) 84 Fitzkee, Scott, WR (1981-82) 85 Carr, Roger, WR (1984) 86 Ware, Timmie, WR (1988) 87 Strozier, Wilbur, TE (1988) 88 Strozier, Wilbur, TE (1988) 89 Strozier, Wilbur, TE (1988) 80 Graham, Jeff, WR (1990-91) 81 Alexander, Stephen, TE (2003-99) 81 McMichael, Randy, TE (2010-12)		
79 Bacon, Coy, DE (1973-75) 79 Johnson, Gary, DT (1975-84) 79 Rouse, Curtis, G (1987)* 79 Howard, Joey, T (1989) 79 Miller, Les, DE (1990)* 79 Savage, Tony, NT (1990, 92) 79 Thomas, Cornell, DE (1994) 79 Price, Marcus, T (1997-98) 79 Williams, Sammy, T (2002) 79 Page, Solomon, T (2003) 79 Goff, Mike, G (2004-08) 79 Runyan, Jon, T (2009) 79 Harris, Michael, T (2012) 80 Nery, Ron, DE (1960-62) 81 Ridge, Houston, DT (1966-69) 82 Harris, Michael, T (2012) 83 West, Jeff, P (1976-78)* 84 Winslow, Kellen, TE (1979-87) 85 Winslow, Kellen, TE (1979-87) 86 Winslow, Kellen, TE (1979-87) 87 Walker, Wayne, WR (1989) 88 Jefferson, Shawn, WR (1991-95) 89 Still, Bryan, WR (1996-99) 80 Conway, Curtis, WR (2000-02) 80 Alexander, Stephen, TE (2003)* 81 Floyd, Malcom, WR (2006-12)* 82 Schleicher, Maury, DE (1960-62) 83 Taylor, Sammie, WR (1964) 84 Plump, Dave, WR (1966) 85 Staggs, Jeff, LB (1966-71, 74) 86 Andrews, John, TE (1972) 87 Holiday, Ron, WR (1973) 88 Baker, Mel, WR (1975) 89 Thompson, Aundra, WR (1981) 80 Fitzkee, Scott, WR (1981-82) 81 Garr, Roger, WR (1984) 82 Ware, Timmie, WR (1986-87) 83 Muhammad, Calvin, WR (1987) 84 Jones, Anthony, TE (1988) 85 Strozier, Wilbur, TE (1988) 86 Strozier, Wilbur, TE (1988) 87 Strozier, Wilbur, TE (1988) 88 Strozier, Wilbur, TE (1988) 89 Graham, Jeff, WR (1999-01) 80 Alexander, Stephen, TE (2003-09) 81 McMichael, Randy, TE (2010-12)		
79 Johnson, Gary, DT (1975-84) 79 Rouse, Curtis, G (1987)* 79 Howard, Joey, T (1989) 79 Miller, Les, DE (1990)* 79 Savage, Torny, NT (1990, 92) 79 Thomas, Cornell, DE (1994) 79 Price, Marcus, T (1997-98) 79 Williams, Sammy, T (2002) 79 Page, Solomon, T (2003) 79 Goff, Mike, G (2004-08) 79 Runyan, Jon, T (2009) 79 Harris, Michael, T (2012) 80 Nery, Ron, DE (1960-62) 81 Mardy, Kevin, DT (1966-69) 80 Hardy, Kevin, DT (1971-72) 80 Parris, Gary, TE (1973-74) 80 West, Jeff, P (1976-78)* 80 Winslow, Kellen, TE (1979-87) 80 Walker, Wayne, WR (1989) 80 Jefferson, Shawn, WR (1991-95) 81 Still, Bryan, WR (1996-99) 80 Conway, Curtis, WR (2000-02) 81 Alexander, Stephen, TE (2003)* 82 Schleicher, Maury, DE (1960-62) 83 Taylor, Sammie, WR (1966) 84 Staggs, Jeff, LB (1966-71, 74) 85 Andrews, John, TE (1972) 86 Holday, Ron, WR (1973) 87 Baker, Mel, WR (1975) 88 Thompson, Aundra, WR (1981) 89 Fitzkee, Scott, WR (1981-82) 80 Carr, Roger, WR (1983) 81 Bird, Steve, WR (1984) 81 Ware, Timmie, WR (1986-87) 81 Muhammad, Calvin, WR (1987) 82 Jones, Anthony, TE (1988) 83 Strozier, Wilbur, TE (1988) 84 Strozier, Wilbur, TE (1988) 85 Graham, Jeff, WR (1999-01) 86 McMichael, Randy, TE (2001-12)		
79 Rouse, Curtis, G (1987)* 79 Howard, Joey, T (1989) 79 Miller, Les, DE (1990)* 79 Savage, Tony, NT (1990, 92) 79 Thomas, Cornell, DE (1994) 79 Price, Marcus, T (1997-98) 79 Williams, Sammy, T (2002) 79 Page, Solomon, T (2003) 79 Goff, Mike, G (2004-08) 79 Runyan, Jon, T (2009) 79 Harris, Michael, T (2012) 80 Ridge, Houston, DT (1966-62) 81 Ridge, Houston, DT (1966-69) 81 Hardy, Kevin, DT (1971-72) 82 Parris, Gary, TE (1973-74) 83 West, Jeff, P (1976-78)* 84 Winslow, Kellen, TE (1979-87) 85 Walker, Wayne, WR (1998) 86 Jefferson, Shawn, WR (1991-95) 87 Still, Bryan, WR (1996-99) 88 Conway, Curtis, WR (2000-02) 89 Alexander, Stephen, TE (2003)* 80 Floyd, Malcom, WR (2006-12)* 81 Schleicher, Maury, DE (1960-62) 81 Taylor, Sammie, WR (1964) 81 Plump, Dave, WR (1966) 81 Staggs, Jeff, LB (1966-71, 74) 81 Andrews, John, TE (1972) 81 Holiday, Ron, WR (1975) 81 Thompson, Aundra, WR (1981) 81 Fitzkee, Scott, WR (1981) 81 Fitzkee, Scott, WR (1984) 81 Ware, Timmie, WR (1984) 81 Ware, Timmie, WR (1988) 81 Strozier, Wilbur, TE (1988) 81 Graham, Jeff, WR (1990-91) 81 McMichael, Randy, TE (2001-12)		
79 Miller, Les, DE (1990)* 79 Savage, Tony, NT (1990, 92) 79 Thomas, Cornell, DE (1994) 79 Price, Marcus, T (1997-98) 79 Williams, Sammy, T (2002) 79 Page, Solomon, T (2003) 79 Goff, Mike, G (2004-08) 79 Harris, Michael, T (2012) 80 Nery, Ron, DE (1960-62) 80 Ridge, Houston, DT (1966-69) 80 Hardy, Kevin, DT (1971-72) 80 Parris, Gary, TE (1973-74) 80 West, Jeff, P (1976-78)* 80 Winslow, Kellen, TE (1979-87) 80 West, Jeff, P (1976-78)* 80 Winslow, Kellen, TE (1979-87) 80 Jefferson, Shawn, WR (1989) 80 Jefferson, Shawn, WR (1991-95) 81 Still, Bryan, WR (1996-99) 80 Conway, Curtis, WR (2000-02) 81 Alexander, Stephen, TE (2003)* 82 Floyd, Malcom, WR (2006-12)* 83 Schleicher, Maury, DE (1960-62) 84 Rayne, WR (1966) 85 Staggs, Jeff, LB (1966-71, 74) 86 Andrews, John, TE (1972) 87 Holiday, Ron, WR (1973) 88 Baker, Mel, WR (1975) 89 Thompson, Aundra, WR (1981) 80 Fitzkee, Scott, WR (1981-82) 81 Garr, Roger, WR (1984) 82 Ware, Timmie, WR (1988) 83 Hord, Steve, WR (1988) 84 Strozier, Wilbur, TE (1988) 85 Strozier, Wilbur, TE (1988) 86 Graham, Jeff, WR (1990-01) 87 McMichael, Randy, TE (2003-09) 88 McMichael, Randy, TE (2001-12)		
79 Savage, Tony, NT (1990, 92) 79 Thomas, Cornell, DE (1994) 79 Price, Marcus, T (1997-98) 79 Williams, Sammy, T (2002) 79 Page, Solomon, T (2003) 79 Goff, Mike, G (2004-08) 79 Runyan, Jon, T (2009) 79 Harris, Michael, T (2012) 80 Nery, Ron, DE (1960-62) 80 Ridge, Houston, DT (1966-69) 80 Hardy, Kevin, DT (1971-72) 80 Parris, Gary, TE (1973-74) 80 West, Jeff, P (1976-78)* 80 Winslow, Kellen, TE (1979-87) 80 Winslow, Kellen, TE (1979-87) 80 Walker, Wayne, WR (1989) 81 Jefferson, Shawn, WR (1991-95) 82 Still, Byan, WR (1996-99) 83 Alexander, Stephen, TE (2003)* 84 Floyd, Malcom, WR (2006-12)* 85 Schleicher, Maury, DE (1960-62) 81 Taylor, Sammie, WR (1964) 81 Plump, Dave, WR (1966) 81 Staggs, Jeff, LB (1966-71, 74) 81 Andrews, John, TE (1972) 81 Holiday, Ron, WR (1975) 81 Thompson, Aundra, WR (1981) 81 Fitzkee, Scott, WR (1983) 81 Bird, Steve, WR (1984) 81 Ware, Timmie, WR (1986-87) 81 Muhammad, Calvin, WR (1987) 81 Jones, Anthony, TE (1988) 81 Strozier, Wilbur, TE (1988) 81 Walczak, Mark, TE (1988) 81 Walczak, Mark, TE (1998) 81 Graham, Jeff, WR (1999-01) 81 McMichael, Randy, TE (2000-02) 81 McMichael, Randy, TE (2001-12)		
79 Thomas, Cornell, DE (1994) 79 Price, Marcus, T (1997-98) 79 Williams, Sammy, T (2002) 79 Page, Solomon, T (2003) 79 Goff, Mike, G (2004-08) 79 Runyan, Jon, T (2009) 79 Harris, Michael, T (2012) 80 Nery, Ron, DE (1960-62) 80 Ridge, Houston, DT (1966-69) 80 Hardy, Kevin, DT (1971-72) 80 Parris, Gary, TE (1973-74) 80 West, Jeff, P (1976-78)* 80 Winslow, Kellen, TE (1979-87) 80 Walker, Wayne, WR (1989) 80 Jefferson, Shawn, WR (1991-95) 80 Still, Bryan, WR (1996-99) 80 Conway, Curtis, WR (2000-02) 81 Alexander, Stephen, TE (2003)* 82 Schleicher, Maury, DE (1960-62) 83 Taylor, Sammie, WR (1964) 84 Plump, Dave, WR (1966) 85 Staggs, Jeff, LB (1966-71, 74) 86 Andrews, John, TE (1972) 87 Holiday, Ron, WR (1973) 88 Baker, Mel, WR (1975) 88 Thompson, Aundra, WR (1981) 89 Fitzkee, Scott, WR (1981-82) 80 Carr, Roger, WR (1983) 81 Graham, Jeff, WR (1998-93) 82 Martin, Tony, WR (1998-97) 83 Lewis, Nate, WR (1999-01) 84 Alexander, Stephen, TE (2003-09) 85 McMichael, Randy, TE (2001-12)		
79 Price, Marcus, T (1997-98) 79 Williams, Sammy, T (2002) 79 Page, Solomon, T (2003) 79 Goff, Mike, G (2004-08) 79 Runyan, Jon, T (2009) 79 Harris, Michael, T (2012) 80 Nery, Ron, DE (1960-62) 80 Ridge, Houston, DT (1966-69) 80 Hardy, Kevin, DT (1971-72) 80 Parris, Gary, TE (1973-74) 80 West, Jeff, P (1976-78)* 80 Winslow, Kellen, TE (1979-87) 80 Walker, Wayne, WR (1989) 80 Jefferson, Shawn, WR (1991-95) 81 Still, Bryan, WR (1996-99) 82 Conway, Curtis, WR (2000-02) 83 Alexander, Stephen, TE (2003)* 84 Floyd, Malcom, WR (2006-12)* 85 Schleicher, Maury, DE (1960-62) 81 Taylor, Sammie, WR (1964) 81 Plump, Dave, WR (1964) 81 Plump, Dave, WR (1975) 81 Holiday, Ron, WR (1975) 81 Baker, Mel, WR (1975) 81 Thompson, Aundra, WR (1981) 81 Fitzkee, Scott, WR (1981) 81 Fitzkee, Scott, WR (1984) 81 Ware, Timmie, WR (1986-87) 81 Muhammad, Calvin, WR (1987) 81 Jones, Anthony, TE (1988) 81 Strozier, Wilbur, TE (1988) 81 Strozier, Wilbur, TE (1988) 81 Hard, Tony, WR (1990-93) 81 Martin, Tony, WR (1999-01) 81 Alexander, Stephen, TE (2002)* 81 Osgood, Kassim, WR (2003-09) 81 McMichael, Randy, TE (2010-12)		
79 Williams, Sammy, T (2002) 79 Page, Solomon, T (2003) 79 Goff, Mike, G (2004-08) 79 Runyan, Jon, T (2009) 79 Harris, Michael, T (2012) 80 Nery, Ron, DE (1960-62) 80 Ridge, Houston, DT (1966-69) 80 Hardy, Kevin, DT (1971-72) 80 Parris, Gary, TE (1973-74) 80 West, Jeff, P (1976-78)* 80 Winslow, Kellen, TE (1979-87) 80 Walker, Wayne, WR (1989) 81 Jefferson, Shawn, WR (1991-95) 82 Still, Bryan, WR (1996-99) 83 Conway, Curtis, WR (2000-02) 84 Alexander, Stephen, TE (2003)* 85 Floyd, Malcom, WR (2006-12)* 86 Still, Bryan, WR (1996-62) 87 Schleicher, Maury, DE (1960-62) 88 Taylor, Sammie, WR (1966) 88 Staggs, Jeff, LB (1966-71, 74) 89 Andrews, John, TE (1972) 80 Holiday, Ron, WR (1973) 81 Baker, Mel, WR (1975) 81 Thompson, Aundra, WR (1981) 81 Fitzkee, Scott, WR (1981-82) 82 Carr, Roger, WR (1984) 83 Ware, Timmie, WR (1986-87) 84 Muhammad, Calvin, WR (1987) 85 Jones, Anthony, TE (1988) 86 Strozier, Wilbur, TE (1988) 87 Strozier, Wilbur, TE (1988) 88 Strozier, Wilbur, TE (1988) 89 Graham, Jeff, WR (1990-01) 80 Alexander, Stephen, TE (2002)* 81 Osgood, Kassim, WR (2003-09) 81 McMichael, Randy, TE (2010-12)		
79 Goff, Mike, G (2004-08) 79 Runyan, Jon, T (2009) 79 Harris, Michael, T (2012) 80 Nery, Ron, DE (1960-62) 80 Ridge, Houston, DT (1971-72) 80 Parris, Gary, TE (1973-74) 80 West, Jeff, P (1976-78)* 80 Winslow, Kellen, TE (1979-87) 80 Winslow, Kellen, TE (1979-87) 80 Winslow, Kellen, TE (1979-87) 80 Winslow, Kylen, WR (1989) 80 Jefferson, Shawn, WR (1991-95) 81 Still, Bryan, WR (1996-99) 80 Conway, Curtis, WR (2000-02) 80 Alexander, Stephen, TE (2003)* 81 Floyd, Malcom, WR (2006-12)* 82 Schleicher, Maury, DE (1960-62) 81 Taylor, Sammie, WR (1964) 81 Plump, Dave, WR (1964) 81 Plump, Dave, WR (1966) 81 Staggs, Jeff, LB (1966-71, 74) 81 Andrews, John, TE (1972) 81 Holiday, Ron, WR (1973) 81 Baker, Mel, WR (1975) 81 Thompson, Aundra, WR (1981) 81 Fitzkee, Scott, WR (1981-82) 82 Carr, Roger, WR (1983) 83 Bird, Steve, WR (1984) 84 Ware, Timmie, WR (1986-87) 85 Jones, Anthony, TE (1988) 86 Strozier, Wilbur, TE (1988) 87 Muhammad, Calvin, WR (1987) 88 Lewis, Nate, WR (1999-01) 88 Martin, Tony, WR (1999-01) 89 Alexander, Stephen, TE (2002)* 81 Osgood, Kassim, WR (2003-09) 81 McMichael, Randy, TE (2010-12)	79	
79 Runyan, Jon, T (2009) 79 Harris, Michael, T (2012) 80 Nery, Ron, DE (1960-62) 80 Ridge, Houston, DT (1966-69) 80 Hardy, Kevin, DT (1971-72) 80 Parris, Gary, TE (1973-74) 80 West, Jeff, P (1976-78)* 80 Winslow, Kellen, TE (1979-87) 80 Walker, Wayne, WR (1989) 80 Jefferson, Shawn, WR (1991-95) 80 Still, Bryan, WR (1996-99) 80 Conway, Curtis, WR (2000-02) 80 Alexander, Stephen, TE (2003)* 81 Schleicher, Maury, DE (1960-62) 82 Taylor, Sammie, WR (1964) 81 Plump, Dave, WR (1966) 81 Staggs, Jeff, LB (1966-71, 74) 81 Andrews, John, TE (1972) 81 Holiday, Ron, WR (1973) 81 Baker, Mel, WR (1975) 81 Thompson, Aundra, WR (1981) 81 Fitzkee, Scott, WR (1981-82) 82 Carr, Roger, WR (1983) 83 Bird, Steve, WR (1984) 84 Ware, Timmie, WR (1987) 85 Jones, Anthony, TE (1988) 86 Strozier, Wilbur, TE (1988) 87 Strozier, Wilbur, TE (1988) 88 Strozier, Wilbur, TE (1988) 88 Graham, Jeff, WR (1990-91) 89 McMichael, Randy, TE (2001-12)		
79 Harris, Michael, T (2012) 80 Nery, Ron, DE (1960-62) 80 Ridge, Houston, DT (1966-69) 80 Hardy, Kevin, DT (1971-72) 80 Parris, Gary, TE (1973-74) 80 West, Jeff, P (1976-78)* 80 Walker, Wayne, WR (1989) 80 Jefferson, Shawn, WR (1991-95) 80 Still, Bryan, WR (1996-99) 80 Conway, Curtis, WR (2000-02) 80 Alexander, Stephen, TE (2003)* 81 Floyd, Malcom, WR (2006-12)* 82 Schleicher, Maury, DE (1960-62) 83 Taylor, Sammie, WR (1964) 81 Plump, Dave, WR (1964) 81 Plump, Dave, WR (1966) 81 Staggs, Jeff, LB (1966-71, 74) 81 Andrews, John, TE (1972) 81 Holiday, Ron, WR (1975) 81 Thompson, Aundra, WR (1981) 81 Fitzkee, Scott, WR (1981-82) 82 Carr, Roger, WR (1983) 83 Bird, Steve, WR (1984) 84 Ware, Timmie, WR (1987) 85 Muhammad, Calvin, WR (1987) 86 Jones, Anthony, TE (1988) 87 Strozier, Wilbur, TE (1988) 88 Strozier, Wilbur, TE (1988) 89 Graham, Jeff, WR (1990-91) 80 McMichael, Randy, TE (2001-12)		
80 Nery, Ron, DE (1960-62) 80 Ridge, Houston, DT (1966-69) 80 Hardy, Kevin, DT (1967-72) 80 Parris, Gary, TE (1973-74) 80 West, Jeff, P (1976-78)* 80 Winslow, Kellen, TE (1979-87) 80 Walker, Wayne, WR (1989) 80 Jefferson, Shawn, WR (1991-95) 80 Still, Bryan, WR (1996-99) 80 Conway, Curtis, WR (2000-02) 80 Alexander, Stephen, TE (2003)* 81 Floyd, Malcom, WR (2006-12)* 82 Schleicher, Maury, DE (1960-62) 83 Taylor, Sammie, WR (1966) 81 Staggs, Jeff, LB (1966-71, 74) 81 Andrews, John, TE (1972) 81 Holiday, Ron, WR (1973) 81 Baker, Mel, WR (1975) 81 Thompson, Aundra, WR (1981) 81 Fitzkee, Scott, WR (1984) 81 Ware, Timmie, WR (1984) 81 Ware, Timmie, WR (1987) 81 Muhammad, Calvin, WR (1987) 81 Jones, Anthony, TE (1988) 81 Strozier, Wilbur, TE (1988) 81 Walczak, Mark, TE (1989)* 81 Lewis, Nate, WR (1990-01) 81 Alexander, Stephen, TE (2002)* 81 Osgood, Kassim, WR (2003-09) 81 McMichael, Randy, TE (2010-12)		
80 Hardy, Kevin, DT (1971-72) 80 Parris, Gary, TE (1973-74) 80 West, Jeff, P (1976-78)* 80 Winslow, Kellen, TE (1979-87) 80 Walker, Wayne, WR (1989) 80 Jefferson, Shawn, WR (1991-95) 80 Still, Bryan, WR (1996-99) 80 Conway, Curtis, WR (2000-02) 81 Alexander, Stephen, TE (2003)* 81 Floyd, Malcom, WR (2006-12)* 82 Schleicher, Maury, DE (1960-62) 83 Taylor, Sammie, WR (1964) 81 Plump, Dave, WR (1966) 81 Staggs, Jeff, LB (1966-71, 74) 81 Andrews, John, TE (1972) 81 Holiday, Ron, WR (1973) 81 Baker, Mel, WR (1975) 81 Thompson, Aundra, WR (1981) 81 Fitzkee, Scott, WR (1981-82) 82 Carr, Roger, WR (1984) 83 Ware, Timmie, WR (1984) 84 Ware, Timmie, WR (1986-87) 85 Jones, Anthony, TE (1988) 86 Strozier, Wilbur, TE (1988) 87 Strozier, Wilbur, TE (1988) 88 Strozier, Wilbur, TE (1988) 89 Malczak, Mark, TE (1998) 80 Graham, Jeff, WR (1999-01) 81 Alexander, Stephen, TE (2002)* 81 Osgood, Kassim, WR (2003-09) 81 McMichael, Randy, TE (2010-12)		
80 Parris, Gary, TE (1973-74) 80 West, Jeff, P (1976-78)* 80 Wislow, Kellen, TE (1979-87) 80 Walker, Wayne, WR (1989) 80 Jefferson, Shawn, WR (1991-95) 80 Still, Bryan, WR (1996-99) 80 Conway, Curtis, WR (2000-02) 80 Alexander, Stephen, TE (2003)* 81 Schleicher, Maury, DE (1960-62) 82 Taylor, Sammie, WR (1964) 83 Plump, Dave, WR (1966) 84 Staggs, Jeff, LB (1966-71, 74) 85 Holiday, Ron, WR (1973) 86 Holiday, Ron, WR (1973) 87 Holiday, Ron, WR (1973) 88 Holiday, Ron, WR (1981) 89 Fitzkee, Scott, WR (1981-82) 81 Carr, Roger, WR (1983) 81 Bird, Steve, WR (1984) 81 Ware, Timmie, WR (1984) 82 Ware, Timmie, WR (1988) 83 Strozier, Wilbur, TE (1988) 84 Strozier, Wilbur, TE (1988) 85 Holiday, Nark, TE (1988) 86 Strozier, Wilbur, TE (1988) 87 Holiday, Ron, WR (1990-93) 88 Martin, Tony, WR (1994-97) 89 Davis, Wendell, TE (1998) 81 Graham, Jeff, WR (1999-01) 81 McMichael, Randy, TE (2001-12)		
80 West, Jeff, P (1976-78)* 80 Winslow, Kellen, TE (1979-87) 80 Walker, Wayne, WR (1989) 80 Jefferson, Shawn, WR (1991-95) 80 Still, Bryan, WR (1996-99) 80 Conway, Curtis, WR (2000-02) 80 Alexander, Stephen, TE (2003)* 81 Floyd, Malcom, WR (2006-12)* 81 Schleicher, Maury, DE (1960-62) 81 Taylor, Sammie, WR (1964) 81 Plump, Dave, WR (1966) 81 Staggs, Jeff, LB (1966-71, 74) 81 Andrews, John, TE (1972) 81 Holiday, Ron, WR (1973) 81 Baker, Mel, WR (1975) 81 Thompson, Aundra, WR (1981) 81 Fitzkee, Scott, WR (1981-82) 82 Carr, Roger, WR (1983) 83 Bird, Steve, WR (1984) 84 Ware, Timmie, WR (1986-87) 85 Muhammad, Calvin, WR (1987) 86 Jones, Anthony, TE (1988) 87 Strozier, Wilbur, TE (1988) 88 Strozier, Wilbur, TE (1988) 89 Walczak, Mark, TE (1998)* 80 Lewis, Nate, WR (1990-93) 81 Martin, Tony, WR (1999-01) 82 Alexander, Stephen, TE (2002)* 83 Osgood, Kassim, WR (2003-09) 84 McMichael, Randy, TE (2010-12)		Hardy, Kevin, DT (1971-72)
80 Winslow, Kellen, TE (1979-87) 80 Walker, Wayne, WR (1989) 80 Jefferson, Shawn, WR (1991-95) 80 Still, Bryan, WR (1996-99) 80 Conway, Curtis, WR (2000-02) 80 Alexander, Stephen, TE (2003)* 80 Floyd, Malcom, WR (2006-12)* 81 Schleicher, Maury, DE (1960-62) 81 Taylor, Sammie, WR (1964) 81 Plump, Dave, WR (1966) 81 Staggs, Jeff, LB (1966-71, 74) 81 Andrews, John, TE (1972) 81 Holiday, Ron, WR (1973) 81 Baker, Mel, WR (1975) 81 Thompson, Aundra, WR (1981) 81 Fitzkee, Scott, WR (1981-82) 82 Carr, Roger, WR (1983) 83 Bird, Steve, WR (1984) 84 Ware, Timmie, WR (1986-87) 85 Muhammad, Calvin, WR (1987) 86 Jones, Anthony, TE (1988) 87 Strozier, Wilbur, TE (1988) 88 Strozier, Wilbur, TE (1988) 89 Walczak, Mark, TE (1989)* 80 Lewis, Nate, WR (1990-93) 81 Martin, Tony, WR (1994-97) 82 Davis, Wendell, TE (1998) 83 Graham, Jeff, WR (1999-01) 84 Alexander, Stephen, TE (2002)* 85 McMichael, Randy, TE (2010-12)		
80 Walker, Wayne, WR (1989) 80 Jefferson, Shawn, WR (1991-95) 80 Still, Bryan, WR (1996-99) 80 Conway, Curtis, WR (2000-02) 80 Alexander, Stephen, TE (2003)* 80 Floyd, Malcom, WR (2006-12)* 81 Schleicher, Maury, DE (1960-62) 81 Taylor, Sammie, WR (1964) 81 Plump, Dave, WR (1966) 81 Staggs, Jeff, LB (1966-71, 74) 81 Andrews, John, TE (1972) 81 Holiday, Ron, WR (1973) 81 Baker, Mel, WR (1973) 81 Baker, Mel, WR (1975) 81 Thompson, Aundra, WR (1981) 81 Fitzkee, Scott, WR (1981-82) 82 Carr, Roger, WR (1983) 83 Bird, Steve, WR (1984) 84 Ware, Timmie, WR (1986-87) 85 Muhammad, Calvin, WR (1987) 86 Jones, Anthony, TE (1988) 87 Strozier, Wilbur, TE (1988) 88 Strozier, Wilbur, TE (1988) 89 Walczak, Mark, TE (1989)* 80 Lewis, Nate, WR (1990-93) 81 Martin, Tony, WR (1994-97) 82 Davis, Wendell, TE (1998) 83 Graham, Jeff, WR (1999-01) 84 Alexander, Stephen, TE (2002)* 85 McMichael, Randy, TE (2010-12)		Winslow, Kellen, TF (1979-87)
80 Still, Bryan, WR (1996-99) 80 Conway, Curtis, WR (2000-02) 80 Alexander, Stephen, TE (2003)* 80 Floyd, Malcom, WR (2006-12)* 81 Schleicher, Maury, DE (1960-62) 81 Taylor, Sammie, WR (1964) 81 Plump, Dave, WR (1966) 81 Staggs, Jeff, LB (1966-71, 74) 81 Andrews, John, TE (1972) 81 Holiday, Ron, WR (1973) 81 Baker, Mel, WR (1975) 81 Thompson, Aundra, WR (1981) 81 Fitzkee, Scott, WR (1981-82) 82 Carr, Roger, WR (1983) 83 Bird, Steve, WR (1984) 84 Ware, Timmie, WR (1986-87) 85 Muhammad, Calvin, WR (1987) 86 Jones, Anthony, TE (1988) 87 Strozier, Wilbur, TE (1988) 88 Strozier, Wilbur, TE (1988) 89 Walczak, Mark, TE (1989)* 80 Lewis, Nate, WR (1990-93) 81 Martin, Tony, WR (1999-01) 82 Alexander, Stephen, TE (2002)* 83 Osgood, Kassim, WR (2003-09) 84 McMichael, Randy, TE (2010-12)		
80 Conway, Curtis, WR (2000-02) 80 Alexander, Stephen, TE (2003)* 81 Floyd, Malcom, WR (2006-12)* 82 Schleicher, Maury, DE (1960-62) 83 Taylor, Sammie, WR (1964) 84 Plump, Dave, WR (1966) 85 Staggs, Jeff, LB (1966-71, 74) 81 Andrews, John, TE (1972) 81 Holiday, Ron, WR (1973) 81 Baker, Mel, WR (1975) 81 Thompson, Aundra, WR (1981) 81 Fitzkee, Scott, WR (1981-82) 81 Carr, Roger, WR (1983) 81 Bird, Steve, WR (1984) 81 Ware, Timmie, WR (1986-87) 81 Muhammad, Calvin, WR (1987) 81 Jones, Anthony, TE (1988) 81 Strozier, Wilbur, TE (1988) 81 Strozier, Wilbur, TE (1988) 81 Walczak, Mark, TE (1989)* 81 Lewis, Nate, WR (1990-93) 81 Martin, Tony, WR (1999-01) 81 Alexander, Stephen, TE (2002)* 81 Osgood, Kassim, WR (2003-09) 81 McMichael, Randy, TE (2010-12)	80	Jefferson, Shawn, WR (1991-95)
80 Alexander, Stephen, TE (2003)* 80 Floyd, Malcom, WR (2006-12)* 81 Schleicher, Maury, DE (1960-62) 81 Taylor, Sammie, WR (1964) 81 Plump, Dave, WR (1966) 81 Staggs, Jeff, LB (1966-71, 74) 81 Andrews, John, TE (1972) 81 Holiday, Ron, WR (1973) 81 Baker, Mel, WR (1973) 81 Thompson, Aundra, WR (1981) 81 Fitzkee, Scott, WR (1981-82) 82 Carr, Roger, WR (1983) 83 Bird, Steve, WR (1984-82) 84 Ware, Timmie, WR (1986-87) 85 Muhammad, Calvin, WR (1987) 86 Jones, Anthony, TE (1988) 87 Strozier, Wilbur, TE (1988) 88 Strozier, Wilbur, TE (1988) 88 Walczak, Mark, TE (1989)* 89 Lewis, Nate, WR (1990-93) 80 Martin, Tony, WR (1994-97) 81 Davis, Wendell, TE (1998) 82 Graham, Jeff, WR (1999-01) 83 Alexander, Stephen, TE (2002)* 84 Osgood, Kassim, WR (2003-09) 85 McMichael, Randy, TE (2010-12)		
80 Floyd, Malcom, WR (2006-12)* 81 Schleicher, Maury, DE (1960-62) 81 Taylor, Sammie, WR (1964) 81 Plump, Dave, WR (1966) 81 Staggs, Jeff, LB (1966-71, 74) 81 Andrews, John, TE (1972) 81 Holiday, Ron, WR (1973) 81 Baker, Mel, WR (1975) 81 Thompson, Aundra, WR (1981) 81 Fitzkee, Scott, WR (1981-82) 81 Carr, Roger, WR (1983) 81 Bird, Steve, WR (1984) 81 Ware, Timmie, WR (1986-87) 81 Muhammad, Calvin, WR (1987) 81 Jones, Anthony, TE (1988) 81 Strozier, Wilbur, TE (1988) 81 Strozier, Wilbur, TE (1988) 81 Walczak, Mark, TE (1999)* 81 Lewis, Nate, WR (1990-93) 81 Martin, Tony, WR (1994-97) 81 Davis, Wendell, TE (1998) 81 Graham, Jeff, WR (1999-01) 81 Osgood, Kassim, WR (2003-09) 81 McMichael, Randy, TE (2010-12)		
81 Schleicher, Maury, DE (1960-62) 81 Taylor, Sammie, WR (1964) 81 Plump, Dave, WR (1966) 81 Staggs, Jeff, LB (1966-71, 74) 81 Andrews, John, TE (1972) 81 Holiday, Ron, WR (1973) 81 Baker, Mel, WR (1975) 81 Thompson, Aundra, WR (1981) 81 Fitzkee, Scott, WR (1981-82) 81 Carr, Roger, WR (1983) 81 Bird, Steve, WR (1984) 81 Ware, Timmie, WR (1986-87) 81 Muhammad, Calvin, WR (1987) 81 Jones, Anthony, TE (1988) 81 Strozier, Wilbur, TE (1988) 81 Walczak, Mark, TE (1989)* 81 Lewis, Nate, WR (1990-93) 81 Martin, Tony, WR (1999-01) 81 Alexander, Stephen, TE (2002)* 81 Osgood, Kassim, WR (2003-09) 81 McMichael, Randy, TE (2010-12)		
81 Plump, Dave, WR (1966) 81 Staggs, Jeff, LB (1966-71, 74) 81 Andrews, John, TE (1972) 81 Holiday, Ron, WR (1973) 81 Baker, Mel, WR (1975) 81 Thompson, Aundra, WR (1981) 81 Fitzkee, Scott, WR (1981-82) 81 Carr, Roger, WR (1983) 81 Bird, Steve, WR (1984) 81 Ware, Timmie, WR (1986-87) 81 Muhammad, Calvin, WR (1987) 81 Jones, Anthony, TE (1988) 81 Strozier, Wilbur, TE (1988) 81 Walczak, Mark, TE (1998)* 81 Lewis, Nate, WR (1990-93) 81 Martin, Tony, WR (1994-97) 81 Davis, Wendell, TE (1998) 81 Graham, Jeff, WR (1999-01) 81 Alexander, Stephen, TE (2002)* 81 Osgood, Kassim, WR (2003-09) 81 McMichael, Randy, TE (2010-12)	81	Schleicher, Maury, DE (1960-62)
81 Staggs, Jeff, LB (1966-71, 74) 81 Andrews, John, TE (1972) 81 Holiday, Ron, WR (1973) 81 Baker, Mel, WR (1975) 81 Thompson, Aundra, WR (1981) 81 Fitzkee, Scott, WR (1981-82) 81 Carr, Roger, WR (1983) 81 Bird, Steve, WR (1984) 81 Ware, Timmie, WR (1986-87) 81 Muhammad, Calvin, WR (1987) 81 Jones, Anthony, TE (1988) 81 Strozier, Wilbur, TE (1988) 81 Walczak, Mark, TE (1989)* 81 Lewis, Nate, WR (1990-93) 81 Martin, Tony, WR (1994-97) 81 Davis, Wendell, TE (1998) 81 Graham, Jeff, WR (1999-0.1) 81 Alexander, Stephen, TE (2002)* 81 Osgood, Kassim, WR (2003-09) 81 McMichael, Randy, TE (2010-12)		
81 Andrews, John, TE (1972) 81 Holiday, Ron, WR (1973) 81 Baker, Mel, WR (1975) 81 Thompson, Aundra, WR (1981) 81 Fitzkee, Scott, WR (1981-82) 81 Carr, Roger, WR (1983) 81 Bird, Steve, WR (1984) 81 Ware, Timmie, WR (1986-87) 81 Muhammad, Calvin, WR (1987) 81 Jones, Anthony, TE (1988) 81 Strozier, Wilbur, TE (1988) 81 Walczak, Mark, TE (1989)* 81 Lewis, Nate, WR (1990-93) 81 Martin, Tony, WR (1994-97) 81 Davis, Wendell, TE (1998) 81 Graham, Jeff, WR (1999-01) 81 Alexander, Stephen, TE (2002)* 81 Osgood, Kassim, WR (2003-09) 81 McMichael, Randy, TE (2010-12)		
81 Holiday, Ron, WR (1973) 81 Baker, Mel, WR (1975) 81 Thompson, Aundra, WR (1981) 81 Fitzkee, Scott, WR (1981-82) 81 Carr, Roger, WR (1983) 81 Bird, Steve, WR (1984) 81 Ware, Timmie, WR (1986-87) 81 Muhammad, Calvin, WR (1987) 81 Jones, Anthony, TE (1988) 81 Strozier, Wilbur, TE (1988) 81 Walczak, Mark, TE (1989)* 81 Lewis, Nate, WR (1990-93) 81 Martin, Tony, WR (1994-97) 81 Davis, Wendell, TE (1998) 81 Graham, Jeff, WR (1999-01) 81 Alexander, Stephen, TE (2002)* 81 Osgood, Kassim, WR (2003-09) 81 McMichael, Randy, TE (2010-12)		
81 Thompson, Aundra, WR (1981) 81 Fitzkee, Scott, WR (1981-82) 81 Carr, Roger, WR (1983) 81 Bird, Steve, WR (1984) 81 Ware, Timmie, WR (1986-87) 81 Muhammad, Calvin, WR (1987) 81 Jones, Anthony, TE (1988) 81 Strozier, Wilbur, TE (1988) 81 Walczak, Mark, TE (1989)* 81 Lewis, Nate, WR (1990-93) 81 Martin, Tony, WR (1994-97) 81 Davis, Wendell, TE (1998) 81 Graham, Jeff, WR (1999-01) 81 Alexander, Stephen, TE (2002)* 81 Osgood, Kassim, WR (2003-09) 81 McMichael, Randy, TE (2010-12)		
81 Fitzkee, Scott, WR (1981-82) 81 Carr, Roger, WR (1983) 81 Bird, Steve, WR (1984) 81 Ware, Timmie, WR (1986-87) 81 Muhammad, Calvin, WR (1987) 81 Jones, Anthony, TE (1988) 81 Strozier, Wilbur, TE (1988) 81 Walczak, Mark, TE (1989)* 81 Lewis, Nate, WR (1990-93) 81 Martin, Tony, WR (1994-97) 81 Davis, Wendell, TE (1998) 81 Graham, Jeff, WR (1999-01) 81 Alexander, Stephen, TE (2002)* 81 Osgood, Kassim, WR (2003-09) 81 McMichael, Randy, TE (2010-12)		
81 Carr, Roger, WR (1983) 81 Bird, Steve, WR (1984) 81 Ware, Timmie, WR (1986-87) 81 Muhammad, Calvin, WR (1987) 81 Jones, Anthony, TE (1988) 81 Strozier, Wilbur, TE (1988) 81 Walczak, Mark, TE (1989)* 81 Lewis, Nate, WR (1990-93) 81 Martin, Tony, WR (1994-97) 81 Davis, Wendell, TE (1998) 81 Graham, Jeff, WR (1999-01) 81 Alexander, Stephen, TE (2002)* 81 Osgood, Kassim, WR (2003-09) 81 McMichael, Randy, TE (2010-12)		
81 Bird, Steve, WR (1984) 81 Ware, Timmie, WR (1986-87) 81 Muhammad, Calvin, WR (1987) 81 Jones, Anthony, TE (1988) 81 Strozier, Wilbur, TE (1988) 81 Walczak, Mark, TE (1989)* 81 Lewis, Nate, WR (1990-93) 81 Martin, Tony, WR (1994-97) 81 Davis, Wendell, TE (1998) 81 Graham, Jeff, WR (1999-01) 81 Alexander, Stephen, TE (2002)* 81 Osgood, Kassim, WR (2003-09) 81 McMichael, Randy, TE (2010-12)		
 81 Ware, Timmie, WR (1986-87) 81 Muhammad, Calvin, WR (1987) 81 Jones, Anthony, TE (1988) 81 Strozier, Wilbur, TE (1988) 81 Walczak, Mark, TE (1989)* 81 Lewis, Nate, WR (1990-93) 81 Martin, Tony, WR (1994-97) 81 Davis, Wendell, TE (1998) 81 Graham, Jeff, WR (1999-01) 81 Alexander, Stephen, TE (2002)* 81 Osgood, Kassim, WR (2003-09) 81 McMichael, Randy, TE (2010-12) 		
81 Jones, Anthony, TE (1988) 81 Strozier, Wilbur, TE (1988) 81 Walczak, Mark, TE (1989)* 81 Lewis, Nate, WR (1990-93) 81 Martin, Tony, WR (1994-97) 81 Davis, Wendell, TE (1998) 81 Graham, Jeff, WR (1999-01) 81 Alexander, Stephen, TE (2002)* 81 Osgood, Kassim, WR (2003-09) 81 McMichael, Randy, TE (2010-12)		
81 Strozier, Wilbur, TE (1988) 81 Walczak, Mark, TE (1989)* 81 Lewis, Nate, WR (1990-93) 81 Martin, Tony, WR (1994-97) 81 Davis, Wendell, TE (1998) 81 Graham, Jeff, WR (1999-01) 81 Alexander, Stephen, TE (2002)* 81 Osgood, Kassim, WR (2003-09) 81 McMichael, Randy, TE (2010-12)		
81 Walczak, Mark, TE (1989)* 81 Lewis, Nate, WR (1990-93) 81 Martin, Tony, WR (1994-97) 81 Davis, Wendell, TE (1998) 81 Graham, Jeff, WR (1999-01) 81 Alexander, Stephen, TE (2002)* 81 Osgood, Kassim, WR (2003-09) 81 McMichael, Randy, TE (2010-12)		Jones, Anthony, TE (1988)
 81 Lewis, Nate, WR (1990-93) 81 Martin, Tony, WR (1994-97) 81 Davis, Wendell, TE (1998) 81 Graham, Jeff, WR (1999-01) 81 Alexander, Stephen, TE (2002)* 81 Osgood, Kassim, WR (2003-09) 81 McMichael, Randy, TE (2010-12) 		
81 Martin, Tony, WR (1994-97) 81 Davis, Wendell, TE (1998) 81 Graham, Jeff, WR (1999-01) 81 Alexander, Stephen, TE (2002)* 81 Osgood, Kassim, WR (2003-09) 81 McMichael, Randy, TE (2010-12)		Lewis, Nate, WR (1990-93)
 81 Davis, Wendell, TE (1998) 81 Graham, Jeff, WR (1999-01) 81 Alexander, Stephen, TE (2002)* 81 Osgood, Kassim, WR (2003-09) 81 McMichael, Randy, TE (2010-12) 		Martin, Tony, WR (1994-97)
81 Alexander, Stephen, TE (2002)* 81 Osgood, Kassim, WR (2003-09) 81 McMichael, Randy, TE (2010-12)		Davis, Wendell, TE (1998)
81 Osgood, Kassim, WR (2003-09) 81 McMichael, Randy, TE (2010-12)		
81 McMichael, Randy, TE (2010-12)		

Egloff, Ron, TE (1984) 84 Faulkner, Chris, TE (1985) Williams, Al, WR (1987) Gannon, Chris, TE (1989) 84 84 Wilson, Walter, WR (1990) 84 Thigpen, Yancey, WR (1991) 84 Claiborne, Robert, WR (1992) 84 Laing, Aaron, TE (1994) 84 Ellison, 'Omar, WR (1995-96) Crittenden, Ray, WR (1997) 84 Slaughter, Webster, WR (1998) 84 Davis, Reggie, TE (1999-00) 84 Whitman, Josh, TE (2001) 84 Peelle, Justin, TE (2002-05) 84 Davis, Buster, WR (2007-10) 84 Alexander, Danario, WR (2012) 85 Miller, Paul, DT (1962) 85 Petrich, Bob, DE (1963-66) 85 Tanner, John, LB (1971) 85 Dicus, Chuck, WR (1971-72) 85 Beirne, Jim, WR (1973-74) 85 Owens, Artie, WR (1976-78)* 85 Sievers, Eric, TE (1981-88) 85 Holt, Harry, TE (1987) 85 Parker, Andy, TE (1989) 85 Schwedes, Scott, WR (1990) 85 Taylor, Kitrick, WR (1990-91) 85 Stanley, Walter, WR (1992) 85 Barnes, Johnnie, WR (1992-94) 85 Oliver, Jimmy, WR (1995) 85 Rachal, Latario, WR (1997-98) 85 Gaiter, Tony, WR (1998) 85 Reed, Robert, WR (1999) 85 Dwight, Tim, WR (2001-02)* 85 Gates, Antonio, TE (2003-12) Faison, Earl, DE (1961-66) 86 Billingsley, Ron, DT (1967-70) 86 Grant, Wes, DE (1971) 86 Thaxton, James, TE (1973-74) 86 86 Briscoe, Marlin, WR (1975) 86 Floyd, John, WR (1979-80) Bendross, Jesse, WR (1984-85) Moffett, Tim, WR (1987) 86 Holland, Jamie, WR (1987-89) 86 86 Pupunu, Alfred, TE-HB (1992-97, 99) Mitchell, Shannon, TE (1997)* 86 Ricks, Mikhael, WR (1998-00) 86 86 Batteaux, Patrick, WR (2001) Gilliam, Dondre, WR (2002-03)

Mitinger, Bob, LB (1963-66, 68)

DeLong, Steve, DE (1965-71)

Rossovich, Tim, LB (1972-73)

Grannell, Dave, TE (1974)

Curran, Pat, TE (1975-78)

82

82

82

82

93

93

93

93

93

93

Simpson, Antoine, DT (2000)

Demaree, Chris, DE (2002)

Leverette, Otis, DE (2003)

Downing, Eric, DT (2004)

Castillo, Luis, DE (2005-11)

Thomas, Cam, DT (2012)*

99

99

99

99

Johnson, Raylee, DE (1993-99, 01-03)

Olshansky, Igor, DE (2004-08)

* player wore more than one number during career

Burnett, Kevin, LB (2009-10)

LaBoy, Travis, LB (2011)

89

89

89

89

89

89

Stewart, Wayne, TE (1974)


Flutie, Darren, WR (1988)

Allen, Anthony, WR (1989)

Walker, Derrick, TE (1990-93)

McDonald, Dwight, WR (1975-78)

Chandler, Wes, WR (1981-87)



GENERAL INFORMATION

Philip Rivers joins former ESPN reporter Rachel Nichols for a postgame interview following the Chargers' 2012 season-opening win at Oakland.

Photo: Mike Nowak



2013 NFL REGULAR-SEASON SCHEDULE

WEEK 1 $-$ (All Times Pacific)		
Thursday, September 5		
Baltimore at Denver	5:30 p.m.	
Sunday, September 8	1000	
New England at Buffalo		
Seattle at Carolina		
Miami at Cleveland		
Minnesota at Detroit		
Oakland at Indianapolis		
Kansas City at Jacksonville		
Atlanta at New Orleans		
Tampa Bay at N.Y. Jets	.10:00 a.m.	
Tennessee at Tennessee		
Arizona at St. Louis		
Green Bay at San Francisco		
N.Y. Giants at Dallas	5:30 p.m.	
Monday, September 9	/ 10	
Philadelphia at Washington		
Houston at Chargers	/:20 p.m.	
WEEK 2		
Thursday, September 12		
N.Y. Jets at New England	5:25 p.m.	
Sunday, September 15		
Chargers at Philadelphia	.10:00 a.m.	
St. Louis at Atlanta		
Cleveland at Baltimore	.10:00 a.m.	
Carolina at Buffalo		
Minnesota at Chicago		
Washington at Green Bay		
Tennessee at Houston		
Miami at Indianapolis		
Dallas at Kansas City		
Detroit at Arizona New Orleans at Tampa Bay	1:05 p.m.	
Denver at N.Y. Giants		
Jacksonville at Oakland	1.25 p.m.	
San Francisco at Seattle		
Monday, September 16	э.эо р.п.	
Tennessee at Cincinnati	5:40 p.m.	
WEEK 3		
Thursday, September 19		
Kansas City at Philadelphia	5:25 p.m.	
Sunday, September 22	10.00	
Chargers at Tennessee Houston at Baltimore		
Green Bay at Cincinnati		
N.Y. Giants at Carolina		
St. Louis at Dallas		
Cleveland at Minnesota		
Tampa Bay at New England		
Arizona at New Orleans	.10:00 a.m.	
Detroit at Washington		
Atlanta at Miami	1:05 p.m.	
Buffalo at N.Y. Jets		
Indianapolis at San Francisco		
Jacksonville at Seattle		
Chicago at Tennessee Monday, September 23	5:30 p.m.	
Oakland at Denver	5./i () n m	
Oakland at Deriver		
WEEK 4		
(Byes: Carolina, Green Bay)		
Thursday, September 26		
San Francisco at St. Louis	5:25 p.m.	
Sunday, September 29	•	
Baltimore at Buffalo		
Cincinnati at Cleveland	10:00 a.m.	
Chicago at Detroit	10:00 a.m.	
Seattle at Houston	10:00 a.m. 10:00 a.m.	
Seattle at Houston	10:00 a.m. 10:00 a.m. 10:00 a.m.	
Seattle at Houston	.10:00 a.m. .10:00 a.m. .10:00 a.m. .10:00 a.m.	

N.Y. Jets at Tennessee	1:05	p.m
Dallas at Chargers	.1:25	n.m.
Philadelphia at Denver	1.75	n m
Washington at Oakland		
New England at Atlanta	5:50	р.пп
Monday, September 30		
Miami at New Orleans	5:40	p.m
WEEK 5		
(Byes: Minnesota, Pittsburgh, Tampa Bay,	Washir	aton
Thursday, October 3		J
Buffalo at Cleveland	5.75	n m
Sunday, October 6		р.пп
	1000	
New Orleans at Chicago		
New England at Cincinnati		
Detroit at Green Bay		
Seattle at Indianapolis	.10:00	a.m
Baltimore at Miami	.10:00	a.m
Philadelphia at N.Y. Giants		
Jacksonville at St. Louis		
Kansas City at Tennessee		
Cardinant Advantage	.10:00	d.III
Carolina at Arizona	1:U5	p.m
Chargers at Oakland	.1:25	p.m.
Denver at Dallas	1:25	p.m
Houston at San Francisco	5:30	p.m
Manday Ostobox 7		
N.Y. Jets at Atlanta	5.40	n m
TV. 1. SCES de / telaffed	5. 10	р.пп
WEEK 6		
(Byes: Atlanta, Miami)		
Thursday, October 10		
N.Y. Giants at Chicago	5:25	p.m
Sunday, October 13		
Green Bay at Baltimore	10.00	l a m
Cincinnati at Buffalo		
Detroit at Cleveland		
St. Louis at Houston		
Oakland at Kansas City	.10:00	a.m
Carolina at Minnesota	.10:00	a.m
Tennessee at N.Y. Jets	.10:00	a.m
Philadelphia at Tampa Bay	.10:00	a.m
Jacksonville at Denver	1.05	n m
Tennessee at Seattle	1.05	n m
New Orleans at New England		
Arizona at San Francisco	1:25	p.m
Washington at Dallas	5:30	p.m
Monday, October 14		
Indianapolis at Chargers	.5:40	p.m
WEEK 7		
(Byes: New Orleans, Oakland)		
Thursday, October 17		
	E.7E	n m
Seattle at Arizona	3.23	p.III
Sunday, October 20		
Chargers at Jacksonville	10:00	a.m
Tampa Bay at Atlanta		
St. Louis at Carolina	.10:00	a.m
Cincinnati at Detroit	.10:00	a.m
Houston at Kansas City	10.00	l a m
Buffalo at Miami		
New England at N.Y. Jets		
Dallas at Philadelphia		
Chicago at Washington		
San Francisco at Tennessee		
Cleveland at Green Bay	1:25	p.m
Baltimore at Tennessee		
Denver at Indianapolis		
Monday, October 21		p
	5./.0	n m
Minnesota at N.Y. Giants	5:40	h'III
WEEK O		
WEEK 8		
(Byes: Chargers , Baltimore, Chicago	o, Hou	ston
Indianapolis, Tennessee)		
Thursday, October 24		

N.Y. Jets at Tennessee1:05 p.m.	Sunday, October 27
Dallas at Chargers 1:25 p.m.	Dallas at Detroit
Philadelphia at Denver1:25 p.m.	San Francisco at Jacksonville (London) .10:00 a.m.
Washington at Oakland1:25 p.m.	Cleveland at Kansas City10:00 a.m.
New England at Atlanta	Miami at New England
Monday, September 30	Buffalo at New Orleans
Miami at New Orleans5:40 p.m.	N.Y. Giants at Philadelphia 10:00 a.m.
	Tennessee at Oakland
WEEK 5	N.Y. Jets at Cincinnati
(Byes: Minnesota, Pittsburgh, Tampa Bay, Washington)	Atlanta at Arizona
Thursday, October 3	Washington at Denver
Buffalo at Cleveland5:25 p.m.	Green Bay at Minnesota5:30 p.m.
Sunday, October 6	Monday, October 28 Seattle at St. Louis
New Orleans at Chicago	Seattle at St. Louis
New England at Cincinnati	WEEK 0
Detroit at Green Bay	WEEK 9 (Byes: Arizona, Denver, Detroit, Jacksonville, N.Y. Giants
Baltimore at Miami	San Francisco)
Philadelphia at N.Y. Giants 10:00 a.m.	Thursday, October 31
Jacksonville at St. Louis	Cincinnati at Miami
Kansas City at Tennessee	Sunday, November 3
Carolina at Arizona	Chargers at Washington10:00 a.m.
Chargers at Oakland1:25 p.m.	Kansas City at Buffalo10:00 a.m.
Denver at Dallas	Atlanta at Carolina
Houston at San Francisco 5:30 p.m.	Minnesota at Dallas10:00 a.m.
Monday, October 7	New Orleans at N.Y. Jets 10:00 a.m.
N.Y. Jets at Atlanta	Tennessee at St. Louis
	Philadelphia at Oakland
WEEK 6	Tampa Bay at Seattle1:05 p.m.
(Byes: Atlanta, Miami)	Baltimore at Cleveland 1:25 p.m.
Thursday, October 10	Tennessee at New England 1:25 p.m.
N.Y. Giants at Chicago5:25 p.m.	Indianapolis at Houston
Sunday, October 13	Monday, November 4
Green Bay at Baltimore10:00 a.m.	Chicago at Green Bay5:40 p.m.
Cincinnati at Buffalo	
Detroit at Cleveland	WEEK 10
St. Louis at Houston	(Byes: Cleveland, Kansas City, New England, N.Y. Jets
Oakland at Kansas City	Thursday, November 7
Carolina at Minnesota	Washington at Minnesota 5:25 p.m.
Tennessee at N.Y. Jets	Sunday, November 10 Seattle at Atlanta
Philadelphia at Tampa Bay 10:00 a.m. Jacksonville at Denver	Cincinnati at Baltimore
Tennessee at Seattle	Detroit at Chicago
New Orleans at New England 1:25 p.m.	Philadelphia at Green Bay 10:00 a.m.
Arizona at San Francisco	St. Louis at Indianapolis
Washington at Dallas	Oakland at N.Y. Giants
Monday, October 14	Buffalo at Tennessee
Indianapolis at Chargers5:40 p.m.	Jacksonville at Tennessee10:00 a.m.
mananapana at anai gara 1111111111111111111111111111111111	Carolina at San Francisco
WEEK 7	Denver at Chargers 1:25 p.m.
(Byes: New Orleans, Oakland)	Houston at Arizona
Thursday, October 17	Dallas at New Orleans5:30 p.m.
Seattle at Arizona5:25 p.m.	Monday, November 11
Sunday, October 20	Miami at Tampa Bay
Chargers at Jacksonville10:00 a.m.	
Tampa Bay at Atlanta	WEEK 11
St. Louis at Carolina	(Byes: Dallas, St. Louis)
Cincinnati at Detroit	Thursday, November 14
Houston at Kansas City	Indianapolis at Tennessee5:25 p.m.
Buffalo at Miami	Sunday, November 17 Chargers at Miami10:00 a.m.
New England at N.Y. Jets	N.Y. Jets at Buffalo
Chicago at Washington	Baltimore at Chicago
San Francisco at Tennessee 1:05 p.m.	Cleveland at Cincinnati
Cleveland at Green Bay1:25 p.m.	Oakland at Houston
Baltimore at Tennessee1:25 p.m.	Arizona at Jacksonville
Denver at Indianapolis	Washington at Philadelphia10:00 a.m.
Monday, October 21	Detroit at Tennessee
Minnesota at N.Y. Giants	Atlanta at Tampa Bay10:00 a.m.
	Kansas City at Denver
WEEK 8	San Francisco at New Orleans1:25 p.m.
(Byes: Chargers , Baltimore, Chicago, Houston,	Minnesota at Seattle1:25 p.m.
Indianapolis, Tennessee)	Green Bay at N.Y. Giants*5:30 p.m.
Thursday, October 24	Monday, November 18
Carolina at Tampa Bay5:25 p.m.	New England at Carolina 5:40 p.m.

Thursday, November 21 New Orleans at Atlanta Sunday, November 24	5·25 n
Sunday, November 24	
Chargers at Kansas City	10:00 a.
N.Y. Jets at Baltimore	
Tennessee at Cleveland	10:00 a
Tampa Bay at Detroit	10:00 a
Minnesota at Green Bay	
Jacksonville at Houston	10:00 a
Carolina at Miami	
Chicago at St. Louis	
Indianapolis at Arizona	1:05 p
Tennessee at Oakland	1:05 p
Dallas at N.Y. Giants Denver at New England*	1:25 p
	5:30 p
Monday, November 25	
San Francisco at Washington	5:40 p
Green Bay at Detroit Oakland at Dallas Tennessee at Baltimore Sunday, December 1 Tampa Bay at Carolina Jacksonville at Cleveland Tennessee at Indianapolis Denver at Kansas City Chicago at Minnesota Miami at N.Y. Jets Arizona at Philadelphia	1:30 p 5:30 p 10:00 a 10:00 a 10:00 a 10:00 a 10:00 a
Atlanta at Buffalo (Toronto)	
St. Louis at San Francisco	
Cincinnati at Chargers	
New England at Houston	1:25 p
N.Y. Giants at Washington*	5:30 p
Monday, December 2 New Orleans at Seattle	

WEEK 14	
Thursday, December 5	
Houston at Jacksonville	5:25 p.m.
Sunday, December 8	
Minnesota at Baltimore	10:00 a.m.
Indianapolis at Cincinnati	10:00 a.m.
Cleveland at New England	
Oakland at N.Y. Jets	
Carolina at New Orleans	10:00 a.m.
Detroit at Philadelphia	
Miami at Tennessee	
Buffalo at Tampa Bay	
Kansas City at Washington	
Tennessee at Denver	1:05 p.m.
N.Y. Giants at Chargers	
St. Louis at Arizona	
Seattle at San Francisco	1:25 p.m.
Atlanta at Green Bay*	5:30 p.m.
Monday, December 9	
Dallas at Chicago	5:40 p.m.
WEEK 15	
Thursday, December 12	
Chargers at Denver	5:25 p.m.
Sunday, December 15	
Washington at Atlanta	
Chicago at Cleveland	
Houston at Indianapolis	
Buffalo at Jacksonville	
New England at Miami	
Philadelphia at Minnesota	
Seattle at N.Y. Giants	
New Orleans at St. Louis	
San Francisco at Tampa Bay	
Arizona at Toppoccoo	1 (1) (1)(1 -> ->>

	GENERAL IN ORMATION
WEEK 14	WEEK 16
Thursday, December 5	Sunday, December 22
Houston at Jacksonville 5:25 p.m.	Miami at Buffalo10:00 a.m.
Sunday, December 8	New Orleans at Carolina10:00 a.m.
Minnesota at Baltimore10:00 a.m.	Minnesota at Cincinnati
Indianapolis at Cincinnati 10:00 a.m.	Denver at Houston
Cleveland at New England 10:00 a.m.	Tennessee at Jacksonville10:00 a.m.
Oakland at N.Y. Jets	Indianapolis at Kansas City10:00 a.m.
Carolina at New Orleans10:00 a.m.	Cleveland at N.Y. Jets
Detroit at Philadelphia10:00 a.m.	Chicago at Philadelphia10:00 a.m.
Miami at Tennessee	Tampa Bay at St. Louis
Buffalo at Tampa Bay 10:00 a.m.	Dallas at Washington
Kansas City at Washington 10:00 a.m.	N.Y. Giants at Detroit1:05 p.m.
Tennessee at Denver	Arizona at Seattle
N.Y. Giants at Chargers1:25 p.m.	Oakland at Chargers 1:25 p.m.
St. Louis at Arizona	Tennessee at Green Bay 1:25 p.m.
Seattle at San Francisco 1:25 p.m.	New England at Baltimore* 5:30 p.m.
Atlanta at Green Bay*5:30 p.m.	Monday, December 23
Monday, December 9	Atlanta at San Francisco5:40 p.m.
Dallas at Chicago	
	WEEK 17
WEEK 15	Sunday, December 29
Thursday, December 12	Carolina at Atlanta
Chargers at Denver	Green Bay at Chicago
Sunday, December 15	Baltimore at Cincinnati
Washington at Atlanta10:00 a.m.	Philadelphia at Dallas10:00 a.m.
Chicago at Cleveland	Jacksonville at Indianapolis 10:00 a.m.
Houston at Indianapolis 10:00 a.m.	N.Y. Jets at Miami
Buffalo at Jacksonville10:00 a.m.	Detroit at Minnesota
New England at Miami	Buffalo at New England
Philadelphia at Minnesota 10:00 a.m.	Tampa Bay at New Orleans
Seattle at N.Y. Giants	Washington at N.Y. Giants10:00 a.m.
New Orleans at St. Louis 10:00 a.m.	Cleveland at Tennessee10:00 a.m.
San Francisco at Tampa Bay 10:00 a.m.	Houston at Tennessee
Arizona at Tennessee	Kansas City at Chargers 1:25 p.m.
N.Y. Jets at Carolina	San Francisco at Arizona1:25 p.m.
Kansas City at Oakland 1:05 p.m.	Denver at Oakland
Green Bay at Dallas1:25 p.m.	St. Louis at Seattle1:25 p.m.
Cincinnati at Tennessee*	
Monday, December 16	*Sunday night games in Weeks 11-16 subject to
Raltimore at Detroit 5:40 n m	change Week 17 Sunday night game TRD

Sunday night games in Weeks 11-16 subject to Baltimore at Detroit5:40 p.m. | change. Week 17 Sunday night game TBD

2013 NFL POSTSEASON SCHEDULE

Sat.	Jan. 4	AFC and NFC Wild Card Playoffs (NBC)
Sun.	Jan. 5	AFC and NFC Wild Card Playoffs (CBS and FOX)
Sat.	Jan. 11	AFC and NFC Divisional Playoffs (CBS and FOX)
Sun.	Jan. 12	AFC and NFC Divisional Playoffs (CBS and FOX)

Sun. Jan. 19 Sun. Jan. 26 Sun. Feb. 2

AFC and NFC Championship Games (CBS and FOX) AFC-NFC Pro Bowl (NBC) Super Bowl XLVIII in New York/New Jersey (FOX)

2013 NFL PRESEASON SCHEDULE

Sunday, August 4 NFL/Hall of Fame Game Miami vs. Dallas (NBC) 5:00 p.m.
WEEK 1 Thursday, August 8
Baltimore at Tampa Bay 4:30 p.m.
Cincinnati at Atlanta (ESPN) 5:00 p.m.
St. Louis at Cleveland
Washington at Tennessee 5:00 p.m. Denver at San Francisco 6:00 p.m.
Seattle at San Diego7:00 p.m.
Friday. August 9
New York Jets at Detroit 4:30 p.m. Miami at Jacksonville 4:30 p.m. New England at Philadelphia 4:30 p.m. Chicago at Carolina 5:00 p.m. Arizona at Green Bay 5:00 p.m. Houston at Minnesota 5:00 p.m. Kansas City at New Orleans 5:00 p.m. Dallas at Oakland 7:00 p.m. Saturday, August 10
New York Giants at Pittsburgh 4:30 p.m.
Sunday, August 11 Buffalo at Indianapolis

WEEK 2
Thursday, August 15
Atlanta at Baltimore4:30 p.m.
Detroit at Cleveland4:30 p.m.
Carolina at Philadelphia4:30 p.m.
San Diego at Chicago (ESPN)5:00 p.m.
Friday, August 16
Tampa Bay at New England (FOX)5:00 p.m.
Minnesota at Buffalo 4:00 p.m.
San Francisco at Kansas City 5:00 p.m.
Oakland at New Orleans5:00 p.m.
Saturday, August 17
Dallas at Arizona
Tennessee at Cincinnati4:00 p.m.
Jacksonville at New York Jets 4:30 p.m.
Miami at Houston5:00 p.m.
Green Bay at St. Louis5:00 p.m.
Denver at Seattle
Sunday, August 18
Indianapolis at New York Giants (FOX) .4:00 p.m.
Monday, August 19
Pittsburgh at Washington (ESPN)5:00 p.m.

WEEK 3
Thursday, August 22
New England at Detroit 4:30 p.m.
Carolina at Baltimore (ESPN) 5:00 p.m.
Friday, August 23
Seattle at Green Bay (CBS)5:00 p.m.
Chicago at Oakland
Saturday, August 24
Buffalo at Washington 1:30 p.m.
Cleveland at Indianapolis 4:00 p.m.
New York Jets at New York Giants4:00 p.m.
Philadelphia at Jacksonville 4:30 p.m.
Tampa Bay at Miami4:30 p.m.
Kansas City at Pittsburgh 4:30 p.m.
St. Louis at Denver (CBS) 5:00 p.m.
Cincinnati at Dallas
Atlanta at Tennessee5:00 p.m.
San Diego at Arizona7:00 p.m.
Sunday, August 25
New Orleans at Houston (FOX) 1:00 p.m.
Minnesota at San Francisco (NBC)5:00 p.m.

GENERAL INFORMATION

Detroit at Buffalo	4:00 p.m.
Indianapolis at Cincinnati	4:00 p.m.
Philadelphia at NY Jets	4:00 p.m.
Jacksonville at Atlanta	4:30 p.m.
Pittshurgh at Carolina	4.30 n m

New Orleans at Miami4:30 p.m
NY Giants at New England4:30 p.m
Washington at Tampa Bay 4:30 p.m
Cleveland at Chicago
Houston at Dallas5:00 p.m
Tennessee at Minnesota5:00 p.m

(areen bay at Kansas City	5:UU p.m.
-	Baltimore at St. Louis	5:00 p.m.
,	Arizona at Denver	6:00 p.m.
	San Francisco at San Diego .	7:00 p.m.
(Dakland at Seattle	7:00 p.m.

NFL BLACKOUT POLICY

For a home game to be aired locally, the game must be sold out 72 hours in advance of kickoff. If the game is not a sellout by the 72-hour cutoff, any station with a signal penetrating a 75-mile radius from the game site will be blacked out and the carrying network will air an alternate game.

CHARGERS RADIO NETWORK

Rock 105.3 FM and XTRA Sports 1360 AM (Clear Channel Communications) are the flagship stations for all San Diego Chargers games, including preseason, regular season and postseason.

Josh Lewin calls the play-by-play and former Chargers player and coach Hank Bauer handles the color commentary.

Fans outside of San Diego can tune into the Chargers Radio Network, which includes AM570 KLAC in Los Angeles and Orange County; KATY 101.3 FM in Temecula and the Inland Empire; KNWH 1250 AM in the Yucca Valley; KNWZ 94.3 FM in Palm Springs; KOSS 1380 AM in Palmdale and Lancaster; KSPA 1510 AM in Ontario, the Inland Empire and Rancho Cucamonga; KRAK 910 AM in Victorville and Hesperia; ESPN Radio 1100 AM in Las Vegas, and KXO 107.5 FM in the Imperial Valley and Yuma, Arizona.

Network stations are subject to change.



JOSH LEWIN

Lewin became the radio play-by-play voice of the Chargers in July 2005. He has an extensive broadcast history that includes 19 seasons as a Major League Baseball play-by-play announcer. Since 2012, he's handled play-by-play for the New York Mets' radio broadcasts on WFAN. Lewin has broadcast regular and postseason baseball, NFL football and NHL games for FOX Sports since 1996 and from 2002-10, he was the play-by-play announcer for the Texas Rangers. Lewin also called Baltimore Orioles on radio from 1995-96, Chicago Cubs games on WGN-TV in 1997 and Detroit Tigers' games on Fox Sports Net Detroit from 1998-01. His NFL experience also includes play-by-play on SportsUSA Radio. Lewin's other broadcast experience includes Conference USA Football, CCHA Hockey, Southern Methodist and Michigan State basketball, and the Big 12 Basketball Tournament. Lewin began his broadcasting career at the age of 16 with the Rochester Red Wings, the Baltimore Orioles' AAA affiliate in the International League. In 1994, he was the sports director at WBAL, the Orioles' flagship station. Lewin graduated from Northwestern in 1990 and has written three books, "Ballgame," "Getting in the Game" and "You Never Forget Your First." Lewin has two children, daughter, Kelsey, and son, Coby.



HANK BAUER

Bauer, a former Chargers running back, special teams captain and coach, handles color commentary on the team's radio broadcasts. Throughout his lifetime, he has participated in more than 500 career games with the Chargers as a player, coach and broadcaster. Bauer played for the Chargers for seven seasons. He was chosen as one of the 50 Greatest Chargers of All-Time in 2009, and is also a member of the Chargers 40th Anniversary All-Time Team. Bauer was a team captain, who was voted Most Inspirational Player in 1978 and Special Teams Player of the Year in 1980 and '81. He scored 21 touchdowns during his career and set an NFL single-season record with 52 special teams tackles in 1981. A broken neck ended his career in 1983. Following his retirement, Bauer spent four seasons (1983-86) as the Chargers' running backs and special teams coach. In 1987, he accepted a job as a sports anchor at News 8 in San Diego and remained there until 2003. Bauer graduated cum laude from California Lutheran University in 1976 with a degree in physical education. In September 2003, he was inducted into Cal Lutheran's first Hall of Fame class.

2013 MEDIA GUIDE | 270

CHARGERS EN ESPAÑOL

The Uniradio Group hold the Chargers' Spanish Radio broadcast rights. Pulsar 107.3 FM XHFG is the flagship station for all Chargers games in Spanish and the broadcast is simulcast in Los Angeles and Orange County on ESPN Deportes 1330 AM KWKW.



JORGE VILLANUEVA

Villanueva is in his 20th season as the Spanish voice of the Chargers. He hosts and produces "En Contacto con los Chargers," the official Spanish TV show of the team, which is seen in San Diego, Los Angeles and Baja California. Villanueva previously worked as a sports anchor on KBNT-TV (Channel 17) Univision in San Diego. He has 27 years of experience in sports journalism, and his play-by-play experience includes soccer, baseball and boxing. Villanueva handles the Spanish play-by-play for the Holiday Bowl and the NCAA's Bowl Championship Series. He spent the 2001-03 seasons as the football play-by-play voice for the USC Trojans and the 1994-96 seasons with the San Diego State Aztecs. In 2004, Villanueva received an invitation to join the American Sportscasters Association.



DANTE LAZCANO

Lazcano is in his fourth season as the Spanish color commentator for the Chargers. He has covered the team as a journalist since 1995, currently writing for El Informador de Baja California and Ring Mundial Magazine. Lazcano has 17 years of experience in sports journalism and has covered 13 of the last 16 Super Bowls, four NBA Finals, two World Baseball Classics and the San Diego Padres for the last 15 seasons. Lazcano is one of two Mexican journalists who witnessed the second comeback of Michael Jordan. From 2002-05, he owned, hosted and produced a live sports radio show for Radio Zeta Trece 1270 (XEAZ). Lazcano studied Hispanoamerican literature at the Universidad Autónoma de Baja California (UABC) and recently received his major from the Secretaría de Educación.

QUALCOMM STADIUM

Qualcomm Stadium, the Chargers' home since 1967, underwent an expansion in 1997 that included the addition of 11,500 seats, a club level, 37 new suites and a new westend Jumbotron screen.

The centerpiece of the renovated stadium was the Club level. Chargers season ticket holders who purchase seats on the Club level enjoy amenities exclusive to Club members. The 7,800 Club seats are wider and padded, and come equipped with an attached drink holder. Club members enjoy wait service at their seats, featuring a menu complete with a variety of food specialties, as well as the comfort of four fan-friendly lounges where they can relax in an air-conditioned setting before, during and after games. Restrooms on the Club level also are upgraded.

The former Jack Murphy Stadium was renamed Qualcomm Stadium after the Qualcomm Corporation contributed \$18 million for naming rights. Additionally, the total number of parking

spaces at the stadium was increased to 19,000, including 461 handicapped spaces, making the parking lot at Qualcomm Stadium the second-largest in the National Football League. There was a significant increase in restroom capacity at the stadium, with the number of women's facilities almost doubled and the men's restroom capacity increased by 33 percent.

San Diego Stadium was originally built in 1967 as a home for the Chargers at a cost of \$27 million. It was dedicated at a Chargers-Lions game on August 20, 1967, before a crowd of 45,988. The 1997 renovation marks the second major facelift to occur at the stadium. Originally built to a capacity of 52,000, the stadium was expanded in 1984 to increase seating capacity to 60,100. The most recent renovation increased the seating capacity at the stadium to approximately 70,000.

The team played before its first-ever sellout crowd on December 3, 1967, when 52,661 turned out to see the Chargers battle the Oakland Raiders.



