



SCHEDULE

The official website of the NFL's Jacksonville Jaguars.

Schedule | Roster | Depth Chart | Tickets | FanShop

Team
Gameday
News
Tickets
Multimedia
History
Cheerleaders
Fanzone
Fan Services
Community
Foundation
Broadcasting
Alltel Stadium
Fan Shop
Contests/Promotions
Message Board
Contests/Promotions



FOR TICKETS

CALL 904.633.2000 OR LOG ON TO JAGUARS.COM TODAY!



Home > Gameday > 2006 Schedule

2006 PRESEASON SCHEDULE

Aug. 12

at Miami Dolphins 7:30 pm

Aug. 19

vs. Carolina Panthers 7:30 pm

Aug. 26

vs. Tampa Bay Buccaneers 8:00 pm

at Atlanta Falcons 7:30 pm



2006 REGULAR SEASON SCHEDULE

Sept. 10 Sept. 18

vs. Dallas Cowboys 4:15 pm

vs. Pittsburgh Steelers 8:30 pm

Sept. 24 Oct. 1

at Indianapolis Colts

at Washington Redskins 4:15 pm

Oct. 8

vs. New York Jets

Oct. 15

Bve Week

Oct. 22

at Houston Texans

Oct. 29

at Philadelphia Eagles

1:00 pm 1:00 pm

1:00 pm

1:00 pm

4:05 pm

Nov. 5

vs. Tennessee Titans

vs. Houston Texans

Nov. 12

1:00 pm

Nov. 20

vs. New York Giants

8:30 pm

Nov. 26



at Buffalo Bills

1:00 pm

Dec. 3



at Miami Dolphins

1:00 pm

Dec. 10

Dec. 31



vs. Indianapolis Colts

1:00 pm

1:00 pm

Dec. 17



at Tennessee Titans 1:00 pm

Dec. 24


Vs. New England Patriots

at Kansas City Chiefs

1:00 pm

JACKSONVILLE JAGUARS, LTD.

One Alltel Stadium Place, Jacksonville, Florida 32202 • (904) 633-6000 (904) 633-2000 (Tickets) • (904) 633-6050 (Fax) • www.jaguars.com



THE 2006 JACKSONVILLE JAGUARS MEDIA GUIDE

The 2006 Jacksonville Jaguars Media Guide was written by Hunter Robinson, Coordinator of Communications

Editorial assistance by Dan Edwards, Vice President of Communications and Media; Ryan Robinson, Coordinator of Communications; and Alisa Abbott, Executive Assistant to VP, Communications and Media

Design by Dalton Agency

Printed by Hartley Press, Jacksonville, Fla.

Copyright © 2006 Jacksonville Jaguars Ltd.

TABLE OF CONTENTS

2005 IN REVIEW Defense Statistics Game by Game .253 Defensive Statistics .249 Game Summaries 1-16 .231 Individual Statistics .248 NFL Standings .230 Offense Statistics Game by Game .252 Player Participation .254 Preseason, Regular-Season Results .248 Starters .250 Team Statistics .248
ALL-TIME RESULTS Home-Away Records .278 Overtime Games .276 Preseason .269 Prime-Time Games .277 Regular Season .271 Team-by-Team Series History .274 Vs. AFC South .278 Won-Loss Records .281
All-Pro Selections 279 Alltel Stadium 361 Assistant Coaches (All-Time) 287 Attendance History 203
BIOGRAPHIES Administration .13 Assistant Coaches .20 Del Rio, Jack .18 Draft Choices .210 Rookie Free Agents .217 Harris, James .16 Scouts .37 Veteran Players .58 Weaver, Delores Barr .8 Weaver, Wayne .11 Vance, Paul .13
Colleges 288 Community Relations 358 Draft Choices (All-Time) 289 Expansion Draft 289 Firsts 266 Foundation 6 Fee-Agent History 292 Head Coaches (All-Time) 287 Historical Highlights 260 How the Jaguars Are Being Built 227 Injured Reserve (All-Time) 286 Jaguars.com 222 Jaxson de Ville 364 Jersey Numbers (All-Time) 294 Last Time It Happened 345 Leaders (Career, Yearly) 296 Media Information 369
MISCELLANEOUS 100 Yards Rushing and Receiving 187 2005 Turnover Table 66 Biggest Wins and Worst Losses 125 Cousin, Williams Named Comm. Champs 69 Games Started by Rookies 130 Hard to Get on Board vs. Jaguars 68 Important Dates 71 Jaguars All-Time Sacks Allowed 192

Jaguars Blocked Field Goals104 Jaguars Career Interceptions Leaders73
Jaguars Career Interceptions Leaders73
Jaguars Defensive Scores126 Jaguars Draft Well on Day Two202
Jaguars Draft Well on Day Two 202
Jaquars Have Third-Rest Road Record 76
Jaguars in the Air
Jaguare Loading Single Sesson Tacklers 145
Jaguars Leading Single-Season lacklers . 145
Jaguars Longest Funts99
Jaguars Rank Third in Sacks in 2005160 Jaguars and Red Cross Relief Effort84
Jaguars and Red Cross Relief Effort84
Jaquars Record When 93
Jaguars Rookies Starting on Opening Day74 Jaguars Sack Leaders
Jaguars Sack Leaders 103
Jaguars Safeties Scored
Jaguare Special Teams Kamikazios 156
Jaguars Special Teams Kamikazies156 Jaguars Special Teams Scores201
Jaguars Special leams Scores201
Jaguars Starting Quarterback Records 117
Jaguars Top Five Rookie Receivers113
Leftwich Fourth-Best Rookie118
Leftwich's Top Games
Lettwich louchdown largets
Meier Banks Third in Sacks in 2005 135
Meier Ranks Third in Sacks in 2005135 Most Games Played By Jaguars185
Nine Consecutive 100-Yard Games170
Nine Consecutive 100-Yard Games170
Non-Divisional Schedule (2006-09)100
Ready for Second Half
Starks Named Community Leader 162
Strong Finishers86
Taylor Sixth Among Active RBs172
Taylor Made for the Record Books 171
Taylor Rushed for 12th Most Vards Ever 195
Taylor Rushed for 12th Most Yards Ever .195 The Temperature Gauge97
Tan Hama/Dand Attandances 100
Top Home/Road Attendances
Undrafted Rookies on Opening Day96 Unsackable Jaguars
Unsackable Jaguars124
Why Jaguars
Why Jaguars
Wimbuch Poermon Ponk in Ton Three 142
WILLDUSH, FEATHALL BALK III 100 THIEE . 143
Wimbush, Pearman Rank in Top Three .143
Willibush, Fearman hank in top three 1143
NFL Schedule (2006 Weekly)
NFL Schedule (2006 Weekly) .366 Partners .10 Playoff Game Summaries (1996-99) .310 Preseason Television .363 Pro Bowlers .165
NFL Schedule (2006 Weekly) .366 Partners .10 Playoff Game Summaries (1996-99) .310 Preseason Television .363 Pro Bowlers .165
NFL Schedule (2006 Weekly) .366 Partners .10 Playoff Game Summaries (1996-99) .310 Preseason Television .363 Pro Bowlers .165 Pronunciation Guide .207 Badio Broadcasters .362
NFL Schedule (2006 Weekly) .366 Partners .10 Playoff Game Summaries (1996-99) .310 Preseason Television .363 Pro Bowlers .165 Pronunciation Guide .207 Badio Broadcasters .362
NFL Schedule (2006 Weekly) 366 Partners 10 Playoff Game Summaries (1996-99) 310 Preseason Television 363 Pro Bowlers 165 Pronunciation Guide 207
NFL Schedule (2006 Weekly) 366 Partners 10 Playoff Game Summaries (1996-99) 310 Preseason Television 363 Pro Bowlers 165 Pronunciation Guide 207 Radio Broadcasters 362 Radio Network 363
NFL Schedule (2006 Weekly) 366 Partners 10 Playoff Game Summaries (1996-99) 310 Preseason Television 363 Pro Bowlers 165 Pronunciation Guide 207 Radio Broadcasters 362 Radio Network 363 RECORDS
NFL Schedule (2006 Weekly) 366 Partners 10 Playoff Game Summaries (1996-99) 310 Preseason Television 363 Pro Bowlers 165 Pronunciation Guide 207 Radio Broadcasters 362 Radio Network 363 RECORDS Individual Records 316
NFL Schedule (2006 Weekly) 366 Partners 10 Playoff Game Summaries (1996-99) 310 Preseason Television 363 Pro Bowlers 165 Pronunciation Guide 207 Radio Broadcasters 362 Radio Network 363 RECORDS Individual Records 316 Opponents Records 342
NFL Schedule (2006 Weekly) 366 Partners 10 Playoff Game Summaries (1996-99) 310 Preseason Television 363 Pro Bowlers 165 Pronunciation Guide 207 Radio Broadcasters 362 Radio Network 363 RECORDS Individual Records 316 Opponents Records 342
NFL Schedule (2006 Weekly) 366 Partners 10 Playoff Game Summaries (1996-99) 310 Preseason Television 363 Pro Bowlers 165 Pronunciation Guide 207 Radio Broadcasters 362 Radio Network 363 RECORDS Individual Records 316 Opponents Records 342
NFL Schedule (2006 Weekly) 366 Partners 10 Playoff Game Summaries (1996-99) 310 Preseason Television 363 Pro Bowlers 165 Pronunciation Guide 207 Radio Broadcasters 362 Radio Network 363 RECORDS Individual Records 316 Opponents Records 342 Postseason Records 347 Team Records 330
NFL Schedule (2006 Weekly) 366 Partners 10 Playoff Game Summaries (1996-99) 310 Preseason Television 363 Pro Bowlers 165 Pronunciation Guide 207 Radio Broadcasters 362 Radio Network 363 RECORDS Individual Records 316 Opponents Records 342 Postseason Records 347 Team Records 330
NFL Schedule (2006 Weekly) 366 Partners 10 Playoff Game Summaries (1996-99) 310 Preseason Television 363 Pro Bowlers 165 Pronunciation Guide 207 Radio Broadcasters 362 Radio Network 363 RECORDS Individual Records 316 Opponents Records 342 Postseason Records 347 Team Records 330 The Roar 365 Rosters (2006) 223
NFL Schedule (2006 Weekly) 366 Partners 10 Playoff Game Summaries (1996-99) 310 Preseason Television 363 Pro Bowlers 165 Pronunciation Guide 207 Radio Broadcasters 362 Radio Network 363 RECORDS Individual Records 316 Opponents Records 342 Postseason Records 347 Team Records 330 The Roar 365 Rosters (2006) 223
NFL Schedule (2006 Weekly) 366 Partners 10 Playoff Game Summaries (1996-99) 310 Preseason Television 363 Pro Bowlers 165 Pronunciation Guide 207 Radio Broadcasters 362 Radio Network 363 RECORDS Individual Records 316 Opponents Records 342 Postseason Records 347 Team Records 330 The Roar 365 Rosters (2006) 223
NFL Schedule (2006 Weekly) 366 Partners 10 Playoff Game Summaries (1996-99) 310 Preseason Television 363 Pro Bowlers 165 Pronunciation Guide 207 Radio Broadcasters 362 Radio Network 363 RECORDS Individual Records 316 Opponents Records 342 Postseason Records 347 Team Records 330 The Roar 365 Rosters (2006) 223 Roster (All-Time) 280 Schedule (2006) 1
NFL Schedule (2006 Weekly) 366 Partners 10 Playoff Game Summaries (1996-99) 310 Preseason Television 363 Pro Bowlers 165 Pronunciation Guide 207 Radio Broadcasters 362 Radio Network 363 RECORDS Individual Records 316 Opponents Records 342 Postseason Records 347 Team Records 330 The Roar 365 Rosters (2006) 223 Roster (All-Time) 280 Schedule (2006) 1 Staff Directory 4
NFL Schedule (2006 Weekly) 366 Partners 10 Playoff Game Summaries (1996-99) 310 Preseason Television 363 Pro Bowlers 165 Pronunciation Guide 207 Radio Broadcasters 362 Radio Network 363 RECORDS Individual Records 316 Opponents Records 342 Postseason Records 347 Team Records 330 The Roar 365 Rosters (2006) 223 Roster (All-Time) 280 Schedule (2006) 1 Staff Directory 4
NFL Schedule (2006 Weekly) 366 Partners 10 Playoff Game Summaries (1996-99) 310 Preseason Television 363 Pro Bowlers 165 Pronunciation Guide 207 Radio Broadcasters 362 Radio Network 363 RECORDS Individual Records 316 Opponents Records 342 Postseason Records 347 Team Records 330 The Roar 365 Rosters (2006) 223 Roster (All-Time) 280 Schedule (2006) 1 Staff Directory 4
NFL Schedule (2006 Weekly) 366 Partners 10 Playoff Game Summaries (1996-99) 310 Preseason Television 363 Pro Bowlers 165 Pronunciation Guide 207 Radio Broadcasters 362 Radio Network 363 RECORDS Individual Records 316 Opponents Records 342 Postseason Records 347 Team Records 330 The Roar 365 Rosters (2006) 223 Roster (All-Time) 280 Schedule (2006) 1

 Trades (All-Time)
 288

 What to Look for in 2006
 .55

 Year-by-Year Statistics
 278



STAFF DIRECTORY

EXECUTIVE

WAYNE WEAVER SANDY DODD NANCY HOEY

Chairman and Chief Executive Officer Manager, Executive Office Executive Assistant, Executive Office

COACHING

JACK DEL RIO Head Coach DAVE CAMPO

Assistant Head Coach/Secondary MIKETICE Assistant Head Coach/Offense CARL SMITH MIKE SMITH Offensive Coordinator Defensive Coordinator PETE RODRIGUEZ Special Teams Coordinator KEN ANDERSON Quarterbacks Coach MARK ASANOVICH Strength and Conditioning Coach

MARK DUFFNER Linebackers Coach Assistant Strength and Conditioning Coach Defensive Line Coach LES EBERT

RAY HAMILTON Offensive Line Coach Assistant Special Teams Coach

AAY HAMILLON
ANDY HECK
MARK MICHAELS
TED MONACHINO
KENNEDY POLA
ALVIN REYNOLDS
ALFREDO ROBERTS Assistant Defensive Line Coach Running Backs Coach Defensive Backs Coach Tight Ends Coach STEVE WALTERS Wide Receivers Coach **DEVIN BONIK** Assistant to Head Coach VALARIE GARNER

Executive Assistant to the Head Coach

PLAYER PERSONNEL

JAMES HARRIS Vice President, Player Personnel

LORI MASON Executive Assistant to Vice President, Player Personnel CHARLES BAILEY Director, Pro Personnel LOUIS CLARK Assistant Director, Pro Personnel

GENE SMITH TERRY McDONOUGH Director, College Scouting **Executive Scout** TIM MINGEY **Executive Scout** ANDY DENGLER CHRIS DRIGGERS Regional Scout Regional Scout MARTY MILLER Regional Scout Regional Scout BLESTO Scout ART PERKINS KADAR HAMILTON LARRY WRIGHT JR. CHRIS PRESCOTT Pro Scout Scouting Assistant

DANA SMITH Administrative Assistant, College Scouting

Exec. Assistant to Senior Vice President, Football Operations

Sr. Manager, Salary Cap Administrator/Financial Forecasting

Executive Assistant to VP, Communications and Media

Coordinator, Communications

Coordinator, Communications

Director, Broadcasting

Executive Director, Football Operations/Facilities

Manager, Player Relations and Youth Football

FOOTBALL OPERATIONS PAUL VANCE Sr. Vice President, Football Operations/General Counsel

FOOTBALL OPERATIONS

FOOTBALL SUPPORT

PRO PERSONNEL

COLLEGE SCOUTING

PAM YONGE SKIP RICHARDSON TIM WALSH **BAHATI VAN PELT** MATT BIRNIE MICHAEL RYAN MIKE PERKINS

Coordinator, Team Travel and Salary Cap Administration Head Athletic Trainer/Physical Therapist Video Director DREW HAMPTON Equipment Manager JOE SHEEHAN ANDRE' TUCKER ANDY WAGNER BRETT GREENE Assistant Athletic Trainer Assistant Athletic Trainer Video Assistant Video Assistant

JIM SORENSON Assistant Equipment Manager GEORGE PELLICER Assistant Equipment Manager DR. CARLOS TANDRON Head Team Physician DR. DAVID MURRAY Chief Medical Officer

COMMUNICATIONS AND MEDIA Vice President, Communications and Media

COMMUNICATIONS BROADCASTING

DAN EDWARDS ALISA ABBOTT **HUNTER ROBINSON** RYAN ROBINSON CHRIS SINCLAIR BRIAN SEXTON

Voice of the Jaguars JOE FORTUNATO JEFF IMPERIAL JASON FOLLADORI NYREE BOWEN Manager, Radio Manager, Television Production Assistant

Coordinator, Community Relations Community Relations Assistant CHRIS MILLMAN DAN GADD Multimedia Specialist VIC KETCHMAN Senior Editor, jaguars.com

COMMUNITY RELATIONS INTERNET



BUSINESS DEVELOPMENT

TICKET SALES / MARKETING

TIM CONNOLLY Senior Vice President, Business Development TERESA MICHAEL Exec. Asst. to Sr. VP, Business Development SCOTT LOFT Executive Director, Ticket Sales and Marketing TRACEY VAN SLYKE Admin. Assistant to Executive Director, Ticket Sales

TIM BISHKO Director, Ticket Operations NICOLA DRAKE

Manager, Fan Services Sales Support and Special Projects Manager DANA JOHNSON

STEVE LIVINGSTONE Marketing Development Manager Ticket Operations Manager JIM SCOTT ERIC BRICKER Coordinator, Suite Services Fan Services Executive SHAWN BURNS MICHAEL CHLEBOVEC Fan Services Executive VALERIE McEVOY Fan Services Executive

DAVID PIKE Ticket Operations Representative GLEN FISHER Senior Sales Executive **BRIAN HOPKINS** Senior Sales Executive MARK SHAINBROWN Senior Sales Executive

ROBERTTILKA Senior Sales Executive BRIAN FARMER Sales Executive JIM HENSELER Sales Executive KAI MURRAY Sales Executive RUSSELL RENDON Sales Executive

MARKETING/SPECIAL EVENTS JENNIFER PERKINS

FACILITIES

Director, Marketing and Special Events

KERRI SOLOMON Manager, Marketing ADAM LANF Video/Graphics Producer CURTIS DVORAK Mascot Coordinator

CHRISTY STECHMAN ZYNDA Manager, Cheerleading Program KURT WISENBAUGH

Coordinator, Marketing

CORPORATE SPONSORSHIP

MACKY WEAVER Executive Director, Corporate Sponsorship

ROLLIN ISBELL Manager, Media Sales

BILL HOUSTON Senior Account Executive, Corporate Sponsorship TIM McCARTHY Senior Account Executive, Corporate Sponsorship RHONDA SHIELDS Senior Account Executive, Media Sales

GARY HIATT Senior Account Executive, Media Sales MATT WOODS Account Executive, Corporate Sponsorship CARYN HART Account Coordinator, Corporate Sponsorship NIKKI JACKSON Account Coordinator, Corporate Sponsorship KIM JACKSON-SELVIG Administrative Assistant, Corporate Sponsorship

STADIUM OPERATIONS/FINANCE BILL PRESCOTT Sr. Vice President, Stadium Operations/Chief Financial Officer

KITTY CASH Exec. Asst. to Sr. VP, Stadium Operations/CFO **FINANCE**

ANGELA GARRY Manager, Accounting BRIAN D'ERRICO Assistant Controller KAREN AVERY Ticketing Accountant AUDRA POTTS Sponsorship Accountant DANIELLE DYER Staff Accountant

LESLIE McCULLOUGH Junior Accountant DEBRA SHAFFER Accounts Payable Clerk JESSE KNAPP Office Services

JIM ROLLINS Office Services/Telex Coordinator

LISA SAHI Receptionist

INFORMATIONTECHNOLOGY BRUCE SWINDELL Executive Director, Information Technology MIKE WEBB Manager, Technical Services and Support

SHANNON GRAY Programmer Analyst **GREG READ** Programmer Analyst JASON DEAN Help Desk Coordinator QUENTIN BULLOCK Help Desk Technician

STEVE HALL Webmaster

MINDY HURST Administrative Assistant, Information Technology

HUMAN RESOURCES

DIANA GREENSTEIN Manager, Human Resources HOLLY KUNKEL Senior Coordinator Human Resources

BILLIE JO REYNOLDS Human Resources Generalist

LEGAL

SASHI BROWN Assistant General Counsel RHONDA CHARLES Executive Assistant, Legal Department

JACKSONVILLE JAGUARS FOUNDATION

DELORES BARR WEAVER Chair and Chief Executive Officer

Executive Director PETER RACINE

ANGELA MEANS Administrative Assistant, Jaguars Foundation

MARJORIE SABIO MARQUINEZ Program Officer TAREK TABET Program Officer

BONITA DOLL Executive Assistant to Delores Barr Weaver DIRECTORY



MISSION STATEMENT

Believing that youth represent the community's future, the Jacksonville Jaguars Foundation is committed to serving the greater Jacksonville area through strategic financial, networking and volunteer support benefiting economically and socially disadvantaged youth and families. By building upon our city's strengths, we seek to realize the positive potential of our young people in need. In doing so, we aim to serve as a model to other sports franchises.

Jaguars Foundation received the 2006 Steve Patterson **Sports Philanthropy Award**

The Jaquars Foundation is the proud recipient of the 2006 Steve Patterson Sports Philanthropy Award for outstanding leadership in philanthropy in professional sports. This national award was established last year by The Robert Wood Johnson Foundation, The Sports Philanthropy Project and the widow of former basketball player and coach Steve Patterson who was committed to serving those in need. The award recognizes the work of the Jaguars Foundation beginning in 1995 to help the most vulnerable among our community's youth and their families, and our leadership in guiding other professional teams in the development of grant making and other programs in their local markets. The award will be presented to the Foundation at the Jaguars Monday night game on September 18, 2006.

PROGRAMS:

GRANT MAKING: When the Jaguars were named as the 30th franchise in 1993, the Weaver's vision was to give back to the community in a substantial manner. The Foundation was announced on September 14, 1994, and awarded its first grants in 1995 before the team played its first game. From March 1995 through June 2006, the Jaguars Foundation has allocated more than \$9.5 million in grants. This level of giving is among the top few in professional sports. Through a fair and objective evaluation process, grants are allocated to serve the needs of economically and socially disadvantaged youth throughout Northeast Florida.

STRAIGHT TALKTM: Straight Talk is a unique partnership with local media and Blue Cross and



Blue Shield of Florida to help prevent teen pregnancy, HIV/AIDS and other sexually transmitted infections. Under the leadership of Foundation Chair and CEO, and Jaguars owner, Delores Barr Weaver; WJXT 4, WJCT PBS 7, WTLV ABC12, WJWB WB17, WJXX ABC25, WAWS FOX30, WTEV CBS47, Comcast Cable, Cox Radio (WAPE, 95.1), Clear Channel Radio (WJBT, 92.7), The Florida Times-Union / jack-

sonville.com; Clear Channel Outdoor and PRI Productions collaborate to produce an annual prime time television town hall forum, "Teens & Sex...the Real Truth." The show offers candid information on teens and sex and the consequences faced by sexually active teenagers. Broadcast each May (National Teen Pregnancy Prevention Month), the 2006 show was hosted by actor and recording artist Orlando Brown from the Disney Channel's "That's So Raven" show and local broadcast personality Jennifer Candelino. Jaguars player Ernest Wilford is featured, along with a taped message from players Terry Cousin, Rashean Mathis, Brad Meester, Todd Yoder and Joe Zelenka, in the Jaquars locker room: ROAR member, Heather Miller; radio personalities Amadeus and DJ Dr. Doom, a panel of experts including youth advocate Shelby Knox from the Sundance Award winning documentary "The Education of Shelby Knox", guest testimonials, a middle school studio audience,

and an exciting student PSA contest. The Straight Talk program, in partnership with the Weaver Family Foundation, has also awarded more than one million dollars in grants to local programs specifically dealing with this issue. Information can be accessed at straighttalk.jacksonville.com created in partnership with Jacksonville.com/The Florida-Times Union.

HONOR ROWS®: In partnership with Reebok and Alltel, this unique program, now in its 12th year, uses seats at Jaguars home games as incentives for youth ages 9 to 17 to set and achieve ambitious but realistic goals. Youth can earn their seat to a game for achieving their goal to improve academic achievement and personal behavior and for participation in volunteer community service projects and physical fitness activities. In addition, all Honor Rows youth pledge to remain free from illegal drugs,



alcohol and tobacco. Nearly 4,600 seats will be awarded in 2006 to more than 40 nonprofit agencies. A volunteer committee reviews all Honor Rows proposals. At the game, participants receive a meal, Honor Rows t-shirt and hat, and special recognition by the Weavers and fans. The United Way of Northeast Florida mobilizes game-day volunteers who ensure the overall safety and enjoyment of the participants:

In addition to the Honor Rows, the Jaguars Foundation awards seats to other charitable organizations, including HabiJax for volunteer recognition; US Navy/Sailors Aweigh for youth whose parents are on deployment; inner-city youth football associations; Ronald McDonald House guest families and others who meet Foundation guidelines for support. Each season, the Foundation allocates approximately 11,800 seats for charitable purposes with an in-kind value exceeding \$470.000.

THE OFFICIAL PLAYBOOKS® READING PROGRAM: Through a partnership with Pepsi, Reebok and local public libraries, this award winning innovative program inspires young people



to read. In The Official Playbooks booklet, Jaguars owners, players, coaches and cheerleaders recommend books they found particularly motivating as youth or as adults today. Youth can pick-up The Official Playbooks during the football season at area public libraries. Playbooks can also be accessed year-round at jaguars.com. The Foundation awards approximate-

ly \$300,000 in grants annually to programs that promote literacy. In addition, since 2003, through a partnership with the nonprofit FIRST BOOK, major book publishers and local co-sponsors, the Jaguars Foundation has distributed more than 325,000 new children's books into the homes of low-income families.

ANTI-TOBACCO INITIATIVE: The team and the Foundation have taken a nationally recognized

leadership position in the local and professional sports community against tobacco use. The signature "Jaguars Don't Smoke" logo, showing a vibrant Jaguar squashing a pack of cigarettes under its paw, appears on the scoreboard and signage throughout Alltel Stadium; Jaguars' publications and autograph cards; and on television. The stadium has never engaged in tobacco advertising or product sales. The Jaguars set an exceptional precedent as



the first team in the NFL to have tobacco advertising removed from their game-day program, since followed by the entire league.

AWARDS AND RECOGNITION: The Jaguars Foundation is the recipient of the 2006 Steve Patterson Sports Philanthropy Award established by the Robert Wood Johnson Foundation (RWJF) and The Sports Philanthropy Project. The Foundation's Straight Talk program won the Wilmer Shields Rich Bronze Award for Excellence in Communications (2005) by the Council on Foundations. The Jaguars Foundation was named Jacksonville's Outstanding Foundation (2003) by the Association of Fundraising Professionals–Florida First Coast Chapter. The same year, the Foundation also received the Governor's Community Investment Award in recognition of its juvenile justice crime and youth violence prevention programs for youth. This award was also received in 1996 for the Honor Rows program. Other awards include: WTLV-12 Top of the Class Award (1996) for Playbooks; Bridge Builder Award (1997); Grantmakers in Health Award (1995 and Florida Department of Education's Commissioner's Business Recognition Award (2001). The Jaguars Foundation's innovative programs have been recognized in national media, including the January/February 2005 issue of FOUNDATION News and Commentary, as well as in articles in the New York Times, Forbes, Grantmanship Center Magazine, St. Anthony Messenger, and on the "Osgood File" radio program.

SPONSORS: The Jaguars Foundation's programs are funded in part by Reebok, Alltel, Blue Cross Blue Shield of Florida and Pepsi.

For more information on the Jaguars Foundation programs and initiatives, log on to www.jaguars.com/foundation.

Jacksonville Jaguars Foundation
One Alltel Stadium Place
Jacksonville, FL 32202
633-KIDS • 633-LOVE (fax)
www.jaguars.com/foundation

CHAIR/CEO, JAGUARS FOUNDAT

Delores Barr Weaver, a native of Columbus, Georgia and co-owner/partner of the Jaguars, is a woman possessed by the opportunity to make a difference in her adopted hometown of Jacksonville. Delores has a sincere interest in many areas of need and through the Weaver Family Foundation, she and husband, Wayne, have supported the work of many local agencies. The Weavers have been married 51 years and have two children, Brad and Leigh, a sixteen-year-old granddaughter, Morgan and a three-

year-old grandson, Nash. Leigh and her friend, Beau Gage, are the artists of TOUCHDOWN, the 16' long and 6' high bronze jaguar that stands outside the Crown Royal Touchdown Club located on the west side of Alltel

Stadium.

Delores is committed to helping families and young people in the Jacksonville community lead self-sufficient, meaningful lives. Under her leadership, all seven local television stations and their affiliates, Comcast Cable, Cox Radio, Clear Channel Radio and Outdoor, as well as the local newspaper and their website Jacksonville.com, have joined in partnership to address the problem of teen pregnancy, AIDS, and increased male responsibility. Teen pregnancy is a major personal concern for Delores and is being addressed by the Foundation and local media in the effort to develop a quality prevention program for teens and to heighten awareness of adults in Jacksonville. The annual Straight Talk program is broadcast each May during National Teen Pregnancy Prevention Month. In addition, the Jaguars Foundation, in partnership with the Weaver Family Foundation, has also awarded in excess of one million dollars in grants to local programs specifically addressing the issue of teen pregnancy and sexually transmitted disease.

When asked about being a member of the public speaking circuit, Delores laughs and says, "It is interesting to note that until November 30, 1993, no one seemed to care what I was interested in, what good work I might be doing or what I had to say." Then she gives the credit to the Jaguars who "open the doors and I must walk through as many as I can." As to accomplishments, Delores is most proud of the Jaguars Foundation and the impact it has made on behalf of economically and socially disadvantaged children in the greater Jacksonville area. For Delores, the Foundation was a dream come true in September, 1994. In March 1995, six months before the Jaguars played their first game, grants to eight local agencies in the amount of \$140,000 were made and through June, 2006, the Foundation has allocated more than \$9.5 million in grants. When talking about the Foundation, she is quick to credit her Jaguars partners for their generous financial support and staff for their commitment to supporting programs that will have a long-term impact.

In addition to her concerns for Jacksonville's children, Delores has set a personal goal to help level the playing field of life for women and minorities. She is dedicated to eliminating sexism, racism and classism from the

hearts, minds and vocabulary of our society.

Locally, Delores serves on the Governing Board of the USO Council, WJCT Foundation and she serves as Trustee Emeritus of the United Way of Northeast Florida. She also serves on the Advisory Boards of Ronald McDonald House. The Bridge of Northeast Florida, and the Cathedral Arts Project. Inc., the Honorary Board of Dreams Come True and WJCT Public Broadcasting. And as a very concerned citizen in regard to public education, and after a ten year tenure as a Board of Trustees member of the Community Foundation, she now serves on its Quality Education for All Committee. Delores is a staunch supporter of the four local domestic violence shelters: Betty Griffin House, Hubbard House, Micah's Place and Quigley House, as well as Planned Parenthood, and is a member of The International Women's Forum and the Women's Giving Alliance. She is Chair of the Delores Barr Weaver Golf Tournament benefiting HabiJax, Jacksonville's affiliate of Habitat for Humanity. Since its inception in 1996, the tournament has sponsored 62 houses, representing a cash contribution in excess of \$2.1 million.

In addition, she is the Founder of FRIENDS of HabiJax. Through the Florida Sales Tax Refund Program to build low-income housing, a total of 25 organizations are designated Charter Members of FRIENDS and together they have sponsored 147 houses. The two entities have sponsored a total of 209 houses, representing a cash contribution to HabiJax in excess of \$7.6 million. Delores says, "We can build houses for children, but then we must pray they will have a family to make it a home." Under Delores' guidance, the Weaver Family Foundation has contributed over \$16.5 million to Jacksonville agencies and organizations, of which over \$1.25M has been contributed to United Way of Northeast Florida and an additional \$750,000 is committed over the next three years. The Weavers also contributed \$1 million to United Way of America for designated programs directed toward Hurricane Katrina Relief.

Nationally, Delores is a member of the Governing Boards of NFL Charities, New York, Taste of the NFL/Hunger Related Events of Minnesota, the Dana-Farber Cancer Institute of Boston and the Dana-Farber Marathon Challenge, and a Founding Member of the Sports Philanthropy Project in New England. Delores and Wayne created the Claudia Adams Barr Program in Basic Cancer Research at the Dana-Farber in memory and honor of her mother who lost her battle with cancer in 1957. Delores refers to cancer as her only known enemy and believes the answer to cures, and the eventual elimination of that dreaded disease, will be found at the workbench of research. The Weavers were instrumental in creating the Marathon Challenge, which provides an opportunity for participants in the Boston Marathon to raise funds for the work of the Barr Program. Since its inception in 1990, the Challenge has raised almost \$30 million. A total of 550 runners participated thru the Challenge in 2006 and raised \$3.8 million.

And yes, Delores was a football fan long before the Jaguars; she has not missed a game in the franchise's eleven seasons, and readily admits she is both nervous and excited on gameday. She knows the best is yet to come on both the field of life and the football field.

FOUNDATION

EXECUTIVE DIRECTOR, JAGUARS FOUNDATION

Prior to joining the Foundation in September of 2000, Peter Racine developed and administered programs for abused, neglected, homeless and runaway children, including eight years as Executive Director of the Northeast Florida Exchange Club Center for the Prevention of Child Abuse. From 1987 to 1992, as Executive Director for Covenant

House in Honduras, Central America, he established programs for Honduran street children. Prior to that, he helped begin Covenant House programs in Houston and Toronto after working at their New York City site. Racine has partnered with various national and international initiatives, including: Community Partnerships for Protecting Children with the Edna McConnell Clark Foundation; Early Childhood Violence Prevention Project with the U.S. Centers for Disease Control and Prevention; Outreach to Urban Street Children with the European Economic Community and the Sports Philanthropy Project with The Robert Wood Johnson Foundation.

Racine received his B.A. at Rutgers University in New Jersey, and his M.T.S. at Catholic Theological Union in Chicago. He, his spouse Kelly and daughter Miriam reside in Jacksonville.



MARJORIE SABIO MARQUINEZ PROGRAM OFFICER

Marjorie Sabio Marquinez has been with the Jaguars Foundation since its inception in 1994. She served as Coordinator of Grants and Special Programs prior to being named a Program Officer. Her responsibilities include management of Straight Talk, the Foundation's teen pregnancy prevention initiative which includes grant making and an annual televised forum; Playbooks, the reading program which includes contests and an annual publication; and, grant making and evaluation.

Marquinez graduated from Boston College, with a degree in English and a concentration in Communication in 1990. She and her husband Rodnie live in Jacksonville.

TAREK TABET PROGRAM OFFICER

Tarek G. Tabet joined the Jaguars Foundation as a Program Officer in 2001. His responsibilities include grant making and evaluation, as well as management of the Honor Rows and General Charitable Use seating programs. Before joining the Foundation, he served as Program Director and Community Planner at the Jacksonville Community Council Inc., where he managed the Forward initiative for emerging leaders.

Tabet was born in Beirut, Lebanon. He earned his B.S. from Syracuse University and a M.A. from Regent University. He and his wife, Ilona, have three boys, Wesley, Christian and Jonathan.



FOUNDATION BOARD — Delores Barr Weaver (Chair/CEO), Lawrence J. DuBow (Treasurer), Elizabeth P. Petway, J. Wayne Weaver and Peter M. Racine (ex officio).

COMMUNITY ADVISORY BOARD — The Honorable Brian Davis, Circuit Court Judge, Nassau County, Elizabeth Means, R.N., Vice President, Community Relations and Education, Shands Jacksonville; Pamela Y. Paul, Community Volunteer; Melanie Patz, Vice President of Community Impact, United Way of Northeast Florida; and Nina Waters, President, The Community Foundation.


HONOR ROWS VOLUNTEER COMMITTEE — Keri Corey, Richard Feacher, Noah Henderson, J. Greg Hurst, William Keator, Janet Owens, Sashi Brown, Ken Reddick, and Matthew Schellenberg. STRAIGHT TALK ADVISORY COMMITTEE — Blue Cross Blue Shield of Florida; John Montgomery, M.D.; Isaac Delke, M.D., Shands; and Linda Dinerman, M.D.

FOUNDATION STAFF - Peter M. Racine (Executive Director), Angela Means (Administrative Assistant), Marjorie Sabio Marquinez (Program Officer), Tarek G. Tabet (Program Officer), and Bonita Doll (Executive Assistant to Delores Barr Weaver).


9



JAGUARS PARTNERS






















10





WAYNE WEAVER CHAIRMAN AND CHIEF EXECUTIVE OFFICER

When Wayne Weaver brought the NFL to Jacksonville in 1993, he did so with a passion and a vision. Through five playoff berths, two division titles and two AFC Championship game appearances, the young Jaguars franchise was built to succeed. Now in its 12th NFL season, the team is riding the momentum of its return to the playoffs last year.

Under Weaver's leadership, Jacksonville Jaguars organization, in its first decade in the National Football League, established itself as the most successful expansion franchise in league history with four playoff appearances in the team's first five seasons. When their second decade began in 2005 with the team's 11th season, the Jaguars returned to the

"Our steady improvement over the last three years resulted in our return to the playoffs last season, which was our goal. Our challenge now is to build upon that, to compete for our division title, and to win in the postseason. We believe as an organization that we're moving in the right direction and making the right moves. The strong support of our community and our great fans is crucial to reaching our ultimate goal."

- Wavne Weaver

playoffs for the first time since 1999, posting a 12-4 record which was the secondbest mark in franchise history.

Champions of the AFC Central Division in 1998 and '99, the Jaguars' four consecutive playoff seasons were from 1996 to '99. Those achievements are the result of Weaver's commitment to winning. One

goal remains: a Super Bowl championship.

"Our steady improvement over the last three years resulted in our return to the playoffs last season, which was our goal," Weaver says. "Our challenge now is to build upon that, to compete for our division title, and to win in the postseason. We believe as an organization that we're moving in the right direction and making the right moves. The strong support of our community and our great fans is crucial to reaching our ultimate goal."

Jaguars football began on November 30, 1993, when Weaver surprised the football world by winning an NFL expansion franchise for the city of Jacksonville. In 1994 he presided over the building of one of the NFL's showpiece stadiums, and in the 1995 season his inaugural team claimed four victories.

In 1996 Weaver watched his secondyear dream team win seven late-season games in a row including two in the playoffs, and advance to within one game of the Super Bowl. That year's playoff victory in Denver is regarded as one of pro football's biggest upsets ever. The 1997 Jaguars won 11 games, more than any third-year NFL team had ever won, and in 1998 the Jaguars won their first division title and the franchise hosted its first-ever home playoff game. In 1999 the Jaguars finished with the NFL's best record, a 14-2 mark, as the team hosted the AFC Championship game. And in 2000 Weaver led the effort to bring the Super Bowl to Jacksonville, as the city was selected in a vote of his fellow owners.

In hosting Super Bowl XXXIX in







Jacksonville on February 6, 2005, Weaver put an exclamation point on the first decade of NFL football in Jacksonville. The smallest city to host the league's crown jewel, Jacksonville saw its leaders and citizens rally together to create a successful and memorable Super Bowl experience.

One of the nation's most successful entrepreneurs, Weaver brought great enthusiasm and keen business acumen to Jacksonville, a city that was yearning for professional football. He wanted a model franchise and a team that would contend for the playoffs in a short time. He also wanted success both on the field and in the community. Weaver serves as the Jaguars' chairman and chief executive officer, overseeing the day-to-day operations of the team while allowing his staff the autonomy to do its jobs. That's the Weaver way, and it has long proven to be a winning way.

But if football is his passion, Weaver also takes pride and joy in his other businesses. He is chairman and the Weaver family is majority owner of Shoe Carnival, Inc., one of the nation's fastest-growing shoe retailers that is based in Evansville, Ind. He also serves as chairman and CEO of Liz Claiborne Shoes, a wholesale distributor to upscale department stores across the country that is headquartered in Jacksonville. Previously Weaver was co-owner, presi-

dent and CEO of Nine West Group, Inc., the leading designer and marketer of women's footwear.

Throughout his business career, Weaver has maintained a commitment to philanthropic endeavors. Since the awarding of the Jaguars franchise, Wayne and Delores Weaver have focused their charitable efforts through the Weaver Family Foundation and the Jaguars Foundation.

Weaver is a member of five NFL committees: Finance, Audit, Investment, Business Ventures, and Special Committee on League Economics. He is past chairman of the Fashion Footwear Association of New York, and also serves on the boards of Stein Mart, the Cummer Museum of Arts and Gardens, the Jacksonville Zoo and the Alliance for World Class Education.

Weaver was born on January 14, 1935 in Columbus, Ga. A high-school graduate, he rose through the ranks of Brown Group, Inc., a major St. Louis-based shoe company. After serving as senior vice president, he departed in 1978 to become president and CEO of Nine West. Wayne and Delores live in Jacksonville. They have been married for 51 years and have a daughter Leigh, a son Bradley, a 16-year-old granddaughter Morgan, and a three-year-old grandson Nash.





Paul Vance was promoted to senior vice president of football operations in November, 2001 after serving as general counsel to the team since the inception of the Jaguars. He is one of 18 staff members who joined the franchise in 1994. Vance is responsible for the Jaguars' salary cap strategy and planning and player contract negotiations. He also oversees the team training and medical functions, the team video and equipment departments and team travel and logistics.

In 2002 he was credited with developing, with former Coach Tom Coughlin, the plan to solve the Jaguars salary cap problems for the 2002 season. The plan involved the drastic but necessary decision to offer Pro Bowl tackle Tony Boselli, Gary Walker and Seth Payne to the Houston Texans in the Expansion Draft, as well as the implementation of fiscal restraint in player contracts and acquisition for the 2002 and 2003 seasons. As of 2004, the Jaguars have emerged with one of the healthiest cap situations in the NFL.

Since taking over in 2001, Vance has been responsible for the negotiation of extensions for veterans such as Rashean Mathis, Marcus Stroud, Fred Taylor, Jimmy Smith, Brad Meester, Maurice Williams, Chris Naeole, Kyle Brady, Chris Hanson and Paul Spicer and contracts with free agents including Deon Grant, Reggie Hayward and Mike Peterson. Notable rookies signed during this period include John Henderson, Byron Leftwich, Rashean Mathis, Mike Pearson, Vince Manuwai, Reggie Williams and Matt Jones.

After the coaching change was announced at the end of the 2002 season, he assisted owner Wayne Weaver in the

identification and interview of prospective candidates. The process led to the signing of head coach Jack Del Rio and vice president of player personnel James Harris. Del Rio, Harris and Vance have established a close working relationship that emphasizes consideration and balance of all coaching, player personnel and salary cap aspects in the player acquisition and roster building process.

Vance has been with the Jaguars since July 1994, following 21 years of private practice in Connecticut. While there, he represented Wayne Weaver during the expansion process. Since coming to Jacksonville, he has been of counsel with the Jacksonville office of Foley & Lardner, which serves as the primary law firm of the Jaguars.

He graduated from the University of Rochester in 1969 with a degree in economics. While at Rochester, he played baseball and captained the school's basketball team. He received his J.D. in 1973 from Columbia, where he was a Harlan Fiske Stone Scholar.

Among his community activities, he has served on the board of Jacksonville's Museum of Science and History and the MaliVai Washington Kids Foundation. He is a member of the Business Advisory Council of the University of North Florida Coggin School of Business. He has also served as a member of the steering committee of Downtown Visions, Inc., which successfully organized a business improvement district in downtown Jacksonville. A native of Buffalo, N.Y., Paul and his wife, Jane, live in Jacksonville. They have four children: daughters, Kerry and Jamie, and sons, Jordan and Derek.







Bill Prescott is the senior vice president, stadium operations/chief financial officer for the Jaguars. He is responsible for managing the Jaguars portion of Alltel Stadium, and as a result of the recent lease amendment, is responsible for the concession operations on a year round basis. A recently completed negotiation of the concession contracts will bring in Ovations to manage the general concessions, Levy Restaurants to manage the suites and clubs in addition to the south end zone, and XP Events to manage the merchandise operations. These changes are expected to bring a new enthusiasm and excitement to enhance the game day experience for Jaguars fans. Prescott is also the liaison with the Jaguars and the City of Jacksonville for lease matters and working with SMG (facility and game day operations managers).

Prescott oversaw the design and construction of the recent \$63 million renovation of Alltel Stadium which included amenities such as escalators, the Bud Zone, and the new Terrace Suite, in addition to remodeling of the clubs and suites, retrofitting the scoreboards for new 24'x84' video displays, and the opening of the new Pepsi Plaza in the location of the old practice fields. All of the renovations were completed in time for Super Bowl XXXIX, which was played on February 6, 2005.

As CFO, he oversees the financial operations and information technology of the team. In addition, Prescott inter-

acts with the NFL on financial matters and worked closely with Wayne Weaver and Paul Vance on the league wide revenue sharing plan. Prescott was recently appointed to an NFL committee to review the best practices of financial and business operations under the labor agreement extension and revenue sharing system.

Prescott is also responsible for the financial operations of other Wayne Weaver-related entities, such as the DAR Group, the Jacksonville Foundation and the Weaver Family Foundation. He has been involved with the Jaguars since their inception and has also handled the Weavers' finances since 1980. Prescott met Weaver while he worked as a tax manager for Deloitte & Touche. In 1989, Prescott joined Grill, Gilhuly, Prescott & Co. CPAs as a partner, where he continued to work with the Weavers.

A native of the Bronx, N.Y., Prescott is a graduate of Pace University with a degree in accounting and a master's degree in taxation. He is a member of the American Institute of Certified Public Accountants. Prescott is the former chairman for the Mohawk District of the Boy Scouts of North Florida, an urban scouting program serving the at-risk youth of Jacksonville. His hobbies include tennis and skiing. Prescott was born May 7, 1956. He has two sons, Christopher and Michael. He and his wife, Kim, live in Ponte Vedra Beach.







SENIOR VICE PRESIDENT, BUSINESS

Tim Connolly joined the Jaguars in March of 2003 as the team's Vice President of Development. He was responsible for the Jaguars' Super Bowl XXXIX project, an initiative to help fund the capital improvements to Alltel Stadium for the 2005 Super Bowl. In October of 2004, Connolly was named senior vice president, business development and now directs the ticket sales/marketing, ticket operations/customer service, and the special events teams in addition to developing and sustaining new branding and business opportunities.

Connolly previously spent two years with the Minnesota Vikings and seven years with the Kansas City Chiefs. He served as executive vice president and general manager of the Vikings in 1998 and '99. The Vikings posted a 25-7 regular season mark (the most Vikings wins ever in back-to-back seasons), earned two playoff appearances and participated in the NFC championship game (1998 season). While a member of the Kansas City Chiefs' front office from 1989 through 1995, the Chiefs won 72 regular season games and 3 playoff games. The Chiefs posted an 8-7-1 record in 1989; only their second winning season in 15 years, and then earned six consecutive playoff appearances between including Championship Game in 1994, During this six year stretch, the Chiefs recorded more wins and playoff appearances than in any other six-year period in Chiefs history.

Connolly is recognized in NFL circles for building strong front office teams and

delivering record-level stadium revenues. In 1999, the Vikings sold the most season tickets in the franchise's 39-year history -16,000 more than the previous season. In Kansas City, Connolly served as the Chiefs' executive vice president and chief operating officer. He played a key role in the franchise's turnaround effort. When Connolly arrived in Kansas City in 1989, the Chiefs had 25,000 season ticket owners and an average attendance of 47,500 per game, By 1991 Arrowhead Stadium reached sold-out status, beginning a consecutive sell-out streak that has reached 100-plus games. By 1994 the Chiefs led all NFL teams in attendance, and would continue to do so through the end of the decade, averaging almost 77,000 per game.

Connolly began his business career in 1971 with the IBM Corporation and was recognized frequently as a top sales performer and manager. In January of 1986 he was named president and CEO of Bell Atlantic's Cellular Phone Company. In 1987 Bell Atlantic (now Verizon) became the first major cellular company in the world to achieve profitability.

Connolly is a 1971 graduate of George Washington University, is very active in the community and has served on several boards including the Ronald McDonald House (Washington, D.C.) and the Governors Small Business Advisory Roard

He has three grown children - Jenny, Brie and John, and resides with his wife, Nyunok in Jacksonville.







JAMES HARRIS VICE PRESIDENT, PLAYER PERSONNEL

James Harris was named vice president of player personnel for the Jaguars on January 23, 2003. Known as "Shack" to just about everyone who knows him — Harris is responsible for all player acquisitions, including the annual college draft, free agency, undrafted player signings and the scouting and signing of players from other professional leagues.

Harris and his personnel staff, working closely with Jack Del Rio and the coaching staff, has made significant contributions to the Jaguars through the acquisition of several key players; including first round draft picks QB Byron Leftwich ('03) WR Reggie Williams ('04) and WR Matt Jones ('05), in addition to several key veteran free agents.

A veteran of 30+ years in the NFL, Harris played quarterback for 12 seasons before embarking on what is now his 19th year in personnel. His career in personnel began in 1987, as a scout for the Tampa Bay Buccaneers (1987-92). From 1993-96, Harris served as assistant general manager of the New York Jets. Named director of pro personnel for the Baltimore Ravens in 1997, he spent six years with the Ravens where he earned a Super Bowl ring with the Ravens' victory in Super Bowl XXXV in 2000.

As a player, Harris was a pioneer. An eighth-round draft choice of the Buffalo Bills in 1969, he played quarterback for the Bills (1969-71). His 12 seasons in the league also included time with the Los Angeles Rams (1973-76) and San Diego Chargers (1977-81). During his stint with the Bills, Harris was the first black in league history to open a regular season as a starting quarterback. In 1976, Harris led the NFC with an 89.8 passer rating, highlighted by a 436-yard passing day against the Miami Dolphins that season. Harris was named MVP of the 1975 Pro Bowl after throwing

for two TDs in a 14-13 victory over the AFC.

In May of 2003 and again in June of 2004, Sports Illustrated named Harris one of the top 50 most influential minorities in sports. In March of 2005, Harris was named one of the 50 most powerful blacks in Sports by Black Enterprise. Harris was awarded the Paul "Tank" Younger award in March, 2006 by the Fritz Pollard Alliance.

Harris' collegiate days were also impressive. He was recruited and played for one of college football's greatest coaches, the legendary Eddie Robinson of Grambling State. In each of Harris' four seasons with the team (1965-68), the Tigers won or shared the SWAC title. He was named MVP of the 1967 Orange Blossom Classic and was named Pittsburgh Courier Player of the Year in 1968.


Harris was a legendary athlete at Carroll High School in his hometown of Monroe, La., where he received two-time All-State honors as quarterback of the Tigers. He also led Carroll to two undefeated seasons and a State Championship.

Harris earned a bachelor's degree in education and was subsequently nominated as a distinguished alumnus for his contributions to American society during his NFL career.

He is an inductee of the SWAC Hall of Fame, the Grambling Athletic Hall of Fame and the Louisiana Sports Hall of Fame. He is a member of the Fritz Pollard Alliance and a founding member of the Field Generals: The African American Quarterbacks Club, a non-profit group founded by and composed of NFL greats dedicated to teaching and preserving the history of the African American quarterback.

He was born in Monroe, La. on July 20, 1947. He and his wife, Vickie, reside in Jacksonville.





DAN EDWARDSVICE PRESIDENT, COMMUNICATIONS AND MEDIA

Dan Edwards was promoted to vice president of communications and media on May 9, 2003. He is responsible for overseeing all aspects of the Jaguars' internal and external communications, including media relations, community relations, publications, the team's award-winning web site (www.jaguars.com) and the team's Emmy-winning in-house broadcasting department. jaguars.com has been ranked 16th among 131 pro sports websites, and the broadcasting department received a regional Emmy Award for its special "Making of an NFL Broadcast."

Hired more than a year before the team's first game, Edwards is now in his 23rd season in the NFL and his 13th year with the Jaguars. After nine years with the Pittsburgh Steelers he was named executive director of communications for the Jaguars on May 4, 1994, and he took over responsibility for the broadcasting department in 2001. In 2003 the organization's community relations department and Internet content were added to Edwards' responsibilities. He is one of 18 staff members who joined the franchise in 1994. Formerly the public relations director for the Steelers (1987-93), he brought to the Jaguars 10 years of NFL experience working with the Steelers, the Miami Dolphins and the league office.

After receiving a scholarship from NFL Charities and serving as a public relations intern in the NFL office in 1984, Edwards spent the 1984 season working in publicity for the Miami Dolphins, who played in Super Bowl XIX that year. In 1985 Edwards joined the Steelers as assistant public relations director, and in 1987 he was promot-

ed to director of public relations. In 1991, the Steelers' public relations department received the coveted Pete Rozelle Award, which is presented annually by the Pro Football Writers of America to the NFL's top PR staff. Edwards' Jaguars staff has twice been voted one of three finalists for the award. He has also worked for the NFL on its Super Bowl PR staff at 18 Super Bowls in addition to the 1990 Pro Bowl.

Prior to entering the NFL, Edwards worked in professional baseball, spending one season as an administrative assistant with the Eugene (Ore.) Emeralds, a single-A affiliate of the Cincinnati Reds. He played football and baseball for Montgomery College (Md.) before transferring to the University of Oregon. Edwards received his undergraduate degree in business administration/management from the Lundquist College of Business at the University of Oregon in 1981, and a master's degree in sports administration/ facility management from Ohio University in 1984

Edwards served as chairman of the communications strategy and media hospitality committees for the Jacksonville Super Bowl Host Committee, which hosted Super Bowl XXXIX in Jacksonville. He is a past member of the board of directors for the Florida Sports Awards, and he also served on the Sport Management Advisory Council for Flagler College. He was born January 15, 1959 in Denver, and he grew up in the Washington, D.C. area. Edwards and his wife Tricia have four children: sons Christian and Preston and daughters Danielle and Victoria.







JACK DEL RIO HEAD COACH

NFL: 21TH SEASON
JAGUARS: 4TH SEASON

Under Jack Del Rio the Jaguars broke a five-year playoff drought last season while posting a 12-4 record, the second-best in franchise history. In winning 12 games, the fourth-most in the National Football League in 2005, the Jaguars continued a steady climb that began with Del Rio's arrival in 2003. With records of 5-11, 9-7 and 12-4, Del Rio has directed a steady course of improvement and a return to the playoffs through his first three seasons as head coach of the Jaguars.

Last year the Jaguars won eight of their last nine regular season games, including four straight on the road, en route to a Wild Card playoff berth. Among the team's highlights was the league's sixth-ranked defense which was also sixth in points allowed, 19 defensive interceptions which tied the team record, and a first-place ranking in opponent starting field position. On offense the team increased scoring by 100 points over the previous year and had a team-record and NFL-low six interceptions thrown. The unit ranked fifth in the league in time of possession, second in turnovers, sixth in turnover ratio, ninth in third-down conversions and eighth in red zone scoring.

"I feel good about the roster we have assembled," Del Rio says about the 2006 season. "We've clearly established a mentality of how we're going to approach this, how we're going to play competitive, tough, smart, disciplined and unselfish football. Our development and improvement as a team has been good, and it has to continue."

Now in his 21st year in the NFL and his tenth in coaching, Del Rio, 43, was named head coach on January 17, 2003. He has played for, coached with, and learned from some of the best coaches in all of football. Del Rio was recruited to play at Southern California by John Robinson, and in the NFL he played under Burn Phillips, Jim Mora, Frank Gansz, Jimmy Johnson and Dennis Green. Among other notable coaches he teamed with during his 11-year playing

career are Dom Capers, Dave Campo, Dave Wannstedt, Tony Dungy, Monte Kiffin, Tom Moore, Norv Turner, Butch Davis and Mike Tice. As an assistant coach for six seasons, Del Rio worked on the staffs of Hall of Famer Mike Ditka, Super Bowl winner Brian Billick, and Super Bowl participant John Fox. Among those he was on coaching staffs with are Marvin Lewis and Mike Nolan.

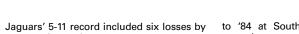
In leading the Jaguars to a 9-7 mark in

BALTIMORE HEAD COACH BRIAN BILLICK

"It was clear Jack was not going to be an assistant very long. He has what head coaches need – the ability to teach and motivate, the work ethic, the football knowledge. Jack's bright and has a presence. Plus, he played a long time in this league, and understands better than most how much you can ask of a player."

2004, Del Rio posted the team's first winning record in five seasons along with a second-place finish in the division, the team's highest since 1999. Among the other notable achievements were first-ever road wins at The Coliseum, The RCA Dome and Lambeau Field. Despite losing several defensive ends to injury, the defense led the league in red zone efficiency and ranked seventh in scoring defense, and 11th overall in yards allowed. The special teams, which ranked last in the NFL in 2003, made significant improvement in jumping 16 spots to rank 16th.

In taking over the Jaguars in 2003, Del Rio was the architect of a defense that improved to sixth overall in the NFL, and second against the run. He had inherited a team that had not been in the top 10 in total defense since 1999, ranking 20th in 2002. The defense allowed only one 100-yard rusher in 2003, while the offense allowed just 28 sacks, the fewest in team history, and Fred Taylor rushed for a team-record 1,572 yards with Byron Leftwich starting 13 games as a rookie quarterback. The



Jaguars' 5-11 record included six losses by seven points or less.

The vast improvement in defense was no coincidence since Del Rio was only one year removed from taking the Carolina Panthers defense from 31st in the league to second overall, as defensive coordinator of the Panthers in 2002. Coming off a 1-15 season, the Panthers defense allowed only 290.4 yards per game, led the NFL in fewest rushing yards per attempt, and ranked second in fewest yards per play, third down efficiency, and sacks. The Panthers allowed the fifth-fewest points in the league, did not allow a 300-yard passer, and didn't yield a 100-yard rusher until the season finale.

From 1999 to 2001, Del Rio served as linebackers coach for the Baltimore Ravens, helping the team win Super Bowl XXXV over the New York Giants. For those three years, in which the Ravens finished second in total defense three times, Del Rio coached the Ravens' talented linebacker corps which featured Peter Boulware, Jamie Sharper and Ray Lewis, the NFL's Defensive Player of the Year in 2000 and the MVP of Super Bowl XXXV. During the Ravens' 2000 season the defense set the NFL 16-game record by allowing only 165 points and recording four shutouts, one shy of the post-1970 record. The group also led the NFL with 49 forced turnovers. The defense continued its domination in the playoffs, allowing just one touchdown in four games.

Del Rio began his coaching career with two seasons in New Orleans under Ditka, as assistant strength coach in 1997 and linebackers coach in 1998.

An 11-year NFL veteran, Del Rio was drafted in the third round by the Saints in 1985, when he was named to the NFL's All-Rookie team and earned the Saints' Rookie of the Year award. Following two seasons in New Orleans, Del Rio played for the Kansas City Chiefs, Dallas Cowboys and Minnesota Vikings. He led the Vikings in tackles three straight years and played in the Pro Bowl following the 1994 season. Del Rio finished his career with 1,078 tackles, 12 quarterback sacks, 13 interceptions and more than 100 consecutive starts between 1989 and 1994. He went to the playoffs once with the Cowboys and three times with the Vikings.

Del Rio was a four-year starter from 1981

to '84 at Southern California, where he earned consensus All-America honors as a senior and was runner-up for the Lombardi Award. The Trojans were 30-15-1 during his four seasons, three times ranked among the top 15 teams in the country. He played in the 1982 Fiesta Bowl and was co-MVP of the 1985 Rose Bowl. He led the Trojans in tackles for a loss three years in a row and played in the East-West Shrine Game and the Japan Bowl. Del Rio finished his college career with 340 tackles, 58 tackles for loss, five fumble recoveries and one interception.

Drafted out of high school by the Toronto Blue Jays in 1981, Del Rio batted .340 while playing catcher on Southern California's baseball team in 1983 and '84. He was a teammate of current New York Yankees pitcher Randy Johnson and former major league slugger Mark McGwire.

Del Rio graduated from Hayward (Calif.) High School and holds a political science degree from the University of Kansas, which he earned while playing for the Chiefs. Born April 4, 1963 in Castro Valley, Calif., he and his wife, Linda, have three daughters, Lauren, Hope and Aubrey, and a son, Luke.

PHILANTHROPY: The Del Rios have been active in community causes in and around the Jacksonville area since their arrival in 2003. Together they have been instrumental in raising and distributing more than \$250,000. They raised funds for Seamark Ranch through sales of the 2003 JagNet Cookbook, and through the 2004 Jack Del Rio Charity Golf Classic. They also helped to raise money through the American Cancer Society Relay For Life and for The Freedom Alliance Fund. Among the many other charities and events the Del Rios have been involved with over the last three years are The Salvation Army, Cystic Fibrosis, The Ronald McDonald House, Devereaux Day School, St. Catherine Laboure Manor, and Hubbard House.

BACKGROUND: College: Linebacker, Southern California 1981-84. Pro Career: Linebacker, New Orleans Saints 1985-86, Kansas City Chiefs 1987-88, Dallas Cowboys 1989-91, Minnesota Vikings, 1992-95. Pro coach: New Orleans Saints 1997-98, Baltimore Ravens 1999-2001, Carolina Panthers 2002, Jacksonville Jaguars (head coach) 2003-06.

11

2nd place, AFC South

AFC Wild Card

In the past seven seasons, Del Rio has been associated with some of the NFL's stinglest defenses:									
Year	Team	Avg. Points Allowed	NFL Rank	Avg. Total Yards/Game	NFL Rank	:			
1999	Baltimore	17.3	6	263.9	2				
2000	Baltimore	10.3	1	247.9	2	Super Bowl Champion			
2001	Baltimore	16.5	4	277.9	2	AFC Wild Card			
2002	Carolina	18.9	5	290.4	2				
2003	Jacksonville	20.7	18	291.1	6				

320.9

290.9

283.0

17.5

16.8

16.9

2004 Jacksonville

2005 Jacksonville

Average - 7 years





Dave Campo enters his second season as assistant head coach/secondary for the Jaguars. The Jaguars secondary played a major role on the NFL's sixth-ranked defense in 2005 as the defense tied a franchise record with 19 interceptions and ranked seventh in NFL pass defense. The 19 interceptions were the seventh-most in the NFL.

The Jaguars recorded at least one interception in 11 of 16 games in 2005 and had four players with three-plus interceptions for the first time in franchise history. Rashean Mathis led the club with five interceptions and veteran cornerback Terry Cousin had four interceptions in his first season with the Jaguars.

Campo was named assistant head coach/secondary for the Jaguars on February 17, 2005. Campo is a veteran of 17 years of NFL experience including three as a head coach. Prior to the Jaguars, he had spent the two previous seasons as the Cleveland Browns' defensive coordinator.

Before joining the Browns, Campo spent the previous 14 seasons with the Dallas Cowboys, including 11 seasons as an assistant and the last three as head coach from 2000 to 2002. During his tenure in Dallas, he helped the team win consecutive Super Bowl championships in 1992 and 1993 and again in 1995.

In Campo's first two seasons as head coach, the Cowboys defense finished third in the NFL in passing defense and the team finished fourth in total defense in 2001. From 2001 to '02, the Dallas defense ranked among the NFL's elite allowing teams to average 3.7-yards a rush and allowing only 22 rushing touchdowns in 32 games.

In four of the five years that Campo directed the Dallas defense as coordinator, the Cowboys finished the year ranked among the NFL's top 10 units, including a pair of top three finishes.

Prior to becoming defensive coordinator on Jan. 24, 1995, Campo directed a secondary that had grown into one of the team's deepest and most productive units. His 1994 squad led the NFL in pass defense and tied for fourth in the NFL with 22 interceptions. All-Pro strong safety Darren Woodson became the first Dallas defensive back to earn a starting Pro Bowl berth since Everson Walls.

Campo, 59, was hired by Dallas in 1989 after spending two years at the University of Miami as the secondary coach. At Miami, he helped the Hurricanes to a two-year record of 23-1 and the 1987 National Championship. Safety Bennie Blades was the 1987 JimThorpe Award winner before being selected with the third pick in the NFL draft by the Detroit Lions.

Campo began his career at his alma mater, Central Connecticut State, where he spent the 1971-72 seasons. He then moved to the University of Albany (1973), Bridgeport (1974), the University Pittsburgh (1975), Washington State (1976), Boise State (1977-79), Oregon State (1980), Weber State (1981-82) and Iowa State (1983). In addition to starring at defensive back in college, Campo twice earned All-East honors at shortstop at Central Connecticut State. Born July 18, 1947, he attended Robert E. Fitch High in Groton, Conn. He and his wife, Kay, have six children: Angie, Eric, Becky, Tommy, Shelbie and Michael.

COACHING BACKGROUND: Central Conn. State 1971-72, Albany 1973, 1974, Pittsburgh 1975. Bridgeport Washington State 1976, Boise State 1977-79, Oregon State 1980, Weber State 1981-82, Iowa State 1983, Syracuse 1984-86, Miami 1987-88, Dallas Cowboys 1989-2002, Cleveland Browns 2003-04, Jacksonville Jaguars 2005-06





MIKE TICE

JAGUARS: 1ST SEASON

ASSISTANT HEAD COACH/OFFENSE

Mike Tice was named assistant head coach/offense for the Jaguars on February 1, 2006 after spending 14 seasons with the Minnesota Vikings as a player and coach.

Tice, 47, has 24 years of experience in the NFL with 14 as a player and 10 in the coaching ranks. He previously served as head coach of the Vikings from 2002-05. The Vikings posted a winning record in three of four seasons under Tice including a playoff berth in 2004.

Tice brings a wealth of knowledge to the Jaguars offense. The Vikings finished in the top 10 in the NFL for total offense in six of the nine seasons Tice was on the staff. The Vikings set a NFL record for most consecutive games with 300-plus yards of offense (2002-04) with 36.

Tice had been associated with the Vikings since 1992 when he played three seasons (1992-93, 1995) as a tight end. He served as tight ends coach for Minnesota in 1996 and offensive line coach from 1997-2001 before being promoted to head coach.

Tice led the Vikings to the playoffs in 2004 and their first road playoff victory in franchise history with a win at Green Bay. Tice joined Jerry Burns as the only coaches in club history to win their playoff debuts. The Vikings set a team record in 2004 for net yards (6,339) and passing yards (4,754). Daunte Culpepper set numerous club passing records and produced one of the finest seasons in NFL history by a quarterback.

The Vikings finished with a winning record in 2003 for the first time since 2000. The Vikings led the NFL in offense for the first time in their history and sent four players to the Pro Bowl. In Tice's first season as head

coach in 2002, the Vikings led the NFL in rushing for the first time in team history with 2,507 yards.

As an offensive line coach, Tice tutored five different players (Matt Birk, Jeff Christy, Randall McDaniel, Todd Steussie, Korey Stringer) to 10 Pro Bowl appearances. In 1998, the offensive line paved the way for a NFL-record 556 points and then-record 41 touchdown passes. Three offensive linemen from the Vikings started in the Pro Bowl in 1998, the first offensive line trio in club history ever selected to the Pro Bowl.

Tice had 107 receptions for 894 yards and 11 touchdowns in his 14-year career. In addition to playing for the Vikings, he spent 10 seasons with Seattle (1981-88, 1990-91) and one season with Washington (1989). Tice, who started 109 of 177 NFL games, played under legendary head coach Chuck Knox in his final eight seasons in Seattle. He originally retired following the 1993 season, but was signed by the Vikings in December of 1995 to help a tight end position decimated by injuries.

Tice was the recipient of the Byron "Whizzer" White Humanitarian Award in 1987. Tice played collegiately at Maryland where he started two seasons at quarterback. He was born February 2, 1959 in Bayshore, N.Y., and attended Central Islip High School in Long Island where he played for current Central Florida head coach George O'Leary. He and his wife Diane have two children, Adrienne and Nathan.

COACHING BACKGROUND: Minnesota Vikings 1996-2005, Jacksonville Jaguars 2006







Carl Smith is in his second season as offensive coordinator for the Jaguars and his 19th season in the NFL. In his first season with the Jaguars, Smith led the offense to a steady improvement in total yards per game and total points scored from 2004.

OFFENSIVE COORDINATOR

The offense increased scoring by 100 points from 2004. The Jaguars scored 20-plus points in 12 games, the most under head coach Jack Del Rio. In addition, the offense produced 30-plus points in four games for the most since 2000. Under Smith's direction, the Jaguars ranked second in the NFL in 2005 with only 17 turnovers. The combination of Byron Leftwich and David Garrard produced an NFL-low six interceptions and led the offense to a 15th place ranking in the NFL.

Smith, who brings 33 years of collegiate and professional coaching experience, joined the Jaguars on January 25, 2005. With the Jaguars 12 wins last season coupled with Smith's 93 career wins in New Orleans as offensive coordinator, Smith has called 105 career NFL wins.

Smith spent the previous season at the University of Southern California, where he served as quarterbacks coach. In his one season at USC, he mentored Heisman Trophy winner Matt Leinart and the Trojans won the national championship.

He went to USC after spending three seasons (2001-03) as the quarterbacks coach with the Cleveland Browns.

In Cleveland, Smith helped quarterback Tim Couch throw for a career-high 18 touchdowns in 2002, the most by a Brown since Bernie Kosar had 18 in 1991.

Smith began his coaching career as a graduate assistant at Cal Poly-San Luis Obispo in 1971 and Colorado in 1972. He became the Buffaloes' linebackers coach in 1973 before moving to SW Louisiana, where he handled the defensive line, defensive backs and was offensive coordinator.

He then spent three years as the offensive coordinator at Lamar and the 1982 season as the offensive coordinator at North Carolina State before moving to the pros.

Smith was with the USFL's Philadelphia

(later Baltimore) Stars for three seasons (1983-85), handling special teams the first year and quarterbacks and wide receivers the next two years when the team captured USFL titles.

He spent the next 11 seasons, from 1986 to 1996, as the offensive coordinator and quarterbacks coach with the New Orleans Saints. Smith's offenses in New Orleans annually ranked among the league leaders. The Saints ranked second in the NFL in scoring (26.4 points) in 1987. The Saints allowed only 168 sacks from 1990-96, the fewest in the NFL during that span.

After New Orleans he served with New England for three seasons, as assistant head coach and quarterbacks coach for the first season and tight ends coach for his final two years. Quarterback Drew Bledsoe made the Pro Bowl in 1997 under Smith's tutelage, as did tight end Ben Coates in 1998.

His teams have advanced into the playoffs eight times, as the Saints did so four times (1987-90-91-92 while winning the NFC West title in 1991), the Patriots did so in 1997 and 1998, the Browns did in 2002 and the Jaguars in 2005. He wrote for NFL.com in 2000.

Smith was a two-year (1969-70) letterman defensive back at Cal Poly-San Luis Obispo after transferring from Bakersfield (Calif.) Junior College, where he played quarterback in 1966 and 1967. He earned his bachelor's (1971) and master's (1972) degrees in physical education from Cal Poly-SLO, as well as a teaching credential.

Born April 26, 1948, Smith played at Wasco (Calif.) High, where he starred in football, basketball and baseball. He and his wife Dianne, have three sons: Tracy, Tyler, and Nicholas.

COACHING BACKGROUND: Cal Poly-San Luis Obispo 1971, Colorado 1972-73, Southwestern Louisiana 1974-78, Lamar 1979-81, North Carolina State 1982, Philadelphia/ Baltimore Stars (USFL) 1983-85, New Orleans Saints 1986-96, New England Patriots 1997-99, Cleveland Browns 2001-03, Southern California 2004, Jacksonville Jaguars 2005-06





MIKE SMITH DEFENSIVE COORDINATOR

NFL: 8TH SEASON JAGUARS: 4TH SEASON

Mike Smith enters his fourth year as defensive coordinator for the Jaguars. The Jaguars rank among the NFL's best since Smith took over the defensive reins in 2003. The Jaguars rank 7th in overall defense (301.0), 5th in offensive points allowed (16.5), 6th in rushing defense (99.8) and have allowed the fewest rushing touchdowns (23) from 2003-05.

The Jaguars ranked sixth in total defense (290.9) in 2005 and led the NFL by allowing only four rushing touchdowns. Smith was named to the USA Today All-Joe Team, an award that goes to the players and coaches who have overachieved and are often overlooked. Reggie Hayward (8.5) and Paul Spicer (7.5) helped the club rank third in the NFL with 47 sacks, the third-most in franchise history. The defensive tackle tandem of John Henderson and Marcus Stroud anchored a defense that allowed only three opposing backs to rush for 100-plus yards. Stroud was named a Pro Bowl starter for the third consecutive season.

Linebacker Mike Peterson led the defense in tackles for the third consecutive season with 190 and Rashean Mathis led the club with five interceptions. The Jaguars tied a franchise-record with 19 interceptions.

The Jaguars ranked 11th overall in 2004 and led in red zone efficiency and ranked seventh in scoring defense. Henderson, who earned his first Pro Bowl honor in 2004, led the linemen with 98 tackles and 5.5 sacks.

Smith was named the Jaguars' defensive coordinator on January 21, 2003. A veteran of 25 years of coaching, Smith, 47, has experience in one form or another with almost every position on defense and on special teams.

Prior to joining the Jaguars, he spent the previous four seasons with the Baltimore Ravens, helping them to their Super Bowl championship in 2000. The Ravens' 2000 defense set an NFL 16-game record by allowing only 165 points. From 1999 to 2001, Smith was the Ravens' defensive assistant/defensive line

coach, and in 2002 he was the linebackers coach, replacing Jack Del Rio, who became defensive coordinator of the Carolina Panthers. In 2002, Smith coached All-Pro Ray Lewis and Pro Bowler Peter Boulware, who had his finest NFL season, and he was instrumental in the development of second-year pro Ed Hartwell, who made a team-leading 196 tackles.

A native of Daytona Beach and a player in the Canadian Football League, Smith had a 12-year stint at Tennessee Tech (1987-98), the last three as the defensive coordinator. He joined the Tennessee Tech staff as defensive line coach, then served as special teams coordinator from 1988 to '95. He tutored the line for nine seasons before being promoted to defensive coordinator and linebackers coach in 1996. With Smith as defensive coordinator, the Golden Eagles' defense finished in the top 10 in the nation in both 1997 and '98. In 1998, Smith was promoted to defensive coordinator/assistant head coach.

Before joining Tennessee Tech, Smith was the defensive line coach and recruiting coordinator at Morehead (Ky.) State. He served as a part-time assistant coach at San Diego State in 1982, and then spent the next three seasons (1983-85) coaching the Aztecs' linebackers. It was at San Diego State where he worked with Brian Billick, who brought him to Baltimore in 1999.

Smith played linebacker for the Winnipeg Blue Bombers of the CFL in 1982. He played collegiately at East Tennessee (1977-81), where he was named defensive MVP twice at linebacker. As a senior, he led the team with 186 tackles. Smith was a star athlete at Father Lopez High in Daytona Beach and earned All-State honors as a linebacker in 1975. He was born June 13, 1959 in Chicago. He and his wife, Julie, have a daughter, Logan (5/13/00), and live in Jacksonville.

COACHING BACKGROUND: San Diego State 1982-85, Morehead State 1986, Tennessee Tech 1987-98, Baltimore Ravens 1999-2002, Jacksonville Jaguars 2003-06





Pete Rodriguez enters his third season as special teams coordinator for the Jaguars. Rodriguez has been responsible for the overhaul of the Jaguars' special teams the last two seasons and the development of numerous young players including 2004 fifth-round draft choice Josh Scobee.

Under Rodriguez's tutelage, Scobee has connected on 47 of 61 field goals and has earned AFC Special Teams Player of the Week honors three times in two seasons. Scobee has connected on two 53-yard field goals, including a game-winner in 2004 at Indianapolis. Scobee ranked second in the NFL with 20 touchbacks on 78 kickoffs in 2005, easily surpassing his rookie total of 11 touchbacks.

Chris Hanson led the NFL in 2005 with a team-record 33 of 82 punts inside the 20. Hanson finished the season with a 42.9 average with a 36.9 net. Rookie kick returner Derrick Wimbush had a 91-yard KOR-TD and set a club record with 955 kickoff return yards on 39 returns. Wimbush, who also saw action at running back, recorded the second-most yards from scrimmage for a Jaguars rookie with 993 yards. In 2004, the Jaguars ranked tops in the AFC, allowing opponents to start at the 25 yard line.

Rodriguez was hired by Jacksonville on February 9, 2004 as the Jaguars' special teams coordinator.

Rodriguez, is a veteran of 18 NFL coaching seasons, including six with the Seattle Seahawks. In 2003 he left his mark on the Seahawks' unit, highlighted with Alex Bannister being named to the Pro Bowl. Rookie kicker Josh Brown connected on 22 of 24 field goal attempts inside the 48-yard line.

He is widely regarded as one of the top special teams coaches in the NFL, as evidenced by being named Special Teams Coach of the Year in 1992 and Special Teams Coach of the Decade in the '90s by the Dallas Morning News. Rodriguez has tutored five Pro Bowl punters.

Rodriguez entered the NFL as the Los Angeles Raiders special teams coach (1988-89), and served in the same capacity with the Phoenix Cardinals (1990-93) before joining the Washington Redskins staff (1994-97). Prior to entering the NFL he worked with the USFL's Michigan Panthers as a defensive line coach from 1983-84. He also coached with the USFL's Denver Gold (1985) and Jacksonville Bulls (1986), while spending one year in the CFL with the Ottawa Rough Riders (1987).

Rodriguez broke into coaching as a graduate assistant at Arizona (1968-69) and later served as defensive coordinator at Western Illinois (1970-73), Florida State (1974-75), lowa State (1976-78) and Northern Iowa (1986). He served as head coach at Western Illinois from 1979-82.

He earned his bachelor's and master's degrees from Western State College in Colorado, and a masters of education from the University of Arizona. Rodriguez and his wife, Sherry, have four children, daughters Regina, Marla and Lori, and son John. They also have four grandchildren, Colby, Riley, Nya and Miles.

COACHING BACKGROUND: Arizona 1968-69, Western Illinois 1970-73, Florida State 1974-75, Iowa State 1976-78, Western Illinois (head coach) 1979-82, Michigan Panthers (USFL) 1983-84, Denver Gold (USFL) 1985, Jacksonville Bulls (USFL) 1986, Ottawa Rough Riders (CFL) 1987, Los Angeles Raiders 1988-89, Phoenix Cardinals 1990-93, Washington Redskins 1994-97, Seattle Seahawks 1998-2003, Jacksonville Jaguars 2004-06





One of the top quarterbacks in NFL history, Ken Anderson is in his 30th NFL season and his fourth with the Jaguars as quarterbacks coach after serving as the team's wide receivers coach in 2004. Anderson has played a vital role in the development of fourth-year quarterback Byron Leftwich.

Leftwich, who is entering his fourth season in the NFL, was on pace for the best season of his career in 2005 before suffering an ankle injury in week 12 at Arizona. He finished with 2,123 yards and tied his career-high with 15 touchdowns. David Garrard led the club to a 4-1 mark in the last five games to help the Jaguars earn a playoff berth. The Jaguars threw a team-record and NFL-low six interceptions.

Anderson, 57, played for the Cincinnati Bengals for 16 seasons and was an assistant coach there for 10 years. He joined the team's staff in 1993 and was the quarterbacks coach for three seasons, offensive coordinator from 1996 to 2000, and then guarterbacks coach in 2001-02. Nearly two decades since retiring as a player, Anderson still continues to dominate the Bengals' record book with his career passing marks. He holds the club's all-time marks in completions (2,654), passing yards (32,838) and touchdown passes (197). Twice he has been among the 15 finalists for election to the Pro Football Hall of Fame. He still holds the NFL record for highest completion percentage in a season: 70.55 in 1982. He won four NFL passing titles, which is tied for third-most in NFL history behind Sammy Baugh and Steve Young, and was named four times to the Pro Bowl. He led the league three times in lowest interception percentage, which is tied for second most all-time behind Baugh. Anderson played in 192 games and led the Bengals to an appearance in Super Bowl XVI against the San Francisco 49ers. He had career totals of 2,654 completions in 4,475 attempts for 32,838 yards and 197 touchdowns. He also rushed for 2,220 yards and 20 touchdowns. He is the 24th ranked passer (at 81.9) in NFL history after ranking 10th when he retired.

When Anderson joined the pro coaching ranks as Bengals quarterbacks coach in 1993, he helped quarterback Jeff Blake chip away at a few of his own Cincinnati marks. In 1995, Blake supplanted Anderson in the categories of most completions in a season (326) and most consecutive games with a TD pass (21). He guided Jon Kitna to a single-season record for pass attempts (581 in 2001) and more than 3,000 yards passing in back-to-back seasons.

Until joining the Jaguars, Anderson had played and coached for only the Bengals since completing a record-setting college career at Augustana (III.) in 1970. He was a third-round pick from the small school, the 67th selection in the draft. His 16 years of service as a player (1971-86) are the most in Bengals history. Prior to joining the Bengals as a coach, he worked six years in Cincinnati as a sportscaster. Anderson was born February 15, 1949 in Batavia, III. He has a son, Matt (6/5/75), and two daughters, Megan (10/24/78) and Molly (2/27/83). He and his wife, Cristy, live in Jacksonville.

COACHING BACKGROUND: Cincinnati Bengals 1993-2002, Jacksonville Jaguars 2003-06







Mark Asanovich is in his fourth season as the strength and conditioning coach for the Jaguars and his 12th season as an NFL coach. In his first three seasons in Jacksonville, the Jaguars have been one of the healthiest and most physical teams in the NFL.

Asanovich, 47, oversees the Jaguars strength and conditioning regime that emphasizes individual supervision of player workouts. It is his belief that players who are coached in the weightroom will develop better results. The cornerstone of his program is to "maximize physical potential and minimize physical injury." Asanovich has a year-round internship program for college graduates interested in a career in strength and conditioning.

With the support of Jaguars owner Wayne Weaver, Asanovich oversaw a \$300,000 renovation of the Jaguars weightroom before the 2003 offseason conditioning program.

"Wayne Weaver has given us the resources to win and Jack Del Rio and his staff have given us their support," Asanovich said. "The players have responded and have garnered the results."

Asanovich has been a speaker for five consecutive years at a training seminar in Tokyo that is organized by renowned Japanese trainer Tatsuya Okawa, who works with Japanese Olympians. Several Jaguars' players accompany Asanovich on the trip each year where they speak at selected universities.

In 2002, Asanovich was the assistant strength and conditioning coach of the Baltimore Ravens. He was the head strength and conditioning coach of the Tampa Bay Buccaneers from 1996 through 2001, working under former coach Tony Dungy.

Asanovich spent the 1995 season as assistant strength and conditioning coach for the Minnesota Vikings. From 1987 to '95, he was the strength and conditioning coach at Anoka High School (Minneapolis, Minn). In 1984, he began his coaching career as a graduate assistant coach at Ohio State, staying there two years. In 1986 he coached at The Citadel.

Asanovich has published several articles in his field of study and served as a member of the Minnesota Governor's Council on Health & Physical Fitness. He earned a bachelor's degree in education from St. Cloud State and a master's degree in exercise science from Ohio State

Asanovich was born May 20, 1959 in Duluth, Minn. He played guard and line-backer at Duluth East High School and attended St. Cloud State. He and his wife, Allisen, have two daughters, Haley (8/25/00) and Gracie (11/1/02). They live in Orange Park.

COACHING BACKGROUND: Ohio State 1984-85, The Citadel 1986, Anoka High School (Minn.) 1987-95, Minnesota Vikings 1995, Tampa Bay Buccaneers 1996-2001, Baltimore Ravens 2002, Jacksonville Jaguars 2003-06







Mark Duffner was named linebackers coach for the Jaguars on January 31, 2006 after spending the past three seasons in the same capacity for the Green Bay Packers.

Duffner, 53, has more than 30 years of coaching experience, including 11 seasons as a college head coach. At Green Bay, Duffner played a major role in the development of 2003 first-round draft pick Nick Barnett. Green Bay's defense finished the 2005 season as the seventh ranked defense in the NFL (ranked No. 1 against the pass) and Barnett set the team record with 194 tackles (128 solo) and became the first Packer to lead the team in tackles for three consecutive seasons. In 2004, the Packers defense ranked first in the NFL in red zone defense, allowing only five conversions in 21 third-down attempts (23.8 percent).

Duffner entered the NFL coaching ranks with the Cincinnati Bengals where he spent six seasons as linebackers coach (1997-2000) and defensive coordinator (2001-02). In 2001, the Bengals defense allowed the fewest points since 1989 and fewest yards per game since 1983. In addition, the defense set a franchise single-season record for sacks with 48 in 2001.

Prior to joining the Bengals staff, Duffner was head coach at the University of Maryland from 1992-96. He posted a 20-35 overall record that included a 11-11 mark over his final two seasons, the school's best two-season record since 1984-85. Duffner helped

the Terps achieve their first national ranking in nine years when the club ranked as high as No. 17 in 1995. In addition to the success on the field, Duffner improved Maryland's player graduation rate, with three classes in a row ranking among the nation's best (1994-96).

Duffner also served as head coach at Holy Cross where he compiled a 60-5-1 mark that included two 11-0 seasons (1987 and 1991) during his six seasons. He was named national coach of the year five times while at Holy Cross and 'New England Coach of the Year' five times. The 1987 Holy Cross team was ranked No. 1 in the nation in Division I-AA by the Associated Press for a period of time. Duffner initially served as defensive coordinator at the school from 1981-1985.

Duffner's coaching career began as a graduate assistant under Woody Hayes at Ohio State (1975-76) before serving as defensive coordinator at the University of Cincinnati (1977-80)

Duffner played collegiately at William & Mary and was later inducted into the school's Hall of Fame in 1990. He and his wife Kathy, have three children: daughters Christina and Carolyn and son, John.

COACHING BACKGROUND: Ohio State 1975-1976, Cincinnati 1977-1980, Holy Cross (head coach 1986-1991) 1981-1991, Maryland (head coach) 1992-96, Cincinnati Bengals 1997-2002, Green Bay Packers 2003-2005, Jacksonville Jaguars 2006







Les Ebert is in his third season as Jacksonville's assistant strength and conditioning coach. Ebert is responsible for assisting strength and conditioning coach Mark Asanovich in all areas of the club's strength and conditioning program, which emphasizes individual supervision of player workouts.

Ebert, 33, spent the 2003 season as a part-time assistant strength and conditioning coach in Jacksonville. Prior to joining the Jaguars, Ebert spent three seasons, from 1999 to 2001, as the assistant strength and conditioning coach with the Tampa Bay Buccaneers.

In his three seasons in Tampa Bay, Ebert helped establish arguably one of the fittest squads in the NFL. During his three-year span, the Buccaneers sent 21 players to the Pro Bowl including Warren Sapp, Derrick Brooks, John Lynch and Mike Alstott, who made three consecutive trips each. Each year the team got stronger as the year progressed. In the

final nine games of the regular season from 1999 to 2001 the teams' record was 8-1, 7-2, and 6-3. Those finishes led to three consecutive playoff appearances.

Born October 1, 1972 in Brainerd, Minn., Ebert was strength and conditioning coach at Blaine (Minn.) High School in 1998. In 1997, Ebert served as the Buccaneers' season long strength and conditioning intern.

Ebert earned a bachelor's degree in physical education from the University of Minnesota-Duluth and a master's degree in physical education from Emporia State University (Kan.). Ebert is a certified member of the National Strength and Conditioning Association.

Ebert played center and defensive end at Centennial (Minn.) High School. He and his wife, Rebecca, reside in Orange Park.

COACHING BACKGROUND: Tampa Bay Buccaneers 1999-2001, Jacksonville Jaguars 2004-06







Ray Hamilton is in his fourth season as the defensive line coach for the Jaguars and has established the defensive line as the cornerstone of the Jaguars' defense.

Defensive tackles Marcus Stroud and John Henderson anchor a defense that ranked sixth in the NFL in 2005. Stroud has started three consecutive Pro Bowls while Henderson earned his first Pro Bowl honor in 2004.

The return of Paul Spicer from injury and addition of unrestricted free agent Reggie Hayward paid immediate dividends for the line in 2005. Hayward led the club with 8.5 sacks and 57 quarterback pressures while Spicer added a career-high 7.5 sacks. Rob Meier and Bobby McCray both registered career-high totals in sacks as well.

The defensive line combined for 32.5 of the club's 47 sacks which ranked third in the NFL and third in franchise history. The defense allowed an NFL-low four rushing touchdowns and only three opposing players rushed for 100-plus vards in 2005.

Hamilton is a longtime NFL veteran who played nine years for the New England Patriots and coached 16 years in the NFL before coming to Jacksonville in 2003. He joined the Jaguars after coaching the defensive line for Cleveland for two seasons. In his first season, the Browns tied for fourth in the AFC with 43 sacks. He spent three seasons as New England's line coach (1997-99), and then joined the Jets for the 2000 season. His 1998 defensive line tallied 25 of the team's 36 sacks, the seventh-best total in the NFL, and New England's 1997 defense registered 45 sacks.

Hamilton served a prior stint as defensive line coach with the Jets (1995-96), where he was instrumental in the development of defensive end Hugh Douglas, who was named the 1995 NFL Defensive Rookie of the Year. Hamilton spent the 1993 and '94 seasons as defensive line coach for the Los Angeles Raiders, where he helped develop Chester McGlockton and the front line of a defense that combined for 83

sacks in his two seasons with the Raiders. In 1992, Hamilton was the defensive line coach at the University of Tennessee, following stints as defensive line coach with the Tampa Bay Buccaneers (1991) and head coach of the Bay State Titans (1990), a semipro team that featured defensive tackle Eric Swann, the sixth overall choice in the 1991 NFL draft.

Hamilton began his coaching career in 1985, spending five seasons as an assistant defensive line coach with New England. He helped the Patriots to their first AFC Championship title and a Super Bowl XX appearance in his first season as a New England coach.

Hamilton was a 14th-round draft choice by the Patriots and a fixture on New England's defensive line from 1973 to '81. He established a Patriots rookie record with seven sacks while starting every game in his first season. Known affectionately as "Sugar Bear" during his playing career, he went on to start a team-record 110 consecutive games and currently ranks fifth on the Patriots' all-time sack list with 54. He played in 132 games in nine seasons.

Hamilton was born January 20, 1951 in Omaha, Neb. He graduated from Oklahoma with a degree in business. He was named All-Conference as a defensive tackle as a junior and senior. Hamilton received a master's degree in public administration in 1977 from Suffolk University while playing for the Patriots.

He has two sons: Kadar (8/24/76) and Damon (6/5/79). Kadar graduated from Stanford and is the Jaguars' BLESTO Scout. Damon graduated from the Wharton School at the University of Pennsylvania. Ray and his wife, Phyllis live in St. Augustine.

COACHING BACKGROUND: New England Patriots 1985-89, Bay State Titans (semipro, head coach) 1990, Tampa Bay Buccaneers 1991, Tennessee 1992, Los Angeles Raiders 1993-94, New York Jets 1995-96, New England Patriots 1997-99, New York Jets 2000, Cleveland Browns 2001-02, Jacksonville Jaguars 2003-06





Former NFL player and collegiate coach Andy Heck was promoted to offensive line coach for the Jaguars on February 1, 2006. Heck joined the Jaguars coaching staff on February 9, 2004 as the offensive assistant/assistant offensive line coach and spent last season as assistant offensive line coach.

OFFENSIVE LINE COACH

Heck was instrumental in the development of Jaguars rookie offensive tackle Khalif Barnes in 2005, the club's secondround draft choice. Barnes started 12 games and did not allow a sack in his first 11 starts.

Heck, 39, is a former long-time NFL standout. He served three seasons on the University of Virginia coaching staff, the first two seasons as a graduate assistant and the final year as tight ends coach.

Heck tutored All-America tight end Heath Miller, who set numerous Atlantic Coast Conference records for a tight end in receiving and scoring. An outstanding blocker, Miller was a first round pick of the Pittsburgh Steelers in 2005.

Prior to joining the Virginia staff, Heck played in the NFL for 12 seasons as a standout offensive lineman. He finished his playing career with the Washington Redskins, where he played for two seasons. As the starting left tackle in 1999, he blocked for an offense that ranked second in the NFL. From 1994 to 1998, he was a five-year starter for the Chicago Bears. In 1995, he gave up no sacks as part of an offensive line that yielded the fewest sacks in the NFL.

Heck was drafted in the first round (15th overall) by the Seattle Seahawks, where he was a unanimous All-Rookie selection in 1989. A five-year starter with the Seahawks, he played five seasons including three without missing a snap.

Heck's fifth grade teacher, Marylou Winkler of Annandale, Va., was named NFL Teacher of the Year in January of 1994, after being nominated by Heck. She received \$5,000 from the NFL and the school received a \$10,000 scholarship in both their names.

A 1989 graduate of Notre Dame, Heck received a bachelor's degree in American studies. A first-team All-American, he cocaptained the 1988 national championship team that finished 12-0. Heck was a tight end for the first three seasons at Notre Dame before moving to tackle in spring drills in his senior season.

Heck was born January 1, 1967 in Fargo, North Dakota. He and his wife, Jennifer, have four children: Jonathan, Charlie, Molly and Evelyn, and live in Ponte Vedra Beach.

COACHING BACKGROUND: Virginia 2001-03, Jacksonville Jaguars 2004-06







MARK MICHAELS NFL: 8TH SEASON JAGUARS: 2ND SEASON ASSISTANT SPECIAL TEAMS COACH

Mark Michaels is in his second season as the Jaguars assistant special teams coach. Michaels rejoined special teams coordinator Pete Rodriguez, who served along with Michaels in Seattle from 2001 to 2003.

Michaels joined the Seattle Seahawks on February 8, 2001, as assistant special teams coach, and was promoted to special teams coordinator in 2004 after Rodriguez left for Jacksonville.

The Jaguars special teams improved from 16th in the NFL in 2004 to eight in 2005 in a yearly special teams ranking done by *The Dallas Morning News*. The special teams units also helped the Jaguars to lead the NFL in both offensive and defensive starting position.

In 2004, he coached placekicker Josh Brown, who finished second in the league converting 23 of 25 field goal attempts (92.0 percent) and his squad had the fourth-fewest special teams penalties in the league.

In 2003, his unit featured Pro Bowler Alex Bannister, who helped contribute to 29 punts downed inside the 20, third in the NFL. The Seahawks also led the NFL in lowest opponent punt return average (4.8).

Now in his eighth NFL season, Michaels was the Cleveland Browns quality control coach in 1999 before being promoted to special teams coach for the 2000 season.

Under his guidance, the Browns were second in the NFL in 2000 with four special teams takeaways and were one of five teams without a punt or placekick blocked. Rookie

Dennis Northcutt placed sixth in the AFC (10th NFL) with a 10.7 yard punt return average. Punter Chris Gardocki finished fifth in the NFL with a 37.3 net punting average.

Before joining the professional ranks, Michaels spent five seasons coaching at the collegiate level. He coached linebackers and special teams for one season at Massachusetts in 1998, after serving in the same capacity at Brown University for four seasons. He helped coach the Minutemen to the 1998 I-AA National Championship.

Breaking into coaching at New Haven in 1987, he left in 1991 to become the head coach of the Helsinki (Finland) Roosters, guiding them to the Finnish National Championship, before coaching linebackers for the Utah Pioneers of the Professional Spring Football League in 1992-93.

A 1986 graduate of the University of Connecticut, Michaels was a two-time All-New England first-team pick and the Yankee Conference Co-Defensive Player of the Year in 1985. He holds UConn's career sack record with 27.

Michaels was born August 15, 1963 in Kingston, Pa. He and his wife, Mary, have a daughter, Grace Elizabeth, and a son, Max.

COACHING BACKGROUND: New Haven 1987-90, Helsinki (Finland) Roosters 1991, Utah Pioneers (Pro Spring League) 1992-93, Brown 1994-97, Massachusetts 1998, Cleveland Browns 1999-2000, Seattle Seahawks 2001-04, Jacksonville Jaguars 2005-06







Ted Monachino was named assistant defensive line coach for the Jaguars on February 15, 2006 after spending the past five seasons as defensive line coach for Arizona State University.

Monachino, 39, served on the staff at Arizona State under head coach Dirk Koetter. Terrell Suggs, a first-round draft choice of the Baltimore Ravens in 2003, played under Monachino and set the NCAA single-season record for sacks (24) and tackles for loss (31.5) in 2002. Suggs earned numerous national awards in 2002 including the Bronco Nagurski Award for best defensive player in the nation, and the Rotary Lombardi Award for top interior lineman in the nation. In 2001, Suggs finished second in the Pac-10 in sacks with 10 and third in tackles for loss. In 2003, true freshman Kyle Caldwell was named to the Sporting News Pac-10 All-Freshman team.

Monachino started his coaching career in the high school ranks in Missouri at

Hannibal High School (1990, 1994-95) and Pacific High School (1991-93) before moving to the collegiate ranks. He served as an assistant coach at Texas Christian (1996-98), James Madison (1998-99), Southwest Missouri State (1999-2000) and Boise State (2000). In 2000, the defensive line helped Boise State lead the Big West in total defense, rushing defense and sacks.

A native of Council Bluffs, Iowa, Monachino was a three-year letter-winner in football at the University of Missouri where he graduated in 1990. Born October 15, 1966 in Council Bluffs, Iowa, Monachino and his wife, Amy, have three children, daughter Mikalee and sons Sam and Michael.

COACHING BACKGROUND: Hannibal High 1990, 1994-1995, Pacific High 1991-1993, Texas Christian 1996-1998, James Madison 1998-1999, Southwest Missouri State 1999-2000, Boise State 2000, Arizona State 2000-2005. Jacksonville Jaguars 2006

32







KENNEDY POLA RUNNING BACKS COACH

NFL: 3RD SEASON JAGUARS: 2ND SEASON

Kennedy Pola is in his second season as the Jaguars' running backs coach and third season in the NFL.

In Pola's first season, the Jaguars improved their rushing yards per game from 2004. FredTaylor was limited to 11 games due to injuries and finished with three 100-yard rushing games. Second-year pro Greg Jones stepped in and recorded career-highs in attempts and yards and tied LaBrandon Toefield for the team lead with four rushing touchdowns.

Rookies Alvin Pearman and Derrick Wimbush saw significant action in the running game. The Jaguars selected running back/kick returner Maurice Jones-Drew in the second round of the 2006 NFL Draft.

Pola joined the Jaguars coaching staff on January 28, 2005. Pola, 42, completed his first season in the NFL with the Cleveland Browns in 2004.

He joined the Browns after working as running backs coach (2000, 2002-03) and special teams coordinator (2001-03) at the University of Southern California. He helped the Trojans capture the Associated Press 2003 National Championship.

Pola began his collegiate coaching career as a graduate assistant at UCLA (1992-93) and helped the Bruins reach the Rose Bowl in his final season. He then spent three seasons as running backs coach at San Diego State, guid-

ing two rushers, Wayne Pittman (1994) and George Jones (1995), to 1,000-yard seasons. Pola also worked with the special teams in 1996. After two seasons as running backs coach at the University of Colorado, Pola returned to San Diego State and spent the 1999 season as linebackers coach.

A four-year standout at Southern California (1982-85), Pola started at fullback for four seasons after being moved from linebacker during his freshman year.

Pola comes from a football family. His brother, AI, played collegiate football at Penn State (1985-87). He has two nephews, Troy Polamalu (Pittsburgh Steelers) and Nicky Sualua (Dallas Cowboys, Cincinnati Bengals), who have played in the NFL, and three additional nephews who played Division I-A college football.

Pola was born on Nov. 22, 1963 in Pago Pago, American Samoa, and was named after John F. Kennedy, who was assassinated the day Pola was born. He earned a bachelor's degree in history from USC in 1987. Pola and his wife, Diane, have three sons: Kennedy Christopher, Matthew Aoatoa and Raymond Tre.

COACHING BACKGROUND: UCLA 1992-93, San Diego State 1994-96, Colorado 1997-98, San Diego State 1999, Southern California 2000-03, Cleveland Browns 2004, Jacksonville Jaguars 2005-06







DEFENSIVE BACKS COACH

Alvin Reynolds is in his fourth season as the Jaguars defensive backs coach. The Jaguars tied a franchise-record with 19 interceptions in 2005 with Rashean Mathis leading the club with five. Starting nickel back Terry Cousin finished with four.

The secondary features one of the strongest pair of safeties in the AFC in Donovin Darius and Deon Grant. Darius will return to the lineup after missing 12 games last year with an ACL injury. Unrestricted free agent Brian Williams will man the right cornerback spot opposite Mathis.

Second-year pros Gerald Sensabaugh and Scott Starks will play a major role in the secondary and on special teams.

Reynolds has over a decade of NFL coaching experience, developing his craft in Denver, Baltimore and Carolina under such coaches as Wade Phillips, Mike Shanahan, Ted Marchibroda, George Seifert and John

Reynolds, 47, was hired by the Jaguars as the defensive backs coach in 2003 after spending four seasons (1999-2002) as a defensive assistant with the Panthers. He was in Baltimore for the first three seasons of the Ravens franchise (1996-1998), serving as secondary coach. He began his coaching career as a defensive assistant in Denver. spending three seasons with the Broncos (1993-95). During his career, Reynolds has worked with some of the top defensive backs in the NFL, including safeties Steve Atwater and Dennis Smith in Denver and Rod Woodson in Baltimore, In Carolina, he worked with then-defensive coordinator Jack Del Rio, helping with tape breakdown, game plan preparation and statistical tendencies. He also assisted with the Panthers' secondary. Reynolds began his coaching career at his alma mater, Indiana State, in 1982 as a graduate assistant. He was named the team's secondary coach in 1983, and in 1990 became assistant head coach and recruiting coordinator, in addition to serving as secondary coach. He coached two All-America players, including former NFL star Vencie Glenn.

As a player at Indiana State (1978-81), Reynolds starred at strong safety and received two votes for the Heisman Trophy as a senior. His four-year career statistics included 225 tackles, 21 passes defensed, five fumble recoveries and five interceptions. In addition to his football accomplishments, Reynolds was president of the University Club and served as a member of several groups, including the President's Committee on Ethnic Diversity, the Indiana Black Expo, the Charles T. Hyte University Center and the Minority Students Retention Program Committee. While in Denver, he was active in 100 Black Men of America, which emphasizes education and job trainina.

Reynolds was born June 24, 1959, in Pineville, La. He attended West Jefferson High School in Harvey, La., and was an All-America football player and two-time Most Valuable Player on the track team. He received a degree in business management from Indiana State in 1982 and a master's degree in political science from the school in 1990. Reynolds and his wife, Carla, reside in St. Augustine with their children.

COACHING BACKGROUND: Indiana State 1982-92. Denver Broncos 1993-95. Baltimore Ravens 1996-98, Carolina Panthers 1999-2002, Jacksonville Jaguars 2003-06





ALFREDO ROBERTS TIGHT ENDS COACH

NFL: 9TH SEASON JAGUARS: 4TH SEASON

Alfredo Roberts is in his fourth season as Jaguars tight ends coach. Roberts was considered one of the best blocking tight ends during his six-year NFL playing career.

With the Jaguars he will be responsible for the development of 2006 first-round pick Marcedes Lewis. Roberts also tutors veterans Kyle Brady and Todd Yoder, in addition to promising young players in George Wrighster and Brian Jones.

Roberts attended the University of Miami from 1983 to 1987 where he received a degree in Criminal Justice. While at Miami he was a member of two national championship teams. The first was under Howard Schnellenberger in 1983, which was the school's first championship, and again in 1987 under Jimmy Johnson. Roberts played on five bowl teams for the Hurricanes, in two Orange Bowls, two Fiesta Bowls and one Sugar Bowl.

Selected in the eighth round of the 1988 draft by the Kansas City Chiefs, Roberts played tight end for the Chiefs for three seasons. He joined the Dallas Cowboys in 1991 and was part of the two Super Bowl champion teams under Jimmy Johnson, in 1992 and 1993. Roberts played in all 16 games for five

straight seasons until his career ended in 1994 following a 1993 foot injury.

Roberts co-owned a successful restaurant in Dallas, Cowboy Café, from 1993 until starting his coaching career in 1999. In 1999 he joined the inaugural coaching staff at Florida Atlantic University under Schnellenberger. Roberts served as the receivers coach for his last two years on the staff before joining the Jaguars in 2003.

While Roberts maintains a busy schedule he still finds time to give back. In 1991 the Home Sweet Home Foundation was established. Roberts heads the charity that is committed to providing residential and ancillary services to individuals with physical, mental and emotional challenges. He also is on the board of directors of Hands On Broward, a charity which mentors children of prisoners.

Roberts and his wife, Angel, have been married 15 years and have three children: twin sons Avery and Austin (12/3/95) and daughter Alyssa (6/10/00). They live in Jacksonville.

COACHING BACKGROUND: Florida Atlantic 1999-2002, Jacksonville Jaguars 2003-06







Steve Walters is in his second season as the Jaguars wide receivers coach. Walters is responsible for the development of the Jaguars young receiving corps which includes former first-round picks Matt Jones and Reggie Williams along with third-year pro Ernest Wilford.

Jones, who converted to receiver from collegiate quarterback, ranked third among all rookie wide receivers in 2005 with 36 receptions and set the Jaguars rookie record with five touchdowns. Under Walters, Wilford set career-highs in receiving with 41 receptions for 681 yards and a team-high seven touchdowns.

Walters joined the Jaguars on January 28, 2005 after six seasons with the Tennessee Titans. Walters, a 34-year veteran of coaching, including 23 in the NFL, joined the Titans coaching staff in 1999 after spending two seasons as wide receivers coach with New England.

In 2004, Titans WR Derrick Mason became the only player in franchise history to record four consecutive 1,000-yard receiving seasons, as he tallied 96 receptions for 1,168 yards and seven touchdowns. The maturation of Mason over a four-year span (2001-04) led to eye-popping numbers. His four year totals (4,610 yards on 343 receptions and 29 touchdowns) are the among the best in the franchise in 40-years.

Walters helped Drew Bennett, who came to the Titans as a walk-on player at UCLA as a part-time quarterback and wide receiver, register a career-high 80 receptions for 1.247 yards and 11 touchdowns in 2004.

In 2001, the Titans tandem of Derrick Mason and Kevin Dyson totaled 1,953 yards and 16 touchdowns. The 16 touchdowns ranked third in the league among receiving tandems. Additionally, Mason and Dyson each posted 100-yard performances in the same-game in consecutive weeks – a feat

that had not been accomplished since 1961.

Walters spent two coaching stints with New England. He began his NFL coaching career with New England in 1982, serving as defensive backs coach for three seasons before serving as wide receivers coach with the New Orleans Saints for 11 seasons (1986-96). During his tenure in New Orleans, his wide receivers set the record for most single-season receptions in franchise history.

Walters began his coaching career as a graduate assistant at Virginia Tech in 1971. After two seasons, he accepted his first full-time position coaching receivers at Tampa University in 1973. He coached the defensive backs for two seasons at Northeast Louisiana before moving on to Morehead State as the quarterbacks and receivers coach. From 1977-78, Walters served as wide receivers coach at the University of Tulsa. In 1979, he coached quarterbacks at Memphis State before spending two seasons as secondary coach at Southern Methodist.

Born June 16, 1948 in Springdale, Ark., Walters played defensive back at the University of Arkansas. He lettered in football and basketball at Springdale High in Arkansas. He earned his bachelor's degree at Arkansas and added his master's degree in physical education from Morehead State in 1976. Steve and his wife Susan are the parents of two children, Kirk and Kasey.

COACHING BACKGROUND: Virginia Tech 1971-72, Tampa 1973, Northeast Louisiana 1974-75, Morehead State 1976, Tulsa 1977-78, Memphis State 1979, Southern Methodist 1980-81, New England Patriots 1982-84, Alabama 1985, New Orleans Saints 1986-96, New England Patriots 1997-98, Tennessee Titans 1999-2004, Jacksonville Jaguars 2005-06



CHARLES BAILEY DIRECTOR, PRO PERSONNEL

Charles Bailey brought 23 years of scouting and front office experience with him when he was named the Jaguars' director of pro personnel in 2003. Since his arrival, the team has signed several key unrestricted free agents during the offseason.

Bailey is responsible for overseeing the scouting and evaluation of all pro personnel, as well as advance scouting. He is also an integral part of the Jaguars draft along with James Harris, Jack Del Rio and Gene Smith. He spent 14 seasons with the Pittsburgh Steelers and New Orleans Saints.

Bailey was the Saints' assistant general manager from 1999 to 2001, and spent the 2002 season as the organization's director of community affairs/assistant director of government affairs. As the Saints' assistant general manager, Bailey was responsible for scouting and evaluating talent for the Saints around the NFL, as well as college scouting and other administrative

duties. He also served as a member of the executive board for the 2002 Super Bowl Host Committee in New Orleans.

Bailey was with the Steelers from 1989 to '99 and was an integral part of the club's Super Bowl XXX appearance after the 1995 season. In his 10 years with the Steelers, he served three years in college scouting and seven years as the club's propersonnel coordinator. Bailey joined the Steelers following eight years of scouting with National Football Scouting, Inc. (1981-88).

A native of Winston-Salem, N.C., Bailey attended North Carolina Central University, where he was a scholarship student-athlete from 1969 to '73. After graduation, he earned his master's degree from North Carolina A&T. Bailey was inducted into the North Carolina Central University Hall of Fame in October 2005. He and his wife, Carolyn, have three children, daughters Kahmil and Aundrea, and a son, Charles.

GENE SMITH DIRECTOR, COLLEGE SCOUTING

After seven years as a Jaguars college scout, Gene Smith was promoted to director of college scouting in 2000, and he has guided the team's NFL draft for the last six years. His responsibilities include the scouting and evaluation of hundreds of college players on an annual basis, as well as directing a staff of seven college scouts. Smith also has some additional pro personnel responsibilities, including the evaluation of selected unrestricted free agents.

Smith is one of 18 staff members who

joined the franchise in 1994. He has been a part of building Jaguars teams that have made nine playoff game appearances, including two AFC Championship games.

Smith was previously the team's college scout responsible for the southeast United States. He joined the Jaguars on May 1, 1994 and was originally the team's scouting representative for the northeast with the BLESTO scouting combine, which he joined in February 1994. He was the southeast regional scout for BLESTO in 1995 before becoming solely the south-

east regional scout for the Jaguars. Smith had previously been an assistant coach at the college level for eight years. He worked at Edinboro University from 1989 to '94, serving as an assistant coach, recruiting coordinator, and strength and conditioning coordinator. From 1986 to '88 Smith worked at Ohio University, where he began his college coaching career as a graduate assistant and later served as an assistant coach.

Smith graduated from Heidelberg University, serving as captain of the foot-

ball team while playing as a defensive lineman. He graduated in 1986 with a degree in education and in 1987 received his master's degree with emphasis in athletic administration from Ohio University. He also served as a captain of the Monroeville (Ohio) High School football team, under head coach Steve Ringholz.

Born December 31, 1963, Smith is a native of Monroeville, Ohio. He and his wife, Debbie, have two daughters, Alana and Carlie. They live in Fleming Island.



Louis Clark was promoted to assistant director, pro personnel on May 13, 2003, after serving as a college scout for the Jaguars since 1997. A former wide receiver for the Seattle Seahawks and Green Bay Packers, Clark assists Charles Bailey in the scouting and evaluation of pro personnel. He handles the advance scouting, and also assists in college player evaluation.

Clark attended Mississippi State, where he played wide receiver from 1983 to '86. He graduated with a degree in educational psychology in 1994. Clark was selected in the 10th round of the 1987 college draft by the Seahawks. He played six seasons in Seattle. In 1993, Clark signed with Green Bay as an unrestricted free agent and spent his final season with the Packers.

Following his playing career, he spent four years in private business. Clark was born July 3, 1964 in Tupelo, Miss. He and his wife, Carla, have a son, Antonio, and a daughter, Antonece. They live in Jacksonville.

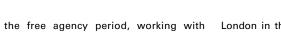


Terry McDonough was named a Jaguars executive scout on May 13, 2003. He scouts the top collegiate players throughout the country. Additionally, McDonough does crosschecks, attends all major all-star practices and selective spring player workouts of the top drafteligible players. He also has some addi-

tional pro personnel responsibilities.

McDonough joined the Jaguars from the Baltimore Ravens, for whom he scouted the eastern half of the country for the previous three years as the Ravens' eastern college supervisor. He also helped evaluate free agent prospects for the pro personnel department during

38



A Boston native, McDonough began his NFL scouting career with an internship with the San Francisco 49ers in 1989. Following his graduation from Massachusetts with a sports management degree, he was named player personnel director of the Barcelona Dragons of the World League in 1990. While with the Dragons (1990-92), McDonough handled a variety of personnel assignments, serving as West Coast scout for the league and helping each team prepare for the WFL drafts. McDonough toured both NFL and CFL training camps to grade potential WFL players. The 1991 Barcelona team finished with a 9-3 record, losing the league title to

James Harris.

London in the World Bowl. The following season, the Dragons captured the European title.

In 1992, McDonough was hired by the Cleveland Browns as the southeast area scout, and he moved to Baltimore with the franchise in 1996.

At Hingham (Mass.) High School, McDonough was All-Conference as a running back in football as well as in baseball, and he also lettered in basketball. He transferred to Bridgton Academy, where a serious knee injury that required reconstructive surgery ended his playing career. McDonough has three children, Patrick, Caroline, and Brendan, and lives in Raleigh, N.C.



Tim Mingey has been with the Jaguars since 1994, serving as a college scout for nine years before being named executive scout in 2003. He has the responsibility of scouting the southeast region of the United States. Additionally, Mingey does selective crosschecks and attends all major all-star practices and spring player workouts of the top draft-eligible players. He also coordinates the post-draft college free agency process and has some additional pro personnel responsibilities.

Mingey is one one of 18 staff members who joined the franchise in 1994.

Before joining the Jaguars, Mingey spent 11 years as a college assistant coach and then 10 years as a recruiting coordinator. His college coaching career began in 1973 as defensive coordinator/ inside linebackers coach at St. Joseph College (Ind.), where he had been a three-year varsity letterman as a defensive back. He was a graduate assistant at Western Michigan

from 1974 to '75, then served as defensive coordinator at Loyola Academy in 1976 before returning to Western Michigan as an assistant coach from 1977 to '81. In 1982, Mingey was coach of the secondary at East Carolina, and in 1983 he coached at Miami (Ohio) University as defensive coordinator/inside linebackers coach.

In 1984, he was named the recruiting coordinator at the United States Military Academy. He served there until 1987, and then spent 1988 to '90 as recruiting coordinator at Tennessee. In 1991, Mingey returned for three more years at the U.S. Military Academy before joining the Jaquars.

Mingey received a bachelor of science degree in physical education from St. Joseph College in 1972 and a master of arts in physical education in 1976 from Western Michigan. Mingey was born January 1, 1950 in Chicago.



ANDY DENGLER REGIONAL SCOUT

Andy Dengler has been a Jaguars college scout since 1998. Since 2003, he has been responsible for scouting the midwest United States. Dengler joined the Jaguars from the National Football Scouting combine, where he was an area scout in the northeast and mid-Atlantic regions the previous four years. He has some additional pro personnel responsibilities as well.

Previously, he was an assistant head coach, offensive line coach and defensive backfield coach at St. Joseph's (Ind.)

College (1992-95); offensive coordinator, interim head coach and offensive line coach at Tiffin University (1990-92); a graduate assistant at Bowling Green (1988-90); and an assistant high school coach in Circleville, Ohio.

He received a degree in history at Heidelberg College and a master's in secondary education at Bowling Green. He was born Sept. 9, 1963 in Berea, Ohio. He and his wife, April, live in Circleville, Ohio, with their daughters Emily and Abigail.



Chris Driggers is in his ninth year in scouting and 12th year overall with the Jaguars. He has been a college scout for seven years following two years as a scouting assistant and three years in football operations. He scouts the southwest United States for the Jaguars and has some additional pro personnel responsibilities.

Originally hired in October, 1994, Driggers worked his way up to salary cap administrator, assisting in preparing player contract proposals, salary cap administration and negotiating player contracts. He became a scouting assistant in 1998, assisting in the evaluation of free agents and college and pro players. He is one of 18 staff members who joined the franchise in 1994.

Driggers, a native of Jacksonville, graduated from the University of Alabama with a degree in finance. He and his wife, Alyson, have three sons, Thomas, Travis and Tyler.



40



KADAR HAMILTON BLESTO SCOUT

Kadar Hamilton was hired on June 21, 2004, as the southeast area scout for the BLESTO scouting organization. He is responsible for providing evaluations, background and resources on draft eligible players to the team. A former strong safety and special teams player, Hamilton attended training camps with the St. Louis Rams and New England Patriots. His NFL Experience also includes a stint with the

NFL Europe League's Barcelona Dragons. Following his pro playing career, he spent four years in the private sector. Kadar's father, Ray, is the Jaguars defensive line coach.

Hamilton earned a bachelor's degree in economics from Stanford University in 1998. He and his wife, Adrea, live in Atlanta. They have one son, Xander (5 years old), and a newborn son, Kaden.

MARTY MILLER REGIONAL SCOUT

Marty Miller is in his fifth season with the Jaguars, joining the organization on February 21, 2002 as the team's scouting assistant. As a regional scout he works the northeast United States, as well as the scouting of players on select NFL teams for free agency. Previously, Miller assisted in the pro scouting department, evaluating players in the NFLEL, the CFL, the Arena League and doing some advance scouting of NFL teams and their practice squads.

Miller previously worked as director of football administration for the Los Angeles Xtreme of the XFL. He has also worked as a staff assistant for the San Diego Chargers and the Kansas City Chiefs. He is the son of Les Miller, a longtime NFL personnel director. A graduate of Pacific Christian College, Miller was born on February 28, 1969. He and his wife, Kerinda, live in Jacksonville with daughter, Channing.





ART PERKINS REGIONAL SCOUT

Art Perkins joined the Jaguars as their West Coast regional scout on May 13, 2003. He spent six years in the same capacity with the Baltimore Ravens. Perkins' experience as a professional football player, coach, and administrator spans more than 30 years. He also has some additional pro personnel responsibilities.

A fourth-round draft choice of the Los Angeles Rams in 1962, Perkins was named to the All-Rookie team as a running back. His playing career lasted nine years as a running back for the Rams (1962-64) and in the CFL with the Winnipeg Blue Bombers from 1964 to '66 and Edmonton Eskimos from 1967 to '70.

Perkins landed his first coaching job in 1972 as offensive coordinator for the semipro L.A. Mustangs. He directed the Mustangs' offense before joining Compton (Calif.) College, where he spent 24 years. Perkins started out as an offensive coach (1974-77) before being pro-

moted to director of cooperative education. In that position (1977-79), he coordinated a program between upper level management of large American companies and college students to provide the students with practical experience and training that would enhance their employment opportunities after graduation. Beginning in 1979, Perkins served as a physical education professor and head football coach at Compton College. He also held the title of athletic director from 1979 to '89. Perkins served as a personnel scout for the New York Jets (1994-96) before joining the Ravens in 1997. With both the Jets and Ravens, he worked closely with James Harris.

He received a master's degree from Pepperdine University and also attended California State University at Dominguez Hills and North Texas State. He and his wife, Elise, have a son, Jacque. They live in Los Angeles.



Larry Wright Jr. was hired as a scout on February 1, 2003. He assists in scouting college players, evaluating players in NFL Europe, the Arena League and the Canadian Football League, scouting NFL restricted and unrestricted free agents and evaluating players on other teams' rosters, as well as assisting in advanced scouting of Jaguars' opponents.

Wright was the head coach at Ringgold (La.) High School in 2001 and '02, and

previously was a graduate assistant at Grambling, a scouting intern with the Baltimore Ravens, and a strength and conditioning coach for the Grambling basketball team.

He earned a degree in sociology at Louisiana Tech, where he was a three-year letterman and team captain, and received a master's degree in sports administration at Grambling. He and his wife, Vincincia, have two daughters, Victoria and Lauryn. They live in Jacksonville.



CHRIS PRESCOTT SCOUTING ASSISTANT

Chris Prescott was promoted to scouting assistant on May 13, 2003 after serving as a scouting intern for the previous year. He assists in the day-to-day operations of the scouting department, as well as some college scouting and the evaluation of unrestricted NFL free agents and players in the NFL Europe League, Canadian Football League and Arena League. He also works with and hosts unrestricted free agents in the spring.

Prescott played safety for four years at Western New England (Springfield, Mass.),

where he received a degree in sports management. A native of Bridgeport, Conn., he interned for the Bridgeport Bluefish minorleague baseball team (1999) and for Madison Square Garden (2000), where he worked for the Hartford Wolfpack (NewYork Rangers minor-league hockey affiliate) and the New England Seawolves (Arena League). Prescott was born October 28, 1979. He is single and lives in Jacksonville.



Mike Perkins is the Jaguars' video director, and his primary responsibilities include compiling and editing all game and practice tapes for coaches' analysis, cataloging NFL game tapes and producing "cut-ups." He also manages all video equipment and design of the Jaguars' video department, including implementing the team's state-of-the art XOS editing system. He is one of 18 staff members

who joined the franchise in 1994.

Perkins was hired by the Jaguars on May 12, 1994 after serving as video coordinator for three years at Syracuse University. Prior to that, he served with the Tampa Bay Buccaneers as assistant video director from 1987 to '90. Perkins was born May 24, 1967 in Tuscaloosa, Ala. Perkins and his wife, Jennifer, live in Jacksonville.



Drew Hampton was named equipment manager on July 2, 1998 after serving one year as assistant equipment manager. His responsibilities include ordering, issuing and maintaining all uniforms and footwear, players' protective equipment,



coaches' and support staff apparel, as well as ordering and maintaining all field equipment and supervising its transport for home and away games.

In 2004, Hampton and his staff (Jim Sorenson and Matt Douglas) were named the National Football League's "Equipment Manager of the Year" by vote of his peers, and was presented the Whitey Zimmerman Award.

Before coming to Jacksonville, Hampton had worked in the New York Jets' equipment room on a part-time and full-time basis since he was 13 years old. His father, Bill Hampton, was the Jets' equipment manager for 39 years until retiring in 2001 (he moved to Florida and now assists his son on game days). Drew's brother, Clay, is the senior director of football operations for the Jets. Hampton was born July 29, 1966 in Long Island, N.Y. He and his wife, Janine, have three daughters: Paige, Peyton and Haley.



Michael Ryan has been the Jaguars' head athletic trainer since June 1, 1994, after serving as assistant athletic trainer/physical therapist for the New York Giants since April 1988. In 2003, Ryan and his staff won the prestigious Ed Block Courage Award, given to the NFL's top athletic training staff.

This is his 19th season in the NFL and Ryan is one of 18 staff members who joined the franchise in 1994.

Ryan is president of the Professional Football Athletic Trainers' Society Research and Education Foundation and the author of numerous sports medicine articles. He continues to lecture on various sports medicine topics throughout the United States and in Mexico and Europe. His career has included working as an athletic training intern with the Giants during preseason training camps from 1984 to '86.

Ryan attended Central Connecticut State University, where he received a bachelor's degree in athletic training in 1985. He was a scholar-athlete in cross country and a miler in indoor and outdoor track. He also earned a degree in physical therapy from the University of Connecticut in 1988.

Ryan is the founder of the Sports Medicine Leaders for Tomorrow Foundation to support and mentor socially and economically disadvantaged teenagers interested in careers in the sports medicine profession.

An avid fitness enthusiast, Ryan has participated in countless unique races and triathlons, including Triathlons in Hawaii (1994), New Zealand (1996), Canary Island (1998), Brazil (2000) and Idaho (2004), the Escape from Alcatraz Triathlon, and the 2002 World Championship Duathlon, in which he finished 14th in his age group. Other races include the famous Running with the Bulls in Pamplona, Spain, the Race Up the Empire State Building in New York and the Boston Marathon. Ryan was born February 5, 1963 in Framingham, Mass. He and his wife, Samantha, live in Ponte Vedra Beach.





DEVIN BONIK ASSISTANT TO HEAD COACH

Devin Bonik joined the Jaguars as the assistant to the coaching staff/special projects on April 10, 2003. He works directly with the coaching staff providing administrative support as well as acting as a liaison between coaching and other departments within the organization. He coordinates schedules for mini-camps, training camp and the regular season, as well as the calendar for the entire year. He also works with the coaches in providing statistical analysis and putting together the scouting reports for upcoming opponents.

Bonik came to the Jaguars from Forever Sports Inc., a company he founded in 1987 that operates residential youth football camps featuring instruction from NFL players and college coaches. In 14 years, more than 25,000 youth attended football camps held in 14 NFL cities. Bonik was a graduate assistant coach at Oklahoma State in 1985 and '86, after serving as an administrative assistant at Conoco Oil from 1982 to '84. He received a degree in business administration in 1982 from Oklahoma State, where he played outside linebacker under Jimmy Johnson. Bonik was born May 16, 1961 in Corning, N.Y. He is single and lives in Jacksonville.



Dr. Carlos Tandron is in his sixth season as the Jaguars' head team physician after serving as the Jaguars' associate orthopaedic surgeon from 1995 to 2000. He is responsible for all orthopaedic matters dealing with injuries to joints and muscles, as well as surgical procedures.

Dr. Tandron is a graduate of Georgia Tech University and Emory Medical School in Atlanta, and he did his internship and residency at Emory University Affiliated Hospitals. He maintains a private practice at Jacksonville Orthopaedic Institute and is

a member of the active staff at Baptist Medical Center. He is a member of the NFL Team Physician Society, the American Board of Orthopaedic Surgeons and American Medical Association. Dr. Tandron is a team physician for Jacksonville University, Florida Community College-Jacksonville and Bishop Kenny High School. Dr. Tandron was born July 3, 1958 in Santa Clara, Cuba. He and his wife, Jenny, have two sons, Carlos and Max, and two daughters, Alexia and Marissa.





DR. DAVID MURRAY CHIEF MEDICAL OFFICER

The was involved with

Dr. David Murray is in his 12th season as the team's chief medical officer. He is responsible for all matters dealing with illnesses and non-orthopaedic injuries for the players, coaching and administrative staffs.

Dr. Murray is a graduate of Yale University and the West Virginia University School of Medicine. He did his internship and residency in internal medicine at Shands Jacksonville, and is board certified in internal medicine, sports medicine and geriatrics. A director of Emergency Resources Group, Dr. Murray actively practices emergency medicine at its six hospitals in northeast Florida. Sports medicine has long been an inter-

est of Dr. Murray. He was involved with the Jacksonville Tea Men of the North American Soccer League (1980 to '81) and the Jacksonville Bulls of the USFL (1984 to '86). Presently a member of the Jacksonville Sports Medicine program, he is involved in the pre-participation screening of public school athletes in the area, as well as college athletes at Jacksonville University and the University of North Florida.

Born July 7, 1947 in Spencer W. Va., Dr. Murray and his wife, Cynthia are active in the preservation of the historic San Marco section of Jacksonville. They are the parents of a son, David, and a daughter, Lida.

DR. ANDY RUFFETT TEAM NEUROPSYCHOLOGIST

Dr. Andy Ruffett received his bachelor's degree from Dartmouth College in 1974 (magna cum laude) and received his Ph.D in clinical psychology from Purdue University in 1980. Since completing his internship training at the Indiana University Medical Center, he has worked as a clinical psychologist and neuropsychologist in a variety of inpa-

tient and outpatient settings.


He has been in full-time private practice in Jacksonville since 1988, specializing in adult neuropsychological assessment.

Dr. Ruffett has been married for 31 years to his wife, Susan, who is a reading coach for teachers in the Duval County School System. He and his wife have two grown children.





ASSOCIATE ORTHOPAEDIC SURGEON







SCOTT LOFTEXECUTIVE DIRECTOR, TICKET SALES AND MARKETING

Scott Loft, who joined the organization in August 2002, was named executive director of ticket sales and marketing for the Jaguars in 2004. He is responsible for all aspects of ticket sales, including season and group ticket sales, sales management, ticket operations, customer service, premium seat sales and service, and ticket marketing.

Prior to joining the Jaguars, Loft was vice president of sales for the Nashville Predators of the National Hockey League. He was one of the first employees of the expansion team and was responsible for forming the ticket sales and service departments in an attempt to sell 12,000 season tickets in six months to gain the NHL franchise. The Predators sold more

than 12,000 tickets in that time, the first NHL or NBA franchise to do so. The Predators played to more than 90 percent capacity and received a 95 percent "outstanding" or "good" customer service rating from their fans during Loft's four seasons with the franchise. Before joining the NHL, he spent one season as vice president of ticket sales for the Chicago Wolves of the International Hockey League, and nine seasons as director of ticket sales of the NBA's Philadelphia 76ers.

Loft received a bachelor's degree in sports administration from Ball State in 1988 and a master's degree in sports management from Temple in 1990. He lives in Fleming Island, Fla. with his wife Cathy and 10-year old son Josh.

SKIP RICHARDSON EXECUTIVE DIRECTOR, FOOTBALL OPS/FACILITIES

After serving four years as director of security for the Jaguars, Skip Richardson was named director of football operations in 1999 before being promoted to executive director in 2005. He oversees all administrative matters for the football operations department, including player programs, team travel and security, as well as coordination and management of the team's facilities. He is a member of the NFL security task force that was established after September 11. 2001. Richardson also worked with Paul Tagliabue's staff regarding security for Super Bowl XXXIX in Jacksonville.

In 2000, the Jaguars were honored with the "Most Outstanding Player Development Program" award at NFL meetings in San Diego.

A veteran of 23 years in law enforcement, Richardson joined the Jaguars on July 21, 1995. He still directs every phase of security for the team, as well as handling security matters involving the NFL office. He works closely with local, state and federal law enforcement agencies. Richardson was previously a police S.W.A.T. team supervisor for Jacksonville Sheriff's Office and planned security for all special events held in Jacksonville, such as the annual Florida-Georgia game, the Gator Bowl and the Jazz Festival. Richardson retired as a supervisor from the Jacksonville Sheriff's Office in 1995.

He received a degree in criminology from Florida State University. A native of Jacksonville, Richardson is active in the



Police Athletic League. Richardson in past years has been active in Big Brothers/Big Sisters and the Jacksonville Symphony Guild. He is a member of the American Society for Industrial Security, National Association of Chiefs of Police, and the Florida Association of Licensed Investigators.

Richardson and his wife, Ann, have a son, Brett, and a daughter, Kristen.



Bruce Swindell is responsible for the development, procurement, implementation and management of computer-related technology and training within the Jaguars organization. This support extends to all facets of the organization, and includes database and application development and support, network administration, help desk support and hardware maintenance.

Swindell has guided the development of the team's award-winning website (www.jaguars.com) since it went online in 1996. Swindell joined the Jaguars on November 29, 1994, following 21 years of service in the U.S. Navy. He is one of 18 staff members who joined the fran-

chise in 1994.

Prior to joining the Jaguars, he managed a software development and maintenance facility and served as a database administrator in Charleston, S.C. During his Naval career, he served in various locations throughout the United States and the world, including Iceland, Puerto Rico and the British Indian Ocean Territories.

Swindell was born December 1, 1954 in Woodbury, N.J., and received a degree in business administration from Limestone College in Gaffney, S.C. He and his wife, Jane, have a son, Wade, and a daughter, Erica.



Macky Weaver was named to the position of executive director in May of 2004. He is responsible for overseeing the sales and service of all sponsor inventory associated with the Jaguars and Alltel Stadium.

In addition, he is responsible for the sales of the Jaguars media department, including Jaguars radio and TV broadcasting as well as jaguars.com, the team's website. Unique to the NFL, this allows the Jaguars unprecedented control of the sales efforts of the team.

He originally joined the Jaguars on May 15, 1994 as an account executive in corporate sponsorship. He was promoted director of corporate sponsorship in December of 1997. He is one of 18 staff members who joined the Jaguars in 1994.

Weaver was born May 21,1965 in Atlanta and moved to Jacksonville in 1976. He received a degree in economics from the University of Georgia in 1987. He and his wife, Reppard, have two sons, Jimmy and Evans.



TIM BISHKO DIRECTOR, TICKET OPERATIONS

Timothy Bishko has been the director of ticket operations for the Jaguars since 2000. He is responsible for ticket operations and ticket distribution. Bishko joined the Jaguars in September 1994 as a ticket specialist, and he worked his way up the ranks to his current position. He is one of 18 staff members who joined the franchise in 1994.

Prior to joining the Jaguars, he was an

intern in the athletic department at Jacksonville University.

Bishko received an associate degree in sports administration from Becker College in 1991 and a bachelor's degree in sport management from the University of Massachusetts in 1994. He was born November 3, 1971 in Hadley, Mass. Bishko is single and lives in Jacksonville.

JENNIFER PERKINS DIRECTOR, MARKETING AND SPECIAL EVENTS



Jennifer Perkins served as director of creative services since May 2, 2002 until being named director of marketing and special events in 2005. She had been the Jaguars' manager of creative services for the previous two years.

In addition to overseeing the advertising and marketing initiatives for ticket sales, corporate sponsorship, event promotions and brand management for the team, Perkins is also responsible for Jaguars game operations including the game day entertainment, promotions, large screen video displays, audio operations, half-time entertainment, cheerlead-

ing and mascot programs and most of the Jaguars non-game events.

Prior to joining the Jaguars, she worked for Cook Marketing Communications for seven years. She was an account executive for the last four years and handled the Jaguars' account from 1997 to 2000 until joining the team.

Perkins graduated from Hollins College in Roanoke, Va. in 1993 with a degree in communications. She was born on July 24, 1971 in Rochester, Minn. and grew up in Jacksonville. Perkins and her husband, Mike, live in Jacksonville.





CHRIS SINCLAIR DIRECTOR, BROADCASTING

Chris Sinclair was named director of broadcasting on January 14, 2004. He oversees the combined efforts of the Jaguars television and radio productions, as well as other special broadcast projects. In addition to overseeing creative and production aspects of all programming, he is also responsible for the maintenance and supervision of the Jaguars Television Network, and works in conjunction with the Jaguars' television partner to create and execute programming.

The Jaguars broadcasting department has received three Emmy Awards for excellence in sports television program-

ming. Sinclair also co-produces the Jaguars Radio game broadcasts.

Sinclair joined the Jaguars in 1994, and has served as a production assistant, the executive radio producer, and the manager of broadcasting in his 12 years with the club. Sinclair is one of 18 staff members who joined the franchise in 1994.

He graduated from the S.I. Newhouse School of Public Communications at Syracuse University with a degree in broadcast journalism.

Sinclair was born April 27, 1972 in Arlington Heights, Illinois. He and his wife, Kristina, have a son, Aidan.



Sashi Brown joined the Jaguars as Assistant General Counsel in August of 2005. In his role as Assistant General Counsel, Brown works under Paul Vance, Senior Vice President of Football Operations and General Counsel. Brown advises the Jaguars in a variety of legal and strategic matters, including litigation management, negotiations of commercial agreements, risk management and insurance, licensing issues, and employment matters.

Prior to joining the Jaguars, Brown was an associate with Wilmer, Cutler, Pickering, Hale and Dorr, a private law firm based in Washington, D.C. As a member of the firm's business transac-

tions practice group, Brown advised companies in a variety of corporate transactions.

Brown earned his bachelor's degree in communications from Hampton University in 1998. He then went on to enroll at Harvard Law School where he earned his juris doctorate in 2002. Brown is a member of the New York and the District of Columbia bars.

In addition to his duties with the Jaguars, Brown is a member of the Advisory Board to the Jacksonville Housing Authority. Brown resides in Jacksonville and is a native of Boston, Mass., where he was born on May 15, 1976.



JAGUARS STAFF



ALISA ABBOTT EXECUTIVE ASSISTANT TO VP OF COMM. & MEDIA



KAREN AVERY TICKETING ACCOUNTANT



MATT BIRNIE COORDINATOR, TEAM TRAV-EL/SALARY CAP ADMIN.



NYREE BOWEN COORDINATOR, COMMUNITY RELATIONS



ERIC BRICKER COORDINATOR, SUITE SERVICES



HELP DESK TECHNICIAN



SHAWN BURNS FAN SERVICES EXECUTIVE



KITTY CASH



RHONDA CHARLES EXECUTIVE ASSISTANT,



ASSISTANT CONTROLLER



HELP DESK COORDINATOR



SANDY DODD MANAGER, EXECUTIVE



EXECUTIVE ASSISTANT TO DELORES BARR WEAVER



MANAGER, FAN SERVICES



MASCOT COORDINATOR



STAFF ACCOUNTANT



SALES EXECUTIVE



SENIOR SALES EXECUTIVE



PRODUCTION ASSISTANT



MANAGER, RADIO

52

JAGUARS STAFF



MULTIMEDIA SPECIALIST



MANAGER, ACCOUNTING



SHANNON GRAY
PROGRAMMER ANALYST



VIDEO ASSISTANT



DIANA GREENSTEIN

MANAGER, HUMAN
RESOURCES



STEVE HALL
WEBMASTER



CARYN HART

ACCOUNT REPRESENTATIVE
CORPORATE SPONSORSHIP



JIM HENSELER
SALES EXECUTIVE



GARY HIATT

SR. ACCOUNT EXECUTIVE,
MEDIA SALES



NANCY HOEY

EXECUTIVE ASSISTANT,
EXECUTIVE OFFICE



BRIAN HOPKINS
SENIOR SALES EXECUTIVE



BILL HOUSTON

SR. ACCOUNT EXECUTIVE, CORPORATE SPONSORSHIP



MINDY HURST

ADM. ASST., INFORMATION
TECHNOLOGY



JEFF IMPERIAL
MANAGER, TELEVISION



MANAGER, MEDIA SALES



NIKKI JACKSON

ACCOUNT COORDINATOR
CORPORATE SPONSORSHIP



KIM JACKSON-SELVIG
ADMINISTRATIVE ASSISTANT,
CORPORATE SPONSORSHIP



DANA JOHNSON

SALES SUPPORT/SPECIAL
PROJECTS MANAGER



VIC KETCHMAN

SENIOR EDITOR,
jaguars.com



OFFICE SERVICES

jaguars.com

JAGUARS STAFF





ADAM LANE VIDEO/GRAPHICS PRODUCER



STEVE LIVINGSTONE MARKETING DEVELOPMENT
MANAGER



LORI MASON EXECUTIVE ASSISANT TO VP PLAYER PERSONNEL



TIM McCARTHY SR. ACCT. EXECUTIVE, CORPORATE SPONSORSHIP



LESLIE McCULLOUGH JUNIOR ACCOUNTANT



VALERIE McEVOY FAN SERVICES EXECUTIVE



ANGELA MEANS ADMIN. ASSISTANT, JAGUARS FOUNDATION



TERESA MICHAEL EXECUTIVE ASST. TO SR. VP BUS. DEVELOP.



CHRIS MILLMAN COMMUNITY RELATIONS ASSISTANT



SALES EXECUTIVE



GEORGE PELLICER ASST. EQUIPMENT MANAGER



TICKET OPERATIONS REPRESENTATIVE



SPONSORSHIP ACCOUNTANT



PROGRAMMER ANALYST



SALES EXECUTIVE



HUMAN RESOURCES GENERALIST



COORDINATOR,



COORDINATOR, COMMUNICATIONS



JIM ROLLINS OFFICE SERVICES / TELEX COORDINATOR

54

JAGUARS STAFF



RECEPTIONIST



JIM SCOTT
TICKET OPERATIONS
MANAGER



DEBRA SHAFFER
ACCOUNTS PAYABLE CLERK



MARK SHAINBROWN
SENIOR SALES EXECUTIVE



ASSISTANT ATHLETIC TRAINER



RHONDA SHIELDS

SR. ACCT. EXECUTIVE,
MEDIA SALES



DANA SMITH
ADMIN. ASSISTANT,
COLLEGE SCOUTING



KERRI SOLOMON
MANAGER, MARKETING



JIM SORENSON
ASSISTANT EQUIPMENT
MANAGER



ROBERT TILKA
SENIOR SALES EXECUTIVE



ANDRE'TUCKER
ASSISTANT ATHLETIC
TRAINER



MANAGER, PLAYER RELA-TIONS/YOUTH FOOTBALL



TRACEY VAN SLYKE

ADM. ASST. TO EXEC. DIRECTOR, TICKET SALES



ANDY WAGNER
VIDEO ASSISTANT



TIM WALSH

SR. MANAGER, SALARY CAP
ADM/FIN. FORECASTING



MIKE WEBB

MANAGER, TECH. SERVICES
AND SUPPORT



COORDINATOR, MARKETING



MATT WOODS

ACCOUNT EXECUTVE,
CORPORATE SPONSORSHIP



PAM YONGE

EXECUTIVE ASSISTANT TO SR. VP. FOOTALL OPERATIONS



CHRISTY ZYNDA

MANAGER, CHEERLEADING
PROGRAM

jaguars.com

WHAT TO LOOK FOR IN 2006



- The Jaguars to have a winning season in three consecutive years and for the seventh time in 12 years in the NFL. The Jaguars to qualify for the playoffs in back-to-back seasons under Jack Del Rio.
- Marcus Stroud to return to the Pro Bowl for a fourth straight year and become the third Jaguar to be voted to four Pro Bowls joining Tony Boselli and Jimmy Smith.
- Fred Taylor to have his fourth consecutive 1,000-yard season and sixth in his nine seasons in the NFL.
- Donovin Darius to break the Jaguars career record for interceptions, held by Aaron Beasley with 15. Darius enters 2006 with 14 career interceptions.
- Mike Peterson to lead his team in tackles for the fifth consecutive season and to surpass 100 tackles for the seventh time in eight seasons in the NFL.
- Deon Grant to start all 16 games for the sixth consecutive season and record at least two interceptions for the sixth straight season.
- Rashean Mathis to start all 16 games for the fourth-consecutive season and lead the team in interceptions for the third straight season.
- Reggie Hayward to lead the Jaguars in sacks for the second consecutive season and to have at least 8.5 sacks for the fourth consecutive season.
- John Henderson to have 4.5 sacks and move into fourth place in team history surpassing Gary Walker with 23.0 career sacks.
- Byron Leftwich to lead the Jaguars in passing for the fourth consecutive season and to throw for 15 or more touchdowns for the third consecutive season.
- Josh Scobee to surpass 100 points for the second consecutive season and to score at least 29 points and move into fourth place in team surpassing James Stewart (228).
- Ernest Wilford to score seven or more touchdowns for the second consecutive season and join Jimmy Smith as the only two Jaguars receiver to do so in team history.



FOOTBALL.





THIS IS BEER.

Budweiser



A RESPONSIBILITY



HEIGHT: 213 WEIGHT:

COLLEGE: WASHINGTON BIRTHDATE: MAY 6, 1981

BIRTHPLACE: **BOYNTON BEACH, FLORIDA HOW ACQUIRED: ROOKIE FREE AGENT 2004**

NFL EXPERIENCE: 1ST YEAR

RICH ALEXIS RUNNING BACK

GAMES PLAYED/STARTED: 2004 (ps), 2005 (2/0, 1/0)

NFL TOTALS: 2 games, 0 starts

POSTSEASON TOTALS: 1 game, 0 starts

TRANSACTIONS: Signed as a rookie free agent on 4/25/04 ... Waived on 9/5/04 ... Signed to practice squad 9/6/04.

PRO: Well-built running back who started 22 games in college, rushing for 2,371 yards and 28 touchdowns ... After starting 2005 season on practice squad was activated to 53-man roster in Week 12 ... Played in two games on special teams ... Spent the entire 2004 season on the Jaguars practice squad after being waived in final cuts ... Will look to add depth in the backfield and on special teams in 2006 ... One of three players to play at Washington on the Jaguars roster

2005: Activated to the 53-man roster in Week 12 after spending first part of the season on the practice squad ... Played in two games ... Saw action on special at Cleveland and against Indianapolis ... Returned one kickoff for 31 yards against the Colts but left the game with a quadriceps injury ... Inactive for final three games ... Returned one kickoff for 11 yards in playoff game at New England ...

2004: Signed by the Jaguars as an undrafted rookie in 2004 ... Waived in final cuts at training camp and resigned to the practice squad ... Spent the entire season on the Jaguars practice squad ... Rushed for 55 yards on 31 carries with one touchdown in four games during the preseason.

COLLEGE: Started the first seven games of senior season, leading team with 566 rushing yards and four touchdowns ... Added 163 yards on 15 receptions ... As a junior played in 11 games, starting eight

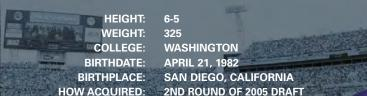
CAT FACT

> One of three players on the Jaguars roster who played together at Washington. The others are wide receiver Reggie Williams and offensive tackle Khalif Barnes

contests, leading the team with 688 yards and 10 touchdowns ... Added 266 receiving yards ... Played in every game as a sophomore, starting three and finishing with 391 yards and five touchdowns ... Tallied 109 receiving yards ... Played in every game as a freshman, starting four, leading the team with 738 yards and nine touchdowns with 38 yards receiving ... Majored in film study.

PERSONAL: Single ... Lives in Coral Springs, Fla. ... Played one season at Pope John Paul II High in Coral Springs, Fla. ... Rushed for 700 yards and 13 touchdowns as a senior ... Full name: Richard Alexis.

NFL STATISTICS: Kickoffs: 1 for 31 yards vs. IND on 12/11/04



2ND YEAR

69 KHALIF BARNES OFFENSIVE TACKLE

GAMES PLAYED/STARTED: 2005 (13/12, 1/1)

NFL TOTALS: 13 games, 12 starts

NFL EXPERIENCE:

POSTSEASON TOTALS: 1 game, 1 start

TRANSACTIONS: Originally drafted in the second round (52nd overall) of the 2005 draft.

PRO: Massive offensive tackle who started the final 12 games of the 2005 season as a rookie ... Is one of just 15 players in Jaguars history, including six offensive linemen, to start 12 or more games as a rookie ... Originally drafted in the second round of the 2005 NFL draft ...

2005: Started 12 of 13 games at left tackle as a rookie ... Also started the postseason contest at New England ... Did not allow a sack in his first 11 starts ... Was the only rookie in 2005 to start more than two games ... Played the entire second half of the playoff game with a broken leg ... Tied with Tony Boselli (1995) for the fifth-most starts for a rookie offensive lineman in team history with 12. OT Brian DeMarco (1995), Brad Meester (2000) and Maurice Williams (2001) started 16 games each and Vince Manuwai (2003) started 14 games ... Selected by the Jaguars in the second round of the NFL draft, the 52nd overall selection and the fourth offensive tackle drafted behind Jamaal Brown, Alex Barron and Michael Roos.

COLLEGE: Team captain was a preseason All-America and All-Pac 10 Conference selection as a senior ... Ended a streak of 42 consecutive starts after fracturing his right wrist as a senior at Washington ... Started at both right and left tackle after moving from defensive tackle as a redshirt freshman ... Only allowed three sacks in final two seasons ... Anchored offensive line from the left tackle position the first five games before fracturing wrist ... Offense averaged 170.2 rushing yards per game prior to his injury and finished aver-

aging just 78.5 yards per outing ... Registered 42 knockdown blocks, including eight touchdown-resulting blocks while appearing in 355 plays ... All-Pac 10 Conference honorable mention as a junior ... Started every game at left tackle ...

CAT FACT

> Khalif was inserted into the Jaguars starting lineup in Week Five vs. Cincinnati and the Jaguars finished with a 10-2 record with him starting

Recognized for Apple Cup performance vs. Washington State with the co-offensive player of the game award ... Awarded the "Big Hit" of the Week following the Stanford game ... Registered 86 knockdowns with nine touchdown-resulting blocks and helped the offense average 389.2 yards per game ... Graduated with a degree in criminal justice.

PERSONAL: Single ... Lives in Spring Valley, Calif. ... Attended Mount Miguel (Spring Valley, Calif.) High ... Recorded 120 total tackles and nine sacks at DL as a senior ... Member of the San Diego Union-Tribune's All-Academic first-team ... Named All-League and All-CIF in 1998 and 1999 ... Voted the conference's Defensive MVP ... Also lettered in basketball ... Supports and attends team sponsored events ... Joined teammates by making a contribution towardThanksgiving and holiday outreach events ... Full name: Khalif Ehmad Barnes.



COLLEGE: PENN STATE

BIRTHDATE: JANUARY 14, 1972

BIRTHPLACE: NEW CUMBERLAND, PENNSYLVANIA

HOW ACQUIRED: UFA 1999 (N.Y. JETS)

NFL EXPERIENCE: 12TH YEAR



GAMES PLAYED/STARTED: 1995 (15/11), 1996 (16/16), 1997 (16/16), 1998 (16/16, 2/2), 1999 (13/12, 2/1), 2000 (16/15), 2001 (16/16), 2002 (16/16), 2003 (16/15), 2004 (11/8), 2005 (16/14, 1/1)

NFL TOTALS: 167 games, 155 starts
JAGUARS TOTALS: 104 games, 96 starts
POSTSEASON TOTALS: 5 games, 4 starts
TRANSACTIONS: Originally drafted by the

TRANSACTIONS: Originally drafted by the Jets in the first round (ninth overall) of the 1995 draft ... Signed as an unrestricted free agent (transition player) on 2/16/99.

PRO: Big, strong tight end with good quickness and excellent blocking ability ... From 1999 to 2003, had 204 receptions to rank fifth among NFL tight ends in that time ... The Jaguars' fourth-leading alltime receiver behind Jimmy Smith, Keenan McCardell and Fred Taylor ... Had his 52-game starting streak snapped in 2003, but passed the 3,000-yard receiving mark (3,154) for his career ... First alternate to the Pro Bowl in 2001 ... Former first-round draft choice of New York Jets has realized his potential with the Jaguars ... Every-down player who has missed only nine games in 11 NFL seasons, seeing action in 166 contests with 154 starts ... Has helped Jaguars rush for 13,694 yards over the last seven seasons, including four years with more than 2,000 yards ... Has career totals of 329 receptions for 3,412 yards (10.4-yard average) and 23 touchdowns ... Has two-thirds of those numbers (236 catches for 2,463 yards) in seven seasons with Jacksonville (compared to 93 catches for 949 yards in four years with New York Jets) ... First-round draft choice of Jets in 1995, was the ninth player chosen overall and the first of 12 tight ends picked that year ... Joined Jaguars as an unrestricted free agent (transition player) from the New York Jets in 1999 ...

2005: Ranked sixth on the team with 18 receptions for 157 yards and one touchdown ... Played in all 16 games for the

eighth time in his career and for the fifth time in the last six seasons ... Started 14 games and now has 155 career starts and 96 starts with the Jaguars ... Scored only touchdown of the season at Tennessee on Nov. 20 while recording three receptions for 43 yards ... Made his 150th career start at Arizona on Nov. 27 ... Caught a season-high five passes for 43 yards against Indianapolis on Dec. 11 ...

CAT FACTS

- > Kyle is a Civil War buff who often visits the Gettysburg battlefield and has also visited the Antietam and Manassas Battlefields
- Kyle earned his pilot's license in 2004

2004: Tied for seventh on the team with 14 receptions for 103 yards and one touchdown ... Missed first five games after a finger injury in preseason which required surgery ... Started eight of the 11 games played including his 150th career game in the season finale at Oakland on Jan. 2 ... Caught a season-high three passes against Kansas City on Oct. 17 and against Detroit on Nov. 14 ... Scored on a 21-yard strike from Byron Leftwich in the franchise's firstever win at Indianapolis on Oct. 24 ...

2003: Ranked fifth on the team with 29 receptions for 281 yards and one TD ... Played in all 16 games for the fourth straight season (seventh time in career),



missing only one start ... Played in 125th NFL game Sept. 14 vs. Buffalo and tied for team lead with 5 catches for 42 yards (26 long) ... Did not start vs. Tennessee Oct. 26, snapping streak of 52 consecutive starts, but played as primary TE. Caught three passes for 31 yards (14 long) ... Started Nov. 9 vs. Indianapolis and caught two passes for 25 yards (21 long) ... Moved into third place on team's all-time receiving list with 193 catches, passing Pete Mitchell ... Made 70th start at TE as a Jaguar Nov. 30 vs. Tampa and caught three passes for 32 yards, including 10-yard TD pass from Byron Leftwich for team's first score and his first TD of the season ...

2002: Started all 16 games for fifth time in career and second time as a Jaguar ... Ranked fourth on team with 43 receptions for 461 yards (10.7-yard average, 42t long) and four touchdowns, all three totals being second most of his eight-year career ... One of six players on offense to start every game ... ScoredTDs in four games: 10/6 vs. Philadelphia, 11/17 at Houston, 12/1 vs. Pittsburgh and 12/8 vs. Cleveland ... Scored on a 42-yard TD on Dec. 1 vs. Pittsburgh for longest reception of career (previous: 36 on 10/29/00 at Dallas) ...

2001: Started all 16 games for first time as a Jaguar ... Finished third on team with 36 receptions for 386 yards (10.7 average, 20t long) and two touchdowns ... Receptions and yards were both second-highest totals of his career at the time ... One of seven players on offense to start every game ... Scored touchdowns on Oct. 18 vs. Buffalo and Nov. 4 at Tennessee ... Did not have any catches for first time as a Jaguar on Sept. 23 vs. Tennessee and Nov. 11 vs. Cincinnati ... Had 21 catches in season's final seven games ... Had season-high five receptions for 51 yards on Dec. 30 vs. Kansas City ...

2000: Had most-productive season of career, with 64 receptions for 729 yards, doubling his previous career highs in both categories ... Also had one two-point conversion for second straight year Reception total ranked sixth among NFL tight ends, behind Kansas City's Tony Gonzalez (93), San Diego's Freddie Jones (71), Tennessee's Frank Wycheck (70), Philadelphia's Frank Lewis (69) and Baltimore's Shannon Sharpe (67) ... Yardage total ranked fifth behind only Gonzalez (1,203), Sharpe (810), Jones (766) and Lewis (735) ... Also broke Jaguars' record for catches and yards by a tight end set by Pete Mitchell in 1996 (52 for 575 yards) ... Was 18th among AFC receivers,

highest ranking ever for a Jaguars tight end ... Averaged 11.4 yards per catch and scored three touchdowns ... Named to USA Today's All-Joe team, which recognizes players who are overlooked or ignored, the hard-working "guys named Joe" ... Tied his career high with five receptions twice in season's first six games, then broke out with back-to-back games of eight catches for 111 yards (Oct. 22 vs. Washington) and 10 catches for 138 yards and one TD (Oct. 29 at Dallas). Became team's only tight end ever with successive 100-yard games ...

1999: Third on team with 32 receptions for 346 yards (10.8-yard average) and one touchdown in first season in Jacksonville ... Also scored on a two-point conversion ... Started 12 of 13 games played, missing three with a knee injury ... Received a game ball along with the offensive line and fellow TE Damon Jones Sept. 19 at Carolina when team rushed for 214 yards ... Had seasonhigh five receptions in first game vs. his former team Oct. 11 at N.Y. Jets to lead the Jaguars in receiving for the first time. Received another offensive game ball ... Scored his first TD as a Jaguar on a pass from Jay Fiedler Oct. 17 vs. Cleveland. Added a two-point conversion reception from Fiedler for the second one of his career ... Gained then-career-high 65 yards on four receptions on Nov. 28 at Baltimore before leaving the game in the third quarter with a sprained MCL in his left knee ... Missed the next three games, his first since 1995 season and ending his team-best streak of 60 consecutive starts (49 with Jets and 11 with Jaguars) ... Returned for the final two games of regular season and had three catches in each game ... Played but did not start in a three-wide receiver set in Jan. 15 Divisional Playoff game vs. Miami and had no receptions ... Started in two-TE set in AFC Championship game vs. Tennessee and had postseason-best five catches for 44 yards, including the first playoff TD of his career ... As Jets' transition player, signed offer sheet with Jaguars on Feb. 16 ...

1998: Finished his fourth and final season in New York with 30 receptions for 315 yards (10.5 average) and five touchdowns, all career highs with the team ... Started all 16 games for third straight year ... Had the first multiple-TD game of his career Oct. 19 at New England, catching two scoring passes from Vinny Testaverde. Tied his career high with five catches in that game ... Had a clutch 20-yard TD catch Nov. 1 at Kansas City to tie the game 17-17 in the fourth quarter ... Caught one pass for 17 yards against Jacksonville in Jan. 10



Divisional Playoffs ... Finished the playoffs with three receptions for 28 yards ...

1997: Started all 16 games for the second straight year, catching 22 passes for 238 yards (10.8 average) and two touchdowns ...

1996: Started all 16 games for the first time, one of only eight Jets to do so ... Caught 15 passes for 144 yards (9.6 average) and one TD ... Scored his lone TD of the season on an 11-yard catch in the season finale vs. Miami ...

1995: Played in 15 games, making 11 starts, and tied for fifth on the team in receptions and receiving yardage with 26 catches for 252 yards and two TDs ... Made his first NFL start in the season opener at Miami and caught three passes for 39 yards ... Had his best game of the season on Sept. 17 vs. Jacksonville with five receptions for 48 yards and scored on a 20-yard TD pass from Boomer Esiason ... Missed a game for the first time in his career Dec. 17 at Houston because of an ankle injury suffered the previous week ... Selected in the first round of the draft, the ninth player taken overall and the first tight end.

COLLEGE: A two-time All-Big Ten selection and consensus All-America choice as a senior in 1994... Helped lead his team to an undefeated season, a Big Ten championship and school's first-ever Rose Bowl victory as a senior ... Ranked seventh on school's all-time reception

list and third in receiving yards by a tight end with 76 catches for 940 yards and nine touchdowns ... Graduated in 1995 with a degree in exercise and sports science.

PERSONAL: Married (Kristi) with son, Kellen ... Lives in Jacksonville ... One of the most highly sought-after prep players at Cedar Cliff High in Camp Hill, Pa. ... Parade magazine, USA Today All-America and Gatorade Player of the Year in Pennsylvania as a senior ... Awarded the Bobby Dodd Award as the nation's top offensive lineman by the Touchdown Club of Atlanta ... Also lettered in basketball and baseball ... Hosted Kyle Brady 3-Star Football Camp at the Police Athletic League in 2002 ... Participated with teammate Donovin Darius in the Jaguars Foundation's Straight Talk program: "Teens & Sex: The Real Truth 2002," a teen-oriented one-hour live community forum addressing the consequences of teen sex ... Active with the Fellowship of Christian Athletes ministry ... NFL Extra Effort Award recipient in December 2000 for his community involvement ... Frequently attends youth fellowship programs at area high schools ... Jaguars 2002 NFL Man of the Year ... Donated \$6,300 following 2002 season to the Kids Kare program at Wolfson Children's Hospital to help fund the purchase of a new ambulance ... Hosted annual Gridiron Masguerade benefiting Boys & Girls Club of NE Florida ... Full name: Kyle James Brady.

KYLE BRADY'S NFL STATISTICS

REGULAR SEASON										
RECEIVING	GP/GS	NO	YDS	AVG	LG	TD				
1995 New York Jets	15/11	26	252	9.7	29	2				
1996 New York Jets	16/16	15	144	9.6	25	1				
1997 New York Jets	16/16	22	238	10.8	24	2				
1998 New York Jets	16/16	30	315	10.5	35	5				
1999 Jacksonville	13/12	32	346	10.8	30	1				
2000 Jacksonville	16/15	64	729	11.4	36	3				
2001 Jacksonville	16/16	36	386	10.7	20t	2				
2002 Jacksonville	16/16	43	461	10.7	42t	4				
2003 Jacksonville	16/15	29	281	9.7	26	1				
2004 Jacksonville	11/ 8	14	103	7.4	21	1				
2005 Jacksonville	16/14	18	157	8.7	33	1				
NFL totals: 11 years	167/155	329	3,412	10.4	42t	23				
Jaguars totals: 7 yrs	104/96	236	2,463	10.4	42t	13				

		rusis	EAJUIT				
RECEIVING	GP/GS	NO	YDS	AVG	LG	TD	
1998 New York Jets	2/ 2	3	28	9.3	17	0	
1999 Jacksonville	2/ 1	5	44	8.8	17	1	
2005 Jacksonville	1/ 1	1	1	1.0	1	0	
NFL total: 11 years	5/ 4	9	73	8.1	17	1	

DOCTCEACON



ADDITIONAL STATISTICS: Kickoff returns: 2 for 25 yards in 1995, 2 for 26 yards in 1996, 1 for 0 yards in 1997, 1 for 20 yards in 1998, 1 for 15 yards in 2004, 1 for 24 yards in 2005; Special teams tackles: 4 in 1995, 1 in 2001

Two-point conversions: 1 in 1996, 1 in 1999, 1 in 2000									
KY	LE BRADY'S GAI	ИЕ-ВҮ-	-GAME I	RECEIV	ING AS A	A JAGU	JAR		
1000 5	ECEIVING.	NO	VDC	AVC	10	TD			
9/12	vs. SAN FRANCISCO	NO 2	YDS 13	AVG 6.5	LG 9	TD 0			
9/19	at Carolina	3	22	7.3	9	0			
9/26	vs. TENNESSEE	2	12	6.0	9	0			
10/ 3	at Pittsburgh	2	20	10.0	13	0			
10/11	at NEW YORK JETS	5	42	8.4	10	Ö			
10/17	vs. CLEVELAND	2	21	10.5	13	1			
10/31	at Cincinnati	2	29	14.5	25	0			
11/ 7	at Atlanta	1	11	11.0	11	0			
11/14	vs. BALTIMORE	2	17	8.5	12	0			
11/21	vs. NEW ORLEANS	1	30	30.0	30	0			
11/28	at Baltimore	4	65	16.3	24	0			
12/ 2	vs. PITTSBURGH		ve (knee)						
12/13	vs. DENVER		ve (knee)						
12/19	at Cleveland		ve (knee)	40.7	4.4	0			
12/26	at Tennessee	3 3	32 32	10.7	14 12	0 0			
1/ 2 Totals	vs. CINCINNATI	3	346	10.7 10.8	30	1			
1/15	vs. MIAMI	0	0	0.0	0	0			
1/23	vs. TENNESSEE	5	44	8.8	17	1			
	eason totals	5	44	8.8	17	1			
2000	RECEIVING	NO	YDS	AVG	LG	TD			
9/ 3	at Cleveland	5	85	17.0	27	0			
9/10	at Baltimore	2	12	6.0	8	0			
9/17	vs. CINCINNATI	4	27	6.8	9	0			
9/25	at Indianapolis	2	12	6.0	7	0			
10/ 1	vs. PITTSBURGH	3	37	12.3	19	0			
10/ 8	vs. BALTIMORE	5	45	9.0	11	0			
10/16	at Tennessee	2	11	5.5	6	0			
10/22	vs. WASHINGTON	8	111	13.9	30	0			
10/29	at Dallas	10	138	13.8	36	1			
11/12	vs. SEATTLE	2	30	15.0	19	0			
11/19	at Pittsburgh	5	62	12.4	30	0			
11/26	vs. TENNESSEE	3	28	9.3	11	0			
12/ 3 12/10	vs. CLEVELAND vs. ARIZONA	3 2	41 21	13.7 10.5	22 13	0 1			
12/10	at Cincinnati	4	38	9.5	13	0			
12/17	at N.Y. Giants	4	31	7.8	10	1			
Totals	at 14.1. Clarits	64	729	11.4	36	3			
2001	RECEIVING	NO	YDS	AVG	LG	TD			
9/ 9	vs. PITTSBURGH	3	39	13.0	19	0			
9/23	vs. TENNESSEE	0	0	0.0	Ő	0			
9/30	vs. CLEVELAND	1	14	14.0	14	Ö			
10/ 7	at Seattle	1	8	8.0	8	Õ			
10/18	vs. BUFFALO	3	36	12.0	20t	1			
10/28	at Baltimore	3	29	9.7	11	0			
11/ 4	at Tennessee	2	15	7.5	12	1			
11/11	vs. CINCINNATI	0	0	0.0	0	0			
11/18	at Pittsburgh	2	17	8.5	10	0			
11/25	vs. BALTIMORE	3	45	15.0	17	0			
12/ 3	vs. GREEN BAY	4	36	9.0	12	0	300		
12/ 0	at Cincinnati	2	1/	7.0	11	0			

12/ 9 at Cincinnati

12/16 at Cleveland

2

14

7.0

14.7

11

20

12/23 at Minnesota	3	29	9.7	17	0	
12/30 vs. KANSAS CITY	5	51	10.2	17	0	
_1/ 6 at Chicago	1	9	9.0	9	0	
Totals	36	386	10.7	20t	2	
2002 RECEIVING	NO	YDS	AVG	LG	TD	
9/ 8 vs. INDIANAPOLIS	1	1	1.0	1	0	
9/15 at Kansas City	5	60	12.0	14	0	
9/29 vs. NEW YORK JETS	1	19	19.9	19	0	
10/ 6 vs. PHILADELPHIA	2	34	17.0	32	1	
10/ 13 at Tennessee	0	0	0.0	0	0	
10/20 at Baltimore	4	37	9.3	15	0	
10/27 vs. HOUSTON	2	31	15.5	23	0	
11/ 3 at N.Y. Giants	3	20	6.7	8	0	
11/10 vs. WASHINGTON	3	24	8.0	9	0	
11/17 at at Houston	3	23	7.7	14	1	
11/24 at Dallas	5	40	8.0	12	0	
12/ 1 vs. PITTSBURGH	3	54	18.0	42t	1	
12/ 8 vs. CLEVELAND	3	16	5.3	8	1	
12/15 at Cincinnati	1	23	23.0	23	0	
12/22 vs. TENNESSEE	5	55	11.0	15	0	
12/29 at Indianapolis	2	24	12.0	14	0	
Totals	43	461	10.7	42t	4	
2003 RECEIVING	NO	YDS	AVG	LG	TD	
9/ 7 at Carolina	1	11	11.0	11	0	
9/14 vs. BUFFALO	5	42	8.4	26	0	
9/21 at Indianapolis	2	18	9.0	17	0	
9/28 at Houston	0	0	0.0	0	0	
10/ 5 vs. SAN DIEGO	1	12	12.0	12	0	
10/12 vs. MIAMI	3	37	12.3	19	0	
10/26 vs. TENNESSEE	3	31	10.3	14	0	
11/ 2 at Baltimore	1	11	11.0	11	0	
11/ 9 vs. INDIANAPOLIS	2	25	12.5	21	0	
11/16 at TENNESSEE	3	35	11.7	12	0	
11/23 at New York Jets	0	0	0.0	0	0	
11/30 vs. TAMPA BAY	3	32	10.7	16	1	
12/ 7 vs. HOUSTON	1	4	4.0	4	0	
12/14 at New England	2	8	4.0	6	0	
12/21 vs. NEW ORLEANS	1	4	4.0	4	0	
12/28 at Atlanta Totals	29	11 281	11.0 9.7	11 26	0 1	
101010	20	20.	0.7	20	•	
2004 RECEIVING	NO	YDS	AVG	LG	TD	
9/12 at Buffalo		nactive (fing				
9/19 vs. DENVER 9/26 at Tennessee		nactive (fing				
9/26 at Tennessee 10/ 3 vs. INDIANAPOLIS		nactive (fing				
10/10 at San Diego		nactive (fing nactive (fing				
10/10 at Sair Diego 10/17 vs. KANSAS CITY	3 "	18	6.0	10	0	
10/24 at Indianapolis	2	25	12.5	21	1	
10/31 at Houston	0	0	0.0	0	Ö	
11/14 vs. DETROIT	3	27	9.0	15	Ö	
11/21 vs. TENNESSEE	1	12	12.0	12	0	
11/28 at Minnesota	1	4	4.0	4	0	
12/ 5 vs. PITTSBURGH	0	0	0.0	0	0	
12/12 vs. CHICAGO	1	2	2.0	2	0	
12/19 at Green Bay	1	3 4	3.0	3	0	
12/26 vs. HOUSTON 1/ 2 at Oakland	1	8	4.0 8.0	4 8	0 0	
Totals	14	103	7.4	21	1	
	-11-				-	



2005 F	RECEIVING	NO	YDS	AVG	LG	TD	
9/11	vs. SEATTLE	0	0	0.0	0	0	
9/18	at Indianapolis	1	12	12.0	12	0	
9/25	at New York Jets	0	0	0.0	0	0	
10/ 2	vs. DENVER	0	0	0.0	0	0	
10/9	vs. CINCINNATI	1	7	7.0	7	0	
10/16	at Pittsburgh	3	15	5.0	8	0	
10/30	at St. Louis	1	4	4.0	4	0	
11/6	vs. HOUSTON	0	0	0.0	0	0	
11/13	vs. BALTIMORE	0	0	0.0	0	0	
11/20	at Tennessee	3	43	14.3	33	1	
11/27	at Arizona	1	1	1.0	1	0	
12/ 4	at Cleveland	1	17	17.0	17	0	
12/11	vs. INDIANAPOLIS	5	43	8.6	16	0	
12/18	vs. SAN FRANCISCO	1	5	5.0	5	0	
12/24	at Houston	0	0	0.0	0	0	
1/2	at Oakland	1	10	10.0	10	0	
Totals		18	157	8.7	33	1	
1/7	at New England	1	1	1.0	1	0	

KYLE BRADY'S 100-YARD GAMES

DATE	OPPONENT	NO	YDS	AVG	LG	TD	
10/22/00	vs. Washington	8	111	13.9	30	0	
10/29/00	at Dallas	10	138	13.8	36	1	

KYLE BRADY'S SINGLE-GAME CAREER HIGHS

REGULAR SEASON

Receptions: 10 (10/29/00 at Dallas)

Yards receiving: 138 (10/29/00 at Dallas)

Longest reception: 42t (12/1/02 from Mark Brunell vs. Pittsburgh)

Touchdown receptions: 2 (10/19/98 at New England) Longest touchdown reception: 42 (12/1/02 vs. Pittsburgh)

POSTSEASON

Receptions: 5 (1/23/00 vs. Tennessee) **Yards receiving:** 44 (1/23/00 vs. Tennessee)

Longest reception: 17 (1/10/99 vs. Jacksonville and 1/23/00 vs. Tennessee)

JAGUARS ALL-TIME SCORING

Placekicker Josh Scobee has scored 200 points in his two seasons with the Jaguars, ranking fifth in Jaguars history in total points. His 107 points in 2005 also ranked fifthmost in team history. Here is a list of the Jaguars all-time leading scorers:


POINTS	PLAYER
764	PK Mike Hollis (1995-2001), 175 FG, 239 PAT
418	WR Jimmy Smith (1995-2005), 69 TD, 2 2-PT
352	RB Fred Taylor (1998-2005), 58 TD, 2 2-PT
228	RB James Stewart (1995-99), 38 TD
200	PK Josh Scobee (2004-05), 47 FG, 59 PAT
190	WR Keenan McCardell (1996-2001), 30 TD, 5 2-PT
120	RB Stacey Mack (1999-2002), 20 TD
90	QB Mark Brunell (1995-2003), 14 TD, 3 2-PT
90	PK Seth Marler (2003), 20 FG, 30 PAT
82	TE Kyle Brady (1999-2005), 13 TD, 2 2-PT
72	RB Natrone Means (1996-97), 12 TD

HEIGHT: WEIGHT: 318

COLLEGE: SOUTHEAST MISSOURI STATE

BIRTHDATE: SEPTEMBER 2, 1982 **BIRTHPLACE:** ST. LOUIS, MISSOURI **HOW ACQUIRED: ROOKIE FREE AGENT 2005**

NFL EXPERIENCE: 2ND YEAR



DAN CONNOLLY **GUARD**

GAMES PLAYED/STARTED: 2005 (4/0) NFL TOTALS: 4 games, 0 starts

POSTSEASON TOTALS: 1 game, 0 starts

TRANSACTIONS: Signed as an undrafted rookie free agent on 4/24/05.

PRO: Young offensive lineman who made the active roster after signing as an undrafted rookie in 2005 ... Joined Derrick Wimbush as the only two undrafted rookies to make the opening day roster in 2005 ... Is one of just 15 players in Jaguars history to make opening day roster as an undrafted rookie ... Played in four games mainly on special teams ... Started all four years at Southeast Missouri State at offensive tackle but moved to guard with the Jaguars ...

2005: Played in four games as a rookie seeing action on special teams ... First career NFL action came on Dec. 11 against Indianapolis ... Was active for final four games of the regular season and for the postseason contest at New England on Jan. 7.

COLLEGE: Four-year starting offensive tackle who was All-Conference four consecutive seasons ... Finished career with 46 consecutive starts ... Started at offensive tackle in all 11 games as a senior ... Earned first-team All-Conference ... Started at offensive tackle all season as a junior

and earned second-team All-Conference after allowing only one sack ... As a sophomore started at offensive tackle all sea-Earned second-team Conference after not allowing any sacks ... Majored in sports management.

CAT FACT

> Dan was one of only two undrafted rookies to make the Jaguars opening day roster along with Derrick Wimbush

PERSONAL: Single ... Lives in St. Louis ... Three-time All-District and All-Conference at Marquette High in St. Louis ... First member of the 1,000-pound weight lifting club ... Actively supports teammates community efforts ... Frequent visitor of Clara White Mission and Wolfson Childrens' Hospital ... Full name: Daniel Paul Connolly.

2005 TURNOVER TABLE									
TEAM	FUMBLES	INTERCEPTIONS	TOTAL	DIFFERENCE					
Jaguars	9	19	28	+11					
Jaguars Opponents	11	6	17	-11					



HEIGHT: 6-1
WEIGHT: 241
COLLEGE: NEVADA-RENO
BIRTHDATE: SEPTEMBER 25, 1981
BIRTHPLACE: SAN DIEGO, CALIFOR

BIRTHPLACE: SAN DIEGO, CALIFORNIA HOW ACQUIRED: 3RD ROUND OF 2004 DRAFT

NFL EXPERIENCE: 3RD YEAR



GAMES PLAYED/STARTED: 2004 (IR), 2005 (IR) NFL TOTALS: 0 games, 0 starts

TRANSACTIONS: Originally drafted in the third round (86th overall selection) of the 2004 draft.

PRO: A true hybrid who can play both linebacker and defensive end ... Could be a defensive pass rush specialist for the Jaguars after showing great rush ability off the edge in college, collecting 29.5 sacks and 44 tackles for loss in four seasons ... Spent first two seasons on injured reserve ... First Jacksonville player ever drafted from Nevada-Reno ...

2005: Missed second consecutive season after being placed on injured reserve on Sept. 4 with a knee injury ... Played in all four preseason games for first NFL action and recorded five tackles (four solo) ...

2004: Went to training camp with Jacksonville after being drafted with the 86th overall selection of the draft ... Suffered a knee injury (torn ACL) in camp and went on injured reserve August 30 and missed the entire season.

COLLEGE: Started every game (42) for the Wolfpack ... Twice named the team's Outstanding Defensive Player ... Totaled 311 tackles (183 solos) with 29.5 sacks for minus 186 yards, 44 stops for losses of 213 yards, 10 quarterback pressures, five fumble recoveries, eight forced fumbles, seven pass deflections and two blocked kicks ... Only Matt Clafton (388, 1988-91) and DeShon Myles (528, 1994-97) made more tackles at Nevada ... All-Western Athletic Conference first-team and Defensive Player of the Year by The NFL Draft Report as a senior ... Recipient of the Golden Helmet Award, given to the team's MVP ... Lined up at strongside defensive end, recording a career-high 97 tackles (54 solos) with 11.5 sacks for minus 70 yards,

17 stops for losses of 80 yards and three quarterback pressures ... Had one fumble recovery and four forced fumbles ... Deflected two passes and blocked a pair of

CAT FACT

> Gained national attention when George Lopez wore Jorge's Jaguars jersey on "The George Lopez Show" in 2005

kicks ... Served as team co-captain for the third-straight year ... Named the team's Outstanding Defensive Player as a junior ... Served as squad co-captain ... Started the final 11 games at strong-side defensive end ... Recorded 54 tackles (31 solos) with nine sacks and 14 stops for losses ... Recovered a fumble and caused two others ... Also deflected a pass ... Majored in human development and family counseling.

PERSONAL: Single ... Lives in San Diego, Calif. ... Attended Murrieta (Calif.) High ... Lettered twice in football and basketball ... Earned All-League honors and All-County honorable mention in basketball and second-team All-League, team MVP, and team Defensive Player of the Year in football ... In 1998, both football and basketball teams won league championships and the basketball team repeated the feat in 1999 ... Full name: Jorge Cordova (pronounced HOR-hay).



COLLEGE: SOUTH CAROLINA BIRTHDATE: APRIL 11, 1975

BIRTHPLACE: MIAMI, FLORIDA

HOW ACQUIRED: VETERAN FREE AGENT 2005

NFL EXPERIENCE: 10TH YEAR



21 TERRY COUSIN CORNERBACK

GAMES PLAYED/STARTED: 1997 (6/0), 1998 (16/12), 1999 (16/9), 2000 (15/0), 2001 (16/2, 1/0), 2002 (16/16), 2003 (13/13, 4/1), 2004 (16/5), 2005 (16/5, 1/1)

NFL TOTALS: 130 games, 62 starts

JAGUARS TOTALS: 16 games, 5 starts

POSTSEASON TOTALS: 6 games, 2 starts

TRANSACTIONS: Originally signed by Chicago as a rookie free agent 4/25/97 ... Waived by Chicago 8/27/00 ... Signed by Atlanta off waivers 8/28/00 ... Signed by Miami as an unrestricted free agent 3/15/01 ... Signed by Carolina as an unrestricted free agent 3/19/02 ... Signed by Giants as a free agent 3/18/04 ... Waived by Giants 2/22/05 ... Signed as a veteran free agent 3/8/05.

PRO: Veteran corner who brings needed experience to the Jaguars secondary ... Won the nickel job in 2005 and played in all 16 games with five starts ... Has started 62 of 130 games in career ... Played in Super Bowl XXXVIII as a member of the Carolina Panthers ... Has played with Chicago, Atlanta, Miami, Carolina, and New York Giants before signing with Jacksonville on March 8, 2005 ...

2005: Played in all 16 games for the sixth time in nine seasons in first year with Jaguars ... Ranked second on the team with a career-high four interceptions and 18 return yards ... Finished tied for 10th with 56 tackles (31 solo), seven passes defensed and one half sack ... Recorded

first interception of the season offTommy Maddox on Oct. 16 at Pittsburgh ...

CAT FACT

Recipient of the 2005 Jaguars/Blue Cross Blue Shield of Florida Community Champion Award along with fellow teammate Maurice Williams

Intercepted a season-high two passes against Baltimore on Nov. 13, his second career game with two interceptions (at New Orleans, 12/29/02) ... Intercepted a David Carr pass on Dec. 24 at Houston

HARD TO GET ON THE BOARD VS. THE JAGUARS

In 2005, the Jaguars defense allowed only 241 points in 16 games (15.1 avg.), which ranked tied for third in the NFL. The club only allowed four rushing touchdowns, the fewest in the NFL. Here are the top teams in the NFL in 2005:

2005 OFFENSIVE POINTS ALLOWED

	RK	TEAM	RUSH TD	PASS TD	FG	TOTAL
1	1.	Chicago Bears	9	10	21	195
2	2.	Carolina Panthers	9	15	23	238
	3.	Jacksonville Jaguars	4	22	20	241
		Indianapolis Colts	9	17	19	241
	5.	Pittsburgh Steelers	10	15	24	245



that led to a Jaguars touchdown ... Started five games when team opened in the nickel package and started the postseason contest on Jan. 7 at New England ...

2004: Played in all 16 games for the fifth time in eight seasons ... Only season with N.Y. Giants ... Finished with 39 tackles (32 solo), three passes defensed and one interception returned for six yards ... Started six games at free safety from Week 11-15 ...

2003: Started 13 regular season games at left cornerback and had 57 tackles and three quarterback pressures, five passes defensed and two sacks ... Played in all four postseason games with one start and recorded 22 tackles and three passes defensed ... Had seven tackles, two passes defensed and one special teams tackle in Super Bowl XXXVIII vs. New England ... Started as an extra defensive back and had eight tackles and defensed the in Championship Game at Philadelphia ... Left Philadelphia game on Nov. 30 after suffering a calf injury and missed next three games ... Tied season-high with eight tackles at Dallas on Nov. 23 ... Recorded second sack of the season (of Patrick Ramsey) against Washington on Nov. 16 ...

2002: Registered career-highs with 16 starts and 82 tackles and led the Panthers with a personal-best 19 passes defensed ... Tied career-high with two interceptions and had six special teams tackles ... Had season-high eight tackles at Green Bay on Sept. 29, at Atlanta on Oct. 20, and at Cleveland on Dec. 1 ... Earned first career NFC Defensive Player of the Week recognition for performance at New Orleans on Dec. 29 after producing two interceptions and a sack of Saints running back Deuce McAllister, adding a fumble recovery, five tackles, a season-high four passes defensed and one special teams tackle ...

2001: Played in 16 games with two starts for the Dolphins and registered 58 tackles, two sacks, one forced fumble and four passes defensed as the third cornerback for a unit that led the NFL in pass defense ... Posted 13 tackles and a fumble recovery on special teams ... Played in Miami's playoff game and had two tackles and a pass defensed ... Accounted for two tackles and a fumble recovery on special teams vs. New England on Oct. 7 ... Started in place of the injured Sam Madison vs. Denver on Dec. 2 and responded with seven tackles and a pass defensed ... At New England on Dec. 22, tackled Tom Brady for first NFL sack and forced a fumble on the play ... Notched two tackles vs. Atlanta on Dec. 30, including a sack of Michael Vick marking back-toback games with a sack ...

2000: Played 15 games for Atlanta, primarily on special teams and as a dime back ... Finished with six tackles on defense and four stops on special teams ...

1999: Played in 16 games with nine starts at right cornerback for Chicago ... Tied for second on the team with two interceptions and posted 52 tackles, a forced fumble, one fumble recovery and two passes defensed ... Also contributed seven tackles and a forced fumble on special teams ... Collected a season-high eight tackles at Oakland on Sept. 26 in first start of the season ... Had an interception at Minnesota on Oct. 10 and a forced fumble and fumble recovery on the same play vs. Philadelphia on Oct. 17 ... Matched season-high with seven tackles at Detroit on Nov. 25 ... Intercepted second pass of the year vs. Detroit on Dec. 19 ...

1998: Played in 16 games with 12 starts for the Bears ... Started the season at nickel back before becoming the starter at left cornerback after an injury to Tom Carter ... Ranked second on the team with 18 passes

COUSIN, WILLIAMS NAMED COMMUNITY CHAMPIONS

The Jaguars with Blue Cross Blue Shield of Florida (BCBSF) partner to present the BCB-SFL Community Champion Award to a Jaguars player, and deserving BCBSF (Blue Cross Blue Shield of Florida) employee who demonstrates exemplary community involvement. In 2005, Terry Cousin and Maurice Williams were named co-winners of the award. Here's the list of Jaguars' winners:

YEAR	PLAYERS	BCBS WINNERS
2005	CB Terry Cousin, OT Maurice Williams	Dick Girouex and Joe Guetter
2004	LS Joe Zelenka	Jill Gleason
2003	LB Akin Ayodele	Judy Ellis
2002	S Donovin Darius	Vena Patton
2001	DT Renaldo Wynn	Mainor Andrews
2000	CB Fernando Bryant	Susan D. Brandenburg



defensed and also registered 73 tackles, one interception, two fumble recoveries and a forced fumble ... Posted first NFL start vs. Detroit on Oct. 4 and collected four tackles and a pass defensed ... Had nine tackles, two passes defensed and the first forced fumble and first fumble recovery of NFL career at Arizona on Oct. 11 ... Blocked an extra point attempt by Jason Hanson at Detroit on Nov. 15 ... Recovered a fumble at Atlanta on Nov. 22 ... First career interception was off Brett Favre at Green Bay on Dec. 13 ...

1997: Played in six games and had three tackles and a pass defensed on defense and four special teams tackles ... Received first NFL action at Miami on Oct. 27.

COLLEGE: Four-year letterman at South Carolina ... Ended career with 203 tackles and five interceptions ... Recognized as the Gamecocks most outstanding defensive back following spring practice and most improved defensive player as a senior after registering a team-high 10

passes defensed along with 51 tackles and two interceptions ... Also averaged 18.4 yards on 14 kickoff returns for 258 yards ... Majored in retail.

PERSONAL: Married (Carmen) with daughters Zahria Sanoe and Zoe Milan ... Lives in Charlotte, N.C. ... A Habitat for Humanity supporter, Cousin has also worked on several fundraisers for the Cystic Fibrosis Association and has talked to students about the importance of hard work and education ... Served a coaching internship with West Charlotte High during the 2003 offseason and donated 10 tickets to student-athletes ... An All-County running back and named team's Most Valuable Offensive Player as a senior at Miami Beach High after rushing for 739 yards and 11 touchdowns ... Made several school visits in 2006 ... Supported Duval County initiative promoting bicycle helmet safety ... Regularly visited local military base ... Full name: Terry Sean Cousin.

TERRY COUSIN'S NFL STATISTICS

REGULAR SEASON											
TACKLES	GP/GS	TKL	SOLO	ASST	ST	SACKS	FF	FR			
1997 Chicago	6/ 0	3	2	1	4	0.0	0	0			
1998 Chicago	16/12	73	55	18	3	0.0	1	2			
1999 Chicago	16/ 9	52	39	13	7	0.0	1	1			
2000 Atlanta	15/ 0	6	4	2	4	0.0	0	0			
2001 Miami	16/ 2	58	48	10	13	2.0	1	1			
2002 Carolina	16/16	82	57	25	6	1.0	0	1			
2003 Carolina	13/13	57	40	17	0	2.0	0	0			
2004 N.Y. Giants	16/5	39	32	7	0	0.0	0	0			
2005 Jacksonville	16/ 5	56	31	25	2	0.5	0	0_			
NFL totals: 9 years	130/62	426	308	118	39	5.5	3	5			
INTERCEPTIONS	GP/GS	NO	YDS	AVG	LG	TD					
1998 Chicago	16/12	1	0	0.0	0	0					
1999 Chicago	16/9	2	1	0.5	1	0					
2002 Carolina	16/16	2	4	2.0	4	0					
2004 N.Y. Giants	16/5	1	6	6.0	6	0					
2005 Jacksonville	16/ 5	4	18	4.5	14	0					
NFL totals: 9 years	130/62	10	29	2.9	14	0					
POSTSEASON											
TACKLES	GP/GS	TKL	SOLO	ASST	ST	SACKS	FF	FR			
2001 Miami	1/0	2	2	0	0	0.0	0	0			
2003 Carolina	4/ 1	22	12	10	0	0.0	0	0			
2005 Jacksonville	1/ 1	1	0	1	0	0.0	0	0			
NFL totals: 9 years	6/ 2	25	14	11	0	0.0	0	0			





70 WALTER CURRY DEFENSIVE LINE

GAMES PLAYED/STARTED: 2005 (ps) NFL TOTALS: 0 games, 0 starts

TRANSACTIONS: Originally signed by Baltimore as an undrafted rookie on 4/29/05 ... Waived by Baltimore on 8/29/05 ... Signed to practice squad on 10/12/05.

PRO: Young defensive lineman who spent 10 weeks on the Jaguars practice squad in 2005 ... Was allocated by the Jaguars in spring of 2006 to the Rhein Fire of the NFL Europe league ... Started seven of the 10 games played at defensive tackle ... Recorded 21 tackles (17 solo), one sack, two passes defensed and one forced fumble ... Joined Elton Patterson and Carlos Joseph as the three Jaguars who played in NFL Europe ...

2005: Signed by Jacksonville to the practice squad on Oct. 12 after being waived by the Ravens on Aug. 29 ... Originally signed as an undrafted rookie free agent by Baltimore on Apr. 29 out of Albany State.

COLLEGE: Two-time All-Conference
Defensive Player of the Year in the
Southern Intercollegiate Athletic
Conference ... Led Albany State to
Conference Championship and NCAA

playoffs as a senior after recording 72 tackles, 11 sacks, two forced fumbles and one fumble recovery ... Earned the Pigskin Club of Washington D.C.'s Player of the Year Award ... Majored in health and fitness.

CAT FACT

Spent the spring of 2005 in NFL Europe playing with the Rhein Fire after being allocated by the Jaguars

PERSONAL: Single ... Lives in Daytona Beach, Fla. ... Attended Crescent City (Fla.) High ... Lettered in football and basketball ... Actively participates in Gatorade Junior Training Camps at local elementary schools ... Full name: Walter Morrell Curry Jr.

IMPORTANT DATES

	IIII OITIAITI BAILO
Saturday, July 29	Jaguars training camp practice begins
Saturday, Aug. 12	First preseason game, Jaguars at Dolphins
Tuesday, Aug. 29	Rosters cut to 75
Saturday, Sept. 2	Rosters cut to 53
Sunday, Sept. 10	Regular-season opener, Cowboys at Jaguars
Tuesday, Oct. 17	Trading deadline
Sunday, Dec. 31	Regular season ends, Jaguars at Chiefs
Sat./Sun. Jan. 6/7	Wild-Card Weekend
Sat./Sun. Jan. 13/14	Divisional Playoffs
Sunday, Jan. 21	AFC and NFC Conference Championships
Sunday, Feb. 4	Super Bowl XLI in Miami
Sunday, Feb. 10	AFC-NFC Pro Bowl in Honolulu



WEIGHT: 225

COLLEGE: SYRACUSE

BIRTHDATE: AUGUST 12, 1975
BIRTHPLACE: CAMDEN, NEW JERSEY

HOW ACQUIRED: 1ST ROUND OF 1998 DRAFT

NFL EXPERIENCE: 9TH YEAR



20 DONOVIN DARIUS SAFETY

GAMES PLAYED/STARTED: 1998 (14/14, 2/2), 1999 (16/16, 2/2), 2000 (16/16), 2001 (11/11), 2002 (14/14), 2003 (16/16), 2004 (16/16), 2005 (12/2)

NFL TOTALS: 105 games, 105 starts
POSTSEASON TOTALS: 4 games, 4 starts
TRANSACTIONS: Drafted in the first round (25th overall) of the 1998 draft.

PRO:Tough, physical safety led Jaguars' secondary in tackles each of his first seven NFL seasons before missing 14 games in 2005 with a torn ACL ... Jaguars all-time leading tackler with 798 tackles surpassing Kevin Hardy's previous team record of 789 ... Team's starting strong safety has the most starts of any defensive player in Jaquars history (105) ... First-round draft choice in 1998 is a hard-hitting strong safety who averages more than 100 tackles a year ... Highest-drafted defensive back in Jaguars history was voted second alternate to the Pro Bowl in 2001 and first alternate in 2002 ... Named to several All-Rookie teams in 1998 and selected second-team All-Pro by Football Digest in 1999 ... Durable player, who has missed only nine games in his first seven NFL seasons (missed only three plays in 2000 and five plays in 1999) ... Has started all 105 NFL games in which he has played ... Started the first 14 games of his career as a rookie in 1998, becoming the fifth Jaguars rookie to start on opening day ... Has career statistics of 798 tackles (506 solo), two sacks, seven forced fumbles and five fumble recoveries, as well as 14 interceptions for 185 yards and 13 special teams tackles ... Jaguars' leader among veterans with a 37 1/2-inch vertical jump

2005: Missed final 14 games of the season after suffering a torn ACL at Indianapolis in Week Two ... Placed on injured reserve on Sept. 21 ... Started

first two games and recorded eight tackles (six solo) and one pass defensed ... Ended a streak of 37 consecutive starts dating back to 2002 ...

2004: Ranked third on team with a career-high 125 tackles (78 solo) while starting all 16 games for fourth time in

CAT FACTS

- Highest drafted defensive back in Jaguars history has led team's secondary in tackles each of his first seven seasons and is the leading tackler in franchise history
- Has started all 105 games in which he has played, which is the most starts of any defensive player in Jaguars history
- Donovin has hosted a free football camp every summer for area kids in Jacksonville

career ... Led Jaguars' secondary in tackles for seventh consecutive season. Became the team's leading tackler in Jaguars history with 790 tackles, surpassing Kevin Hardy (789) ... Posted career-highs with five interceptions for 80 yards, four fumble recoveries and two forced fumbles ... In season opener at Buffalo on Sept. 12, recorded seven tackles, one forced fumble and two fumbles...



ble recoveries ... Eclipsed the 700-tackle plateau in a win against Kansas City on Oct. 17 ... Received defensive game ball on Oct. 24 at Indianapolis, tallying nine tackles and forcing and recovering a fumble ... Started 100th career game against Chicago on Dec. 12 and recorded four tackles and an interception ... Was ejected for illegal hit on Robert Ferguson in the Green Bay game on Dec. 19 ... Led team with 12 tackles and two interceptions in season-finale at Oakland on Jan. 2 ...

2003: Ranked third on team with 118 tackles (65 solo) while starting all 16 games for third time in career ... Played all 75 defensive snaps in 75th NFL game Sept. 28 at Houston, making a team-high 12 tackles (five solo) ... Made his first interception of the season and ninth of his career Nov. 9 vs. Indianapolis, moving ahead of Chris Hudson into second place in Jaguars history (however fumbled and lost ball on INT return) ... Started at SS in the season finale Dec. 28 at Atlanta and saw action on all 62 plays, making seven tackles (4 solo) and a pass defensed ...

2002: Named first alternate to the Pro Bowl ... Started 14 games at strong safety, missing two with a shoulder injury ... Finished third on team (tops among defensive backs) with 116 tackles (74 solo), as well as one sack, one interception, one forced fumble and one special teams tackle ... Added five passes defensed, one tackle for loss and four QB pressures ... Saw action on every play in 12 games and had 10 or more tackles in six games ... Underwent offseason shoulder surgery and missed most of preseason, but returned in time for season opener ...

2001: Missed five games but was named second alternate to the Pro Bowl ... Started all 11 games in which he played ... Ranked second on team with 99 tackles (74 solo), one interception, seven passes defensed, five tackles for loss, and two QB pressures ... Also partially blocked a punt and made two special teams tackles ... Marked his first season under 100 tack-

les, but averaged a career-high 9.0 stops per game ... Had 10 or more tackles in five games ... Made his seventh career interception in the Sept. 9 season opener vs. Pittsburgh, picking off Kordell Stewart and returning the ball 39 yards (career long and tied for the fourth longest in team history). Also made six tackles and partially blocked a punt to set up a touchdown to receive special teams game ball. Suffered a fractured left hip in the game (kept playing) and then missed the next five games, marking the longest inactive streak of his NFL career ...

2000: Started all 16 games at strong safety for the second straight season and led team's secondary and ranked second on the defense with 112 tackles (career-high 80 solo), one sack, five passes defensed, three tackles for loss, three QB pressures and one forced fumble ... Tied for team lead with two interceptions, returning them 26 yards (21 long) ... Also blocked a punt and partially blocked another ... Played every play in 15 of 16 games, missing just three plays all season ... Had eight or more tackles in seven games ... Led or shared team lead in tackles in three games ...

1999: Started all 16 games after switching to strong safety ... Led the defensive backs and finished second on the team with a career-high 115 tackles (68 solo), as well as 12 passes defensed and two QB pressures ... Also got his first interceptions in the regular season, nabbing four for 37 yards (9.3-yard average, 29 long) to finish second on the team ... Made four tackles on special teams ... Named second-team All-Pro by Football Digest ... Led or shared team lead in tackles in three games and had seven or more tackles in 11 games ... Made his first NFL interception off San Francisco's Steve Young in the fourth quarter of the Sept. 12 season opener ... Started both playoff games, recovering two fumbles in Jan. 15 Divisional Playoff vs. Miami ... Totaled 12 tackles and one pass defensed in the postseason ...

JAGUARS CAREER INTERCEPTIONS LEADERS

RK.	NAME	INT.	RK.	NAME	INT.
1.	Aaron Beasley (1996-2001)	15		Deon Figures (1998-99)	8
2.	Donovin Darius (1998-2005)	14	6.	Dave Thomas (1995-99)	7
3.	Rashean Mathis (2003-05)	12		Marlon McCree (2001-02)	7
4.	Chris Hudson (1995-98)	8		Jason Craft (1999-2003)	7
	,		1	` ,	



1998: All-Rookie team performer who started the first 14 games of his career at safety ... Missed the last two regularseason games with hip/groin/abdominal injury but returned to start both playoff games ... Finished fourth on team and tops among defensive backs with 105 tackles (61 solo) ... Added two passes defensed, three QB pressures, two forced fumbles and one fumble recovery, which he returned 83 yards for a touchdown ... Had four games with 10 or more tackles ... Named to All-Rookie teams by Pro Football Writers of America/Pro Football Weekly, Football News and Football Digest ... Named Defensive Rookie of the Month for November, after making 42 tackles, two forced fumbles and one fumble recovery for a TD in five games in the month ... Won a starting job during the preseason, becoming the team's only rookie starter on opening day in 1998 and just the fifth in franchise history. Got the first interception of his career in Jan. 10 Divisional Playoff at New York Jets, picking off Vinny Testaverde in the endzone late in the fourth quarter. Made 15 tackles (13 solo) and added two passes defensed ... Selected with the 25th pick in the first round, the sixth defensive back drafted overall behind Charles Woodson, Duane Starks, Terry Fair, Tebucky Jones and Sean Williams.

COLLEGE: Set school's career record for tackles by a defensive back (379 in four seasons) ... Also had 12 interceptions for 73 yards, six forced fumbles, six tackles for loss and one sack ... Played in the Fiesta Bowl, Liberty Bowl and Gator Bowl ... Also handled deep snapping duties all four years ... All-America firstteam choice as a senior in 1997 by the American Football Coaches Association and The Sporting News ... Unanimous choice for Big East All-Conference and Defensive Player of the Year ... Started every game at free safety ... Team captain ... Won the Bill Horr Award, given to team's Most Valuable Player ... Recipient

of the Bob Grieve Award for competitiveness and dedication ... All-ECAC first-team pick as a senior in 1997, leading the conference and ranking eighth in the nation with seven interceptions for 56 yards in returns ... Led his team with 119 tackles (70 solo), and had one sack and three tackles for loss. Also deflected five passes and forced a fumble ... All-Big East Conference first-team pick in 1996 when he started 11 games at free safety ... Recorded 103 tackles (62 solo) with two interceptions ... All-Big East Conference first-team choice as a sophomore in 1995 when he started every game at free safety ... Team leader with 131 tackles (79 solo), and deflected nine passes and had two interceptions ... Played in nine games as a backup in 1994, seeing action at free and strong safety ... Made 26 tackles (18 solo), with four deflections and one interception ... Redshirted as a freshman in 1993 ... Also participated on the track team, lettering in both indoor and outdoor as a hurdler ... Qualified for the 1995 IC4A Outdoor Championships in the 400-meter hurdles ... During his last two years of college, cared for his two younger brothers full-time in an apartment in Syracuse, N.Y. ... Graduated in 1997 with a degree in exercise science and a minor in coaching.

PERSONAL: Married (Alemnesh) with four children ... Lives in Jacksonville ... Super Prep All-America, adding All-Northeast and All-East honors from Blue Chip Illustrated and Tom Lemming's Prep Football Report at Woodrow Wilson High in his native Camden, N.J. ... All-South Jersey and All-Delaware Valley selection ... Added All-State second-team accolades ... Played wide receiver and defensive back ... Intercepted seven passes and caught 10 touchdown passes as a senior ... Also performed as a hurdler on the track team ... Has made community involvement a priority since joining the Jaguars ... Hosts a free, one-day youth "Sharpen Your Skills" football camp to help local

JAGUARS ROOKIES STARTING ON OPENING DAY

- 1	I EAN	PLATERO	TEAR	PLATERO
1	1995	Brian De Marco, Pete Mitchell,	2000	Brad Meester, Kiwaukee Thomas
ı		James Stewart	2001	Marlon McCree, Maurice Williams
ios	1996	Kevin Hardy	2002	None
ģ	1997	None	2003	Rashean Mathis, Vince Manuwai
8	1998	Donovin Darius	2004	Reggie Williams, Daryl Smith
Š	1999	Fernando Bryant	2005	None



youth improve their skills and attitudes to help them reach their full potential ... Recently established the Donovin Darius Children's Foundation to focus his efforts in serving youth ... Jaguars 2001 Community Leader of the Year for his on-going community involvement ... Named Jaguars' "Hometown Hero" at 2002 Jaspers Awards show ... Spokesman for team's annual Gift of Life holiday blood drive ... Volunteers with Jacksonville's annually Communities In Schools program at Ribault Middle School, talking to students about important decisions they will face as teenagers and adults ... Speaks to two schools a month about the importance of making the right choices ... Supports community blood drives organized by the Florida-Georgia Blood Alliance ... Also supports several programs of the Jacksonville Jaguars Foundation, including the Playbooks reading initiative and Straight Talk antiteen pregnancy program ... Has supported several local youth sports organizations and is active in his church, Potter's House Christian Fellowship ... Jaguars' 2002 United Way spokesman and a spokesman for sickle cell anemia ... NFL's December 2002 NFL Extra Effort Award winner and 2002 recipient of Jaguars/Blue Cross and Blue Shield of Florida Community Champions Award for his exceptional ongoing community involvement ... Directed \$3,500 from those awards to his youth foundation ... Hosts annual youth football camp ... Supports holiday food distribution initiative, Operation Blessing ... Inducted in 2004 to the South Jersey Hall of Fame ... Full name: Donovin Lee Darius.

DONOVIN DARIUS' NFL STATISTICS

REGULAR SEASON											
TACKLES	GP/GS	TKL	SOLO	ASST	ST	SACKS	FF	FR			
1998 Jacksonville	14/14	105	61	44	4	0.0	2	1			
1999 Jacksonville	16/16	115	68	47	4	0.0	0	0			
2000 Jacksonville	16/16	112	80	32	0	1.0	1	0			
2001 Jacksonville	11/11	99	74	25	2	0.0	0	0			
2002 Jacksonville	14/14	116	74	42	1	1.0	1	0			
2003 Jacksonville	16/16	118	65	53	2	0.0	1	1			
2004 Jacksonville	16/16	125	78	47	0	0.0	2	4			
2005 Jacksonville	2/ 2	8	6	2	0	0.0	0	0			
NFL totals: 8 years	105/105	798#	506	292	13	2.0	7	6			
INTERCEPTIONS	GP/GS	NO	YDS	AVG	LG	TD					
1998 Jacksonville	14/14	0	0	0.0	0	0					
1999 Jacksonville	16/16	4	37	9.3	29	0					
2000 Jacksonville	16/16	2	26	13.0	21	0					
2001 Jacksonville	11/11	1	39	39.0	39	0					
2002 Jacksonville	14/14	1	3	3.0	3	0					
2003 Jacksonville	14/14	1	4	4.0	4	0					
2004 Jacksonville	16/16	5*	80	16.0	37	0					
2005 Jacksonville	2/ 2	0	0	0.0	0	0					
NFL totals: 8 years	105/105	14	189	13.5	39	0					

* Team leader

2/ 2

#Team record

1.0

POSTSEASON												
TACKLES	GP/GS	TKL	SOLO	ASST	ST	SACKS	FF	FR				
1998 Jacksonville	2/ 2	23	15	8	0	0	0	0				
1999 Jacksonville	2/ 2	12	8	4	0	0	0	2				
2005 Jacksonville	Inju	ıred re	serve (kr	iee)								
NFL totals: 8 years	4/ 4	35	23	12	0	0	0	2				
INTERCEPTIONS	GP/GS	NO	YDS	AVG	LG	TD						

ADDITIONAL STATISTICS: 1 touchdown on 83-yard fumble return (11/1/98 at Baltimore); 1 blocked punt in 2000

1998 Jacksonville

COLLEGE: **VIRGINIA TECH** BIRTHDATE: **OCTOBER 4, 1981**

BIRTHPLACE: RICHMOND, VIRGINIA **HOW ACQUIRED: ROOKIE FREE AGENT 2005**

NFL EXPERIENCE: **1ST YEAR**

JIM DAVIS DEFENSIVE END

GAMES PLAYED/STARTED: 2005 (1/0, 0/0)

NFL TOTALS: 1 game, 0 starts

TRANSACTIONS: Signed as an undrafted rookie free agent on 4/24/05.

PRO: Promising young defensive lineman who spent the first 15 weeks of 2005 season on the Jaguars practice squad ... Recorded 18.5 sacks in 48 career games at Virginia Tech ... Missed 2003 season with a medical redshirt ... Originally signed as an undrafted rookie by the Jaguars on Apr. 24 ...

2005: Spent first 15 weeks of the season on the practice squad ... Activated to the 53-man roster in season finale against Tennessee on Jan. 1 and recorded one solo tackle and four quarterback pressures ... Was inactive for postseason contest on Jan. 7 at New England.

COLLEGE: Playmaking defensive end who missed all of 2003 with a torn pectorial muscle ... Had 18.5 career sacks ... Played in all 13 games as a redshirt senior ... Tallied 28 tackles, 12 for a loss and five sacks ... Received medical redshirt in 2003 ... Played in 14 games, starting six contests as a junior ... Recorded 37 tackles, nine for a loss and 5.5 sacks ... As a sophomore played in 10 games, starting

NFL STATISTICS: Tackles: 1 in 2005

three ... Recorded 38 tackles, eight for a loss and 4.5 sacks ... Played in 11 games recording 28 tackles and 3.5 sacks as a true freshman ... Majored in consumer studies.

CAT FACT

> Jim and his collegiate teammate Ernest Wilford at Virginia Tech both were born in Richmond, Virginia

PERSONAL: Single ... Lives in Highland Springs, Va. ... Recorded 15 sacks at Fork Union Military Academy ... Attended Highland Springs (Va.) High ... Three-year letterman and team captain as a senior ... Named team MVP and All-District as a senior ... Regularly participates in school visits and youth football camps ... Supports team sponsored events and his teammates community efforts ... Full name: James Edwards Davis, Jr.

JAGUARS HAVE THIRD-BEST ROAD RECORD

The Jaguars rank tied for third in the NFL with a 11-5 mark in their last 16 road games.

RK.	TEAM	2004	2005	OVERALL
1.	Pittsburgh Steelers	7-1	6-2	13-3
2.	Indianapolis Colts	5-3	7-1	12-4
3.	Jacksonville Jaguars	5-3	6-2	11-5
	New England Patriots	6-2	5-3	11-5
5.	San Diego Chargers	5-3	5-3	10-6
6.	Seattle Seahawks	4-4	5-3	9-7

76

HEIGHT: 6-1 WEIGHT: 250

COLLEGE: GEORGIA TECH BIRTHDATE: JUNE 24, 1982

BIRTHPLACE: ATLANTA, GEORGIA

HOW ACQUIRED: ROOKIE FREE AGENT 2005

NFL EXPERIENCE: 1ST YEAR

48 ANDREW ECONOMOS LONG SNAPPER

GAMES PLAYED/STARTED: 2005 (ps)

NFL TOTALS: 0 games, 0 starts

TRANSACTIONS: Signed as an undrafted rookie free agent on 4/24/05.

PRO: Will compete with veteran Joe Zelenka for the Jaguars long snapper position ... Three-year letterman on the Georgia Tech football team as the long snapper ... Signed with the Jaguars on Apr. 24, 2005 as an undrafted rookie free agent ...

2005: Spent the entire year on the Jaguars practice squad after signing as an undrafted rookie free agent on Apr. 24.

COLLEGE: Three-year letterman as team's long snapper on punts and kicks ... Two-time member of the conference honor roll ... Played in all 13 games as team's long snapper as a senior ... Recorded nine special teams tackles ... Played in all 13 games as team's long snapper as a junior ... Tallied six special teams tackles ... As a sophomore played in all 13 games as team's long snapper ... Tallied four special teams tackles ... Graduated with a degree in business management.

PERSONAL: Single ... Lives in Atlanta, Ga. ... Three-year letterman in football, basketball and baseball at Marist High in Atlanta, Ga. ... Played defensive end and line-

CAT FACT

Andrew played collegiately at Georgia Tech along with his Jaguars teammate linebacker Daryl Smith

backer ... Member of the 2000 basketball state champions ... Participates in youth football clinics ... Motivational speaker at local elementary and middle schools ... Full name: Andrew John Economos.

JAGUARS RANK AMONG NFL'S BEST FROM 2004-05

The Jaguars have a 21-11 mark in the last two seasons under head coach Jack Del Rio, tied for the sixth-best mark in the NFL. The Jaguars are one of only seven NFL teams with winning records in both 2004 and 2005 (Pittsburgh, Indianapolis, New England, San Diego, Denver, Seattle).

RK.	TEAM	2004	2005	OVERALL	
1.	Indianapolis Colts	12-4	14-2	26-6	
	Pittsburgh Steelers	15-1	11-5	26-6	
3.	New England Patriots	14-2	11-5	25-7	
4.	Denver Broncos	10-6	13-3	23-9	
5.	Seattle Seahawks	9-7	13-3	22-10	
6.	Jacksonville Jaguars	9-7	12-4	21-11	
	San Diego Chargers	12-4	9-7	21-11	
8.	Cincinnati Bengals	8-8	11-5	19-13	
	Atlanta Falcons	11-5	8-8	19-13	

HEIGHT: 5-10 WEIGHT: 195

COLLEGE: LOUISIANA TECH BIRTHDATE: APRIL 17, 1977

BIRTHPLACE: SHREVEPORT, LOUISIANA
HOW ACQUIRED: VETERAN FREE AGENT 2003

NFL EXPERIENCE: 8TH YEAR

16 TROY EDWARDS WIDE RECEIVER

GAMES PLAYED/STARTED: 1999 (16/6), 2000 (14/1), 2001 (16/0, 2/0), 2002 (14/0), 2003 (13/11), 2004 (16/4), 2005 (3/0)

NFL TOTALS: 92 games, 22 starts JAGUARS TOTALS: 29 games, 15 starts POSTSEASON TOTALS: 2 games, 0 starts

TRANSACTIONS: Originally drafted by Pittsburgh in the first round (13th overall) of the 1999 draft ... Traded to St. Louis on 8/31/02 ... Released by St. Louis on 8/31/03 ... Signed by Jaguars as a veteran free agent on 9/23/03 ... Waived by Jacksonville on 8/28/05 ... Signed by Detroit on 10/25/05 as a veteran free agent ... Signed as an unrestricted free agent on 5/19/06.

PRO: Veteran wide receiver with good speed and guickness who was Jaguars' second-leading receiver with 50 catches in 2004 ... Re-signed with Jacksonville as an unrestricted free agent on May 19 ... Will compete for a roster spot at wide receiver and provide depth behind Reggie Williams, Ernest Wilford and Matt Jones ... Originally signed with the Jaguars on Nov. 23, 2003 after being released by St. Louis at the end of training camp ... Showed explosive playmaking ability in his first game as a Jaguar, catching a Byron Leftwich pass and racing 84 yards for a TD, the longest pass reception in franchise history ... Played one season for the Rams (2002), three seasons in Pittsburgh (1999-2001) and one in Detroit (2005) ... Originally a first round selection (13th overall) in 1999 NFL draft ...

2005: Signed with the Detroit Lions on Oct. 25 as a veteran free agent after being released by Jacksonville in training camp ... Played in three games and recorded two receptions for 13 yards ... Was inactive for seven games ...

2004: Played in every game, while starting four contests ... Ranked second on the team with 50 receptions for 533

yards and one touchdown. The 50 receptions marked the second-most for his career behind the 61 catches in 1999 with

CAT FACT

> Troy is a motorcycle enthusiast and is the founder and president of "The Realist Bike Club" based in Shreveport, La.

Pittsburgh as a rookie ... Caught at least two passes in 15 of 16 games ... Added 15 kickoff returns for 335 yards including a long of 45 yards and had three punt returns for 26 yards ... Recorded seasonhigh five catches for 37 yards at Buffalo on Sept. 14 ... Tied season-high twice - at Houston on Oct. 31 with 43 receiving yards and at home against Pittsburgh on Dec. 5. Also had a season-high 90 yards and a touchdown against the Steelers ... Made 200th catch of career in finale at Oakland Jan. 2 ...

2003: Started 11 of 13 games played after signing with the team in week three ... Ranked third on the team with 35 receptions for 487 yards (13.9 avg., 84 long) and three touchdowns ... All three totals





were the second highest of his career and the most since his rookie season in 1999 ... In his first game Sept. 28 at Houston caught three passes for 111 yards, including 84-yard TD pass from Byron Leftwich that is longest play from scrimmage in Jaguars history ... Marked first career 100-yard game ... Made first start at WR as a Jaguar Oct. 5 vs. San Diego. Caught 3 passes for 39 yards, including 18-yard TD pass from Byron Leftwich ... Led team with six catches for 67 yards (25 long) Nov. 16 at Tennessee ... Grabbed two passes for 27 yards in the season finale Dec. 28 at Atlanta, including 15-yard TD pass from Leftwich ...

2002: Played in 14 games ... Finished with 18 receptions for 157 yards, two touchdowns and long of 48 yards ... Rushed three times for 21 yards with long of 27 ... Also returned 10 kickoffs for 21.1-yard average ...

2001: Played in all 16 contests for Pittsburgh ... Finished with 19 receptions for 283 yards ... Led Steelers with 462 kickoff return yards on 20 kickoff returns for a 23.1-yard average, including a long of 81 yards ... Returned 10 punts for 83 yards, an 8.3-yard average ...

2000: Finished season with 18 receptions for 215 yards ... Also returned 15 kickoffs for 298 yards, for a 19.9 average ...

1999: Established Steelers record for receptions by rookie (61), tying WR Hines Ward for team honors ... Also finished with team-high 714 receiving yards, which ranks second on Steelers all-time list for receiving yards by a rookie ... Selected the team's Rookie of the Year by Pittsburgh Chapter of the Football Writers of America (Joe Greene Great Performance Award) ... Started six games, including final five ... Was 13th player and third wide receiver drafted after Torry Holt and David Boston.

COLLEGE: One of the most prolific receivers in NCAA history ... Shattered all of Louisiana Tech's career, season and single-game receiving records ... First-team All-America as senior ... Named Offensive Player of the Year by The Sports Network ... Won the 1998 Fred Biletnikoff Award, given to nation's top receiver ... Led nation in receptions as senior with 140 catches for 1,996 yards ... Two receptions shy of the NCAA single-season record of 142 set by Manny Hazard of Houston in 1989 ... Set national record with 1,996 receiving yards as a senior ... Scored 31 touchdowns as a senior to shatter previous school single-season record of 17 ... Registered 27 touchdown receptions to tie a national record set by Jerry Rice (1984) ... Scored school single-season record 188 points as senior, the secondhighest total ever by a collegian, trailing only Barry Sanders of Oklahoma State (234 in 1988) ... Hauled in a school-record 21 catches for a NCAA-record 405 vards and three touchdowns in 1998 seasonopener against Nebraska ... Registered 4,352 yards receiving, the third-highest figure in collegiate history ... Ranks third in school history with 991 kickoff return vards ... Set school career records with 56 touchdowns and 344 points ... Chosen Louisiana Player of the Year by the Louisiana Sports Writers Association ... Led nation with 102 receptions (1,707 yards) as a junior ... Majored in general studies.

PERSONAL: Married (Kanyatta) with sons, Troy, Jr. and Tru ... All-Louisiana, All-District, All-City, Shreveport Times Most Valuable Player and team MVP as a running back at Huntington High in Shreveport, La. ... Set city single-season record with 32 touchdowns and rushed 199 times for 1,689 yards, leading the school to its first-ever playoff appearance ... Full name: Troy Edwards.

BYRON LEFTWICH'S TOUCHDOWN TARGETS TDS **PLAYER PLAYER TDS RB LaBrandon Toefield** WR Jimmy Smith 13 7 WR Ernest Wilford WR Reggie Williams 1 WR Troy Edwards 4 TE Brian Jones **WR Matt Jones RB David Allen** TE George Wrighster 3 WR Matthew Hatchette 1 TE Kyle Brady 3 WR Kevin Johnson 1 2 WR Cortez Hankton **RB Fred Taylor TOTAL** 44



TROY EDWARDS' NFL STATISTICS

REGULAR SEASON										
RECEIVING	GP/GS	NO	YDS	AVG	LG	TD				
1999 Pittsburgh	16/ 6	61	714	11.7	41	5				
2000 Pittsburgh	14/ 1	18	215	11.9	27	0				
2001 Pittsburgh	16/ 0	19	283	14.9	57	0				
2002 St. Louis	14/ 0	18	157	8.7	48	2				
2003 Jacksonville	13/11	35	487	13.9	84t	3				
2004 Jacksonville	16/ 4	50	533	10.7	36	1				
2005 Detroit	3/ 0	2	13	6.5	8	0				
NFL totals: 7 years	92/22	203	2,402	11.8	84t	11				
Jaguars totals: 2 yrs	29/15	85	1,020	12.0	84t	4				
RUSHING	GP/GS	NO	YDS	AVG	LG	TD				
1999 Pittsburgh	16/ 6	0	0	0.0	0	0				
2000 Pittsburgh	14/ 1	3	4	1.3	15	Ö				
2001 Pittsburgh	16/ 0	5	28	5.6	12t	1				
2002 St. Louis	14/ 0	3	21	7.0	27	0				
2003 Jacksonville	13/11	0	0	0.0	0	0				
2004 Jacksonville	16/ 4	2	2	1.0	2	Ö				
2005 Detroit	3/ 0	0	0	0.0	0	0				
NFL totals: 7 years	92/22	13	55	4.2	27	1				
Jaguars totals: 2 yrs	29/15	2	2	1.0	2	0				
KICKOFF RETURNS	GP/GS	NO	YDS	AVG	LG	TD				
1999 Pittsburgh	16/ 6	12	234	18.0	44	0				
2000 Pittsburgh	14/ 1	15	298	19.9	37	0				
2001 Pittsburgh	16/ 0	20	462	23.1	81	0				
2002 St. Louis	14/ 0	10	211	21.1	32	0				
2003 Jacksonville	13/11	1	20	20.0	20	0				
2004 Jacksonville	16/ 4	15	335	22.3	45	0				
2005 Detroit	3/ 0	0	0	0.0	0	0				
NFL totals: 7 years	92/22	73	1,560	21.4	81	0				
Jaguars totals: 2 yrs	29/15	16	355	22.2	45	0				
PUNT RETURNS	GP/GS	NO	YDS	AVG	LG	TD				
1999 Pittsburgh	16/ 6	25	234	9.4	41	0				
2001 Pittsburgh	16/ 0	10	83	8.3	28	0				
2004 Jacksonville	16/ 4	3	26	8.7	14	0				
2005 Detroit	3/ 0	0	0	0.0	0	0				
NFL totals: 7 years	92/22	38	343	9.0	41	0				

ADDITIONAL STATISTICS: 1 100-yard game on 9/28/04 at Houston (3-111-1)

POSTSEASON									
RECEIVING	GP/GS	NO	YDS	AVG	LG	TD			
2001 Pittsburgh	2/ 0	3	22	7.3	9	0			
RUSHING	GP/GS	NO	YDS	AVG	LG	TD			
2001 Pittsburgh	2/ 0	1	23	23.0	23	0			





68 DERRICK FLETCHER GUARD

GAMES PLAYED/STARTED: 1999 (0/0), 2000 (3/2), 2001 (0/0), 2002 (5/0), 2004 (0/0), 2005 (13/1, 1/0)

NFL TOTALS: 21 games, 3 starts
JAGUARS TOTALS: 13 games, 1 start
POSTSEASON TOTALS: 1 game, 0 starts

TRANSACTIONS: Originally drafted by New England in the fifth round (154th overall) of the 1999 draft ... Waived by New England on 9/19/00 ... Signed by New Orleans to practice squad on 9/26/00 ... Signed by Washington as a free agent on 10/3/00 ... Waived by Washington on 9/2/01 ... Signed by Carolina to practice squad on 11/7/01 ... Released by Carolina on 8/23/03 ... Signed as a free agent on 12/29/03.

PRO: Big and physical lineman who provides versatility and depth along the offensive line ... Has three career starts ... Played in a career-high 13 games for the Jaguars in 2005 ... Made first NFL start for New England at left guard in the 2000 regular season opener ...

2005: Played in career-high 13 games with one start at guard ... Saw action primarily on special teams ... Played in postseason contest on Jan. 7 at New England ...

2004: Spent the first 15 weeks on the Jaguars' practice squad ... Elevated to the 53-man active roster for the final two weeks, but was not active ...

2003: Went to training camp with the Carolina Panthers, but was released before the season opener ... Out of football for the season ...

2002: Appeared in a career-high five contests, contributing on special teams and at right tackle ... Did not play in one contest and was inactive for 10 games ...

2001: Attended training camp with the Washington Redskins before being waived on September 2 ... Signed to Carolina's practice squad Nov. 7, where he spent the final nine weeks of the season ...

2000: Started at left guard in the Patriots' first two games of the season before being waived Sept. 19 ... Signed to the New Orleans practice squad on Sept. 26 ...

Signed as a free agent by Washington Oct. 3 ... Played in one contest for the Redskins, at Pittsburgh Dec. 16, and was inactive for 10 games ...

CAT FACT

Derrick participated in events benefiting community agencies including the Jaguars annual HabiJax build and Operation Blessing

1999: Inactive for 15 of 16 games, dressed but did not play versus Denver Oct. 24.

COLLEGE: Moved from the defensive line to the offensive line prior to his junior year at Baylor ... Started all 11 games at right tackle as a senior in 1998 and earned first-team All-Big 12 and third-team All-America honors while becoming the first Bears offensive lineman to go through an entire season without allowing a sack in the 1990s ... Lettered on the track team in 1995 and finished fourth in both the indoor and outdoor Conference finals in the shot put ... Majored in education.

PERSONAL: Married (Nicholette) with son Jayden ... Lives in Houston ... Attended Aldine High in Houston, where as a senior he posted 80 tackles, six sacks and two blocked kicks ... Placed third in the state shot put championships as a senior ... Full name: Derrick W. Fletcher.

6-1

BIRTHPLACE: **EAST ORANGE, NEW JERSEY**

HOW ACQUIRED: 4TH ROUND 2002 DRAFT

NFL EXPERIENCE: **5TH YEAR**

DAVID GARRARD QUARTERBACK

GAMES PLAYED/STARTED: 2002 (4/1), 2003 (2/0), 2004 (4/2), 2005 (7/5, 1/0)

NFL TOTALS: 17 games, 8 starts

POSTSEASON TOTALS: 1 game, 0 starts

TRANSACTIONS: Originally drafted in the fourth round (108th overall) of the 2002

draft.

PRO: Talented quarterback who enters his fourth-consecutive season as the backup to Byron Leftwich ... Started a career-high five games in 2005 ... Threw for a careerhigh 1,117 yards and four touchdowns with only one interception ... Has a career record of 5-3 as a starter ... Rushed for 172 yards and three touchdowns ... Battled back from offseason surgery in his fight against Crohn's disease in 2004 ... One of only eight players who have started at quarterback for Jaguars ... Multi-dimensional athlete with strong arm who can also run ... Fifth-year quarterback who resigned with the Jaguars in the 2005 offseason ... Third of four guarterbacks drafted by Jaguars, following Rob Johnson (fourth round, 1995) and Jonathan Quinn (third round, 1998) and before Byron Leftwich (first round, 2003) ... Ranks second among Jaguars rookie quarterbacks in attempts, completions and passing yards ...

2005: Set career highs playing in seven games while starting five contests ... Completed 98 of 168 passes for 1,117 yards and four touchdowns with only one interception for a quarterback rating of 83.9 ... Rushed 31 times for 172 yards and three scores ... Started for an injured Byron Leftwich (ankle) in the last five games of the regular season ... Played all but four offensive plays at Arizona on Nov. 27 when Leftwich was injured. Completed 12 passes for 115 yards and rushed for 61 yards and a touchdown. ... Tied his career-high two touchdowns in first start of the season at Cleveland on Dec. 4 ... Posted a 100-plus passer rating in two of next three outings on Dec. 11 vs.

CAT FACTS

- > Had historical NCAA bowl game against Byron Leftwich in college, a 64-61 thriller that set numerous records
- > Had offseason surgery in battle against Crohn's disease in 2004

Indianapolis (103.3) and on Dec. 24 at Houston (100.5) ... Was 26 of 35 for 250 vards vs. Indianapolis ... Threw for a career-high 292 yards against Houston and a 17-yard touchdown to Ernest Wilford ... Completed three of eight passes for 68 yards in postseason contest on Jan. 7 at New England including a 41vard pass to Matt Jones ...

2004: Appeared in four games, while starting two contests ... Completed 38 of 72 passes for 374 yards and two touchdowns for a quarterback rating of 71.2 ... Rushed 12 times for 76 yards and one score ... Started for an injured Byron Leftwich (knee) against Detroit on Nov. 14. Completed 19 of 36 passes for 198 yards and two touchdowns. Led the game-winning drive in overtime, adding seven rushes for 42 yards ... Started second consecutive game against Tennessee on Nov. 21 completing 13 of 27 passes for



129 yards and one interception. Rushed five times for 34 yards and one touchdown ...

2003: Appeared in two games, completing nine of 12 passes for 86 yards and one touchdown for a quarterback rating of 122.2 ... Was the backup to first round pick Byron Leftwich for the final 12 weeks of the season after starter Mark Brunell injured his elbow at Indianapolis Sept. 21 ... Made first appearance of the season Oct. 26 vs. Tennessee on final drive of game. Completed nine of 12 passes for 86 yards, including five-yard TD pass to George Wrighster ... Saw action on one play in second quarter of Nov. 30 game vs. Tampa Bay when Leftwich left game ...

2002: Appeared in four games in rookie season as team's backup quarterback, starting the season finale ... Completed 23 of 46 passes (50 percent) for 231 yards, one touchdown and two interceptions and passer rating of 53.8 ... Also fourth on team with 25 rushes for 139 yards (5.6 average, 41t long) and two TDs ... Dressed as No. 2 QB but did not play in five games and inactive as third QB in seven games ... Saw first NFL action on team's final two drives on Sept. 29 vs. N.Y. Jets, taking five snaps ... Played final three quarters on Oct. 13 at Tennessee after Mark Brunell was injured. Completed four of seven passes for 53 yards, with no TDs and two interceptions (41.7 passer rating). Also ran seven times for team-high 71 yards and two TDs. Became team's first quarterback to score two TDs in a game. His 41-yard TD run is the longest run ever by a Jaguars QB, and his 71 yards rushing is the most ever by a Jaguars QB. Threw an interception on his first NFL pass attempt and was sacked three times ... Inactive as No. 3 QB next seven games, then became No. 2 QB again for final four games ... Played in fourth quarter of Dec. 22 game vs. Tennessee after Brunell's injury and played final two series, completing six of 13 passes for 43 yards and one TD for a passer rating of 80.0. Touchdown pass was fourvarder to Jimmy Smith with eight seconds remaining and marked first of NFL career and team's only TD of game. Also ran five times for 26 yards ... Made first NFL start in Dec. 29 season finale at Indianapolis in place of Brunell and completed 13 of 26 passes for 135 yards for passer rating of 65.4. Also rushed 11 times for 44 yards, was sacked three times, losing one fumble. Became only eighth player to start a game at quarterback for Jaguars ... Won job as No. 2 quarterback in preseason, when he completed 39 of 68 passes for 449 yards, two TDs and two interceptions (74.9 passer rating) and rushed 25 times for 149 yards and one TD ... Drafted in the fourth round, the 108th selection overall and fifth quarterback drafted (after David Carr, Joey Harrington, Patrick Ramsey and Josh McCown).

COLLEGE: Rewrote school's record books in four seasons ... Threw for 60 touchdowns and ran for 21 scores ... Starter since midway through his freshman year ... Holds school's career records with 10,238 yards in total offense (second in Conference USA history behind Chris Redman), 9,029 yards passing (second in conference history), 666 completions (fourth) and 60 touchdown passes (third) ... Attempted 1,169 passes and rushed 516 times for 1,209 yards and 21 touchdowns ... Started 38 of 44 games, throwing for at least 2,000 yards four straight seasons ... Second-team All-Conference USA as a sophomore, junior and senior ... Played in three bowl games: 2001 GMAC, 2000 Galleryfurniture.com Bowl and 1999 Mobile Alabama Bowl ... Threw for a school game-record 414 yards and three TDs vs. Louisville, breaking Jeff Blake's school mark ... Redshirted as a true freshman in 1997 ... Majored in construction management.

PERSONAL: Married (Mary) ... Lives in ... Attended Southern Jacksonville Durham (N.C.) High, where he was a Prep Stars All-America choice and rated best quarterback in the state ... Started 40 games, gaining 9,023 yards in total offense with 113 touchdowns ... Responsible for 31 touchdowns as a senior ... As a junior, threw for 1,800 yards with 32 TDs and rushed for 1,400 yards with 24 scores ... Served as Jaguars' 2002 spokesman for American Lung Association of Florida's Unpuffables anti-tobacco program geared toward fifth-graders ... Involved with Baptist Cancer Institute in Jacksonville to promote breast cancer education and research ... Made frequent visits to local children's hospital and local elementary schools ... Participates in charity golf tournaments ... Actively supports the charitable efforts of his teammates ... Full name: David Douglas Garrard ... Last name pronounced: guh-RARD.





DAVID GARRARD'S NFL STATISTICS

REGULAR SEASON										
PASSING	GP/GS	ATT	CMP	PCT	YDS	TD	INT	LG RTG		
2002 Jacksonville	4/ 1	46	23	50.0	231	1	2	22 53.8		
2003 Jacksonville	2/ 0	12	9	75.0	86	1	0	28 122.2		
2004 Jacksonville	4/ 2	72	38	52.8	374	2	1	36t 71.2		
2005 Jacksonville	7/5	168	98	58.3	1,117	4	1	37 83.9		
NFL totals: 4 years	17/8	298	168	56.4	1,808	8	4	37 77.7		

RUSHING	GP/GS	NO	YDS	AVG	LG	TD	RECORD AS STARTER
2002 Jacksonville	4/ 1	25	139	5.6	41t	2	0-1
2003 Jacksonville	2/ 0	0	0	0.0	0	0	
2004 Jacksonville	4/2	12	76	6.3	12	1	1-1
2005 Jacksonville	7/5	31	172	5.5	28	3	4-1
NFL totals: 4 years	17/8	68	387	5.7	41t	6	5-3

SACKED-YARDS: 2002: 7-40; 2003: 0-0; 2004: 6-35; 2005: 8-45; (Totals 21-117)

POSTSEASON

PASSING	GP/GS	ATT	CMP	PCT	YDS	TD	INT	LG RTG
2005 Jacksonville	1/ 0	8	3	37.5	68	0	0	41 68.8

RUSHING GP/GS NO YDS AVG LG TD2005 Jacksonville

1/ 0 2 14 7.0 9 0

SACKED-YARDS: 2005: 2-12

DAVID GARRARD'S SINGLE-GAME HIGHS

Pass attempts: 40 (12/18/05 vs. San Francisco) Pass completions: 26 (12/11/05 vs. Indianapolis) Yards passing: 292 (12/24/05 at Houston)

Touchdowns passing: 2 (11/14/04 vs. Detroit: 12/4/05 vs. Cleveland)

Longest pass completion: 37 (12/24/05 at Houston)

JAGUARS AND THE RED CROSS DISASTER RELIEF

The Jaguars family and friends partnered with the American Red Cross on Sunday, September 11th to conduct a Hurricane Katrina Relief collection before the Jaguars opened the 2005 season by hosting the Seattle Seahawks at Alltel Stadium. There could not have been a better day for this collection to take place than on the day of September 11th when the country was remembering and recognizing those who had lost their lives four years ago to the day.

Many fans attending the Jaguars season-opener opened their hearts and wallets to help make a difference. The outpouring of the fans was overwhelming. More than \$154,000 was raised and given to the American Red Cross Hurricane Katrina Relief Fund.



Delores Barr Weaver said, "Ours is a community where everyone works together to assist those who are in need, especially the children. It is heart wrenching to see and hear about the many people who have lost their lives or lost everything they had. I hope everyone who can will step up to help."

HEIGHT: 6-0
WEIGHT: 239

COLLEGE: GEORGIA

BIRTHDATE: OCTOBER 16, 1979
BIRTHPLACE: MACON, GEORGIA

HOW ACQUIRED: ARIZONA PRACTICE SQUAD 2003

NFL EXPERIENCE: 4TH YEAR



GAMES PLAYED/STARTED: 2003 (8/0), 2004 (16/0), 2005 (16/0, 1/0)

NFL TOTALS: 40 games, 0 starts

POSTSEASON TOTALS: 1 game, 0 starts

TRANSACTIONS: Originally drafted by Arizona in the sixth round (210 overall) of the 2003 draft ... Released by Arizona on 9/1/03 ... Signed to Arizona practice squad on 9/2/03 ... Signed off the Arizona practice squad on 10/29/03.

PRO: Productive young linebacker who adds quality depth to the linebacking corps and contributes on special teams ... Signed by the Jaguars Oct. 29, 2003 off the Arizona practice squad ... Waived in final cuts with Arizona after being drafted in the sixth round of the 2003 NFL draft out of Georgia ... Allocated to NFL Europe in 2005 by the Jaguars to the Rhein Fire ... Led team and was second in the league with 67 tackles. Also recorded one interception, four passes defensed and four special teams tackles ...

2005: Appeared in all 16 games for the second consecutive season, playing primarily on special teams ... Ranked fifth on the team with nine special teams tackles for the season ... Finished season with seven tackles and one fumble recovery on

defense ... Saw action on defense in the regular season finale on Jan. 1 against

CAT FACT

Tony played in NFL Europe for the Rhein Fire in 2005 and was second in the league with 67 tackles

Tennessee at MLB and recorded six tackles (three solo) and a fumble recovery in 39 plays ... Also recorded season-high three special teams tackles against Tennessee ... Recorded one special teams tackle in postseason contest on Jan. 7 at New England ...

JAGUARS RANK FOURTH IN BIG PLAYS ALLOWED IN 2005

The Jaguars defense allowed only 42 "big plays" of 20-plus yards (6 runs, 36 passes) in 16 games which ranked tied for fourth in the NFL. The Jaguars also rank fourth in opponent plays of 20-plus yards from 2003-05 with 135.

FEWEST OPPONENT PLAYS OF 20-PLUS YARDS ALLOWED IN 2005

RK	TEAM	20-PLUS YARD PLAYS
1.	Carolina Panthers	37 (5 rush, 32 pass)
	Chicago Bears	37 (8 rush, 29 pass)
3.	Atlanta Falcons	41 (7 rush, 23 pass)
4.	Jacksonville Jaguars	42 (6 rush, 36 pass)
	New York Jets	42 (9 rush, 33 pass)



2004: Appeared in all 16 games playing primarily on special teams ... Made six special teams tackles for the season ... Saw action on defense for seven plays at MLB week two vs. Denver ... Had two special teams tackles each vs. Broncos and Oct. 10 at San Diego ...

2003: Appeared in eight games playing primarily on special teams ... Notched seven special teams tackles for the season ... Played on special teams, making two tackles, one of them on the opening kickoff of his first NFL game Nov. 9 vs. Indianapolis ... Played on special teams making one tackle and served as special teams captain Nov. 30 vs. Tampa Bay.

COLLEGE: As a senior earned All-Southeastern Conference second-team honors ... Started every game at middle linebacker and tied for the team lead with a career-high 114 tackles (76 solos). Also recorded 2.5 sacks for minus 17 yards, 15 stops for losses of 46 yards, and 13 quarterback pressures. ... Caused one fumble and deflected two passes ... Added 10 tackles against Arkansas in the SEC title game ... Closed out career with eight tackles against Florida State in the

Sugar Bowl ... As a junior earned Associated Press All-Conference honorable mention and team most-valuable-player ... Started every game at middle linebacker, recording 99 tackles, two sacks, and six stops for losses. Also caused a fumble. ... Redshirted as true freshman ... Majored in special education.

PERSONAL: Single ... Lives in Macon, Ga. ... Attended Central (Macon, Ga.) High ... As a senior named 4-A all-state firstteam by the Atlanta Journal-Constitution the Georgia Sports Writers Association ... Named one of the Top 50 in Georgia by the Atlanta Journal-Constitution and all-middle Georgia firstteam as a junior and senior ... Also earned first-team All-City honors after being named team's captain as a senior, recording 105 tackles and two interceptions ... Played on the varsity basketball squad and threw the shot put for the track team ... Selected to play in the 1998 Georgia-Florida All-Star game ... Enjoys reading to elementary kids ... Supports teammates community efforts including military visits ... Full name: Antonio C. Gilbert.

TONY GILBERT'S NFL STATISTICS

	R	EGUL	AR SEA	SON				
TACKLES	GP/GS	TKL	SOLO	ASST	ST	SACKS	FF	FR
2003 Jacksonville	8/ 0	0	0	0	7	0.0	0	0
2004 Jacksonville	16/ 0	0	0	0	6	0.0	0	0
2005 Jacksonville	16/ 0	7	3	4	9	0.0	0	1
NFL totals: 3 years	40/ 0	7	3	4	22	0.0	0	1
		POS	TSEASO	N				
TACKLES	GP/GS	TKL	SOLO	ASST	ST	SACKS	FF	FR
2005 Jacksonville	1/0	0	0	0	1	0.0	0	0

STRONG FINISHERS

In 2005, the Jaguars finished with a record of 8-2 in games decided by 7 points or less, including 3-1 in games decided by 3 points or less. Their 8 wins in 7-point games in 2005 tied the team mark of eight wins from 2004. The franchise is 51-47 all-time in games decided by a touchdown or less, including 20-11 the last three seasons under Jack Del Rio. In 3-point games, the Jaguars' 8-3 mark the last two seasons is the best two year-mark in team history. The Jaguars are 24-23 all-time in games decided by 3 points or less, including 9-5 the last three seasons under Del Rio:

FINAL MARGIN	1995	1996	1997	1998	1999	2000	2001	2002	2003	2004	2005	TOTAL
7 points or less	3-5	7-5	4-4	5-2	4-1	2-5	3-6	3-8	4-6	8-3	8-2	51-47
3 points or less	2-2	4-2	2-0	1-2	3-1	1-3	0-3	2-5	1-2	5-2	3-1	24-23

HEIGHT: 5-10 WEIGHT: 167

COLLEGE: NORTH TEXAS BIRTHDATE: MARCH 30, 1975

BIRTHPLACE: JACKSONVILLE, TEXAS

VETERAN FREE AGENT 2006 HOW ACQUIRED:

NFL EXPERIENCE: 9TH YEAR



TOBY GOWIN PUNTER

GAMES PLAYED/STARTED: 1997 (16/0), 1998 (16/0, 1/0), 1999 (16/0, 1/0), 2000 (16/0, 2/0), 2001 (16/0), 2002 (15/0), 2003 (16/0, 1/0), 2004 (16/0, 2/0), 2005 (0/0)

NFL TOTALS: 127 games, 0 starts

POSTSEASON TOTALS: 7 games, 0 starts

TRANSACTIONS: Signed as an undrafted free agent by Dallas on 4/24/97 ... Signed by New Orleans as an unrestricted free agent on 4/6/00 ... Signed by Dallas as an unrestricted free agent on 3/3/03 ... Signed by N.Y. Jets as an unrestricted free agent on 3/31/04 ... Signed by Atlanta as an unrestricted free agent on 3/7/05 ... Released on 8/26/05 ... Signed as free agent on 5/22/06.

PRO: Serves as a valuable punter and kickoff specialist ... Signed by Jaguars as a veteran free agent, his fifth NFL team since 1997 ... Will compete with Chris Hanson in training camp ... Recorded career totals of 629 punts for 25,932 yards (41.2 avg.) with 190 punts downed inside the 20-yard line ... Recorded 63 touchbacks on 593 career kickoffs along with 12 onsides kicks with five recoveries ...

2005: Spent training camp with Atlanta, but was released on August 26 ...

2004: Played in all 16 games with the New York Jets ... Had 80 punts for 3,057 yards (38.2 avg.) with 22 punts inside the 20-yard line and a long of 58 yards ... Posted seven touchbacks on kickoffs ... Punted five times for 210 yards (42.0 avg.) at San Diego on Sept. 19 ... Recorded eight punts for 314 yards with three punts inside the 20 at Miami on Oct. 3 ... Punted four times for 167 yards (41.8 avg.) with a season-long of 58 yards at Buffalo on Nov. 7 ... Tied a career-high with nine punts for 370 yards (41.1 avg.), including a long of 53 yards, with one punt dropped inside the 20 against Baltimore on Nov. 14 ... Had five punts for 221 yards (44.2 avg.) with a long of 55 yards at Pittsburgh on Dec. 12 ...

2003: Played in all 16 games in his second stint with Dallas and served as punter and primary kickoff specialist ... Punted 94 times for 3,665 yards (39.0 avg.) with a long of 59 yards and 25 punts inside the 20-yard line ... Had season-long 59-yard punt and averaged 43.5 on four punts against Washington on Nov. 2 ... Punted eight

times with a career-high five punts downed inside the 20 against Buffalo on Oct. 6 ...

CAT FACT

Toby's wife Nikki, spent the 1995 season as a member of the Dallas Cowboys cheerleaders

2002: Played in all 16 games and recorded a 41.9 average on 61 punts with a career-best 36.9 net average ... Had three punts for 147 yards (49.0 avg.) with a long of 52 yards against Pittsburgh on Oct. 6 ... Punted a season-high eight times for 372 yards (46.5) avg.) with one punt downed inside the 20 at Carolina on Nov. 10 ... Dropped three of five punts inside the 20 at Baltimore on Dec. 8 ...

2001: Handled both punting and kickoff duties in all 16 games ... Finished with a 41.8-yard average on 76 punts (3,180 yards) and dropped 25 punts inside the 20yard line ... Punted eight times for 348 yards (43.5 avg.) with two punts inside the 20 and a long of 57 yards at Carolina on Oct. 14 ... Downed a season-high four punts inside the 20-yard line against the New York Jets on Nov. 4 ...

2000: Punted 74 times for 3,043 yards (41.1 avg.) with 22 punts downed inside the 20yard line ... Tied for fourth on the team with 11 special teams tackles ... Punted seven times for 340 yards (48.6 avg.) with a long of 58 yards against Detroit on Sept. 3 ... Placed four of seven punts inside the



20 against Philadelphia on Sept. 24 ... Tied a postseason high with six punts in the NFC Wild Card Game against St. Louis on Dec. 30 ...

1999: Ranked second in the NFC and seventh in the NFL with a 43.2 yard average on 81 punts ... Placed 24 punts inside the 20yard line ... Served as primary kickoff specialist and recorded 12 touchbacks on 71 kickoffs while forcing opponents to a starting field position on the 24-yard line, second-best in the NFL ... Concluded the season with 11 of his final 20 punts landing inside the 20-yard line ... Recorded at least one punt of 50-plus yards in 14 of 17 games ... Tied a career-high with five punts dropped inside the 20 at Philadelphia on Oct. 10 ... Averaged a season-high 53.3 yards on four punts against Washington on Oct. 24, earning him NFC Special Teams Player of the Week honors ...

1998: Punted 77 times for 3,342 yards (43.4 avg.) to tie for seventh in NFC punting average ... Established career-highs with 31 punts downed inside the 20-yard line and 17 touchbacks on kickoffs ... Opponent's average starting field position following kickoffs was 22.4 yards, the lowest in the NFL ... Had a career-high four touchbacks on kickoffs at Denver ... Averaged 46.5 yards on seven punts at New Orleans on Dec. 6, including three punts dropped inside the 20 ...

1997: Set a Cowboys rookie record for punts in a season with 86 while his 41.8-yard average was the third-highest among rookie punters in team history ... Also served as kickoff specialist and recorded 12 touchbacks ... Helped Dallas lead the NFL with an opponent's average starting field position at the 22.5 yard line ... Established a club record by averaging 55.3 yards a punt on six punts (332 yards) against Chicago on Sept. 28. Had 72-yard punt, the second-longest punt in the NFC in 1997 ... Downed five of six punts inside the 20 on Monday Night Football at Washington on Oct. 13 ...

COLLEGE: Was All-Big West first-team as a senior after registering 44.3 yard average on 89 punts, which ranked 15th in the nation ... Had 27 punts of 50-plus yards as a senior ... Recorded a career-long 92-yard punt against Vanderbilt ... Ranked 19th in the nation as a junior with a 42.1 yard average on 78 punts ... Inducted into the North Texas Athletic Hall of Fame in 2003 ... Earned a degree in kinesiology.

PERSONAL: Married (Nikki) ... Resides in Dallas, Texas ... Attended Jacksonville High in Texas ... Named all-state, all-east and all-district selection as a senior kicker ... Averaged 38.5 yards a punt while converting 30 of 32 extra point attempts and five of eight field goals as a senior ... Full name: Toby Lee Gowin.

TOBY GOWIN'S NFL STATISTICS

		RE	GULAI	R SEAS	DN				
				GROSS	NET		IN		
PUNTING	GP/GS	NO	YDS	AVG	AVG	TB	20	LG	BK
1997 Dallas	16/ 0	86	3,592	41.8	35.4	9	26	72	0
1998 Dallas	16/ 0	77	3,342	43.4	36.6	14	31	65	1
1999 Dallas	16/ 0	81	3,500	43.2	35.1	10	24	64	0
2000 New Orleans	16/ 0	74	3,043	41.1	32.3	8	22	58	0
2001 New Orleans	16/ 0	76	3,180	41.8	35.8	7	25	62	0
2002 New Orleans	15/ 0	61	2,553	41.9	36.9	6	15	59	0
2003 Dallas	16/ 0	94	3,665	39.0	34.9	8	25	59	0
2004 New York Jets	16/ 0	80	3,057	38.2	33.5	8	22	58	0
NFL totals: 8 years	127/ 0	629	25,932	41.2	35.0	70	190	72	1

ADDITIONAL STATISTICS: Special teams tackles: 4 in 1997, 2 in 1998, 5 in 1999, 11 in 2000, 7 in 2001, 3 in 2002, 3 in 2003, 8 in 2004; Rushes: 1 for 33 yards in 1998; 1 for 5 yards in 2000; 0-1 FG in 1997

DOCTCEACON

				rusia	EAJUIT						
					GROSS	NET		IN			
	PUNTING	GP/GS	NO	YDS	AVG	AVG	TB	20	LG	BK	
	1998 Dallas	1/ 0	6	248	41.3	39.5	0	4	50	0	
	1999 Dallas	1/ 0	4	182	45.5	38.3	1	1	56	0	
	2000 New Orleans	2/ 0	11	441	40.1	30.6	1	3	50	0	
	2003 Dallas	1/ 0	7	252	36.0	34.1	0	1	51	0	
	2004 New York Jets	2/ 0	11	430	39.1	30.4	2	3	54	0	
3	NFL totals: 8 years	7/ 0	39	1,553	39.8	33.3	4	12	56	0	_



HOW ACQUIRED: UFA 2004 (CAROLINA)
NFL EXPERIENCE: 7TH YEAR

37 DEON GRANT SAFETY

GAMES PLAYED/STARTED: 2000 (IR), 2001 (16/16), 2002 (16/16), 2003 (16/16, 4/4), 2004 (16/16), 2005 (16/16, 1/1)

NFL TOTALS: 80 games, 80 starts

JAGUARS TOTALS: 32 games, 32 starts

POSTSEASON TOTALS: 5 games, 5 starts

TRANSACTIONS: Originally drafted by Carolina in the second round (57th overall) of the 2000 draft ... Signed as an unrestricted free agent on 3/11/04.

PRO: Gifted athlete with great instincts for making plays on the ball ... Took over the starting job at free safety after signing with the Jaguars as an unrestricted free agent on March 11, 2004 ... Reunited with his former defensive coordinator from Carolina in Jack Del Rio ... Durable player has started all 32 games with the Jaguars and 80 consecutive games after spending his entire rookie campaign on injured reserve after fracturing his left hip ... Collected three interceptions and 1.5 sacks with the Jaguars in 2005 ... Ranked second on the Panthers defense with five interceptions in 2001, helping the defense set a team single-season record and tie for third in the NFL with 24 interceptions ... Gained valuable postseason experience in 2003 during the Panthers run to the Super Bowl ... Helped the Jaguars tie a franchise record with 19 interceptions in 2005 ...

2005: Started 16 games for the fifth consecutive season, and ranked fourth on the team with 90 tackles (69 solo) ... Ranked tied for third on the team with three interceptions, and totaled 1.5 sacks and 12 passes defensed ... One of three Jaguars defensive backs who started every game, along with LCB Rashean Mathis and RCB Kenny Wright ... Recorded a team-high 10 tackles (six solo) along with Mike Peterson in a postseason start at New England on Jan. 7 ... Began season with best game of the year against Seattle on Sept. 11 with five solo tackles, one interception and a half sack both off Matt Hasselback ...

CAT FACTS

- Deon was rated the top defensive back in the country by the Sporting News following his senior campaign at Josey High in Augusta, Ga.
- Made a remarkable comeback from a fractured and dislocated hip in 2000, to finish second on the team in interceptions with five in 2001

Collected second interception off Jamie Martin along with five tackles on Oct. 31 at St. Louis ... Recorded six solo tackles and one sack of David Carr on Nov. 6 vs. Houston ... Tied season-high with nine solo tackles and one Kurt Warner interception on Nov. 27 at Arizona ... Tallied nine total tackles on Dec. 11 vs. Indianapolis (eight solo) and on Jan. 1 vs. Tennessee (six solo) ...

2004: Started 16 games for the fourth consecutive season, registering his third-highest career tackle total with 84 (63 solo) and ranked sixth on the team ... Recorded two interceptions, one fumble recovery, one sack and 11 passes defensed ... One of four Jaguars defensive backs that started every game in 2004, along with SS Donovin Darius, LCB Rashean Mathis and RCB Dewayne Washington, marking only the second time that has been accomplished in Jaguars history



(1999) ... Recorded seven tackles and two passes defensed in a win at Indianapolis on Oct. 24 ... Set season-highs with eight tackles against Kansas City on Oct. 17 and at Houston on Oct. 31 ... Started his 60th consecutive game against Pittsburgh on Dec. 5 and responded with seven tackles and a nine-yard sack of Ben Roethlisberger ... On Dec.19 against Green Bay in Lambeau Field made a spectacular interception off Brett Favre in the back of the endzone to thwart the Packers' comeback attempt and also recovered a fumble ... In home-finale against Houston on Dec. 26 picked off a David Carr pass to mark the eighth time a Jaguars defender has had back-to-back games with an interception ... Finished the season at Oakland on Jan. 2 with his 64th consecutive start in the NFL

2003: Started 16 games for the third consecutive season, registering a careerhigh 105 tackles in addition to 13 passes defensed, five quarterback hurries, three interceptions, one sack and one fumble recovery in final season in Carolina ... Started at free safety on Sept. 28 vs. Atlanta and led the team with a careerhigh 12 tackles in addition to two quarterback hurries. Named AP defensive player of the week. ... Accounted for five tackles, two passes defensed and his first interception of the season Nov. 23 at Dallas, Interception came off Dallas guarterback Quincy Carter on a Hail-Mary to close out the first half, ... On Dec. 7 at Atlanta, was second on the team with 10 tackles in addition to two passes defensed, one interception and his first sack of the season. Sack and interception came against Falcon quarterback Michael Vick, Interception came with 14 seconds left in regulation on the three yard line to send the game into overtime. ... In the season finale Dec. 28. led the defensive backs with six tackles in addition to two quarterback hurries, one batted pass and his third interception of the season ... Interception came off Giants guarterback Jesse Palmer. Played key role in limiting Giants to 175 yards total offense. ... Started all four postseason contests including Super Bowl XXXVIII, where he collected eight tackles and one pass defensed ... Finished the postseason notching 31 tackles, one quarterback hurry, 3 passes defensed and one interception ...

2002: Started all 16 games at free safety ... Produced 83 tackles in addition to finishing second on the team with three interceptions and 15 passes defensed ... Had one forced fumble and one fumble recovery for a defense that ended the season without allowing an individual 300-yard passer and ranked fourth in pass defense, the highest ranking in team history ... The unit also ranked second in the NFL in third down efficiency and fifth in opposing quarterback rating. Earned his first career NFC Defensive Player of the Week recognition at Minnesota on Sept. 22 after recording a team-record three interceptions off Vikings quarterback Daunte Culpepper ...

2001: After spending his rookie season on injured reserve, was one of three Panthers defensive players to start all 16 games ... Finished the season ranked second on the team with five interceptions and 12 passes defensed ...

JAGUARS IN ELITE COMPANY ON DEFENSE

The Jaguars rank sixth in the NFL in rushing yards allowed from 2003-2005. The Jaguars have allowed only eight opposing players to rush for 100 yards from 2003-05 (48 games), the second-best in the NFL during that time. Only three players rushed for 100-plus rushing yards against the Jaguars in 2005 (Edgerrin James, Colts; Mike Anderson, Broncos; Steven Jackson, Rams). Here's the list of fewest NFL rushing yards allowed and 100-yard rushers allowed from 2003-05:

ı	RUS	SHING YARDS ALLOWED	(2003-05)	100-YE	RUSHERS ALLOWE	D (2003-05)
ı	RK	TEAM	YARDS	RK	TEAM F	RUSHERS
ı	1.	Pittsburgh Steelers	4,303	1.	Pittsburgh Steelers	6
	2.	Denver Broncos	4,389	2.	Jacksonville Jaguar	rs 8
	3.	New England Patriots	4,398	3.	Dallas Cowboys	9
10	4.	San Diego Chargers	4,717		Denver Broncos	9
	5.	Baltimore Ravens	4,754	5.	New England Patriots	s 10
	6.	Jacksonville Jaguars	4,793		San Diego Chargers	10
100					Baltimore Ravens	10



Recorded 74 tackles, one sack and two special teams tackles ... Helped the defense tie for third in the NFL and set a team single-season record with 24 interceptions ... Team's 36 take-aways tied for the second-highest total in team history, equaling the 1995 total ... Made two interceptions in finale vs. New England Jan. 6

2000: Dislocated and fractured left hip during seven-on-seven drills in a training camp practice against the Detroit Lions (7/26) and was placed on injured reserve on Aug. 20.

COLLEGE: A first-team All-America selection by The Sporting News, Football News, Walter Camp and the American Football Coaches Association and a second team pick by The Associated Press ... All-SEC first team choice, the Associated Press SEC Defensive Player of the Year and a finalist for the Jim Thorpe Award, given annually to the nation's top defensive back as a junior in 1999. Led the nation with nine interceptions, the second highest total in Tennessee history, which he returned for 167 yards, the third highest single season total in school annals, and a touchdown. Starter in all 12 contests, he finished second on the team with 69 tackles, eight passes defensed and a forced fumble while posting three two-interception contests ... Started all 12 games at free safety as a sophomore and registered 62 tackles, five interceptions, two fumble recoveries and six passes defensed, helping the Volunteers claim a national championship in 1998 ... Appeared in every game as a freshman in 1997, accounting for 10 tackles and a forced fumble ... Majored in electrical engineering.

PERSONAL: Single with one daughter, DeYon Imorie Grant ... Lives in Atlanta, Ga. ... Attended Josey High in Augusta, Ga., where he was a first-team USA Today All-America and rated the best defensive back in the country and the ninth ranked defender overall by The Sporting News after posting 99 tackles, six interceptions, five forced fumbles and four fumble recoveries as a senior in 1996, playing both cornerback and free safety ... Caught 28 passes for 622 yards with eight touchdowns in his final year ... Joined teammates by supporting Thanksgiving outreach events ... Supports teammates community efforts ... Served as a celebrity shopper in first annual Shop With the Jaguars holiday event benefiting local community agencies ... Full name: Deon D'Marquis Grant.

DEON GRANT'S NFL STATISTICS

	R	EGUL/	AR SEA	SON				
TACKLES	GP/GS	TKL	SOLO	ASST	ST	SACKS	FF	FR
2000 Carolina	Injur	ed Res	erve					
2001 Carolina	16/16	74	48	26	2	1.0	0	0
2002 Carolina	16/16	83	57	26	0	0.0	1	1
2003 Carolina	16/16	105	68	37	0	1.0	0	1
2004 Jacksonville	16/16	84	63	21	0	1.0	0	1
2005 Jacksonville	16/16	90	69	21	0	1.5	0	0
NFL totals: 6 years	80/80	436	305	131	2	4.5	1	3
Jaguars totals: 2 yrs	32/32	174	132	42	0	2.5	0	1
INTERCEPTIONS	GP/GS	NO	YDS	AVG	LG	TD		
2000 Carolina	Injur	ed Res	erve					
2001 Carolina	16/15	5	96	19.2	43	0		
2002 Carolina	16/16	3	16	5.3	10	0		
2003 Carolina	16/16	3	25	8.3	25	0		
2004 Jacksonville	16/16	2	4	2.0	4	0		
2005 Jacksonville	16/16	3	29	9.7	29	0		
NFL totals: 6 years	80/80	16	170	10.6	43	0		
Jaguars totals: 2 yrs	32/32	5	33	8.3	29	0		

POSTSEASON

TACKLES	GP/GS	TKL	SOLO	ASST	INT	SACKS	FF	FR
2003 Carolina	4/4	31	19	12	1	0.0	0	0
2005 Jacksonville	1/1	10	6	4	0	0.0	0	0
NFL totals: 2 years	5/5	41	25	16	1	0.0	0	0

HEIGHT: 246 WEIGHT:

FLORIDA A&M COLLEGE: BIRTHDATE: MAY 21, 1979

BIRTHPLACE: FORT LAUDERDALE, FLORIDA HOW ACQUIRED: FIRST-YEAR FREE AGENT 2003

NFL EXPERIENCE: **3RD YEAR**



VETERANS

92

QUINN GRAY QUARTERBACK

GAMES PLAYED/STARTED: 2003 (0/0), 2004 (0/0), 2005 (1/0, 0/0)

NFL TOTALS: 1 game, 0 starts

POSTSEASON TOTALS: 0 games, 0 starts

TRANSACTIONS: Signed as an undrafted rookie free agent 4/21/02.

PRO: Talented young guarterback with a strong arm who has filled role as third guarterback for the last three seasons ... Saw first NFL action in season finale in 2005 passing for 100 yards and two touchdowns ... Appeared in NFL Europe in 2003 and led the Frankfurt Galaxy to the World Bowl ...

2005: Won the third quarterback job in training camp and spent the entire season on the active roster ... Saw action in first NFL game in season-finale against Tennessee on Jan. 1 ... Completed eight of 14 passes for 100 yards and two touchdowns with no interceptons for a passer rating of 119.0 ... Connected with Matt Jones on a 10-yard touchdown pass and to Ernest Wilford on a 14-yard touchdown ... Rushed three times for one yard ... Served as backup quarterback for David Garrard for five games while Byron Leftwich was out with ankle injury ... Was inactive as third quarterback for postseason contest on Jan. 7 at New England ...

2004: Won the third quarterback job in training camp and spent the entire season on the active roster ... Did not see any action on the season ... Served as backup quarterback for David Garrard for two games while Byron Leftwich was out with injury ...

2003: First-year quarterback who was signed off practice squad to the 53-man roster on Dec. 20 ... Was inactive for two games Dec. 21 vs. New Orleans and Dec.

CAT FACT

 One of three African-American QBs, along with Byron Leftwich and David Garrard, on the same opening day roster for the first time in NFL history in 2004

28 at Atlanta ... Allocated to NFL Europe League in the spring of 2003 and led the Frankfurt Galaxy to the championship ...

2002: Went to training camp with Jaguars ... Appeared in the fourth quarter of three preseason games, completing five of eight passes for 55 yards and one interception ... Waived in final cuts on Sept. 2 ... Originally signed as an undrafted rookie on April 21.

COLLEGE: Played in 39 games and finished career with 7,368 passing yards and 57 TDs ... Started every game as a senior in 2001, completing 210 of 415 passes for 2,717 yards and 19TDs ... Graduated with a degree in physical education.

PERSONAL: Single ... Lives in Fort Lauderdale ... Attended Dillard High in Fort Lauderdale, where he earned All-District and All-Region honors ... Lettered in football, basketball and baseball as a pitcher ... Served as a celebrity judge at The Bridge of NE Florida talent show ... Participated in Operation Blessing ... Full name: Quinn Gray.

QUINN GRAY'S NFL STATISTICS

REGULAR SEASON

PASSING GP/GS **CMP YDS LG RTG** 2005 Jacksonville 57.1 100 2 O 26 119.0 1/ 0 14

YDS AVG **SACKED** RUSHING GP/GS NO LG TD 3 1 0.3 3 Λ 1-7



IH	E J	AGl	JAR	SR	ECC)KD	WHI	EN.	• •			
	'95	'96	'97	'98	'99	'00	'01	'02	'03	'04	'05	TOTAL
Jaguars play at home	2-6	7-1	7-1	7-1	7-1	4-4	3-5	3-5	5-3	4-4	6-2	55-33
Jaguars play on the road	2-6	2-6	4-4	4-4	7-1	3-5	3-5	3-5	0-8	5-3	6-2	39-48
Jaguars play on grass field	3-8	8-3	10-2	9-2	10-2	5-8	5-9	6-8	5-7	7-6	11-2	79-58
Jaguars play on artificial turf	1-4	1-4	1-3	2-3	4-0	2-1	1-1	0-2	0-4	2-1	1-2	16-25
Jaguars play in a dome	1-1	1-2		0-1	1-0	0-1	1-0	0-1	0-2	1-1	0-2	5-11
Jaguars score first	4-1	7-2	8-2	8-2	9-1	5-6	4-2	4-4	3-3	6-0	8-1	67-24
Opponent scores first	0-11	2-5	3-3	3-3	5-1	2-3	2-8	2-6	2-8	3-7	4-3	28-59
Jaguars score on first poss.	4-3	6-1	6-2	3-2	5-1	3-1	2-2	3-0	0-2	3-0	6-0	41-13
Jaguars score 20+ points	3-4	8-3	9-3	11-1	11-0	5-3	3-4	6-3	4-1	5-1	11-1	76-24
Jaguars score less than 20 pts	1-8	1-4	1-2	0-4 6-2	3-2	2-6	3-6 6-2	0-7 4-1	1-9	4-6 7-2	1-3	17-57
Jaguars allow less than 20 pts Jaguars allow 20+ points	3-3 1-9	6-3 3-4	6-0 5-5	5-3	10-0 4-2	6-2 1-7	0-2	2-9	3-2 2-9	7-2 2-5	8-1 4-3	65-18 29-64
Games decided by ≤ 7 points	3-5	7 - 5	4-4	5-2	4-1	2-5	3-6	3-8	4-6	8-3	8-2	52-47
Games decided by ≤3 points	2-2	4-2	2-0	1-2	3-1	1-3	0-3	2-5	1-2	5-2	3-1	24-23
Jaguars lead after 1st qr.	4-2	6-0	7-2	8-2	6-1	4-2	4-1	4-3	2-0	4-0	8-0	57-13
Jaguars trail after 1st qr.	0-8	3-3	2-2	2-3	3-1	2-5	0-6	2-6	1-9	2-6	3-2	20-51
Jaguars lead at halftime	4-1	4-0	10-1	7-1	9-1	6-3	4-2	6-2	3-2	5-0	6-0	64-13
Jaguars trail at halftime	0-9	4-6	0-4	3-3	3-1	0-5	1-6	0-6	1-8	4-6	6-3	22-57
Jaguars tied at halftime	0-2	1-1	1-0	1-1	2-0	1-1	1-2	0-2	1-1	0-1	0-1	8-12
Jaguars lead after 3rd qr.	2-1	6-1	10-1	9-1	11-1	7-3	5-3	6-1	3-2	7-1	9-2	75-17
Jaguars trail after 3rd qr.	2-11	3-5	1-4	2-3	2-1	0-5	1-6	0-7	1-7	2-6	2-2	17-58
Score tied after 3rd quarter		0-1		0-1	1-0	0-1	0-1	0-2	1-2		1-0	3-8
Goes into overtime		1-1	0-1			1-0				1-0	2-0	5-2
Jaguars have plus-T.O. ratio	3-3	5-1	7-2	7-2	9-0	6-2	3-3	5-3	2-2	7-0	8-2	62-20
Jaguars have minus-T.O. ratio	0-7	0-5	1-3	1-3	2-2	1-7	2-5	0-3	1-6	0-2	1-2	9-45
Turnover ratio even	1-2	4-1	3-0	3-0	3-0		1-2	1-4	2-3	2-5	3-0	23-17
Jaguars have 30:00+ T.O.P.	2-5	6-5	8-1	4-1	11-1	6-5	4-1	4-3	5-5	5-5	9-2	64-34
Jaguars have < 30:00 T.O.P.	2-7	3-2	3-4	7-4	3-1	1-4	2-9	2-7	0-6	3-2	3-2	29-48
Taylor has 25 + carries				3-0	2-0	3-1		0-2	4-1	0-1	1-0	13-5
Taylor runs for 100 yards		4-0	5-1	5-1 3-2	3-0 7-2	5-4 2-3	3-3	2-3 1-1	4-3 2-0	3-2 2-2	2-1 1-2	24-14 30-16
Smith has 100 yards receiving Leftwich has 300 yds passing		4-0	J-1	3-2	1-2	2-3	3-3	1-1	1-0	1-2	1-2	2-2
Jaguars have 300 net pass. yds	2-2	4-0	1-0	4-0	0-2	2-1		1-0	1-0	0-2		12-6
Jaguars have a 100-yd rusher	22	1-1	1-0	7-1	5-0	5-4	0-1	2-3	4-3	3-2	5-1	33-14
Jaguars have a 100-yd rec.	0-2	4-3	6-2	2-1	4-2	5-5	3-3	0-2	2-1	2-2	3-3	31-26
Jaguars have 2 100-yd rec.		1-1	0-1	1-1	3-0	0-1	0-1					5-5
Jaguars win coin toss	2-4	4-1	6-1	6-3	6-0	7-5	0-1	2-4	3-4	3-3	3-3	45-34
Jaguars lose coin toss	2-8	5-6	5-4	5-2	8-2	0-4	3-4	4-6	2-7	6-4	9-1	49-48
In August			1-0									1-0
In September	0-4	2-3	2-1	4-0	2-1	2-2	2-1	2-1	0-4	3-0	2-1	21-18
In October	3-2	1-3	2-2	1-2	4-0	1-4	0-3	1-3	1-2	2-3	2-2	18-26
In November	0-3	2-1	4-1	4-1	4-0	2-1	1-3	2-2	2-3	1-2	4-0	26-17
In December	1-3	4-0	2-1	2-2	3-1	2-2	3-2	1-4	2-2	2-2	3-1	25-20
In January					1-0	0.4	0-1			1-0	1-0	3-1
On Saturday	0.4	4.0		0.4	0-1	0-1		0.4	4.0	0.4	1-0	1-2
On Sunday night	0-1	1-0	4.0	0-1	1-0	1-1	0.4	0-1	1-0	0-1	1-0	5-5
On Monday night			1-0	2-0	2-0	0-2	0-1					5-3
On Thursday night Kickoff is 1:00/12:30 Eastern	3-8	7-3	6-3	7-3	1-0 8-1	3-5	0-1 6-4	4-6	3-11	7-5	9-4	1-1 63-53
Kickoff is 4:00/4:05/4:15 EST	1-3	7-3 1-4	6-3 4-2	7-3 2-1	2-1	3-0 3-1	0 -4 0-4	4-6 2-3	1-0	7-5 2-1	9 -4 2-0	20-20
Kickoff is 8:00/8:20/8:35 EST	0-1	1-0	42	2-1	2-0	1-1	0-4	2-3 0-1	1-0	0-1	1-0	8-6
Kickoff is 9:00 EST	V 1		1-0	- '	2-0	0-2	0-1	· ·		0.1	. 0	3-3
Jaguars vs. AFC South teams								1-5	2-4	2-4	4-2	9-15
Jaguars vs. AFC North teams								1-3	0-1	0-1	4-0	5-5
Jaguars vs. AFC East teams								1-0	0-4	1-0	1-0	3-4
Jaguars vs. AFC West teams								1-0	1-0	3-1	0-1	5-2
Jaguars vs. NFC South teams									2-2			2-2
Jaguars vs. NFC North teams										3-1		3-1
Jaguars vs. NFC East teams								2-2				2-2
Jaguars vs. NFC West teams											3-1	3-1
							- 29	- 1	1250		De la	e levis

HEIGHT: 6-1 WEIGHT: 245

COLLEGE: WISCONSIN BIRTHDATE: AUGUST 10,

BIRTHDATE: AUGUST 10, 1979
BIRTHPLACE: BERLIN, WISCONSIN

HOW ACQUIRED: UFA 2006 (NEW YORK GIANTS)

NFL EXPERIENCE: 5TH YEAR



55 NICK GREISEN LINEBACKER

GAMES PLAYED/STARTED: 2002 (8/1, 1/0), 2003 (15/0), 2004 (15/7), 2005 (16/13, 1/1)

NFL TOTALS: 54 games, 21 starts

POSTSEASON TOTALS: 2 games, 1 start

TRANSACTIONS: Originally drafted by the New York Giants in the fifth round (152nd pick overall) of the 2002 draft ... Signed as an unrestricted free agent on 4/28/06.

PRO: Veteran linebacker who signed with the Jaguars as an unrestricted free agent on April 28 after spending first four seasons with the New York Giants ... Versatile linebacker who can play all three positions ... Has started 21 of 54 career games and excels on special teams ... Recorded a career-high 79 tackles (60 solo) in 2005 with three forced fumbles in 13 starts ... Will compete for the starting outside linebacker position opposite Daryl Smith ... Originally a fifth round draft pick (152nd pick overall) of the Giants out of Wisconsin ...

2005: Played in all 16 games with 13 starts at weakside linebacker ... Finished the season with a career-high 79 tackles (60 solo), one sack, five passes defensed. three forced fumbles and three fumble recoveries ... Also recorded 10 tackles on special teams ... Started at weakside linebacker and finished with seven tackles (four solo) in the NFC Wild Card Game vs. Carolina on Jan. 8. Left game in the second quarter with a burner but later returned ... Started at weakside linebacker and had a team-high eight solo tackles at Oakland on Dec. 31 ... Started at weakside linebacker and finished with a team-high nine tackles (eight solo) and a sack of Mark Brunell at Washington on Dec. 24 ... Started at weakside linebacker and finished with seven solo tackles and a fumble recovery vs. Kansas City on Dec. 17 ... Finished with a team-high 10 tackles (eight solo) and a recovered fumble at Dallas on Oct. 16 ...

2004: Played in 15 games with seven starts ... Finished the season with 72 tack-

les (53 solo), two sacks, one forced fumble, one fumble recovery, six passes defensed and nine special teams tackles ... Started at weakside linebacker and had five solo tackles, one sack off Jon Kitna and a forced fumble at Cincinnati on Dec. 26 ... Started at weakside linebacker and finished with a team and career-high 15 tackles (13 solo) and one

CAT FACTS

- Nick participated in PGA Tour professional Fred Funk's charity golf tournament benefiting J.T. Townsend
- Nick lettered in football, baseball, basketball, track and wrestling as a senior in 2001

sack off Ben Roethlisberger vs. Pittsburgh on Dec. 18 ... Started at weakside linebacker and had a team-high 10 tackles (five solo) vs. Atlanta on Nov. 21 ... Started at weakside linebacker and finished with eight tackles (three solo), two passes defensed and a fumble recovery vs. Chicago on Nov. 7 ...

2003: Played in 15 games with most of playing time on special teams ... Finished the season fourth on the team in special teams tackles with 15 ... Missed the season opener vs. St. Louis on Sept. 7 due to a hamstring injury that he suffered during training camp ... Finished with a team-high three special teams tackles at Atlanta on Nov. 9 ... Finished with two



special teams tackles and returned a kickoff 13 yards vs. Miami on Oct. 5 ...

2002: Played in eight regular season games with one start and played in NFC Wild Card game in San Francisco ... Missed eight games with a stress fracture in his foot ... Finished season with four defensive tackles (two solo) and three special teams tackles ... Saw action at linebacker in the fourth quarter vs. Dallas on Dec. 15 and finished with three tackles ... Made first career start at middle linebacker at Washington on Dec. 8 in place of Mike Barrow, who was inactive due to a concussion. Had his first career sack of Danny Wuerffel, forced fumble and fumble recovery on the same play. ... Originally a fifth round draft pick (152nd pick overall).

COLLEGE: Two-year starter at Wisconsin ... Finished career with 337 tackles (201 solo), 11 sacks, 33 stops for losses and five interceptions ... All-Big 10 Conference first-team choice as a senior ... Started every game, leading the team with a career-high 167 tackles (101 solos), including four sacks and 17 stops for losses ... Intercepted two passes and caused one fumble ... All-Big 10 Conference first-team choice by the media as a junior ... Became the first Badger to lead the conference in tackles since former Giant Pete Monty in 1996 ... Recorded 146 tackles (90 solo) with six sacks and 14 stops for losses ... Intercepted three passes ... Played in every game as a reserve inside linebacker in 1999, recording 10 tackles with one sack ... Played in five games in 1998 as a freshman, missing close to half of the season with a pulled left hamstring ... Finished

with 14 tackles (6 solo) and a stop for a 2-yard loss ... Majored in agricultural business.

PERSONAL: Single ... Lives in Sturgeon Bay, Wisc. ... Super Prep regional All-America at Sturgeon Bay (Wis.) High ... Earned first-team all-state by the Milwaukee Journal Sentinel ... Packerland Conference Back of the Year ... Participated in Wisconsin Shrine Game ... Had 115 tackles in his senior year and a career-best 155 stops and five fumbles caused as a junior ... Holds the school records for longest punt (79 yards) and single-game rushing (265 yards on 10 carries) ... Career total of 1,397 yards rushing, 742 yards receiving, 19 TDs, 335 tackles and six fumbles recovered ... In 2005, read to students at PS #1 in West New York for "Read Across America," honored local volunteers as the host of the Giants Community Quarterback Luncheon and attended the Police Athletic League of NYC's "SportsNite" fundraiser ... Participated in the Giants Foundation Golf Outing ... Attended the Giants' Ronald McDonald House fundraiser dinner ... Participated in Giants' "Iron Chefs" cooking competition ... Attended Giants Jingle Jam, handing out new coats, backpacks, and toys to 750 New Jersey foster kids ... Made a financial contribution to Habitat for Humanity International's Katrina Relief Fund ... Joined teammates by making a contribution toward Thanksgiving and holiday outreach events hosted by the Giants' players ... In 2005, attended the Giants Jingle Jam, handing out new coats, backpacks, and toys to 750 New Jersey foster kids ... Full name Nick Greisen.

NICK GRIESEN'S NFL STATISTICS

REGULAR SEASON									
TACKLES	GP/GS	TKL	SOLO	ASST	ST	SACKS	FF	FR	
2002 New York Giants	8/ 1	4	2	2	3	1.0	1	1	
2003 New York Giants	15/ 0	0	0	0	15	0.0	0	0	
2004 New York Giants	15/ 7	72	53	19	9	2.0	1	1	
2005 New York Giants	16/13	79	60	19	10	1.0	3	3	
NFL totals: 4 years	54/21	155	115	40	37	4.0	5	5	

ADDITIONAL STATISTICS: 2 kickoff returns for 26 yards in 2003

	POSTSEASON							
TACKLES	GP/GS	TKL	SOLO	ASST	ST	SACKS	FF	FR
2002 New York Giants	1/0	0	0	0	1	0.0	0	0
2005 New York Giants	1/1	7	4	3	0	0.0	0	0
NFL totals: 2 years	2/1	7	4	3	1	0.0	0	0



TEXAS SOUTHERN COLLEGE: **BIRTHDATE: JANUARY 20, 1981**

BIRTHPLACE: **NEW ORLEANS, LOUISIANA** HOW ACQUIRED: **ROOKIE FREE AGENT 2003**

NFL EXPERIENCE: **4TH YEAR**



CORTEZ HANKTONWIDE RECEIVER

GAMES PLAYED/STARTED: 2003 (16/0), 2004 (12/0), 2005 (6/0, 0/0)

NFL TOTALS: 34 games, 0 starts

POSTSEASON TOTALS: 0 games, 0 starts

TRANSACTIONS: Signed as an undrafted rookie free agent 4/29/03.

PRO: Quick, young wide receiver who emerged as a significant third-down threat ... Excellent route runner who also has the ability to get downfield ... Will compete for roster spot at wide receiver behind Reggie Williams, Matt Jones and Ernest Wilford ... One of only four Jaguars to play in all 16 games as an undrafted rookie, joining FB Patrick Washington (2001), PK Seth Marler (2003), and TE Brian Jones (2004) ...

2005: Played in six games ... Finished with three catches for 15 yards ... Missed 10 games with an ankle injury ... Caught all three passes in season-finale against Tennessee on Jan. 1 ... Was inactive in postseason contest at New England on Jan. 7 ...

2004: Played in 12 games ... Tenth on team with nine catches for 81 yards and two touchdowns ... Added four special teams tackles ... Caught first NFL touch-

CAT FACT

Last fall, Cortez met with displaced naval reservists from his hometown of New Orleans at NAS JAX. The reservists were assisting in relief efforts from Hurricane Katrina.

down on a seven-yard pass from Byron Leftwich at San Diego on Oct. 10 ... Set season highs with three catches for 28 yards and the game-winning touchdown against Kansas City on Oct. 17 ... Had three receptions for 27 yards vs. Tennessee on Nov. 21 ...

2003: Played in all 16 games ... Registered 17 catches for 166 yards which tied for sixth on team ... Saw

UNDRAFTED ROOKIES ON OPENING DAY ROSTERS

YEAR	PLAYER
1995	TE Gordon Laro
1996	CB Rashid Gayle
1997	CB Kevin Devine, DE Jabbar Threats
1998	None
1999	FB Stacey Mack
2000	None
2001	RB Elvis Joseph, WR Randal Williams, FB Patrick Washington
2002	None
2003	PK Seth Marler, WR Cortez Hankton, DT Matt Leonard
2004	TE Brian Jones, CB David Richardson
2005	G Dan Connolly, RB/KR Derrick Wimbush



action in first NFL game on Sept. 7 at Carolina ... Played as fourth WR and on special teams ... Played as third WR Sept. 14 vs. Buffalo after injury to Jermaine Lewis and caught three passes for 42 yards (16 long) ... Caught one pass for 16 yards to convert a third-and-12 play in third quarter scoring drive Nov. 9 vs. Indianapolis ... Had most productive game of the year against Houston Dec. 7 with season- and team-high four receptions for 49 yards.

COLLEGE: Three-year starter who established himself as one of Division I-AA's elite wide receivers ... Had career totals of 175 receptions for 3,400 yards and 30 TDs ... Started every game as a senior, catching 64 passes for 1,270 yards and 13

touchdowns ... Set school record with at least one TD catch in 10 consecutive games ... Led team with 61 receptions for 941 yards (15.4 average) and nine TDs as a junior ... Set school single-season record, as he averaged 24.9 yards a catch ... Totaled 33 receptions for 822 yards and three TDs ... Graduated with a degree in business management.

PERSONAL: Single ... Lives in New Orleans, La. ... Attended St. Augustine High in New Orleans ... Lettered in both football and track ... His cousin, Karl Hankton is a member of the Carolina Panthers ... Supports local military efforts and team sponsored events ... Full name: Cortez Hankton Jr.

CORTEZ HANKTON'S NFL STATISTICS

REGULAR SEASON										
RECEIVING	GP/GS	NO	YDS	AVG	LG	TD				
2003 Jacksonville	16/ 0	17	166	9.8	22	0				
2004 Jacksonville	12/ 0	9	81	9.0	14t	2				
2005 Jacksonville	6/ 0	3	15	5.0	8	0				
NFL totals: 3 years	34/ 0	29	262	9.0	22	2				

ADDITIONAL STATISTICS: Special teams tackles: 5 in 2003, 4 in 2004

	THE TEMP	ERATURE GAU	GE	
	WAR	MEST GAMES		
TEMPERATURE	DATE	OPPONENT	W/L	SCORE
88	Sept. 6, 1998	at Chicago	W	24-23
88	Sept. 20, 1998	at Tennessee	W	27-22
87	Sept. 8, 1996	vs. Houston	L	27-34
87	Sept. 29, 2002	vs. N.Y. Jets	W	28-3
87	Oct. 6, 2002	vs. Philadelphia	W	28-25
86	Sept. 14, 2003	vs. Buffalo	L	38-17
85	Sept. 7, 1997	vs. N.Y. Giants	W	40-13
85	Sept. 8, 2002	vs. Indianapolis	L	25-28
	COL	DEST GAMES		
TEMPERATURE	DATE	OPPONENT	W/L	SCORE
9	Dec. 17, 2000	at Cincinnati	L	14-17
12	Dec. 19, 2004	at Green Bay	W	28-25
23	Dec. 23, 2000	at New York Giants	L	25-28
24	Jan. 7, 2005	at New England	L	28-3
25	Dec. 14, 2003	at New England	L	13-27
26	Jan. 10, 1999 *	at New York Jets	L	24-34
27	Jan. 12, 1997 *	at New England	L	6-20
28	Dec. 4, 2005	at Cleveland	W	20-14
* Plavoff game)			

HEIGHT: 6-2 WEIGHT: 202

COLLEGE: MARSHALL

BIRTHDATE: OCTOBER 25, 1976
BIRTHPLACE: SENIOA, GEORGIA

HOW ACQUIRED: VETERAN FREE AGENT 2001

NFL EXPERIENCE: 6TH YEAR

2 CHRIS HANSON PUNTER



GAMES PLAYED/STARTED: 1999(1/0), 2000 (IR), 2001 (16/0), 2002 (16/0), 2003 (5/0), 2004 (16/0), 2005 (16/0)

NFL TOTALS: 70 games, 0 starts JAGUARS TOTALS: 69 games, 0 starts POSTSEASON TOTALS: 1 game, 0 starts

TRANSACTIONS: Originally signed by Cleveland as an undrafted rookie 4/23/99 ... Waived by Cleveland on 8/31/99 ... Signed by Green Bay to active roster on 9/1/99 ... Waived by Green Bay on 9/14/99 ... Signed by Green Bay to practice squad on 9/16/99 ... Released from practice squad by Green Bay on 10/12/99 ... Signed by Miami to practice squad on 12/29/99 ... Waived by Miami on 8/15/01 ... Signed as a veteran free agent on 8/18/01.

PRO: Strong, athletic punter who has developed into one of the best in the NFL ... Pro Bowler in 2002 ... In second Jaguars season, led AFC in both gross punting and net punting ... Second Jaguars punter to play in the Pro Bowl, joining Bryan Barker (1997) ... Second to Barker for Jaguars career record for gross punting average (43.5 yards) ... In 70 NFL games, has 356 career punts for 15,427 yards, with 43 touchbacks and 116 inside the 20, with a long of 74 ... Team's surprise player of 2001 when he had 37.1yard net average (fourth in NFL) and 43.6-yard gross average (sixth in NFL) ... Training camp pickup in 2001 who beat out a fifth-round draft choice (David Leaverton) for the job to replace Barker ... Left-footed punter had previous stints with Cleveland, Green Bay and Miami ... Punted for Packers in 1999 season opener and spent 2000 season on Dolphins' injured reserve list after suffering torn ACL in right (non-kicking) knee in NFL Europe ... Also holds for placekicks ...

2005: Played in all 16 games for the fourth time in five years ... Punted 82 times for 3,517 yards (42.9 avg.) with 11 touchbacks and set a team record with 33 punts inside the 20 ... Named AFC

Special Teams Player of the Month in Sept. ... In season-opener vs. Seattle on

CAT FACTS

- Chris is the second punter in team history to be voted to the Pro Bowl joining Bryan Barker in 1997
- Chris has donated personal funds to the CHILD Cancer Fund for each punt downed inside opponent's 20-yard line in the 2004 and 2005 seasons totaling \$6,100

Sept. 11, punted four times with three punts downed inside the 20 ... Had four of six punts inside the 20 at New York Jets on Sept. 25 ... Tied career-high with nine punts against Pittsburgh on Oct. 16 ... Recorded career-long punt of 74 yards on Nov. 20 at Tennessee ... Recorded five punts for 41.8-yard average in postseason contest at New England on Jan. 7 ...

2004: Played in all 16 games ... Punted 84 times for 3,592 yards (42.8 avg.) with nine touchbacks and 28 inside the 20 ... Finished with a net average of 35.5 ... In season-opener at Buffalo on Sept. 12, punted six times for 47-yard average,



with a career-long 69 yarder ... Set careerhigh with nine punts and four inside the 20 against Denver on Sept. 19 ... Had eight punts with three inside the 20 vs. Chicago on Dec. 12, and had seven punts in each of the final three games with eight downed inside the 20 ...

2003: Played in just five games before injuring his leg in a locker room accident Oct. 9 and going on injured reserve for the remainder of the season Oct. 10 ... Punted 23 times for 1,001 yards (43.5 avg.) with one touchback and four inside the 20 ... Had Jaguars first ever punt blocked at Carolina ...

2002: Voted to Pro Bowl (team's only player on AFC squad) ... Finished season first in AFC in both gross punting (44.2-yard average) and net punting (37.6 average) ... Had the most downed punts in the NFL (18) ... Set career highs for gross and net punting, fewest touchbacks (10) and most kicks inside the 20 (27) ... Made two tackles on punt coverage ... Had season-long punts of 64 yards in Sept. 8 season opener vs. Indianapolis and Nov. 10 vs. Washington ... On Sept. 29 vs. N.Y. Jets, punted five times for 53.2 gross average, the second-highest single-game mark in team history behind Bryan Barker's 53.8 on 10/19/97 ... Punted season-high eight times on Oct. 27 vs. Houston for 44.1 gross average, and made one tackle on punt coverage ... Had stellar game Nov. 10 vs. Washington, punting five times for 48.2 gross average with four inside the 20 and 64 long. Had no kicks returned for net average of 48.2 yards, setting a team single-game record (previous: 46.8 by Barker on 11/2/97). Pinned Redskins at their own 19-, 5-, 7- and 6-yard lines to receive a special teams game ball ... Had third straight game with no touchbacks Nov. 17 at Houston, with six punts for 43.0 average, 3 In20 and 51 long. Received a special teams game ball ...

2001: Came out of nowhere to win team's punting job, replacing Pro Bowler Bryan Barker, the only punter in franchise's first six seasons ... Signed as veteran free agent on Aug. 18 and beat out David Leaverton, the team's fifth-round draft choice ... Appeared in all 16 games, punting 82 times for 3,577 yards, a 43.6-yard average, with 12 touchbacks, 24 inside the 20 and 59 long ... Gross average was fifth in AFC and sixth in NFL ... His 37.1-yard net punting average was third in AFC and fourth in NFL ... Ranked ninth in AFC with 24 kicks inside the 20 ... Tied for secondmost punts in a season in franchise history, and net average was fourth-highest ever ...

2000: Signed by Miami on Feb. 8 and allocated to NFL Europe League ... Played for Barcelona Dragons, punting 50 times for 42.8-yard average ... Suffered a torn ACL in his right (non-kicking) knee in team's season finale while kicking off ... Placed on injured reserve on July 21 and missed entire season ...

1999: Spent preseason with Cleveland, playing in three games and averaging 43.7 yards on 10 punts (53 long, 4 ln20, 0TB) ... Waived on Aug. 31 and signed with Green Bay on Sept. 1 after Josh Bidwell was diagnosed with testicular cancer ... Waived on Sept. 14 by Packers, who signed Louie Aguiar... Originally signed as an undrafted rookie with Cleveland Browns on April 23.

COLLEGE: Four-year letterman who had career average of 39.9 yards on 228 punts, including a long of 70 ... Had best season as a sophomore, amassing a 44.5-yard average on 52 punts ... Majored in business management.

PERSONAL: Married (Kasey) with son (Christian) ... Lives in Jacksonville ... Attended East Coweta (Ga.) High ... Volunteers with the Community Asthma

JAGUARS LONGEST PUNTS

Punter Chris Hanson has two of the five longest punts in team history. Here are the Jaguars' five longest punts in the regular season.

RK.	PLAYER	OPPONENT	LENGTH
1.	Bryan Barker	10/11/99 at New York Jets	83 yards
2.	Chris Hanson	11/20/05 at Tennessee	74 yards
3.	Chris Hanson	9/12/04 at Buffalo	69 yards
4.	Bryan Barker	10/18/98 at Buffalo	65 yards
	Bryan Barker	10/1/00 vs. Pittsburgh	65 yards



Partnership in Jacksonville ... Attends local awareness events and appears in a public service announcement, speaks at area elementary schools and supports local causes by attending community fundraisers, including those for the Boy Scouts and military community ... Speaks to children at area elementary schools ... Appeared on a poster with teammate and fellow asthma sufferer

Jimmy Smith promoting awareness for the disease ... Hosts annual golf tournament benefiting families whose children are undergoing cancer treatment ... Donated personal funds to the CHILD Cancer Fund for each punt downed inside opponent's 20-yard line since 2004 totaling \$6,100 ... Participates in charity golf tournaments ... Full name: Christopher David Hanson.

CHRIS HANSON'S NFL STATISTICS

REGULAR SEASON											
			GROSS I					\mathbb{I}^{N}			
PUNTING	GP/GS	NO	YDS	AVG	FC	AVG	TB	20	LG	BK	
1999 Green Bay	1/ 0	4	157	39.3	0	38.5	0	0	44	0	
2001 Jacksonville	16/ 0	82	3,577	43.6	15	37.1	12	24	59	0	
2002 Jacksonville	16/ 0	81	3,583	44.2	11	37.6	10	27	64	0	
2003 Jacksonville	5/ 0	23	1,001	43.5	2	31.1	1	4	58	1	
2004 Jacksonville	16/ 0	84	3,592	42.8	13	35.5	9	28	69	0	
2005 Jacksonville	16/ 0	82	3,517	42.9	15	36.9	11	33	74	1	
NFL totals: 6 yrs	70/0	356	15,427	43.3	56	36.6	43	116	74	2	
Jaguars totals: 5 yrs	69/0	352	15.270	43.4	56	36.6	43	116	74	2	

ADDITIONAL STATISTICS: Special teams tackles: 1 in 2001, 2 in 2002, 2 in 2003, 1 in 2004

POSTSEASON

			unuss			V -				
PUNTING	GP/GS	NO	YDS	AVG	FC	AVG	TB	20	LG	BK
2005 Jacksonville	1/ 0	5	209	41.8	0	35.6	0	1	46	0

JAGUARS NON-DIVISIONAL SCHEDULE FROM 2006 TO 2009

Along with realignment; the NFL instituted a schedule rotation in which the matchups for 14 of the 16 regular-season games for all clubs until the 2009 season are set. The final two intraconference games are based on the prior year's standings (first place plays first place; etc.).

2006		2007	
HOME	AWAY	HOME	AWAY
New England Patriots	Buffalo Bills	Oakland Raiders	Denver Broncos
New York Jets	Miami Dolphins	San Diego Chargers	Kansas City Chiefs
Dallas Cowboys	Philadelphia Eagles	Atlanta Falcons	New Orleans Saints
New York Giants	Washinton Redskins	Carolina Panthers	Tampa Bay Buccaneers
Pittsburgh Steelers	Kansas City Chiefs	AFC East	AFC North
2008		2008	
2008 HOME	AWAY	2008 HOME	AWAY
	AWAY Baltimore Ravens		AWAY New England Patriots
HOME		НОМЕ	
HOME Cleveland Browns	Baltimore Ravens	HOME Buffalo Bills	New England Patriots
HOME Cleveland Browns Pittsburgh Steelers	Baltimore Ravens Cincinnati Bengals	HOME Buffalo Bills Miami Dolphins	New England Patriots New York Jets

HEIGHT: 6-5 WEIGHT: 285

COLLEGE: IOWA STATE
BIRTHDATE: MARCH 14, 1979

BIRTHPLACE: DOLTON, ILLINOIS
HOW ACQUIRED: UFA 2005 (DENVER)

NFL EXPERIENCE: 6TH YEAR



GAMES PLAYED/STARTED: 2001 (6/2), 2002 (9/0), 2003 (16/2, 1/0), 2004 (16/15, 1/1), 2005 (15/15, 1/1)

NFL TOTALS: 62 games, 34 starts JAGUARS TOTALS: 15 games, 15 starts POSTSEASON TOTALS: 3 games, 1 start

TRANSACTIONS: Originally drafted by Denver in the third round (87th overall) of the 2001 draft ... Signed as an unrestricted free agent on 3/2/05.

PRO: Sixth-year defensive end who signed with the Jaguars on March 2, 2005 as an unrestricted free agent ... Has developed into one of the NFL's top pass rusher with 8.5 sacks in 2005 and 27.5 sacks the last three seasons ... Has 30.5 career sacks in five NFL seasons and at least 8.5 sacks in last three seasons ... Posted a four-game streak with at least one sack in 2004 to mark the longest such streak by a Bronco since 1996 (DE Alfred Williams) ... Recorded a 76vard interception return at New Orleans that marked the longest non-scoring interception return in team history ... Totaled two three-sack games in career and tied a Broncos rookie record with his three sacks against Seattle in 2001 ... Drafted by the Broncos in the third round (87th overall) of the 2001 draft ...

2005: Started all 15 games he played and started playoff game at New England ... Led the Jaguars with 8.5 sacks and total was the team's highest since 2001 ... Ranked first with 57 quarterback pressures and had 49 tackles (39 solo), four passes defensed, two forced fumbles and one fumble recovery ... In first game as a Jaquar on Sept. 11 vs. Seattle, recorded one sack of Matt Hasselback, a season-high nine pressures and a forced fumble ... At the New York Jets on Sept. 25 recorded one sack of Chad Pennington and one forced fumble ... Registered 1.5 sacks of Jake Plummer on Oct. 2 vs. Denver ... Posted season-high of two sacks in games at Pittsburgh on Oct. 16 (of Tommy Maddox) and vs. Indianapolis on Dec. 11 (of Peyton Manning) ... Recorded sack of Tom Brady and forced one fumble in postseason game at New England on Jan. 7 ...

2004: Denver's top pass-rushing threat played in 16 games with 15 starts, and led the Broncos in sacks with 10.5 ... Sack total set career high and was third-highest total

CAT FACT

In 2005, Reggie made several visits to Eugene Butler Middle School where he met with a group of boys to talk about different issues

in the AFC ... Totaled 60 tackles (45 solo), one 76-yard interception, five pass breakups, one forced fumble and one fumble recovery ... Posted a four-game streak with at least one sack to mark the longest such streak by a Bronco since 1996 (DE Alfred Williams) ... Recorded the teams' lone sack in their AFC Wild Card Game at Indianapolis ... Made first start of the season at Jacksonville on Sept. 19 and totaled six tackles and one sack ... Recorded 100th career tackle in a five-tackle game at Oakland on Oct. 17 ... Made first career interception in the fourth guarter at New Orleans and took it 76 yards to the Saints' five-yard line. His 76-yard interception return was the longest non-scoring interception return in team history and was the fourth-longest overall interception return by a Bronco ... Tallied three sacks of guarterback Billy Volek at Tennessee on Dec. 25,



tying a career high set Dec. 9, 2001 vs. Seattle. Finished with four tackles, a forced fumble on a sack and one pass breakup ...

2003: Played in all 16 games, starting two ... Recorded 44 tackles (32 solo), including a then career-high 8.5 sacks that tied for 10th most in the AFC ... Added five pass deflections, two forced fumbles and two fumble recoveries ... Registered three solo tackles and a fumble recovery in the Broncos' AFC Wild Card game at Indianapolis ... In the season opener at Cincinnati on Sept. 7, posted a sack of Jon Kitna and had eight tackles while adding a deflected pass, a forced fumble and a recovered a fumble ... Started for first time vs. Oakland on Sept. 22 and recorded three tackles, including a season-high 2.5 sacks of Rich Gannon ... Recorded just one solo tackle vs. San Diego on Nov. 16, but the lone tackle was a sack of Chargers quarterback Doug Flutie. Forced and recovered the ball on the play ... Tallied three tackles at Oakland on Nov. 30, including 1.5 sacks ...

2002: Played in a reserve role in nine games and made 10 tackles (seven solo) before being placed on injured reserve with a fractured right hand on Dec. 4 ... The injury occurred in Denver's 30-27 overtime loss at San Diego on Dec. 1 ... Was declared inactive for three games ...

2001: Played in each of the final six games as a rookie after being declared inactive for the first 10 ... Finished with 22 tackles (16 solo), including three sacks ... Played in first NFL game at Dallas on Nov. 22 and registered two solo tackles ... Played vs. Seattle on Dec. 9, registering

five tackles (four solo) and first three career sacks (on Matt Hasselbeck). The three sacks were the most in a game (12/14/01 vs. Oak.) by a Bronco in 2001 and tied the franchise record for a rookie held by Rulon Jones while tying for the seventh-best effort overall in club history. ... Made first NFL start vs. Oakland on Dec. 30, replacing Kavika Pittman at right defensive end (injured reserve) ... Drafted in the third round of the 2001 draft with the 87th choice overall.

COLLEGE: First-team All-Big Conference selection as a senior at lowa State after two consecutive seasons of honorable mention consideration ... A three-year starter who never missed a game in college (44 games with 33 starts) and did not redshirt ... Totaled 229 career tackles (147 solo), 16.5 sacks, four passes defensed, five forced fumbles and five fumble recoveries ... Received the Arthur Floyd Scott Award as a senior, given annually to the team's outstanding defensive lineman, and was a team captain and Most Valuable Player ... Majored in sociology.

PERSONAL: Single ... Lives in Chicago ... All-America selection by Reebok, Prep Football Report and Super Prep at Thornridge High in Dolton, Ill., as a senior. Named one of the top players nationally by Prep Football Report and earned first-team All-State honors. ... Also played tight end and served as the team's punter, as well as lettering in basketball, earning All-Conference honors as a junior and a senior ... Also lettered in track ... Served as a celebrity shopper in first annual Shop With the Jaguars holiday event benefiting local community agencies ... Full name: Reginald Joseph Hayward Jr.

REGGIE HAYWARD'S NFL STATISTICS

REGULAR SEASON								
TACKLES	GP/GS	TKL	SOLO	ASST	ST	SACKS	FF	FR
2001 Denver	6/ 2	22	16	6	0	3.0	0	0
2002 Denver	9/ 0	10	7	3	0	0.0	0	0
2003 Denver	16/ 2	44	32	12	0	8.5	2	2
2004 Denver	16/15	60	45	15	0	*10.5	1	1
2005 Jacksonville	15/15	49	39	10	0	*8.5	2	1
NFL totals: 5 years	62/34	185	139	46	0	30.5	5	4

ADDITIONAL STATISTICS: 1 interception for 76 yards at N.O. 11/21/04

POSTSEASON									
TACKLES	GP/GS	TKL	SOLO	ASST	ST	SACKS	FF	FR	
2003 Denver	1/0	3	3	0	0	0.0	0	1	
2004 Denver	1/1	2	2	0	0	1.0	0	0	
2005 Jacksonville	1/1	3	2	1	0	1.0	1	0	
NFL totals: 5 years	3/2	8	7	1	0	2.0	1	1	

* Team leader # Shared team lead

HEIGHT: 6-7 **WEIGHT:** 325

COLLEGE: **TENNESSEE** BIRTHDATE: **JANUARY 9, 1979**

BIRTHPLACE: NASHVILLE, TENNESSEE 1ST ROUND 2002 DRAFT

NFL EXPERIENCE: **5TH YEAR**

HOW ACQUIRED:

JOHN HENDERSON DEFENSIVE TACKLE



GAMES PLAYED/STARTED: 2002 (16/13), 2003 (16/16), 2004 (16/16), 2005 (16/15, 1/1)

NFL TOTALS: 64 games, 60 starts

POSTSEASON TOTALS: 1 game, 1 start

TRANSACTIONS: Originally drafted in the first round (ninth overall) of the 2002 draft.

PRO: Big, physical Pro Bowl tackle who teams with Marcus Stroud to give the Jaguars one of the NFL's biggest and best interior defensive lines ... Has 18.5 career sacks to rank fifth in team history ... Earned first trip to the Pro Bowl after 2004 season. Along with Stroud (second consecutive trip), marked the most Jaguars in the Pro Bowl since 2001 ... Has not missed a game in four-year career, starting 60 of 64 games ... Jaguars No. 1 draft choice in 2002, tied a team single-game record with three sacks in his first NFL start and finished with 6.5 sacks for the year (tops among rookie defensive tackles) and 79 tackles in first NFL season ... Highestdrafted defensive lineman ever by Jaguars and second defensive tackle drafted overall in 2002 ... Outland Trophy winner in 2000, would have been selected among top five picks in 2001 draft but returned for senior year to have chance to win NCAA national championship ... Tall and extremely quick, racking up 18.5 sacks and 337 tackles in four seasons, including three multi-sack games ...

2005: Started 15 games and played in all 16 contests for the fourth-consecutive season ... Led the defensive line with 83 tackles (62 solo) which ranked fifth on the team ... Finished tied for third on the team

CAT FACT

> Joined Marcus Stroud as the only Jaguars to earn trips to the Pro Bowl after the 2004 season

with nine passes defensed and 20 quarterback pressures ... Also recorded three sacks, four tackles for a loss and one forced fumble ... Recorded season-high 12 tackles (eight solo), two for a loss and two passes defensed at Indianapolis on Sept. 18 ... Tallied eight tackles (five solo), one for a loss and three quarterback pressure vs. Cincinnati on Oct. 9 ... Recorded first sack of the season at Cleveland off Charlie Frye along with eight solo tackles on Dec. 4 ... Best game of season came at Houston on Dec. 24 while registering two sacks of David Carr and a forced fumble

JAGUARS SACK LEADERS										
JAGUARS ALL TIME		CUF	CURRENT JAGUARS WITH ALL TEAMS							
Tony Brackens	55.0	1.	Marcellus Wiley	44.0						
2. Joel Smeenge	34.0	2.	Reggie Hayward	30.5						
3. Kevin Hardy	28.5	3.	Tony Williams	22.0						
4. Gary Walker	22.5	4.	John Henderson	18.5						
5. John Henderson	18.5	5.	Marcus Stroud	16.5						
Marcus Stroud	16.5		Mike Peterson	16.5						
7. Clyde Simmons	16.0	7.	Paul Spicer	14.5						
8. Paul Spicer	14.5	8.	Rob Meier	10.5						
9. Renaldo Wynn	13.5	9.	Bobby McCray	9.0						
10. Jeff Lageman	12.5	10.	Daryl Smith	6.0						



along with seven tackles (six solo) ... Recorded five tackles (two solo), one for a loss and one pass defensed in playoff game at New England on Jan. 7 ...

2004: Started all 16 contests for the second-consecutive season ... Finished season ranked fourth on team with a careerhigh 98 tackles (78 solo) ... Tied for the team lead with 5.5 sacks along with Greg Favors ... Also recorded 39 guarterback pressures, five passes defensed, five tackles for a loss and recovered a fumble ... In win at Tennessee on Sept. 26 recorded seven tackles, six quarterback pressures and a half sack ... Tallied six tackles, two passes batted down and two pressures in Jaguars' first ever win in Indianapolis on Oct. 24 ... Received defensive game ball on Nov. 14 against Detroit with seven tackles, one pass batted down and three pressures ... At Minnesota on Nov. 28 registered second career multi-sack game with two sacks of Daunte Culpepper along with nine tackles ... Received second defensive game ball of the season against Chicago on Dec. 12, tallying 10 tackles, one tackle for a loss, one sack and two pressures ... Set season-high 11 tackles (seven solo), one sack of David Carr and two pressures in home season-finale against Houston on Dec. 26 ... Recovered a fumble along with four tackles at Oakland on Jan. 2 ...

2003: Started all 16 contests for the first time in career ... Finished second NFL season ranked sixth on team with 77 tackles (60 solo), 3.5 sacks (tied for third) and 33 QB pressures ... Led team with 13 tackles for loss ... Started at DT Sept. 7 at Carolina, making seven tackles (six solo), including a sack (of Jake Delhomme), one pass defensed and team-high five pressures ... Most productive outing came in Week four at Houston Sept. 28, making 12 tackles (six solo), including a half-sack (of David Carr), two tackles for a

loss, two passes defensed and a forced fumble ... Oct. 12 vs. Miami made four solo tackles, including a TFL and one forced fumble (first of career). Served as defense team captain ... Made 25th NFL start Nov. 30 vs. Tampa Bay, making two solo tackles, four pressures. Batted down two passes on Bucs' final two plays of game ...

2002: Played in all 16 games as a rookie, making 13 starts ... Totaled 79 tackles and 6.5 sacks (tied for lead with Marcus Stroud) ... Led all NFL rookie defensive tackles in sacks ... Made three sacks in his first NFL start, tying a team singlegame record ... Added six passes defensed, four tackles for loss, eight QB pressures, one fumble recovery and a blocked field goal attempt ... Played in DT rotation in his first three NFL games, seeing action on about half of the defensive plays ... Made first NFL start on Oct. 6 vs. Philadelphia in place of injured Larry Smith, making seven tackles, including three sacks of Donovan McNabb to tie team's single-game record set by Kelvin Pritchett (10/5/97 vs. Cincinnati). Received a defense game ball ... Drafted in the first round, the ninth overall choice and second defensive tackle selected after Ryan Sims.

COLLEGE: Standout pass rusher suffered through an assortment of injuries as a senior, but still garnered most national postseason honors ... Threeyear starter made 165 tackles (130 solo) during his career ... Made 20.5 sacks, ranking fifth on school's all-time record list ... Also registered 39 stops behind the line and deflected seven passes, while recovering five fumbles and causing four others ... Played in three bowl games: 2001 Citrus, 2000 Cotton and 1999 Fiesta ... Returned for his senior year in 2001, and was named an Outland Trophy Finalist and All-America first-

JAGUARS BLOCKED FIELD GOALS In 11 years, the Jaquars have blocked six field goals on special teams in the regular season. DATE **OPPONENT PLAYER** FIELD GOAL ATTEMPT 12/1/96 Clyde Simmons vs. Cincinnati Dave Pelfrey, 42 yards 9/22/97 vs. Pittsburgh Clyde Simmons Norm Johnson, 40 yards 12/3/01 Marcus Stroud vs. Green Bay Ryan Longwell, 29 yards 9/8/02 vs. Indianapolis Marcus Stroud Mike Vanderjagt, 33 yards 12/8/02 vs. Cleveland John Henderson Phil Dawson, 36 yards 10/2/05 vs. Denver Rashean Mathis Jason Elam, 46 yards



team selection by the Football Writers Association, American Football Coaches Association, Walter Camp, The Sporting News and Associated Press ... Added All-Conference first-team honors league's coaches, Associated Press and Football News ... Started 10 games at left defensive tackle ... Recorded 48 tackles (33 solo) with 4.5 sacks and nine tackles for loss. Credited with 12 QB pressures. deflected three passes and recovered two fumbles. Hampered during the early part of season by a high ankle sprain suffered in the season opener. Battled through the injury to make a solid contribution, but the injury sidelined him for two games (he was re-injured in ninth game). ... Outland Trophy Winner as a junior. All-America first-team pick by Associated Press. Football News Defensive Player of the Year semifinalist. Bronko Nagurski Trophy finalist, All-SEC first-team choice by the Associated Press, The Sporting News and College Sports Central. SEC Defensive Player of the Year by Associated Press and College Sports Central ... Touchdown Club of Columbus Award of Distinction ... Tennessee Sports Hall of Fame Male Amateur Athlete of the Year ... Started all year at left defensive tackle ... Recorded 71 tackles (64 solo) with a career-high 12 sacks (third-best total in school history) and 21 tackles for loss ... Only Jonathan Brown (13.5 in 1997) and Reggie White (15 in 1983) had more sacks in a season at Tennessee ... Had nine QB pressures and two pass deflections, recovered three fumbles and forced four others ... Started the last seven games at left defensive tackle as a sophomore ... Finished with 43 tackles (30 solo), four sacks and nine tackles for loss ... As a partial qualifier as a freshman in 1998, was a member of the squad but ineligible for competition ...

Majored in psychology.

PERSONAL: Engaged (Alivian Cawley) with a son, Ja'Mari (3), and daughter, Talia (1) ... Lives in Nashville, Tenn. ... Attended Pearl-Cohn High in Nashville, where he was an All-America selection as a senior in 1997 by Parade, USA Today, Blue Chip Illustrated, National Recruiting Advisor, Super Prep ... Ranked No. 7 in The Sporting News Top 100 ... Ranked No. 1 in state by Knoxville News-Sentinel and Chattanooga Times ... First-team All-State as picked by Associated Press and state sports writers ... All-District, All-Region and All-Metro pick ... Named Gatorade Player of the Year for Tennessee ... Selected to play in Tennessee-Kentucky All-Star game ... As a senior, made 150 tackles and two sacks ... Also played tight end, catching 45 passes for 560 yards and 11 touchdowns ... School won back-toback state championships his final two years ... All-State as a junior, making 145 tackles and 15 sacks, while adding 37 catches for 470 yards and nine TDs at tight end ... All-State in basketball, but was injured much of his senior season ... Visited several local libraries during rookie season to promote Jaguars Foundation reading initiative ... Has volunteered with Big Brothers and Big Sisters ... In 2003, participated in the Campbell's Chunky Soup "Tackling Hunger" program, donating 427 cans of soup to Second Harvest Food Bank ... Featured with teammates Rob Meier and Paul Spicer on 2006 cover of BellSouth Yellow Pages in Jacksonville ... Served as a celebrity shopper in first annual Shop With the Jaguars holiday event benefiting local community agencies ... In 2006 partnered with Baptist Hospital to raise awareness on heart disease ... Full name: John Nathan Henderson.

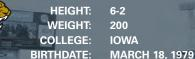
JOHN HENDERSON'S NFL STATISTICS

REGULAR SEASON										
TACKLES	GP/GS	TKL	SOLO	ASST	ST	SACKS	FF	FR		
2002 Jacksonville	16/13	79	59	20	0	6.5	0	1		
2003 Jacksonville	16/16	77	60	17	0	3.5	2	1		
2004 Jacksonville	16/16	98	78	20	0	5.5	0	1		
2005 Jacksonville	16/15	83	62	21	0	3.0	1	0		
NFL totals: 4 years	64/60	337	259	78	0	18.5	3	3	_	

ADDITIONAL STATISTICS: 1 blocked field goal in 2002

POSTSEASON

TACKLES	GP/GS	TKL	SOLO	ASST	ST	SACKS	FF	FR
2005 Jacksonvilla	1/1	5	2	3	Λ	0.0	Λ	0



BIRTHPLACE: RICHMOND, MICHIGAN
HOW ACQUIRED: VETERAN FREE AGENT 2005

NFL EXPERIENCE: 1ST YEAR



GAMES PLAYED/STARTED: 2002 (1/0), 2003 (ps), 2004 (ps), 2005 (ps) **NFL TOTALS**: 1 game, 0 starts

THE RESERVE OF THE PERSON OF T

TRANSACTIONS: Originally drafted by Atlanta in the sixth round (184th overall) in 2002 draft ... Waived/injured by Falcons on Sept. 17 ... Signed to New Orleans practice squad on 10/2/02 ... Waived on 10/25/02 ... Signed to Detroit practice squad on 12/12/02 ... Waived on 1/6/03 ... Signed by Seattle on 1/15/03 ... Waived on 8/18/03 ... Signed to San Francisco practice squad on 12/17/03 ... Waived on 8/31/04 ... Signed to Buffalo practice squad on 11/3/04 ... Waived on 6/15/05 ... Signed by Detroit on 8/3/05 ... Waived on 8/16/05 ... Signed as a veteran free agent on 8/17/05.

PRO: First-year wide receiver who has spent time with seven teams before resigning with the Jaguars on Jan. 9 ... Originally a sixth-round draft selection of the Atlanta Falcons in 2002 ...

2005: Waived by Buffalo on June 15 and signed by Detroit on Aug. 3 ... Signed with the Jaguars on Aug. 17 after being waived by the Lions on Aug. 16 ... Waived by the Jaguars on Aug. 29 ...

2004: Signed by Buffalo on Nov. 3 to their practice squad after being released by the Bills on Aug. 31 ...

2003: Signed with Seattle on Jan. 15 but was waived on Aug. 18 ... Spent final three weeks on 49ers' practice squad ...

2002: Played in one game vs. Chicago on Sept. 15 and recorded four punt returns for 12 yards ... Activated to 53-man roster on Sept. 14 but was waived/injured on Sept. 17 ... Finished season on Detroit's practice squad ... Originally drafted with the 184th overall selection by Atlanta in the sixth round.

COLLEGE: Three-year starter at split end and was team's kickoff return specialist ... Received Mosi Tatupu Award as a senior which is given to the top special teams player in the country ... Earned honorable mention All-Conference ... Started every game at split end and caught a career-high 59 passes for 841 yards and eight touch-

CAT FACT

> Kahlil is the son of J.D. Hill who played seven seasons in the NFL with Buffalo and Detroit. He played in 73 games with 185 receptions for 2,880 yards and 21 touchdowns

downs as a senior ... Returned 15 kickoffs for 364 yards (24.3 avg.) and 19 punts for 226 yards (11.9 avg.) ... Earned All-Conference honors as a junior as the team's kickoff returner ... Played in every game and started 10 with 58 receptions for 619 yards and five touchdowns ... Returned 16 punt for 153 yards (9.6 avg.) and 25 kickoffs for 680 yards (27.2 avg.) and one touchdown ... Missed 1999 season after starting every game as a redshirt freshman in 1998 ... Majored in communications.

PERSONAL: Single ... Lives in Phoenix, Ariz. ... Lettered in football, basketball, baseball and track at lowa City High ... Named to Des Moines Register Elite allstate team as a senior ... Team won state championship with 13-0 record ... Set conference record with 12 touchdown receptions as a senior and set team records with 54 receptions for 969 yards ... Track team won state championship his junior year ... Enjoys feeding the homeless at the Clara White Mission ... Full name: Kahlil Hill.

NFL STATISTICS: 2 punt returns for 12 yards in 2002

HEIGHT: 6-5 WEIGHT: 303 COLLEGE: **HAWAII** BIRTHDATE: **JULY 2, 1981** BIRTHPLACE: HONOLULU, HAWAII

HOW ACQUIRED: WAIVERS 2006 (SEATTLE)

NFL EXPERIENCE: 4TH YEAR



GAMES PLAYED/STARTED: 2003 (0/0), 2004 (1/0), 2005 (1/0, 0/0)

NFL TOTALS: 2 games, 0 starts

TRANSACTIONS: Originally drafted by Seattle in the third round (73rd overall) of the 2003 draft ... Waived by Seattle on 5/21/06 ... Claimed off waivers on 5/22/06.

PRO: Fourth-year offensive tackle who was signed by Jacksonville on May 22 after spending three seasons in Seattle ... Played in two games for the Seahawks after being drafted in the third round (73rd overall selection) of the 2003 draft out of Hawaii ... Was the fifth offensive tackle drafted overall behind Jordan Gross, George Foster, Kwame Harris and Jon Stinchcomb ... Drafted one spot below former Hawaii teammate and current Jaguars teammate Vince Manuwai ...

2005: Spent the entire year on the Seahawks active roster but only saw action in one game at Green Bay on Jan. 1 ... Was inactive for all three postseason games including Super Bowl XL in Detroit

2004: Spent the entire year on the Seahawks active roster ... Saw action on special teams at Arizona on Oct. 24 ... Declared inactive for postseason game against St. Louis on Jan. 8 ...

2003: Spent the entire year on the Seahawks active roster but was inactive for all 16 games ... Declared inactive for postseason game at Green Bay on Jan. 4 ... Originally selected in the third round (73rd overall pick) of the NFL draft.

COLLEGE: Former defensive lineman who began career at California before transferring to Hawaii ... Moved to offensive line in 2002 ... Started every game as

CAT FACT

> Wayne was drafted by the Seattle Seahawks with the 73rd overall pick in the 2003 NFL Draft which was one spot behind fellow teammate Vince Manuwai who also played at Hawaii

a junior at left tackle registering 69 knockdown and offense averaged 386.1 yards a game ... Appeared in 11 games with two starts at defensive tackle as a sophomore with 12 tackles ... Recorded 14 tackles and 1.5 sacks while at California ... Majored in communications.

PERSONAL: Engaged (Danielle Owyen) with daughter Shaylyn ... Lives in Honolulu, Hawaii ... Lettered in football, basketball and track at Radford High in Honolulu, Hawaii ... Earned All-America honors as a senior ... Full name: Wayne Hunter.





14 RANDY HYMES WIDE RECEIVER

GAMES PLAYED/STARTED: 2002 (7/2), 2003 (IR), 2004 (14/7), 2005 (16/3) NFL TOTALS: 37 games, 12 starts

TRANSACTIONS: Originally signed by Baltimore as an undrafted rookie free agent on 4/26/02 ... Signed as an unrestricted free agent on 5/18/06.

PRO: Dynamic player with great hands who showed the ability to make the spectacular catch as well as being a fearless receiver across the middle ... Led the Ravens in yards per reception in 2002 and 2004 ... Played in 30 games with 10 starts over the last two seasons ... Collected 37 receptions for 455 yards and four touchdowns over that span ... Missed all of the 2003 season due to a torn ACL ...

2005: Played in all 16 games for the first time in career and started two contests ... Recorded 11 receptions for 132 yards and two touchdowns ... Started first game of the season for an injured Mark Clayton and pulled in two receptions for 25 yards at Chicago on Oct. 23 ... Started at wide out and had one reception for 21 yards at Pittsburgh on Oct. 31 ... Hauled in two receptions for 15 yards including a three-yard touchdown vs. Pittsburgh on Nov. 20 ... Pulled in a touchdown pass against Green Bay on Dec. 19 ...

2004: Saw action in 14 games, starting seven ... Recorded 26 receptions for 323 yards and two touchdowns (all three set career highs) ... Posted at least one reception in 11 of 14 games played ... Saw first action after missing all of 2003 with a torn ACL in the season opener at Cleveland on Sept. 12. Pulled in a career-high five receptions, good for 39 yards. ... Hauled in first-career touchdown reception at Cincinnation Sept. 26 ... Had a career-long 57-yard touchdown reception (on a flea flicker from Kyle Boller via Jamal Lewis) vs. Kansas City on Oct. 4 ... Recorded four

receptions for 55 yards at Pittsburgh on Dec. 26 ...

CAT FACT

Randy worked with the students in Living Classrooms' Fresh Start program, assisting with various carpentry activities in 2003 and 2004

2003: Placed on injured reserve on Aug. 30 after tearing his ACL in the first preseason game against the Bills on Aug. 9 ...

2002: Played in seven games, starting two, as a rookie after being moved up from the practice squad ... Finished the season with six receptions for 123 yards for a team-best 20.5 yards per catch average ... Signed to the Ravens' active roster on Nov. 14 after spending the first nine weeks of the season on the practice squad ... Saw action in first NFL game from scrimmage, but did not post a catch at Miami on Nov. 17 ... Recorded first career reception on an 11-vard strike from QB Jeff Blake ... Started first-career NFL game vs. Cleveland on Dec. 22 and hauled in three receptions for 36 yards ... Started and had two receptions for 76 yards, including a spectacular catch and run for 33 yards on third-and-11 in the fourth quarter in game 16 at Pittsburgh on Dec. 29.

COLLEGE: Offensive Player of the Year at Grambling as a senior ... Played quarter-



back and completed 294 of 623 passes for 4,413 yards with 33 touchdowns and 22 interceptions in his career ... At wide receiver caught 15 career receptions for 242 yards and six touchdowns ... Played on the Grambling basketball team, averaging 5.3 points and 2.9 rebounds per game his senior year ... Also competed in the long jump for the Tigers' track and field squad ... Caught nine passes for 145 yards as a senior ... Passed for 1,938 yards (126 of 260) with 16 TDs and 11 INTs ... Went 8-0 as a starter at quarterback, leading the Tigers to a Division I Black College and SWAC championship for the second straight year ... Was MVP of the State Farm Bayou Classic XXVIII against Southern ... Became the Grambling starting quarterback in game 2, guiding the team to a 9-2 mark as a junior ... Did not play receiver his junior season ... Majored in general studies.

PERSONAL: Single ... Lives in Hitchcock, Texas ... Lettered in football, basketball and track and field at Hitchcock (Texas)

High ... Was All-State and District MVP in football ... Finished in second place in the State Triple Jump ... Was Texas All-Star basketball game MVP ... Worked with the students in Living Classrooms' Fresh Start program, assisting with various carpentry activities. Students produced a line of outdoor furniture, boats and custom projects during the 2003 offseason and also focused on developing professional and interpersonal skills that helped them in future endeavors. ... Also visited Living Classrooms in Sept. 2004 and met with Crossroads Middle School students and participants in the Fresh Start and Project S.E.R.V.E. programs ... Participated in several Gatorade Junior Training Camps throughout the year (2004 and spring 2005), including a camp at the Ravens' NFL FLAG Football Regional Tournament in October of 2004 ... Also participated in a high school coaching internship at New Town High during the 2005 offseason ... Full Name: Randy Hymes.

RANDY HYMES' NFL STATISTICS

RECEIVING	GP/GS	NO	YDS	AVG	LG	TD	
2002 Baltimore	7/ 2	6	123	20.5	43	0	
2003 Baltimore	Injured	d reserve	(knee)				
2004 Baltimore	14/ 7	26	323	12.4	57t	2	
2005 Baltimore	16/ 3	11	132	12.0	21	2	
NFL totals: 4 years	37/12	43	578	13.4	57t	4	

	SIILE	

	TOP HOME ATTENDANCES								
ATTENDANCE	DATE	OPPONENT	W/L	SCORE					
76,877	Dec. 5, 2004	Pittsburgh Steelers	L	16-17					
75,206	Jan. 23, 2000 *	Tennessee Titans	L	14-33					
75,173	Jan. 15, 2000 *	Miami Dolphins	W	62-7					
74,143	Dec. 28, 1998	Pittsburgh Steelers	W	21-3					
74,051	Oct. 12, 1998	Miami Dolphins	W	28-21					
73,446	Dec. 7, 1997	New England Patriots	L	20-26					

TOP ROAD ATTENDANCES

ATTENDANCE	DATE	OPPONENT	W/L	SCORE
78,817	Jan. 10, 1999 *	New York Jets	L	24-34
78,337	Nov. 3, 2002	New York Giants	L	24-17
78,216	Oct. 11, 1999	New York Jets	W	16-6
77,934	Sept. 15, 2002	Kansas City Chiefs	W	23-16
77,924	Dec. 23, 2000	New York Giants	L	25-28

* Playoff game





HEIGHT: 6-3 258 WEIGHT: COLLEGE:

ARKANSAS-PINE BLUFF BIRTHDATE: **AUGUST 23, 1981**

BIRTHPLACE: BASTROP LOUISIANA

ROOKIE FREE AGENT 2004 NFL EXPERIENCE: **3RD YEAR**

HOW ACQUIRED:

86 BRIAN JONES

GAMES PLAYED/STARTED: 2004 (16/0), 2005 (13/1, 1/0)

NFL TOTALS: 29 games, 1 start

POSTSEASON TOTALS: 1 game, 0 starts

TRANSACTIONS: Signed as an undrafted rookie free agent on 4/25/04.

PRO: Young tight end with good speed and quickness who has emerged as a legitimate weapon in the passing game ... Played in 13 games in 2005 with one start ... One of only two undrafted rookies to make the 2004 opening day roster (David Richardson was the other) ... Saw action in all 16 contests as a rookie ...

2005: Played in 13 games with one start ... Recorded two receptions for 49 yards and ranked tied for third on the team with 10 special teams tackles ... Registered a career-best 41-yard reception Indianapolis on Sept. 18 ... Started first career game on Dec. 24 at Houston ... Saw action in playoff game at New England on Jan. 7 ...

2004: Played in all 16 games, catching six passes for 87 yards and one touchdown ... Became one of only 13 undrafted rookies ever to make the Jaguars opening day roster ... Caught first NFL pass for 17 yards, and scored a two-point conversion Oct. 3 vs. Indianapolis ... Grabbed one pass for 18 yards Oct. 31 at Houston ... Caught a career-high two passes for 28 yards including his first NFL touchdown Nov. 28 at Minnesota. Scored on a 26-yard pass from Byron Leftwich in the second quarter.

COLLEGE: Played two seasons at Arkansas-Pine Bluff after transferring from Louisiana-

CAT FACT

Brian is one of only four Jaguars to play in all 16 games as an undrafted rookie free agent, with Seth Marler (2003), Cortez Hankton (2003) and Patrick Washington (2001)

Lafayette ... Started in 10 games as a senior. Caught 30 passes for 493 yards and three touchdowns. ... Started 10 games as a junior. Had 35 receptions for 421 yards and three touchdowns. ... Sat out season after transferring from Louisiana-Lafavette to Arkansas-Pine Bluff ... Played in 11 games as a sophomore ... Caught five passes for 30 yards ... Majored in educa-

PERSONAL: Married (Na'Quisha) with sons Brontavious and Zavion ... Lives in Bastrop, La. ... Played at Bastrop (La.) High ... Recorded 30 receptions for 500 yards and eight touchdowns as a senior ... Earned All-District and All-State honors ... Likes to read to elementary kids and supports teammates community efforts ... Full name: Brian Jones.

BRIAN JONES' NFL STATISTICS DECILI AD CEACON

	n.	EGULMI	N JEMJU	W.			
RECEIVING	GP/GS	NO	YDS	AVG	LG	TD	
2004 Jacksonville	16/ 0	6	87	14.5	26t	1	
2005 Jacksonville	13/ 1	2	49	24.5	41	0	
NFL totals: 2 years	29/ 1	8	136	17.0	41	1	_

ADDITIONAL STATISTICS: Special teams tackles: 6 in 2004; 10 in 2005; 1 twopoint conversion in 2004



COLLEGE: FLORIDA STATE BIRTHDATE: MAY 9, 1981

BIRTHPLACE: COLUMBIA, SOUTH CAROLINA HOW ACQUIRED: 2ND ROUND OF 2004 DRAFT

NFL EXPERIENCE: 3RD YEAR

33 GREG JONES FULLBACK/RUNNING BACK

GAMES PLAYED/STARTED: 2004 (16/3), 2005 (14/13, 1/1)

NFL TOTALS: 30 games, 16 starts

POSTSEASON TOTALS: 1 game, 1 start

TRANSACTIONS: Originally drafted in the second round (55th overall) of the 2004 draft.

PRO: Strong, tough back who can be utilized both as a running back and a fullback ... Possesses good quickness and has the ability to pick up tough yards in shortyardage situations ... Filled in for an injured Fred Taylor and rushed for a career-high 575 yards and four touchdowns on 151 carries in 2005 ... Posted two 100-yard rushing games against Cincinnati and Baltimore ... Already ranks sixth in team history with 737 career rushing yards in two seasons ... Finished rookie season ranked third on the team in rushing with 62 carries for 162 yards and three touchdowns ... Third-highest drafted running back by Jacksonville (55th overall) behind Fred Taylor and James Stewart, both first round picks ... Selected with choice obtained from Green Bay in exchange for third and fourth round picks

2005: Split time between running back and fullback for the second consecutive season ... Played in 14 games and started 13 contests - 10 at fullback and three at running back ... Set career-highs in rushing and receiving ... Rushed 151 times for 575 yards and four touchdowns to rank second on the team behind Taylor ... Tied for team lead with four rushing touchdowns ... Hauled in 10 receptions for 65 yards ... Posted first two career 100-yard rushing games against Cincinnati and Baltimore ... Added five special teams tackles ... In first start of the year at running back at Pittsburgh on Oct. 16, helped Jaguars to the overtime win with 18 carries for 77 yards and a seven-yard touchdown run ... Did not start against Houston but recorded 27 yards rushing and one

touchdown ... Set career-high with 106

CAT FACT

> Greg was nicknamed "Tank" at Florida State for the way he simply ran over defenders

yards rushing on 25 carries and scored a touchdown against Baltimore on Nov. 13 ... Rushed for 78 yards and one score (25-yard rush) at Arizona on Nov. 27 ... In final start at running back tallied career-best 27 carries for 103 yards at Cleveland on Dec. 4 ... Left contest vs. San Francisco on Dec. 18 with a neck injury and was inactive for final two regular season games ... Started at fullback in postseason contest at New England on Jan. 7 with two carries for 15 yards ...

2004: Split time between running back and fullback ... Started three games and rushed 62 times for 162 yards and three touchdowns ... Rushed two times for seven yards including a key fourth-andone conversion on the fourth quarter game-winning drive Sept. 26 at Tennessee ... Made first NFL start at fullback Oct. 10 at San Diego and caught first career pass for one yard ... Rushed eight times for 12 yards including first career touchdown, and caught one pass for nine yards Nov. 14 vs. Detroit ... Registered nine carries for 20 yards and one touchdown in the win at Lambeau Field Dec. 19 ... Made second start of the season, first at RB for the injured Fred Taylor, and rushed nine times for 38 yards vs. Houston Dec. 26 ... Started and rushed 16 times for 30 yards





and one touchdown in season finale Jan. 2 at Oakland.

COLLEGE: Started 21 of 42 games, carrying 480 times for 2,535 yards and 23 touchdowns, adding 153 yards on 24 receptions. 2,535 yards and 23 scores rank sixth on the school's career-record lists ... Served as team captain as a senior. Led the team with 618 yards and seven touchdowns on 144 carries. Caught nine passes for 52 yards. ... Graduated with a degree in sports man-

agement.

PERSONAL: Married (Dana) with son Greg Jones, Jr. ... Cousin of boxing great Joe Frazier ... Lives in Beaufort, S.C. ... Attended Battery Creek High in Beaufort, S.C. ... Rushed for over 1,600 yards and 18 touchdowns as a senior. Registered seven sacks. ... Named All-State as a senior ... Competed in sprints on the track team ... Supports teammates community efforts and team related events ... Full name: Greg Jones.

GREG JONES' NFL STATISTICS

REGULAR SEASON									
RUSHING	GP/GS	NO	YDS	AVG	LG	TD			
2004 Jacksonville	16/3	62	162	2.6	12	3			
2005 Jacksonville	14/13	151	575	3.8	27	4			
NFL totals: 2 years	30/16	213	737	3.5	27	7			
RECEIVING	GP/GS	NO	YDS	AVG	LG	TD			
2004 Jacksonville	16/3	3	13	4.3	9	0			
2005 Jacksonville	14/13	10	65	6.5	10	0			
NFL totals: 2 years	30/16	13	78	6.0	10	0			

ADDITIONAL STATISTICS: 5 kickoff returns for 90 yards in 2004; Special teams

tackles: 7 in 2004; 5 in 2005

POSTSEASON

RUSHING 2005 Jacksonville	GP/GS 1/ 1	NO 2	YDS 15	AVG 7.5	LG 11	TD 0
RECEIVING	GP/GS	NO	YDS	AVG	LG	TD
2005 Jacksonville	1/ 1	0	0	0.0	0	0

GREG JONES' 100-YARD GAMES

DATE	OPPONENT	NO	YDS	AVG	LG	TD
10/16/05	at Pittsburgh	25	106	4.2	20	1
12/4/05	at Cleveland	27	103	3.8	22	0

GREG JONES' SINGLE-GAME CAREER HIGHS

REGULAR SEASON

Rushes: 27 (12/4/05 at Cleveland)

Yards rushing: 106 (11/13/05 at Pittsburgh) Longest rush: 27 (9/18/05 at Indianapolis)

Rushing touchdown: 1 (7 times, last 11/27/05 at Arizona) Longest rushing touchdown: 25 (11/27/05 at Arizona)



HEIGHT: 6-6 WEIGHT: 238

COLLEGE: ARKANSAS
BIRTHDATE: APRIL 22, 1983

BIRTHPLACE: FORT SMITH, ARKANSAS
HOW ACQUIRED: 1ST ROUND OF 2005 DRAFT

NFL EXPERIENCE: 2ND YEAR

18 MATT JONES WIDE RECEIVER

GAMES PLAYED/STARTED: 2005 (16/1, 1/0)

NFL TOTALS: 16 games, 1 start

POSTSEASON TOTALS: 1 game, 0 starts

TRANSACTIONS: Originally drafted in the first round (18th overall) of the 2005 draft.

PRO: Gifted playmaker who made the switch from collegiate quarterback to NFL wide receiver as a rookie in 2005 ... Played in all 16 games and ranked third on the team with 36 receptions for 432 yards and five touchdowns ... Adds a dimension to the Jaguars offense with ability to rush and pass the football ... Finished with 12 rushes for 51 yards and completed two of three passes for 12 yards ... Became the first Jaguars position player to complete two passes in his career and joined only LaBrandon Toefield and Bryan Barker as the three non-quarterbacks to complete a pass in a regular season game ... Selected with the 18th overall pick in the 2005 NFL draft ... Was the fourth overall wide receiver drafted behind Braylon Edwards, Troy Williamson and Mike Williams ...

2005: Played in all 16 games with one start ... Ranked third on the team with 36 receptions for 432 yards and five touchdowns ... Ranked fifth among NFL rookies in yards, third in receptions and second in receiving touchdowns ... 24 of his 36

receptions resulted in first downs ... Set Jaguars rookie record with five receiving touchdowns ... Scored a touchdown in five of the last 11 games ... Had career-

CAT FACT

Matt enjoys hunting and fishing back in his home state of Arkansas in his free time

long rush of 25-yards in season opener vs. Seattle on Sept. 11 ... Scored a touchdown in back-to-back games at Pittsburgh on Oct. 16 and at St. Louis on Oct. 30 ... Registered career-highs with five receptions for 117 yards and a touchdown against Baltimore on Nov. 13. The 117 yards marked first career 100-yard game. ... Followed the next week at Tennessee on Nov. 20 with first career start and recorded three receptions for 46 yards and a touchdown ... Finished regular season with three receptions for 55 yards and

JAGUARS TOP FIVE ALL-TIME ROOKIE RECEIVERS

In 2005, rookies Matt Jones and Alvin Pearman finished in the top five receiving for the Jaguars and both finished among the team's top rookies all-time.

R	K PLAYER	REC.	R	PLAYER	YARDS	RK	PLAYER	TDS
1	. Fred Taylor	44	1.	Pete Mitchell	527	1.	Matt Jones	5
2	. Pete Mitchell	41	2.	Matt Jones	432	2.	Fred Taylor	3
3	. Matt Jones	36	3.	Fred Taylor	4 21	3.	Six tied	2
4	. Alvin Pearman	32	4.	Ernest Wilford	271			
5	. Reggie Williams	27	5.	Reggie William	ns 268			



touchdown vs. Tennessee on Jan. 1 ... Caught a team-best six receptions for 94 yards with a long of 41 yards in postseason contest at New England on Jan. 7.

COLLEGE: Four-vear letterman Arkansas at quarterback ... Finished career with 417 of 755 passes for 5,857 vards, 53 touchdowns and 30 interceptions ... Only Clint Stoerner (57 scores, 7,422 yards, 1996-99) had more touchdown passes and more yards throwing in school history ... 55.2 pass completion percentage was fifth on the school's career-record list while the 417 completions of 755 attempts both rank third in Arkansas annals ... Gained 8,392 yards in total offense and was responsible for 77 touchdowns, shattering the previous Razorbacks all-time records of 7,049 vards and 62 scores by Stoerner ... Rushed 382 times for 2,535 yards and 24 touchdowns, topping the old SEC careerrecord of 2,280 yards on the ground by John Bond of Mississippi State (1980-83) ... His 2,535 yards rank sixth among all players on Arkansas' all-time record list ... In 2003 set school season and career rushing records for quarterback, totaling 633 yards with eight touchdowns on 89 carries, while connecting on 132 of 230 passes for 1,917 yards, 18 touchdowns and only seven interceptions ... All-Conference second-team honors as a guarterback by the league's coaches ...

As a senior completed 151 of 264 passes for a career-high 2,073 yards and 15 touchdowns and rushed 83 times for 622 yards and six scores ... Completed 132 of 230 passes for 1,917 yards and 18 touchdowns as a junior ... Started all 14 games with 13 of those starting nods coming at quarterback as a sophomore ... Completed 122 of 234 passes for 1,592 yards and 16 touchdowns ... Majored in education.

PERSONAL: Single ... Lives in Van Buren, Ark. ... Attended Northside (Fort Smith, Ark.) High as a senior ... All-Arkansas and All-State quarterback who completed 62 of 137 passes for 830 yards and seven touchdowns as a senior and earned 939 yards and 13 touchdowns on 105 rushing attempts ... Ranked in the top five in the state in punt returns ... Spent the first three years of his prep career at Van Buren (Ark.) High ... Split time as a junior between quarterback and wide receiver, earning 520 yards and five touchdowns on 22 catches ... Finalist for McDonald's All-America honors in basketball ... As a junior in basketball, broke former Arkansas All-America basketball player Corliss Williamson's conference record for season scoring averpoints per game) ... age (24.5 Participated in youth football camps ... Attended annual Jaguars food drive ... Full name: Matthew Jones.

MATT JONES' NFL STATISTICS

REGULAR SEASON

RECEIVING	GP/GS	NO	YDS	AVG	LG	TD
2005 Jacksonville	16/ 1	36	432	12.0	42	5
RUSHING	GP/GS	NO	YDS	AVG	LG	TD
2005 Jacksonville	16/ 1	12	51	4.3	25	0

ADDITIONAL STATISTICS: 2 of 3 passing for 12 yards in 2005

		POSTS	EASON			
RECEIVING	GP/GS	NO	YDS	AVG	LG	TD
2005 Jacksonville	1/ 0	6	94	15.7	41	0
RUSHING	GP/GS	NO	YDS	AVG	LG	TD
2005 Jacksonville	1/ 0	0	0	0.0	0	Ο

MATT JONES' 100-YARD GAMES

DATE	OPPONENT	NO	YDS	AVG	LG	TD
11/13/05	vs. Baltimore	5	117	23.4	42	1





COLLEGE: MIAMI (FLA.)
JULY 14, 1980

BIRTHDATE: MAMI, FLORIDA

BIRTHPLACE: VETERAN FREE AGENT 2006

HOW ACQUIRED: 1ST YEAR



GAMES PLAYED/STARTED: 2004 (ps), 2005 (ps) NFL TOTALS: 0 games, 0 starts

TRANSACTIONS: Originally drafted by San Diego in the seventh round (254th overall) of the 2004 draft ... Waived on 9/4/05 ... Signed to Philadelphia practice squad on 11/30/05 ... Signed as a veteran free agent on 1/16/06.

THE PARTY OF THE PARTY.

PRO: Wide bodied offensive tackle who was signed by Jacksonville on Jan. 16 after spending time with San Diego and Philadelphia ... Originally selected in the seventh round (254th overall pick) by the Chargers in the 2004 draft ... Allocated to NFL Europe by the Jaguars in 2006 and played with the Berlin Thunder as a defensive lineman. Finished with five tackles in three games ...

2005: Played in the preseason with the Chargers before being waived on Sept. 4 ... Signed by Philadelphia on Nov. 30 and spent final five games on their practice squad ...

2004: Spent the entire year on the Chargers practice squad ... Originally selected in the seventh round (254th overall pick) of the NFL draft.

CAT FACT

Carlos' older brother is William Joseph, a former All-American defensive tackle at Miami who was a first round pick of the New York Giants in 2003

COLLEGE: Second-team All-Conference aa junior ... Four-year letterman on the offensive line ... Earned offesive MVP honors in first-career start against Florida A&M ... Played with his brother, William Joseph from 2000 to 2003 ... Majored in liberal arts.

PERSONAL: Single ... Lives in Miami, Fla. ... Earned All-America honors at Edison High in Miami ... Full name: Carlos Joseph.

WHY JAGUARS?

Finalists in the contest to name the NFL's expansion team in Jacksonville included Sharks, Stingrays and even Panthers, but it was "Jaguars" that was ultimately selected and announced on December 6, 1991. Utilizing the services of the marketing experts from NFL Properties' Creative Services division and with the partners of Touchdown Jacksonville!, the enthusiastic fans of Jacksonville finally had a name to call what just less than two years later would become the 30th franchise to join the NFL.

Although thousands of entries were received when a contest was held to name the team, a majority of hundreds agreed with the name "Jacksonville Jaguars." Of those who submitted the name Jaguars, Jacksonville resident Ray Potts was randomly selected as the contest winner and for his contribution was provided a trip to the Super Bowl that year.

Considered the most aggressive and feared big cats in North America, the Jacksonville Jaguars look to pay tribute to their namesake in championship form.

HEIGHT: 6-5 WEIGHT: 242

COLLEGE: MARSHALL
BIRTHDATE: JANUARY 14, 1980

BIRTHPLACE: WASHINGTON, D.C.
HOW ACQUIRED: 1ST ROUND OF 2003 DRAFT

NFL EXPERIENCE: 4TH YEAR



GAMES PLAYED/STARTED: 2003 (15/13), 2004 (14/14), 2005 (11/11, 1/1)

NFL TOTALS: 40 games, 38 starts POSTSEASON TOTALS: 1 game, 1 start

TRANSACTIONS: Originally drafted in the first round (seventh overall) of the 2003 draft.

PRO: Has established himself as a bona fide star with a 21-17 career record as a starter ... Started 11 games last season before missing final five games with a broken ankle ... Made a heroic return for the Wild Card game at New England on Jan. 7 ... Has 80.8 career passer rating with 44 TDs and 31 INTs, in addition to seven rushing TDs ... Set career-best numbers with 15 touchdowns against only five interceptions for a 89.3 passer rating in 2005 ... One of the most successful rookie quarterbacks in NFL history ... Finished rookie season with 2,819 passing yards, fourth-highest total for a rookie quarterback in NFL history behind Peyton Manning (3,739), Chris Weinke (2,931) and Rick Mirer (2,833) ... Jaguars No. 1 draft choice in 2003, tied for 11th in AFC with a 73.0 passer rating, which was the fourth highest of the 37 quarterbacks who had been drafted in the first round since 1983 ... Team finished season 4-1 when he did not throw an interception ... Was recordsetting passer in college ... Seventh overall selection in 2003 is highest-drafted quarterback ever by Jaguars (fourth in franchise history) ... Already has secondmost passing yards among all-time Jaquars quarterbacks ... Was ninth quarterback to start a game in franchise history and has second-most victories (21) behind Mark Brunell (63) ... Leads all QBs drafted in 2003 in passing ... Has thrown for 300 yards in four career games including a career-high 357 yards at San Diego on Oct. 10, 2004 ... Has thrown for 100-plus yards in 15 different quarters including a career-high 213 yards in fourth quarter at San Diego on Oct. 10, 2004 ...

2005: Selected as offensive captain by teammates and started the first 11 games at quarterback before fracturing left ankle at Arizona on Nov. 27 ... Returned to start the AFC Wild Card game at New England

CAT FACT

With the Jaguars overtime win at Pittsburgh on Oct. 16, Byron improved his record to 17-16 as a starter, becoming the fastest Jaguar to a winning record. He surpassed Mark Brunell (18-17 in 35 games).

on Jan. 7 after missing last five regular season games ... Finished the season with 2,123 passing yards, completing 175 of 302 (57.9 percent) with 15 touchdowns and five interceptions ... Ranked seventh in AFC and ninth in the NFL with 89.3 passer rating ... Named to USA Today's All-Joe Team which goes to players who overachieved ... Began strong start with 103.2 passer rating in season-opener vs. Seattle. Completed 17 of 31 passes for 252 yards and two touchdowns with no interceptions. ... Threw game-winning touchdown pass of 36 yards to Jimmy Smith in overtime at New York Jets on Sept. 25 ... Led Jaguars to a primetime win over Cincinnati on Oct. 9 completing 10 passes for 161 yards and two touchdowns ... Surpassed 7,000 career passing vards with 213 vards in loss at St. Louis on Oct. 30 ... Completed 76.0 percent of his passes (19 of 25) for 218 yards and one touchdown for a 115.1 passer rating vs. Houston on Nov. 6. Also ran for an eightyard touchdown. ... Recorded his first



career three-touchdown game at Tennessee on Nov. 20 and threw for a season-high 258 yards for a 104.9 passer rating ... Completed first two passes at Arizona on Nov. 27 before leaving with a fractured left ankle ... Missed final five weeks of the regular season before returning for the playoffs ... Started Wild Card game at New England on Jan. 7 for first postseason action of career. Completed 11 straight passes in the first half before finishing 18 of 31 for 179 yards and no touchdowns with one interception. Rushed the ball three times for 26 yards with an 18-yard run ...

2004: Established as the Jaguars starting quarterback in 14 games ... Finished the season with 2,941 passing yards, completing 267 of 441 (60.5 percent) with 15 touchdowns and 10 interceptions ... Ranked 10th in AFC with 82.2 passer rating ... In seasonopener at Buffalo on Sept. 12 completed 18 of 36 passes for 147 yards including gamewinning TD pass to Ernest Wilford with no time remaining on the clock ... On Sept. 26 at Tennessee led another fourth-quarter game-winning drive. Completed 14 of 20 passes for 124 yards and one touchdown and finished with a QB rating of 102.9 ... Started against Indianapolis on Oct. 3 and completed 29 of 41 passes for 318 yards and one touchdown and finished with a QB rating of 101.5. 41 attempts and 318 yards passing were the second-most of career (42 attempts vs. Miami 10/12/03, 336 yards vs. San Diego 10/5/03) ... A week later at San Diego, completed a career-high 36 of 54 passes for 357 yards, 1 TD and 2 INT. Attempts and yards were also career-highs. ... On Oct. 17 vs. Kansas City led third game-winning fourth-guarter drive of the season. Completed 24 of 36 passes for 298 vards and two touchdowns including the

game-winner to Cortez Hankton with 49 seconds left in regulation. Finished with a passer rating of 110.6 and received the offensive game ball ... Started 20th careergame at Indianapolis on Oct. 24 and notched third 300-yard game in last four starts. Completed 23 of 30 passes for 300 yards with two touchdowns and one interception and led team to its fourth come from behind victory in the fourth quarter. Started the game completing 10 straight passes and finished with a QB rating of 116.0. Had thrown a TD pass in 12 straight games which was the longest active streak in the AFC ... Broke team record with 15 consecutive completions including last five vs. Kansas City and first 10 of this game, topping previous record of 13 by Mark Brunell ... Completed 25 of 40 passes for 227 yards at Houston on Oct. 31, leaving the game for two plays in the second guarter with an injured left knee, but returned to finish the game ... Inactive next two weeks vs. Detroit and Tennessee. Broke string of 21 consecutive starts ... On primetime vs. Pittsburgh on Dec. 5 completed 16 of 27 passes for 268 yards and one TD. With 268 yards passing, surpassed the 5,000-yard mark (5,213) for career ... Vs. Chicago on Dec. 12 completed 25 of 45 passes for 242 yards, with two touchdowns and was not sacked for the first time since 11/30/03 vs. Tampa Bay ... Started 25th contest at Green Bay on Dec. 19 and completed nine of 20 passes for 121 yards, with two touchdowns and no interceptions and finished with a QB rating of 98.1. It was the sixth multiple touchdown game of career and the second time producing back-to-back multiple touchdown games in career ... In home finale vs. Houston on Dec. 26, suffered a mild concussion in the first quarter, but

STARTING RECORDS OF JAGUARS QUARTERBACKS

	Steve Beuerlein	Mark Brunell	Rob Johnson	Steve Matthews	Jamie Martin	Jonathan Quinn	Jay Fiedler	David Garrard	Byron Leftwich
	1995	1995-03	1995-97	1997	1998, 2000	1998-01	1999	2002-05	2003-05
1995	1-5	3-7	_	_	-	_	_	_	_
1996	_	9-7	_	_	_	_	_	_	_
1997	_	9-5	1-0	1-0	_	_	_	_	_
1998	_	10-3	_	_	0-1	1-1	_	_	_
1999	_	13-2	_	_	_	_	1-0	_	_
2000	_	7-9	_	_	_	_	_	_	_
2001	_	6-9	_	_	_	0-1	_	_	_
2002	-	6-9	_	_	_	_	_	0-1	_
2003	_	0-3	_	_	_	_	_	_	5-8
2004	. <u> </u>	_	_	_	_	_	_	1-1	8-6
2005		_	_	_	_	_	_	4-1	8-3
Total	s 1-5	63-54	1-0	1-0	0-1	1-2	1-0	5-3	21-17



returned to the game before being relieved in the fourth quarter by backup David Garrard ...

2003: Took over the starting job in Week 4 at Houston Sept. 28 after Mark Brunell injured his left elbow the week prior ... Finished the season with 2,819 passing yards, 14 touchdowns and 16 interceptions ... Tied for 11th in AFC with a 73.0 passer rating, which is the fourth highest of the 37 quarterbacks who have been drafted in the first round since 1983 ... Saw first NFL action Sept. 14 vs. Buffalo on team's final drive. Completed seven of eight passes for 92 yards, including first NFL TD pass to George Wrighster. Had passer rating of 154.2 ... On Sept. 21 at Indianapolis played on final drive of game, completing four of five passes for 32 yards, including eight-yard TD pass to Matthew Hatchette ... Made first NFL start Sept. 28 at Houston and completed 17 of 36 passes for 231 yards, one TD and three INTs. Also rushed two times for 11 yards, but lost fumble on final drive, leading to Texans' winning TD ... Most productive game came in first start in Alltel Stadium ... Led Jaguars to 27-21 victory over San

Diego ... Completed 19 of 28 passes for 336 yards, two TD and no INTs for passer rating of 132.4. Passer rating was fourthhighest single-game rating in team history and yards passing was 11th-highest total and most of any Jaguars QB other than Brunell. ... ThrewTD passes of 18 yards to Troy Edwards and 60 yards to Fred Taylor. Became seventh Jaguars QB to win a game. Led team to 436 yards on offense, most in more than a year ... Ended year with aTD (pass or rush) in 13 of 15 games played ... Thirteen starts tied for ninth most by a rookie in Jaguars history ... Was sacked only 19 times, fewest ever for a Jaguars starting quarterback ... On Nov. 2 at Baltimore started and completed 22 of 34 passes for 208 yards, one TD and one INT for passer rating of 79.0 ... Sacked four times for minus-22 yards and fumbled three times, losing two ... Connected with David Allen for 5-yard TD pass in fourth guarter but threw INT to Ray Lewis on final series when trying to tie game ... Started and led Jaguars to last-minute victory Nov. 9 vs. Indianapolis completing 12 of 22 passes for 179 yards, one TD for passer rating of 96.6 (third highest of the season

LEFTWICH RANKED FOURTH-BEST SINCE 1983

Of the 37 quarterbacks drafted in the first round from 1983-2003 — since the great quarterback draft of 1983 — the Jaguars' Byron Leftwich had the fourth-highest passer rating for his rookie season (2003). In addition, Leftwich passed for the fourth-most yards by a rookie in NFL history (2,819).

PLAYER, TEAM	YEAR	GP/GS	ATT	СОМР	PCT	YARDS	TD	INT	RATING
Dan Marino, Mia.	1983	11/9	296	173	58.4	2,210	20	6	96.0
Jeff George, Ind.	1990	13/12	334	181	54.2	2,152	16	13	73.8
Tim Couch, Cle.	1999	15/14	399	223	55.9	2,447	15	13	73.2
Byron Leftwich, Jax.	2003	15/13	418	239	57.2	2,819	14	16	73.0
Peyton Manning, Ind.	1998	16/16	575	326	56.7	3,739	26	28	71.2
Bernie Kosar, Čle.	1985	12/10	248	124	50.0	1,578	8	7	69.3
Rick Mirer, Sea.	1993	16/16	486	274	56.4	2,833	12	17	67.0
Cade McNown, Chi.	1999	15/6	235	127	54.0	1,465	8	10	66.7
Drew Bledsoe, N.E.	1993	13/12	429	214	49.9	2,494	15	15	65.0
David Carr, Hou.	2002	16/16	444	233	52.5	2,592	9	15	62.8
Kyle Boller, Bal.	2003	9/9	223	115	51.6	1,250	7	9	62.1
Kerry Collins, Car.	1995	15/13	433	214	49.4	2,717	14	19	61.9
Donovan McNabb, Phi.		12/6	216	106	49.1	948	8	7	60.1
Joey Harrington, Det.		14/12	429	215	50.1	2,294	12	16	59.9
Heath Shuler, Was.	1984	11/8	265	120	45.3	1,658	10	12	59.6
Troy Aikman, Dal.	1989	11/11	293	155	52.9	1,749	9	18	55.7
John Elway, Den.	1983	11/10	259	123	47.5	1,663	7	14	54.9
Ryan Leaf, S.D.	1998	10/9	245	111	45.3	1,289	2	15	39.0
Notable non-qualifiers	s (listed	d in order	of att	empts)					
Vinny Testaverde, T.B.	1987	6/4	165	71	43.0	1,081	5	6	60.2
Akili Smith, Cin.	1999	7/4	153	80	52.3	805	2	6	55.6
Jim Everett, Rams	1986	6/5	147	73	49.7	1,018	8	8	67.8
Tommy Maddox, Den	. 1992	13/4	121	66	54.5	757	5	9	56.4
Michael Vick, Atl.	2001	8/2	113	50	44.2	785	2	3	62.7
David Klingler, Cin.	1992	4/4	98	47	48.0	530	3	2	66.3
Tony Eason, N.E.	1983	16/4	95	46	48.4	557	1	5	48.4
Steve McNair, Hou.	1995	4/2	80	41	51.3	589	3	1	81.7



and higher than Peyton Manning's 82.4) ... Won second game as team's starting QB, more than any player other than Mark Brunell's 63 (went into game tied with five other Jaguars QBs who had won one game each) ... Scored second TD of season on four-yard draw play and threw 43-yard TD pass to Jimmy Smith to give Jaguars 21-20 lead ... Produced at least one TD in eight straight games (running or passing) at the start of his career, tied for second-longest streak of players who began their careers since 1970 (trails only Mark Rypien's 11 and is tied with Oliver Luck) ... Started and led Jaguars to victory over defending Super Bowl champion Tampa Bay Buccaneers Nov. 30 on ESPN "Sunday Night Football." Completed 20 of 34 passes for 224 yards, two TDs for passer rating of 98.2 (second highest of season), including 48-yard TD pass to Jimmy Smith in fourth guarter. Was not sacked and rushed three times for three yards ... On Dec. 14 at New England started and completed 21 of 40 passes for 288 vards with one TD and two INTs. Threw 27yardTD pass to Kevin Johnson in the fourth guarter ... In the season finale at Atlanta Dec. 28 completed 19 of 32 passes for 167 yards, one TD. Rushed three times for season-high 33 yards. Threw 15-yard touchdown pass to Troy Edwards.

COLLEGE: One of the most prolific passers in college football history, setting Mid-American Conference career records for passing yards and total offense ... Three-year starter who led one of college football's most explosive offenses ... Completed 939 of 1,442 passes (65.1 percent) for 11,903 yards, 89 touchdowns and only 28 interceptions, while amassing 12,090 yards of total offense on 1,632 plays,

ranking second on the school's all-time record lists behind Chad Pennington ... His 11,903 yards passing and 12,090 yards in total offense both set conference records ... Started 35 of 44 games played ... As a senior was sixth in voting for the Heisman Trophy and All-Mid American Conference first-team selection ... Earned MAC's Vern Smith Leadership Award for second time and became the first repeat winner of conference's Offensive Player of the Year in a decade. Finalist for the Walter Camp National Offensive Player of the Year Award. Semifinalist for the Davey O'Brien Quarterback Award. Started 12 games, completing 331 of 491 passes (67.4 percent) for 4,268 yards, 30 touchdowns and 10 interceptions. Scored three times on 37 carries. Gained 4,267 yards in total offense. Passed for more than 400 yards five times and over 300 yards four times ... In preseason, had a rod inserted into his left tibia after suffering a shin fracture in February ... In Akron game, suffered a lower leg (left shin) injury in first quarter of team's 34-20 loss ... Missed one play, returned for a nine-play touchdown drive, then was taken to an area medical facility for X-rays. Returned to stadium midway through third guarter and what followed was one of the most memorable scenes in college football when he limped back onto the field and led Marshall to a touchdown. During team's fourth-quarter comeback attempt, hopped around on one leg and had to be carried downfield by his linemen after several long gains. Finished the game (played only two quarters) completing 26 of 38 passes for 307 yards (19 of 30 for 259 yards after being injured). Missed following game, then returned for final four games ... Graduated with a degree in business.

BYRON LEFTWICH'S TOP GAMES

Byron Leftwich has produced 12 100-plus rating games in his career and 10 as a starter. The Jaguars are 8-2 in those 10 starts. Leftwich recorded a 100-plus rating in four of 11 games in 2005:

DATE	OPPONENT	W/L	RATING	PASSING TOTALS
9/14/03	vs. Buffalo*	L	154.2	7-8-92, 1 TD
9/21/03	at Indianapolis*	L	132.9	4-5-32, 1 TD
10/5/03	vs. San Diego	W	132.4	19-28-336, 2 TDs
9/26/04	at Tennessee	W	102.9	14-20-124, 1 TD
10/3/04	vs. Indianapolis	L	101.5	29-41-318, 1 TD
10/17/04	vs. Kansas City	W	110.6	24-36-298, 2 TDs
10/24/04	at Indianapolis	W	116.0	23-30-300, 2 TDs
12/5/04	vs. Pittsburgh	L	105.2	16-27-268, 1 TD
9/11/05	vs. Seattle	W	103.2	17-31-252, 2 TDs
9/25/05	at New York Jets	W	103.0	16-23-177, 2 TDs
11/6/05	vs. Houston	W	115.1	19-25-218, 1 TD
11/20/05	at Tennessee	W	104.9	22-38-258, 3 TDs
* Did no	t start			



PERSONAL: Single ... Lives in Jacksonville ... Attended H.D. Woodson High in Washington, D.C. ... Lettered in football, basketball and baseball ... Named All-Metro, George Michael's Golden 11 and Offensive Player of the Year as a senior ... Supports various

community agencies ... Participated in Ernest Wilford's and James Harris' celebrity golf tournaments ... Full name: Byron Antron Leftwich.

BYRON LEFTWICH'S NFL STATISTICS

REGULAR SEASON											
PASSING	GP/GS	ATT	CMP	PCT	YDS	TD	INT	LG	RTG		
2003 Jacksonville	15/13	418	239	57.2	2,819	14	16	84t	73.0		
2004 Jacksonville	14/14	441	267	60.5	2,941	15	10	65	82.2		
2005 Jacksonville	11/11	302	175	57.9	2,123	15	5	45t	89.3		
NFL totals: 3 years	3 40/38	1.161	681	58.7	7.883	44	31	84t	80.8		

RUSHING	GP/GS	NO	YDS	AVG	LG	TD	RECORD AS STARTER
2003 Jacksonville	15/13	25	108	4.3	18	2	5-8
2004 Jacksonville	14/14	39	148	3.8	17	2	8-6
2005 Jacksonville	11/11	31	67	2.2	9	2	8-3
NFL totals: 3 years	40/38	95	323	3.4	18	6	21-17

SACKED-YARDS: 2003: 19-90, 2004: 25-114, 2005: 23-110 (Totals 67-314)

POSTSEASON

PASSING 2005 Jacksonville							 	
DIICHING	CD/CS	NO	VDS	AVG	16	TD		

RUSHING GP/GS NO YDS AVG LG TD 2005 Jacksonville 1/1 3 26 8.7 18 0

SACKED-YARDS: 2005: 4-30

BYRON LEFTWICH'S GAME-BY-GAME PASSING

2003 P	ASSING	ATT	CMP	YDS	PCT	TD	INT	LG	SACKS	RTG
9/ 7	at Carolina		D	id not pla	ay					
9/14	vs. BUFFALO *	8	7	92	87.5	1	0	29	0-0	154.2
9/21	at Indianapolis *	5	4	32	80.0	1	0	14	0-0	132.9
9/28	at Houston	36	17	231	47.2	1	3	84t	0-0	42.7
10/5	vs. SAN DIEGO	28	19	336	67.9	2	0	60t	3-23	132.4
10/12	vs. MIAMI	42	24	256	57.4	0	3	31	4-12	45.3
10/26	vs. Tennessee	27	15	158	55.6	1	2	49t	2-5	54.2
11/ 2	at Baltimore	34	22	208	64.7	1	1	27	4-22	79.0
11/ 9	vs. INDIANAPOLIS	22	12	179	54.5	1	0	43t	0-0	96.6
11/16	at Tennessee	31	15	151	48.4	0	2	25	1-6	35.8
11/23	at New York Jets	33	17	172	51.5	0	1	22	1-0	54.1
11/30	vs. TAMPA BAY	34	20	224	58.8	2	0	48t	0-0	98.2
12/ 7	vs. HOUSTON	29	18	194	62.1	1	0	32t	1-12	93.2
12/14	at New England	40	21	288	52.5	1	2	67	1-6	63.3
12/21	vs. NEW ORLEANS	17	9	131	52.9	1	2	30	1-0	58.3
12/28	at Atlanta	32	19	167	59.4	1	0	16	1-4	83.7
Totals		418	239	2,819	57.2	14	16	84t	19-90	73.0
0004 B	ACCINO	ATT	CNAD	VDC	ВОТ	TD	INIT		CACI	C DTC

2004 F	ASSING	AII	CMP	YDS	PCI	טו	INI	LG	SACKS	RIG
9/12	at Buffalo	36	18	147	50.0	1	2	45	2-5	46.9
9/19	vs. DENVER	16	8	120	50.0	1	0	31	1-4	95.8
9/26	at Tennessee	20	14	124	70.0	1	0	25	2-7	102.9
10/ 3	vs. INDIANAPOLIS	41	29	318	70.7	1	0	40	1-7	101.5
10/10	at San Diego	54	36	357	66.7	1	2	38	3-8	75.9

* Did not start

10/17	vs. KANSAS CITY	36	24	298	66.7	2	0	64t	4-21	110.6	
10/24	at Indianapolis	30	23	300	76.7	2	1	65	3-14	116.0	
10/31	at Houston	40	25	227	62.5	0	2	28	1-7	57.0	
11/14	vs. DETROIT		In	active (I	knee)						
11/21	vs. TENNESSEE		In	active (Ì	knee)						
11/28	at Minnesota	34	19	235`	55.9	1	0	43	2-10	87.3	
12/5	vs. PITTSBURGH	27	16	268	59.3	1	0	56	2-9	105.2	
12/12	vs. CHICAGO	45	25	242	55.6	2	1	31t	0-0	76.3	
12/19	at Green Bay	20	9	121	45.0	2	0	31t	1-6	98.1	
12/26	vs. HOUSTON	14	6	35	42.9	0	1	9	2-16	20.5	
1/ 2	at Oakland	28	15	149	53.6	0	1	46	1-0	54.0	
Totals		441	267	2,941	60.5	15	10	65	25-114	82.2	-
				,							
2005 P	ASSING	ATT	CMP	YDS	PCT	TD	INT	LG	SACK	S RTG	
9/11	vs. SEATTLE	31	17	252	54.8	2	0	45	3-15	103.2	_
9/18	at Indianapolis	29	16	198	55.2	0	0	41	6-23	76.5	
9/25	at New York Jets	23	16	177	69.5	2	1	36t	2-8	103.0	
10/ 2	vs. DENVER	34	20	240	58.8	1	2	45t	2-11	65.8	
10/9	vs. CINCINNATI	24	10	161	41.7	2	0	26t	0-0	92.5	
10/16	at Pittsburgh	35	19	177	54.2	1	1	41	3-24	66.0	
10/30	at St. Louis	31	18	213	58.1	2	1	37	2-7	87.2	
11/6	vs. HOUSTON	25	19	218	76.0	1	0	39	2-4	115.1	
11/13	vs. BALTIMORE	30	16	211	53.3	1	0	42	1-6	86.9	
11/20	at Tennessee	38	22	258	57.8	3	0	33	2-12	104.9	
11/27	at Arizona	2	2	18	100.0	0	0	15	0-0	104.2	
12/ 4	at Cleveland		In	active (a	ankle)						
12/11 vs. INDIANAPOLIS Inactive (ankle)											
12/18 vs. SAN FRANCISCO Inactive (ankle)											
12/24	at Houston		In	active (a	ankle)						
1/ 1	vs. TENNESSEE		In	active (a	ankle)						
Totals		302	175	2,123	57.9	15	5	45t	23-110	89.3	_
1/ 7	at New England	31	18	179	58.1	0	1	24	4-30	61.1	_

æ	
1:7	
M	
7	
13	
11,1	
T	
7	
$\boldsymbol{\pi}$	
3	
G	
Λ	
III	
IЭ	
\mathbf{T}	
4	
7	
4	
1/	
Н	
$\overline{}$	
11	
\overline{C}	
"	
Π	
.77	
7	

	USHING	NO	YDS	AVG	LG	TD	
9/ 7	at Carolina	Did	not play				
9/14	vs. BUFFALO *	0	0	0.0	0	0	
9/21	at Indianapolis *	0	0	0.0	0	0	
9/28	at Houston	2	11	5.5	9	0	
10/5	vs. SAN DIEGO	2	-1	-0.5	0	0	
10/12	vs. MIAMI	5	24	4.8	11	1	
10/26	vs. TENNESSEE	0	0	0.0	0	0	
11/ 2	at Baltimore	0	0	0.0	0	0	
11/9	vs. INDIANAPOLIS	3	6	2.0	4t	1	
11/16	at Tennessee	1	1	1.0	1	0	
11/23	at New York Jets	0	0	0.0	0	0	
11/30	vs. TAMPA BAY	3	3	1.0	6	0	
12/ 7	vs. HOUSTON	1	-2	-2.0	-2	0	
12/14	at New England	3	10	3.3	5	0	
12/21	vs. NEW OŘLEANS	3 2 3	23	11.5	12	0	
12/28	at Atlanta		33	11.0	18	0	
Totals		25	108	4.3	18	2	
2004 R	USHING	NO	YDS	AVG	LG	TD	
9/12	at Buffalo	2	11	5.5	8	0	
9/19	vs. DENVER	2	8	4.0	10	0	
9/26	at Tennessee	3	5	1.7	3	0	
10/3	vs. INDIANAPOLIS	0	0	0.0	0	0	
10/10	at San Diego	3	10	3.3	7	1	
10/17	vs. KANSAŠ CITY	3	25	8.3	17	1	
10/24	at Indianapolis	3 2 2	3 5	1.5	3	0	
10/31	at Houston	2	5	2.5	4	0	
11/14 vs. DETROIT			Ir	nactive (knee	e)	- FIR	
11/21	vs. TENNESSEE		Ir	nactive (knee	e)	-	W.F.
				100	20		100



11/28 12/ 5 12/12 12/19 12/26 1/ 2 Totals	at Minnesota vs. PITTSBURGH vs. CHICAGO at Green Bay vs. HOUSTON at Oakland	0 1 4 3 4 10 39	0 4 8 9 19 41 148	0.0 4.0 2.0 3.0 4.8 4.1	0 4 6 11 9 15	0 0 0 0 0 0	
2005 R	USHING	NO	YDS	AVG	LG	TD	
9/11	vs. SEATTLE	4	9	2.3	4	0	
9/18	at Indianapolis	3	11	3.7	4	0	
9/25	at New York Jets	2	12	6.0	7	0	
10/ 2	vs. DENVER	1	3	3.0	3	0	
10/9	vs. CINCINNATI	5	0	0.0	4	0	
10/16	at Pittsburgh	1	1	1.0	1	0	
10/30	at St. Louis	1	9	9.0	9	0	
11/6	vs. HOUSTON	4	10	2.5	8t	1	
11/13	vs. BALTIMORE	4	3	8.0	3	0	
11/20	at Tennessee	6	9	1.5	4	1	
11/27	at Arizona	0	0	0.0	0	0	
12/ 4	at Cleveland			active (ankle			
12/11	vs. INDIANAPOLIS			active (ankle			
12/18	vs. SAN FRANCISCO			active (ankle			
12/24	at Houston			active (ankle			
_1/_1	vs. TENNESSEE			active (ankle			
Totals		31	67	2.2	9	2	
1/ 7	at New England	3	26	8.7	18	0	

BYRON LEFTWICH'S SINGLE-GAME CAREER HIGHS

Pass attempts: 54 (10/10/04 at San Diego) Pass completions: 36 (10/10/04 at San Diego) Yards passing: 357 (10/10/04 at San Diego) Touchdowns passing: 3 (11/20/05 at Tennessee)

Longest pass completion: 84t (9/28/03 at Houston to Troy Edwards)

BYRON LEFTWICH'S PASSING VS. THE NFL

			RE	EGULAF	SEAS	ON					
				PASS	SING				RUSI	HING	
OPPONENT	GAMES	ATT	CMP	YDS	PCT	TD	INT	RAT	NO	YDS	TD
Arizona	1	2	2	18	100.0	0	0	104.2	0	0	0
Atlanta	1	32	19	167	59.4	1	0	83.7	3	33	0
Baltimore	2	64	38	419	59.4	2	1	82.7	4	3	0
Buffalo	2	44	25	239	56.8	2	2	68.3	2	11	0
Chicago	1	45	25	242	55.5	2	1	76.3	4	8	0
Cincinnati	1	24	10	161	41.6	2	0	92.5	5	0	0
Denver	2	50	28	360	56.0	2	2	75.4	3	11	0
Green Bay	1	20	9	121	45.0	2	0	98.1	3	9	0
Houston	5	144	85	905	59.0	3	6	67.0	13	43	1
Indianapolis	5	127	84	1,027	66.1	5	1	100.7	8	20	1
Kansas City	1	36	24	298	66.6	2	0	110.6	3	25	1
Miami	1	42	24	256	57.4	0	3	45.3	5	24	1
Minnesota	1	34	19	235	55.9	1	0	87.3	0	0	0
New England	1	40	21	288	52.5	1	2	63.3	3	10	0
New Orleans	1	17	9	131	52.9	1	2	58.3	2	23	0
New York Jets	2	56	33	349	58.9	2	2	74.2	2	12	0
Oakland	1	28	15	149	53.6	0	1	54.0	10	41	0
Pittsburgh	2	62	35	445	56.5	2	1	83.1	2	5	0
San Diego	2	82	55	693	67.1	3	2	95.2	5	9	1
St. Louis		31	18	213	58.0	2	1	87.2	1	9	0
Tampa Bay	1-1-	34	20	224	58.8	2	0	98.2	3	3	0
Tennessee	4	116	66	691	56.9	5	4	74.3	10	15	1

HEIGHT: 6-1 WEIGHT: 305

COLLEGE: DELTA STATE

BIRTHDATE: NOVEMBER 22, 1978

BIRTHPLACE: MOULTRIE, GEORGIA

HOW ACQUIRED: 4TH ROUND OF 2004 DRAFT

NFL EXPERIENCE: 2ND YEAR

91 ANTHONY MADDOX DEFENSIVE TACKLE

GAMES PLAYED/STARTED: 2004 (2/0), 2005 (5/0)

NFL TOTALS: 7 games, 0 starts

POSTSEASON TOTALS: 0 games, 0 starts

TRANSACTIONS: Originally drafted in the fourth round (118th overall) of the 2004 draft.

PRO: Strong and extremely quick lineman who brings quality depth along the defensive line and at the third tackle spot ... Played in five games in 2005 before being placed on injured reserve with an ankle sprain ... Fourth-round draft choice in 2004 is the sixth-highest defensive tackle ever drafted by Jacksonville ...

2005: Saw action in five games before injuring left ankle at Houston on Dec. 24 and was placed on injured reserve ... Collected four tackles and one sack on the season ... Recorded two solo tackles including a sack of Peyton Manning vs. Indianapolis on Dec. 11 ...

2004: Saw action in two games after spending the first 12 weeks of the season on the Jaguars practice squad ... Was activated Dec. 3 and finished the season with one solo tackle in two games ... Played three snaps and collected his first solo tackle Dec. 5 vs. Pittsburgh ... Saw action as a reserve DT in the season finale at Oakland Jan. 2.

COLLEGE: Selected as the Gulf South Conference's Defensive Player of the Year as a senior, the first player in school history to earn such honors ... Signed with Florida State coming out of high school but was not academically eligible to enroll ... Performed as an inside linebacker at Jones County College in 1997, shifting to defensive end the following year ... Was out of school for the next three seasons ... Worked in a furniture store in Hattiesburg, Miss. for two years

CAT FACT

Led Jones County Junior College to the 1998 National Championship as a sophomore

before joining Delta State ... Started 22 games at nose guard, recording 150 tackles (104 solo) with 10.5 sacks, 34 stops for losses, three fumble recoveries, two forced fumbles and a safety ... Earned All-America selection by American Football Coaches Association, All-Gulf South Conference first-team and Conference Defensive Player of the Year as a senior ... Started 11 games at nose tackle, registering 84 tackles (61 solo), 5.5 sacks, 16 tackles for a loss, and eight pressures. Also had two forced fumbles, a fumble recovery and a safety. ... AP Little All-America and All-Conference first team picks as a junior ... Started 11 games with 66 tackles (43 solo), five sacks, 18 stops for losses and four pressures. Added two fumble recoveries. ... Firstteam All-America and MVP for Jones County Junior College in Ellisville, Miss. ... Majored in physical education and recreation.

PERSONAL: Single with daughter Madison Nicole and son Anthony, Jr. ... Lives in Funston, Ga. ... Attended Monroe (Albany, Ga.) High ... Named all-conference and all-district from 1995-1997 ... Played in the 1997 Georgia-Florida All-Star game ... Full name: Anthony Maddox.

ANTHONY MADDOX'S NFL STATISTICS

REGULAR SEASON									
TACKLES	GP/GS	TKL	SOLO	ASST	ST	SACKS	FF.	FR	
2004 Jacksonville	2/ 0	1	1	0	0	0.0	0	0	Contract Con
2005 Jacksonville	5/ 0	4	3	1	0	1.0	0	0	
NFL totals: 2 years	7/ 0	5	4	1	0	1.0	0	0	



67 VINCE MANUWAI

GAMES PLAYED/STARTED: 2003 (15/14), 2004 (16/16), 2005 (16/16)

NFL TOTALS: 47 games, 46 starts POSTSEASON TOTALS: 1 game, 1 start

TRANSACTIONS: Originally drafted in the third round (72nd overall) of the 2003 draft.

PRO: Strong and talented guard considered one of the steals in the 2003 draft ... As a rookie, started 14 of 15 games played (tied for the eighth-most starts of any rookie in Jaguars history) and started every game last two seasons ... Thirdround pick was second guard drafted after Eric Steinbach (second round, Bengals) ... First player drafted by Jaguars out of Hawaii ... Second-highest drafted guard ever by Jaguars (Brad Meester, 60th in 2000) ... Drafted one spot ahead of former Hawaii teammate and current Jaguars teammate Wayne Hunter who was claimed off waivers from Seattle on May 22 ...

2005: Started every game at left guard for the second consecutive year ... One of only two offensive linemen who started every game, along with RT Maurice Williams (RG Chris Naeole was a healthy deactivation in the final regular season game after starting the first 15 games) ... Helped the Jaguars running backs rush

CAT FACTS

- Belonged to the Kalihi Kai Canoe Paddling Club in High School
- One of four Polynesian born players on the Jaguars roster (Chris Naeole, Chad Owens and Wayne Hunter)

for 1,959 yards and Jaguars quarterbacks were sacked only 32 times all season ... Caught first career pass for minus-one yard on a deflection at Tennessee on Nov. 20 ... Part of an offensive line that did not allow any sacks against Cincinnati (on Oct. 9), at Arizona (on Nov. 27) and vs. Indianapolis (on Dec. 11) ... Helped a Jaguars running back rush for 100-yards in six of the last 12 games. Fred Taylor had three games, Greg Jones had two and LaBrandon Toefield had one. Jaguars averaged 141.9 rushing yards a game during that stretch. ... Made first

UNSACKABLE JAGUARS

In the three years under Jack Del Rio from 2003-05, the Jaguars have had seven games without allowing a sack. In the previous eight seasons the Jaguars had five total. Here are the games:

DATE	OPPONENT	DATE	OPPONENT
9/26/99	vs. Tennessee Titans	11/9/03	vs. Indianapolis Colts
10/17/99	vs. Cleveland Browns	11/30/03	vs. Tampa Bay Buccaneers
10/29/00	at Dallas Cowboys	12/12/04	vs. Chicago Bears
12/10/00	vs. Arizona Cardinals	10/9/05	vs. Cincinnati Bengals
9/15/02	at Kansas City Chiefs	11/27/05	at Arizona Cardinals
9/28/03	at Houston Texans	12/11/05	vs. Indianapolis Colts
		1	

career playoff start at New England on Jan. 7 ...

2004: Started every game at left guard ... One of four offensive linemen who started every game, along with RT Maurice Williams, RG Chris Naeole and C Brad Meester ... Helped Fred Taylor rush for 1,224 yards and Jaguars quarterbacks were sacked only 32 times all season ... Started first half of game against Kansas City on Oct. 17 but left after suffering a knee sprain ... Missed two series at Minnesota on Nov. 28 with an ankle sprain ... Made 30th career start in season finale at Oakland on Jan. 2 ...

2003: Only sixth Jaguars rookie to start season opener on offense ... Started 14 of 15 games played ... Allowed only five sacks and had just three penalties called against him ... Part of an offensive line that surrendered only 28 sacks and paved the way for running back Fred Taylor to rush for a franchise-record 1,572 yards ... Started first NFL game at LG Sept. 7 at Carolina ... Became only sixth Jaguars offensive rookie to start on opening day. Rotated in lineup with backup Jamar Nesbit ... On Nov. 9 vs. Indianapolis started at LG and played entire game, as team rushed for second-most yards of the sea-

son (179) and did not allow any sacks. Suffered foot injury but continued to play ... Missed game for the first time Nov. 16 at Tennessee ... On Dec. 21 vs. New Orleans, started and played most of game, as Taylor rushed for 194 yards and team rushed for season-high 243 yards.

COLLEGE: Three-year starter who could play any position on the line ... Did not allow a quarterback sack in his last 35 games as a starter ... All-America first-team choice by College Football News as a senior. All-Conference first-team pick. ... Recipient of the Warrior Club Award (team's best player) ... Started all year at right guard. Helped offense average 495.6 yards per game. ... Majored in sociology.

PERSONAL: Married (Jaime), with daughter Kawaipiilama (5), and sons Kalamaikapo (9), Lototoa (3) and Taimua (2)... Lives in Jacksonville ... Attended Farrington High in Honolulu ... Earned three letters in both football and track and two letters in basketball and one in paddling ... All-State pick in football ... First-team All League in the discus ... Visited Youth Crisis Center and supports team sponsored events ... Full name: Vincent Keoni Manuwai ... Last name pronounced: MAH-new-why.

	BIGGEST WIN	BIGGEST WINS AND WORST LOSSES									
	E	BIGGEST WINS									
POINTS	DATE	OPPONENT	SCORE								
55	Jan. 15, 2000 *	vs. Miami	62-7								
48	Dec. 3, 2000	vs. Cleveland	48-0								
38	Sept. 12, 1999	vs. San Francisco	41-3								
34	Dec. 10, 2000	vs. Arizona	44-10								
31	Oct. 31, 1999	at Cincinnati	41-10								
30	Dec. 23, 2001	at Minnesota	33-3								
27	Sept. 7, 1997	vs. N.Y. Giants	40-13								
27	Dec. 7, 2003	vs. Houston	27-0								
27	Nov. 13, 2005	vs. Baltimore	30-3								
27	Jan. 1, 2006	vs. Tennessee	40-13								
	BI	GGEST LOSSES									
POINTS	DATE	OPPONENT	SCORE								
44	Dec. 17, 1995	at Detroit	44-0								
40	Dec. 20, 1998	at Minnesota	50-10								
29	Sept. 25, 2000	at Indianapolis	43-14								
27	Dec. 26, 1999	at Tennessee	41-14								
25	Nov. 17, 1996	at Pittsburgh	28-3								
25	Dec. 27, 1997 *	at Denver	42-17								
25	Jan. 7, 2006 *	at New England	28-3								
21	Sept. 7, 2003	vs. Buffalo	38-17								
21	Dec. 26, 2004	vs. Houston	21-0								
20	Jan.6, 2002	at Chicago	33-13								
* Playoff ga	ame										



COLLEGE: BETHUNE-COOKMAN
BIRTHDATE: AUGUST 27, 1980

BIRTHPLACE: NASHVILLE, GEORGIA
HOW ACQUIRED: 2ND ROUND OF 2003 DRAFT

NFL EXPERIENCE: 4TH YEAR



27 RASHEAN MATHIS CORNERBACK

GAMES PLAYED/STARTED: 2003 (16/16), 2004 (16/16), 2005 (16/16, 1/1)

NFL TOTALS: 32 games, 32 starts

POSTSEASON TOTALS: 1 game, 1 start

TRANSACTIONS: Originally drafted in the second round (39th overall) of the 2003 draft.

PRO: Big, speedy corner who has established himself as a bonefide star in the NFL. Has excellent ball-hawking skills ... Became only the fifth Jaguar to make 16 starts as a rookie, starting six games at free safety and 10 at cornerback ... Followed that with 32 starts the last two years, and led the team in interceptions both seasons with five in each year ... Became the fourth Jaguars defender to return an interception for a touchdown when he scored in an overtime win a Pittsburgh on Oct. 16, 2005. He joined Aaron Beasley (twice), Tony Brackens and Mickey Washington. Mike Peterson accomplished the feat three weeks later vs. Baltimore. ... Has 12 career interceptions which ranks third in team history ... Ten of 12 interceptions have come on the road ... Helped the Jaguars tie a franchise record of 19 interceptions in 2005 ... Joined OT Brian DeMarco (1995), CB Fernando Bryant (1999), G Brad Meester (2000) and OT Maurice Williams (2001) as the only Jaguars rookies who started 16 games Native ... Jacksonville ... Was one of college football's best ever at intercepting the football (14 in 2002, 31 total) ... First player chosen by Jaguars out of Bethune-Cookman ... Third-highest-drafted defensive back ever chosen by Jaguars after Donovin Darius (No. 25 in 1999) and

2005: Started all 16 games for the third consecutive season and has started 48 consecutive games to begin his career ... Team leader with five interceptions and 13 passes defensed ... Recorded 70 tack-

Fernando Bryant (No. 26 in 1999) ...

CAT FACTS

- Attended Englewood High in Jacksonville and is the only player on Jaguars roster to play high school and professional football in Jacksonville
- One of only five Jaguars to make 16 starts as a rookie, with six at FS and 10 at CB. (Fernando Bryant, Brian DeMarco, Maurice Williams and Brad Meester)
- Rashean was a celebrity guest on Wheel of Fortune supporting the Boys & Girls Club's YET Center

les (46 solo), four special teams tackles and blocked a field goal ... Recovered a fumble on the opening kickoff vs. Seattle on Sept. 11 ... Recorded six tackles (five and а pass defensed Indianapolis on Sept. 18 ... Collected first interception of the season off Chad Pennington in overtime to help Jaguars to 26-20 win at N.Y. Jets ... Blocked a Jason Elam field goal and added seven tackles (two solo) vs. Denver on Oct. 2 ... Highlight of the season came at Pittsburgh on Oct. 16 when he partially blocked a Chris Gardocki punt to help set up a field goal and returned a Tommy Maddox pass 41-yards for the game-winning touchdown in overtime ... The following week recorded second career two-interception game off Jamie Martin at St. Louis on Oct. 30 ... Led the secondary with 11 tackles (six solo) at Cleveland on Dec. 4 before suffering a



broken finger in the fourth quarter ... Recorded eight tackles (five solo) and two passes defensed vs. Indianapolis on Dec. 11 ... Notched fifth interception of the season vs. Tennessee on Jan. 1 in regular season finale off Matt Mauck ... Started Wild Card game at New England on Jan. 7 and tallied six tackles (three solo) and one pass defensed ...

2004: Started all 16 games for the second consecutive season ... Shared team lead with five interceptions and 22 passes defensed ... Recorded 71 tackles (54 solo), one forced fumble and returned one punt for eight yards ... Settled into the left cornerback spot after switching from safety in rookie season ... Missed only two snaps all season ... Received defensive game ball for best performance of the season on Sept. 26 at Tennessee, with six solo tackles, one tackle for a loss, one interception, one pass defensed, one forced fumble and a quarterback pressure ... Received second defensive game ball against Detroit on Nov. 14, recording three solo tackles, six passes defensed and one interception ... Had another career-day against Green Bay in Lambeau Field on Dec. 19. Tallied six tackles, five passes defensed and a career-high two interceptions off Brett Favre ... Finished season at Oakland on Jan. 2 with six tackles, four passes defensed and an interception off Kerry Collins ...

2003: Started all 16 games with six at free safety and 10 at cornerback ... Secondround draft choice finished season fifth on team with 91 tackles (72 solo) ... Added two interceptions and one fumble recovery ... Started at FS in first NFL game Sept. 7 at Carolina, seeing action on all 61 plays ... Became only the sixth Jaguars defensive rookie to start on opening day ... Made two solo tackles, one interception (of Jake Delhomme) and one pass defensed ... Had one PR for one yard and one FC ... Started at FS Oct. 12 vs. Miami. but played final third of game at RCB in place of injured Jason Craft ... On Oct 26 vs. Tennessee, made first NFL start at RCB in place of injured Jason Craft and played on all 65 plays. Started final 10 games at RCB ... Nov. 21 at Indianapolis had season-high 10 solo tackles and two passes defensed ... At Tennessee Nov. 16, made one interception (off Steve McNair) ... Started at RCB Dec. 21 vs. New Orleans. and played on all 64 plays, making eight tackles (five solo), a fumble recovery and three passes defensed.

COLLEGE: Three-time Division I-AA All-America who intercepted 31 passes in four years ... Played both cornerback and free safety, in addition to excelling as a punt returner and a sprinter on track team ... Three-time All-Conference ... First defensive back to win the Buck Buchanan Award (Division I-AA's top defensive player), after shattering I-AA season records for interceptions and interception return yards as a senior ... Finished career with 200 tackles (144 solo), 41 pass deflections, three fumble recoveries and three forced fumbles ... Started 43 of 45 games played ... 31 interceptions topped I-AA careerrecord of 28 by Dave Murphy of Holy Cross (1986-89) and 667 interception return yards broke all-time record of 488

JAGUARS DEFENSIVE SCORES

DATE	OPPONENT	PLAYER	SCORE
Oct. 22, 1995	at Cleveland	Mickey Washington	48-yard interception return
Dec. 28, 1996 *	at Buffalo	Clyde Simmons	20-yard interception return
Nov. 2, 1997	at Tennessee	Chris Hudson	32-yard fumble return
Nov. 1, 1998	at Baltimore	Donovin Darius	83-yard fumble return
Nov. 8, 1998	vs. Cincinnati	Aaron Beasley	90-yard fumble return
Sept. 12, 1999	vs. San Francisco	Aaron Beasley	93-yard interception return
Sept. 26, 1999	vs. Tennessee	Aaron Beasley	35-yard interception return
Nov. 28, 1999	at Baltimore	Tony Brackens	16-yard interception return
Jan. 15, 2000 *	vs. Miami	Tony Brackens	16-yard fumble return
Sept. 30, 2001	vs. Cleveland	Aaron Beasley	40-yard fumble return
Dec. 3, 2001	vs. Green Bay	Ainsley Battles	60-yard fumble return
Nov. 2, 2003	at Baltimore	Akin Ayodele	15-yard fumble return
Oct. 16, 2005	at Pittsburgh	Rashean Mathis	41-yard interception return
Nov. 13, 2005	vs. Baltimore	Mike Peterson	26-yard interception return



yards by William & Mary's Darren Sharper (1993-96) ... Unanimous All-America and All-Mid-Eastern Athletic Conference first-team pick as a senior. MEAC Player of the Year, team MVP and captain. ... Started every game at free safety, setting NCAA season records with 14 interceptions for 455 yards and three TDs, breaking marks of 12 pass thefts by Dean Cain of Princeton (1987) and 280 yards by Murray State's William Hampton (1995) ... Made 72 tackles (51 solo), with 17 pass deflections, a fumble recovery, a forced fumble and a blocked field goal in 13 games ... Returned 22 punts for 145 yards and two kickoffs for 39 yards ... On offense, caught three passes for 71 yards and two TDs ... Also returned a fumble recovery for a TD ... Set conference and school record with 188 yards on three interceptions against Florida Atlantic, including 83-yard TD ... Had two interceptions against Morgan State and two more vs. Delaware State, gaining 109 yards, including a 100-yard TD, and blocked a 40-yard FG attempt ... Scored on a 26-yard reception against North Carolina A&T and a 55-yard inter-

ception vs. Howard ... All-America thirdteam selection by Football Gazette and All-MEAC first team as a junior ... Played free safety, making 44 tackles (29 solo) ... Made four interceptions for 65 yards and seven pass deflections, and recovered and forced a fumble ... Returned 24 punts for 387 yards and two TDs and returned two kickoffs for 18 yards ... Second-team All-America choice as a sophomore and All-MEAC first-team selection in first season at free safety ... Led Division I-AA with 11 interceptions for 157 yards ... Also returned nine punts for 108 yards ... Set MEAC single-gamerecord with four interceptions vs. Delaware State ... Against Florida A&M, returned a missed field goal 105 yards for a TD ... Majored in physical education.

PERSONAL: Single ... Lives in Jacksonville ... Attended Englewood High in Jacksonville ... Second-team All-State, first-team All-Conference and All-City selection ... Hosts a local television show in Jacksonville ... Full name: Rashean Jamil Mathis.

RASHEAN MATHIS' NFL STATISTICS

	REGULAR SEASON										
TACKLES	GP/GS	TKL	SOLO	ASST	ST	SACKS	FF	FR			
2003 Jacksonville	16/16	91	72	19	3	0.0	0	1			
2004 Jacksonville	16/16	71	54	17	1	0.0	1	0			
2005 Jacksonville	16/16	70	46	24	4	0.0	0	0			
NFL totals: 3 years	48/48	232	172	60	8	0.0	1	1			
INTERCEPTIONS	GP/GS	NO	YDS	AVG	LG	TD					
2003 Jacksonville	16/16	2	0	0.0	0	0					
2004 Jacksonville	16/16	#5	42	8.4	21	0					
2005 Jacksonville	16/16	*5	79	15.8	41t	1					
NFL totals: 3 years	48/48	12	121	10.1	41t	1					
PUNT RETURNS	GP/GS	NO	FC	YDS	AVG	LG	TD				
2003 Jacksonville	16/16	2	3	7	3.5	6	0				
2004 Jacksonville	16/16	1	0	8	8.0	8	0				
2005 Jacksonville	16/16	1	0	-1	-1.0	-1	0				
NFL totals: 3 years	32/32	4	3	14	3.5	8	0				

ADDITIONAL STATISTICS: 1 kickoff return for 7 yards in 2003; Had fumble recovery on kickoff 9/11/05 vs. Seattle, blocked FGA 10/2/05 vs. Denver; deflected punt on 10/16/05 at Pittsburgh, recovered muffed kickoff 12/11/05 vs. Indianapolis.

* Team leader # Shared team lead

POSTSEASON

TACKLES	GP/GS	TKL	SOLO	ASST	ST	SACKS	FF	FR
2005 Jacksonville	1/ 1	6	3	3	1	0.0	0	0



HEIGHT: 6-6
WEIGHT: 261
COLLEGE: FLORIDA
BIRTHDATE: AUGUST 8, 1981
BIRTHPLACE: MIAMI, FLORIDA

HOW ACQUIRED: 7TH ROUND OF 2004 DRAFT

NFL EXPERIENCE: 3RD YEAR

93 BOBBY McCRAY DEFENSIVE END

GAMES PLAYED/STARTED: 2003 (16/7), 2005 (16/1, 1/0)

NFL TOTALS: 32 games, 8 starts

POSTSEASON TOTALS: 1 game, 0 starts

TRANSACTIONS: Originally drafted in the seventh round (249th overall) of the 2004 draft.

PRO: Tall, quick and physical defensive end who has outstanding speed off the edge ... Has played in all 32 games in first two seasons, turning in nine sacks and 48 tackles ... Was pushed into duty in 2004 after four defensive ends were lost to season-ending injuries ... Started seven games and finished the season with 25 tackles and 3.5 sacks ... Drafted in the seventh round (249th overall) ... Considered one of the steals of the 2004 draft ...

2005: Played in all 16 games for the second consecutive season and started one contest ... Collected 23 tackles (20 solo), and a career-high 5.5 sacks on the season. Ranked fifth on the team with 5.5 sacks. ... Recorded two tackles and split a sack of Matt Hasselback with Deon Grant vs. Seattle on Sept. 11 ... Started only game of the season at right defensive end on Sept. 18 at Indianapolis and had two tackles and quarterback pressure ... Against Houston on Nov. 6 registered a sack of David Carr and forced and recovered a fumble and added two tackles Recorded second consecutive game with a sack with career-high two sacks of Kyle Boller on Nov. 13 vs. Baltimore ... Posted two tackles and a sack of Charlie Frye at Cleveland on Dec. 4 ... Tied season-high with five tackles and one for a loss at Houston on Dec. 24 ... Notched last sack of regular season off Matt Mauck in finale vs. Tennessee on Jan. 1. Tied season-high with five solo tackles and forced a fumble ... Saw action in 15 plays in postseason contest at New England on Jan. 7 and collected one quarterback pressure ...

2004: Played in all 16 games starting

CAT FACT

> Bobby started seven games as a rookie in 2004 after five Jaguars defensive ends went on injured reserve

seven contests ... Collected 25 tackles (18 solo), and 3.5 sacks on the season ... Drafted in the seventh round with the 249th selection overall ... Made first NFL start Sept. 26 at Tennessee and collected two assisted tackles (one for loss) ... Registered three tackles, one pass defensed, and one quarterback pressure Oct. 3 vs. Indianapolis ... Notched his first career sack Oct. 10 at San Diego ... Had his best outing of the season Nov. 28 at Minnesota when he tallied three tackles, one sack, one forced fumble, and three passes defensed ... Totaled three solo tackles, one sack, and one forced fumble at Green Bay Dec. 19 ... Grabbed two solo tackles (one for loss), and six quarterback pressures in the season-finale at Oakland Jan. 2.

COLLEGE: Appeared in 36 games, starting 15 times including 13 games in the final two years ... Recorded 107 tackles with 14.5 sacks, 20.5 stops for losses, 31 quarterback pressures, two pass deflections, a forced fumble and a fumble recovery ... All-Southeastern Conference second-team selection as a senior. Named the team's Most Outstanding Defensive Lineman. ... Played in 12 games as a senior, starting eight at weakside defensive end ... Bothered in fall drills with turf toe,





eventually sitting out the Georgia contest ... Finished with 50 tackles (34 solo) and led the team with 9.5 sacks and 11.5 stops for losses. Deflected two passes and caused a fumble. ... All-SEC second-team pick by The Sporting News as a junior ... Played in every game, starting in five ... Recorded 45 tackles with 2.5 sacks, and 6.5 stops for losses. Had 14 quarterback pressures and blocked a kick. ... Recipient of UF's Most Improved Freshman Award ... Majored in recre-

ation program delivery.

PERSONAL: Married (Alexandria) with son, Bobby III ... Lives in Miami, Fla. ... Attended Homestead (Miami, Fla.) High ... Named to PrepStar's All-America Team as a senior ... Had 32 tackles with seven quarterback sacks ... Took leadership role in 2006 on regular hospital visits ... Supports teammates community efforts ... Full name: Bobby L. McCray.

BOBBY McCRAY'S NFL STATISTICS

-		REGULAR SEASON									
P/GS	TKL	SOLO	ASST	ST	SACKS	FF	FR				
16/ 7	25	18	7	0	3.5	2	0				
16/ 1	23	20	3	0	5.5	2	1				
32/ 8	48	38	10	0	9.0	4	1				
	16/ 7 16/ 1	16/ 7 25 16/ 1 23	16/ 7 25 18 16/ 1 23 20	6/ 7	16/7 25 18 7 0 16/1 23 20 3 0	16/7 25 18 7 0 3.5 16/1 23 20 3 0 5.5	16/7 25 18 7 0 3.5 2 16/1 23 20 3 0 5.5 2				

POSTSEASON								
TACKLES	GP/GS	TKL	SOLO	ASST	ST	SACKS	FF	FR
2005 Jacksonville	1/ 0	0	0	0	0	0.0	0	0

	GAMES STARTED BY JAGUARS ROOKIES									
NO.	PLAYER	YEAR	NO.	PLAYER	YEAR					
16	OT Brian DeMarco	1995	7	DE Bobby McCray	2004					
16	CB Fernando Bryant	1999	6	FB Patrick Washington	2001					
16	C Brad Meester	2000	5	S Travis Davis	1995					
16	OT Maurice Williams	2001	5	TE Pete Mitchell	1995					
16	CB/S Rashean Mathis	2003	5	DT Seth Payne	1997					
15	LB Kevin Hardy	1996	3	TE Damon Jones	1997					
15	WR Reggie Williams	2004	3	CB Kiwaukee Thomas	2000					
14	S Donovin Darius	1998	3	RB Elvis Joseph	2001					
14	G Vince Manuwai	2003	3	LB Akin Ayodele	2002					
13	DT John Henderson	2002	3	WR Ernest Wilford	2004					
13	QB Byron Leftwich	2003	3	RB Greg Jones	2004					
13	LB Daryl Smith	2004	2	C Michael Cheever	1996					
12	OT Tony Boselli	1995	2	LB Eric Westmoreland	2001					
12	RB Fred Taylor	1998	2	QB Jonathan Quinn	1998					
12	OT Khalif Barnes	2005	2	WR R. Jay Soward	2000					
11	S Marlon McCree	2001	2	S Gerald Sensabaugh	2005					
11	OT Mike Pearson	2002	1	DE Tony Brackens	1996					
9	LB Bryan Schwartz	1995	1	RB Tavian Banks	1998					
8	RB James Stewart	1995	1	QB David Garrard	2002					
8	DT Renaldo Wynn	1997	1	TE George Wrighster	2003					
7	CB Aaron Beasley	1996	1	WR Matt Jones	2005					
7	LB T.J. Slaughter	2000	1	FB Derrick Wimbush	2005					



HEIGHT: 6-6 WEIGHT: 348

COLLEGE: **OKLAHOMA**

BIRTHDATE: **JANUARY 11, 1977** FORT LAUDERDALE, FLORIDA

HOW ACQUIRED: UFA 2006 (MIAMI)

NFL EXPERIENCE: **7TH YEAR**

BIRTHPLACE:

STOCKAR McDOUGLE

GAMES PLAYED/STARTED: 2000 (8/8), 2001 (9/3), 2002 (12/11), 2003 (16/16), 2004 (16/16), 2005 (7/2)

NFL TOTALS: 68 games, 56 starts

TRANSACTIONS: Originally drafted by Detroit in the first round (20th overall) of the 2000 draft ... Signed with Miami as an unrestricted free agent on 3/15/05 ... Signed as an unrestricted free agent on 3/16/06.

PRO: Veteran offensive lineman who signed as an unrestricted free agent on March 16 from Miami ... Has played in 68 career games with 56 starts in Detroit and Miami ... Originally a first round draft choice (20th overall) of Detroit in 2000 ...

2005: Signed with Miami as an unrestricted free agent from Detroit on Mar. 15 ... Played in seven games with two starts at right tackle ...

2004: Started all 16 games at right tackle for Detroit ... Was part of a line that paved the way for rookie running back Kevin Jones to rush for 1,133 yards, the fifth-best total in the NFC in 2004, and tops among NFL rookies ... Made 50th career NFL appearance vs. Arizona on Dec. 5 as Jones rushed for 196 yards and the line did not yield a sack ...

2003: Started all 16 games at right tackle ... Part of a line that yielded an NFL-low 11 sacks, a franchise single-season record ...

2002: Opened 11 of the 12 contests in which he appeared at right tackle ... Helped running back James Stewart rush for 1,021 yards ... The Lions' unit also permitted just 20 sacks, tops in the NFL in 2002 ... Was inactive for each of the final three games of the year with a toe injury ...

2001: Started three of the nine games that he played ... Opened the first three games of year at left guard ... Sustained an ankle injury in Monday night game vs. St. Louis on Oct. 8 and was inactive for each of the next seven contests ...

2000: Started all eight games in which he played at left tackle as a rookie ... Was inactive for the first eight games of the year with a knee injury ... Made first start at left tackle vs. Miami on Nov. 5.

CAT FACT

Stockar's younger brother, Jerome, was a defensive end at the University of Miami before Philadelphia made him a first-round draft choice in 2003

COLLEGE: Began his career at Navarro Junior College in Corsicana, Texas ... Transferred to Oklahoma ... Started all 12 games at right tackle his senior season and was a first-team All-Big 12 pick and a thirdteam All-America selection ... Began his junior season as a reserve but worked his way into the starting lineup by midseason ... Was a JUCO All-America choice both years at Navarro ... Majored in sociology.

PERSONAL: Married (Octavia) with two sons, Lamonte and Marcus, and a daughter, Shantia ... Lives in Deerfield Beach, Fla. ... Was rated as one of the top prep linemen in the country as a senior at Deerfield Beach High ... Sits on the Board of Directors at the Broward County Boys & Girls Club ... Partner of the McDougle Brothers Foundation, a nonprofit organization and the Broward County Athletic Association which helps with scholarships ... Owns a real estate and mortgage company in south Florida ... Purchased rings for the Deerfield Beach Girls Basketball team. which won the Florida Class 6A state title two straight years ... Is a cousin of Vikings S Tyrone Carter and Bears DTTommie Harris ... Full name Stockar McDougle.

HEIGHT: WEIGHT:

COLLEGE: BIRTHDATE: BIRTHPLACE:

NORTHERN IOWA **MARCH 23, 1977 IOWA FALLS, IOWA**

HOW ACQUIRED: NFL EXPERIENCE:

2ND ROUND OF 2000 DRAFT

7TH YEAR

6-3

300

BRAD MEESTER CENTER

GAMES PLAYED/STARTED: 2000 (16/16), 2001 (16/16), 2002 (16/16), 2003 (16/16), 2004 (16/16), 2005 (12/12)

NFL TOTALS: 92 games, 92 starts

POSTSEASON TOTALS: 0 games, 0 starts

TRANSACTIONS: Originally drafted in the second round (60th overall) of the 2000 draft.

PRO: Tough, durable seventh-year player who successfully made the transition from guard to center in 2003 after three years as starter at left guard ... Returned to his collegiate position, though he had never played center in an NFL game, and anchored one of the best offensive lines in the NFL in 2003 ... Ended his team-record streak of 92 consecutive games to start his career ... Streak ended when he tore his biceps tendon at Cleveland on Dec. 4, 2005 ... Is the only Jaguars player to start the first 92 regular-season games after being drafted ... Originally converted to guard by the Jaguars after playing center all four years in college ... Second-round draft choice in 2000 has the potential to be a Pro Bowler ... Was the eighth rookie in franchise history to start the season opener and the third rookie to start all 16 games ... First center chosen in the 2000 draft, selected with the 60th pick in the draft ... Tied with Michael Cheever (1996) as highest-drafted centers ever by the team ...

2005: Started the first 12 games of the season before missing the final four games with a torn left biceps tendon ... Was placed on injured reserve and ended his team record of 92 consecutive starts to begin his career ... Did not miss one play in his 12 starts at center ... Helped the Jaguars running backs rush for 1,959 yards and Jaguars quarterbacks were sacked only 32 times all season ... Part of an offensive line that did not allow any sacks against Cincinnati (on Oct. 9) and at Arizona (on Nov. 27) ... Helped a Jaguars running back rush for 100 yards in four of the last eight games he started. Fred Taylor and Greg Jones each had two 100-yard

games. ... Started at center at Arizona on Nov. 27 and surpassed Tony Boselli for the most starts in team history for an offensive lineman with 91, which ranks fifth overall in team history for all players ...

CAT FACT

> Brad ended his team-record streak of 92 consecutive games started in 2005

2004: Started all 16 games for fifth consecutive season and extended his team record of 80 consecutive starts Anchored offensive line that gave up only 32 sacks all year and paved the way for the Jaguars to rush for 1,850 yards ... Did not miss one play the entire season at center ... Was one of four offensive linemen to start all 16 contests ... Helped the offense rush for 239 yards against Detroit on Nov. 14 ... Part of an offensive line that did not allow a sack against Chicago on Dec. 12 ... Helped the offense rush for 197 yards at Green Bay on Dec. 19 in Lambeau Field ... Started his 80th consecutive game in sea-

2003: Started all 16 games for fourth consecutive season and missed only 14 snaps all year, breaking Kevin Hardy's team record of 58 consecutive starts ... Allowed only half a sack and had just two penalties called against him ... Anchored offensive line that gave up only 28 sacks all year and paved the way for Fred Taylor to rush for a franchise-record 1,572 yards ... Started at center in the season opener Sept. 7 at

son finale at Oakland on Jan. 2 ...

VETERANS



Carolina, marking first NFL start at that position after 48 starts at LG ... Served as offense team captain Oct. 12 vs. Miami ... Started at center Nov. 9 vs. Indianapolis, as team rushed for 179 yards, and did not allow any sacks ... Served as offense team captain ... Started at center Nov. 30 vs. Tampa Bay and played entire game in 60th NFL contest, as Fred Taylor rushed for 118 yards and team did not allow a sack ... Was mic'd by ESPN for entire game on "Sunday Night Football" ... Started in home season finale vs. New Orleans on Dec. 21 when the Jaguars rushed for a season-high 243 yards including Fred Taylor's 194 yards, which ranked as the most yards ever at Alltel Stadium ... In season-finale at Atlanta on Dec. 28, blocked for Taylor's 121 yards rushing, marking his sixth 100-yard game in the final eight games of 2003 ... Offensive line allowed only six sacks in the final eight games ...

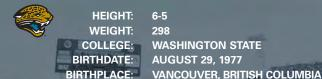
2002: One of six players on offense to start every game, doing so for third straight season ... Team's left guard helped tutor rookie Mike Pearson at left tackle ... Did not miss an offensive snap all season, one of only two Jaguars players to do so ... Helped Jaguars rush for 2,089 yards for the season, including 1,314 by Fred Taylor ...

2001: Started all 16 games for the second straight season at left guard ... Was one of seven players on offense and 10 on team to start every game ... Became the first Jaguars player to start his first 32 games after being drafted ... One of four Jaguars offensive linemen to start every game, joining Zach Wiegert, Maurice Williams and Jeff Smith ... Played all but three snaps all season ... Missed three plays on Nov. 4 at Tennessee with a finger injury, marking his first missed plays since college ... Received an offensive game ball along with rest of offensive line on Dec. 23 at Minnesota as team rushed for 214 yards, tied for third most in team history ...

2000: Started all 16 games at left guard as a rookie ... Named to All-Rookie teams by Pro Football Writers, Pro Football Weekly and Football News ... Ranked fifth-best rookie offensive lineman in the NFL by Pro Football Weekly ... Allowed only 6.5 sacks all season, three of them in his fourth NFL game on Sept. 25 at Indianapolis to Ellis Johnson, then improved greatly as season went on ... Played every snap of every game, the only player on the team to do so ... One of three Jaguars offensive linemen to start every game in 2000, joining Tony Boselli and Brenden Stai ... Became then-only third Jaguars rookie to start all 16 games, joining Brian DeMarco (1995) and Fernando Bryant (1999) ... In Sept. 3 season opener at Cleveland, started at left guard in his first NFL game and became only the seventh rookie to start a Jaguars opening game (joining Brian DeMarco, James Stewart, Pete Mitchell, Kevin Hardy, Donovin Darius and Fernando Bryant)... On Nov. 19 at Pittsburgh, received an offense game ball along with Fred Taylor, Kyle Brady and the rest of the offensive line following Taylor's record 234-yard rushing performance.

COLLEGE: Named to Division I-AA Associated Press and Coaches All-America team ... Four-year starter at center and three-time Gateway Conference first-team honoree for Division I-AA power ... Named to the 1999 GTE Academic All-America team ... Played in the East-West Shrine game ... All-Gateway Conference and Academic All-Gateway first-team pick at center as a senior in 1999 ... All-America second-team choice by Football Gazette in 1998, earning third-team honors from Associated Press ... Member of the All-America Farm Team, GTE District VII Academic Team selection and member of Academic Director's Association Academic All-Star team, as well as unanimous All-Gateway and Academic All-Gateway Conference first-team pick ... Started every game, earning team's Best Blocker Award ... All-Gateway Conference and Academic All-Gateway first-team selection in 1997, when he started every game ... All-Gateway Conference secondteam pick and a member of conference's Newcomer Team as a redshirt freshman in 1996, when he moved into the starting lineup ... Graduated with a degree in business management and a 3.76 G.P.A.

PERSONAL: Married (Jamie) with daughters Lily and Emma ... Lives in Jacksonville ... Two-time All-District selection as a linebacker, adding All-State first-team honors as a lineman in his senior year at Aplington-Parkersburg (Iowa) High Helped lead team to state title as a junior ... Lettered in football, basketball, baseball and track ... Graduated with a 3.8 grade point average ... Participates in numerous charity golf events during the offseason ... Actively supports numerous team community programs, including Jaguars Foundation's on-going reading initiative (Playbooks) and the Honor Rows program, in which local at-risk youth earn seats to Jaguars games after achieving academic and/or behavioral goals ... Actively supports team community initiatives Participated in HabiJax build ... Supports the Children's Miracle Network ... Full name: Bradley Ryan Meester.



HOW ACQUIRED 7TH ROUND OF 2000 DRAFT

NFL EXPERIENCE: 7TH YEAR



GAMES PLAYED/STARTED: 2000 (16/0), 2001 (16/0), 2002 (16/7), 2003 (16/0), 2004 (11/8), 2005 (16/2, 1/0)

NFL TOTALS: 91 games, 17 starts

POSTSEASON TOTALS: 1 game, 0 starts

TRANSACTIONS: Originally drafted in the seventh round (241st overall) of the 2000 draft.

PRO: Seventh-year versatile defensive lineman who works in regular rotation along the defensive line ... Moved inside to defensive tackle in 2003 ... Played in all 16 games in 2005 for the fifth time in six years ... Set career-high with six sacks including four consecutive games with a sack in 2005 ... Led all AFC defensive tackles in sacks in 2005 and ranked third in the NFL ... Started eight games at defensive end before being placed on injured reserve with a broken leg in 2004 ... Ended streak of 75 consecutive games played since being drafted in 2000 ... In 2002, started seven games at right defensive end after injury to Tony Brackens ... Seventh-round draft choice in 2000 NFL draft ...

2005: Played in all 16 games for the fifth time in his six NFL seasons in Jacksonville and started two games at defensive tackle ... Recorded a career-best six sacks along with 47 tackles (35 solo), four for a loss, one forced fumble and one fumble recovery ... Posted a career-best four consecutive games with a sack ... Named to USA Today's All-Joe Team, which honors players and coaches who have overacheived ... Totaled five solo tackles and a sack of Jake Plummer vs. Denver on Oct. 2 ... Collected a season-high six tackles (five solo), a forced fumble and a sack of David Carr against Houston on Nov. 6 ... Had second-consecutive game with a sack on Nov. 13 vs. Baltimore dropping Kyle

Boller along with five tackles (three solo) and two tackles for a loss ... Third consecutive game with a sack came at Tennessee on Nov. 20 off Steve McNair and totaled four solo tackles ... Ended streak of four straight games with a sack at Arizona on Nov. 27 with a sack of Kurt Warner. Also added a fumble recovery to seal the victory on final play. ... Tallied five solo tackles vs. San Francisco on Dec. 18 and at

CAT FACTS

- > Rob was the number one overall pick in the 2000 CFL draft by his hometown British Columbia Lions
- > Rob, along with Paul Spicer and John Henderson, are featured on the 2006 Jacksonville Bell South Yellow Pages cover

Houston on Dec. 24 ... Recorded five tackles (four solo) and sack of Tom Brady at New England on Jan. 7 in Wild Card game

2004: Played in first 11 games before being placed on injured reserve with fractured left fibula ... Ended streak of 75 consecutive games played since being drafted in 2000 ... Started a career-high eight games at defensive end, making 33 tackles (21 solo), a half sack, three tackles for a loss and nine quarterback pressures ... In first start of the season at Tennessee on Sept. 26, recorded five tackles and



split a sack of Steve McNair with John Henderson ... Against Kansas City on Oct. 17 registered five tackles and four quarterback pressures ... Had season-high six tackles vs. Tennessee on Nov. 21 ... Started and played in 75th consecutive game at Minnesota on Nov. 28 before leaving with a fractured left fibula in the second half ...

2003: Played in all 16 games for fourth straight season, making 30 tackles (25 solo), 1.5 sacks, one forced fumble and one fumble recovery at both defensive tackle and defensive end ... In the home opener Sept. 14 vs. Buffalo, played in DT rotation, making one solo tackle and a pass defensed and played on special teams in 50th NFL game ... Played in rotation at DT and DE Nov. 2 at Baltimore on 28 of 53 plays, making four solo tackles, including one TFL ... On Nov. 16 at Tennessee, played as reserve DT on 15 plays, making two tackles, including a shared sack with Hugh Douglas (of Steve McNair) ... Had most productive game of the season Dec, 7 vs. Houston. Played as reserve DT on 22 plays, making three solo tackles, including a sack (of Dave Ragone), one forced fumble, one TFL and one QB pressure ...

2002: Played in all 16 games for third straight season, making seven starts at right defensive end after injury to Tony Brackens ... Had most productive season of his career, with 32 tackles (20 solo), two sacks, two tackles for loss, eight QB pressures and one forced fumble ... Saw limited action as reserve early in season ... Got first NFL full sack on Sept. 15 at Kansas City (of Trent Green) ... Made second sack Oct. 13 at Tennessee (of Steve McNair), forcing a fumble ... Made first NFL start a week later at Baltimore, making three tackles ... Started next six games ... Made a safety Nov. 24 at Dallas, tackling a Cowboys player (G Ross Tucker) who fell on a fumble in the end zone ... Moved back to reserve DE for final five games of season but still played in rotation ... Had season-high six tackles on Dec. 1 vs. Pittsburgh ...

2001: Played in all 16 games for second straight season ... Played as backup left defensive end behind Renaldo Wynn ... Made 21 tackles (12 solo), as well as three QB pressures and 1 tackle for loss ... Tied for third on team with 16 tackles on special teams ... As blocking back on kickoff returns, returned two kickoffs for 14 yards ... Had season-high four defensive tackles in Sept. 9 season opener vs. Pittsburgh ... Made three special teams tackles in two games: Nov. 18 at Pittsburgh and Dec. 23 at Minnesota ... Returned a short kickoff for eight yards at Pittsburgh, and a week later another one for six yards at Baltimore ...

2000: Played in all 16 games in his first season, one of only five rookies to do so at that time ... Made 17 tackles (six solo) on defense, adding half a sack and four tackles for loss, as well as seven special teams tackles ... Played primarily on special teams early in the season, seeing action on only eight defensive plays in the first six games ... Saw first extended action on defense in Oct. 16 Monday night game at Tennessee, playing 21 of 59 plays and making three tackles (one for loss) ... A week later vs. Washington (10/22) had most extensive playing time following ejection of Tony Brackens, seeing action on 37 of 54 plays and making two tackles (one for loss) on defense and one on special teams ... With injuries sidelining Renaldo Wynn and Joel Smeenge on Oct. 29 at Dallas, played half of game in defensive end rotation, making two solo tackles (one for loss). Received a defensive game ball along with five other defensive linemen as team ended five-game losing

MEIER RANKS THIRD AMONG NFL TACKLES IN SACKS

Rob Meier saw action in the Jaguars defensive tackle rotation each Sunday and he made the most of his opportunities. Meier, who was a seventh-round pick in 2000 from Washington State, ranked third on the team with a career-high six sacks and led all AFC defensive tackles. He averaged 27 plays per game. His previous high was two sacks in 2002.

2005 NFL DEFENSIVE TACKLES SACK LEADERS

RK	TEAM	SACKS	RK	YEAR	SACKS
1.	Rod Coleman, Atl.	10.5	4.	Montae Reagor, Ind.	5.5
2.	Rocky Bernard, Sea.	8.5		Shaun Rogers, Det.	5.5
3.	Rob Meier, Jax.	6.0		Marcus Tubbs, Sea.	5.5



streak ... Played in DE rotation Dec. 3 vs. Cleveland, making season-high four tackles (two solo) and sharing a sack with Brant Boyer (of Spergon Wynn). Added one special teams tackle ... Drafted in the seventh round, the 241st pick overall.

COLLEGE: Started 25 games (including the last 23) in four seasons, never missing a game ... Played both defensive end and defensive tackle, making 133 career tackles ... Played in the Blue-Gray All-Star game following his senior season ... Started all 12 games as a senior in 1999, when he was All-Pac 10 Conference honorable mention ... Finished with careerhigh 65 tackles (35 solo), including teamhigh 12 for losses, adding two sacks and recovering one fumble ... Started all 11 games in 1998 and finished sixth with 51 tackles (43 solo) and tied for second with eight tackles for losses. Added two sacks and blocked a kick. ... Returned a fumble 52 vards for a touchdown in seasonopening win over Illinois, and had another fumble recovery ... Played in all 12 games in 1997, starting twice and making 16 tackles and one sack ... Played in all 11 games in 1996, mainly on special teams, with two tackles ... Redshirted as a freshman in 1995 ... Graduated with a degree in business.

PERSONAL: Single Lives Jacksonville ... Played defensive end and tight end at Sentinel High in West Vancouver, British Columbia, Canada ... Also played basketball and rugby ... Offensive Most Valuable Player and team captain as a senior in football and captain of basketball team ... All-Provincial League selection as a senior, making 58 tackles ... Also played club hockey ... team-related numerous fundraisers ... Represented Jaguars during Super Bowl XXXVIII in San Diego for annual Taste of the NFL hunger-relief fundraiser ... Participated Foundations' Playbooks initiative ... Full name: Robert Jack Daniel Meier.

ROB MEIER'S NFL STATISTICS

REGULAR SEASON									
TACKLES	GP/GS	TKL	SOLO	ASST	ST	SACKS	FF	FR	
2000 Jacksonville	16/ 0	17	11	6	7	0.5	0	0	
2001 Jacksonville	16/ 0	21	12	9	16	0.0	0	0	
2002 Jacksonville	16/ 7	32	20	12	0	2.0	1	0	
2003 Jacksonville	16/ 0	30	25	5	0	1.5	1	1	
2004 Jacksonville	11/8	33	21	12	0	0.5	0	0	
2005 Jacksonville	16/ 2	47	35	12	0	6.0	1	1	
NFL totals: 6 years	91/17	180	124	56	23	10.5	3	2	

ADDITIONAL STATISTICS: 2 kickoff returns for 14 yards (8 long) in 2001; 1 safety in 2002

POSTSFASON

TACKLES	GP/GS	TKL	SOLO	ASST	ST	SACKS	FF	FR
2005 Jacksonville	1/ 0	5	4	1	0	1.0	0	0

JAGUARS IN THE AIR								
The Jaguars will tr preseason).	avel approxim	nately 13,236 miles	to their 200	06 road games	(including			
Buffalo	1,042	Washington	726	Miami	351			
Kansas City	969	Indianapolis	694	Atlanta	270			
Houston	870	Tennessee	491					
Philadelphia	854	Miami	351					



HEIGHT: 6-3
WEIGHT: 330
COLLEGE: COLORADO

BIRTHDATE: DECEMBER 25, 1974
BIRTHPLACE: KAILUA, HAWAII

HOW ACQUIRED: UFA 2002 (NEW ORLEANS)

NFL EXPERIENCE: 10TH YEAR

65 CHRIS NAEOLE

GAMES PLAYED/STARTED: 1997 (4/0), 1998 (16/16), 1999 (15/15), 2000 (16/16, 2/2), 2001 (16/16), 2002 (16/16), 2003 (16/16), 2004 (16/16), 2005 (15/15, 1/1)

NFL TOTALS: 130 games, 126 starts

JAGUARS TOTALS: 63 games, 63 starts

POSTSEASON TOTALS: 3 games, 3 starts

TRANSACTIONS: Originally drafted by New Orleans in the first round (10th overall) of the 1997 draft ... Signed as an unrestricted free agent on 4/8/02.

PRO: Tough, physical 10th-year guard who has started every game but two over the last eight seasons, and ended his streak of 101 consecutive starts with a healthy deactivation in regular season finale last year ... Started 15 games in 2005 to end his streak of five straight years starting all 16 games (six times overall) ... Team's only offensive player not to miss any snaps in 2003 ... Former first-round draft choice in 1997 (10th overall selection), played five seasons for Saints before joining Jaguars in 2002 and manning the right guard position since then ... Durable player, having started 126 games, missing only game due to injury in week nine of 1999 season ... Played every offensive snap in first season with Jaguars ... Excellent trap-blocker who also possesses speed and power ... The native of Hawaii is an agile player who has made five tackles following turnovers and has also recovered a fumble ... First guard to be drafted in top 10 since 1983 (when Chris Hinton went No. 4 to Denver, and Bruce Matthews went No. 9 to Houston) ... One of five current Jaguars who were born in Hawaii ...

2005: Started 15 games, sitting out regular season finale ... Marked eighth season with 15 or more starts ... Helped the Jaguars running backs rush for 1,959 yards and Jaguars quarterbacks were sacked only 32 times all season ... Part of an offensive line that did not allow any sacks against Cincinnati (on Oct. 9), at Arizona (on Nov. 27) and vs. Indianapolis (on Dec. 11) ... Helped a Jaguars running back rush for 100-yards in five of the last 11 games. Fred Taylor had

three games and Greg Jones had two. Jaguars averaged 130.8 rushing yards a game during that stretch. ... Started his 125th game vs. San Francisco on Dec. 18 ...

CAT FACT

Chris used to round up and brand cattle at Kualoa Ranch in Hawaii, where movies such as "Jurassic Park," "Pearl Harbor" and "Mighty Joe Young" have been filmed, as well as TV shows "Magnum P.I." and "Fantasy Island"

Ended streak of 101 consecutive starts (63 in Jacksonville and 38 in New Orleans) as a healthy deactivation vs. Tennessee on Jan. 1 ... Made third career playoff start at New England on Jan. 7 ...

2004: Started all 16 games for fifth consecutive season and sixth time in seven seasons ... Helped anchor offensive line that gave up only 32 sacks all year and paved the way for the Jaguars to rush for 1,850 yards ... Only missed five plays the entire season at right guard ... Started his 100th game in seasonopener at Buffalo on Sept. 12 ... Helped the offense rush for 239 yards against Detroit on Nov. 14 ... One of five offensive linemen that did not allow a sack against Chicago on Dec. 12 ... Helped the offense rush for 197 yards at Green Bay on Dec. 19 in Lambeau Field ... Ended season at Oakland on Jan. 2, starting 48th consecutive game for the Jaguars and 88th consecutive overall ...



2003: Started all 16 contests for fourth straight year (fifth time in career) ... Only offensive player not to miss any snaps ... Part of offensive line that gave up only 28 sacks all year and helped pave the way for Fred Taylor to rush for a franchise record 1,572 yards ... Teamed with rookie guard Vince Manuwai to give the Jaguars the only pair of Hawaiian born guards in the NFL ... Started his 80th NFL game Sept. 7 at Carolina ... On Nov. 9th vs. Indianapolis, started at RG, as team rushed for 179 vards and did not allow any sacks ... Marked 25th game as a Jaguar ... Started at RG Nov. 30 vsTampa Bay, as Taylor rushed for 118 yards and team did not allow a sack ... On Dec. 7 vs. Houston, started at RG, as Taylor rushed for 163 yards ... Started in home seasonfinale vs. New Orleans on Dec. 21 when the Jaguars rushed for a season-high 243 yards including Taylor's 194 yards, which ranked as the most yards ever at Alltel Stadium ... Made 95th NFL start in the season finale Dec. 28 at Atlanta, and blocked for Taylor's 121 yards rushing, marking his sixth 100yard game in the final eight games of 2003 ... Offensive line allowed only six sacks in the final eight games ...

2002: One of six players on offense to start every game in first season with Jaguars ... Did so for third straight year and fourth time overall ... Manned right guard position ... One of only two offensive players that did not miss an offensive snap the entire season ... Helped Jaguars rush for 223 yards (third most in team history) on Sept. 29 vs. N.Y. Jets ... Signed by Jaguars as unrestricted free agent on April 5 from the Saints ...

2001: Started all 16 games at right guard for second straight season ... Made one fumble recovery Oct. 7 vs. Minnesota ... Made one tackle after an interception on Dec. 23 at Tampa Bay ...

2000: Started all 16 regular-season games at right guard ... Made one tackle after a turnover (Nov. 26 at St. Louis) ... Also started both postseason games, Dec. 30 vs. St. Louis (first franchise playoff win) and Jan. 6 at Minnesota ...

1999: Started and played in 15 games, all at right guard ... Inactive for Nov. 7 game vs. Tampa Bay because of a knee injury ... Posted a tackle following turnovers in Games 14 and 15 ...

1998: One of only two Saints players to start all 16 games on offense (joining TE Cameron Cleeland), and just one of five players on the Saints team to start every game ... Took over at right guard in second

NFL season ... Made one tackle on a turnover (Nov. 22 at San Francisco) and also recovered a fumble (Dec. 20 at Arizona) ...

1997: Played in only four games as a rookie after being hampered by knee and ankle injuries ... Suffered a knee injury during training camp that sidelined him until after start of regular season ... Inactive for Aug. 31 season opener vs. St. Louis ... Played as a reserve at right guard for first four games ... Sustained an ankle injury in Giants game and was inactive next two games ... Finally placed on injured reserve on Oct. 17 ... Chosen in the first round of the draft, the 10th overall selection ... Marked the earliest the Saints had drafted a guard since 1972 (Royce Smith, No. 8 overall) and marked only the fourth time in Saints' history that a guard was selected in the first round (joining John Shinners in 1969, Royce Smith in 1972, and Kurt Schumacher in 1975).

COLLEGE: Three-year starter at right guard, allowing only one sack ... As a senior in 1996, named All-America firstteam ... All-Big 12 Conference first-team pick ... Started all 11 games at right guard, allowing no sacks and only one QB pressure ... Recorded 58 knockdowns and 16 touchdown-resulting blocks ... Recipient of the John Mack Award, given to team's Most Outstanding Offensive Player ... Unanimous All-Conference first-team pick as a junior after starting every game at right guard ... Did not give up a sack and allowed only two pressures for a team ranked sixth in the nation, averaging 486.6 yards per game in total offense and eighth in passing offense ... Graduated with a degree in sociology and 3.0 G.P.A.

PERSONAL: Married (Tara) with daughter Azure Ke'alohilani (9/10/95) and son Christian Kaiwikani (5/6/98) ... Lives in Jacksonville ... Attended Kahuku (Hawaii) High ... All-America first-team selection by Prep Football Report, adding second-team accolades from Blue Chip Report and honorable mention from USAToday as a senior ... All-Far West pick by Super Prep Magazine ... Two-way tackle, making 56 tackles with five sacks, eight passes deflected, four forced fumbles and three fumble recoveries as a senior ... Earned two letters in football and one in wrestling ... Twice named to the school's honor roll ... Graduated with a 3.0 G.P.A. ... Actively supports numerous team community programs ... Participates in local charity golf tournaments and supports charitable efforts of his teammates ... Last name pronounced: nay-OH-lee ... Full name: Christopher Kealoha Naeole.

NORM

139

HEIGHT: 6-5 WEIGHT: 323

COLLEGE: PRINCETON
BIRTHDATE: JANUARY 26, 1980

BIRTHPLACE: MARLTON, NEW JERSEY

HOW ACQUIRED: VETERAN FREE AGENT 2004

NFL EXPERIENCE: 5TH YEAR



GAMES PLAYED/STARTED: 2001 (0/0), 2002 (0/0), 2003 (1/0, 1/0), 2004 (0/0), 2005 (16/4, 1/1)

NFL TOTALS: 17 games, 4 starts

JAGUARS TOTALS: 16 games, 4 starts POSTSEASON TOTALS: 2 games, 1 start

TRANSACTIONS: Originally drafted by Seattle in the seventh round (222nd overall) of the 2001 draft ... Waived by Seattle on 10/15/04 ... Signed as a veteran free agent on 12/7/04.

PRO: Young and athletic center with loads of potential ... Started final four games of the 2005 season at center replacing an injured Brad Meester ... Fifth-year center who was signed by the Jaguars on Dec. 7, 2004 ... Spent three seasons in Seattle ...

2005: Played in all 16 games and started last four contests at center when Brad Meester was lost to injury ... Started postseason game at New England on Jan. 7 ... Helped Fred Taylor and Greg Jones rush for over 100 yards in the last two games of the season, respectively ...

2004: Signed by Jacksonville on Dec. 7 after being waived by Seattle on Oct. 15 ... Did not see any action for either team in 2004 ... Was inactive for first four games with Seattle and inactive for final four for Jacksonville ...

2003: Made his NFL debut on the fieldgoal unit at Green Bay on Oct. 5 and also played on the unit in the Wild Card Game at Green Bay Jan. 4 ... Was declared inactive the other 15 games ...

2002: Dressed, but did not play, vs. St. Louis on Dec. 22 and at San Diego on Dec. 29 ... Declared inactive the other 14 games of the season ...

2001: Declared inactive for all 16 games ... Originally selected by Seattle as the second of three seventh-round draft picks, 22nd in the round (222nd overall) in the 2001 NFI draft.

COLLEGE: A three-year letterwinner that

was named first-team All-Ivy League his final three seasons ... Started 26 of 29 career games played after missing his

CAT FACT

Dennis is the first Jaguars player from Princeton and was originally the highest Princeton player ever drafted in the NFL

freshman year due to a broken left leg ... One of four players to be named All-Ivy League three times (Derek Graham, Damani Leech, Matt Evans) ... Only tackle and the sixth player overall ever drafted from Princeton ... First Princeton player chosen since Judd Garrett by Philadelphia in 1990 ... Second-highest choice ever from Princeton (center Jon Schultheis was chosen in the seventh-round, 182nd overall, by Philadelphia) ... Won the Heptagonal championship in discus (168-8) as a sophomore ... Majored in computer science engineering.

PERSONAL: Married (Anayi) ... Lives in Marietta, Ga. ... A three-time letterwinner in track, two-time letterwinner in basketball and football at Cherokee (N.J.) High ... Won Group IV discus championship senior year and was named All-South Jersey in track ... Member of the National Honor Society and a National Merit Scholar ... Visits Wolfson Childrens Hospital ... Full name: Dennis M. Norman.

HEIGHT: 5-7 WEIGHT: 188

COLLEGE: HAWAII

BIRTHPLACE: HONOLULU, HAWAII

6TH ROUND OF 2005 DRAFT **HOW ACQUIRED:**

APRIL 3, 1982

NFL EXPERIENCE: **1ST YEAR**

BIRTHDATE:



CHAD OWENS **WIDE RECEIVER/KICK RETURNER**

GAMES PLAYED/STARTED: 2005 (1/0)

NFL TOTALS: 1 game, 0 starts

POSTSEASON TOTALS: 0 games, 0 starts

TRANSACTIONS: Originally drafted in the sixth round (185th overall) of the 2005 draft.

PRO: Speedy wide receiver who is an explosive return specialist ... Caught 102 passes with 17 touchdowns as a college senior ... Returned six punts and two kickoffs for touchdowns at Hawaii ... Two of the last three drafts the Jaquars have selected a player from Hawaii ... The 185th pick was part of a fourth-round trade with the New York Jets ...

2005: Played in one game before spending final 14 games on Jaguars practice squad ... Inactive for season opener vs. Seattle and saw action in Week Two at Indianapolis on Sept. 18 ... Returned three punts for six yards but fumbled twice...

COLLEGE: Former walk-on who finished career as the school's career leader in allpurpose yards, receptions, and punt return yards in 44 games played ... Earned second team All-America honors and owns 14 school records, shares the NCAA record for most touchdowns scored on kick returns in a career, and owns the NCAA record for most touchdowns scored on punt returns in a season ... The 2004 recipient of the Mosi Tatupu Award led the Warriors with a school-record 102 receptions for 1,290 yards and team-high 17 touchdowns as a senior ... Also had 36 punt returns for 531 yards and a school-record five touchdowns ... Started in every game ... Played in 11 games while starting 10 contests as a junior ... Earned first-team All-WAC honors ... Caught team-high 85 passes for 1,134 yards and nine touchdowns ... Added 14 punt returns for 136 yards ... Played in 10 games while start-

CAT FACT

Chad is an avid bowler and golfer in his free time. He was a celebrity guest at Delores Barr Weaver's HabiJax Golf Tournament in 2006.

ing six at receiver as a sophomore ... Missed four games with a knee injury ... Recorded 47 receptions for 550 yards and two touchdowns ... Added 477 kickoff return yards and 131 punt return yards ... Played 10 games while starting five contests as a redshirt freshman ... Served as return specialist with 24 kickoffs returned for 807 yards and two touchdowns including a 100-yard TD return ... Added 18 punt returns for 216 yards and a score ... Graduated with a degree in sociology.

PERSONAL: Married (Rena) with son, Chad and daughter, Areana ... Lives in Honolulu, Hawaii ... Four-year letterman at Roosevelt High in Honolulu ... Participates in team sponsored events and charity golf tournaments ... Full name: Chad Jas Owens.

NFL STATISTICS: 3 punt returns for 6 yards in 2005

VETERANS


HEIGHT: 6-2 WEIGHT: 271

COLLEGE: CENTRAL FLORIDA

BIRTHDATE: JUNE 3, 1981

BIRTHPLACE: TALLAHASSEE, FLORIDA
HOW ACQUIRED: VETERAN FREE AGENT 2006

NFL EXPERIENCE: 3RD YEAR



78 ELTON PATTERSON DEFENSIVE END

GAMES PLAYED/STARTED: 2003 (0/0), 2004 (8/0), 2005 (ps)

NFL TOTALS: 8 games, 0 starts

TRANSACTIONS: Originally drafted by Cincinnati in the seventh round (259th overall) of the 2003 draft ... Claimed off practice squad by Jacksonville on 10/15/04 ... Signed by Cincinnati on 4/25/05 ... Waived by Cincinnati on 8/29/05 ... Signed to Minnesota practice squad on 10/25/06 ... Signed as a veteran free agent on 1/16/06.

PRO: Third-year defensive end who began his second tour of duty in Jacksonville after signing on Jan. 16 ... Spent the spring of 2006 in NFL Europe after the Jaguars allocated him to the Berlin Thunder ... Started nine games with 17 tackles, four sacks and one forced fumble ... Originally claimed off the Cincinnati Bengals' practice squad on Oct. 15, 2004 after being drafted in the seventh round of the 2003 draft ...

2005: Spent training camp with Cincinnati before being waived in preseason ...

2004: Played in six games for the Jaguars after being claimed from Cincinnati practice squad ... Recorded eight tackles (six solo), one sack and one quarterback pressure ...

2003: Spent the entire season on Cincinnati's 53-man active roster ... Inactive for all 16 contests ... Recorded seven tackles (six solo), one sack and two forced fumbles in four preseason games ... Originally selected in the seventh round (259th pick overall) of the 2003 NFL Draft by the Bengals.

COLLEGE: Three-year starter and team

captain at Central Florida ... Recorded 30.5 career sacks including nine or more in each season ... Finished one shy of the team record in sacks and had a school-

CAT FACT

> Elton was allocated by the Jaguars to NFL Europe this year and played with the Berlin Thunder recording four sacks

record 59.5 tackles for a loss ... Earned All-Mid American Conference honors as a senior, ranking third in conference with 9.5 sacks ... Majored in health services administration.

PERSONAL: Single ... Lives in Orlando ... Attended Rickards High where he played defensive end and offensive guard ... Lettered in football, track and basketball ... Earned first-team All-State honors as a senior ... Sponsors the Elton Patterson Foundation, which hosts an annual toy giveaway for underprivileged children in Cincinnati ... Full name: Elton Patterson.

ELTON PATTERSON'S NFL STATISTICS

REGULAR SEASON

TACKLES2004 Jacksonville

GP/GS TKL SOLO ASST ST SACKS FF FR 8/0 8 6 2 0 1.0 0 0



COLLEGE: VIRGINIA

BIRTHDATE: AUGUST 10, 1982

BIRTHPLACE: PRINCETON, NEW JERSEY
HOW ACQUIRED: 4TH ROUND OF 2005 DRAFT

NFL EXPERIENCE: 2ND YEAR



34 ALVIN PEARMAN RUNNING BACK

GAMES PLAYED/STARTED: 2005 (16/0) NFL TOTALS: 16 games, 0 starts POSTSEASON TOTALS: 1 game, 0 starts

TRANSACTIONS: Originally drafted in the fourth round (127th overall) of the 2005 draft.

PRO: Talented, all-purpose running back who played in all 16 games as rookie in 2005 ... Served as third-down back and primary punt returner and finished the season with 986 all-purpose yards, which ranks third all-time in team history for rookies ... Sixth-highest drafted running back by the Jaguars and only second Jaguar drafted from Virginia along with Chris Luzar in 2002 ... Selected in the fourth round (127th overall pick) in the 2005 NFL draft ...

2005: Played in all 16 games as a rookie joining Matt Jones, Gerald Sensabaugh and Scott Starks as the only four rookies to do so in 2005 ... Finished third on the team with 39 carries for 149 rushing yards and one touchdown and ranked fifth on the team with 32 receptions for 240 yards ... Had five-plus receptions in three different games, second only to Jimmy Smith (7) ... Set the Jaguars single-season record with 49 punt returns for 410 yards (8.4 avg.) and added eight kickoff returns for 187 yards (23.4 avg.) ... Finished behind Fred Taylor (1,644 in 1998) and Derrick Wimbush (993 in 2005) for third all-time in team history for allpurpose yards as a rookie ... Ranked second among NFL rookies in punt return average at 8.4-yards per attempt ... In first NFL game vs. Seattle on Sept. 11, forced a fumble on the opening kickoff that turned into a Jaguars field goal ... Totaled 102 all-purpose yards with 62 yards on kickoffs and 40 yards on two punt returns at Indianapolis on Sept. 18. Set career-long with a 24-yard punt return. ... At Pittsburgh on Oct. 26 tallied a career-high 15 rushes with 22 yards and five receptions for 35 yards ... Set careerlong rush of 45 yards on only carry at St. Louis on Oct. 30 ... Set team-record and

CAT FACTS

- > Alvin spent most Tuesday in 2005 at the Childrens Home Society, a home for abused foster children
- Alvin's college roommate at the University of Virginia was Pittsburgh Steelers' 2005 first-round pick Heath Miller

career-highs with seven punt returns vs. Baltimore (Nov. 13) and vs. San Francisco (Dec. 18) ... Caught five passes for 44 yards at Houston on Dec. 24 ... Scored first career touchdown on a seven-yard rush vs. Tennessee on Jan. 1 in season-finale ... Rushed two times for eight yards and returned three punts for 12 yards in postseason contest at New England on Jan. 7 ... Originally drafted in the fourth round (127th overall pick) out of Virginia.

COLLEGE: Virginia's leading rusher as a senior with a career-high 1,037 yards ... Also led the ACC with 1,938 all-purpose yards, the fourth-highest total in ACC history and second in team history ... Set team records by a running back with 138 receptions for 1,396 yards ... As a junior was the only player ranked in the top 10



in the ACC in rushing and receiving ... Played in 12 games and started seven games, splitting time with Wali Lundy as a senior ... Rushed for team-high 1,037 yards and 10 touchdowns along with 29 receptions for 402 yards and a score ... Also returned a team-high 28 punts for 314 yards and a touchdown ... Played in all 13 games as a junior ... Had 134 carries for 643 rushing yards and four touchdowns ... Second on the team with 63 receptions, which were the most in team history by a back, and had 518 yards with four touchdowns ... Played in first nine games missing the rest of the season with a knee injury as a sophomore ... Rushed 83 times for 343 yards and four scores and added 21 receptions for 193 yards ... Played in all 12 games as a freshman with 371 rushing yards and 283 receiving yards ... Led team with 27 punt returns for 247 yards ...

Finished with 1,167 all-purpose yards and two scores ... Graduated with a degree in sports medicine.

PERSONAL: Single ... Lives in Charlotte, N.C. ... A three-year starter at tailback at Charlotte Country Day ... Named Conference Player of the Year as a junior and senior and two-time All-State and All-Conference selection ... Two-time team MVP and team captain as a senior ... Established Charlotte-area career records with 5,316 yards rushing and 80 touchdowns and totaled 7,491 career all-purpose vards ... State champion in the 100 and 200 meters on the track team ... Sponsored a group of foster children for a holiday outing on the USS Kennedy ... Participates in team sponsored events ... Full name: Francis Alvin Pearman II ... (pronounced PEER-man).

ALVIN PEARMAN'S NFL STATISTICS

		REGUL	AR SEAS	SON		
RUSHING	GP/GS	NO	YDS	AVG	LG	TD
2005 Jacksonville	16/ 0	39	149	3.8	45	1
RECEIVING 2005 Jacksonville	GP/GS 16/ 0	NO 32	YDS 240	AVG 7.5	LG 19	TD 0

| PUNT RETURNS | KICKOFF RETURNS | NO FC YDS AVG LG TD | NO YDS AVG LG TD | 2005 Jacksonville | #49 | 15 | 410 | 8.4 | 24 | 0 | 8 | 187 | 23.4 | 34 | 0 |

ADDITIONAL STATISTICS: 1 special teams tackle in 2005; 1 forced fumble in 2005

Team record

		PUS	ISEASU	V		
RUSHING	GP/GS	NO	YDS	AVG	LG	TD
2005 Jacksonville	1/ 0	2	8	4.0	4	0
RECEIVING	GP/GS	NO	YDS	AVG	LG	TD
2005 Jacksonville	1/ 0	0	0	0.0	0	0

| PUNT RETURNS | KICKOFF RETURNS | NO FC YDS AVG LG TD | NO YDS AVG LG TD | 2005 Jacksonville | 3 | 1 | 12 | 4.0 | 9 | 0 | 0 | 0 | 0.0 | 0 | 0

WIMBUSH AND PEARMAN RANK IN TOP THREE

Running backs Derrick Wimbush and Alvin Pearman finished second and third all-time in Jaguars single-season all-purpose yards for rookies. Here's the list:

RK.	PLAYER	RUSHING	RECEIVING	RETURNS	TOTAL
1.	Fred Taylor (1998)	1,223	421	0	1,644
2.	Derrick Wimbush (2005) 12	26	<i>955</i>	993
3.	Alvin Pearman (2005)	149	240	<i>597</i>	986
4.	Elvis Joseph (2001)	294	183	428	905
5.	Shyrone Stith (2000)	55	0	785	840

FLORIDA COLLEGE:

BIRTHDATE: **JUNE 17, 1976**

BIRTHPLACE: **GAINESVILLE, FLORIDA** HOW ACQUIRED: **UFA 2003 (INDIANAPOLIS)**

NFL EXPERIENCE: **8TH YEAR**



MIKE PETERSON LINEBACKER

GAMES PLAYED/STARTED: 1999 (16/13, 1/1), 2000 (16/16, 1/1), 2001 (9/9), 2002 (16/16, 1/1), 2003 (16/16), 2004 (16/16), 2005 (16/16, 1/1)

NFL TOTALS: 105 games, 102 starts JAGUARS TOTALS: 48 games, 48 starts POSTSEASON TOTALS: 4 games, 4 starts

TRANSACTIONS: Originally drafted by Indianapolis in the second round (36th overall) of the 1999 draft ... Signed as an unrestricted free agent on 3/13/03.

PRO: One of the most underrated linebackers in the NFL who has been a model of consistency ... Posted the best season of his career in 2005 with a career-high 190 tackles, six sacks and three interceptions ... Ranked second among AFC linebackers and fourth among NFL linebackers for tackles in 2005 ... The 190 tackles surpassed his previous career-high of 178 in 2004 ... Signed with Jaguars as unrestricted free agent on March 13, 2003, starting at middle linebacker for the first time in his career ... Spent four seasons at weakside linebacker with Indianapolis Colts before moving to middle linebacker with the Jaguars ... Has led his team's defense in tackles in five of seven seasons (3 in Jacksonville, 2 in Indianapolis) ... Has proven to be very durable, having started 102 of 105 games in his career ... Started all 16 games in 2000, 2002, 2003, 2004 and 2005 ... Has missed only seven games in his career ... Has led the Jaguars in tackles for all three seasons (2003-2005) ... Averages 152 tackles per year during his career ... Big-play performer who has 13 interceptions, six fumble recoveries and forced four fumbles ... In seven years, has collected 1,063 tackles and 16.5 sacks ... Second-round draft choice who has double-digit tackles in 57 career games and 15-plus tackles in 17 games ... Recorded career-high 19 tackles (11 solo) against Indianapolis on Dec. 11, 2005 ... Has recorded two or more interceptions in five of seven seasons ... Scored first career touchdown in 2005 on 26-yard interception return against

Baltimore on Nov. 13 ... Has collected 535 tackles with the Jaguars which ranks

CAT FACT

Mike's brother Adrian played running back at Georgia Southern and was drafted by Chicago Bears in 2002, and his cousin Freddie Solomon played wide receiver for Philadelphia Eagles from 1995 to '99

third in team history ... Has started 18 games as a Jaguar against AFC South opponents and has double-digit tackles in 13 of those games, including all six career games against the Colts ... Has played against all 32 NFL teams ...

2005: Started all 16 games for the fourth consecutive season, fifth season overall ... Put together the best season of his career with a career-high 190 tackles, six sacks and three interceptions ... Led the team in tackles in 13 games, including double-digit tackles in 12 games ... Ranked tied for third with three interceptions and had one forced fumble, one fumble recovery, four passes defensed, three tackles for loss and four quarterback pressures ... Led the team in tackles for first 10 games which was a team record, surpassing his own mark of nine games in 2004 ... Named to USA Today's All-Joe Team, which goes to players and coaches who overachieve ... Opened sea-

VETERANS



son against Seattle on Sept. 11 and led team with seven tackles, one tackle for loss, and recovered a fumble late in the fourth quarter ... Posted one of his top career games with 16 tackles (11 solo) and one interception at Indianapolis on Sept. 18. Picked off Peyton Manning pass in the red zone and returned it 14 yards ... Led team with 15 tackles against Denver on Oct. 2 and 12 tackles on Oct. 9 against Cincinnati ... Had second interception of the season with a pick of Tommy Maddox at Pittsburgh on Oct. 16. Had 10 tackles against the Steelers ... Did not miss a snap at St. Louis on Oct. 30 and finished with 13 tackles, one sack and one tackle for loss ... Collected 14 tackles along with one sack and one forced fumble against Houston on Nov. 6. Sacked and forced a fumble on David Carr on third down on the Texans final drive for a seven-vard loss ... Intercepted Kyle Boller on Nov. 13 against Baltimore and returned it 26 yards for his first career touchdown. Posted a sack for the third consecutive game and was named AFC Defensive Player of the Week for his performance ... Surpassed 1,000 career tackles (1,005) in his 100th game with eight tackles at Arizona on Nov. 27 ... Made team-high 18 tackles along with one sack at Cleveland on Dec. 4 ... Collected a season-high 19 tackles Indianapolis on Dec. 11, the sixth-most tackles in a game in team history. Surpassed 500 tackles with Jacksonville and joined Donovin Darius (798) and Kevin Hardy (789) as the only Jaguars with 500plus tackles ... Started his 100th game against San Francisco on Dec. 18 ... Had 11 tackles and one sack at Houston on Dec. 24, setting a career-high for tackles and sacks ... Left game after 11 plays against Tennessee on Jan. 2 with a sprained right wrist ... Started at MLB at New England on Jan. 7 in AFC Wild Card Game and tied for team-lead with 10 tackles. Added a sack of

Tom Brady and a forced fumble while playing the entire game with a cast on his right wrist ...

2004: Started all 16 games for the Jaguars at middle linebacker for the second consecutive season ... Led the team with 178 tackles (102 solo) and five sacks. The five sacks marked only the second time in Jaguars history that a linebacker had five or more sacks, joining Kevin Hardy, and the 178 tackles ranked fourth in team history ... Started all 16 games for the fourth time in career ... Totaled 10 or more tackles 10 times ... Named defensive captain by teammates ... Began season with a 15-tackle performance at Buffalo on Sept. 12

... Recorded 14 tackles and a sack of Steve McNair at Tennessee on Sept. 26 ... Received defensive game ball in efforts against Kansas City on Oct. 17 with 15 tackles, one sack of Trent Green, one forced fumble and a pass defensed. ... Broke Jaguars record for most consecutive games leading the team in tackles (nine) against Detroit on Nov. 14 with 12 tackles and one sack of Joey Harrington. The previous record was eight straight games by Hardy Nickerson ... Had season-high of 18 tackles against Houston on Dec. 26 along with a sack of David Carr ...

2003: Started all 16 games for the Jaguars at middle linebacker after signing as an unrestricted free agent from Indianapolis ... Led team with 167 tackles (87 solo) and three interceptions ... Had five total takeaways (three interceptions and two fumbles) which ranked third-most in team history ... Started all 16 games for the third time in career ... Finished with a team-high 18 tackles and a sack (first as a Jaguar) at New England ... Had back-to-back games with an interception at the New York Jets and at home against Tampa Bay ... Totaled 10 or more tackles nine times ...

JAGUARS LEADING SINGLE-SEASON TACKLERS

Linebacker Mike Peterson signed with Jacksonville in 2003 as an unrestricted free agent from Indianapolis and proved right away the difference he can make on a defense. He has led the Jaguars in tackling the last three seasons with 190, 178, and 167 tackles, which rank second, fifth and sixth in Jaguars history.

TACKLES	PLAYER	TACKLES	<u>PLAYER</u>
230	LB Hardy Nickerson (2001)	165	LB Eddie Robinson (1996)
190	LB Mike Peterson (2005)	165	LB Bryan Schwartz (1997)
188	LB Wali Rainer (2002)	161	LB Bryan Schwartz (1995)
186	LB Kevin Hardy (1998)	161	LB Eddie Robinson (1997)
178	LB Mike Peterson (2004)	153	LB Kevin Hardy (1999)
167	LB Mike Peterson (2003)		

Joe Zelenka



2002: Started all 16 games at outside linebacker in his final season with the Colts ... Made team-leading 173 tackles (99 solo) ... Added three interceptions (returned for 96 yards, with a long of 53) and seven passes defensed ... Also played special teams, making 16 tackles ... Led team in tackles in nine games and had at least 10 tackles in nine games ... In two games against Jaguars, made 24 tackles (12 in each game) ... Got fifth career interception on Oct. 13 against Baltimore. Also led team with 10 tackles ... Grabbed second interception in two games on Oct. 21 at Pittsburgh, returning it 31 yards ... Made third interception of the season and returned it 53 yards to set up a touchdown on Nov. 24 at Denver. Also led team with 10 tackles ... On Dec. 8 at Tennessee, registered a season- and career-high 18 tackles ... Started in Wild-Card Playoff on Jan. 4 at N.Y. Jets, making eight tackles ...

2001: Started first eight games of the season before suffering a knee injury in eighth game ... Despite limited playing time, finished fifth on team in tackles with 85 (51 solo), adding 1.5 sacks, one fumble recovery, two interceptions, four passes defensed and four QB pressures ... Had three games with 10 or more tackles ... Led team in tackles in four games ... Recorded team-high 16 tackles and a half-sack on Sept. 23 vs. Buffalo ... On Oct. 25 at Kansas City, totaled team-high 12 tack-

les, one QB pressure and one interception (13 yards) ... Had nine tackles, one sack, one QB pressure, two passes defensed and one fumble recovery Nov. 4 at Buffalo ... Suffered knee injury on Nov. 11 vs. Miami ... Led team in tackles before the injury ... Was not placed on injured reserve, but listed as inactive seven of the next eight games, starting only on Dec. 30 at St. Louis ...

2000: Started all 16 games at right linebacker ... Led team with then-career-high 160 tackles (95 solo) ... Added six QB pressures, two interceptions, three passes defensed and three special teams tackles ... Recorded double-digit tackles in eight games ... Recorded first career interception in Sept. 25 Monday night game vs. Jaguars (off Mark Brunell), along with six tackles ... Tallied then-career-high 16 tackles on Oct. 1 at Buffalo, and 15 more tackles on Oct. 22 vs. New England ... Recorded 14 tackles and two QB pressures Nov. 19 at Green Bay, and then 13 tackles and two special teams tackles a week later vs. Miami ... Recorded fourth consecutive double-digit tackle outing with 15 tackles Dec. 3 at N.Y. Jets ... Made one interception and seven tackles Dec. 24 vs. Minnesota ... Started Wild-Card Playoff on Dec. 30 at Miami, making 14 tackles and deflecting two passes ...

1999: Named to All-Rookie teams chosen by Pro Football Writers of America/Pro

JAGUARS PLAYERS INVOLVEMENT

Several Jaguars players and local alumni assist private foundations and youth in the Jacksonville community while many others reach out to support a variety of causes. Here's a list of the various players foundations:

<u>PLAYER</u>	<u>FOUNDATION</u>
Kyle Brady	NFLYET Center, Boys and Girls Clubs, Playbooks, Taste of the NF
Terry Cousin	Carter G. Woodson Elementary School
Donovin Darius	Donovin Darius Children's Foundation, Operation Blessing, Gift of
	Life Blood Drive, and Jaguars Foundation's programs - Honor
	Rows, Playbooks and StraightTalk
David Garrard	Breast Cancer Awareness and Playbooks
Chris Hanson	CHILD Cancer Fund, Fellowship of Christian Athletes and
	Playbooks
Byron Leftwich	North Shore Elementary School and Northwestern Middle
	School, Big Brothers Big Sisters of Northeast Florida
Elton Patterson	The Elton Patterson Foundation
Alvin Pearman	Children's Home Society
Mike Peterson	Mike Peterson Foundation
Scott Starks	Clara White Mission
Marcus Stroud	The Marcus Stroud Foundation
Ernest Wilford	The First Tee of St. Johns County, Playbook sand Straight Talk
Maurice Williams	Prostate Cancer Education Council, All-Star youth football cam
	Playbooks and Dignity II Wear

HabiJax, Military support, Ronald McDonald House Straight Talk,

Football Weekly, Football News and Football Digest ... Played in all 16 games, starting the final 13 contests (played only on special teams in first three games) ... Ranked second on team with 110 tackles (68 solo) ... Tied for fourth on team with three sacks ... Added seven QB pressures. one pass defensed, one fumble recovery and 15 special teams tackles ... Earned first career start at right linebacker on Oct. 10 vs. Miami, making 11 tackles ... A week later at N.Y. Jets, posted 10 tackles, two QB pressures and two special teams tackles ... Made first career sack Oct. 24 vs. Cincinnati, adding seven tackles ... Had season-high 14 tackles on Nov. 7 vs. Kansas City ... Made team-high 10 tackles and one sack on Nov. 28 vs. N.Y. Jets ... Recorded 10 tackles, one first NFL fumble recovery and one pass defensed on Dec. 5 at Miami ... Made six tackles, one sack and three QB pressures on Dec. 12 vs. New England ... In Jan. 16 Divisional Playoff game vs. Tennessee, started at right linebacker and made 10 tackles ... Drafted in the second round, the 36th choice overall (and fifth linebacker selected after Chris

Claiborne, Andy Katzenmoyer, Al Wilson and Barry Gardner) on a pick obtained in a trade with St. Louis for Marshall Faulk.

COLLEGE: Started 24 of 42 games ... Helped school to four consecutive bowl games, including 1999 Orange Bowl ... Career totals include 249 tackles (141 solo), three forced fumbles, 13 tackles for losses and 8.5 sacks ... Named to Associated Press All-SEC first-team as a senior in 1998 ... Majored in sociology.

PERSONAL: Married (Chantal) ... Lives in Gainesville, Fla. ... Attended Santa Fe (Fla.) High, where he was a two-time All-State selection and member of Blue Chip Illustrated All-Southeast regional team as a defensive back ... Started the Mike Peterson Foundation in 2005 that benefitted Gainesville children ... Brother Adrian played running back at Georgia Southern, where he received the Walter Payton Award in 1999 ... Adrian was drafted by Chicago Bears in 2002 ... Cousin Freddie Solomon played wide receiver for Philadelphia Eagles (1995-99) ... Full name: Porter Michael Peterson.

MIKE PETERSON'S NFL STATISTICS

		REGUI	AR SE	ASON				
TACKLES	GP/GS	TKL	SOLO	ASST	ST	SACKS	FF	FR
1999 Indianapolis	16/13	110	68	42	14	3.0	0	1
2000 Indianapolis	16/16	*160	95	65	3	0.0	0	0
2001 Indianapolis	9/9	85	51	34	0	1.5	0	1
2002 Indianapolis	16/16	173	99	74	0	0.0	0	0
2003 Jacksonville	16/16	*167	87	80	0	1.0	2	2
2004 Jacksonville	16/16	*178	102	76	0	5.0	1	1
2005 Jacksonville	16/16	*190	104	86	0	6.0	1	1
NFL totals: 7 years	105/102	1,063	606	457	0	16.5	4	6
Jaguars totals: 3 yrs	48/48	535	293	242	0	12.0	4	4
INTERCEPTIONS	GP/GS	NO	YDS	AVG	LG	TD		
1999 Indianapolis	16/13	0	0	0.0	0	0		
2000 Indianapolis	16/16	2	8	4.0	5	0		
2001 Indianapolis	9/9	2	18	9.0	13	0		
2002 Indianapolis	16/16	3	96	32.0	53	0		
2003 Jacksonville	16/16	3	8	2.7	7	0		
2004 Jacksonville	16/16	0	0	0.0	0	0		
2005 Jacksonville	16/16	3	54	18.0	26t	1		
NFL totals: 7 years	105/102	13	184	14.2	53	1		
Jaguars totals: 3 yrs	48/48	6	62	10.3	26t	1		

^{*} Team leader # Shared team lead

POSTSEASON

TACKLES	GP/GS	TKL	SOLO	ASST	ST	SACKS	FF	FR
1999 Indianapolis	1/ 1	10	4	6	1	0.0	0	0
2001 Indianapolis	1/ 1	14	5	9	0	0.0	0	0
2002 Indianapolis	1/ 1	8	7	1	0	0.0	0	0
2005 Jacksonville	1/ 1	#10	6	4	0	1.0	.1	0
NFL totals: 7 years	4/ 4	42	22	20	1	1.0	1	0

HEIGHT: 6-0 208 WEIGHT:

CAL POLY-SLO COLLEGE:

BIRTHDATE: SEPTEMBER 9, 1981 BIRTHPLACE: LOS ANGELES, CALIFORNIA

HOW ACQUIRED: **ROOKIE FREE AGENT 2004**

NFL EXPERIENCE: **3RD YEAR**



DAVID RICHARDSON CORNERBACK

GAMES PLAYED/STARTED: 2004 (2/0), 2005 (7/0, 1/0)

NFL TOTALS: 9 games, 0 starts

POSTSEASON TOTALS: 1 game, 0 starts

TRANSACTIONS: Signed as an undrafted rookie free agent on 4/26/04.

PRO: Strong cover corner who looks to contribute on special teams and to the secondary ... Competed for starting right cornerback in 2005 training camp ... Has played in nine career games, including seven in 2005 ... Was one of only two undrafted rookies to make the 2004 Opening Day roster (TE Brian Jones) ...

2005: Played in seven games and finished with four tackles ... Saw action primarily on special teams and finished with four tackles ... Inactive for Week 1-5 ... Saw first action of the season on Oct. 16 at Pittsburgh ... Recorded one solo tackle at Arizona on Nov. 27 ... Was in for 42 plays against Tennessee on Jan. 2 and collected four tackles and one pass defensed. Added a career-high two special teams tackles ... Saw action on special teams in playoff game at New England on Jan. 7 ...

2004: Played in two games primarily on special teams ... Dressed for Green Bay game Dec. 19, but did not play ... One of 13 undrafted rookies to make Opening Day roster in team history ... Played special teams in first NFL game Dec. 26 vs. Houston ... Saw action on special teams in the season-finale at Oakland Jan. 2.

COLLEGE: Playmaking cornerback who notched 10 interceptions at Cal Poly including two returned for scores ... Earned AFCA All-America honors ... As a senior started all 11 games ... Led the team with five INTs and two TD returns ...

CAT FACT

> David became the first Jaguars player in 2004 who attended Cal Poly-SLO. Offensive coordinator Carl Smith also graduated there.

Added 50 tackles, seven passes defensed and a sack ... As a junior started all 11 games, tallying 57 tackles with three for a loss and three interceptions ... Recorded 46 tackles, two sacks and two interceptions as a sophomore, starting all 11 games ... Received medical redshirt after freshman season ... Played as a true freshman with 14 tackles ... Graduated with a degree in recreational administration.

PERSONAL: Single ... Lives in Los Angeles, Calif. ... Attended St. Bernard High in Playa del Rey, Calif. ... Earned All-Conference honors ... Two-time All-conference ... As a senior had nine INTs and 530 yards receiving with seven TDs ... Attends team sponsored events including charity golf tournaments ... Full name: David Michael Richardson.

DAVID RICHARDSON'S NFL STATISTICS

REGULAR SEASON									
TACKLES	GP/GS TKL	SOLO	ASST	ST	SACKS	FF	FR		
2004 Jacksonville	2/ 0 0	0	0	0	0.0	0	0		
2005 Jacksonville	7/0 4	3	1	4	0.0	0	0		
NFL totals: 2 years	9/0 4	3	1	4	0.0	0	0	Т	

HEIGHT: 5-11 WEIGHT: 185

COLLEGE: **EASTERN MICHIGAN**

BIRTHDATE: **JUNE 3, 1983**

BIRTHPLACE: **FARMINGTON HILLS, MICHIGAN**

7TH ROUND OF 2005 DRAFT **HOW ACQUIRED:**

NFL EXPERIENCE: 2ND YEAR

CHRIS ROBERSON CORNERBACK

GAMES PLAYED/STARTED: 2005 (6/0, 0/0)

NFL TOTALS: 6 games, 0 starts

POSTSEASON TOTALS: 0 games, 0 starts TRANSACTIONS: Originally drafted in the seventh round (237th overall) of the 2005 draft.

PRO: Second-year cornerback who will compete for playing time in dime packages and on special teams ... Played in six games as a rookie and finished with two tackles ... Spent first 11 weeks on the practice squad before being signed to 53-man roster on Nov. 22 ... Played only one season at cornerback at Eastern Michigan, spending majority of his time at running back, wide receiver and return specialist ... Only Jaguar ever from Eastern Michigan ...

2005: Played in six games ... Was on practice squad for first 11 weeks until he was signed to active roster on Nov. 22 ... Finished with six tackles ... Saw action in first career game on special teams on Nov. 27 at Arizona ... Played on special teams for next four games ... Saw action on 15 plays on defense against Tennessee on Jan. 2 and collected two tackles ... Was inactive for AFC Wild Card Game at New England on Jan. 7 ...

COLLEGE: Began collegiate career at running back as a freshman, switched to wide receiver as a sophomore and junior and made final switch to cornerback as a senior ... Registered 66 tackles and one sack in 10 starts at cornerback ... Amassed 2,655 allpurpose yards and 14 career touchdowns in first three seasons at Eastern Michigan ... Served as punt and kickoff returner for first three seasons ... Started 10 games at cornerback missing one contest due to injury as a senior ... Made the switch from

wide receiver to cornerback as a senior ... Tallied 66 tackles (35 solo), two tackles for a loss, one sack and six passes defensed ...

CAT FACT

> Chris began his collegiate career as a running back and wide receiver before switching to cornerback

Played in 12 games while starting 10 contests as a junior ... Caught 34 passes for 338 yards and two touchdowns ... Started all 12 games at wide receiver as a sophomore ... Took in 40 balls for 379 yards and seven touchdowns ... Started 10 of 11 games at running back ... Rushed 167 times for 755 yards and three scores ... Majored in communications.

PERSONAL: Single ... Lives in Farmington Hills, Mich. ... Attended Farmington Hills (Mich.) Harrison High ... Missed senior season with a knee injury, but saw action on one play in the state final championship win ... Selected No. 34 on the Blue Chip list of top 60 players in the state by The Detroit News ... Chosen to play in the East-West High School All-Star game held in the summer ... Earned All-State honors in track as a junior ... Attended local elementary schools and childrens hospitals ... Full name: Christopher Robert Roberson.

CHRIS ROBERSON'S NFL STATISTICS

REGULAR SEASON

TACKLES 2005 Jacksonville

GP/GS TKL SOLO ASST 6/ 0 2

SACKS FR 0.0 0 0

NFL EXPERIENCE:

3RD YEAR

BRETT ROMBERG

GAMES PLAYED/STARTED: 2003 (0/0), 2004 (1/0), 2005 (0/0, 0/0) NFL TOTALS: 1 game, 0 starts POSTSEASON TOTALS: 0 games, 0 starts TRANSACTIONS: Signed as an undrafted free agent on 4/29/03.

PRO: Third-year interior lineman who provides depth for the Jaguars ... Spent first 12 weeks of 2005 season on the practice squad before moving to the 53-man roster on Dec. 9 ... Spent the entire 2004 season on the active roster, and saw action in one game ... Former undrafted rookie who spent the first 10 weeks of the 2003 season on the practice squad before being activated to the 53-man roster on Nov. 12 ... Three-year starter and consensus All-America at Miami (Fla.) ... One of three foreign born players with the Jaguars, along with Reggie Williams and Rob Meier ... Has played in one career game ...

2005: Spent the first 12 weeks on the practice squad before being activated to the 53-man roster on Dec. 9 ... Was inactive for final four regular season games and playoff game at New England on Jan. 7 ...

2004: Spent the entire season on the Jaquars active roster ... Dressed for six games and saw action at Tennessee on Sept. 26 ... Inactive for 10 games ...

2003: Signed by the Jaguars on Apr. 29 as an undrafted rookie free agent out of Miami (Fla.) ... Dressed for the game at Tennessee after being activated from the practice squad on Nov. 12 ... Spent first 10 weeks on practice squad.

COLLEGE: Three-year starter at both guard and center ... Consensus All-America and All-Big

East Conference selection as a senior ... Winner of the Dave Rimington Award, given to nation's premier center ... Started every game and did not allow any QB sacks in 810 plays ... Was named CBSsportsline.com All-America firstteam choice as a junior ... One of five

CAT FACT

> Brett is one of three foreign born players with the Jaguars along with Reggie Williams and Rob Meier

finalists for the Rimington Award ... All-Big East Conference first-team pick by The Sporting News as a sophomore ... Vital contributor in an offensive line that allowed only three QB sacks in 340 passing plays ... Redshirted as a freshman in 1999 ... Graduated with a degree in business administration.

PERSONAL: Married (Emily) ... Lives in Miami, Fla. ... Helped deliver holiday turkeys to local soup kitchens and homeless shelters as part of Jaguars Holiday Food Distribution ... Makes school visits ... Actively supports team community initiatives ... Participates in charity golf tournaments ... Actively supports the charitable efforts of his teammates ... Served as a celebrity reader at a local elementary school ... Served as a football coach at a local high school in 2006 Full name: Brett Christopher Romberg.

HEIGHT: 6-1 WEIGHT: 190

COLLEGE: BIRTHDATE: LOUISIANA TECH JUNE 23, 1982

BIRTHPLACE: HOW ACQUIRED:

LONGVIEW, TEXAS
5TH ROUND OF 2004 DRAFT

NFL EXPERIENCE: 3RD YEAR

10 JOSH SCOBEE PLACEKICKER

GAMES PLAYED/STARTED: 2004 (16/0), 2005 (16/0, 1/0)

NFL TOTALS: 32 games, 0 starts

POSTSEASON TOTALS: 1 game, 0 starts

TRANSACTIONS: Originally drafted in the fifth round (137th overall) in the 2004 draft.

PRO: Possesses powerful leg ... Handles kicking duties for field goals and kickoffs ... Has connected on 77.0 percent (47 of 61) of his field goals in 32 games ... Ranked second in the NFL with 31 touchbacks on 139 kickoffs (22.3 pct.) over the last 32 games ... Ranked first in the AFC and second in the NFL with a career-high 20 touchbacks on 77 kickoffs (26.0 pct.) in 2005 ... Had careerbest seven consecutive field goals streak snapped at St. Louis on Oct. 30, 2005 ... Led the team in scoring as a rookie with 93 points and in 2005 with 107 points, becoming only third player in Jaguars history to score over 100 points (Mike Hollis, Fred Taylor) ... Ranked fifth in team history with 200 career points ... Has been named AFC Special Teams Player of the Week three times in two seasons ... Was the second placekicker taken in the 2004 draft after Nate Kaeding in the third round ...

2005: Led the AFC and ranked second in the NFL with a career-high 20 touchbacks on 77 kickoffs (26.0 pct.) ... Led the team in scoring with 107 points after connecting on 23 of 30 field goals and 38 of 39 extra points ... Ranked 10th in the AFC in points ... Became third Jaguar to score over 100 points, joining Mike Hollis and Fred Taylor ... Won AFC Special Teams Player of the Week twice ... Tied career-high with four field goals on five attempts against Seattle in season-opener on Sept. 11, surpassing the 100 point mark in only his 17th career game ... Also had four touchbacks, the only NFL player in Week One with multiple touchbacks ... Placed three of six kickoffs in the end zone for touchbacks at New York Jets on Sept. 25 and was two for two on field goals ... Was three for three on field

goals and two for two on extra points for 11 points against Cincinnati on Oct. 9, including a 53-yard field goal that matched the team record. Added one solo special teams

CAT FACTS

- After his NFL playing career is over, Josh plans on beginning his second career as a professional bowler on the Professional Bowlers tour
- > Josh holds the Louisiana Tech school record for most made field goals with 66, surpassing Matt Stover's previous record of 64

tackle ... Connected on three of three field goals, including a 48-yarder, and had two touchbacks on Nov. 13 against Baltimore ... Hit on only field goal attempt on Dec. 11 against Indianapolis and had one touchback. Also had one onsides kick that was recovered by Rashean Mathis ... Recorded one special teams tackle at Houston on Dec. 24 ... Was two for two on field goals and four of five on extra points against Tennessee, snapping streak of 59 straight made extra points ... Hit on one of two field goals at New England on Jan. 7 in AFC Wild Card Game ...

2004: Led the team in scoring with 93 points after connecting on 24 of 31 field goals and 21 of 21 extra points ... Finished the season ranked 13th in the AFC in field goal percentage and tied for third in touchbacks ... Registered 11 touchbacks on 58 kickoffs ... Scored seven points on two of two field goals and notched 1 touchback in the season opening win Sept. 12 at Buffalo



... Collected a season-high 13 points on four of four field goals and one extra point including the game-winning 53-yard field goal with 38 seconds remaining in the game Oct. 24 at Indianapolis ... Was named AFC Special Teams Player of the Week ... Registered 10 points on three of three field goals, and one extra point Nov. 28 at Minnesota ... Placed four of five kickoffs in endzone for touchbacks ... Scored seven points on two of two field goal attempts in the season finale at Oakland Jan. 2.

COLLEGE: One of the premier placekickers in the country, who not only excelled on field goals from long distances, but also on kickoffs ... Won the kicking job as a true freshman ... Went on to set school career records, connecting on 66 of 92 field goals and 145 of 153 extra point attempts for 343 points, breaking the previous marks of 64 field goals by Matt Stover (1986-89), 129 PATs and 279 points by Marty Kent (1994-97) ... Only Jason Elam of Hawaii (79, 1989-92) kicked more field goals in Western Athletic Conference history ... 343 points rank fourth in WAC annals, topped only by Elam (395), Marshall Faulk of San Diego State (376, 1991-93) and Derek Mahoney of Fresno State (351, 1990-93) ... First-team All-WAC choice as a senior ... Led the conference and ranked seventh in the nation by making an average of 1.75 field goals per game ... Led the team with 94 points on 21 of 31 field goals and also made all 31 extra points ... Second-team All-WAC selection as a junior ... Ranked second in the WAC with an average of 1.33 field goals per game ... Second on the team in scoring with 78 points, connecting on 16 of 21 field goals and 30 of 35 extra points ... Only 36 of 67 kickoffs were returned ... As a sophomore earned All-WAC secondteam ... Semifinalist for the Lou Groza Award, given to the nation's top kicker ... Earned All-America honorable mention from College Football News ... Connected on 19 of 23 field goals and 45 of 46 extra points for a career-high 102 points ... 45 PATs topped the school season-record of 42 by Trent Wierick in 1998 ... Took over placekicking and kickoff chores as a true freshman ... Also scored 69 points on 10 of 17 field goals and 39 of 41 extra points ... Majored in sociology.

PERSONAL: Single ... Lives in Longview, Texas ... Attended Longview (Texas) High ... Handled punting and placekicking chores, earning first-team All-District honors as a kicker and second-team All-East Texas accolades as a punter ... Converted 23 of 23 extra points and six of nine field goals as a senior ... Participates in school visits and celebrity golf tournaments ... Full name: Joshua Taylor Scobee.

JOSH SCOBEE'S NFL STATISTICS

EGU			

SCORING	GP/GS	PAT	ATT	FG	FGA	PCT	LG	PTS
2004 Jacksonville	16/0	21	21	24	31	77.4	53	93
2005 Jacksonville	16/0	38	39	23	30	76.7	53	107
NFL totals: 2 years	32/0	59	60	47	61	77.0	53	200
FG ACCURACY	1-19	20-29	30-39	40	-49	50 +	TOTAL	PCT
2004 Jacksonville	0/0	10/10	8/11	5	5/7	1/3	24/31	77.4
2005 Jacksonville	0/0	9/9	7/8	5	/10	2/3	23/30	76.7
NFL totals: 2 years	0/0	19/19	15/19	10)/17	3/6	47/61	77.0

ADDITIONAL STATISTICS: Special teams tackles: 3 in 2004, 2 in 2005; 11 touchbacks on 58 kickoffs in 2004; 20 touchbacks on 77 kickoffs in 2005

POSTSEASON

 SCORING
 GP/GS
 PAT
 ATT
 FG
 FGA
 PCT
 LG
 PTS

 2005
 Jacksonville
 1/0
 0
 0
 1
 2
 50.0
 36
 3

JOSH SCOBEE'S SINGLE-GAME CAREER HIGHS

REGULAR SEASON

Points: 14 (9/11/05 vs. Seattle)
Extra points: 5 (12/24/05 at Houston)

Field goals: 4 (10/24/04 at Indianapolis; 9/11/05 vs. Seattle)
Field goal attempts: 5 (12/5/04 vs. Pitsburgh; 9/11/05 vs. Seattle)

Longest field goal: 53 (10/24/04 at Indianapolis; 10/9/05 vs. Cincinnati)

6-0 HEIGHT: WEIGHT: 218

COLLEGE: **NORTH CAROLINA** BIRTHDATE: **JUNE 13, 1983**



GAMES PLAYED/STARTED: 2005 (16/2, 1/1) NFL TOTALS: 16 games, 2 starts POSTSEASON TOTALS: 1 game, 1 start

TRANSACTIONS: Originally drafted in the fifth round (1579th overall) in the 2005 draft.

PRO: Hard-hitting safety who started final three games (including playoffs) at strong safety in 2005 ... Excelled on special teams ... Finished rookie season with 31 defensive tackles and six special teams tackles ... Shared time at strong safety after Donovin Darius was placed on injured reserve before becoming full-time starter ... Fifth-highest drafted safety by the Jaguars ...

2005: Played in all 16 games with two starts ... Joined Matt Jones, Alvin Pearman and Scott Starks as only rookies to play all 16 games ... Started final three games of the season (including playoffs) at strong safety ... Recovered a fumble on a muffed punt that led to a Jaguars score in win at New York Jets on Sept. 25 ... Saw first significant action at safety against Baltimore on Nov. 13 and finished with three tackles ... Registered career-high nine tackles at Arizona on Nov. 27 ... Had nine tackles at Cleveland the following week on Dec. 4 and downed a Jaguars punt at the Browns' two-yard line in the fourth quarter ... Started first career game at SS on Dec. 24 at Houston and recorded six solo tackles ... Made two solo tackles in starting role against Tennessee on Jan. 2 ... Started at SS and saw action in all but three plays at New England on Jan. 7 in AFC Wild Card Game. Finished with four tackles, one tackle for loss and one special teams tackle ...

COLLEGE: One of the most dominating safeties in NCAA Division I-AA while at East Tennessee for three seasons ... Transferred to North Carolina after ETSU

dropped football program ... A big-play artist, also excels on special teams, tying

CAT FACT

Gerald enjoys teaching kids at the several Jaguars Gatorade Junior Training Camps held at local Duval County schools

an NCAA game-record after blocking three punts vs. Georgia Southern in 2003 ... The two-time All-Southern Conference selection also added All-America honors as a junior ... Set a Tar Heel record by posting a vertical jump of 41.5-inches ... All-Atlantic Coast Conference honorable mention as a senior ... Started all year at strong safety ... Led the team with 78 tackles ... Credited with three sacks and 6.5 stops for losses ... Intercepted a pass and deflected five others ... Earned All-America third-team honors from The Sports Network as a junior ... Added All-Southern Conference first-team accolades while lining up at strong safety ... Ranked fourth on the team with 74 tackles, including a pair of sacks ... Caused three fumbles and recovered one fumble for a touchdown ... Five blocked punts set school and conference season-records ... All-Southern Conference first-team selection as a sophomore ... Played in eleven games at strong safety, missing one game with a broken thumb ... Finished fifth on the team with 56 tackles, including four stops for losses ... Intercepted one pass and deflected three others ... Recovered



four fumbles and caused two others ... Also blocked a pair of kicks ... Started eleven games as a true freshman ... Recorded 53 tackles with three sacks and four stops for losses ... Intercepted a pair of passes and deflected three others and caused a fumble ... Majored in exercise and sport science.

PERSONAL: Single Lives in Kingsport, Tenn. ... Attended Dobyns-

Bennett (Kingsport, Tenn.) High, playing football ... All-Big East Conference defensive back as a senior, serving as team captain ... Also played on offense, catching 42 passes for 420 yards and seven touchdowns in his final year ... Competed in track, winning the state long jump title ... Participates in teammates community efforts and visits hospitals and naval bases ... Full name: Gerald Lind Sensabaugh, Jr.

GERALD SENSABAUGH'S NFL STATISTICS

REGULAR SEASON

TACKLES GP/GS TKL SOLO **ASST** SACKS FR ST 2005 Jacksonville 16/ 2 31 21 10 6 0.0 0

ADDITIONAL STATISTICS: 1 fumble recovery on a punt in 2005

POSTSEASON

TACKLES GP/GS TKL SOLO ASST ST 2005 Jacksonville 2 2 1 0.0 0 0

JAGUARS DEFENSE RANKED AMONG ELITE

The Jaguars defense ranked third in the AFC and sixth in the NFL in 2005, allowing 290.9 yards per game (106.8 rushing, 184.1 passing) and forced 28 turnovers. The defense finished the 2004 season ranked 11th. Here's a look at the NFL's top defenses in 2005 and from 2003-2005:

2005 NFL DEFENSIVE RANKINGS

RK.	TEAM	RUSH	PASS	TOTAL	
1.	Tampa Bay Buccaneers	94.7	183.1	277.8	
2.	Chicago Bears	102.3	179.5	281.8	
3.	Carolina Panthers	91.6	191.1	282.6	
4.	Pittsburgh Steelers	85.5	198.0	283.5	
5.	Baltimore Ravens	99.4	185.3	284.7	
6.	Jacksonville Jaguars	106.8	184.1	290.9	

2003-05 NFL DEFENSIVE RANKINGS

RK.	TEAM	RUSH	PASS	TOTAL
1.	Pittsburgh Steelers	92.0	188.4	280.4
2.	Tampa Bay Buccaneers	109.3	171.2	280.5
3.	Baltimore Ravens	100.2	185.2	285.
4.	Denver Broncos	93.3	196.2	289.5
5.	Buffalo Bills	112.8	179.6	292.4
6.	Dallas Cowboys	102.5	192.4	294.9
7.	Jacksonville Jaguars	101.9	199.0	301.0



HEIGHT: 6-2
WEIGHT: 244

COLLEGE: GEORGIA TECH
BIRTHDATE: APRIL 14, 1982
BIRTHPLACE: ALBANY, GEORGIA

HOW ACQUIRED: 2ND ROUND OF 2004 DRAFT

NFL EXPERIENCE: 3RD YEAR

52 DARYL SMITH LINEBACKER

GAMES PLAYED/STARTED: 2004 (15/13), 2005 (16/16, 1/1)

NFL TOTALS: 31 games, 29 starts

POSTSEASON TOTALS: 1 game, 1 start

TRANSACTIONS: Originally drafted in the second round (39th overall) in the 2004 draft.

PRO: Fast, playmaking linebacker who enters his third season as a starter ... Has displayed the physical and mental ability to play all three linebacker positions ... Ranked second on the team in 2005 with career-high 117 tackles and led team with seven tackles for loss ... Made 13 starts as a rookie, tying for third-most in team history ... Was 39th overall pick in the 2004 draft ... Has career totals of 195 tackles (111 solo), six sacks, two interceptions, one forced fumble and one fumble recovery ...

2005: Started all 16 games in second NFL season ... Ranked second on the team behind LB Mike Peterson (190) with a career-high 117 tackles (68 solo) ... Led team with seven tackles for loss and registered career-high four sacks ... In season-opener against Seattle on Sept. 11, made crucial interception in the fourth quarter and finished with five tackles (4 solo), one pass defensed and one quarter-back pressure ... Played all 58 snaps at

New York Jets on Sept. 25 and had seven tackles (6 solo) ... Had best all-around

CAT FACT

Was one of six Jaguars rookies to play at least 15 games in 2004 and started 13 at outside linebacker

game on Oct. 9 against Cincinnati with nine tackles, one sack, one forced fumble and one quarterback pressure. Picked up sack of Carson Palmer with 1:28 remaining in the game and forced a fumble to seal the victory ... Made nine tackles for the second consecutive game and a teamhigh two tackles for loss at Pittsburgh on Oct. 16 ... Registered 10 tackles along with one sack against Houston on Nov. 6 ... Posted 12 tackles in 50 plays against Baltimore on Nov. 13 ... Had one sack at Cleveland on Dec. 4 ... Recorded a careerhigh 18 tackles (10 solo) at Houston on

JAGUARS SAFETIES SCORED

In 11 seasons, the Jaguars have scored nine safeties on defense and special teams.

DATE	OPPONENT	RESULT
Sept. 26, 1999	vs. Tennessee	Hentrich runs out of endzone
Oct. 3, 1999	at Pittsburgh	Ball out of endzone
Oct. 3, 1999	at Pittsburgh	Smeenge sack of Stewart in endzone
Nov. 11, 2001	vs. Cincinnati	Brackens sack of Kitna in endzone
Dec. 30, 2001	vs. Kansas City	Stryzinski runs out of endzone
Oct. 27, 2002	vs. Houston	Westmoreland blocked punt out of endzone
Nov. 24, 2002	at Dallas	Meier tackle of Tucker in endzone
Nov. 21, 2004	vs. Tennessee	Favors sack of McNair in endzone
Dec. 12, 2004	vs. Chicago	Smith sack of Hutchinson in endzone



Dec. 24 ... Started at OLB at New England on Jan. 7 in AFC Wild Card Game and finished with eight solo tackles and one sack. Sacked Tom Brady on the final play of the first half. ...

2004: Started 13 games and played in 15 ... Was slowed by a knee injury in the middle of the season, but still managed to finish eighth on the team in tackles with 78, and recorded two sacks, one interception and one fumble recovery ... Started at outside linebacker in his first NFL game Sept. 12 at Buffalo and collected eight tackles ... Grabbed first interception Oct. Indianapolis off Peyton Manning ... Suffered sprained knee Oct. 31 at Houston and was inactive the next week vs. Detroit ... Made nine tackles including the first sack and safety of his career Dec. 12 vs. Chicago ... Totaled five tackles, one sack and one fumble recovery Dec. 19 at Green Bay ... Notched a season-high 11 tackles, three pass defensed, including one in the endzone in the fourth quarter that saved a game-tying touchdown in the season finale Jan. 2 at Oakland.

COLLEGE: Captain who led the team in tackles twice in four seasons ... Played most of 2002 with a dislocated elbow ... Started 44 of 46 games, recording 383

tackles (207 solos) with 15 sacks for minus 72 yards, 48 stops for losses of 123 yards, three interceptions for 89 yards in returns, 12 pass deflections, four fumble recoveries and three forced fumbles ... 383 tackles rank 11th on the school's all-time record list ... All-Atlantic Coast Conference honorable mention as a senior ... Served as team captain at middle linebacker ... Finished second on the team with a career-high 129 tackles ... Had 3.5 sacks, 17 stops for losses and a quarterback pressure ... Recovered a fumble and caused two others ... Deflected a pair of passes ... Made at least 10 tackles in seven contests ... Majored in biology.

PERSONAL: Married (Ramee) ... Lives in Albany, Ga. ... Attended Dougherty County (Albany, Ga.) High ... Named to the Atlanta Journal-Constitution's Top 75 in Georgia ... Recorded 103 tackles, five sacks, four caused fumbles and two interceptions as a senior ... Added 117 tackles and seven sacks as a junior ... Played in the Georgia-Florida All-Star Game ... Also lettered in baseball ... Annual supporter of Foundations' Playbooks initiative ... Attended HabiJax home dedication ... Supports team sponsored events ... Full name: Daryl Lamont Smith.

DARYL SMITH'S NFL STATISTICS

		REGU	LAR SE	ASON					_
TACKLES	GP/GS	TKL	SOLO	ASST	ST	SACKS	FF	FR	
2004 Jacksonville	15/13	78	43	35	3	2.0	0	1	
2005 Jacksonville	16/16	117	68	49	0	4.0	1	0	
NFL totals: 2 years	31/29	195	111	84	3	6.0	1	1	-
INTERCEPTIONS	GP/GS	N	D YI	os	AVG	LG	TI		
2004 Jacksonville	15/13	1	()	0.0	0	0		
2005 Jacksonville	16/16	1	()	0.0	0	0		

ADDITIONAL STATISTICS: 1 safety in 2004

NFL totals: 2 years

31/29

POSTSEASON

0

TACKLES	GP/GS	TKL	SOLO	ASST	ST	SACKS	FF	FR
2005 Jacksonville	1/ 1	8	8	0	0	1.0	0	0

2

JAGUARS SPECIAL TEAMS KAMIKAZIES

Here's how the Jaguars' special teams stars rank in career tackles dating back to 1995:

- Brant Boyer (1996-2000)
 - Danny Clark (2000-03)
 - Kiwaukee Thomas (2000-04) 50
- Joe Tuipala (2001-02)

0.0

- 42 Nick Sorensen (2003-05) 42
- 6. Dave Thomas (1995-99) 38

HEIGHT: 6-3 WEIGHT: 210

COLLEGE: VIRGINIA TECH
BIRTHDATE: JULY 31, 1978
BIRTHPLACE: WINTER HAVEN

WINTER HAVEN, FLORIDA
VETERAN FREE AGENT 2003

NFL EXPERIENCE: 6TH YEAR

HOW ACQUIRED:



41 NICK SORENSEN SAFETY

GAMES PLAYED/STARTED: 2001 (7/0, 3/0), 2002 (16/0), 2003 (14/0), 2004 (16/0), 2005 (10/0) **NFL TOTALS:** 63 games, 0 starts

JAGUARS TOTALS: 40 games, 0 starts

POSTSEASON TOTALS: 3 games, 0 starts

TRANSACTIONS: Signed as an undrafted rookie free agent by Miami on 4/26/01 ... Waived by Miami on 8/28/01 ... Signed by St. Louis on 10/16/01 ... Waived by St. Louis on 9/1/03 ... Signed as a veteran free agent on 9/17/03.

PRO: Tremendous athlete and special teams performer ... Missed final six games of 2005 season after suffering a broken right ankle on a kickoff at Tennessee on Nov. 20 ... Led teams in special teams tackles for two consecutive seasons, first with St. Louis in 2002 and with the Jaguars in 2003, and finished tied for third with the Jaguars in 2004 ... Despite missing six games in 2005, still ranked second in special teams tackles with 11 ... Named special teams captain in 2004 and 2005 by his teammates ... Signed by the Jaguars on Sept. 17, 2003 after three seasons with the Rams ... Played in Super Bowl XXXVI in 2001 with the Rams ... Quarterback in college, moved to safety and has the ability to play wide receiver ... Signed with the Rams on Oct. 16, 2001 as a free agent after spending three weeks on the practice squad ... Spent the 2001 training camp with the Dolphins after being signed as an undrafted rookie free agent on April 26 ...

2005: Played in first 10 games before being placed on injured reserve on Nov. 22 ... Suffered broken right ankle on a kickoff in the second quarter at Tennessee on Nov. 20 ... Had two solo special teams tackles at Indianapolis on Sept. 18 ... Saw action at safety on two plays at New York Jets on Sept. 25 ... At Pittsburgh on Oct. 16, had one solo tackle as backup safety and teamhigh two solo special teams tackles ... Recorded two solo special teams tackles at St. Louis on Oct. 30, both inside the 20 ...

2004: Played in all 16 games after being named the team's special teams captain for the season ... Finished tied for third on

the team with 12 tackles and forced one fumble against Pittsburgh on Dec. 5 ... Played in 50th career game against

CAT FACTS

- Moved to linebacker and safety final two seasons at Virginia Tech after playing quarterback
- Nick was voted special teams captain by his teammates for the 2004 and 2005 seasons

Chicago on Dec. 12, recording one tackle ... In team's win in Lambeau Field against Green Bay on Dec. 19 totaled two tackles and recovered the onside kick to seal the victory ... Saw action on six plays on defense replacing an injured Deon Grant against Houston on Dec. 26 ... Played in 30th game for Jacksonville in the season finale at Oakland on Jan. 2, on special teams and for one play on defense ...

2003: Signed by the Jaguars in Week 3 ... Played in 14 games serving as the team's special teams captain in nine of the last 10 games of the season ... Made an immediate impact with two tackles in each of the first two games at Indianapolis and at Houston ... Had a game-high three special teams tackles at Tennessee on Nov. 11 ... Recovered an onside kick against Tampa Bay on Nov. 30 ... Finished with a seasonhigh four tackles vs. Houston on Dec. 7 and three tackles against New Orleans in home finale on Dec. 21 ... Twelve of 19 tackles came against AFC South rivals ...



2002: One of Rams' most valuable special teams performers ... Played in 16 games, finishing with a team-best 24 special teams tackles ... Also made four tackles (two solo) on defense ... Made at least two special teams tackles in seven games, leading or tying for the team-lead five times ... In season opener at Denver (9/8) downed a punt on the three-yard line ... Saw first NFL action on defense vs. Seattle (10/20) with four tackles (two solo) and one tackle for a loss ... Tied for team-lead with three special teams tackles vs. Chicago (11/18) ... Collected a career-high four special teams tackles in season finale vs. San Francisco (12/30) ...

2001: Played in seven regular season and three postseason games on special teams ... Collected four special teams tackles in regular season and two in playoffs ... Tied for team lead and collected career-high three special teams tackles at New Orleans 12/17 ... Made two special teams tackles in NFC Championship Game vs. Philadelphia 1/27 ... Originally signed as an undrafted rookie free agent by the Miami Dolphins on Apr. 26.

COLLEGE: Four-year letterman for Virginia Tech who started at safety and linebacker each of his final two seasons ... Posted 117 total tackles, including 10 for loss, four sacks and an interception in his collegiate career ... Began career as a quarterback, and saw time at that spot as a reserve over his first two seasons ... Completed 42 of 80 passes for 446 yards with four touchdowns and nine interceptions ... Started 11 games at linebacker as a senior ... Finished season with 42 total

tackles (25 solo) with five tackles for loss and one sack ... In junior season took over starting duties at free safety in preseason practice and started 11 contests ... Compiled 70 tackles with three sacks and two tackles for loss ... Began season on defense as sophomore ... Moved to quarterback mid-way through the season ... Started three games and completed 31 of 59 passes for 306 yards, two touchdowns, and six interceptions ... Also carried 43 times for 93 yards ... Won backup quarterback duties as freshman ... Played in five games, completing 11 of 21 passes for 140 yards and two touchdowns with three interceptions ... Redshirted as true freshman ... Graduated with a degree in marketing.

PERSONAL: Single ... Lives in Vienna, Va. ... Lettered three years as a quarterback, defensive back, punter, kicker and long snapper at George C. Marshall High in Vienna, Va. ... Also played forward on the basketball team for three years and shortstop and outfield on the baseball team ... Has done charity work with Athletes in Action ... A permanent fixture in Jacksonville community during the season ... Makes frequent visits to schools and participated in Jaguars Reader's program celebration and Jaguars Foundation's Playbooks ... Actively supports team community initiatives ... Participates in charity golf tournaments ... Actively supports the charitable efforts of his teammates ... Enjoys playing the guitar ... Full name: Nicholas Carl Sorensen.

NICK SORENSEN'S NFL STATISTICS

	R	REGUL	.AR SEA	ISON				
TACKLES	GP/GS	TKL	SOLO	ASST	ST	SACKS	FF	FR
2001 St. Louis	7/ 0	0	0	0	4	0	0	0
2002 St. Louis	16/ 0	4	2	2	*24	0	0	0
2003 Jacksonville	14/0	0	0	0	*19	0	0	0
2004 Jacksonville	16/0	0	0	0	12	0	1	0
2005 Jacksonville	10/0	1	1	0	11	0	0	0
NFL totals: 5 years	63/ 0	5	3	2	70	0	1	0
Jaguars totals: 3 yrs	40/ 0	1	1	0	42	0	1	0

ADDITIONAL STATISTICS: Recovered onsides kick vs. TB in 2003, Recovered onsides kick at GB in 2004

* Team Leader

	Comments.	POS	TSEAS	N				
TACKLES	GP/GS	TKL	SOLO	ASST	ST	SACKS	FF	FR
2001 St. Louis	3/ 0	0	0	0	2	0	0	0
2005 Jacksonville	Date of the second	Inju	red Rese	erve (ankl	e)			
The state of the s	W Anna	in the second						

159

HEIGHT: 6-4 WEIGHT: 296

COLLEGE: SAGINAW VALLEY STATE

BIRTHDATE: AUGUST 18, 1975

BIRTHPLACE: INDIANAPOLIS, INDIANA

HOW ACQUIRED: FIRST-YEAR FREE AGENT 2000

NFL EXPERIENCE: 7TH YEAR



GAMES PLAYED/STARTED: 1998 (CFL), 1999 (2/0), 2000 (3/0), 2001 (16/4), 2002 (16/4), 2003 (16/1), 2004 (2/2), 2005 (15/14, 1/1)

NFL TOTALS: 70 games, 25 starts JAGUARS TOTALS: 68 games, 25 starts POSTSEASON TOTALS: 1 game, 1 start

TRANSACTIONS: Signed as an undrafted rookie free agent by Seattle on 4/28/98 ... Waived by Seattle on 8/26/98 ... Signed by Detroit on 2/23/99 ... Waived by Detroit on 8/23/00 ... Signed as a free agent on 8/30/00.

PRO: Underrated pass rusher who earned a full-time starting role in 2005 and produced career-best numbers ... Ranked second on the team with a career-high 7.5 sacks, moving him into eighth-place in team history with 14.5 career sacks ... Jaguars ranked third in team history with 47 sacks in 2005, tied for third in the NFL ... Started a career-high 14 games in 2005 and recorded a career-high 56 tackles and 24 quarterback pressures ... Has played in 68 games as a Jaguar with 25 starts ... Regarded as a strong pass rusher, and has knack to make big plays ... Played in all 48 games from 2001 to 2003 including nine starts, before missing 14 games in 2004 after being placed on injured reserve ... Started first two games of 2004 before suffering a fractured right leg in Week 2 against Denver ... Started first four games of 2001 when Tony Brackens was injured, final four games of 2002 and in the season-finale in 2003, and played in DE rotation rest of the time ... Injured hand in pregame warmups at Houston (Dec. 24) in 2005 and missed season-finale against Tennessee ... Caught first career interception in 2003, joining Brackens as the only two Jaguars defensive linemen with a regular season interception ... Spent parts of 1998-2000 seasons playing in Seattle, Saskatchewan, Detroit and Jacksonville ... On Lions' 53-man roster and practice squad for parts of the 1999 season ... Played portions of the 1998 season with the Saskatchewan Rough Riders of the Canadian Football League after being

released by Seattle in training camp ... Has career totals of 70 games played, with 190 tackles, 14.5 sacks, three forced fumbles,

CAT FACT

In his spare time, Paul enjoys playing paintball at a local shooting range in Jacksonville

three fumble recoveries, one interception and two special teams tackles ...

2005: Played in 15 games with a careerhigh 14 starts ... Ranked second on the team behind DE Reggie Hayward (8.5) with a career-high 7.5 sacks, more than double his career sack total heading into the season ... Also put up career-best numbers in tackles (56) along with one forced fumble and one fumble recovery ... Named to USA Today's All-Joe Team, which goes to players and coaches who overachieve ... Had fumble recovery late in the fourth quarter in season-opener against Seattle on Sept. 11 that helped seal the victory ... Had best game of the season at the New York Jets on Sept. 25 with a career-high three sacks along with eight tackles and one forced fumble. Became first Jaguar since John Henderson (vs. Phil., Oct. 6, 2002) to post three-plus sacks in a game ... Split a sack with Hayward against Denver on Oct. 2 ... Posted five tackles and three quarterback pressures against Cincinnati



on Oct. 9 ... Sacked Jamie Martin on St. Louis' first offensive play on Oct. 30, reaching a career-high 4.5 sacks ... Finished with four solo tackles and one sack against Houston on Nov. 6 ... Played 44 plays at Tennessee on Nov. 20 and finished with four tackles, one sack, one tackle for loss and one quarterback pressure ... Led DL with nine tackles (7 solo) and one sack at Cleveland on Dec. 4. Surpassed Renaldo Wynn (13.5) for eighth place in team history with 14.5 career sacks ... Saw action on only 15 plays at Houston on Dec. 24 after injuring his hand in pregame warmups ... Was inactive (hand) on Jan. 2 against Tennessee in season-finale ... Started at RE and saw action on 29 plays at New England on Jan. 7 in AFC Wild Card Game, recording two tackles and one quarterback pressure ...

2004: Played in first two games before being placed on injured reserve on Sept. 23 ... Ended streak of 50 consecutive games played for Jacksonville ... Recorded seven tackles and three quarterback pressures ... Started game against Denver on Sept. 19 and played 43 snaps before fracturing right leg in third quarter ...

2003: Played in all 16 games for the third consecutive year, a streak of 48 consecutive games for the Jaguars ... Started the season finale at Atlanta for injured Tony Brackens. Recorded 37 tackles (24 solo) and one fumble recovery ... Had first career interception against Houston on Dec. 7 and marked only the second time in franchise history that a defensive lineman intercepted a pass, joining Tony Brackens ... Did not have a sack for the first time in three seasons but did regis-

ter 21 quarterback pressures, along with five tackles for a loss ... Added five passes defensed ... Tallied five tackles against Tennessee on Oct. 26 ... At New England on Dec. 14 had two assisted tackles and recovered a fumble ... In the Jaguars' finale at Atlanta on Dec. 28 had seasonhigh six tackles, three QB pressures and one pass defensed ...

2002: End of season starter at RDE who had career highs of 45 tackles (28 solo) and four sacks (fourth on team) ... Played in all 16 games for second straight season, starting last four games ... Saw regular action in DE rotation when not starting ... Added one forced fumble, two passes defensed and eight QB pressures ... Had season-high five tackles in three games ... Got sack in Sept. 8 season opener vs. Indianapolis (of Peyton Manning) ... Returned first NFL kickoff for 12 yards in Nov. 3 Sunday night game at N.Y. Giants ... Made four tackles, including a sack and forced fumble of Chad Hutchinson in the end zone that led to a safety (credited to Rob Meier) ... Made first start of season Dec. 8 vs. Cleveland and made three solo tackles, including a sack of Tim Couch on Browns' final possession ... Notched another sack next week at Cincinnati (of Jon Kitna), adding five tackles and two QB pressures ... In his four starts, totaled 16 tackles, two sacks and two QB pressures ...

2001: Played in all 16 games for first time in career, making four starts ... Made 41 tackles, two sacks, two passes defensed, three tackles for loss, five QB pressures and one fumble recovery ... Started season's first four games when Tony Brackens was injured ... Made first NFL start in Sept. 9 season opener vs.

JAGUARS RANK THIRD IN SACKS IN 2005

Under the direction of head coach Jack Del Rio and defensive coordinator Mike Smith, the Jaguars have increased their sack total each year. The Jaguars had 47 sacks in 2005, the third-most in team history, and finished tied for third in the NFL. All but seven Jaguars sacks resulted in a stalled drive for the opposing offense. The Jaguars recorded 37 sacks in 2004, an increase from 24 in 2003.

		2005 NFL SACKS		JAGUAF	RS SINGLE-SE	ASON TOTALS
	RK	TEAM	SACKS	RK	YEAR	SACKS
	1.	Seattle Seahawks	50	1.	1999	57
	2.	Carolina Panthers	49	2.	1997	48
i de	3.	Jacksonville Jaguars	47	3.	2005	47
		Pittsburgh Steelers	47	4.	2001	43
675,000	5.	San Diego Chargers	46	5.	2000	40



Pittsburgh and made six tackles, one sack (of Kordell Stewart) and one pass defensed ... Started next three games until Brackens returned to lineup ... In his four starts, totaled 24 tackles, one sack, one pass defensed, two tackles for loss and two QB pressures ... Played in remaining 12 games as a reserve ... Also saw some action on special teams ... Got another sack of Kordell Stewart on Nov. 16 at Pittsburgh, when he added three tackles, one QB pressure and one pass defensed ... Made fumble recovery and two assisted tackles in Jan. 6 season finale at Chicago ... Spent spring playing for the Frankfurt Galaxy in the NFL Europe League, where he played in only five games before suffering an elbow injury, making 13 tackles, 3.5 sacks and one forced fumble ...

2000: Played in three games (inactive for eight others), making four tackles, one sack and one forced fumble ... Spent the preseason with Detroit but was waived on Aug. 22 ... Signed to Jaguars' practice squad on Aug. 30, staying there for five weeks ... Activated to 53-man roster on Oct. 4 ... Played on special teams in his first game as a Jaguar on Oct. 8 vs. Baltimore ... Inactive for next two games, then played nearly half of Oct. 29 game at Dallas, making three tackles, one sack (of Randall Cunningham) and one forced fumble that was recovered by Brackens and led to a touchdown just before halftime. Received a defense game ball along with five other defensive linemen ... Inactive next four games, played in DE rotation and on special teams on Dec. 10 vs. Arizona, then inactive for final two games ...

1999: Signed by Lions on Feb. 23 and spent parts of the season on team's prac-

tice squad and active roster ... Went to Lions' training camp, which was held at his alma mater ... Waived on Sept. 5 in final cuts and signed to team's practice squad on Sept. 7 ... Activated to 53-man roster on Oct. 8 and played in first NFL game two days later vs. San Diego ... Inactive next two games, then played as a reserve Oct. 31 vs. Tampa Bay ... Waived on Nov. 6 and re-signed three days later back to team's practice squad, where he spent the remainder of the season ...

1998: Signed as an undrafted rookie by Seattle Seahawks on April 28 and was waived following training camp on Aug. 25 ... Joined the Saskatchewan Rough Riders and made 12 tackles and four sacks in seven games.

COLLEGE: Played his final two years (1996 and '97) at Saginaw Valley State ... Played in only three games as a junior because of a broken fibula ... Set a school record with 21.5 sacks as a senior ... Named Conference Player of the Year ... Transferred from College of DuPage (Glen Ellyn, III.), where he was an JUCO All-America linebacker in 1995 ... Graduated with a degree in history education.

PERSONAL: Lives in St. Augustine, Fla. with four children ... Attended Northwest (Indianapolis) High ... Heavily involved in Justice Coalition and local non-profit agency Community Rehabilitation Center, which provides those affected by mental health and other medical conditions the opportunity to remain productive in their communities ... Represents the Jaguars at numerous local fundraisers ... Hosted weekly "Jaguars Spotlight" on local cable affiliate ... Full name: Paul Spicer.

PAUL SPICER'S NFL STATISTICS

		REGU	LAR SE	ASON				
TACKLES	GP/GS	TKL	SOLO	ASST	ST	SACKS	FF	FR
1999 Detroit	2/ 0	0	0	0	2	0.0	0	0
2000 Jacksonville	3/ 0	4	2	2	0	1.0	1	0
2001 Jacksonville	16/4	41	22	19	0	2.0	0	1
2002 Jacksonville	16/ 4	45	28	17	0	4.0	1	0
2003 Jacksonville	16/ 1	37	24	13	0	0.0	0	1
2004 Jacksonville	2/ 2	7	5	2	0	0.0	0	0
2005 Jacksonville	15/14	56	43	13	0	7.5	1	1
NFL totals: 7 years	70/25	190	124	66	2	14.5	3	3
Jaguars totals: 6 yrs	68/25	190	124	66	0	14.5	3	3

ADDITIONAL STATISTICS: 1 interception for 2 yards on 12/7/03 vs. Houston; 1 kickoff return for 12 yards in 2002

POSTSEASON

TACKLES 2005 Jacksonville

GP/GS TKL SOLO1/ 1 2 1

ASST ST SACKS 0 0.0

S FF I



COLLEGE: BIRTHDATE:

BIRTHPLACE: HOW ACQUIRED:

NFL EXPERIENCE:

180 LOUISIANA-LAFAYETTE

DECEMBER 10. 1980

NEW ORLEANS, LOUISIANA FIRST-YEAR FREE AGENT 2005

1ST YEAR



FRED STAMPS WIDE RECEIVER

GAMES PLAYED/STARTED: 2004 (ps), 2005 (ps)

NFL TOTALS: 0 games, 0 starts

TRANSACTIONS: Originally signed as an undrafted free agent by San Francisco on 5/3/04 ... Waived by San Francisco on 6/9/04 ... Claimed off waivers by Jacksonville on 6/21/04 ... Waived by Jacksonville on 8/30/04 ... Signed by Baltimore to practice squad on 11/3/04 ... Waived by Baltimore on 10/3/05 ... Signed to practice squad on 11/16/05.

PRO: Wide receiver who has spent time on the practice squad at Baltimore and Jacksonville ...

2005: Spent training camp with the Baltimore Ravens ... Spent time on Baltimore practice squad before being waived on October 3 ... Finished the season on the Jacksonville practice squad ...

2004: Spent training camp with Jacksonville ... Was originally signed as an undrafted free agent by San Francisco on May 3 ...

COLLEGE: Named first-team All-Sun Belt Conference as junior and senior ... Saw action in 44 career games with 35 starts ... Had career totals of 180 receptions for 2,789 yards and 19 touchdowns ... Started all 12 games as senior in 2003 and collected 62 receptions for 973 yards and seven touchdowns ... Recorded at least one reception in 44 consecutive games, the fourth-best total in the nation as a senior, and the longest in school history ... Started 12 games as a junior and tallied 54 receptions for 1,002 yards and eight touchdowns ... Started 11 games as a sophomore and totaled 43 receptions for 663 yards and four touchdowns ...

CAT FACT

> Fred finished his collegiate career at Louisiana-Lafavette with 2,789 receiving yards and 19 touchdowns

Saw action in four games as a freshman and caught 21 passes for 151 yards ... Majored in general studies.

PERSONAL: Single ... Resides in New Orleans, La. ... Attended Carver High (New Orleans) ... Was two-time All-State, All-District and All-Metro selection ... Had 71 receptions for 1,600 yards and 26 touchdowns as a senior ... Full name: Frederick Paul Stamps.

STARKS NAMED MORGAN STANLEY COMMUNITY LEADER

In 2005, rookie cornerback Scott Starks was presented the Morgan Stanley Community Leader Award for his charitable work and received \$3,000 for his charities.

Since 2001, the Jaguars have partnered with Morgan Stanley, one of the country's largest investment banking and brokerage firms, to sponsor the Community Leader Award. This honor is designed to recognize those Jaguars players making an impact in the Jacksonville community. The award is presented monthly during the regular season - four recipients receive a \$500 donation for their desig-



nated charity and are in the running for the year-end award, which is presented in December.

5-9 HEIGHT: WEIGHT: 178

COLLEGE: WISCONSIN BIRTHDATE:

JUNE 27, 1983 BIRTHPLACE: ST. LOUIS, MISSOURI

3RD ROUND OF 2005 DRAFT **HOW ACQUIRED:**

NFL EXPERIENCE: 2ND YEAR

SCOTT STARKS CORNERBACK

GAMES PLAYED/STARTED: 2005 (16/0, 1/0)

NFL TOTALS: 16 games, 0 starts

POSTSEASON TOTALS: 1 game, 0 starts

TRANSACTIONS: Originally drafted in the third round (87th overall) in the 2005 draft.

PRO: Second-year player who provides depth at cornerback ... Saw extensive action as a rookie on special teams ... Ranked third with 10 special teams tackles ... Fifth-highest drafted cornerback by the Jaguars behind Fernando Bryant, Rashean Mathis, Cordell Taylor and Aaron Beasley ...

2005: Played in all 16 games, mainly on special teams ... Ranked third on the team with 10 special teams tackles ... Finished with four tackles (3 solo) and three passes defensed ... Saw action in the nickel defense in season-opener against Seattle on Sept. 11 ... Replaced starting RCB Kenny Wright for one play on Sept. 18 at Indianapolis and made first career tackle ... Led team with three special teams tackles and also saw action at CB against Baltimore on Nov. 13 ... Had three special teams tackles on Nov. 20 at Tennessee ... Saw limited action at CB on Nov. 27 at Arizona and Dec. 4 at Cleveland ... Received extensive action, 54 plays, on Jan. 2 vs. Tennessee in seasonfinale and finished with career-high three solo tackles and three passes defensed ... Played on special teams at New England on Jan. 7 in AFC Wild Card Game.

COLLEGE: Feisty and tenacious cornerback who started 48 of 51 games during career ... Ranks third in career passes defended at Wisconsin with 52 ... Had six career interceptions ... Standout special teams contributor ... Started 12 games as a senior ... Member of the nation's No. 1 scoring defense and No. 3 total defense through

CAT FACT

 Scott joined Alvin Pearman, Matt Jones and Gerald Sensabaugh as only Jaguars rookies to play all 16 games

nine games ... Led the team with 10 passes defended ... Started 12 of 13 games as a junior ... Second in Big Ten with team-high 19 pass breakups (tied for fourth-highest season total in school history) ... Also a member of track squad's 2004 outdoor Big Ten champion 4x100 relay team ... Majored in family and consumer journalism.

PERSONAL: Married (Teresa) ... Lives in St. Louis, Mo. ... Attended Hazelwood East (St. Louis) High and was an All-American as a senior ... Recorded 39 tackles and four interceptions as a senior ... Rushed for 1,191 vards and scored 24TDs in 2000 ... Finished with 4,633 career all-purpose yards (including 2,521 yards rushing) with 49 touchdowns ... Regular visitor of Clara White Mission and Childrens Home Society ... Full name: Scott Doyle Starks.

SCOTT STARKS' NFL STATISTICS

REGULAR SEASON **TACKLES** GP/GS TKL SOLO ASST ST SACKS FR 2005 Jacksonville 16/ 0 3 10 0.0 0 0 **POSTSEASON TACKLES GP/GS TKL** SOLO **ASST** SACKS 0 0.0 0 0

2005 Jacksonville 1/ 0 0 HEIGHT: WEIGHT:

6-6 306

COLLEGE:

GEORGIA JUNE 25, 1978

BIRTHPLACE:

THOMASVILLE, GEORGIA

HOW ACQUIRED:

1ST ROUND OF 2001 DRAFT

NFL EXPERIENCE: 6TH YEAR

99 MARCUS STROUD DEFENSIVE TACKLE



GAMES PLAYED/STARTED: 2001 (16/0), 2002 (16/16), 2003 (16/16), 2004 (16/16), 2005 (16/16, 1/1)

NFL TOTALS: 80 games, 64 starts

POSTSEASON TOTALS: 1 game, 1 start

TRANSACTIONS: Originally drafted in the first round (13th overall) of the 2001 draft.

PRO: Named as a starter in Pro Bowl for three consecutive seasons, joining OT Tony Boselli (1997-2000) as the only Jaguars to start in three consecutive Pro Bowls ... Only Jaguars defensive player to be selected to multiple Pro Bowls ... Enters 2006 with streak of 64 consecutive starts after earning starting assignment in his second season ... Has played in all 80 games in first five seasons ... Massive defensive tackle can clog middle and leave other defenders free to make tackles ... Teams with John Henderson to give Jaguars possibly NFL's biggest and best DT tandem ... Jaguars ranked tied for first with only 23 rushing touchdowns allowed from 2003-05 and led the NFL in 2005 with only four rushing touchdowns allowed ... Defense ranked tied for third with only 107 rushing plays allowed of 10-plus yards from 2003-05 ... Has recorded four multi-sack games ... Assumed starting role in 2002 and developed into one of team's defensive leaders ... Jaguars first round draft choice in 2001 started all 16 games in second NFL season and contributed 6.5 sacks ... Anchor of the Jaguars defense that finished 2003 as the league's secondranked run defense ... Defense ranked No. 1 in the NFL with a 3.2-yards per carry average in 2003 ... Ranks sixth in team history with 16.5 career sacks ... Has totaled 9.5 sacks at Alltel Stadium and 7.0 sacks on the road ... On special teams, is always a threat to block place kicks ... As a rookie, notched Jaguars' first blocked field goal in four years, and blocked his second one in 2002 ... Puts

relentless pressure on opposing quarterbacks with 53 career quarterback pressures ... Has five-year career totals of 388 tackles (251 solo), 16.5 sacks, seven

CAT FACTS

- Marcus capped off 2005 season with third consecutive trip to Pro Bowl in Honolulu. He is only the second Jaguar to start three consecutive joining Tony Boselli.
- > Along with Maurice Williams and Scott Starks, Marcus was honored by the Clara White Mission for their charitable works at the "Miracle on Ashley Street" in June of 2005

forced fumbles, two fumble recoveries, 23 tackles for loss, 28 passes defensed and 124 quarterback pressures ... Thirteenth selection in 2001 is secondhighest defensive lineman ever by Jaguars and the second of three to be chosen in the first round (joining Renaldo Wynn, 21st overall in 1997, and John Henderson, ninth in 2002) ... Played in every game in 2001, one of only four Jaguars rookies to do so ...

2005: Started every game for the fourth consecutive season and extended streak of 80 consecutive games played and 64 straight starts since being drafted in 2001 ... Named Pro Bowl starter for third consecutive season, joining OT Tony Boselli (1997-2000) as the only Jaguars to start

VETERANS

STROU

164

three consecutive Pro Bowls ... Tallied 66 tackles (42 solo) with one sack, one forced fumble and five passes defensed ... Ranked second on the team with 35 quarterback pressures and four tackles for loss ... Had four tackles, one quarterback pressure and one tackle for loss in seasonopener against Seattle on Sept. 11 ... Set season-high of seven tackles Indianapolis on Sept. 18 along with four quarterback pressures and one pass defensed ... Recorded five solo tackles and one quarterback pressure against Denver on Oct. 2 ... Notched only sack of the season against Cincinnati on Oct. 9 ... Had four tackles and two quarterback pressures at St. Louis on Oct. 30 ... Against Baltimore on Nov. 13, recorded three tackles and tied season-high with five quarterback pressures ... Tallied three tackles, one tackle for loss and two quarterback pressures at Arizona on Nov. 27 ... Had best game of the year on Dec. 4 at Cleveland with a season-high seven tackles (six solo), two tackles for loss, one forced fumble and three quarterback hits ... Collected six tackles and tied seasonhigh with five quarterback pressures against Indianapolis on Dec. 11 ... Made five tackles and two quarterback pressures at Houston on Dec. 24 ... Started at LT in AFC Wild Card Game at New England on Jan. 7 and recorded four tackles, two quarterback pressures and one pass defensed ... Was first career postseason game ...

2004: Became the first Jaguar since Tony Boselli (1999-2000) to start back-to-back Pro Bowls ... Started every game for the third consecutive season and extended streak of 64 consecutive games played and 48 straight starts since being drafted

in 2001 ... Recorded 80 tackles (63 solo) with 4.5 sacks, two forced fumbles and one fumble recovery ... Ranked second on the team with 32 quarterback pressures, three tackles for a loss and seven deflected passes ... Began season with four tackles, two passes defensed and three guarterback pressures at Buffalo on Sept. 12 ... Set season-high of nine tackles against Denver on Sept. 19 ... Recorded first sack of the season with eight tackles on Sept. 26 at Tennessee ... Sacked Trent Green twice in a win against Kansas City on Oct. 17 along with eight solo tackles and a forced fumble ... Against Tennessee on Nov. 21, recorded five tackles, one sack, one forced fumble and two quarterback pressures ... Recovered first fumble of season and second of career at Minnesota on Nov. 28 along with three tackles ... Had five quarterback pressures at Green Bay on Dec. 19 with four tackles and a pass defensed ... Recorded eight tackles and split a sack of David Carr with Bobby McCray against Houston on Dec. 26 ...

2003: Reached pinnacle of three-year career after being voted AFC's starting defensive tackle in the 2003 Pro Bowl ... Started every game for the second consecutive season and extended streak of 48 consecutive games played ... Recorded 101 tackles (82 solo) with 4.5 sacks and one forced fumble ... Added a team-high 48 quarterback pressures, 12 tackles for a loss and five deflected passes ... Anchor of Jaguars defense that finished season as the league's second-ranked run defense, allowing only 87.9 yards per game. Defense ranked No. 1 in the NFL with a 3.2-yards per carry average, and allowed one only running back all season to rush for over 100 yards (Carolina's

	PRO BOWL JAGUARS
YEAR	PLAYERS
1995	None
1996	QB Mark Brunell, OT Tony Boselli, WR Keenan McCardell
1997	QB Mark Brunell, OT Tony Boselli, WR Jimmy Smith, K Mike Hollis,
	P Bryan Barker
1998	OT Tony Boselli, WR Jimmy Smith
1999	QB Mark Brunell, OT Tony Boselli, OT Leon Searcy, WR Jimmy Smith,
	DE Tony Brackens, LB Kevin Hardy, FS Carnell Lake
2000	OT Tony Boselli, WR Jimmy Smith
2001	WR Jimmy Smith, DT Gary Walker
2002	P Chris Hanson
2003	DT Marcus Stroud
2004	DT Marcus Stroud, DT John Henderson
2005	DT Marcus Stroud



Stephen Davis rushed for 111 yards in Week One) ... On Sept. 21 at Indianapolis had nine tackles including one tackle for a loss and two pressures of Peyton Manning ... In 20th career start at Houston on Sept. 28 tallied season-high 11 tackles, a half sack of David Carr, three tackles for a loss and two pressures ... Against San Diego on Oct. 5 had six pressures of Drew Brees and one sack along with six tackles ... Sacked Chad Pennington and had a team-high four pressures on Nov. 23 at the New York Jets ... Had best game of the year on ESPN Sunday Night Football vs. Tampa Bay on Nov. 30, recording two sacks of Brad Johnson and a forced fumble. It marked his third career multi-sack game ... On Dec. 14 at New England started 30th consecutive game ... Finished the season on Dec. 28 at Atlanta with six tackles and as the defense did not allow a back to rush for over 100 yards for the 15th consecutive week ...

2002: One of six players to start every game on defense, doing so for first time in career ... Tied for seventh on team with 79 tackles (40 solo), seven passes batted down, three tackles for loss, three QB pressures, three forced fumbles and one fumble recovery ... Tied for team lead with 6.5 sacks, which also tied for 19th in AFC ... Made first NFL start in Sept. 8 season opener vs. Indianapolis, making six tackles and one forced fumble. Also deflected 33-yard field goal attempt by Mike Vanderjagt ... Made first sack of NFL career in Game 3, Sept. 29 vs. N.Y. Jets (of Vinny Testaverde), adding four solo tackles ... Had season-high of eight tackles on Oct. 13 at Tennessee and Nov. 17 at Houston ... On Oct. 20 at Baltimore, saw action on every play for first time ever, making five tackles and

one forced fumble that was recovered by T.J. Slaughter, leading to team's only touchdown ... Week later vs. Houston, made seven tackles and one fumble recovery that led to a field goal ... Registered two sacks in Sunday night game at N.Y. Giants (of Kerry Collins), adding three solo tackles and three passes defensed. Marked first multi-sack game of career ... Got another sack Nov. 10 vs. Washington, downing Shane Matthews and received a defense game ball ... Notched two more sacks Nov. 17 at Houston, taking down David Carr twice and making eight total tackles. Gave him five sacks in three games. Received a defense game ball ... Upped sack total to 6.5 on Dec. 15 at Cincinnati, sharing a sack of Jon Kitna ...

2001: Played in all 16 games but did not start, as veterans Gary Walker and Seth Payne opened every game ... Ranked 10th on team with 62 tackles (24 solo), the highest total of any Jaguar who did not start a game ... Added 11 QB pressure (fourth on team) and three passes defensed ... Also blocked a field goal attempt ... In second half of season, played on 58 percent of defensive plays, rotating at defensive tackle with Walker (70 percent) and Payne (64 percent) ... Made most of his 62 tackles, including 17 in the final two games ... Saw his first NFL action in Sept. 9 season opener vs. Pittsburgh, making three tackles ... In second NFL game on Sept. 23 vs. Tennessee, led team's defensive linemen with seven tackles and batted down pass from Neil O'Donnell on key play in final series ... In his first game ever on "Monday Night Football," Dec. 3 vs. Green Bay, blocked a field goal attempt by Ryan Longwell for first of his career and Jaguars' first since Clyde Simmons

HARD TO GET ON THE BOARD VS. THE JAGUARS

In 2005, the Jaguars defense allowed only 241 points in 16 games (15.1 avg.), which ranked tied for third in the NFL. The club only allowed four rushing touchdowns, the fewest in the NFL. Here are the top teams in the NFL in 2005:

2005 OFFENSIVE POINTS ALLOWED

RK	TEAM	RUSH TD	PASS TD	FG	TOTAL
1.	Chicago Bears	9	10	21	195
2.	Carolina Panthers	9	15	23	238
3.	Jacksonville Jaguars	4	22	20	241
	Indianapolis Colts	9	17	19	241
5.	Pittsburgh Steelers	10	15	24	245



on 9/22/97 vs. Pittsburgh ... Led defensive linemen in tackles in last two games ... Selected in the first round, the 13th choice overall ... Fourth defensive tackle drafted, following Gerard Warren, college teammate Richard Seymour and Damione Lewis.

COLLEGE: Joined Richard Seymour (No. 1 pick of New England in 2001) in giving school the premier defensive tackle tandem in college football in 1999 and 2000 ... Played in 43 games, with 29 starts at left defensive tackle ... Made 142 tackles (77 solo) with 6.5 sacks and 19 tackles for loss ... Despite seeing constant double coverage, registered 55 QB pressures during career and made 17 pass deflections ... Played in four bowl games: 2000 Oahu, 1999 Outback, 1998 Peach and 1997 Outback ... All-Southeastern Conference second-team pick by league's coaches and Associated Press as a senior in 2000 ... Started all year at left defensive tackle, recording 57 tackles with 1.5 sacks and six tackles for loss ... Led team with 24 QB pressures and recovered a fumble ... Ranked second on team with eight pass deflections ... Played in 10 games as a junior at left defensive tackle, starting nine and missing one with an injury ... Finished with 37 tackles, two sacks and seven tackles for loss ... Deflected four passes and forced a fumble, and had nine QB pressures ... Played in every game as a sophomore, starting nine times at left defensive end, making 22 tackles with one sack and three tackles for loss ... Forced two fumbles, deflected three passes and posted 12 QB pressures ... Played in every game as a reserve defensive tackle as a freshman in 1997 ... Redshirted as a true

freshman in 1996 ... Graduated in 2000 with a degree in sports studies.

PERSONAL: Single ... Lives in Atlanta and Jacksonville ... Attended Brooks County High in Quitman, Ga. ... Named Class A first-team All-State by Atlanta Journal-Constitution and Georgia Sports Writers Association, adding Atlanta Journal-Constitution Super Southern 100 and Top 50 in Georgia, USA Today All-USA honorable mention selection and Sweet 16 honors by the Macon (Ga.) Telegraph as a senior defensive lineman ... Selected to play in the Georgia-Florida All-Star Game ... Recorded 76 tackles, eight sacks and two fumble recoveries as a senior ... Also started at tight end and had 25 receptions for 307 yards and a touchdown ... Also played basketball ... Member of the National Honor Society ... 2004 Jaguars spokesman for Prostate Awareness Week ... Visits children at local hospitals and reads to children at local elementary schools ... During Pro Bowl week in Hawaii, participated in an NFL football clinic for Special Olympics Hawaii ... Hosted Marcus Stroud All-Star Football Camp in 2002 at his high school ... Paid for his mother, Thelma McDonald, to attend nursing school ... Supports Jaguars youth football programs and participates in charity golf tournaments ... Attends numerous team community initiatives year-round, including the Gift of Life blood drive ... Sponsored three needy families during the 2005 holiday season ... Hosted first annual Marcus Stroud Celebrity Golf Tournament ... Donated turkeys to families during Thanksgiving ... Full name: Marcus Lavar Stroud.

MARCUS STROUD'S NFL STATISTICS

		REGU	LAR SE	ASON					
TACKLES	GP/GS	TKL	SOLO	ASST	ST	SACKS	FF	FR	
2001 Jacksonville	16/ 0	62	24	38	0	0.0	0	0	
2002 Jacksonville	16/16	79	40	39	0	#6.5	3	1	
2003 Jacksonville	16/16	101	82	19	0	4.5	1	0	
2004 Jacksonville	16/16	80	63	17	0	4.5	2	1	
2005 Jacksonville	16/16	66	42	24	0	1.0	1	0	
NFL totals: 5 years	80/64	388	251	137	0	16.5	7	2	_

ADDITIONAL STATISTICS: 1 blocked field goal attempt on 12/31/01 vs. Green Bay and 9/8/02 vs. Indianapolis.

Shared team lead

		PO	STSEAS	SON					
TACKLES	GP/GS	TKL	SOLO	ASST	ST	SACKS	FF	FR	-
2005 Jacksonville	1/ 1	4	3	1	0	0.0	0	0	
				-		m		2	



FRED TAYLOR RUNNING BACK

GAMES PLAYED/STARTED: 1998 (15/12, 2/2), 1999 (10/9, 2/2), 2000 (13/13), 2001 (2/2), 2002 (16/16), 2003 (16/16), 2004 (14/14), 2005 (11/11, 1/1)

NFL TOTALS: 97 games, 93 starts

POSTSEASON TOTALS: 5 games, 5 starts

TRANSACTIONS: Originally drafted in the first round (ninth overall) of the 1998 draft.

PRO: Star running back who has led the Jaguars in rushing in six of his eight seasons ... One of only three players (TE Kyle Brady, S Donovin Darius) who remains on the Jaguars roster from 1999 ... Enters the 2006 season with the sixth-most rushing yards (8,367) by an active running back ... In eight seasons, has career totals of 1,831 carries for 8,367 yards (4.6-yard average) and 51 rushing touchdowns ... Has grabbed 238 receptions for 1,963 yards (8.2-yard average) and sevenTDs ... Only 1,000 yard rusher in Jaguars history (1998, 2000, 2002, 2003 and 2004) ... Developed into one of the NFL's top backs in his rookie season of 1998, and by 2000 was already breaking records held by O.J. Simpson and approaching others held by Barry Sanders ... Jaguars' career, singleseason and single-game rushing leader returned to form in 2002 after missing final 14 games of 2001 with groin injury ... Rushed for three-consecutive 1,000-yard seasons in 2002, 2003 and 2004 ... Rushed for a team-record 1,572 yards in 2003, ranking fourth in the AFC and sixth in the NFL ... Because of injuries, had missed 24 full games and parts of nine others in first four NFL seasons until starting 46 consecutive games in 2002, 2003 and 2004. Missed final two games of 2004 with a knee injury ... Big-play performer who set 29 team records in 1998, set an NFL postseason record in '99 (longest run) and shattered most Jaguars rushing records by 2000 ... Now holds 34 Jaguars records ... Owns the top seasonal marks in team history for rushing yards (1,572, 2003), rushing attempts (345, 2003), high-

est rushing average (4.8, 2000) and most 100-plus rushing games (9, 2000) ... Has 18 of the top 19 rushing performances in Jaguars history (234, 194, 183, 181, 165, 165, 163, 152, 151, 147, 145, 144, 142, 137, 136, 132 and 128 yards (three times) ... Has seven of the eight-longest runs in Jaguars' history (77t, 71, 71t, 70t, 63t, 62 and 52t vards), as well as the longest run in NFL postseason history (90 yards) ...

CAT FACTS

- > Jaguars' career, single-season and single-game rushing leader
- > Has 18 of the top 19 rushing performances in Jaguars history
- > Has seven of the eight-longest runs and two of the five-longest pass receptions in Jaguars' history, and the longest postseason run in NFL history
- Has scored 58 touchdowns, second in team history behind Jimmy Smith (69)
- > Rushed for 100 yards in nine straight games in 2000, tied for the thirdlongest streak in NFL history
- Only 1,000-yard rusher in Jaguars history (1998, 2000, 2002, 2003 and 2004), has 38 100-yard games in 93 career starts

Holds the single-game club record for rushing yards (234, 11/19/00 at Pittsburgh, 30 att.), rushing attempts (37, 9/25/05 at NYJ, 98 yards), rushing average (8.5, 10/31/99 at Cincinnati, 15-128) and longest run from scrimmage (77t, 10/12/98 vs.

168

Miami) ... Also has two of the five-longest pass receptions in Jaguars' history (78t and 72 yards) ... Was chosen with ninth overall pick in 1998 draft ... Highest drafted running back and second-highest-drafted skill-position player ever by Jaguars ... Has 58 career touchdowns, second in team history and 11 behind leader Jimmy Smith (69) ... Has recorded 38 100-yard rushing games in the regular season (Jaguars 24-14 in those games) and three in the playoffs (2-1) ... Has rushed for 100-plus yards in 13 games in three seasons under Jack Del Rio and the Jaguars are 8-5 in those games ... Jaguars have a 8-4 record when Taylor touches the ball 30 times and a 3-0 mark with 35 touches ... Has recorded runs of 10 yards or more in 85 of 97 games and runs of 15 yards or more in 62 of 97 games ... Has at least one 50-plus yards run in six of eight seasons ... Has scored two or more total TDs in 11 games and two or more rushing touchdowns in eight games (Jaguars are 8-0 in those games) ... Eight of his 51 career rushing touchdowns are from 40-plus yards ... Rushed for 100 yards in nine consecutive games in 2000, tied with Walter Payton for the third-longest streak in NFL history behind Barry Sanders (14) and Marcus Allen (11) ... Scored touchdowns in 12 games as a rookie, six in '99 and eight in 2000 before being shut out of the end zone in 2001 ... Scored 37 touchdowns from 1998-2000, tied for the thirdmost in the league in that time (Marshall Faulk 48, Randy Moss 44 and Emmitt Smith also 37) ... Rushed for a then-team record 1,399 yards in 2000, despite missing three full games ... Had the then 12th-best rushing performance in NFL history on Nov. 12, 2000 at Pittsburgh, when he gained 234 yards, a Three Rivers Stadium record ... In 1999, played with a strained hamstring most of the season (missed six games entirely) but exploded in the playoffs with two 100-yard games, including an NFL postseason-record 90-yard TD run ... In 1998, scored a team-record 17 touchdowns (second in the NFL), tied for third-most by a rookie in NFL history. The record is 22 held by Gale Sayers (1965), followed by Eric Dickerson with 20 (1983). Randy Moss also had 17 in '98 ... Scored 14 rushing touchdowns in 1998, tied for the third-most by a rookie in NFL history. The record is 18 by Eric Dickerson (1983), followed by Ickey Woods with 15 (1988). Gale Sayers (1965), Barry Sanders (1989) and Curtis Martin (1995) also had 14 ... Led all NFL rookies with 1,223 rushing yards and 1,644 total yards, and had six 100-yard rushing games, the most by an NFL rookie since 1995 (Curtis Martin, 9) ... Set team record with 37 rushes at New York Jets on Sept 25, 2005 ... Has 517 rushing yards and three touchdowns in five postseason games ... Has scored touchdowns against 21 of 32 NFL teams and has 100-yard rushing game against 20 different teams ... Has more 100-yard rushing games on the road (20 in 48 games) than at Alltel Stadium (18 in 49 games) ... Second Jaguar to have back-toback 100-yard rushing games in the postseason, joining Natrone Means (1996) ... Ranks second in team history with 10,330 yards from scrimmage and fifth with 93 starts ... First-round draft choice selected with the ninth overall pick in 1998 on a choice obtained from Buffalo in the Rob Johnson trade ... Second running back chosen behind Curtis Enis ...

2005: Started and played in 11 games and was inactive for five games with injuries ... Led team with 787 yards on 194 carries ... Rushed for over 100 yards in three games and the team was 2-1 in those games ... Ranked tied for third with three rushing touchdowns ... Grabbed 13 passes for 83 yards ... Surpassed 8,000 career rushing yards mark, becoming only the seventh active player to do so ... Returned to starting lineup on Sept. 11 in season-opener against Seattle after missing final two games of 2004. Finished with 20 carries for 76 yards and two receptions for 14 yards against the Seahawks, his 51st career game with at least 20 carries ... At Indianapolis on Sept. 18, recorded 16 carries for 81 yards (5.1 avg.), including 66 yards on 11 carries in the first half ... Set team record on Sept. 25 at New York Jets with 37 carries for 98 vards and one touchdown, breaking his previous high of 34 rushes on Dec. 21, 2003 vs. New Orleans. Was also most rushes by a NFL player in 2005 ... Registered first 100-yard rushing game of the season on Oct. 9 against Cincinnati with 24 carries for 132 yards. Marked fourth career 100-yard rushing game against Cincinnati in seven career games ... Was inactive at Pittsburgh on Oct. 16 with ankle injury ... Recorded his second consecutive 100-yard rushing game with season-high 165 yards on 22 carries with one touchdown at St. Louis on Oct. 30, the fifth-highest rushing total in team history. Broke free for a 71-yard TD run in the first quarter, tied for the second-longest rush in team history, and one of his five runs of 10plus yards in the game ... Finished with 12 carries for 48 yards against Houston on Nov. 6 and missed second half with right ankle injury ... Inactive against Baltimore on Nov. 13 with ankle injury ... Saw limited action at Tennessee on Nov. 20 with a thigh



bruise and finished with six carries for minus-eight yards ... Inactive at Arizona on Nov. 27 and at Cleveland on Dec. 4 ... Had 19 yards on 10 carries against Indianapolis on Dec. 11 ... Rushed for team-high 61 yards on 17 carries along with two receptions for 13 yards against San Francisco on Dec. 18 ... Collected third 100-yard rushing game of the season on Dec. 24 at Houston with 101 vards on 22 carries with one touchdown. Had one reception for 11 yards ... Was inactive (coaches decision) for season-finale on Jan. 2 against Tennessee ... Started at New England on Jan. 7 in AFC Wild Card Game and rushed eight times for 24 yards. Added three receptions for 13 yards ...

2004: Started and played in 14 games ... Ended a streak of 46 consecutive starts after injuring his left knee in Week 15. 46 game streak was the third-longest active streak in the NFL for running backs ... Rushed for team-high 1,224 yards on 260 carries ... Ranked seventh in the AFC and 10th in the NFL in yards rushing and sixth in the AFC and ninth in the NFL in total yards from scrimmage with 1,569 yards (1,224 rushing, 345 yards receiving) ... Caught 36 passes for 345 yards and one touchdown ... Went over 7,500 yards rushing and finished season 552 yards shy of 10,000 all-purpose yards for career ... Rushed for over 100 yards in five games and team was 3-2 in those games ... For the fifth time in seven seasons went over 1,000 yards (1998, 2000, 2002, 2003 and 2004) ... With 7,580 yards rushing moved into 38th place all-time ... Scored game-winning touchdown with nine seconds remaining for first win ever at the Coliseum at Tennessee on Sept. 26 and rushed for 81 yards ... Moved into fourth-place in team history with 193 receptions in game against Indianapolis on Oct. 3 ... Caught 200th career reception at San Diego on Oct. 10 with seasonhigh seven catches for 44 yards ... Had second-longest reception of 64 yards for a touchdown against Kansas City on Oct. 17 ... Recorded first 100-yard game of the season in his 75th career start at Indianapolis with 20 rushes for 107 yards ... Rushed for three consecutive 100-yard games against Detroit (23 rushes for 144 yards), Tennessee (21 rushes for 103 yards) and at Minnesota with secondmost yards on the season with 147 yards on 22 carries ... Surpassed 1,000 yards on the season against Chicago with 21 rushes for 79 yards ... Had top game of the season at Green Bay on Dec. 19 with season-high 165 yards (fifth-most in career and team history) on 22 carries. Left in the second half with a knee injury. Ended streak of 46 consecutive games started the next week vs. Houston ...

2003: Started and played in all 16 games for the second consecutive season ... Rushed for 1,572 yards on 345 carries, both team-records ... Ranked fourth in the AFC and sixth in the NFL in yards rushing and fourth in the AFC and sixth in the NFL in total yards from scrimmage with 1,942 yards (1,572 rushing, 370 yards receiving) ... Caught second-most receptions in career with 48 for 370 yards and one touchdown ... Went over 6,000 yards rushing ... Rushed for over 100 yards in seven games and in six of the final eight games of the season ... For the fourth time in six seasons went over 1,000 yards (1998, 2000, 2002 and 2003) ... Began season at Carolina on Sept. 7 with team-high 122 yards from scrimmage (71 rushing and 51 yards receiving) ... At Indianapolis on Sept. 21 rushed for 24th career 100-yard game with 126 yards on 17 carries. The 7.4 yard average was the fourth-highest in team history. Surpassed 5,000 yards rushing in the third quarter ... In 60th career game on Sept. 28 in Houston scored first

TAYLOR HAD NINE CONSECUTIVE 100-YARD GAMES

In 2000, Jaguars running back Fred Taylor rushed for more than 100 yards in nine consecutive games, a streak that tied for the third longest in NFL history.

	PLAYER	YEAR	CONSECUTIVE 100-YARD GAMES
	Barry Sanders	1997	14
	Marcus Allen	1985-86	11
	Fred Taylor	2000	9
120	Walter Payton	1985	9
250	O.J. Simpson	1972-73	7
200	Earl Campbell	1979	7
	Terrell Davis	1998	7



rushing touchdown of season ... On Oct. 5 vs. San Diego rushed for 87 yards and one score and had 77 yards receiving including a 60-yard touchdown reception from Byron Leftwich, marking the first twotouchdown game since Dec. 10, 2000 vs. Arizona ... On Nov. 2 at Baltimore made 60th career start led team in total yards with 108 yards At home vs. ... Indianapolis on Nov. 9 rushed for sixthmost yards in team history with 152 and scored two rushing touchdowns ... Tied for second-most carries in team history with 32 at New York Jets on Nov. 23 and finished with 119 yards ... Surpassed 1,000 yards rushing for the fourth time vs. Tampa Bay on Nov. 30. Recorded his fourth 100-yard game with 118 yards on 29 carries. His 61 carries over those two weeks marked the most in any two week span in team history ... On Dec. 7 vs. Houston, rushed for the fourth-highest total in team history with 163 yards rushing and one touchdown. Had a 62 yard run that was the team's fifth longest. ... At New England on Dec. 14 surpassed 6,000 yards rushing and became the 64th NFL player to do so ... Had career game in home finale vs. New Orleans on Dec. 21. Rushed for career-best 34 carries and 194 yards, good for second-highest rushing total in team history. The 225 combined yards marked the fourth highest total in team history ... In season finale at Atlanta on Dec. 28 rushed for 30th career 100-yard game in 68 starts and seventh of the season. Totaled 121 yards on 22 carries ...

2002: Started and played in all 16 games for first time in career ... Finished season with team-leading 1,314 yards rushing,

the third-highest total in team history ... Also totaled 1,722 total yards from scrimmage, setting a then team single-season record ... Rushed 287 times for 4.6-yard average and eight touchdowns ... Set career high with 49 receptions (second on team) for 408 yards (8.3 average, 72 long) ... Ranked seventh in AFC in rushing, ninth in AFC in yards from scrimmage and 16th with 52 points (eight TDs, two twopoint conversions) ... One of six players on offense to start every game ... Led team in rushing in 14 games and in receiving in three games ... His 4.6-yard average per carry ranked fifth among AFC backs ... His 287 carries was only five shy of his 2001 record of 292 carries ... In Sept. 8 season opener, led team with 24 carries for 83 yards and one touchdown and caught four passes for 35 yards. Marked first TD scored since 12/23/00 ... Led team with 114 yards rushing on 20 carries, including 63-yard TD run in fourth quarter to give team 23-9 lead on Sept. 15 at Kansas City. Marked 19th career 100-yard game and first since 12/23/00 at N.Y. Giants. Score gave him 39 career TDs, passing James Stewart for second behind Jimmy Smith on team's all-time list. Run was his longest since 10/16/00 at Tennessee ... Rushed 21 times for 142 yards and caught team-high three passes for 95 yards on Sept. 26 vs. N.Y. Jets. Scored one TD on 22-yard run. Totaled 237 yards from scrimmage for third most in team history, 142 yards rushing were fourth most in team history, 95 yards receiving were the most ever for a Jaguars running back, and 72-yard pass reception on team's first offensive play ranks as second-longest non-scoring play

TAYLOR MADE FOR THE RECORD BOOKS

On January 3, 1999, in his first career playoff game, Fred Taylor rushed for 162 yards in the Jaguars' Wild-Card victory over New England, marking the third-highest rushing performance by a rookie in NFL postseason history.

YARDS	PLAYER	GAME	DATE
204	Timmy Smith	Washington vs. Denver	Jan. 31, 1988
165	Paul Lowe	L.A. Chargers vs. Houston	Jan. 1, 1961
162	Fred Taylor	Jacksonville vs. New England	Jan. 3, 1999

In addition, Taylor's 248 yards in the two 1998 playoff games ranked fifth all-time among rookies in NFL playoff history for a single playoff season.

<u> </u>	ARDS	PLAYER	TEAM	ROOKIE SEASON
	342	Timmy Smith	Washington	1987
	313	Duane Thomas	Dallas	1970
	307	Ickey Woods	Cincinnati	1988
	264	Earl Campbell	Houston	1978
	248	Fred Taylor	Jacksonville	1998



in franchise history. Received offense game ball ... Rushed 25 times for season-high 151 yards and aTD on Oct. 20 at Baltimore, while also catching a teamhigh eight passes for 46 yards. Accounted for 197 yards from scrimmage, the fifth-highest total of his career, and his 151 yards rushing was the fourth-highest single-game total in Jaguars history. Became only second player in Ravens' last 61 games to rush for 100 yards when he got his third 100yard game of season. Also surpassed 4,000 career rushing yards in the game ... Suffered back contusion in second quarter of Nov. 3 Sunday night game at N.Y. Giants. Returned but missed most of second half. Rushed six times for nine yards, a career low in games he started. ... Returned next week at Washington and led team with 82 yards rushing on 21 carries, including 12-yard TD run. Also led team with seven receptions (most since 10/8/00 vs. Baltimore) for 27 yards ... Rushed 20 times for team-high 100 yards and caught three passes for 29 yards on Nov. 24 at Dallas ... Rushed for 80 yards on 13 carries, including 18-yard TD run on Dec. 1 vs. Pittsburgh. Surpassed 1,000 rushing yards for the season for third time in his five-year career ... Started 13th consecutive game for second time in career on Dec. 8 vs. Cleveland, rushing for 145 yards, marking his fifth 100-yard game of the season and 23rd of his career. Scored on a 44yard TD run for the 44th TD of his career. Also caught two passes for 12 yards ... Started 14th consecutive game for first time in his career on Dec. 15 at Cincinnati ... Started Dec. 22 game vs. Tennessee but missed more than half of game with sprained right ankle ... Started 16th game for first time in career in Dec. 29

season finale at Indianapolis. Rushed for

team-high 73 yards on 15 carries, includ-

ing a nine-yard TD run for team's only touchdown. ...

2001: Missed the final 14 games of the season with a groin injury ... Played in two games, rushing 30 times for 116 yards (3.9 average, 24 long) and catching two passes for 13 yards (11 long) ... Started in the Sept. 9 season opener vs. Pittsburgh and rushed 24 times for 96 yards and caught one pass for two yards. Had his streak of eight straight games with a touchdown snapped ... In season's second game vs. Tennessee (9/23), rushed six times for 20 yards and caught one pass for 11 yards. Suffered groin injury (partial detachment of adductor tendon from bone) while making a cut in the second quarter and did not return ... Inactive for season's final 14 games ...

2000: Finished season with 1,399 yards rushing (fifth in AFC and sixth in NFL) despite missing three-and-a-half games ... His 4.8-yard average per carry ranked third among AFC backs, and his 14 touchdowns tied for fifth in AFC ... Carried team-record 292 times ... Scored 14 touchdowns (12 rushing, two receiving), the second-highest total in Jaguars history ... Also had 36 receptions for 240 yards (19 long) ... Had 1,639 combined yards (rushing and receiving), five shy of his team record set in 1998 ... Had career game at Pittsburgh, with 234 yards rushing, then the 12th most in a game in NFL history and most ever in Three Rivers Stadium ... Missed season's first three games with a strained MCL suffered in second preseason game vs. N.Y. Giants, and was not 100 percent for next few games ... Saw his first 2000 action on Sept. 25 Monday night game at Indianapolis, leading the team with 57 yards on 14 carries ... Carried 17 times for game-high 54 yards on Oct. 8 vs.

TAYLOR SIXTH AMONG ACTIVE RUNNING BACKS

In Jaguars running back Fred Taylor has rushed for 8,367 yards on 1,831 carries in eight seasons. He currently ranks sixth among active running backs.

RK	. PLAYER	YEARS	ATT.	YARDS	AVG.	TDS
1.	Curtis Martin, NYJ	1995-05	3,518	14,101	4.0	90
2.	Marshall Faulk, St.L	1994-05	2,836	12,279	4.3	100
3.	Corey Dillon, NE	1997-05	2,419	10,429	4.3	67
4.	Edgerrin James, Arz.	1999-05	2,188	9,226	4.2	64
5.	Tiki Barber, NYG	1997-05	1,890	8,787	4.6	50
6.	Fred Taylor, Jax.	1998-05	1,831	8,367	4.6	51
7.	Warrick Dunn, Atl.	1997-05	1,970	8,321	4.2	39
8.	Priest Holmes, KC	1997-05	1,734	8,035	4.6	86



Baltimore, Scored his first touchdown of season. Also caught season-high seven passes for 45 yards, his most receptions in a game since 9/20/98 ... Had his first 100game of season and started what would become a nine-game streak in Oct. 16 Monday night game at Tennessee, rushing 20 times for 112 yards. Had 71-yard run that was his second longest in regular season ... On Oct. 22 vs. Washington, ran 22 times for 124 yards and caught four passes for 33 yards ... Rushed 31 times for 107 yards and caught two passes for nine yards on Oct. 29 at Dallas. Marked teamrecord third straight 100-yard game, breaking a record he had set three times previously and shared with James Stewart. His 31 carries marked second most of his career and were one shy of the team record. Received an offense game ball ... Had fourth consecutive 100-yard game on Nov. 12 vs. Seattle, when he rushed 21 times for 103 yards. Also scored on a 10-yard run for his second TD of the season, and caught five passes for 34 yards ... Had game of his career on Nov. 19 at Pittsburgh, when he set a team single-game record and had what was then the 12th-best rushing performance in NFL history with 234 yards on 30 carries. Scored career-high four touchdowns (three rushing, one receiving) for the second-most TDs ever by a Jaguar (record: 5 by James Stewart), and his 7.8-yard average ranked second on team's single-game list. Rushing yards were most ever allowed by Steelers, breaking O.J. Simpson's Three Rivers Stadium record of 227 yards, and his four TDs tied Jim Brown's high vs. the Steelers. His 234 yards fell only 44 yards short of Corey Dillon's NFL single-game rushing record. Received an offense game ball along with TE Kyle Brady and the offensive line, and was named AFC Offensive Player of the Week and Miller Lite NFL Player of the Week ... Had 24 carries for 104 yards on Nov. 26 vs. Tennessee and caught teamhigh four passes for 22 yards, including a 10-yard TD pass from Mark Brunell in the first quarter for a 10-7 lead. Marked his 15th 100-yard game in his first 30 NFL starts, and gave him six 100-yard games for the season, tying his own team record set in 1998 ... In Dec. 3 rout of Cleveland, sat out the fourth quarter but still gained 181 yards on 30 carries, scoring three TDs to earn another offense game ball. Marked his seventh consecutive 100-yard game, breaking his own team record. His 181 yards marked the third-best rushing game in team history and gave him 1,100 yards for season, surpassing the 1,000-yard mark for the second time in three years.

Surpassed James Stewart as team's career rushing leader with 3,055 yards (Stewart had 2,955 from 1995-99). Also was his third game with three rushing TDs, and 30 carries was his third most in a game ... Rushed 23 times for 137 yards on Dec. 10 vs. Arizona, scoring two TDs. Received third offense game ball in four weeks. Marked eighth consecutive 100yard game. With 1,237 yards rushing for the season, broke team's single-season record of 1,223 he set in 1998. Scored a rushing TD in fifth straight game, breaking the team record of four set five times previously (three times by Taylor, once each by James Stewart and Natrone Means) ... Had ninth consecutive 100-yard game on Dec. 17 at Cincinnati, rushing 32 times for 110 yards and one TD. Extended his team record for 100-yard games and tied for the third-longest streak in NFL history with Walter Payton behind Barry Sanders (14) and Marcus Allen (11). Had 1,010 yards in those nine games, an average of 112.2 per game. Extended his team record for 100yard games in a season with nine. His 32 carries tied his single-game mark set 12/6/98 vs. Detroit, and with 279 attempts through the game broke his season mark of 264 set in 1998. Marked his sixth straight game with a touchdown, extending another team record ... Had 100-yard game streak stopped in Dec. 23 season finale at N.Y. Giants. Started but was injured two plays into the second half (hip pointer) and did not return. Rushed 13 times for 52 yards, with a 44-yard TD run, scoring in his seventh straight game, extending his team record ...

1999: Started nine of 10 games played, missing six entirely with a hamstring injury and was limited in several others ... Finished season second on team with 732 yards on 159 carries (4.6-yard average, 52 long) and six touchdowns ... Ranked 12th in AFC in rushing, and his 4.6 average was tied for fourth ... Was healthy in the postseason, turning in two 100-yard games and finishing with 245 yards on 37 carries (6.6 average, 90t long) and one TD, as well as three receptions for 55 yards (18.3 average, 39t long) and one TD ... Had three 100-yard games during the regular season, in addition to two in the playoffs ... Gained 27 yards on five carries on Sept. 19 at Carolina before suffering a strained left hamstring in the first quarter (did not return) ... Inactive next game (Sept. 26 vs. Tennessee) ... Started Oct. 3 at Pittsburgh and ran eight times for 28 yards before aggravating his hamstring strain in the second quarter. Did not play in the second half ... Inactive next two games (Oct. 11 at



N.Y. Jets and Oct. 17 vs. Cleveland) ... Returned to the starting lineup Oct. 31 at Cincinnati and erupted for 128 yards on 15 carries (8.5 average), including 126 yards in the first half to earn the offense game ball. Scampered 35 yards on his first carry of the game and capped that drive with a one-yard TD plunge for his first score of the year. Later had a season-long 52-yard run to set up a TD. Marked the seventh 100-yard game of his career. Total of 128 yards was just one yard less than his season total entering the game ... Turned in his secondstraight 100-yard game Nov. 7 at Atlanta, rushing for 124 yards on a season-high 27 carries. Also gained 54 yards on two receptions for 178 combined yards, then the fourth-best total of his career ... Started Nov. 14 vs. Baltimore and ran seven times for 12 yards and caught one pass for three yards before aggravating his left hamstring strain late in the first quarter (did not return) ... Inactive for next three games (Nov. 21 vs. New Orleans, Nov. 28 at Baltimore and Dec. 2 vs. Pittsburgh) ... Returned to action for the first time in a month in Dec. 13 Monday night game vs. Denver as the backup and set up the game-winning field goal after scoring the go-ahead TD on a 38-yard run with 2:35 remaining. Then, after Denver tied the game, had three carries for 22 yards on the gamewinning drive to move the ball to Broncos' five-yard line, setting up the winning field goal on game's final play. Had nine carries for 74 yards, all in the second half after starter James Stewart was injured. ... Made his seventh start of the season and first in five weeks and sparked Dec. 19 win at Cleveland with a game-clinching 41-yard TD run in the fourth quarter. Ran 26 times for 136 yards and one TD as Stewart was inactive. Total of 136 rushing yards was then third best in team history and his second most ... Rushed for 85 yards and scored two TDs on 22 carries in the Jan. 2 season finale vs. Cincinnati ... Started both postseason games ... Rushed for 135 yards and one TD on 18 carries (7.5 average) and scored on his only reception in the Jan. 15 Divisional Playoff vs. Miami. Scored on NFL postseason-record 90yard run in the first quarter, then scored on a 39-yard reception after taking a short pass from Mark Brunell. Did not play in the second half after Jaguars took a 41-0 lead ... Posted his third 100-yard outing in four postseason games in the Jan. 23 AFC Championship game vs. Tennessee. Rushed for 110 yards on just

19 carries (5.8 average). Became the second Jaguar to have back-to-back 100-yard rushing games in the postseason, joining Natrone Means (1996) ...

1998: Had at the time the best season by a running back in Jaguars history, setting 29 team records ... Rushed 264 times for 1,223 yards (4.6-yard average) and 14 touchdowns and caught 44 passes for 421 yards and three TDs ... Led all NFL rookies with 1,223 rushing yards and 1,644 total yards despite having fewer than seven carries in a game five times ... Finished rookie campaign as the sixthleading rusher in AFC and 10th in NFL ... Led all rookie rushers despite starting only 12 games ... Posted then-teamrecord six 100-yard rushing games, the most by an NFL rookie since 1995 (Curtis Martin, nine) ... Was the only NFL player with TDs of more than 75 yards both running and receiving ... Scored 17 total touchdowns (tied for second in NFL) and 14 rushing TDs, team single-season records ... Tied for the second-most TDs in the NFL behind Terrell Davis (23) ... Only player in NFL with more than 1,200 yards rushing, 12 rushing TDs, a 4.5-yard average per carry, 40 or more receptions and 1,600 yards total offense ... Finished fourth in AFC with 1,644 total yards from scrimmage ... His 4.6-yard rushing average was fifth in NFL ... Finished third in voting for Rookie of the Year by Associated Press, despite having 327 more total yards, two more 100-yard games and as many touchdowns as Minnesota's Randy Moss ... Selected as second alternate running back for the Pro Bowl ... In his first three games as the main ballcarrier, had runs of 52, 49 and 77 yards, making him only the 11th player in the NFL since 1950 to have runs of 40 or more yards in three consecutive games. The other 10 players were: Lenny Moore (1956), Jim Brown (1958),Clarence Peaks (1960), Curtis McClinton (1962), Gale Sayers (1965), Franco Harris (1972), O.J. Simpson (1976), Ottis Anderson (1980), Bo Jackson (1990) and Barry Sanders (1997) ... Named NFL Offensive Rookie of the Month in both September and December, becoming the first player to win the award twice, and was the Miller Lite NFL Player of the Week for his November 15 performance vs. Tampa Bay ... Missed approximately 10 guarters of action because of injuries (did not start the first two games while playing sparingly behind James Stewart; missed the fourth quarter Oct. 12 vs. Miami with a shoulder injury; did not



play Oct. 18 at Buffalo because of a shoulder injury; missed more than a quarter on Oct. 25 at Denver with a mild concussion; and missed three quarters on Nov. 29 at Cincinnati after reaggravating his shoulder injury) ... Selected as the recipient of the Jasper Award for Florida Pro Football Player of the Year ... Started the season as the backup to James Stewart, who rushed for more than 100 yards in the first two games before being injured early in Game 3 ... Saw limited action in the Sept. 6 season opener at Chicago, running once for two yards ... Replaced the injured Stewart on Sept. 20 vs. Baltimore and responded with a then-team-record 128 vards rushing and 85 receiving for 213 combined yards to earn AFC Offensive Player of the Week honors, in addition to receiving the offense game ball. Ran 23 times for a 5.6yard average, including a 52-yard TD run on his first carry for the then-longest rushing TD in team history. Also led team with nine receptions for 85 yards (41 long) ... Made his first NFL start Week 4 at Tennessee and turned in his second straight 100-yard outing, finishing with 116 yards and one TD on 25 carries (4.6 average) to earn the offense game ball for the second straight week ... Ran for 89 yards on only 12 carries (7.4 average) and scored two TDs in Monday night game Oct. 12 vs. Miami before suffering a sprained left shoulder in the third quarter and leaving the game. On the first play from scrimmage, broke free for a 77-yard TD run that marked the longest run from scrimmage in team history. Added a two-yard TD run in the second quarter to break the team record for TDs by a rookie, eclipsing Stewart's previous mark (three) and rookie rushing TD mark (two) set in 1995 ... Inactive Oct. 18 at Buffalo ... Returned to the lineup Oct. 25 at Denver, but was sidelined early after taking a blow to the head ... Scored two TDs for the second time with a franchise-best 78-yard receiving TD and a one-yard run, earning his fourth offense game ball on Nov. 1 at Baltimore. Turned in 165 combined yards with 87 rushing on 22 carries and 78 receiving on his reception. The 78-yard catch topped the previous record 75-yard non-scoring catch by Jimmy Smith on 11/9/97 vs. Kansas City ... Posted his third 100-yard game Nov. 8 vs. Cincinnati, with 118 yards on 27 carries and his sixth rushing TD. Became the first player in Jaguars history to have three 100-yard rushing games in a season. Total of 27 carries tied for the second most in team history. Marked the sixth straight game in which he played that he scored a TD ... Broke free for a 70-yard game-winning TD run with 2:40 left to clinch a 29-24 comeback win on Nov. 15 vs. Tampa Bay, earning his fifth offense game ball. Finished with 128 rushing yards (fourth 100-yard game) to tie his own team record for rushing yardage and scored three TDs for the first time in his career (also scored on runs of six and three yards). Finished with 196 combined yards (128 rush, 68 receiving) for the then second most of his career and then third most in team history. Broke two team records: total TDs scored in a season (11, topping Stewart's 10 in 1996) and single-season rushing attempts by a rookie (142, topping Stewart's 137 in 1995). Tied two team records: rushing TDs in a season (nine, matching Natrone Means' in 1997) and consecutive games scoring a TD (four, matching Means' in 1997). Marked the seventh straight game in which he played that he scored at least one TD ... On Nov. 22 at Pittsburgh, scored a team-record 10th rushing TD of the season on a two-yard run, breaking Means' record. Also broke Mean's team mark for consecutive games scoring a rushing TD, with five. Had a breakout game Dec. 6 vs. Detroit with a then-franchise-record 183 rushing yards on a record 32 carries and scored two TDs, becoming the first 1,000yard rusher in team history with 1,005 yards. Turned in his fifth 100-yard rushing game to earn another offense game ball. Finished with 206 combined yards, including 23 on three receptions. Had a 31-yard run for his eighth play of 30-plus yards on the season. On his first carry, broke Means' team record for single-season rushing yards (823 in 1997), and later broke Jimmy Smith's record for combined yards from scrimmage in a season (1,324 in 1997). Eclipsed his own previous team record of 128 rushing yards, as well as the rushing attempt record of 29 by James Stewart. Marked his fourth game with two or more TDs ... Got his sixth 100-yard game of the season Dec. 20 at Minnesota, rushing for 105 yards on 23 carries. With 42 receptions on the season broke the team's rookie record, topping Pete Mitchell's 41 catches in 1995. Was team's leading rusher as well as leader in receptions for the third time ... Scored two TDs in the Dec. 28 season finale vs. Pittsburgh and finished his rookie season with 17 total TDs to tie for third among rookies in NFL history, both for rushing TDs and total TDs. Rushed for 71 yards on 21 carries, with a 12-yard TD run, and caught two passes for 21 yards and a nine-yard TD. His 17 TDs tied Randy Moss for second in the NFL behind Terrell Davis (23). Received his seventh offense game ball. ... Started both playoff games



... Posted the third-best game by a rookie running back in NFL postseason history on Jan. 3 vs. New England with 162 yards on a career-high 33 carries. Also scored one touchdown and earned another offense game ball. Scored on 13-yard run in the second quarter for a 12-0 lead and had 46-yard run in the first quarter, which was the second-longest run in team's postseason history. Also turned in the third 100-yard rushing game by a Jaguar in postseason (Means had two), and his 162 yards were the second most in team postseason history to Means' 175 on 12/28/96 at Buffalo. His rushing total of 162 ranks third in NFL postseason history for a rookie, trailing only 204 by Washington's Timmy Smith (1/31/88 vs. Denver) and 165 by L.A. Chargers' Paul Lowe (1/1/61 vs. Houston). With 33 carries broke Means' team postseason record of 31 on 12/28/96 at Buffalo and topped Taylor's regular-season mark of 32 carries on 12/6/98 vs. Detroit. Named NFL Offensive Player of the Week for the Wild-Card weekend, becoming the first rookie to win the award ... Limited by New York Jets defense to 86 yards on 20 carries in the Jan. 10 Divisional Playoff game ... His 248 rushing yards in two postseason games moved him to fifth in NFL history for rushing yards by a rookie in postseason behind Washington's Timmy Smith (342 in 1987), Dallas' Duane Thomas (313) in 1970), Cincinnati's Ickey Woods (307 in 1988) and Houston's Earl Campbell (264) in 1978) ... Drafted ninth overall and second running back picked after Curtis Enis ... Selected with a choice obtained from Buffalo (along with a fourth-round pick) exchange for quarterback Rob Johnson.

COLLEGE: Ranked fourth on school's alltime rushing list with 3,075 yards ... Carried 537 times for a 5.7-yard average and 31 touchdowns ... Played in three bowl games in four years ... Team was 14-0 when he rushed for 100 yards ... Third-team All-America selection by Associated Press and The Sporting News as a senior in 1997, when he was a consensus All-Southeastern Conference first-team pick and team captain ... Team's leading rusher with 1,292 yards on 214 carries (6.0-yard average) and 13 touchdowns ... Ranked second in conference and 12th in nation, averaging 117.5 yards per game ... Yardage total ranked fourth on school's single-season list, and only Emmitt Smith (14 in 1989) and Buford Long (14 in 1952) scored more rushing touchdowns in a season ... Joined Smith (1988) as the only players

in school history to begin the season with five straight 100-yard rushing performances ... Caught 24 passes (top among running backs and tied for third on team) for 238 yards (9.9 average) ... Closed out his career with 234 yards on 43 carries vs. Penn State in the Citrus Bowl, setting a school bowl-game record for rushing yardage ... As a junior in 1996, appeared in nine games with two starts ... Rushed for 629 yards and five touchdowns on 104 carries (6.0-yard average) and caught eight passes for 120 yards (15.0 average) ... Ran for two touchdowns in a victory over Florida State in the Sugar Bowl for the national championship ... Played in six games as a sophomore, rushing for 281 yards and five TDs on 48 carries (5.9 average) ... Named team's Most Outstanding Running Back as a true freshman in 1994 ... Played in every game, with two starts ... Carried 171 times for 873 yards (5.1yard average) and eight touchdowns ... Majored in sociology.

PERSONAL: Married (Andrea) with daughter Nataajah (8) and son Inari (2) ... Lives in Jacksonville and West Palm Beach, Fla. ... Parade, USA Today and Blue Chip Illustrated All-America selection at Glades Central High in his native Belle Glade, Fla. ... Also named Florida "Super Senior," as well as All-State and Class 3A Player of the Year and finished second in the voting for Florida's "Mr. Football" accolades in 1993 ... Rushed 150 times for 1,545 yards (10.3 average), scoring 20 touchdowns as a senior ... Enjoys visiting kids at Wolfson Children's Hospital ... Serves as a spokesman for the Leukemia Society of America and Lymphoma Society of America ... Supports the Jacksonville Housing Partnership, which provides a variety of services to assist low-income families with home ownership ... Serves as spokesman for the Glades Asthma Project, aimed at improving the functioning of children living with asthma in his hometown of Belle Glade, Fla. ... Appeared in posters with an asthma education message designed to promote community awareness and asthma screenings in schools, and to assist parents with home assessments. The twoyear project was funded by the Quantum Foundation of Palm Beach County and the American Lung Association of Southeast Florida ... Visited local schools to encourage healthy living ... Served as a celebrity shopper at the Shop with a Jaguars event ... Full name: Frederick Antwon Taylor.

FRED TAYLOR'S NFL STATISTICS

REGULAR SEASON											
RUSHING	GP/GS	NO	YDS	AVG	LG	TD					
1998 Jacksonville	15/12	*264	*1,223	4.6	#77t	#14					
1999 Jacksonville	10/ 9	159	732	4.6	52	6					
2000 Jacksonville	13/13	*292	*1,399	4.8	71	*12					
2001 Jacksonville	2/ 2	30	116	3.9	24	0					
2002 Jacksonville	16/16	*287	*1,314	4.6	63t	8					
2003 Jacksonville	16/16	#345	#1,572	4.6	62	*6					
2004 Jacksonville	14/14	*260	*1,224	4.7	46	2					
2005 Jacksonville	11/11	*194	*787	4.1	71t	3					
NFL totals: 8 years	97/93	#1,831	#8,367	4.6	#77t	#51					
RECEIVING	GP/GS	NO	YDS	AVG	LG	TD					
1998 Jacksonville	15/12	44	421	9.6	78t	3					
1999 Jacksonville	10/ 9	10	83	8.3	41	0					
2000 Jacksonville	13/13	36	240	6.7	19	2					
2001 Jacksonville	2/ 2	2	13	6.5	11	0					
2002 Jacksonville	16/16	49	408	8.3	72	0					
2003 Jacksonville	16/16	48	370	7.7	60t	1					
2004 Jacksonville	14/14	36	345	9.6	64t	1					
2005 Jacksonville	11/11	13	83	6.4	13	0					
NFL totals: 8 years	97/93	238	1,963	8.3	78t	7					

2-pt conversions: 2 in 2002

POSTSEASON

RUSHING	GP/GS	NO	YDS	AVG	LG	TD	
1998 Jacksonville	2/ 2	53	*248	4.7	46	1	
1999 Jacksonville	2/ 2	37	*245	6.6	@90t	1	
2005 Jacksonville	1/ 1	8	24	3.0	7	0	
NFL totals: 8 years	5/ 5	#98	#517	#5.3	@90t	2	
RECEIVING	GP/GS	NO	YDS	AVG	LG	TD	
RECEIVING 1998 Jacksonville	GP/GS 2/ 2	NO 0	YDS 0	AVG 0.0	LG 0	TD 0	
1998 Jacksonville	2/ 2	0	0	0.0	0		
1998 Jacksonville 1999 Jacksonville	2/ 2 2/ 2	0 3	0 55	0.0 18.3	0 39t		

^{*} Team leader

FRED TAYLOR'S SINGLE-GAME CAREER HIGHS

REGULAR SEASON

Rushing yards: 234 (11/19/00 at Pittsburgh) Rushing attempts: 37 (9/25/05 at New York Jets)

Longest run: 77t (10/12/98 vs. Miami)

TDs rushing: 3 (3 times: 11/15/98 vs. T.B.; 11/19/00 at Pitt.; 12/3/00 vs. Cle.)

Receptions: 9 (9/20/98 vs. Baltimore) Yards receiving: 95 (9/15/02 at Kansas City)

Longest reception: 78t (11/1/98 from Mark Brunell at Baltimore)
Touchdowns receiving: 1 (6 times; last time 10/5/03 vs. San Diego)
Combined yards: 248 (11/19/00 at Baltimore, 234 rushing, 14 receiving)

POSTSEASON

Rushing yards: 162 (1/3/99 vs. New England) Rushing attempts: 33 (1/3/99 vs. New England)

Longest run: 90t (1/15/00 vs. Miami)

TDs rushing: 1 (1/3/99 vs. New England and 1/15/00 vs. Miami)

Receptions: 2 (1/23/00 vs. Tennessee) Yards receiving: 39 (1/15/00 vs. Miami)

Longest reception: 39t (1/15/00 vs. Miami from Mark Brunell)

Touchdowns receiving: 1 (1/15/00 vs. Miami)

Combined yards: 174 (1/15/00 vs. Miami, 135 rushing, 39 receiving)

[#] Team record

[@] NFL record

FRED TAYLOR'S GAME-BY-GAME STATISTICS

1998			RECEIVING								
DATE	OPPONENT	ATT	YDS	AVG	LG	TD	NO	YDS	AVG	LG	TD
9/ 6	at Chicago	1	2	2.0	2	0	0	0	0.0	0	0
9/13	vs. KANSAS CITY	6	44	7.3	20	0	0	0	0.0	0	0
9/20	vs. BALTIMORE	23	128	5.6	52t	1	9	85	9.4	41	0
9/27	at Tennessee	25	116	4.6	49	1	2	-7	-3.5	-2	0
10/12	vs. MIAMI	12	89	7.4	77t	2	1	2	2.0	2	0
10/18	at Buffalo	- 1	nactive	(shoul	der)						
10/25	at Denver	6	27	4.5	25	0	5	50	10.0	17	1
11/ 1	at Baltimore	22	87	4.0	13	1	1	78	78.0	78t	1
11/8	vs. CINCINNATI	27	118	4.4	17	1	1	23	23.0	23	0
11/15	vs. TAMPA BAY	20	128	6.4	70t	3	5	68	13.6	30	0
11/22	at Pittsburgh	20	67	3.4	15	1	4	21	5.3	12	0
11/29	at Cincinnati	6	16	2.7	5	0	0	0	0.0	0	0
12/6	vs. DETROIT	32	183	5.7	31	2	3	23	7.7	12	0
12/13	vs. TENNESSEE	20	42	2.1	18	1	7	32	4.6	11	0
12/20	at Minnesota	23	105	4.6	23	0	4	25	6.3	13	0
12/28	vs. PITTSBURGH	21	71	3.4	15	1	2	21	10.5	12	1_
Totals		*264	*1,223	4.6	#77t	#14	44	421	9.6	78t	3
1/ 3	vs. NEW ENGLAND	33	162	4.9	46	1	0	0	0.0	0	0
1/10	at New York Jets	20	86	4.3	29	0	0	0	0.0	0	0
Postse	ason totals	53	248	4.7	46	1				0	

1999			R	USHIN	G				RECE	IVING	
DATE	OPPONENT	ATT	YDS	AVG	LG	TD	NO	YDS	AVG	LG	TD
9/12	vs. SAN FRANCISCO	24	74	3.1	18	0	2	-7	-3.5	1	0
9/19	at Carolina	5	27	5.4	12	0	0	0	0.0	0	0
9/26	vs. TENNESSEE	li li	nactive	(hamst	ring)						
10/3	at Pittsburgh	8	28	3.5	12	0	0	0	0.0	0	0
10/11	at NEW YORK JETS	S I	nactive	(hamst	ring)						
10/17	vs. CLEVELAND	- In	nactive	(hamst	ring)						
10/31	at Cincinnati	15	128	8.5	52	1	1	3	3.0	3	0
11/ 7	at Atlanta	27	124	4.6	23	0	2	54	27.0	41	0
11/14	vs. BALTIMORE	7	12	1.7	11	0	1	3	3.0	3	0
11/21	vs. NEW ORLEANS	5 I	nactive	(hamst	ring)						
11/28	at Baltimore	li li	nactive	(hamst	ring)						
12/ 2	vs. PITTSBURGH	- In	nactive	(hamst	ring)						
12/13	vs. DENVER	9	74	8.2	38t	1	0	0	0.0	0	0
12/19	at Cleveland	26	136	5.2	41t	1	2	13	6.5	7	0
12/26	at Tennessee	16	44	2.8	19	1	1	18	18.0	18	0
1/ 2	vs. CINCINNATI	22	85	3.9	17	2	1	-1	-1.0	-1	0
Totals		159	732	4.6	52	6	10	83	8.3	41	0
1/15	vs. MIAMI	18	135	7.5	90t	1	1	39	39.0	39t	1
1/23	vs. TENNESSEE	19	110	5.8	31	0	2	16	8.0	9	0
Postse	ason totals	37	245	660	ത വേ +	1	3	55	183	39 1	1

2000		RUSHING					RECEIVING				
DATE	OPPONENT	ATT	YDS	AVG	LG	TD	NO	YDS	AVG	LG	TD
9/ 3	at Cleveland	I	nactive	(knee)							
9/10	at Baltimore	I	nactive	(knee)							
9/17	vs. CINCINNATI	I	nactive	(knee)							
9/25	at Indianapolis	14	57	4.1	12	0	0	0	0.0	0	0
10/ 1	vs. PITTSBURGH	15	24	1.6	13	0	4	14	3.5	11	0
10/8	vs. BALTIMORE	17	54	3.2	13	1	7	45	6.4	15	0
10/16	at Tennessee	20	112	5.6	71	0	2	27	13.5	19	0
10/22	vs. WASHINGTON	22	124	5.6	21	0	4	33	8.3	13	0
10/29	at Dallas	31	107	3.5	14	0	2	9	4.5	5	0
11/12	vs. SEATTLE	21	103	4.9	19	1	5	34	6.8	15	0
11/19	at Pittsburgh	30	#234	7.8	34	3	3	14	4.7	16t	1
11/26	vs. TENNESSEE	24	104	4.3	16	0	4	22	5.5	10t	1
12/ 3	vs. CLEVELAND	30	181	6.0	28	3	1	6	6.0	6	0



12/10	vs. ARIZONA	23	137	6.0	24	2	1	14	14.0	14	0	
12/17	at Cincinnati	32	110	3.4	15	1	2	13	6.5	8	0	
12/23	at N.Y. GIANTS	13	52	4.0	44t	1	1	9	9.0	9	0	
Totals		*292	*1,399	4.8	71	12	36	240	6.7	19	2	_
2001			D	USHING	2				RECEIV	/ING		
DATE	OPPONENT	ATT	YDS	AVG	LG	TD	NO		AVG	LG	TD	
9/ 3	at Cleveland	24	96	4.0	24	0	1		2.0	2	0	_
9/ 9	vs. PITTSBURGH	6	20	3.3	9	0	1	11	11.0	11	0	
9/23	vs. TENNESSEE		nactive									
9/30	vs. CLEVELAND		nactive									
10/ 7	at Seattle		nactive									
10/18	vs. BUFFALO		nactive									
10/28	at Baltimore		nactive									
11/ 4	at Tennessee		nactive									
11/11	vs. CINCINNATI	ļi	nactive	(groin)								
11/18	at Pittsburgh	li li	nactive	(groin)								
11/25	vs. BALTIMORE		nactive									
12/ 3	vs. GREEN BAY		nactive									
12/ 9	at Cincinnati	lı lı	nactive	(groin)								
12/16	at Cleveland	lı lı	nactive	(groin)								
12/23	at Minnesota	lı lı	nactive	(groin)								
12/30	vs. KANSAS CITY	li li	nactive	(groin)								
1/ 6	at Chicago	lı lı	nactive	(groin)								
Totals	-	30	116	3.9	24	0	2	13	6.5	11	0	
			_									
2002				USHIN					RECEI			
DATE	OPPONENT	ATT	YDS	AVG	LG	TD	NC			LG	TD	_
9/8	vs. INDIANAPOLIS	24	83	3.5	12	1	4			13	0	
9/15	at Kansas City	20	114	5.7	63t	1	6	45	7.5	14	0	
9/29	vs. NEW YORK JET	ΓS 21	142	6.8	25	1	3	95	31.7	72	0	
10/6	vs. PHILADELPHIA	21	48	2.3	10	0	2	15	7.5	8	0	
10/ 13	at Tennessee	19	59	3.1	19	0	1			5	0	
10/20	at Baltimore	25	151	6.0	30	1	8	46	5.8	16	0	
10/27	vs. HOUSTON	25	84	3.4	16	Ó	3		7.3	9	Ō	

DATE	OP	PONENT	ATT	YDS	AVG	LG	TD	NO	YDS	AVG	LG	TD
9/ 8	VS.	INDIANAPOLIS	24	83	3.5	12	1	4	35	8.8	13	0
9/15	at	Kansas City	20	114	5.7	63t	1	6	45	7.5	14	0
9/29	VS.	NEW YORK JET	ΓS 21	142	6.8	25	1	3	95	31.7	72	0
10/6	VS.	PHILADELPHIA	21	48	2.3	10	0	2	15	7.5	8	0
10/ 13	at	Tennessee	19	59	3.1	19	0	1	5	5.0	5	0
10/20	at	Baltimore	25	151	6.0	30	1	8	46	5.8	16	0
10/27	VS.	HOUSTON	25	84	3.4	16	0	3	22	7.3	9	0
11/ 3	at	N.Y. Giants	6	9	1.5	7	0	1	0	0.0	0	0
11/10	VS.	WASHINGTON	21	82	3.9	14	1	7	27	3.9	8	0
11/17	at	Houston	13	56	4.3	18	0	0	0	0.0	0	0
11/24	at	Dallas	20	100	5.0	13	0	3	29	9.7	14	0
12/ 1	VS.	PITTSBURGH	13	80	6.2	18t	1	2	13	6.5	17	0
12/8	VS.	CLEVELAND	23	145	6.3	44t	1	2	12	6.0	11	0
12/15	at	Cincinnati	18	71	3.9	12	0	4	43	10.8	20	0
12/22	VS.	TENNESSEE	3	17	5.7	6	0	2	7	3.5	5	0
12/29	at	Indianapolis	15	73	4.9	12	1	1	14	14.0	14	0
Totals		•	*287*	1,314	4.6	63t	8	49	408	8.3	72	0

2003		RUSHING									
DATE	OPPONENT	ATT	YDS	AVG	LG	TD	NO	YDS	AVG	LG	TD
9/ 7	at Carolina	22	71	3.2	11	0	5	51	10.2	18	0
9/14	vs. BUFFALO	14	71	5.1	28	0	5	10	2.0	10	0
9/21	at Indianapolis	17	126	7.4	42	0	3	11	3.7	5	0
9/28	at Houston	19	67	3.5	16	1	4	27	6.8	11	0
10/5	vs. SAN DIEGO	27	87	3.2	12	1	3	77	25.7	60t	1
10/12	vs. MIAMI	16	35	2.2	6	0	8	64	8.0	17	0
10/26	vs. TENNESSEE	9	48	5.3	15	0	4	21	5.3	8	0
11/ 2	at Baltimore	22	78	3.5	15	0	6	30	5.0	8	0
11/9	vs. INDIANAPOLIS	28	152	5.4	32t	2	0	0	0.0	0	0
11/16	at TENNESSEE	14	65	4.6	16	0	0	0	0.0	0	0
11/23	at New York Jets	32	119	3.7	13	0	0	0	0.0	0	0
11/30	vs. TAMPA BAY	29	118	4.1	25	0	3	12	4.0	4	0
12/ 7	vs. HOUSTON	24	163	6.8	62	1	0	0	0.0	0	0
12/14	at New England	16	57	3.6	10	0	4	32	8.0	13	0
12/21	vs. NEW ORLEANS	34	*194	5.7	27	1	2	31	15.5	23	0
12/28	at Atlanta	22	121	5.5	15	0	1	4	4.0	4	0
Totals		#345#	1,572	4.6	62	6	48	370	7.7	60t	1
									1000	100	



2004			R	USHIN	G		F	RECEI	VING		
DATE	OPPONENT	ATT	YDS	AVG	LG	TD	NO	YDS	AVG	LG	TD
9/12	at Buffalo	17	61	3.6	12	0	0	0	0.0	0	0
9/19	vs. DENVER	16	54	3.4	10	0	0	0	0.0	0	0
9/26	at Tennessee	17	81	4.8	25	1	1	11	11.0	11	0
10/3	vs. INDIANAPOLIS	21	68	3.2	17	0	3	31	10.3	15	0
10/10	at San Diego	11	64	5.8	18	0	7	44	6.3	14	0
10/17	vs. KANSAS CITY	19	66	3.5	14	0	3	71	23.7	64t	1
10/24	at Indianapolis	20	107	5.4	29	0	5	67	13.4	31	0
10/31	at Houston	3	9	3.0	5	0	1	10	10.0	10	0
11/14	vs. DETROIT	23	144	6.3	42	0	3	21	7.0	11	0
11/21	vs. Tennessee	21	103	4.9	24	0	3	20	6.7	11	0
11/28	at Minnesota	22	147	6.7	31	0	1	13	13.0	13	0
12/5	vs. PITTSBURGH	27	76	2.8	18	0	5	34	6.8	11	0
12/12	vs. CHICAGO	21	79	3.8	20	0	4	23	5.8	11	0
12/19	at Green Bay	22	165	7.5	46	1	0	0	0.0	0	0
12/26	vs. HOUSTON	li	nactive	(knee)							
1/ 2	at Oakland	li li	nactive	(knee)							
Totals	-	*260*	1,224	4.7	46	2	36	345	9.6	64t	1

2005		RUSHING								VING	
DATE	OPPONENT	ATT	YDS	AVG	LG	TD	NO	YDS	AVG	LG	TD
9/11	vs. SEATTLE	20	76	3.8	9	0	2	14	7.0	9	0
9/18	at Indianapolis	16	81	5.1	18	0	3	18	6.0	11	0
9/25	at New York Jets	#37	98	2.6	14	1	0	0	0.0	0	0
10/ 2	vs. DENVER	8	14	1.8	5	0	1	13	13.0	13	0
10/9	vs. CINCINNATI	24	132	5.5	17	0	0	0	0.0	0	0
10/16	at Pittsburgh		Ir	nactive	(ankle)					
10/30	at St. Louis	22	165	7.5	71t	1	2	-1	-0.5	3	0
11/6	vs. HOUSTON	12	48	4.0	14	0	2	15	7.5	12	0
11/13	vs. BALTIMORE		Ir	nactive	(ankle)					
11/20	at Tennessee	6	-8	-1.3	2	0	0	0	0.0	0	0
11/27	at Arizona		Ir	nactive	(ankle)					
12/ 4	at Cleveland		Ir	nactive	(ankle)					
12/11	vs. INDIANAPOLIS	10	19	1.9	6	0	0	0	0.0	0	0
12/18	vs. SAN FRANCISC	O 17	61	3.6	8	0	2	13	6.5	9	0
12/24	at Houston	22	101	4.6	18	1	1	11	11.0	11	0
1/ 1	vs. TENNESSEE			nactive							
Totals		*194	*787	4.1	*71t	3	13	83	6.4	13	0
1/ 7	at New England	8	24	3.0	7	0	3	13	4.3	12	0

^{*} Team leader

FRED TAVIOR'S 100-VARD RUSHING GAMES

			1/20				
DATE	OPPONENT	ATT	YDS	AVG	LG	TD	W/L
9/20/98	vs. Baltimore	23	128	5.6	52t	1	W
9/27/98	at Tennessee	25	116	4.6	49	1	W
11/8/98	vs. Cincinnati	27	118	4.4	17	1	W
11/15/98	vs. Tampa Bay	20	128	6.4	70t	3	W
12/6/98	vs. Detroit	32	183	5.7	31	2	W
12/20/98	at Minnesota	23	105	4.6	23	0	L
1/3/99	vs. New England (playoffs	33	162	4.9	46	1	W
10/31/99	at Cincinnati	15	128	8.5	52	1	W
11/7/99	at Atlanta	27	124	4.6	23	0	W
12/19/99	at Cleveland	26	136	5.2	41t	1	W
1/15/00	vs. Miami (playoffs)	18	135	7.5	90t	1	W
1/23/00	vs. Tennessee (playoffs)	19	110	5.8	31	0	L
10/16/00	at Tennessee	20	112	5.6	71	0	L
10/22/00	vs. Washington	22	124	5.6	21	0	L
10/29/00	at Dallas	31	107	3.5	14	0	W
11/12/00	vs. Seattle	21	103	4.9	19	1	L
11/19/00	at Pittsburgh	30	234	7.8	34	3	W

[#] Team record

[@] NFL record



11/26/00	vs. Tennessee	24	104	4.3	16	0	W
12/3/00	vs. Cleveland	30	181	6.0	28	3	W
12/10/00	vs. Arizona	23	137	6.0	24	2	W
12/17/00	at Cincinnati	32	110	3.4	15	1	L
9/15/02	at Kansas City	20	114	5.7	63t	1	W
9/29/02	vs. New York Jets	21	142	6.8	25	1	W
10/20/02	at Baltimore	25	151	6.0	30	1	L
11/24/02	at Dallas	20	100	5.0	13	0	L
12/8/02	vs. Cleveland	23	145	6.3	44t	1	L
9/21/03	at Indianapolis	17	126	7.4	42	0	L
11/9/03	vs. Indianapolis	28	152	5.4	32t	2	W
11/23/03	at New York Jets	32	119	3.7	13	0	L
11/30/03	vs. Tampa Bay	29	118	4.1	25	0	W
12/7/03	vs. Houston	24	163	6.8	62	1	W
12/21/03	vs. New Orleans	34	194	5.7	27	1	W
12/28/03	at Atlanta	22	121	5.5	15	0	L
10/24/04	at Indianapolis	20	107	5.4	29	0	W
11/14/04	vs. Detroit	23	144	6.3	42	0	W
11/21/04	vs. Tennessee	21	103	4.9	24	0	L
11/28/04	at Minnesota	22	147	6.7	31	0	L
12/19/04	at Green Bay	22	165	7.5	46	1	W
10/9/05	vs. Cincinnati	24	132	5.5	17	0	W
10/30/05	at St. Louis	22	165	7.5	71t	1	L
12/24/05	at Houston	22	101	4.6	18	1	W

FRED TAYLOR VS. THE NFL

REGULAR SEASON											
			R	RUSHIN	G			R	ECEI\	/ING	
OPPONENT	GAMES	ATT	YDS	AVG	LG	TD	NO	YDS	AVG	LG	TD
Arizona	1	23	137	6.0	24	2	1	14	14.0	14	0
Atlanta	2	49	245	5.0	23	0	3	58	19.3	41	0
Baltimore	6	116	510	4.4	52t	4	42	287	6.8	78t	1
Buffalo	2	31	132	4.3	28	0	5	10	2.0	10	0
Carolina	2	27	98	3.6	12	0	5	51	10.2	18	0
Chicago	2	22	81	3.7	20	0	4	23	5.8	11	0
Cincinnati	7	144	660	4.6	52	5	9	81	9.0	23	0
Cleveland	3	79	462	5.8	44t	5	5	31	6.2	11	0
Dallas	2	51	207	4.1	14	0	5	38	7.6	14	0
Denver	4	41	169	4.1	38t	1	6	63	10.5	17	1
Detroit	2	55	327	5.9	42	2	6	45	7.5	12	0
Green Bay	1	22	165	7.5	46	1	0	0	0.0	0	0
Houston	7	118	528	4.5	62	2	11	85	7.7	12	0
Indianapolis	9	163	766	4.7	42	4	19	176	9.3	31	0
Kansas City	3	45	224	5.0	67t	1	9	116	12.9	64t	1
Miami	2	28	124	4.4	77t	2	9	66	7.3	17	0
Minnesota	2	45	252	5.6	31	0	5	38	7.6	13	0
New England	1	16	57	3.6	10	0	4	32	8.0	13	0
New Orleans	1	34	194	5.7	27	1	2	31	15.5	23	0
New York Giant		19	61	3.2	44t	1	2	9	4.5	9	0
New York Jets	3	89	359	4.0	25	2	3	95	31.7	72	0
Philadelphia	1	21	48	2.3	10	0	2	15	7.5	8	0
Pittsburgh	8	158	676	4.3	34	6	21	119	5.7	17	2
San Diego	2	38	151	4.0	18	1	10	121	12.1	60t	1
San Francisco	2	41	135	3.3	18	0	4	6	1.5	9	0
St. Louis	1	22	165	7.5	71t	1	2	-1	-0.5	3	0
Seattle	2	41	179	4.4	19	1	7	48	6.9	15	0
Tampa Bay	2	49	246	5.0	70t	1	8	80	10.0	30	0
Tennessee	13	200	803	4.0	71	4	28	167	6.0	19	1
Washington	2	43	207	4.8	21	1	11	60	5.5	13	0



COLLEGE: BIRTHDATE:

NORTH CAROLINA STATE **JANUARY 26, 1983**

BIRTHPLACE:

MIAMI, FLORIDA

HOW ACQUIRED: NFL EXPERIENCE:

6TH ROUND OF 2005 DRAFT

2ND YEAR



PAT THOMAS LINEBACKER

GAMES PLAYED/STARTED: 2005 (8/0, 1/0)

NFL TOTALS: 8 games, 0 starts

POSTSEASON TOTALS: 1 game, 0 starts

TRANSACTIONS: Originally drafted in the sixth round (194th overall) of the 2005 draft.

PRO: Physically gifted defender who will compete for starting position at linebacker ... Saw action primarily on special teams as a rookie ... Ranked sixth on the team, third among rookies, with eight special teams tackles ... Second Jaguars player drafted from North Carolina State, joining Alvis Whitted in 1998 ...

2005: Played in eight games, primarily on special teams ... Totaled seven tackles (five solo) and eight special teams tackles ... Was inactive for first three regular season games ... Saw first NFL action against Denver on Oct. 2 and had one special teams tackle ... Inactive on Oct. 16 at Pittsburgh, Nov. 20 at Tennessee and Nov. 27 at Arizona ... Tallied team-high two special teams tackles and one forced fumble Nov. 6 against Houston. Forced a fumble on Jaguars kickoff with 2:53 remaining in the game, but the Texans recovered the fumble ... Made one special teams tackle Oct. 30 at St. Louis, Nov. 13 against Baltimore and Dec. 4 at Cleveland ... Saw action on special teams in AFC Wild Card Game at New England on Jan. 7.

COLLEGE: Relentless hitter who was the Wolfpack's second-leading tackler as a junior and senior ... All-ACC second team choice as a junior, ranking seventh in the conference in tackles ... In 50 career games

CAT FACT

Five of Pat's high school teammates played at N.C. State with him and two, Andre Maddox and Stephen Tulloch, are in the NFL

with 36 starts, recorded 334 tackles (180 solo), 38 tackles for a loss, 15.5 sacks and five forced fumbles ... Started 10 games at strongside linebacker and one at weakside linebacker as a senior ... Finished second on the team with 83 tackles along with 13 tackles for a loss, 4.5 sacks and a forced fumble ... Majored in biological science.

PERSONAL: Single ... Lives in Miami ... Two-year starter at Miami Killian High ... Earned second-team All-Dade County accolades as a senior ... Recorded 115 tackles and three interceptions ... Credited with five sacks ... Played rush end during junior season ... Credited with 85 tackles and seven sacks ... Participates in youth football camps ... Visited Clara White Mission and naval bases ... Full name: Patrick Wain Thomas.

PAT THOMAS' NFL STATISTICS

REGULAR SEASON

TACKLES 2005 Jacksonville

GP/GS TKL SOLO 8/ 0

5

ASST ST 2 8

SACKS 0.0

0.0

FR 0 0

ADDITIONAL STATISTICS: 1 forced fumble on special teams in 2005

POSTSEASON

TACKLES 2005 Jacksonville GP/GS 1/0

SOLO ASST 0

O

SACKS O

FR 0

182

VETERANS

HEIGHT: 5-11 WEIGHT: 232

COLLEGE: LOUISIANA STATE
BIRTHDATE: SEPTEMBER 24, 1980

BIRTHPLACE: INDEPENDENCE, LOUISIANA

HOW ACQUIRED: 4TH ROUND OF 2003 DRAFT

NFL EXPERIENCE: 4TH YEAR

22 LABRANDON TOEFIELD RUNNING BACK

GAMES PLAYED/STARTED: 2004 (16/0), 2004 (14/0), 2005 (9/2, 0/0)

NFL TOTALS: 39 games, 2 starts

POSTSEASON TOTALS: 0 games, 0 starts

TRANSACTIONS: Originally drafted in the fourth round (132nd overall) in the 2003 draft.

PRO: Versatile runner who served as a threat in the Jaguars backfield behind Fred Taylor the past three seasons ... Has played in 39 games with two starts over three seasons ... Recorded first career 100yard rushing game in 2005 with 102 yards against Tennessee on Jan. 2 ... Tied Greg Jones for team-lead with four rushing touchdowns in 2005 with all four coming in the last two games ... Has scored eight career touchdowns, six on the ground and two on passes ... Also threw a pass to Marc Edwards for 32 yards in 2003 ... Sixth-highest drafted running back ever by Jaguars, after James Stewart and Fred Taylor (first round), Greg Jones and Maurice Jones-Drew (second round) and Tavian Banks (fourth round) ... Will compete with Alvin Pearman, Maurice Jones-Drew and Derrick Wimbush for action in 2006 ... Fourteenth running back selected in 2003 draft ...

2005: Played in nine games with two starts ... Finished with 142 rushing yards on 36 carries with four touchdowns ... Four rushing touchdowns tied for team lead with Greg Jones ... Had three receptions for 17 yards and one special teams tackle ... Saw action in season-opener against Seattle on Sept. 11 and had four yards on four carries along with one special teams tackle ... Recorded two receptions for six yards at Indianapolis on Sept. 18 ... Started at RB on Nov. 13 against Baltimore and had one carry for three yards and one reception for 11 yards ... Rushed two times for nine yards at Arizona on Nov. 27 ... Saw action as backup RB on Dec. 24 at Houston and registered a career-high three rushing touchdowns (1, 2 and 17 yards), the first

Jaguar to have three rushing touchdowns since Stacey Mack had three against the

CAT FACT

Completed a pass to Marc Edwards in 2003 for 32 yards marking the second non-quarterback to complete a pass for the Jaguars in team history

New York Jets on Sept. 29, 2002. Finished with four carries for 24 yards at the Texans ... Started at RB in season-finale against Tennessee on Jan. 2 and recorded first career 100-yard rushing game with 25 carries for 102 yards and one touchdown. Scored on a career-long 32 yard touchdown run ... Was inactive Oct. 9 against Cincinnati, Oct. 30 at St. Louis, Nov. 20 at Tennessee, Dec. 4 at Cleveland, Dec. 11 vs. Indianapolis and Dec. 18 against San Francisco ... Was inactive in AFC Wild Card Game at New England on Jan. 7 ...

2004: Played in 14 games, rushing for 169 yards on 51 carries, ranking second on the team in rushing ... Added a career-high 28 receptions for 151 yards and a touchdown ... Returned two kickoffs for 24 yards ... Rushed for 43 yards on seven carries and had two kickoff returns for 24 yards at Tennessee on Sept. 26 ... Set career-highs with six receptions for 34 yards vs. Indianapolis on Oct. 3 ... Caught three passes for 22 yards at San Diego on Oct. 10 before suffering a knee sprain and was inactive the following week vs. Kansas City ... Led team with five carries for 22 yards replacing an injured Fred Taylor at



Houston on Oct. 31 ... Scored only touchdown of the season against Detroit on Nov. 1 on a 12-yard pass from David Garrard. Also rushed 12 times for 41 yards ... Inactive against Pittsburgh on Dec. 5 ... Finished season at Oakland on Jan. 2 with 18 yards on seven carries and caught two balls for 26 yards ...

2003: Played in all 16 games as a rookie, rushing for 212 yards on 53 carries with two touchdowns, ranking second on the team in rushing yards ... Added 14 receptions for 105 yards and a touchdown ... Returned 14 kickoffs for 272 yards with a long of 35 yards ... Completed one pass attempt for 32 yards at Houston on Sept. 28 to Marc Edwards ... Had best game of the season on Dec. 7 vs. Houston with 10 carries for 54 yards and a touchdown and added three receptions ... Scored first career touchdown receiving on Dec. 21 vs. New Orleans ... Caught three passes for 31 yards at Atlanta on Dec. 28 ... Selected by the Jaguars in the fourth round (132nd overall selection) of the 2003 draft.

COLLEGE: Three-year starter whose career was sidetracked by injuries ... Rushed for 2,149 yards with 26 touchdowns on 511 carries, ranking ninth in school history in rushing yards, eighth in rushing scores and sixth in carries ... Had seven 100-yard rushing games (team was 7-0) ... Returned from ACL injury in previous season's bowl game, playing

in nine games as a senior ... Second on team with 116 carries for 475 yards and two touchdowns ... Caught five passes for 41 yards and one TD ... As a junior named an All-Southeastern Conference first-team selection by league's coaches and Associated Press ... Started 11 games, leading team with 992 yards and 19 touchdowns on 230 carries ... 19 touchdowns set school single-season record and tied SEC mark ... Caught 13 passes for 148 yards ... Had four 100yard games ... Started 10 games, leading all freshman running backs in the SEC with 682 yards on 165 carries with five touchdowns, despite missing the last two regular-season games with a knee injury ... Also caught seven passes for 44 yards ... Had two 100-yard games ... Returned to face Georgia in the Peach Bowl, rushing 22 times for 78 yards ... Majored in general studies.

PERSONAL: Single Lives in Independence, La. Attended ... Independence (La.) High ... Member of Atlanta Journal-Constitution's Super Southern 100, Advocate's Super Dozen, Dallas Morning News' National 100, New Orleans Times-Picayune Top 20 Blue Chip List and Purple & Gold's second team ... Missed senior season with a knee injury ... Rushed for 2,800 yards and 45 touchdowns as a junior and 1,800 yards and 32 TDs as a sophomore ... Full name: LaBrandon Cordell Toefield.

Labrandon toefield's NFL Statistics

REGULAR SEASON										
RUSHING	GP/GS	NO	YDS	AVG	LG	TD				
2003 Jacksonville	16/ 0	53	212	4.0	18	2				
2004 Jacksonville	14/ 0	51	169	3.3	16	0				
2005 Jacksonville	9/ 2	36	142	3.9	32t	4				
NFL totals: 3 years	39/ 2	140	523	3.7	32t	6				
RECEIVING	GP/GS	NO	YDS	AVG	LG	TD				
2003 Jacksonville	16/ 0	14	105	7.5	16	1				
2004 Jacksonville	14/ 0	28	151	5.4	16	1				
2005 Jacksonville	9/ 2	3	17	5.7	6	0				
NFL totals: 3 years	39/ 2	45	273	6.1	16	2				
KICKOFF RETURN	SGP/GS	NO	YDS	AVG	LG	TD				
2003 Jacksonville	16/ 0	14	272	19.4	35	0				
2004 Jacksonville	14/ 0	2	24	16.0	13	0				
2005 Jacksonville	9/ 2	0	0	0.0	0	0				
NFL totals: 3 years	39/ 2	16	296	18.5	35	0				

ADDITIONAL STATISTICS: 1 pass completion for 32 yards 9/28/03 at Hou.; 1 attempt 11/9/03 vs. Ind.; Special teams tackles: 6 in 2003, 1 in 2005

HEIGHT: 6-4 WEIGHT: 275

COLLEGE: COLUMBIA

BIRTHDATE: NOVEMBER 30, 1974
BIRTHPLACE: COMPTON, CALIFORNIA

HOW ACQUIRED: VETERAN FREE AGENT 2005

NFL EXPERIENCE: 10TH YEAR

75 MARCELLUS WILEY DEFENSIVE END



GAMES PLAYED/STARTED: 1997 (16/0), 1998 (16/3, 1/1), 1999 (16/1, 1/0), 2000 (16/15), 2001 (14/14), 2002 (14/14), 2003 (16/16), 2004 (16/15), 2005 (11/1, 1/0)

NFL TOTALS: 135 games, 79 starts
JAGUARS TOTALS: 11 games, 1 start
POSTSEASON TOTALS: 3 games, 1 start

TRANSACTIONS: Originally drafted by Buffalo in the second round (52nd overall) in the 1997 draft ... Signed by San Diego on 3/6/01 ... Signed by Dallas on 3/11/04 ... Waived by Dallas on 2/23/05 ... Signed as a veteran free agent on 3/30/05.

PRO: Savvy, veteran defensive end who has played with San Diego and Dallas after being drafted by Buffalo in 1997 ... Signed with Jacksonville on March 30, 2005 to bolster the club's pass rush ... In 135 games with 79 starts, he has recorded 398 tackles (267 solo), 44 sacks, 15 forced fumbles, four fumble recoveries and two interceptions ...

2005: Played in 11 games with one start ... Totaled 11 tackles (seven solo) ... Saw action as backup defensive end to Paul Spicer ... Finished with three tackles (two solo) at Indianapolis on Sept. 18 ... Saw extensive action at DE against Denver on Oct. 2 and made two solo tackles ... Was in on 29 plays against Houston on Nov. 6 and had one tackle ... Started at LDE on Jan. 2 vs. Tennessee and tallied two solo tackles and one quarterback pressure ... Was inactive on Nov. 27 at Arizona, Dec. 4 at Cleveland, Dec. 11 against Indianapolis, Dec. 18 at San Francisco and Dec. 24 at Houston ... Saw action as reserve DE on 25 plays at New England in the AFC Wild Card Game on Jan. 7 and recorded four tackles and one quarterback pressure ...

2004: Started 15 of 16 games played after signing as an unrestricted free agent with Dallas on March 11 ... Recorded 37 tackles,

CAT FACTS

- Marcellus was invited to judge the Miss Universe Pageant in Panama in June of 2003
- Started a line of clothing called "WildStyle 75," with proceeds from sales benefiting San Diego youth

three sacks and a forced fumble ... Tallied four tackles, three quarterback pressures, one sack and a forced fumble vs. Chicago on Nov. 25 ... Posted season-high five tackles and a sack vs. New Orleans on Dec. 12 ... Recorded third sack of season at the New York Giants with two tackles ...

2003: Started all 16 games for first time in career ... Tied for the lead among defensive linemen with 51 tackles while adding four pass deflections, three sacks, two

MOST GAMES PLAYED BY JAGUARS (ALL TEAMS)

1.	TE Kyle Brady	166	6.	LS Joe Zelenka	108
2.	DE Marcellus Wiley	136	7.	S Donovin Darius	105
3.	G Chris Naeole	130		LB Mike Peterson	105
4.	CB Terry Cousin	130	9.	DT Tony Williams	101
5.	P Toby Gowin	127	10.	RB Fred Taylor	97



forced fumbles and a fumble recovery ... Opened the season at Kansas City on Sept. 7 with a tackle, a sack and a fumble recovery ... Posted a season-high six stops against Denver on Sept. 14 ... Registered four tackles, including one for a loss, and first sack of the season at Jacksonville on Oct. 5 ... Against Cincinnati on Nov. 23, again tied season-high with six stops while adding a sack, a tackle for a loss and a forced fumble ... Closed the season against Oakland on Dec. 28 with three tackles, two pass deflections, third sack of the season and a forced fumble ...

2002: Selected as a second-alternate to the AFC Pro Bowl squad and was named to Phil Simms' All-Ironman Team after posting 36 tackles, six sacks (second on team), five passes defensed, an interception and a forced fumble ... Against Houston on Sept. 15, tallied seven stops and a career-high tying two sacks of David Carr ... At Arizona on Sept. 22, recorded two tackles, a sack and an interception returned 40 yards to earn AFC Defensive Player of the Week honors ... Registered two tackles and a sack against Denver on Dec. 1 ...

2001: After signing with San Diego as an unrestricted free agent, earned first Pro Bowl selection after posting career-highs in sacks (13) and forced fumbles (5) while adding 47 tackles and two pass deflections. 13 sacks tied for fifth in the NFL and tied for second in the AFC, and posted at least one sack in 10 of the 14 games ... Missed the first two weeks of the season after having screws placed in left foot to repair a fractured fifth metatarsal ... Tied career-high with two sacks against Buffalo on Oct. 28 while also forcing a fumble ... Recorded four stops and 1.5 sacks against Kansas City on Nov. 4, one sack at Denver (11/11), 1.5 sacks against Arizona (11/25) and two against Oakland (12/15) ...

2000: Closed out final season in Buffalo with a career-best 104 tackles and a then career-best 10.5 sacks, becoming the fourth player in Bills history to record more than 10 sacks in a season (Bruce Smith, Bryce Paup and Phil Hansen) ... Added 23 quarterback pressures, three forced fumbles and a fumble recovery ... Became the first Buffalo player since Smith in 1996 to register multiple sacks in three consecutive games when he tallied two at Kansas City (11/19), two at Tampa Bay (11/26) and 1.5 against Miami (12/3). He also posted two sacks at San Diego

(10/15) ... Racked up a career-high 17 tackles against New England (12/17) ...

1999: Saw action in all 16 games, recorded 43 tackles, 22 pressures, five sacks and first career interception ... Collected a season-high seven tackles at Seattle on Oct. 24, then recorded sacks at Baltimore (10/31) and against New England (11/28) ... Picked off a deflected Kerry Collins pass and returned it 52 yards to set up a Bills fourth quarter touchdown ...

1998: Recorded 45 tackles, 27 quarter-back pressures and four sacks while playing in all 16 contests, starting three ... Registered first career sack against San Francisco on Oct. 4 with two tackles, two pressures and a fumble recovery ... Posted one sack each against New England (11/29) and against Cincinnati (12/6), ... Started season finale at New Orleans on Dec. 27 and registered 1.5 sacks ... Made postseason debut the following week at Miami, and responded with a postseason career-high 11 tackles, two pressures and a sack ...

1997: Saw action in all 16 games and posted 24 tackles and three pressures ... Tallied a season-high five stops at New England (10/12) and against New England (11/9) ... Returned first career fumble recovery 40 yards for a touchdown at Green Bay on Dec. 20 ... Originally drafted in second round (52nd overall) in the 1997 draft.

COLLEGE: Earned first team All-America and All-lvy League honors as a senior after totaling 63 tackles, 6.5 sacks, three blocked field goals and an interception while picking up 118 yards and four scores on 32 carries as a short yardage back on offense ... Graduated with a degree in sociology.

PERSONAL: Single with daughter Morocca Alise (7) ... Lives in Westwood, Calif. ... All-Westside, All-Conference and All-League selection as a strong safety at Saint Monica High in Los Angeles, where he had his jersey retired in 2002 ... Also lettered in track ... With the Chargers, he created the Marcellus Wiley Youth Program to help needy young people learn the importance of education through reading and literacy. He adopted four San Diego area schools whose students benefited from the Youth Program. Wiley started a line of clothing called "WildStyle 75," with proceeds from sales benefiting the program ... Was named the Chargers 2002 winner of the NFL's Walter Payton Man of



the Year Award ... Nickname: "Dat Dude" ... Nominee for 2005 Community Leader Award ... Made numerous school visits in 2005 and spoke to Boys & Girls Clubs ... Supports teammates community efforts ... Full name: Marcellus Vernon Wiley.

MARCELLUS WILEY'S NFL STATISTICS

REGULAR SEASON											
TACKLES	GP/GS	TKL	SOLO	ASST	SAC	KS	FF	FR			
1997 Buffalo	16/ 0	24	21	3	0.	0	1	1			
1998 Buffalo	16/ 3	45	22	23	3.	5	1	1			
1999 Buffalo	16/ 1	43	23	20	5.	0	0	0			
2000 Buffalo	16/15	104	61	43	10	.5	3	1			
2001 San Diego	14/14	47	38	9	13	.0	5	0			
2002 San Diego	14/14	36	31	5	6.	0	2	0			
2003 San Diego	16/16	51	38	13	3.	0	2	1			
2004 Dallas	16/15	37	26	11	3.	0	1	0			
2005 Jacksonville	11/ 1	11	7	4	0.	0	0	0			
NFL totals: 9 years	135/79	398	267	131	44	.0	15	4			
INTERCEPTIONS	GP/GS	NO	YDS	AVG	LG	TD					
1999 Buffalo	16/ 1	1	52	52.0	52	0					
2002 San Diego	16/16	1	40	40.0	40	0					
NFL totals: 9 years	135/79	2	92	46.0	52	0					

ADDITIONAL STATISTICS: 1 fumble returned 40 yards for touchdown on 12/20/97 at Green Bay

PUSISEASUN											
TACKLES	GP/GS	TKL	SOLO	ASST	ST	SACKS	FF	FR			
1998 Buffalo	1/ 1	11	8	3	0	0.0	0	0			
1999 Buffalo	1/0	0	0	0	0	0.0	0	0			
2005 Jacksonville	1/0	4	2	2	0	0.0	0	0			
NFL totals: 9 years	3/ 1	15	10	5	0	0.0	0	0			

100 YARDS RUSHING AND RECEIVING IN A GAME

The Jaguars have had a player surpass 100-yards rushing and 100-yards receiving in a game 18 times in the first 11 seasons in the NFL. Here are the games when the Jaguars eclipsed 100-yards rushing and receiving in a game:

NO.	100-RUSH	100-REC.	300-PASS	GAME
1.	James Stewart112	Keenan McCarde 1232	Mark Brunell421	10/20/96 atStL (L)
2.	Fred Taybr 128	McCardell108	Brune 11376	9/20/98 vs.Balt.(W)
3.	Taybr183	Jim m y Sm ith 112		12/6/98 vs.Det.(W)
4.	Stewart124	Sm ith 115		9/19/99 atCar.(W)
5.	Stewart145	Sm ith 124,	Brunell308	12/2/99 vs.Pit.(W)
		McCardell113		
6.	Taybr136	Sm ith 134		12/19/99 atClev.(W)
	Taybr135	Sm ith 136		1/15/00 vs.M ia. (playoffW)
7.	Taybr124	Kyle Brady 111		10/22/00 vs.W as.(L)
8.	Taybr107	Brady 138		10/29/00 atDal (W /OT)
9.	Taybr103	Sm ith 117,	Brunell340	11/12/00 vs.Sea.(L)
		McCardell156		
10	.Taybr181	Sm ith 104		12/3/00 vs.Clev.(W)
11	.Taybr137	Sm ith 147		12/10/00 vs.Ariz.(W)
12	.Stacey Mack 111	Sm ith 122		12/23/01 atM inn.(W)
13	M ack 125	McCardell132		12/30/01 vs.K.C.(L)
14	.Taybr118	Sm ith 136		11/30/03 vs.TB.(W)
15	.Taybr107	Sm ith 113	Byzon Leffwich 300	10/24/04 at Ind.(W)
16	.Taybr144	Sm ith 109		11/14/04 vs.Det.(W)
17	.Taybr165	EmestW ilford 145		10/30/05 atStL (L)
18	.G reg Jones 106	MattJones 117		11/13/05 vs.Balt.(W)

BIRTHPLACE: RICHMOND, VIRGINIA

HOW ACQUIRED: 4TH ROUND OF 2004 DRAFT

NFL EXPERIENCE: 3RD YEAR



19 ERNEST WILFORD WIDE RECEIVER

GAMES PLAYED/STARTED: 2004 (15/3), 2005 (16/8, 1/1) **NFL TOTALS:** 31 games, 11 starts

POSTSEASON TOTALS: 1 game, 1 start

TRANSACTIONS: Originally drafted in the fourth round (120th overall) in the 2004 draft.

PRO: Big, strong receiver with good leaping ability and knack for the big play ... Recorded career-high numbers in 2005 as he led the team with seven touchdown receptions and ranked second with 41 receptions for 681 yards ... Earned starting role midway through the 2005 season ... Combined for 234 receiving yards in two consecutive games (Oct. 30 at St. Louis; Nov. 6 vs. Houston), the highest two-game receiving total since 2001 (Jimmy Smith, 235 yards) ... One of only three Jaguars receivers to have six-plus touchdowns in a season (Jimmy Smith, Keenan McCardell) ... Recorded two game-winning receptions as a rookie ... Has nine career touchdowns and the Jaguars are 8-1 in those games ... Has recorded 17 career receptions for 20-plus yards, including 13 in 2005, tied with Jimmy Smith for the team-high ... Was selected in the fourth round of the 2004 draft with pick obtained in a trade with

Baltimore for wide receiver Kevin Johnson ...

CAT FACTS

- > Ernest won the triple-jump and was third in the high jump at the 2000 Big East Track Championships
- In his spare time he enjoys to play golf and participates in charity tournaments

2005: Played in all 16 games with eight starts ... Ranked second on the club with a career-high 41 receptions for 681 yards ... Led team with a career-high seven receiving touchdowns, joining Jimmy Smith as the only two Jaguars with at least seven receiving touchdowns in a season ... Had 13 receptions of 20-plus yards ... Earned starting role in Week 9 against Houston ... Had two receptions for 35 yards at New York Jets on Sept. 25, including a 21-yard

WILFORD WALTER PAYTON MAN OF THE YEAR NOMINEE

In 2005, Ernest Wilford was the Jaguars' nominee for the Walter Payton-NFL Man of the Year Award. This award is the only NFL-sponsored award honoring players for the outstanding balance they achieve between professional and civic responsibilities. Established in 1970, this prestigious NFL award was created to recognize the commitment of NFL players to public service. Here's the list of Jaguars' nominees:

PLAYER	YEAR	PLAYER	YEAR
WR Ernest Wilford	2005	QB Mark Brunell	1999
LS Joe Zelenka	2004	DE Jeff Lageman	1998
LB Akin Ayodele	2003	OT Tony Boselli	1997
TE Kyle Brady	2002	P Bryan Barker	1996
QB Mark Brunell	2001	CB Vinnie Clark	1995
WR Keenan McCardell	2000		



TD reception in the second guarter ... Scored on a 17-yard pass from Byron Leftwich against Cincinnati on Oct. 9 ... Saw extensive action at St. Louis on Oct. 30 and tied his career-high with six receptions for 145 yards and one touchdown. Marked first career 100-yard receiving game and was the highest receiving yards total by a Jaguar since Jimmy Smith (14-165, Jan. 2, 2000). It was the 12th-highest receiving total in Jaguars history ... Made first career start the following week on Nov. 6 against Houston and finished with four receptions for 89 yards and one score. Had seasonlong 39-yard reception ... Tied for team-lead with five receptions for 47 yards and one TD at Tennessee on Nov. 20 ... Led team with three receptions for 36 yards at Cleveland on Dec. 4 ... Against Houston on Dec. 24, posted his second career 100-yard receiving game with 118 yards and one TD on four receptions. Scored on a 36-yard pass from David Garrard ... Scored seventh TD of the season against Tennessee on Jan. 2 ... Started at WR in AFC Wild Card Game at New England on Jan. 7 and caught four passes for 53 yards ...

2004: Saw action in 15 of 16 games in his rookie season and finished with 19 catches for 271 yards and two touchdowns, both game-winners ... Was inactive Nov. 21 vs. Tennessee ... Started three games, the fourth-highest rookie total ... Saw action in first NFL game Sept. 12 at Buffalo and made a splash debut catching the gamewinning seven yard touchdown pass with no time remaining on the clock ... Had a repeat performance Sept. 19 vs. Denver, catching the game-winning touchdown for the second consecutive week ... Played as a reserve vs. Indianapolis Oct. 3 and led

the team in catches with six for 56 yards ... Had two catches for 49 yards Oct. 10 at San Diego ... Started for the first time Oct. 17 vs. Kansas City when the Jaguars opened in a four-wide receiver set, and caught two passes for 22 yards ... Caught one pass for 36 yards vs. Pittsburgh Dec. 5 ... Collected two catches for 56 yards, including a career-long 46-yarder that set up the game-winning touchdown in the season finale at Oakland Jan. 2.

COLLEGE: In 49 games caught 126 passes for 2,052 yards and 11 touchdowns, topping the school record of 121 catches by Antonio Freeman (1991-94) ... Only Freeman (2,207) and Ricky Scales (2,272, 1972-74) gained more yards receiving ... All-Conference first-team choice as a senior... Broke own school seasonrecord of 51 catches in 2002 with 55 receptions ... Gained 886 yards with three touchdowns, topped only by his own 925 yards (2002) and 962 yards gained by Andre Davis in 1999 on the Hokies' season-record list ... Earned Second-team All-Conference as a junior with 55 receptions for 925 yards and seven touchdowns ... Began college career as DE ... Graduated with a degree in sociology.

PERSONAL: Married (Robyn Denise) ... Lives in Richmond, Va. ... Grabbed 15 passes for 247 yards and three touchdowns as a and had four sacks senior Franklin/Armstrong Military Hiah in Richmond, Va. ... Earned All-State honors in track and was named to the All-National team ... At Fork Union Military Academy in 1998 caught 25 passes for 297 yards and seven touchdowns ... Hosted first annual Ernest Wilford Golf tournament and Straight Talk in 2006 ... Supports teammates charity efforts ... Full name: Ernest Lee Wilford, Jr.

ERNEST WILFORD'S NFL STATISTICS

REGULAR SEASON								
RECEIVING	GP/GS	NO	YDS	AVG	LG	TD		
2004 Jacksonville	15/ 3	19	271	14.3	46	2		
2005 Jacksonville	16/ 8	41	681	16.6	39	7		
NFL totals: 2 years	31/11	60	952	15.9	46	9		


ADDITIONAL STATISTICS: Special teams tackles: 3 in 2004; 1 2-pt. conversion

POSTSEASON

RECEIVING	GP/GS	NO	YDS	AVG	LG	TD
2005 Jacksonville	1/ 1	4	53	13.3	17	0

ERNEST WILFORD'S 100-YARD GAMES

DATE	OPPONENT	ATT	YDS	AVG	LG TD
10/30/05	at St. Louis	6	145	24.2	37 1
12/24/05	at Houston	4	118	29.5	37 1



COLLEGE:

BIRTHDATE: BIRTHPLACE:

HOW ACQUIRED: NFL EXPERIENCE: 5-11 198

NORTH CAROLINA STATE

JULY 2, 1979

HIGH POINT, NORTH CAROLINA UFA 2006 (MINNESOTA)

5TH YEAR



29 BRIAN WILLIAMS CORNERBACK

GAMES PLAYED/STARTED: 2002 (16/7), 2003 (16/16), 2004 (16/16, 2/2), 2005 (14/9)

NFL TOTALS: 62 games, 48 starts

POSTSEASON TOTALS: 2 games, 2 starts

TRANSACTIONS: Originally drafted in the fourth round (105th overall) by Minnesota in the 2002 draft ... Signed as unrestricted free agent on 3/11/06.

PRO: Newcomer who is expected to start at right cornerback opposite Rashean Mathis ... Has played in 62 games with 48 starts over four seasons since being selected with the first of Minnesota's two fourth-round picks in 2002 ... Started seven games as a rookie in 2002 ... Career totals include 262 tackles (212 solo), 12 interceptions, four sacks, seven forced fumbles, one fumble recovery, 59 passes defensed and 10 tackles for loss ... Played in two postseason games in 2004 and had 12 tackles and one interception ... All 12 career interceptions are against NFC opponents ... Has recorded at least two interceptions and two forced fumbles in three of four seasons ... Tied Minnesota's single-game record with three interceptions against Detroit on Nov. 23, 2003 ... Only the fourth player in team history to post 200-plus yards on interceptions returns in a single-season (2003) ... Holds team record for singleseason sacks by a cornerback with three in 2003 ...

2005: Played in 14 games with nine starts ... Was inactive for two games with injuries ... Totaled four tackles (three solo) against Green Bay on Oct. 23 ... Had five tackles, one sack, and one forced fumble against Detroit on Nov. 6 ... Picked off Eli Manning and had five tackles at New York Giants on Nov. 13 ... Recorded interception in second consecutive game with pick of Brett Favre on Nov. 21 at Green Bay ... Finished with four solo tackles and two passes defensed against Cleveland on Nov. 27 ... Made season-high two interceptions and six tackles along with one forced fumble against St. Louis on

Dec. 11 ...

2004: Started all 16 games and two postseason games ... Ranked sixth on the team with a career-high 92 tackles and led team with 16 passes defensed ... Finished with two interceptions, two forced fumbles and led secondary with four tackles for loss ... Suffered knee

CAT FACT

> Brian has been reunited with his former head coach from Minnesota in Mike Tice, who serves as the Jaguars assistant head coach for the offense

injury in training camp, but was forced into starting role following Ken Irvin's pre-game warmup Achilles injury in season opener against Dallas on Sept. 12 and finished with eight tackles ... Forced a fumble at Philadelphia on Sept. 20 in first Monday Night game ... Tied season-high with nine tackles at Houston on Oct. 10 ... Against Jacksonville on Nov. 28, recorded nine tackles, one forced fumble and two passes defensed ... Picked off Seattle's Matt Hasselbeck on Dec. 12 for his first interception of the season ... Recorded interception for second consecutive game with pick at Detroit on Dec. 19 to go along with seven tackles ... Concluded regular season with seven solo tackles at Washington on Jan. 2 ... Made eight tackles and first postseason interception at Green Bay on Jan. 9 in NFC Wild Card Game ...



2003: Started all 16 games for the first time in his career ... Totaled 80 tackles (63 solo), five interceptions, three sacks and two forced fumbles ... Helped club record 28 interceptions, second in the NFL to New England (29) ... Three sacks set a team record for a cornerback ... Ranked fifth on the team in tackles and led team with 20 passes defensed ... Totaled 205 interception return yards, becoming only the fourth player in team history with 200-plus yards on interception returns ... Tied club's single-game record with three interceptions against Detroit on Nov. 23, earning NFC Defensive Player of the Week honors ... Picked off Brett Favre in season-opener at Green Bay on Sept. 7 and returned it 77 yards, tying for the 10th-longest return in team history ... Set a career-high with 10 tackles (7 solo) at Detroit on Sept. 21 ... Posted six tackles and one interception along with three passes defensed against San Francisco on Sept. 28 ... Took a lateral from Brian Russell on an interception of Doug Johnson at Atlanta on Oct. 5 after a 28-yard return and returned the ball another 50 yards to set up a Vikings score ... Finished with six tackles, one sack and one forced fumble at Oakland on Nov. 16 ... Against Seattle on Dec. 7, finished with seven tackles and one sack ...

2002: Stepped in as a rookie and played in all 16 games with seven starts ... Led the team with 12 passes defensed ... Finished with 44 tackles, one forced fumble, one

fumble recovery and one interception ... Added 12 special teams tackles ... Started at Detroit on Dec. 29 in season-finale and recorded first career interception and first career forced fumble ... Had five solo tackles against Buffalo on Sept. 15 and at New Orleans on Dec. 12 ... Recovered a fumble by Seahawks' punter Jeff Feagles at Seattle on Sept. 29 that set up a Vikings TD ... Earned first career start against Green Bay on Nov. 17 and finished with four tackles and one pass defensed.

COLLEGE: Three-year starter for North Carolina State at free safety and cornerback ... Also excelled on special teams ... Started 10 of 11 games as a senior at right cornerback ... Moved from free safety to right cornerback prior to junior season ... Started all 12 games at free safety as sophomore ... Led team as a sophomore and ranked fifth in the ACC with a career-high 131 tackles, the best single-season total by a Wolfpack player since 1994 ... Majored in sociology.

PERSONAL: Single ... Resides in Raleigh, North Carolina ... Attended Southwest Guilford High (High Point, N.C.) ... Selected as PiedmontTriad 3A 1997 Player-of-the-Year ... Named to Raleigh News and Observer Carolinas' Top 25 prospect recognition ... Played in 1997 Shrine Bowl Game ... Participated in charity golf tournaments ... Full name: Brian Williams.

BRIAN WILLIAMS' NFL STATISTICS

REGULAR SEASON									
TACKLES GP/GS TKL SOLO ASST ST SACKS FF FR									
2002 Minnesota	16/ 7	44	38	6	12	0.0	1	1	
2003 Minnesota	16/16	80	63	17	13	3.0	2	0	
2004 Minnesota	16/16	92	71	21	2	0.0	2	0	
2005 Minnesota	14/ 9	46	40	6	9	1.0	2	0	
NFL totals: 4 years	62/48	262	212	50	36	4.0	7	1	
INTERCEPTIONS	GP/GS	NO	YDS	AVG	LG	TD			
2002 Minnesota	16/ 7	1	2	2.0	2	0			
2003 Minnesota	16/16	5	205	41.0	77	0			
2004 Minnesota	16/16	2	14	7.0	14	0			
2005 Minnesota	14/ 9	4	59	14.8	31	0			
NFL totals: 4 years	62/48	12	280	23.3	77	0			

ADDITIONAL STATISTICS: Returned a lateral 50 yards on interception on 10/5/03 at Atlanta

POSTSEASON									
TACKLES	GP/GS	TKL	SOLO	ASST	ST	SACKS	FF	FR	
2004 Minnesota	2/ 2	12	10	2	0	0.0	0	0	
INTERCEPTIONS	GP/GS	NO	YDS	AVG	LG	TD	B-		-
2004 Minnesota	2/ 2	1	0	0.0	0	0		10	



HEIGHT: WEIGHT:

COLLEGE: BIRTHDATE:

BIRTHPLACE:

HOW ACQUIRED: NFL EXPERIENCE: 315 **MICHIGAN**

6-5

JANUARY 26, 1979 DETROIT, MICHIGAN

2ND ROUND OF 2001 DRAFT

6TH YEAR

MAURICE WILLIAMS OFFENSIVE TACKLE

GAMES PLAYED/STARTED: 2001 (16/16), 2002 (5/5), 2003 (16/16), 2004 (16/16), 2005 (16/16, 1/1)

NFL TOTALS: 69 games, 69 starts

POSTSEASON TOTALS: 1 game, 1 start

TRANSACTIONS: Originally drafted in the second round (43rd overall) in the 2001 draft.

PRO: Dominant blocker and pass defender at right offensive tackle ... Jaguars' No. 1 right tackle from first day of training camp his rookie season in 2001 ... Started every game in three of the last four seasons ... Has started all 69 games played at right tackle in career ... Member of an offensive line in 2003 that allowed the fewest sacks in team history (23), while blocking for a rookie quarterback in Byron Leftwich ... Leader on the offensive line that helped Fred Taylor rush for a team-record 1,572 yards in 2003 ... Second-round draft choice who started all 16 games in 2001 and 2003 and first five games of 2002 before suffering a season-ending leg injury ... Became only fourth Jaguar to start every game in his rookie season ... Jaguars' highest-drafted offensive tackle (43rd overall) since Tony Boselli (second choice overall) and Brian DeMarco (40th) in 1995, until Mike Pearson was drafted in 40th spot in 2002 ... Late bloomer who made switch in college from defensive tackle to the offensive line (started only one season at Michigan) and was the

fourth offensive tackle drafted in 2001 ...

2005: Started all 16 games at right tackle for the fourth time in five seasons ...

CAT FACT

Along with Marcus Stroud and Scott Starks, Maurice was honored by the Clara White Mission for charitable works at the "Miracle on Ashley Street" in June of 2005

Played major role on offensive line that helped Jaguars rush for 1,959 yards and 18 touchdowns ... Jaguars guarterbacks were sacked only 32 times for the second consecutive season ... Missed final three plays of overtime with a leg injury at New York Jets on Sept. 25 ... Part of an offensive line that did not allow any sacks against Cincinnati (on Oct. 9), at Arizona (on Nov. 27) and vs. Indianapolis (on Dec. 11) ... Helped a Jaguars running back rush for 100-yards in six of the last

JAGUARS ALLOWED SECOND-FEWEST SACKS IN 2005

The Jaguars offensive line allowed the second-fewest sacks in team history in 2004 and again in 2005 with 32 after allowing the fewest in 2003. Here is how they have fared in the last 11 seasons:

2005	32 sacks	2001	63 sacks	1997	48 sacks
2004	32 sacks	2000	54 sacks	1996	50 sacks
2003	28 sacks	1999	36 sacks	1995	57 sacks
2002	42 sacks	1998	39 sacks		



12 games. Fred Taylor had three games, Greg Jones had two and LaBrandon Toefield had one. Jaguars averaged 141.9 rushing yards a game during that stretch. ... Started at RT in AFC Wild Card Game at New England on Jan. 7 ...

2004: Started all 16 games for the third time in four seasons ... Anchored offensive line that gave up only 32 sacks all year and paved the way for Jaguars to rush for 1,850 yards ... Only missed one quarter of action all season when he had cramps in the second half against Indianapolis on Oct. 3 ... Helped the offense rush for 239 yards against Detroit on Nov. 14 ... Started his 50th game and was one of five offensive linemen that did not allow a sack against Chicago on Dec. 12. He received a game ball for his performance against Pro Bowler Adewale Ogunleye ... Helped the offense rush for 197 yards at Green Bay on Dec. 19 in Lambeau Field ...

2003: Started all 16 games for the second time in three seasons ... Played every offensive snap during season except two in season finale at Atlanta on Dec. 28 when his shoe came off ... Member of an offensive line that allowed fewest sacks in team history with 28 allowed, while blocking for a rookie quarterback in Byron Leftwich ... Leader on the offensive line ...

2002: Started first five games before a broken leg ended his season ... Played every offensive snap in first two games, then left Sept. 29 game vs. N.Y. Jets in fourth quarter with heat cramps. Marked first time in 19 NFL games that he did not play every snap ... Started next week vs. Philadelphia and played all but two plays because of heat cramps ... Suffered broken right leg in first quarter on Oct. 13 at Tennessee ... Placed on injured reserve the next day and underwent surgery on Oct. 14 ...

2001: Started all 16 games at right tackle ... Won starting job on first day of training camp and played every offensive snap ... One of seven players on offense and 10 on team to start every game ... Fourth Jaguars rookie to start all 16 games ... Started at right tackle in first NFL game on Sept. 9 vs. Pittsburgh, becoming one of only 10 Jaguars rookies to start on opening day ... Received an offense game ball after Dec. 23 victory at Minnesota after team rushed for 214 yards (third most in team history) ... Drafted in the second round, the 43rd choice overall and the fourth offensive tackle selected following

Leonard Davis, Kenyatta Walker and college teammate Jeff Backus.

COLLEGE: Started every game as a senior after playing as a reserve for two years ... Played on defensive line as a freshman before being converted into an offensive lineman ... Played on an offensive line with 2001 first-round draft picks Steve Hutchinson and Jeff Backus, and blocked for Anthony Thomas, Chicago's secondround pick ... Played in Citrus Bowl as a junior and senior ... All-Big Ten Conference honorable mention as a senior in 2000 ... Shared the Hugh Rader Award, given annually to school's top offensive lineman, with tackle Jeff Backus ... Moved into starting lineup at right tackle and was one of the major reasons for team's rushing success (220.2 yards per game) ... Played in every game as a junior with second unit at right offensive tackle, entering after first play of each game (also saw action at right guard) ... Converted to offensive line from defensive tackle in 1998 preseason, playing in five games ... Shifted to right guard, playing final five games ... Played in five games as a reserve defensive end/tackle, making one tackle ... Graduated in 2001 with a degree in sports management and communications.

PERSONAL: Married (Reulonda) ... Lives in Jacksonville ... Attended Pershing High in Detroit, where he was chosen first-team All-America and rated the sixth-best offensive lineman in the country by Super Prep and second overall on Detroit Free Press' "Best of the Midwest" list ... Ranked All-America by Street & Smith's, Gatorade and Reebok as a senior ... First-team All-USA by USA Today ... All-City as a junior ... Three-year starter as a two-way lineman ... Made 283 tackles and 31 sacks during his career, adding 31 forced fumbles and 15 deflected passes ... Recorded 102 tackles as a senior while making 11 sacks ... Had 87 tackles and 10 sacks as a junior ... Also lettered four times on school's volleyball team ... Member of National Honor Society ... Supports numerous team-related community causes, including Gift of Life Blood Drive ... Participates in local charity golf tournaments ... Makes visits to local schools ... Supports Jaguars Foundation's Playbooks ... Recipient of 2005 Community Champion Award and spokesman for Prostate Awareness ... Member of the Jaguars HabiJax build team ... Nickname: Big Mo ... Full name: Maurice Carlos Williams.

HEIGHT: 6-7 WEIGHT: 370

COLLEGE: **TEXAS** BIRTHDATE: **JANUARY 11, 1980** BIRTHPLACE: DALLAS, TEXAS

HOW ACQUIRED: VETERAN FREE AGENT 2006

NFL EXPERIENCE: **5TH YEAR**

MIKE WILLIAMS OFFENSIVE TACKLE

GAMES PLAYED/STARTED: 2002 (14/14), 2003 (13/13), 2004 (15/15), 2005 (9/5) NFL TOTALS: 51 games, 47 starts

TRANSACTIONS: Originally drafted in the first round (fourth overall) by Buffalo in the 2002 draft ... Released by Buffalo on 2/23/06 ... Signed as veteran free agent on 3/14/06.

PRO: Massive offensive lineman who has the ability to play both tackle and guard ... Will compete for starting position along the offensive line ... Selected by Buffalo with the fourth overall pick in the 2002 draft, the first offensive lineman selected ... Was Buffalo's highest pick since Bruce Smith (No. 1 overall, 1985) ... Has played in 51 games with 47 starts in four seasons ...

2005: Played in nine games with five starts ... Opened season as starting RT against Houston on Sept. 11 and at Tampa Bay on Sept. 18 ... Was inactive for six games, including last four games of regular season ... Started at RT against New York Jets on Oct. 16 and at Oakland on Oct. 23 ... Started at LG against Kansas City on Nov. 13 ... Saw action as reserve against Carolina on Nov. 27 in final action of the season ...

2004: Started a career-high 15 games and had the most productive year of his career ... Played major role on offensive line that helped Willis McGahee rush for career-high 1,128 yards and 13 touchdowns ... McGahee finished with seven

CAT FACT

> Mike and his wife have been active in their local communities since entering the NFL in 2002

100-yard rushing games ... Offensive line allowed only 38 quarterback sacks, the fewest sacks allowed in five years ... Against Arizona on Oct. 31, the offensive line did not allow a sack of QB Drew Bledsoe for the first time since Sept. 14, 2003 ... Left game in third quarter

JAGUARS HOUSE 12 FORMER FIRST ROUND PICKS

OT Mike Williams is one of 12 former first round draft picks that are on the Jaguars training camp roster. He is the highest pick after being selected with the fourth overall selection by Buffalo in the 2001 NFL Draft. Here's a list of the 12 first round picks:

ı	PLAYER	TEAM	YEAR	PLAYER	TEAM	YEAR
ı	TE Kyle Brady	Jets	1995	DT Marcus Stroud	Jaguars	2001
ı	G Chris Naeole	Saints	1997	DT John Henderson	Jaguars	2002
100	RB Fred Taylor	Jaguars	1998	QB Byron Leftwich	Jaguars	2003
	SS Donovin Darius	Jaguars	1998	WR Reggie Williams	Jaguars	2004
1000	OL Stockar McDougle	Lions	2000	WR Matt Jones	Jaguars	2005
	OT Mike Williams	Bills	2001	TE Marcedes Lewis	Jaguars	2006



against New York Jets on Nov. 7 with a neck injury ... Was inactive with knee injury against Cleveland on Dec. 12 ...

2003: Started all 13 games played ... Missed three games with injuries (Nov. 16 against Houston, Dec. 21 against Miami and Dec. 27 at New England) ... Member of offensive line that guided RB Travis Henry to 1,356 yards rushing ... Saw action as DT in goal line situation to preserve a shutout on Sept. 7 against New England ... Provided solid protection as Drew Bledsoe threw for 328 yards in win at Jacksonville on Sept. 14 ... Started at RT and played major role in season-high 203 rushing yards against New York Jets on Dec. 7, including 169 yards by Henry ...

2002: Stepped in as Bills' No. 1 right tackle from beginning of training camp ... Started all 14 games played ... Missed two games with injury (at Miami on Oct. 20 and against Detroit on Oct. 27) ... Helped OB Drew Bledsoe set 10 team passing records and RB Travis Henry ran for the fifth-highest single season total in team history (1,438) ... Played key role in second career game as offense produced 468 total yards at Minnesota on Sept. 15 ... Helped protect Bledsoe as he attempted 53 passes and threw for 400-plus yards against Oakland on Oct. 6 ... Left the game with a leg injury at Houston on Oct. 13.

COLLEGE: Allowed only two quarterback sacks in 28 career college starts ... Moved into the starting lineup at right tackle in second part of his sophomore season ... Started every game as a senior at RT, protecting the blindside of left-handed QB Chris Simms ... Earned first-team All-America honors as a senior from the Walter Camp Football Foundation and Football News and second-team honors from the Associated Press and The Sporting News ... Was first-team All-Big 12 Conference ... Paved the way for school's seventh consecutive 1,000-yard rusher and seventh individual 100-yard rusher ... As a junior, offense averaged 38.6 points per game (8th in NCAA), 439.0 yards per game (14th in NCAA) and a school-record 293.5 passing yards per game (14th in NCAA) ... Played in every game with four starts as a sophomore, including the Cotton Bowl ... Majored in youth and community studies.

PERSONAL: Married (Enisha) ... Resides in Austin, Texas ... Attended The Colony High in Texas where he played lineman on both offense and defense ... Named District Defensive Player-of-the-Year as a senior and second-team Texas 5A All-State ... Recorded 67 tackles and six sacks as DT as senior ... Was also member of track team ... Father ran track at Arkansas State ... Full name: Michael D. Williams.

TAYLOR RUSHED FOR 12TH MOST YARDS EVER

Jaguars running back Fred Taylor rushed for 234 yards on November 19, 2000 at Three Rivers Stadium in Pittsburgh, which stood as the final record for Three Rivers. Taylor's feat ranked 12th in NFL history at that time and is 16th today.

PLAYER	TEAM	DATE	OPPONENT	YARDS
Jamal Lewis	Baltimore	Sept. 14, 2003	Cleveland	295
Corey Dillon	Cincinnati	Oct. 22, 2000	Denver	278
Walter Payton	Chicago	Nov. 29, 1977	Minnesota	275
O.J. Simpson	Buffalo	Nov. 25, 1976	Detroit	273
Shaun Alexander	Seattle	Nov. 11, 2002	Oakland	266
Mike Anderson	Denver	Dec. 3, 2000	New Orleans	251
O.J. Simpson	Buffalo	Sept. 16, 1973	New England	250
Willie Ellison	L.A. Rams	Dec. 5, 1971	New Orleans	247
Corey Dillon	Cincinnati	Dec. 4, 1997	Tennessee	246
Cookie Gilchrist	Buffalo	Dec. 8, 1963	N.Y. Jets	243
LaDainian Tomlinson	San Diego	Dec. 28, 2003	Oakland	243
Jim Brown	Cleveland	Nov. 24, 1957	L.A. Rams	237
Jim Brown	Cleveland	Nov. 19, 1961	Philadelphia	237
Emmitt Smith	Dallas	Oct. 30, 1993	Philadelphia	237
Barry Sanders	Detroit	Oct. 12, 1997	Tampa Bay	237
Fred Taylor	Jacksonville	Nov. 19, 2000	Pittsburgh	234



COLLEGE: WASHINGTON BIRTHDATE: MAY 17, 1983

BIRTHPLACE: LANDSTUHL, GERMANY
HOW ACQUIRED: 1ST ROUND OF 2004 DRAFT

NFL EXPERIENCE: 3RD YEAR



1 1 REGGIE WILLIAMS WIDE RECEIVER

GAMES PLAYED/STARTED: 2004 (16/15), 2005 (16/7, 1/0)

NFL TOTALS: 32 games, 22 starts

POSTSEASON TOTALS: 1 game, 0 starts

TRANSACTIONS: Originally drafted in the first round (ninth overall) in the 2004 draft.

PRO: Big and physical wide receiver who was the highest ever drafted by Jaguars ... Will look to play a major role in his third season with the retirement of Jimmy Smith ... Has played in all 32 games since being drafted, with 22 starts ... Started 15 games as a rookie, more starts than any other rookie receiver in team history ... Suffered concussion at St. Louis Oct. 30, 2005 that limited his action for several weeks, but came on strong toward the end of the season ...

2005: Played in all 16 games with seven starts ... Ranked fourth on the team with 35 receptions for 445 yards ... Started at WR against Seattle in season-opener on Sept. 11 and had four receptions for 41 yards ... Recorded four receptions for 38 yards in starting role at Indianapolis on

CAT FACT

Reggie's 243 receptions for 3,598 yards ranked second in the Pac-10 Conference record books, surpassed only by Troy Walters (248 catches -4,047 yards, 1996-99)

Sept. 18 ... Started at New York Jets on Sept. 25 and registered season-high five receptions for 54 yards ... Had one rush for 10 yards on a reverse along with two receptions for 41 yards against Cincinnati on Oct. 9 ... Grabbed three receptions for 50 yards at Pittsburgh on Oct. 16, including a season-long 41-yard reception in the third quarter that set up a Jaguars score ... Missed majority of the game at

READY FOR THE SECOND HALF

The Jaguars were a second half team in 2005 as they ranked second in the NFL in second half points. Opposing offenses scored only nine points on their first possession of the second half against the Jaguars defense, the fewest in the NFL. In addition, the Jaguars outscored their opponents 113 to 36 in the third quarter, the highest point differential in the NFL.

2005 NFL SECOND HALF SCORING

RK	TEAM	POINTS AGAINST	POINTS SCORED	POINTS DIFFERENTIAL
1.	Indianapolis Colts	227	123	+104
2.	Jacksonville Jaguars	212	122	+90
3.	Seattle Seahawks	208	144	+64
	New England Patriots	215	151	+64
5.	New York Giants	199	171	+28



St. Louis on Oct. 30 after suffering a concussion ... Recorded four receptions for season-high 65 yards against San Francisco on Dec. 18 ... Saw action as third wide receiver at New England on Jan. 7 in AFC Wild Card Game and had four receptions for 56 yards ...

2004: Played in all 16 games and started 15, which tied Kevin Hardy for the sixthmost starts for a rookie in team history ... Ranked fifth on team with 27 receptions for 268 yards and a score ... Added two two-point conversions in two Jaguars wins at Tennessee on Sept. 26 and vs. Kansas City on Oct. 17 ... Caught seasonhigh five passes at Houston on Oct. 31 ... Had best game against Chicago with four receptions for 62 yards along with a sixyard touchdown catch ... Ended 15-game starting streak at Oakland on Jan. 2 when team opened up with a one-wide receiver set.

college: Declared for the 2004 NFL Draft on December, 15, 2003 as a junior ... The most decorated prep recruit in school history continued to reap post-season honors at Washington ... Born overseas in Germany, moving to Tacoma, Washington as a child, earning Associated Press State

Player of the Year and unanimous All-America honors at Lakes High ... Re-wrote most of the school's receiving records ... Started 32 of 36 games, hauling in 238 passes for 3,536 yards and 22 TDs, shattering the previous school records of 138 catches by Paul Skansi (1979-82) and 2,093 yards by Mario Bailey (1988-91) ... 22 touchdown catches are surpassed only by Bailey's 26 in school annals ... Only player in school history to gain over 1,000 yards receiving twice in a career and only player in school history to gain over 900 yards receiving in a season three times ... Added All-Conference first-team honors as a junior and sophomore ... Shared team Offensive Most Valuable Player honors with Charles Frederick ... Majored in psychology.

PERSONAL: Single ... Lives in Lakewood, Wash. ... Attended Lakes (Tacoma, Wash.) High, earning Washington's AP State Player of the Year honors ... Led Lakes to the state championship game with 45 catches for 881 yards and 16 touchdowns ... Also rushed 34 times for 512 yards and seven scores, and made eight interceptions on defense ... Supports teammates community efforts and team initiatives ... Full name: Reginald Williams, Jr.

REGGIE WILLIAMS' NFL STATISTICS

	REGULAR SEASON								
RECEIVING	GP/GS	NO	YDS	AVG	LG	TD			
2004 Jacksonville	16/15	27	268	9.9	26	1			
2005 Jacksonville	16/ 7	35	445	12.7	41	0			
NFL totals: 2 years	32/22	62	713	11.5	41	1	_		
RUSHING	GP/GS	NO	YDS	AVG	LG	TD			
2004 Jacksonville	16/15	0	0	0.0	0	0			
2005 Jacksonville	16/ 7	2	3	1.5	10	0			
NFL totals: 2 years	32/22	2	3	1.5	10	0			

ADDITIONAL STATISTICS: 2 2-pt. conversions in 2004

		PU513	EASUN			
RECEIVING	GP/GS	NO	YDS	AVG	LG	TD
2005 Jacksonville	1/ 0	4	56	14.0	24	0

JAGUARS BOOSTER CLUB

The Jaguars Booster Club is dedicated to supporting the Jaguars on and off the field, as well as participating in charitable events and taking a positive role in the community. To join, call: (904) 721-5530 or check out the web site at jagfan.com.



COLLEGE: MEMPHIS
BIRTHDATE: JULY 9, 1975

BIRTHPLACE: MEMPHIS, TENNESSEE HOW ACQUIRED: UFA 2005 (CINCINNATI)

NFL EXPERIENCE: 9TH YEAR



94 TONY WILLIAMS DEFENSIVE TACKLE

GAMES PLAYED/STARTED: 1997 (6/2, 2/2), 1998 (14/9, 2/2), 1999 (16/12, 2/1), 2000 (14/13, 2/2), 2001 (13/13), 2002 (16/16), 2003 (16/16), 2004 (6/6)

NFL TOTALS: 101 games, 87 starts PLAYOFF TOTALS: 8 games, 7 starts

TRANSACTIONS: Originally drafted by Minnesota in the fifth round (151st overall) of the 1997 draft ... Signed by Cincinnati as an unrestricted free agent on 3/6/01 ... Signed as an unrestricted free agent on 4/6/05 ... Released on 9/3/05 ... Re-signed on 1/31/06.

PRO: Experienced and talented defensive tackle who can stop the run and provide a solid pass rush ... Unrestricted free agent signed with Jacksonville in 2005 after spending four seasons Cincinnati and four seasons Minnesota ... Released at start of 2005 season but re-signed in January 2006 ... In 101 career games has 87 starts, and seven starts in eight career postseason contests ... Registered 326 tackles (190 solo), 22 sacks, two forced fumbles and five fumble recoveries in eight seasons ... Originally drafted by Minnesota in fifth round (151st overall) of 1997 draft ...

2005: Did not play ... Signed with Jacksonville as unrestricted free agent in April of 2005, but was waived in the preseason ...

2004: Started first six games before suffering season-ending leg injury vs. Denver in Week 6 ... Recorded 17 tackles (eight solo) ...

2003: Started all 16 games for the second consecutive season ... Recorded careerhigh 61 tackles along with two sacks, one forced fumble and a fumble recovery ... Had season-high 12 tackles (eight solo) Sept. 21 vs. Pittsburgh, including 2-yard sack against Tommy Maddox ... Had six tackles and a sack in victory Sept 28 at Cleveland ... Had three tackles Nov. 2 at Arizona, and recovered a fumble ... Had five tackles on Dec. 14 vs. San Francisco, plus a forced fumble on the first possession of the game ...

2002: Started 16 games for first time in career ... Five sacks tied the career high he had set twice before ... Finished sec-

CAT FACT

Tony has played in 101 career games and started his career playing in four consecutive postseasons with the Vikings, starting seven of eight games

ond on Bengals line with 43 tackles ... Had two tackles Sept. 15 at Cleveland, including 8-yard sack against Kelly Holcomb ... Had three tackles Sept. 29 vs. Tampa Bay, including 10-yard sack against Brad Johnson ... On Oct. 13 vs. Pittsburgh, had three tackles including a 10-yard sack of Tommy Maddox ... Had two tackles Nov. 24 at Pittsburgh and sack of Kordell Stewart ... Had two tackles Dec. 1 vs. Baltimore, including fifth sack of the season, on Jeff Blake ...

2001: Signed with Bengals on March 6 as unrestricted free agent ... Started at RDT in Games 1-4 and 8-16 ... Missed Games 5-7 due to right foot sprain suffered in Game 4, Oct. 7 at Pittsburgh ... Tied career high with five sacks ... Tied for team lead with two fumble recoveries ... Totaled 46 tackles ... Recorded a season high 11 tackles Nov. 25 at Cleveland, including two sacks of Tim Couch and a fumble recovery ... Recorded four tackles Dec. 9 against



Jacksonville, including two sacks of Mark Brunell ... Notched fifth sack of season Dec. 23 at Baltimore, dropping Elvis Grbac ...

2000: Started 13 regular-season games and both postseason games for Minnesota ... Led Vikings interior linemen with four sacks ... Played 14 games with 13 starts ... Had 43 tackles in regular season, including six tackles for a loss ... Had five tackles, including a sack of Jake Plummer, in win Nov. 12 vs. Arizona ... Posted five tackles, including a sack, Nov. 19 vs. Carolina ... Had five tackles, including a sack, Dec. 17 vs. Green Bay ...

1999: Played in every game for first time in career and made 12 starts ... Played in two postseason games with one start ... Led Vikings defensive linemen with 53 tackles ... Notched career-high five sacks (a total later matched) ... Recorded sacks Sept. 19 vs. Oakland, Oct. 3 vs. Tampa Bay, Oct. 17 at Detroit, Oct. 31 at Denver and Dec. 20 vs. Green Bay ... Led the line with six postseason tackles ... Had season-high seven tackles Dec. 12 at Kansas City ...

1998: Started the last nine games of the season, including two playoff games ... Had 19 QB hurries ... Second among Viking defensive linemen with nine tackles for a loss ... Recorded first NFL sack in season opener Sept. 6 vs. Tampa Bay off Trent Dilfer ... Had season-high five QB hurries in two games, Sept. 13 at St. Louis and Oct. 18 vs. Washington ... Had season-high seven tackles Nov. 15 vs. Bengals ... Had

first fumble recovery of career Nov. 22 vs. Green Bay when he grabbed a Brett Favre fumble ... Sacked Chris Chandler in NFC Championship game Jan. 17 vs. Atlanta ...

1997: Saw action in only six regular season games, but moved into starting lineup for final two games and also started both playoff games ... Made NFL playing debut Aug. 31 at Buffalo ... Made first start Dec. 14 vs. Detroit and posted five tackles ... Recorded eight tackles in start Dec. 21 vs. Indianapolis ... Started at nose tackle for playoff win Dec. 27 at N.Y. Giants, recording five tackles, four tackles for a loss, and a forced fumble ... Originally drafted by Minnesota in the fifth round (151st overall) in draft.

COLLEGE: Started final 26 games at Memphis ... Played in 43 of 44 games ... Second-team All-Conference USA as a senior ... Named to Liberty Bowl Alliance All-Star Team as a junior ... Second-team All-Conference USA as a sophomore ... Team's Defensive Lineman of the Year as a sophomore ... Graduated with a degree in education.

PERSONAL: Married (Cherilyn) with son, Tony Christopher (9) and daughter, Kailyn Renee (6) ... Lives in Memphis, Tenn. ... Attended Oakhaven High in Memphis for three years before transferring to Germantown High ... Participates in charity golf tournaments ... Full name: Tony Demetric Williams.

TONY WILLIAMS' NFL STATISTICS

REGULAR SEASON										
TACKLES	GP/GS	TKL	SOLO	ASST	ST	SACKS	FF	FR		
1997 Minnesota	6/ 2	19	8	11	0	0.0	0	0		
1998 Minnesota	14/ 9	44	32	12	0	1.0	0	1		
1999 Minnesota	16/12	53	30	23	0	5.0	1	1		
2000 Minnesota	14/13	43	21	22	0	4.0	0	0		
2001 Cincinnati	13/13	46	27	19	0	5.0	0	2		
2002 Cincinnati	16/16	43	32	11	0	5.0	0	0		
2003 Cincinnati	16/16	61	32	29	0	2.0	1	1		
2004 Cincinnati	6/ 6	17	8	9	0	0.0	0	0		
NFL totals: 8 years	101/87	326	190	136	0	22.0	2	5		

POSTSEASON

TACKLES	GP/GS	TKL	SOLO	ASST	ST	SACKS	FF	FR				
1997 Minnesota	2/2	12	6	6	0	0.0	1	0				
1998 Minnesota	2/2	7	6	1	0	1.0	0	0				
1999 Minnesota	2/ 1	6	2	4	0	0.0	0	0				
2000 Minnesota	2/ 2	7	3	4	0	0.0	0	0				
NFL totals: 8 years	8/ 7	32	17	15	0	1.0	1	0				



6-1



DERRICK WIMBUSH RUNNING BACK/KICK RETURNER

GAMES PLAYED/STARTED: 2005 (14/1, 1/0)

NFL TOTALS: 14 games, 1 start

POSTSEASON TOTALS: 1 game, 0 starts

TRANSACTIONS: Signed as an undrafted rookie free agent on 4/24/05.

PRO: One of only two undrafted rookies to make the 2005 opening day roster ... Became one of only 15 undrafted rookies to opening day roster in Jaguars' first 11 season ... Excelled on special teams as kick returner and in coverage ... Saw action at fullback and running back in backup role ... Led team with 18 special teams tackles and set club record for kickoff return yards (955) ... Returned a single-season kickoff 91 yards for a touchdown at Arizona in Week 11 ... Recorded 993 all-purpose yards, which ranked second in team history for a rookie ...

2005: Played in 14 games with one start and missed two games due to a hamstring injury ... Led club with 993 all-purpose yards, which ranked second in team history for a rookie ... Recorded 39 kickoff returns for team-record 955 yards (24.5 avg.) and one TD ... Added three rushes for 12 yards and five receptions for 26 yards ... Registered team-high 18 special teams tackles ... Set team record for single-season kickoff return yards (955) and was second with 24.5 kickoff return average as well as second in KORs with 39 ... Recorded a 91-yard kickoff return for a touchdown at Arizona on Nov. 27, the fourth-longest return in team history and first for a TD since Nov. 18, 2001 at Pittsburgh (span of 65 games) ... It marked the longest return by a NFL rookie in 2005 and earned Wimbush the AFC Special Teams Player of the Week Award ... Had two special teams tackles and four kickoff returns for 93 yards (23.3 avg.) at New York Jets on Sept. 25 ... Blocked a Kyle Larson punt on Oct. 9

against Cincinnati in the first quarter, the eighth blocked punt in team history ... Started first career NFL game at Pittsburgh on Oct. 16 ... Totaled four kickoff returns for 106 yards (26.5 avg.) at St. Louis on Oct. 30 along with making his first career NFL reception for five yards

CAT FACT

Derrick was a guest of several naval soldiers at Mayport Naval Station last winter

... Had two carries for six yards against Houston Nov. 6 ... Posted career-high two receptions for nine yards against Baltimore on Nov. 13 and added two kickoff returns for 63 yards ... Had careerhigh three special teams tackles against San Francisco on Dec. 18 ... Surpassed David Allen (831 in 2003) for team-record for single-season kickoff return yards at Houston on Dec. 24 ... Saw action on special teams at New England on Jan. 7 in AFC Wild Card Game and returned four kickoffs for 97 yards (24.3 avg.) with a long of 28 yards.

COLLEGE: Athletic running back who rushed for 3,305 yards and 36 touchdowns in two seasons at Fort Valley State... Started all 11 games as a senior and led conference in rushing with career highs of 247 rushes for 1,907 yards and 22 touchdowns ... Named conference Player of the Year ...



Started in 11 games ... Led team, rushing 184 times for 1,348 yards and 14 touchdowns ... Majored in physical education ... Earned All-America and finalist for Harlon Hill Trophy, for best player in Division II ... Played two seasons at Georgia Military Community College ... Rushed for 1,200 yards, earning All-America honors.

PERSONAL: Single ... Lives in Mauk, Ga. ... Attended Taylor County High in Butler, Ga. ... Regular visitor of local elementary schools and childrens hospital ... Attends several community events in his hometown of Mauk, Ga. ... Full name: Derrick Dewayne Wimbush.

DERRICK WIMBUSH'S NFL STATISTICS

	REGULAR SEASON								
RUSHING 2005 Jacksonville	GP/GS 14/ 1	NO 3	YDS 12	AVG 4.0	LG 7	TD			
RECEIVING 2005 Jacksonville	GP/GS 14/ 1	NO 5	YDS 26	AVG 5.2	LG 6	TD 0			

ADDITIONAL STATISTICS: *18 special teams tackle in 2005; 1 blocked punt on 10/9/05 vs. Cincinnati

Team record * Team leader

RUSHING	GP/GS	NO	YDS	AVG	LG	TD
2005 Jacksonville	1/ 0	0	0	0.0	0	0
RECEIVING	GP/GS	NO	YDS	AVG	LG	TD
2005 Jacksonville	1/ 0	0	0	0.0	0	0

| PUNT RETURNS | KICKOFF RETURNS | NO FC YDS AVG LG TD | NO YDS AVG LG TD | 2005 Jacksonville | 0 0 0 0.0 0 0 0 | *4 *97 24.3 28 0 |

JAGUARS SPECIAL TEAMS SCORES

In 11 years, the Jaquars have scored 13 touchdowns on special teams in the regular season.

DATE	OPPONENT	PLAYER	SCORE
Dec. 3, 1995	at Denver	Jimmy Smith	blocked punt recovered in end zone
Dec. 3, 1995	at Denver	Jimmy Smith	89-yard kickoff return (after lateral from Desmond Howard)
Dec. 1, 1996	vs. Cincinnati	Mickey Washington	65-yard blocked field goal return
Sept. 22, 1997	vs. Pittsburgh	Chris Hudson	58-yard blocked field goal return
Dec. 7, 1997	vs. New England	Reggie Barlow	92-yard kickoff return
Dec. 27, 1997	at Denver *	Travis Davis	29-yard blocked punt return
Sept. 13, 1998	vs. Kansas City	Reggie Barlow	85-yard punt return
Nov. 1, 1998	at Baltimore	Alvis Whitted	24-yard blocked punt return
Sept. 12, 1999	vs. San Francisco	Jason Craft	23-yard fumble return
Nov. 21, 1999	vs. New Orleans	Reggie Barlow	74-yard punt return
Dec. 26, 1999	at Tennessee	Alvis Whitted	98-yard kickoff return
Nov. 18, 2001	at Pittsburgh	Elvis Joseph	95-yard kickoff return
Oct. 6, 2002	vs. Philadelphia	Bobby Shaw	69-yard punt return
Nov. 27, 2005	at Arizona	Derrick Wimbush	91-yard kickoff return
* Playoffs			



COLLEGE: OREGON
BIRTHDATE: APRIL 1, 1981

BIRTHPLACE: MEMPHIS, TENNESSEE

HOW ACQUIRED: 4TH ROUND OF 2003 DRAFT

NFL EXPERIENCE: 4TH YEAR



GAMES PLAYED/STARTED: 2003 (15/1), 2004 (4/3), 2005 (16/6, 1/0)

NFL TOTALS: 35 games, 10 starts

POSTSEASON TOTALS: 1 game, 0 starts

TRANSACTIONS: Originally drafted in the fourth round (104th overall) in the 2003

draft.

PRO: Pass-receiving tight end who has the quickness and hands to be a valuable weapon in the passing game ... Has totaled 36 receptions for 339 yards and five touchdowns in 35 career games ... Played in only four games in 2004 due to back injury ... Second-highest drafted tight end ever by the Jaguars (2006, Marcedes Lewis, first round) ...

2005: Played in career-high 16 games with six starts ... Ranked second among Jaguars' tight ends with 13 receptions for 120 yards, and led TEs with two touchdowns ... Scored on the Jaguars' first possession on a 26-yard touchdown pass from Byron Leftwich against Cincinnati on Oct. 9 ... Started at TE at Cleveland on Dec. 4 and recorded two receptions for nine yards and one touchdown. Scored on a nine-yard pass from

David Garrard in the third quarter ... Posted season-high four receptions for 21 yards against Indianapolis on Dec. 11

CAT FACTS

- George gives back to the community by regularly speaking at elementary and middle schools
- George has shot PSAs for the Boys & Girls Clubs and for the Jaguars annual food drive

... Saw action at TE at New England on Jan. 7 in AFC Wild Card Game, but did not record a catch ...

2004: Played in four games, starting three ... Inactive in 10 games because of

JAGUARS DRAFT WELL ON DAY TWO

From 2003-05 under Jack Del Rio and James Harris, the Jaguars have connected on superstar draft picks in Byron Leftwich, Rashean Mathis, Daryl Smith and Khalif Barnes in the first day of the draft. But the Jaguars have made their mark with their success in the latter rounds of the draft on Day Two. Here are some of the notable picks from 2003-05:

YEAR	PLAYER	ROUND, PICK	NOTABLES
2003	TE George Wrighster	4th, 104th pick	339 receiving yards, 5 TDs
2003	RB LaBrandon Toefield	4th, 132nd pick	523 rushing yards, 6 TDs
2004	WR Ernest Wilford	4th, 120th pick	952 receiving yards, 9 TDs
2004	PK Josh Scobee	5th, 137th pick	47/61 FGs, 207 career points
2004	DE Bobby McCray	7th, 249th pick	48 tackles, 9.0 sacks
2005	RB Alvin Pearman	4th, 127th pick	986 all-purpose yards, 1 TD
2005	S Gerald Sensabaugh	5th, 157th pick	31 tackles, 1 FR
2005	LB Pat Thomas	6th, 194th pick	8 ST tackles, 1 FF



a back injury and was placed on injured reserve on Dec. 21 ... Finished season with 10 receptions for 69 yards and a touchdown ... Set season-highs with five catches for 30 yards and a score at Tennessee on Sept. 26 ...

2003: Played in 15 games, starting one as a rookie ... Caught 13 passes as a rookie for 150 yards and two touchdowns ... Added four special teams tackles ... Started only game vs. Tennessee on Oct. 26 catching three passes for 23 yards and a score ... Caught first touchdown pass from Byron Leftwich in home opener vs. Buffalo on Sept. 14 ... Drafted by the Jaguars in the fourth round (104th overall choice).

COLLEGE: Used mostly in two-tight end formations until taking over as the starter as a junior ... Had career totals of 53 receptions for 694 yards and seven touchdowns in 37 games ... Played in two bowl games: 2002 Seattle Bowl, 2001 Fiesta ... All-Conference second-team selection as

a junior ... Started every game, finishing second on team with 41 receptions for 568 yards and six touchdowns ... Also had one rushing score ... Can get deep, as evidenced by 50-yard TD catch ... Caught 12 passes for 126 yards and one touchdown as a sophomore, seeing action in every game ... Majored in economics.

PERSONAL: Single ... Lives in Los Angeles ... Attended Sylmar (Calif.) Magnet High ... All-City honoree and Valley Pac-Eight League MVP ... Caught 32 passes for 582 yards and six touchdowns as a senior ... As a linebacker, made 72 tackles, forced four fumbles, recovered two fumbles, intercepted two passes and made 16 sacks ... Participates in charity golf tournaments ... Actively supports the charitable efforts of his teammates ... Visits Boys & Girls Club of Northeast Florida ... Last name pronounced: RYEster ... Full name: George Fredrick Wrighster III.

GEORGE WRIGHSTER'S NFL STATISTICS

REGULAR SEASON									
RECEIVING	GP/GS	NO	YDS	AVG	LG	TD			
2003 Jacksonville	15/ 1	13	150	11.5	30	2			
2004 Jacksonville	4/ 3	10	69	6.9	12	1			
2005 Jacksonville	16/6	13	120	9.2	27	2			
NEL totals: 3 years	35/10	36	339	9.5	30	5			

ADDITIONAL STATISTICS: Special teams tackles: 4 in 2003, 4 in 2004

POSTSEASON

RECEIVING	GP/GS	NO	YDS	AVG	LG	TD
2005 Jacksonville	1/ 0	0	0	0.0	0	0

	REGULAR-SEASON ATTENDANCE HISTORY											
	HOME TOTAL	HOME AVG	ROAD TOTAL	ROAD AVG	TOTAL	AVERAGE						
1995	554,814	69,352	467,619	58,452	1,022,433	63,902						
1996	533,533	66,692	382,383	47,798	915,916	57,245						
1997	557,547	69,693	420,543	52,568	978,090	61,130						
1998	561,472	70,184	490,956	61,370	1,052,428	65,777						
1999	540,805	67,601	524,545	65,568	1,065,350	66,584						
2000	482,510	60,314	509,447	53,681	991,957	61,997						
2001	483,542	60,443	504,237	63,030	987,779	61,736						
2002	450,216	56,277	525,010	65,626	975,226	60,952						
2003	449,700	56,213	552,556	69,070	1,002,256	62,641						
2004*	555,464	69,433	496,092	62,012	1,051,556	65,722						
2005*	525,519	65,690	512,337	64,042	1,037,856	64,866						
			* Tickets Distr	ibuted								



COLLEGE: VANDERBILT BIRTHDATE: MARCH 18, 1978

BIRTHPLACE: NEW PALESTINE, INDIANA

HOW ACQUIRED: UFA 2004 (TAMPA BAY)

NFL EXPERIENCE: 7TH YEAR

83 TODD YODER TIGHT END

GAMES PLAYED/STARTED: 2000 (9/0, 1/0), 2001 (16/1, 1/0), 2002 (16/0, 3/0), 2003 (16/1), 2004 (16/8), 2005 (IR)

NFL TOTALS: 73 games, 10 starts

JAGUARS TOTALS: 16 games, 8 starts

PLAYOFF TOTALS: 5 games, 0 starts

TRANSACTIONS: Originally signed by Tampa Bay as an undrafted rookie free agent on 4/21/00 ... Signed as an unrestricted free agent on 3/5/04.

PRO: Standout special teams performer who missed all of 2005 season with knee injury ... Physical blocking tight end ... Was placed on injured reserve on Sept. 3, 2005 prior to season-opener ... Signed with the Jaguars on March 5, 2004 as an unrestricted free agent from Tampa Bay ... Has played in 73 career games with 10 starts for Tampa Bay and Jacksonville ... Also has played in five postseason contests, including the Buccaneers' Super Bowl XXXVII win over Oakland ... Has 28 career receptions for 300 yards and two touchdowns, as well as 58 special teams tackles ... Recorded first career NFL touchdown in 2001 at Cincinnati on a 11vard blocked punt return ...

2005: Was placed on injured reserve on Sept. 3 with knee injury ...

2004: Played in all 16 games while starting a career-high eight contests for the Jaguars ... Recorded career-highs with 14 receptions for 157 yards ... Added a teamhigh 14 tackles on special teams ... Received special teams game ball at Tennessee on Sept. 26 with two tackles ... Caught three passes for 21 yards at San Diego on Oct. 10 ... Had career-long 56 yard reception vs. Pittsburgh on Dec. 5 ...

2003: Played in all 16 games for the Buccaneers, starting one game at Carolina ... Recorded seven catches for 68 yards and two touchdowns ... Added nine tackles on special teams ... Had career game at Washington on Oct. 12 with four pass receptions for 28 yards and two

CAT FACT

> Todd earned NFC Special Teams Player of the Week honors in a win against Baltimore on Dec. 29, 2001 with a blocked punt that led to a field goal and one special teams tackle

touchdowns ... Caught season-long 20yard pass on Nov. 2 against New Orleans ... First start of season was on Nov. 9 at Carolina in 50th career game ... Had season-high three special teams tackles vs. Houston on Dec. 14 ...

2002: Saw action in all 16 regular season games, as well as three postseason games, primarily on special teams ... Caught two passes for 26 yards during the season ... Also totaled 16 special teams tackles, fifth-most on the team ... Caught one pass for 10 yards vs. New Orleans on Sept. 8 ... Saw action on special teams along with reserve duty at tight end at Baltimore on Sept. 15 ... Caught one pass for 16 yards vs. St. Louis on Sept. 23 while seeing the majority of his action on special teams ... Added one solo tackle ... At Cincinnati on Sept. 29 totaled three special teams tackles ... Led the Bucs in special teams tackles with two vs. Cleveland on Oct. 13 ... Totaled two special teams tackles at Philadelphia on Oct. 20 ... Saw action primarily on special teams vs. Minnesota on Nov. 3, adding two tackles ... Saw action primarily on special teams at New Orleans on Dec. 1 with one special



teams tackle ... Saw action on special teams vs. Atlanta on Dec. 8 and recorded one special teams tackle ... Saw action on special teams vs. San Francisco in the NFC Divisional game on Jan. 12, at Philadelphia in the NFC Championship Game on Jan. 19, and vs. Oakland on Jan. 26 in Super Bowl XXXVII ...

2001: Played in all 16 games with one start vs. Philadelphia ... Also played in playoff contest ... Posted four receptions for 48 yards ... Added 12 special teams tackles, tied for fourth on the squad, an 11-yard return of a blocked punt for a touchdown at Cincinnati on Dec. 2 and a blocked punt vs. Baltimore on Dec. 29 ... Played on special teams at Green Bay on Nov. 4 before leaving the game due to a mild concussion ... Played biggest game of career at Cincinnati, picking up CB Ronde Barber's blocked punt in the second quarter and rumbling in from 11 yards out for first career score. Also caught first pass of the season for four yards in the third quarter ... Came through again against Detroit on Dec. 9 with key 24-yard reception in the second quarter ... Played huge role against Baltimore on Dec. 29 on special teams with a blocked punt that led to a field goal and added one special teams tackle ... Earned NFC Special Teams Player of the Week honors for efforts ... Started game against Philadelphia on Jan. 6 and posted two catches for 20 yards and one special teams tackle ... Backed up at tight end with one reception for five yards in playoff game at Philadelphia on Jan. 12 ...

2000: Played in nine games as a backup at tight end and on special teams ... Also saw action off the bench in playoff contest ...

Notched one reception for one yard on the year ... Also tallied eight special teams tackles ... Made NFL debut against Chicago (9/10) and grabbed first career reception for one yard ... Notched one special teams tackle in playoff game at Philadelphia on Dec. 31.

COLLEGE: Four-year letterman at Vanderbilt ... Posted 80 career receptions for 1,267 yards and eight TDs ... Caught 25 passes for 361 yards and two scores as a senior ... Named to the SEC's Goodworks Team as a junior ... Finished second on the team with 21 receptions during sophomore season ... Named to freshman All-SEC after leading the Commodores in receiving with 21 catches for 471 yards and three TDs ... First collegiate catch was a 50-yard TD reception versus Notre Dame ... Graduated with a degree in chemistry.

PERSONAL: Married (Susan) with daughter, Lily Kathryn and son, Luke Michael ... Earned all-state honors at running back as a senior at New Palestine (Ind.) High after playing wide receiver as a junior and sophomore ... Rushed for 1,219 yards and caught 14 passes for 12 touchdowns as a senior ... Earned 10 prep letters in football, basketball and track ... Actively supports team community initiatives ... Participates in charity golf tournaments ... Actively supports the charitable efforts of his teammates ... Assisted in the framing of a HabiJax sponsored house with teammates Chris Luzar and Joe Zelenka in 2003 ... Participated in the 2002 Bucs Easter Egg Hunt ... Visited teenagers at the Juvenile Justice Facilities for a roundtable discussion on life decisions in Tampa ... Full name: Todd Yoder.

TODD YODER'S NFL STATISTICS

REGULAR SEASON									
RECEIVING	GP/GS	NO	YDS	AVG	LG	TD			
2000 Tampa Bay	9/ 0	1	1	1.0	1	0			
2001 Tampa Bay	16/ 1	4	48	12.0	24	0			
2002 Tampa Bay	16/ 0	2	26	13.0	16	0			
2003 Tampa Bay	16/ 1	7	68	9.7	20	2			
2004 Jacksonville	16/ 8	14	157	11.2	56	0			
2005 Jacksonville	Injured	reserve	(knee)						
NFL totals: 6 years	73/10	28	300	10.7	56	2			

ADDITIONAL STATISTICS: Special teams tackles: 8 in 2000, 12 in 2001, 15 in 2002, 9 in 2003, 14 in 2004; 11-yard blocked punt return for a touchdown 12/2/01 at Cin.

POSTSEASON

RECEIVING	GP/GS	NO	YDS	AVG	LG	TD	ST	
2000 Tampa Bay	1/ 0	0	0	0.0	0	0	1_	
2001 Tampa Bay	1/ 0	1	5	5.0	5	0	0	-
2002 Tampa Bay	3/ 0	0	0	0.0	0	0	0	
NFL totals: 6 years	5/ 0	1	5	5.0	5	0	115	No.
				100	i i	L		

BIRTHPLACE: C

HOW ACQUIRED:

CLEVELAND, OHIO
VETERAN FREE AGENT 2001

NFL EXPERIENCE: 8TH YEAR

88 JOE ZELENKA TIGHT END/LONG SNAPPER

GAMES PLAYED/STARTED: 1999 (13/0), 2000 (16/0), 2001 (16/0), 2002 (16/0), 2003 (16/0), 2004 (16/0), 2005 (16/0)

NFL TOTALS: 108 games, 0 starts JAGUARS TOTALS: 80 games, 0 starts

TRANSACTIONS: Originally signed as an undrafted rookie free agent by San Francisco on 4/23/99 ... Traded to Washington from San Francisco on 4/17/00 ... Waived by Washington on 3/14/01 ... Signed as a veteran free agent on 8/13/01.

PRO: Veteran long-snapper and reserve tight end ... Considered one of NFL's best long snappers ... Experienced seventhyear pro has played in 93 games in last six seasons for San Francisco 49ers (13 games), Washington Redskins (16 games) and Jaguars (64 games) ... Has active streak of five straight seasons of 16 games played and 80 consecutive games ... Has missed only three games in six year career ... Undrafted rookie in 1999 has not missed a game each of last five years, including 64 straight appearances with Jaguars ... Joined team midway through 2001 training camp and took over all snapping duties (placekicks and punts) for entire season ...

2005: Served as team's long snapper for placekicks and punts in 16 games for the fifth consecutive season without missing a game ... Snapped to Josh Scobee for all placekicks and veteran Chris Hanson punted in all 16 games ... Recorded two special teams tackles ... Against Houston on Nov. 6, he played in 100th career game ... Had one special teams tackle at Indianapolis on Sept. 18 and atTennessee on Nov. 20 ...

2004: Played as long snapper for placekicks and punts in all 16 games for the fourth consecutive season without missing a game ... Snapped to rookie Josh Scobee for all placekicks and veteran Chris Hanson punted in all 16 games after returning from injury in 2003 ... Snapped for a rookie placekicker for the third-consecutive season (Seth Marler in

CAT FACTS

- Nominated as a finalist for the NFL's Walter Payton Man of the Year in 2004
- Joe teamed up with the Jaguars broadcasting department and filmed a segment called "Joe Z's Easy Three" for use on "Jaguars Weekend" show. Joe interviewed players each week
- > Joe was named the 2003 Jaguars/ Morgan Stanley Community Leader of the Year. As a result, the University of Florida Foundation received a \$3,000 donation on his behalf

2003 and Hayden Epstein in 2002) ... Recorded two special teams tackles ... Played in 90th career game vs. Chicago on Dec. 12 ...

2003: Played as long-snapper for placekicks and punts in all 16 games for the third consecutive season ... Snapped to rookie Seth Marler for all placekicks, but had two punters. Chris Hanson punted in the first five games and Mark Royals played in the final 11 games ...

2002: Played as long snapper for placekicks and punts in all 16 games ... Marked second straight Jaguars season and third consecutive NFL season in which he had not missed a game ... Snapped to Chris Hanson all season (team's punter who held for placekicks), but had four placekickers to work with throughout the year (Hayden Epstein,

VETERANS

MEHEZ

206



Tim Seder, Richie Cunningham and Danny Boyd) ... Only offensive action all season was Dec. 15 at Cincinnati, when he played as second tight end in the goal-line offense ... Made one tackle on special teams in Dec. 29 season finale at Indianapolis ...

2001: Handled all snapping duties for placekicks and punts ... Played in all 16 games for second straight season ... Signed by Jaguars on Aug. 13, midway through training camp ... Made careerhigh five special teams tackles (10/7 at Seattle, 10/28 at Baltimore, 11/18 at Pittsburgh, 11/25 vs. Baltimore, 12/9 at Cincinnati) ... Saw limited action at tight end on Dec. 9 at Cincinnati and Dec. 23 at Minnesota ... Had been waived by Washington Redskins on March 15 ...

2000: Played in all 16 games for first time in career ... Handled long-snapping duties all season for Washington Redskins (138 total snaps) ... Made four special teams tackles ... Acquired by Redskins in a trade with 49ers on Draft Day (April 17) in exchange for TE Eric Johnson ...

1999: Played in 13 games for San Francisco 49ers handling long-snapping duties ... Recovered a muffed punt on Sept. 27 at Arizona and had one special teams tackle a week later vs. Tennessee ... Suffered a compound dislocation of his left thumb on Dec. 12 vs. Atlanta and was inactive for season's final three games ... Signed as an undrafted rookie by 49ers on April 23.

COLLEGE: Four-year letterman ... Totaled 25 receptions for 217 yards in his career ... As a senior in 1998, caught six passes for 38 yards ... Started all 11 games as a jun-

ior and made six catches for 68 yards ... Recorded four receptions for 41 yards as a sophomore, and nine catches for 70 yards as a freshman ... Saw extensive playing time on special teams as a long-snapper ... Graduated in 1999 with a degree in history.

PERSONAL: Married (Rebekah) with newborn twins, Benjamin and Grace ... Lives in Jacksonville ... Attended Cleveland Benedictine High, where he played six different positions during his tenure ... Earned second-team All-State honors as a senior and received Coaches Award for overall effort ... Named the 2003 Jaguars/Morgan Stanley Community Leader of the Year. As a result, the University of Florida Foundation received a \$3,000 donation on his behalf ... Plays an active role in supporting our armed forces both locally and internationally. Spent 10 days in 2004 at Thule Air Base in Greenland visiting with troops, and spearheads an initiative encouraging his teammates to join him in honoring military personnel based in Jacksonville. On Tuesdays in 2004, he helped construct homes for HabiJax, the world's largest Habitat for Humanity affiliate ... Co-hosted the Jaguars Foundation's Straight Talk program, which seeks to reduce teen pregnancy and HIV/AIDS, in collaboration with local TV affiliates ... Makes visits to local and to Wolfson Children's schools Hospital Supports Jaguars Foundation's Playbooks ... Actively supports team community initiatives ... Participates in charity golf tournaments ... Actively supports the charitable efforts of his teammates ... Full name: Joseph John Zelenka.

NFL STATISTICS: Special teams tackles: 1 in 1999, 4 in 2000, 5 in 2001, 1 in 2002, 5 in 2003, 2 in 2004, 2 in 2005; 1 fumble recovery in 1999

PRONUNCIATION GUIDE

Khalif Barnes	kah-LEEF
Jorge Cordova	HOR-hay
David Garrard	guh-RARD
Nick Greisen	ĞRISE-uhn
Brian Iwuh	EE-woo
Vince Manuwai	MAH-new-why
Rashean Mathis	rah-SHFFN


Ted Monachino ... mon-ah-KEEN-oh Chris Naeole ... nay-OH-lee Alvin Pearman ... PEER-man Josh Scobee ... SKO-bee Gerald Sensabaugh ... SENS-uh-bah George Wrighster ... RYE-ster Joe Zelenka ... zuh-LINK-uh











BIRTHPLACE:

LONG BEACH, CALIFORNIA

HOW ACQUIRED: 1ST ROUND OF 2006 DRAFT

28TH OVERALL SELECTION

89 MARCEDES LEWIS

Outstanding playmaker with great size and athletic ability ... Highest drafted tight end in Jaguars history, only fourth overall, and first since George Wrighster in 2003 ... Winner of 2005 Mackey Award, given to the nation's top tight end ... First UCLA player drafted by the Jaguars ... Second tight end taken in the 2006 draft behind Maryland's Vernon Davis (6th overall) ... Former basketball player who was heavily recruited in college.

COLLEGE: Started 32 of 49 games in four seasons at UCLA ... Selected as 2005 Mackey Award recipient, given to nation's top tight end ... Holds school record for tight ends with career totals of 126 receptions for 1,571 yards and 21 touchdowns ... 126 receptions rank ninth overall in school history ... His 21 receiving touchdowns are surpassed only by J.J. Stokes (28, 1991-94) on UCLA's all-time record chart ... Recorded 58 receptions as a senior which tied Danny Farmer (1998) for second on the school's single-season record list behind Freddie Mitchell (77, 2000) ...

2005: Recipient of Mackey Award, presented annually to the nation's top tight end ... Unanimous All-America and All-Pac 10 selection ... Started all 12 games and led team with 58 receptions for 741 yards and 10 touchdowns ... Set school single-season record by a tight end with 741 receiving yards and the 58 receptions rank tied for second ... Was second among Division I-A tight ends with 4.83 receptions per game ... Had 10 receptions of 20-plus yards ... Averaged 61.8 receiving yards a game ...

2004: Started 10 of 12 games as a junior ... Voted All-Pac 10 second-team by the

coaches ... Was one of three finalists for the Mackey Award, given to the top tight end in the nation ... Recorded team-high seven receiving touchdowns ... Ranked third with 32 receptions for 402 yards ...

2003: Played in 13 games with eight starts ... Finished second on team with 30 receptions for 377 yards and three touchdowns ...

2002: Played in all 12 games with two starts as a true freshman ... Finished with six receptions for 51 yards and one touchdown ... Also saw action on kickoff return and field goal units ... Majored in history

HIGH SCHOOL: Attended Poly (Long Beach, Cal.) High ... Was heavily recruited in basketball where he lettered for three years ... Played quarterback as a freshman before moving to tight end for final three seasons ... Earned Parade All-America, Super Prep Elite 50 and Super Prep All-America as senior ... Had 44 receptions for 710 yards and seven sacks as a defensive end in senior season...

PERSONAL: Single ... Resides in Long Beach, Calif. ... Full name: Marcedes Alexis Lewis.

LEWIS' OFFENSIVE STATISTICS

	RECEIVING	GP/GS	NO	YDS	AVG	LG	TD	
	2002	12/2	6	51	8.5	16	1	
	2003	13/8	30	377	12.6	38	3	
	2004	12/10	32	402	12.6	29	7	
ě	2005	12/12	58	741	12.8	40	10	
	TOTALS	49/32	126	1,571	12.5	40	21	

ADDITIONAL STATISTICS: 2 kickoff returns for 1 yard in 2002

210

HEIGHT: 5-7 212 WEIGHT:

COLLEGE: **UCLA**

MARCH 3, 1985 BIRTHDATE: BIRTHPLACE: PINOLE, CALIFORNIA

2ND ROUND OF 2006 DRAFT HOW ACQUIRED: **60TH OVERALL SELECTION**



One of the most productive and dangerous all-purpose backs in the collegiate ranks ... Fourth-highest drafted running back by Jacksonville (60th overall) behind Fred Taylor and James Stewart, both first round picks, and Greg Jones (2004, 55th overall) ... Left school following his junior season ... Only fifth player in school history to lead the team in rushing in all three seasons and also served as punt and kickoff returner where he set the school record with 4,688 all-purpose yards.

COLLEGE: Started 22 of 36 games and rushed for 2,503 yards on 481 carries along with 26 touchdowns, the ninth-best career rushing yardage total in school history ... Recorded 64 receptions for 819 yards and seven touchdowns ... Ranked ninth on the school's all-time record list in scoring with 234 points, fourth among non-kickers ... Holds school's record for all-purpose yards with 4,688 yards ... Only player in school history to score five touchdowns in a game, accomplishing that feat twice ... Ranked 13th in nation with 155.26 all-purpose yards average per game as a senior ... Set school's careerrecord with 23.2 yard average on 25 punt returns and ranked second in NCAA history behind Jack Mitchell of Oklahoma (23.6 avg., 1946-48), and his four touchdowns on punt returns broke a school record set by Darryl Henley (1985-88) ... Had 16 career touchdowns of 40-plus yards ... Decided to pass up his junior season to honor the wish of his grandfather, who had a heart attack in the stands at the Rose Bowl during a UCLA game vs. Rice on Sept. 10, 2005 and died shortly afterward ...

ond-team honors as running back ... Started all 12 games and led the team in rushing for third consecutive season with 914 vards and 13 touchdowns on 186 carries (4.9 avg.) ... Ranked fourth on the club with 31 receptions for 453 yards and four touchdowns ... Set NCAA single-season record with a 28.5 average on 15 punt returns, breaking the previous record of 25.9 yards per return by Bill Blackstock of Tennessee in 1951 ... Compiled a school single-season record 427 yards and three touchdowns on punt returns ... The 28.5 punt return average broke the Pac-10 record of 26.2 yards by Sam Brown of UCLA in 1954 ... Ranked eighth in the nation in scoring with 120 points ... Ranked 13th in nation with a 155.25 (1,863) all-purpose yards average per game ... Totaled 24 plays of 20-plus yards (six rushes, five punt returns, 12 receptions and one kickoff return) and eight resulted in touchdowns ... Scored the game-winning touchdown in wins over Washington, California and Washington State ...

all-purpose back and All-Pac 10 first-team

selection as punt returner and received sec-

2005: Consensus All-America selection as

2004: Second-team All-Pac 10 Conference

JACKSONVILLE JAGUARS 2006 DRAFT CLASS

RD	PICK	PLAYER	POS	нт	WT	AGE	COLLEGE
1	28	Marcedes Lewis	TE	6-6	262	22	UCLA
2	60	Maurice Jones-Drew	RB/KR	5-7	207	21	UCLA
3	80	Clint Ingram	LB	6-2	245	23	Oklahoma
5	160	Brent Hawkins	LB	6-2	240	22	Illinois State
7a	213	James Wyche	DE	6-5	262	24	Syracuse
7b	236	Dee Webb	DB	5-11	186	21	Florida



selection ... Ranked fourth in the Pac-10 and 24th in the nation in all-purpose yards (146.0) despite leaving the Washington State game in the first quarter (after one carry) with a sprained ankle, sitting out the entire Oregon game and seeing limited action versus Southern California ... Ranked third in the conference in rushing with his average of 91.5 yards per game ... Also ranked seventh in the Pac-10 in scoring (6.55 points per game) ... Averaged 15.2 yards on 10 punt returns with a score and would have ranked fourth in the league, but was two returns shy of qualifying ... Averaged 8.19 yards every time he touched the football (1,606 yards on 196 touches) ... Averaged 6.3 yards per rush and five of his eight rushing touchdowns were at least 47 yards (40.63 average, 325 yards), including runs of 62, 58 and 57 yards, finishing with a career-high 1,007 yards on 160 attempts ... Overall, scored 12 touchdowns -- eight rushing, three receiving and one on a punt return ... Added 262 yards on 18 catches (14.6 avg) and 185 vards on seven kickoff returns (26.4 avg) ... At the time of his injury, Drew ranked second in the nation and led the Pac-10 in all-purpose yards (179.75) ... Had nine plays of at least 40 yards (five runs, two receptions, one kickoff return and one punt return) and scored on seven of them ... Had 25 plays of at least 20 yards (13 runs, five receptions, six kickoff returns and one punt return), including nine touchdowns ... His 1,606 all-purpose yards in 11 games rank fifth on UCLA's single-season list ... First player in school history to have at least 100 yards in all four all-purpose categories in the same season ...

2003: Named third-team Freshman All-American and first-team Freshman All-Pac-10 Conference as a kick returner by

The Sporting News ... Selected honorable mention All-Pac 10 as a kick returner by the league's coaches ... Saw action in all 13 games, starting twice (Washington State and Fresno State) ... Played 20 or more snaps in each of the last eight games, including 48 against Fresno State and 46 at USC and Stanford ... Was the team's leading rusher with 582 yards on 135 attempts (4.3 avg) with five touchdowns, becoming the first true freshman to lead the Bruins in rushing since DeShaun Foster in 1998 ... Led the team with seven touchdowns (five rushing and two kickoff returns) ... Ranked second in the Pac-10 and 14th nationally with his kickoff return average of 26.65, gaining 533 yards on 20 attempts ... Also caught fifteen passes for 104 yards ... Majored in history ...

HIGH SCHOOL: Attended De La Salle (Concord, Cal.) High ... Lettered three times in football ... Parade, Prep Star and Super Prep All-America selection who was also a member of the Super Prep Elite 50 team, in addition to earning that publication's FarWest Offensive Player of the Year honors ... Added All-West accolades from Tom Lemming's Prep Football Report and was a Max Emfinger six-star selection as all-purpose back ... Earned Tacoma News Tribune Western 100, firstteam All-State, State Running Back of the Year and Long Beach Press-Telegram Best in the West honorable mention recognition ... Member of a team that extended the school's game winning streak to 138 games ... Gained 1,457 yards rushing, averaging 11.9 yards per attempt, and had 26 total touchdowns in twelve games as a senior ... Four-year member of the track team as a sprinter ...

PERSONAL: Single ... Lives in Antioch, Calif. ... Full name: Maurice Christopher Jones-Drew.

		JON	ES-D	REW	S (ENSIVE S	1/4	ISTI	CS			
	RUSHING 2003 2004 2005 TOTALS	NO 135 160 186 481	YDS 582 1,007 914 2,503	4.3 6.3 4.9 5.2	83 62 64 83	5 8 13 26	2003 2004 2005 TOTALS	15 18 31 64	YDS 104 262 453 819	AVG 6.9 14.6 14.6 12.8	28 57 45 57	0 3 4 7	
这种国际	K.O. RET. 2003 2004 2005 TOTALS	NO 20 7 5 32	YDS 533 185 69 787	AVG 26.6 26.4 13.8 24.6	LG 99 49 20 99	TD 2 0 0 2	PUNT RET. 2003 2004 2005 TOTALS	0 10 15 25	YDS 0 152 427 579	AVG 0.0 15.2 28.5 23.2	0 68 81 81	0 1 3 4	

COLLEGE: OKLAHOMA

6-2

245

HEIGHT:

WEIGHT:

BIRTHPLACE:

BIRTHDATE: MARCH 21, 1983

HOW ACQUIRED: 3RD ROUND OF 2006 DRAFT

80TH OVERALL SELECTION

HALLSVILLE. TEXAS

51 CLINT INGRAM LINEBACKER

Fourth-highest linebacker drafted by the Jaguars, the highest since Eric Westmoreland in 2001 ... First Oklahoma player drafted by the Jaguars ... Expected to compete for starting job at linebacker ... The 80th pick was part of a third-round trade with Dallas ... Two-year starter at Oklahoma under head coach Bob Stoops ... Nephew of former Dallas Cowboys running back Robert Newhouse.

COLLEGE: Started 22 of 46 games ... Recorded 127 tackles (77 solo), seven sacks, 16 tackles for loss, four forced fumbles and two fumble recoveries ... Had five interceptions ... Was named All-Big 12 Conference second-team by the coaches as a senior ...

Selected to All-Big Twelve Conference second-team by the coaches ... Started 11 games at strongside linebacker and was one of four team captains... Missed the UCLA game with a pulled hamstring ... Tallied 61 tackles (35 solo), five sacks and 12 tackles for loss ... Tied the school single-season record for linebackers with five interceptions for 63 yards in returns and one touchdown, breaking the old record set by Carl McAdams (1964) and George Cumby (1978) ... Added two forced fumbles and four passes defensed ... Played a major role on defense that ranked fourth in the nation in rush defense (90.5) and 13th in total defense (306.6) ... Named MVP of the Holiday Bowl vs. Oregon with an interception in the final seconds to seal a victory ...

2004: Started 11 of 13 games at strongside

linebacker ... Ranked fifth on the club with 50 tackles (30 solo), two sacks and four tackles for loss ... Added two forced fumbles and two fumble recoveries ... Had one sack against Oregon and Kansas ... Had one forced fumble and two fumbles recovered vs. Texas ...

2003: Recorded five tackles in 13 games ... Had a season-high two tackles vs. Fresno State ...

2002: Saw action mostly on special teams and had eight tackles as backup LB ... Had season-high three tackles vs. Baylor ... Graduated with a degree in sociology-criminology ...

HIGH SCHOOL: Attended Hallsville (Hallsville, Texas) High ... Rated sixth-best linebacker in the Midlands by Prep Star as a senior ... Registered 100 tackles, three forced fumbles and one interception ... Inducted into "H" (Hallsville) Association Hall of Fame in May of 2005 ... Was first-team all-district (Class 17-4A) as senior ...

PERSONAL: Single ... Lives in Longview, Texas ... Full name: Clint Ingram.

INGRAM'S DEFENSIVE STATISTICS

	GP/GS	TKL	SOLO	ASST	SACKS	TFL	INT	PBU	FF	FR
2002	8/0	11	8	3	0-0	0-0	0-0	0	0	0
2003	13/0	5	4	1	0-0	0-0	0-0	0	0	0
2004	13/11	50	30	20	2-9	4-17	0-0	3	2	2
2005	12/11	61	35	26	5-27	12-43	5-63	4	2	0
TOTALS	46/22	127	77	60	7-36	16-60	5-63	7	4	2

ADDITIONAL STATISTICS: 1 interception for touchdown in 2005



COLLEGE: ILLINOIS STATE

BIRTHDATE: SEPTEMBER 1, 1983

BIRTHPLACE: JERSEYVILLE, ILLINOIS

HOW ACQUIRED: 5TH ROUND OF 2006 DRAFT

160TH OVERALL SELECTION

57 BRENT HAWKINS LINEBACKER

Moves from collegiate position of defensive end to linebacker ... First Illinois State player to be drafted by the Jaguars ... Possesses outstanding speed and ability to get to the quarterback ... Ranked second in the nation with 17 sacks as a senior, setting school and Gateway Conference record ... Was runner-up for Buck Buchanan Award, presented annually to the top defensive player in I-AA football.

COLLEGE: Began career at Purdue before transferring and playing his final two seasons at Illinois State ... Was named Defensive MVP of the Hula Bowl ... Was runner-up for the Buck Buchanan Award in 2005 which is presented annually to the top defensive player in I-AA football ... Selected as CollegeSportsReport.com and Gateway Conference Defensive Player of the Year as a senior ... Recognized as an All-America selection in 2005 by the Walter Camp Foundation, The Sports Network, The Sports Xchange and the Associated Press ...

2005: Ranked second in the nation with 17 sacks and led Division I-AA with 26.5 tackles for loss ... Owns the conference and school single-record for sacks, tackles for loss and forced fumbles (7) ... Started all 11 games and served as team captain ... Two-time winner of Gateway Conference Defensive Player of the Week award ... Set school and conference record with five sacks vs. Northern lowa ... Had eight tackles, five tackles for loss, three sacks, three forced fumbles and one fumble recovery vs. Murray State ...

2004: Played in eight games with five starts .. Missed two games with a broken

finger ... Led Gateway Conference with 1.5 tackles for loss per game ... Led team with 12 tackles for loss and ranked second with three sacks ...

2003: Spent year at Lewis and Clark Community College in Godrey, Ill. ... Played on the basketball team in the preseason ...

2002: Appeared in 10 games as a reserve defensive end for Purdue ... Finished with nine tackles (5 solo), one tackle for loss, one sack and one fumble recovery ... Posted season-high four tackles with one sack at Notre Dame ... Academic All-Big 10 selection ... Was medical redshirt as freshman ... Majored in political science ...

HIGH SCHOOL: Attended Jersey (Godfrey, III.) High ... Recorded career totals of 159 tackles, three sacks, 12 passes defensed, two interceptions and two fumble recoveries ... Selected as first-team all-state and all-conference as senior... Named Metro East Area Player of the Year by St. Louis Post-Dispatch in 2000 ... Saw action as quarterback, wide receiver and defensive end ... Also excelled in basketball and track ...

PERSONAL: Single ... Lives in Alton, III. ... Full name: Brent Lee Hawkins.

HAWKINS' DEFENSIVE STATISTICS

		GP/GS	TKL	SOLO	ASST	SACKS	TFL	INT	PBU	FF	FR	
il.	2002	10/0	9	5	4	1-4	1-4	0-0	0	1	0	
	2003		No	Statistic	s Availa	ble						
8	2004	8/5	22	11	11	3-21	12-39	0-0	4	1	0	
20	2005	11/11	67	41	26	17-87	26.5-120	0-0	3	7	2	
	TOTALS	29/16	98	57	41	22-112	39.5-163	0-0	7	9	2	

HEIGHT: 6-5 WEIGHT: 271

WEIGHT:

COLLEGE: SYRACUSE

BIRTHDATE: BIRTHPLACE: **APRIL 19, 1982**

HOW ACQUIRED:

7TH ROUND OF 2006 DRAFT

ROOSEVELT, NEW YORK

213TH OVERALL SELECTION

90 JAMES WYCHE DEFENSIVE END

Named Defensive Most Valuable Player at 2006 East-West Shrine Game ... Four-year starter at Syracuse ... Only second player from Syracuse drafted by the Jaguars (Mark Baniewicz, 2000) and only seventh defensive end drafted in Jaguars history.

COLLEGE: Four-year starter at Syracuse ... Ranked fifth on school's all-time tackles list by a down lineman with 203 ... Tied for sixth on school's all-time tackles for loss record list with 30 for a loss of 119 yards ...

2005: Voted team captain by teammates ... Started all 11 games ... Led club's defensive linemen with 58 tackles and led the team with four forced fumbles ... Was second on team with 6.5 tackles for loss and 4.5 sacks ... Ranked 10th in the nation with 0.36 forced fumbles per game ... Recorded seven tackles, two sacks and one forced fumble in the season-finale at Louisville ... Made four tackles, one tackle for loss and blocked a PAT at Connecticut ...

2004: Started all 12 games for the second consecutive season and totaled 68 tackles (38 solo), 15 tackles for loss, 5.5 sacks and one fumble recovery ... Selected to the All-Big East second-team ... Named Co-Big East Defensive Player of the Week for his performance vs. Connecticut where he tallied seven solo tackles, including four tackles for loss, three sacks and his first career fumble recovery ... Led all down linemen in Big East with 5.7 tackles per game and ranked third with 15 tackles for loss ... Ranked tied for third in Big East with 5.5 sacks ... Had a streak of six consecutive

games with a tackle for loss ... Finished with four tackles with one sack vs. Florida State ...

2003: Started all 12 games ... Also saw action on special teams ... Finished with 37 tackles, four tackles for loss and two sacks ... Made five tackles, including one for a loss, at North Carolina ...

2002: Played in nine games with seven starts and totaled 40 tackles, 4.5 tackles for loss and 1.5 sacks ... 40 tackles ranked second among Syracuse defensive linemen ... Had two tackles and forced a fumble vs. Pittsburgh ... Earned first career start at Temple and led the defensive line with nine tackles ... Redshirted as a freshman ... Graduated with a degree in child family studies ...

HIGH SCHOOL: Attended Roosevelt (Roosevelt, N.Y.) High ... Was all-state and Newsday All-Long Island selection ... Finished career with 162 tackles, 34 sacks, two blocked punts and two interceptions ... Two-year starter ... Played tight end as a senior and recorded 11 receptions for 372 yards and six touchdowns ...

PERSONAL: Single ... Lives in Roosevelt, N.Y. ... Full name: James Joseph Wyche.

WYCHE'S DEFENSIVE STATISTICS

	GP/GS	TKL	SOLO	ASST	TFL	INT	PBU	SACKS	FF	FR
2002	9/7	40	27	13	4.5	0	0	1.5	1	0
2003	12/12	37	31	6	4.0	0	0	2.0	0	0
2004	12/12	68	38	30	15.0	0	0	5.5	0	1
2005	11/11	58	40	18	6.5	0	0	4.5	4	0
TOTALS	44/42	203	136	67	30.0	0	0	13.5	5	1





23 DEE WEBB CORNERBACK

Solid cover cornerback who earned All-SEC first-team honors in 2005 ... Possesses nice combination of speed, toughnes and ball-hawking skills ... Left school following his junior season ... Fifth University of Florida player to be drafted by the Jaguars.

COLLEGE: Two-year starter at Florida ... Started 24 of 35 games and had career totals of 118 tackles (87 solo), five tackles for loss, 24 passes defensed, three forced fumbles and three blocked kicks ...

2005: Selected first-team All-SEC by Associated Press and the NFL Draft Report ... Was selected second-team All-SEC by the coaches ... Ranked sixth on the team with 46 tackles (34 solo) and had one interception... Blocked two kicks and returned only the second defensive extra point for a score in school history vs. South Carolina ... Had two forced fumbles and 13 passes defensed ...

2004: Moved into the starting lineup at cornerback and started all 12 games ... Saw the most plays (924) of any Gator ... Named team's Most Outstanding Defensive Back ... Ranked fourth on the team with 61 tackles (46 solo) and had five tackles for loss ... Blocked a kick and had three passes defensed ... Saw action on kickoff coverage, punt return and field goal blocking team ...

2003: Appeared in 11 games as a true freshman, mostly on special teams ...

Recorded 11 tackles (7 solo) with one forced fumble ...

HIGH SCHOOL: Attended Ed White High in Jacksonville ... Rated the second-best cornerback in the nation by Rivals.com ... Earned USA Today first-team All-America honors ... Selected as Super Prep's Defensive Player of the Year and earned all-state (6A) honors as a senior ... Participated in the Florida-California All-Star Game ... Named Florida Times Union Player of the Year as a senior ... Recorded eight interceptions as a senior and scored a school-record eight times on defense ... Also played quarterback as a senior ... Posted 10 interceptions, returning four for touchdowns, as a junior and rushed for 780 yards as a tailback ... Played cornerback and tailback as sophomore and had eight interceptions and 820 yards rushing ... Competed in track during the summer and qualified for the Junior Olympic team in the 100 meters (10.6) and was on the anchor on the 4x400 relay team ...

PERSONAL: Married (Tiandra) ... Resides in Jacksonville, Fla. ... Full name: Demetrice A. Webb.

WEBB'S DEFENSIVE STATISTICS

	GP/GS	TKL	SOLO	ASST	SACKS	TFL	INT	PBU	FF	FR
2003	11/0	11	7	4	0-0	0-0	0-0	1	1	0
2004	12/12	61	46	15	0-0	5-16	3-30	10	0	1
2005	12/12	46	34	12	0-0	0-0	13	13	2	0
TOTALS	35/24	118	87	31	0-0	5-16	4-27	24	3	1

ADDITIONAL STATISTICS: 3 punt returns for 6 yard in 2005

NDRAFTED ROOK



RICHARD COLLIER OFFENSIVE TACKLE

COLLEGE: Well built offensive lineman who spent the last two seasons at Valdosta State ... Began career at Tyler Junior College ...

2005: Started all year at right tackle ... Earned honorable mention All-America honors and first-team All-conference ...

2004: Started at offensive tackle after transferring from Tyler Junior College ... Helped team win the NCAA Division II National Championship ...

JUNIOR COLLEGE: Played for two seasons at Tyler Junior College in Tyler, Texas ... Majored in criminal justice ...

HIGH SCHOOL: Attended Northwood High in Shreveport, La. ...

PERSONAL: Single ... Lives Shreveport, La. ... Full name: Richard Bernard Collier.



JAMAAL FUDGE FREE SAFETY

COLLEGE: Three-year starter who earned All-Conference honors as a safety ... Played in team-high 49 consecutive games

2005: Started 12 games while earning honorable mention All-Conference ... Tallied 74 tackles and three interceptions ...

2004: Started all 11 games ... Totaled 66 tackles, three interceptions and 10 passes defensed ...

2003: Started all 13 games ... Recorded career-high with 116 tackles, five for a loss, and four interceptions ...

2002: Played in 13 games ... Recorded 27 tackles and two passes defensed ...

2001: Reshirted as a true freshman ... Majored in sports management ...

HIGH SCHOOL: Attended Ed White High in Jacksonville ... Recorded 81 career tackles and nine interceptions ... Named allarea and all-conference as a junior and senior ...

PERSONAL: Single Lives Jacksonville ... Full name: Jamaal Jay Fudae.



HEIGHT: 5-9
WEIGHT: 179
COLLEGE: SAN JOSE STATE
BIRTHDATE: AUGUST 24, 1983
BIRTHPLACE: PASADENA, CALIFORNIA
HOW ACQUIRED: ROOKIE FREE AGENT (2006)

25 TRESTIN GEORGE CORNERBACK

COLLEGE: Four-year letterman at tailback and cornerback ... Scored a touchdown five different ways ...

2005: Played in 11 games, recording 48 tackles and three interceptions ... Returned 16 kickoffs for 436 yards and a TD ...

2004: Played in 11 games ... Recorded 39 tackles and returned 11 kickoffs for 216 yards... Added one punt return for aTD ...

2003: Moved to defense and played in 11 games ... Tallied 40 tackles, two interceptions and one for a touchdown ... Returned

18 kickoffs for 429 yards and aTD ...

2002: Played in seven games rushing for 176 yards and twoTDs ... Added 21 tackles ... Majored in African-American studies ...

HIGH SCHOOL: Rushed for 3,809 yards and 60 touchdowns at St. Mary's High in Berkeley, Calif. ... Also lettered in track ...

PERSONAL: Single ... Lives in Berkeley, Calif. ... Full name: Trestin Delorian George.

HEIGHT: 6-6
WEIGHT: 318
COLLEGE: NORTHEASTERN
BIRTHDATE: MARCH 13, 1983
BIRTHPLACE: WEYMOUTH, MASSACHUSETTS
HOW ACQUIRED: ROOKIE FREE AGENT (2006)

72 RYAN GIBBONSOFFENSIVE TACKLE

COLLEGE: Four-year starter on offensive line ... In 46 career games recorded 36 starts ... Missed one game in career ...

2005: Started all 11 games and earned Chris Midgett Award for team's top lineman ... Named All-Conference first team ...

2004: Started all 11 games ... Earned All-Conference honors after line allowed only 16 sacks on the season ...

2003: Started all 12 games, earning All-Conference honors ... Team set school record with 5,182 total yards ... 2002: Saw action in 12 games, recording four starts ... Missed one game ...

2001: Redshirted as a freshman ... Majored in sociology ...

HIGH SCHOOL: Two-year letterman at Marshfield (Mass.) High ... Named team's Most Improved Lineman as a senior ... Also lettered in golf ...

PERSONAL: Single ... Lives in Marshfield, Mass. ... Full name: Ryan Gibbons.

218

219





15 FELTON HUGGINS WIDE RECEIVER

COLLEGE: Wideout who earned All-America honors as a junior ... Set school records with 162 catches and 2,350 yards ...

2005: Started nine games at wide receiver ... Finished second on the team with 46 receptions for 520 yards and four scores ...

2004: Started all season at wide receiver earning third-team All-America honors ... Set school records with 84 catches for 1,313 yards and 13 touchdowns ...

2003: Finished season with 32 receptions

for 517 yards and five touchdowns after transferring from Grambling ... Caught a TD in four straight games ...

2002: Redshirted as a freshman at Grambling ... Majored in kinesiology ...

HIGH SCHOOL: Threw for 800 yards and 10TDs and collected five interceptions as a senior at Northeast High in Zachary, La. ... Lettered in track and basketball ...

PERSONAL: Single ... Lives in Zachary, La. ... Full name: Felton Taylor Huggins.



59 BRIAN IWUH

COLLEGE: Playmaking linebacker who collected 23 sacks and five interceptions ... Totaled 216 career tackles ...

2005: Started 12 games, finishing with 65 tackles, five sacks and eight fumble recoveries ... Earned All-Conference honors ...

2004: Started 12 games, earning All-Conference honors at linebacker ... Led team with 98 tackles, 14 sacks, four fumble recoveries and two interceptions ...

2003: Started four of 10 games played at safety ... Recorded 32 tackles, three sacks

and one interception ...

2002: Played in three games, starting two ... Recorded 21 tackles, one sack and one interception ... Majored in economics ...

HIGH SCHOOL: Attended Worthing High in Houston ... Earned All-League honors three straight years ... Also lettered in track, basketball and swimming ...

PERSONAL: Single ... Lives in Houston ... Distant cousin of Russell Maryland ... Full name: Brian lwuh.





30 EDORIAN McCULLOUGH CORNERBACK

COLLEGE: Talented defensive back who spent time in three different programs ...

2005: Transferred to Oregon State for senior season, but did not play ...

JUNIOR COLLEGE: Transferred to San Francisco Community College for two seasons... Named All-America after 2004 season ... Led team to California Junior College title ...

2002: Played in 13 games at Texas,

recording 19 tackles, one interception and one forced fumble ... Majored in communications ...

HIGH SCHOOL: Lettered in track and football at North Garland (Texas) High ... Earned All-State honors as senior with 1,756 rushing yards and 16 scores ...

PERSONAL: Single ... Lives in Dallas, Texas ... Full name: Edorian Terrell McCullough.



COLLEGE: Powerful defensive tackle

COLLEGE: Powerful defensive tackle who lettered three seasons at Tennessee ... Left school early as a junior ...

2005: Played in nine games at defensive tackle ... Recorded 13 tackles, three for a loss and three passes defensed ...

2004: Played in all 13 games, starting one contest ... Tallied 13 tackles, two for a loss, and one sack ...

2003: Played in 11 games as a true fresh-

man ... Recorded seven tackles, one for a loss, and one pass defensed ... Majored in arts and sciences ...

HIGH SCHOOL: Attended W.J. Keenan High in Columbia, S.C. ... Named to All-State team ... Recorded nearly 100 tackles and 15 sacks as a senior ...

PERSONAL: Single with sons, Ataeous and Anthony ... Lives in Columbia, S.C. ... Full name: Anthony Dewayne McDaniel.

220





24 MONTELL OWENS RUNNING BACK

COLLEGE: Four-year letterman at Maine playing in 38 games at tailback ...

2005: Started six of 10 games ... Set career-highs with 184 carries for 779 yards and nineTDs ... Had 165 yards receiving ...

2004: Played in nine games, starting one at fullback ... Had 49 rushes for 187 yards and two TDs ... Added 88 yards receiving ...

2003: Played in nine games at tailback ... Rushed for 32 yards on 15 carries ... Returned eight kickoffs for 98 yards ... 2002: Played in 10 games as a freshman and rushed for 40 yards on 10 carries ... Returned 17 kickoffs for 303 yards ... Majored in kinesiology ...

HIGH SCHOOL: Attended Concord High in Wilmington, Del. ... Ran for more than 1,100 yards and 20TDs ... Lettered in baseball and track ...

PERSONAL: Single ... Lives in Wilmington, Del. ... Full name: Montell Ernest Owens.



COLLEGE: Throw for 10 136 yards and 84

COLLEGE: Threw for 10,136 yards and 84 TDs in four seasons at Fresno State ...

2005: Started all 13 games ... Led team with career-highs of 3,335 yards on 265 of 416 passing and 30 touchdowns ...

2004: Started all 12 games ... Passed for 2,099 yards on 173 of 292 attempts with 23 touchdowns ...

2003: Started eight of nine games ... Led team with 1,773 yards passing and 11 touchdowns ...

2002: Started 11 of 14 games ... Led team with 2,929 yards passing and 20 touchdowns on 230 of 403 attempts ...

2001: Redshirted as a freshman ... Graduated in 2005 with a degree in health science ...

HIGH SCHOOL: Attended Woodland (Calif.) High ... Threw for 3,136 yards and 37 touchdowns last two seasons ...

PERSONAL: Married (Vanessa) with son, Paul ... Lives in Woodland, Calif. ... Full name: Paul Francis Pinegar.



HEIGHT: 6-0
WEIGHT: 184
COLLEGE: BOWLING GREEN
BIRTHDATE: APRIL 4, 1983
BIRTHPLACE: PALATKA, FLORIDA
HOW ACQUIRED: ROOKIE FREE AGENT (2006)

17 CHARLES SHARON WIDE RECEIVER

COLLEGE: School's all-time leader in receiving yards and touchdowns ...

2005: Started in 10 games ... Made career-high 74 catches for 1,028 yards and six touchdowns ... Added 26 rushing yards ...

2004: Started all 12 games, recording career-highs with 1,070 receiving yards and 15 touchdowns on 66 receptions ...


2003: Started all 13 games ... Finished second on the team with 59 receptions for 887 yards and 10 touchdowns ...

2002: Played in all 12 games, starting 10 ...Recorded 33 receptions for 465 yards and three touchdowns ...

2001: Redshirted ... Majored in sociology ...

HIGH SCHOOL: Second-team All-State at Palatka (Fla.) High ... Finished senior season with 25 catches for 600 yards ... Also lettered in track and basketball ...

PERSONAL: Single ... Lives in Palatka, Fla. ... Full name: Charles Dunbar Sharon.





2006 NUMERICAL TRAINING CAMP ROSTER

NO	NAME	POS	54	PETERSON, Mike	LB
2	HANSON, Chris	P	55	GREISEN, Nick	LB
4	GOWIN, Toby	Р	57	HAWKINS, Brent	LB
5	GRAY, Quinn	QB	58	CORDOVA, Jorge	LB/DE
7	LEFTWICH, Byron	QB	59	IWUH, Brian	LB
9	GARRARD, David	QB	60	JOSEPH, Carlos	OT
10	SCOBEE, Josh	PK	61	CONNOLLY, Dan	G
11	WILLIAMS, Reggie	WR	62	NORMAN, Dennis	С
12	PINEGAR, Paul	QB	63	MEESTER, Brad	С
13	STAMPS, Fred	WR	64	McDANIEL, Tony	DT
14	HYMES, Randy	WR	65	NAEOLE, Chris	G
15	HUGGINS, Felton	WR	66	ROMBERG, Brett	С
16	EDWARDS, Troy	WR	67	MANUWAI, Vince	G
17	SHARON, Charles	WR	68	FLETCHER, Derrick	OL
18	JONES, Matt	WR	69	BARNES, Khalif	OT
19	WILFORD, Ernest	WR	70	HUNTER, Wayne	OT
20	DARIUS, Donovin	SS	72	GIBBONS, Ryan	OT
21	COUSIN, Terry	СВ	73	McDOUGLE, Stockar	OT
22	TOEFIELD, LaBrandon	RB/KR	74	WILLIAMS, Maurice	OT
23	WEBB, Dee	СВ	75	WILEY, Marcellus	DE
24	OWENS, Montell	RB	76	COLLIER, Richard	OT
25	GEORGE, Trestin	CB	77	WILLIAMS, Mike	OT
26	RICHARDSON, David	CB	78	PATTERSON, Elton	DE
27	MATHIS, Rashean	DB	79	CURRY, Walter	DL
28	TAYLOR, Fred	RB	80	BRADY, Kyle	TE
29	WILLIAMS, Brian	CB	81	HILL, Kahlil	WR
30	McCULLOUGH, Edorian	CB	83	YODER, Todd	TE
31	STARKS, Scott	CB	84	OWENS, Chad	WR/KR
32	JONES-DREW, Maurice	RB/KR	85	HANKTON, Cortez	WR
33	JONES, Greg	FB/RB	86	JONES, Brian	TE
34	PEARMAN, Alvin	RB/KR	87	WRIGHSTER, George	TE
36	WIMBUSH, Derrick	RB/KR	88	ZELENKA, Joe	LS/TE
37	GRANT, Deon	S	89	LEWIS, Marcedes	TE
38	ROBERSON, Chris	CB	90	WYCHE, James	DE
40	ALEXIS, Rich	RB	91	MADDOX, Anthony	DT
41	SORENSEN, Nick	S	92	MEIER, Rob	DT
42	FUDGE, Jamaal	FS	93	McCRAY, Bobby	DE
43	SENSABAUGH, Gerald	S	94	WILLIAMS, Tony	DT
48	ECONOMOS, Andrew	TE	95	SPICER, Paul	DE
50	GILBERT, Tony	LB	96	DAVIS, Jim	DE
51	INGRAM, Clint	LB	97	HAYWARD, Reggie	DE
52	SMITH, Daryl	LB	98	HENDERSON, John	DT
53	THOMAS, Pat	LB	99	STROUD, Marcus	DT



2006 ALPHABETICAL TRAINING CAMP ROSTER

	NAME	POS	НТ	WT	BIRTH	EXP	COLLEGE	HOMETOWN
40	ALEXIS, Rich	RB	6-0	213	3/6/81	1	Washington	Coral Springs, Fla.
69	BARNES, Khalif	ОТ	6-5	325	4/21/82	2	Washington	Spring Valley, Calif.
80	BRADY, Kyle	TE	6-6	280	1/14/72	12	Penn State	New Cumberland, Pa.
76	COLLIER, Richard	OT	6-7	358	10/23/81	R	Valdosta State	Shreveport, La.
61	CONNOLLY, Dan	G	6-4	318	9/2/82	2	SE Missouri St.	St. Louis, Mo.
58	CORDOVA, Jorge	LB/DE	6-1	241	9/25/81	3	Nevada	Murrieta, Calif.
21	COUSIN, Terry	СВ	5-9	185	4/11/75	10	South Carolina	Miami, Fla.
79	CURRY, Walter	DL	6-4	275	6/18/81	1	Albany State	Daytona Beach, Fla.
20	DARIUS, Donovin	SS	6-1	225	8/12/75	9	Syracuse	Camden, N.J.
96	DAVIS, Jim	DE	6-3	275	10/4/81	1	Virginia Tech	Highland Springs, Va.
48	ECONOMOS, Andrew	LS	6-1	250	6/24/82	1	Georgia Tech	Atlanta, Ga.
16	EDWARDS, Troy	WR	5-10	195	4/7/77	8	Louisiana Tech	Shreveport, La.
68	FLETCHER, Derrick	OL	6-6	345	9/9/75	5	Baylor	Houston, Texas
42	FUDGE, Jamaal	FS	5-9	196	5/17/83	R	Clemson	Jacksonville, Fla.
9	GARRARD, David	QB	6-1	240	2/14/78	5	East Carolina	Durham, N.C.
25	GEORGE, Trestin	СВ	5-9	179	8/24/83	R	San Jose State	Berkeley, Calif.
72	GIBBONS, Ryan	OT	6-6	318	3/13/83	R	Northeastern	Marshfield, Mass.
50	GILBERT, Tony	LB	6-0	239	10/16/79	4	Georgia	Macon, Ga.
4	GOWIN, Toby	Р	5-10	167	3/30/75	9	North Texas	Jacksonville, Texas
37	GRANT, Deon	S	6-2	210	3/14/79	7	Tennessee	Augusta, Ga.
5	GRAY, Quinn	QB	6-3	246	5/21/79	3	Florida A&M	Fort Lauderdale, Fla.
55	GREISEN, Nick	LB	6-1	245	8/10/79	5	Wisconsin	Sturgeon Bay, Wisc.
85	HANKTON, Cortez	WR	6-0	200	1/20/81	4	Texas Southern	New Orleans, La.
2	HANSON, Chris	Р	6-2	202	10/25/76	6	Marshall	Senioa, Ga.
57	HAWKINS, Brent	LB	6-2	245	9/1/83	R	Illinois State	Godfrey, III.
97	HAYWARD, Reggie	DE	6-5	285	3/14/79	6	Iowa State	Dolton, III.
98	HENDERSON, John	DT	6-7	325	1/9/79	5	Tennessee	Nashville, Tenn.
81	HILL, Kahlil	WR	6-2	200	3/18/79	1	Iowa	Iowa City, Iowa
15	HUGGINS, Felton	WR	6-2	181	2/15/83	R	Southeastern La.	Zachary, La.
70	HUNTER, Wayne	OT	6-5	303	7/2/81	4	Hawaii	Honolulu, Hawaii
14	HYMES, Randy	WR	6-3	211	8/7/79	5	Grambling	Hitchcock, Texas
51	INGRAM, Clint	LB	6-2	245	3/21/83	R	Oklahoma	Hallsville, Texas
59	IWUH, Brian	LB	6-0	235	3/8/84	R	Colorado	Houston, Texas
86	JONES, Brian	TE	6-3	258	8/23/81	3	ArkPine Bluff	Bastrop, La.
33	JONES, Greg	FB/RB	6-1	255	5/9/81	3	Florida State	Beaufort, S.C.
18	JONES, Matt	WR	6-6	238	4/22/83	2	Arkansas	Fort Smith, Ark.
32	JONES-DREW, Maurice	RB/KR	5-7	212	3/23/85	R	UCLA	Antioch, Calif.
60	JOSEPH, Carlos	OT	6-6	342	7/14/80	1	Miami (Fla.)	Miami, Fla.
7	LEFTWICH, Byron	QB	6-5	242	1/14/80	4	Marshall	Washington D.C.
89	LEWIS, Marcedes	TE	6-6	265	5/19/84	R	UCLA	Lakewood, Calif.
91	MADDOX, Anthony	DT	6-1	305	11/22/78	2	Delta State	Funston, Ga.
The same of the sa	D. D.	1111111						



	MANUWAI, Vince	G	6-2		7/12/80	4	Hawaii	Honolulu, Hawaii
27	MATHIS, Rashean	СВ	6-1	195	8/27/80	4		Jacksonville, Fla.
93	McCRAY, Bobby	DE	6-6	261	8/8/81	3	Florida	Miami, Fla.
30	McCULLOUGH, Edorian		5-9	194	1/6/82	R	Texas	Dallas, Texas
64	McDANIEL, Tony	DT	6-7	295	1/20/85	R	Tennessee	Columbia, S.C.
73	McDOUGLE, Stockar		6-6	348	1/11/77	7	Oklahoma	Deerfield Beach, Fla.
63	MEESTER, Brad	С	6-3	300	3/23/77	7	Northern Iowa	Parkersburg, Iowa
92	MEIER, Rob	DT	6-5	298	8/29/77	7	Washington St.	W. Vancouver, B.C.
65	NAEOLE, Chris	G	6-3	330	12/25/74	10	Colorado	Kaaava, Hawaii
62	NORMAN, Dennis	С	6-5	323	1/26/80	5	Princeton	Marlton, N.J.
84	OWENS, Chad	WR/KR	5-7	188	4/3/82	1	Hawaii	Honolulu, Hawaii
24	OWENS, Montell	RB	5-10	219	5/4/84	R	Maine	Wilmington, Del.
78	PATTERSON, Elton	DE	6-2	271	6/3/81	3	Central Florida	Orlando, Fla.
34	PEARMAN, Alvin	RB/KR	5-10	206	8/10/82	2	Virginia	Charlotte, N.C.
54	PETERSON, Mike	LB	6-1	235	6/17/76	8	Florida	Gainesville, Fla.
12	PINEGAR, Paul	QB	6-5	230	3/10/82	R	Fresno State	Woodland, Calif.
26	RICHARDSON, David	СВ	6-0	208	9/9/81	3	Cal Poly-SLO	Los Angeles, Calif.
38	ROBERSON, Chris	СВ	5-11	185	6/3/83	2	Eastern Michigan	Farmington Hills, Mich.
66	ROMBERG, Brett	С	6-2	298	10/10/79	3	Miami (Fla.)	Windsor, Ontario, Canada
10	SCOBEE, Josh	PK	6-1	190	6/23/82	3	Louisiana Tech	Longview, Texas
43	SENSABAUGH, Gerald	S	6-0	218	6/13/83	2	North Carolina	Kingsport, Tenn.
17	SHARON, Charles	WR	6-0	184	4/4/83	R	Bowling Green	Palatka, Fla.
52	SMITH, Daryl	LB	6-2	244	3/14/82	3	Georgia Tech	Albany, Ga.
41	SORENSEN, Nick	S	6-3	210	7/31/78	6	Virginia Tech	Vienna, Va.
95	SPICER, Paul	DE	6-4	296	8/18/75	7	Saginaw Valley St.	Indianapolis, Ind.
13	STAMPS, Fred	WR	6-1	180	12/10/80	1	LaLafayette	New Orleans, La.
31	STARKS, Scott	СВ	5-9	178	6/27/83	2	Wisconsin	St. Louis, Mo.
99	STROUD, Marcus	DT	6-6	306	6/25/78	6	Georgia	Barney, Ga.
28	TAYLOR, Fred	RB	6-1	226	1/27/76	9	Florida	Belle Glade, Fla.
53	THOMAS, Pat	LB	6-2	246	1/26/83	2	North Carolina St.	Miami, Fla.
22	TOEFIELD, LaBrandon	RB/KR	5-11	232	9/24/80	4	Louisiana State	Independence, La.
23	WEBB, Dee	СВ	5-11	186	12/8/84	R	Florida	Jacksonville, Fla.
75	WILEY, Marcellus	DE	6-4	275	11/30/74	10	Columbia	Santa Monica, Calif.
19	WILFORD, Ernest	WR	6-4	218	1/14/79	3	Virginia Tech	Richmond, Va.
29	WILLIAMS, Brian	СВ	5-11	198	7/2/79	5	North Carolina St.	High Point, N.C.
74	WILLIAMS, Maurice	OT	6-5	315	1/26/79	6	Michigan	Detroit, Mich.
77	WILLIAMS, Mike	OT	6-6	370	1/11/80	5	Texas	The Colony, Texas
11	WILLIAMS, Reggie	WR	6-4	214	5/17/83	3	Washington	Tacoma, Wash.
94	WILLIAMS, Tony	DT	6-2	296	7/9/75	9	Memphis	Memphis, Tenn.
36	WIMBUSH, Derrick	RB/KR	6-1	233	8/26/80	2	Fort Valley St.	Mauk, Ga.
87	WRIGHSTER, George	TE	6-3	257	4/1/81	4	Oregon	Van Nuys, Calif.
90	WYCHE, James	DE	6-5	271	4/19/82	R	Syracuse	Roosevelt, N.Y.
83	YODER, Todd	TE	6-4	262	3/18/78	7	Vanderbilt	New Palestine, Ind.
88	ZELENKA, Joe	LS/TE	6-3	265	3/9/76	8	Wake Forest	Cleveland, Ohio



2006 TRAINING CAMP ROSTER BY POSITION

	QUARTERBACKS (4)			DEFENSIVE LINEMEN (1	4)
5	GRAY, Quinn	QB	64	McDANIEL, Tony	DT
7	LEFTWICH, Byron	QB	75	WILEY, Marcellus	DE
9	GARRARD, David	QB		PATTERSON, Elton	DE
9 12	•		78 70		
12	PINEGAR, Paul	QB	79	CURRY, Walter	DL
	RUNNING BACKS (8)		90	WYCHE, James	DE
22	TOEFIELD, LaBrandon	RB/KR	91	MADDOX, Anthony	DT
	•		92	MEIER, Rob	DT
24	OWENS, Montell TAYLOR, Fred	RB	93	McCRAY, Bobby	DE
28	- ,	RB	94	WILLIAMS, Tony	DT
32	JONES-DREW, Maurice	RB/KR	95	SPICER, Paul	DE
33	JONES, Greg	FB/RB	96	DAVIS, Jim	DE
34	PEARMAN, Alvin	RB/KR	97	HAYWARD, Reggie	DE
36	WIMBUSH, Derrick	RB/KR	98	HENDERSON, John	DT
40	ALEXIS, Rich	RB	99	STROUD, Marcus	DT
	WIDE RECEIVERS (11)			LINEBACKERS (9)	
11	WILLIAMS, Reggie	WR	50	GILBERT, Tony	LB
13	STAMPS, Fred	WR	51	INGRAM, Clint	LB
14	HYMES, Randy	WR	52	SMITH, Daryl	LB
15	HUGGINS, Felton	WR	53	THOMAS, Pat	LB
16	EDWARDS, Troy	WR	54	PETERSON, Mike	LB
17	SHARON, Charles	WR	55	GREISEN, Nick	LB
18	JONES, Matt	WR	55 57	HAWKINS, Brent	LB
19	WILFORD, Ernest	WR		•	
81	HILL, Kahlil	WR	58	CORDOVA, Jorge	LB/D
84	OWENS, Chad	WR/KR	59	IWUH, Brian	LB
85	HANKTON, Cortez	WR		DEFENSIVE BACKS (14	1)
	•		20	DARIUS, Donovin	SS
	TIGHT ENDS (5)		21	COUSIN, Terry	СВ
80	BRADY, Kyle	TE	23	WEBB, Dee	СВ
83	YODER, Todd	TE	25	GEORGE, Trestin	CB
86	JONES, Brian	TE		•	СВ
87	WRIGHSTER, George	TE	26	RICHARDSON, David	
		TE	27	MATHIS, Rashean	CB
89	LEWIS. Marcedes			WILLIAMS, Brian	
89	LEWIS, Marcedes		29		CB
89	LEWIS, Marcedes OFFENSIVE LINEMEN (1	15)	30	McCULLOUGH, Edorian	СВ
89 60		1 5) OT	30 31	McCULLOUGH, Edorian STARKS, Scott	CB CB
60	OFFENSIVE LINEMEN (1	OT	30 31 37	McCULLOUGH, Edorian STARKS, Scott GRANT, Deon	CB CB S
60 61	OFFENSIVE LINEMEN (1 JOSEPH, Carlos CONNOLLY, Dan	OT G	30 31 37 38	McCULLOUGH, Edorian STARKS, Scott GRANT, Deon ROBERSON, Chris	CB CB S CB
60 61 62	OFFENSIVE LINEMEN (1 JOSEPH, Carlos CONNOLLY, Dan NORMAN, Dennis	OT G C	30 31 37 38 41	McCULLOUGH, Edorian STARKS, Scott GRANT, Deon ROBERSON, Chris SORENSEN, Nick	CB CB S CB
60 61 62 63	OFFENSIVE LINEMEN (1 JOSEPH, Carlos CONNOLLY, Dan NORMAN, Dennis MEESTER, Brad	OT G C C/G	30 31 37 38 41 42	McCULLOUGH, Edorian STARKS, Scott GRANT, Deon ROBERSON, Chris SORENSEN, Nick FUDGE, Jamaal	CB CB CB FS
60 61 62 63 65	OFFENSIVE LINEMEN (1 JOSEPH, Carlos CONNOLLY, Dan NORMAN, Dennis MEESTER, Brad NAEOLE, Chris	OT G C C/G G	30 31 37 38 41	McCULLOUGH, Edorian STARKS, Scott GRANT, Deon ROBERSON, Chris SORENSEN, Nick	CB CB S CB
60 61 62 63 65 66	OFFENSIVE LINEMEN (1 JOSEPH, Carlos CONNOLLY, Dan NORMAN, Dennis MEESTER, Brad NAEOLE, Chris ROMBERG, Brett	OT G C C/G G	30 31 37 38 41 42	McCULLOUGH, Edorian STARKS, Scott GRANT, Deon ROBERSON, Chris SORENSEN, Nick FUDGE, Jamaal SENSABAUGH, Gerald	CB CB S CB S FS S
60 61 62 63 65 66	OFFENSIVE LINEMEN (1 JOSEPH, Carlos CONNOLLY, Dan NORMAN, Dennis MEESTER, Brad NAEOLE, Chris ROMBERG, Brett MANUWAI, Vince	OT G C C/G G C	30 31 37 38 41 42	McCULLOUGH, Edorian STARKS, Scott GRANT, Deon ROBERSON, Chris SORENSEN, Nick FUDGE, Jamaal	CB CB S CB S FS S
60 61 62 63 65 66 67 68	OFFENSIVE LINEMEN (1 JOSEPH, Carlos CONNOLLY, Dan NORMAN, Dennis MEESTER, Brad NAEOLE, Chris ROMBERG, Brett MANUWAI, Vince FLETCHER, Derrick	OT G C C/G G C	30 31 37 38 41 42	McCULLOUGH, Edorian STARKS, Scott GRANT, Deon ROBERSON, Chris SORENSEN, Nick FUDGE, Jamaal SENSABAUGH, Gerald	CB CB S CB S FS S
60 61 62 63 65 66 67 68	OFFENSIVE LINEMEN (1 JOSEPH, Carlos CONNOLLY, Dan NORMAN, Dennis MEESTER, Brad NAEOLE, Chris ROMBERG, Brett MANUWAI, Vince FLETCHER, Derrick BARNES, Khalif	OT G C C/G G C G G	30 31 37 38 41 42 43	McCULLOUGH, Edorian STARKS, Scott GRANT, Deon ROBERSON, Chris SORENSEN, Nick FUDGE, Jamaal SENSABAUGH, Gerald KICKERS/SPECIALISTS HANSON, Chris	CB CB S CB S FS S
60 61 62 63 65 66 67 68 69 70	OFFENSIVE LINEMEN (1 JOSEPH, Carlos CONNOLLY, Dan NORMAN, Dennis MEESTER, Brad NAEOLE, Chris ROMBERG, Brett MANUWAI, Vince FLETCHER, Derrick BARNES, Khalif HUNTER, Wayne	OT G C C/G G C G G OT	30 31 37 38 41 42 43	McCULLOUGH, Edorian STARKS, Scott GRANT, Deon ROBERSON, Chris SORENSEN, Nick FUDGE, Jamaal SENSABAUGH, Gerald KICKERS/SPECIALISTS HANSON, Chris GOWIN, Toby	CB CB S CB S FS S
60 61 62 63 65 66 67 68 69 70 72	OFFENSIVE LINEMEN (1 JOSEPH, Carlos CONNOLLY, Dan NORMAN, Dennis MEESTER, Brad NAEOLE, Chris ROMBERG, Brett MANUWAI, Vince FLETCHER, Derrick BARNES, Khalif HUNTER, Wayne GIBBONS, Ryan	OT G C C/G G C G G OT OT	30 31 37 38 41 42 43	McCULLOUGH, Edorian STARKS, Scott GRANT, Deon ROBERSON, Chris SORENSEN, Nick FUDGE, Jamaal SENSABAUGH, Gerald KICKERS/SPECIALISTS HANSON, Chris GOWIN, Toby SCOBEE, Josh	CB CB S CB S FS S (5) P P PK
60 61 62 63 65 66 67 68 69 70 72 73	OFFENSIVE LINEMEN (1 JOSEPH, Carlos CONNOLLY, Dan NORMAN, Dennis MEESTER, Brad NAEOLE, Chris ROMBERG, Brett MANUWAI, Vince FLETCHER, Derrick BARNES, Khalif HUNTER, Wayne GIBBONS, Ryan McDOUGLE, Stockar	OT G C C/G G C G OT OT OT	30 31 37 38 41 42 43 2 4 10 48	McCULLOUGH, Edorian STARKS, Scott GRANT, Deon ROBERSON, Chris SORENSEN, Nick FUDGE, Jamaal SENSABAUGH, Gerald KICKERS/SPECIALISTS HANSON, Chris GOWIN, Toby SCOBEE, Josh ECONOMOS, Andrew	CB CB S CB S FS S (5) P P PK LS
60 61 62 63 65 66 67 68 69 70 72 73	OFFENSIVE LINEMEN (1 JOSEPH, Carlos CONNOLLY, Dan NORMAN, Dennis MEESTER, Brad NAEOLE, Chris ROMBERG, Brett MANUWAI, Vince FLETCHER, Derrick BARNES, Khalif HUNTER, Wayne GIBBONS, Ryan McDOUGLE, Stockar WILLIAMS, Maurice	OT G C C/G G C G OT OT OT OT	30 31 37 38 41 42 43	McCULLOUGH, Edorian STARKS, Scott GRANT, Deon ROBERSON, Chris SORENSEN, Nick FUDGE, Jamaal SENSABAUGH, Gerald KICKERS/SPECIALISTS HANSON, Chris GOWIN, Toby SCOBEE, Josh	CB CB S CB S FS S (5) P P PK LS
60 61 62 63 65 66 67 68 69 70 72 73 74	OFFENSIVE LINEMEN (1 JOSEPH, Carlos CONNOLLY, Dan NORMAN, Dennis MEESTER, Brad NAEOLE, Chris ROMBERG, Brett MANUWAI, Vince FLETCHER, Derrick BARNES, Khalif HUNTER, Wayne GIBBONS, Ryan McDOUGLE, Stockar WILLIAMS, Maurice COLLIER, Richard	OT G C C/G G C G OT OT OT OT OT	30 31 37 38 41 42 43 2 4 10 48	McCULLOUGH, Edorian STARKS, Scott GRANT, Deon ROBERSON, Chris SORENSEN, Nick FUDGE, Jamaal SENSABAUGH, Gerald KICKERS/SPECIALISTS HANSON, Chris GOWIN, Toby SCOBEE, Josh ECONOMOS, Andrew	CB CB S CB S FS S (5) P P PK LS
60 61 62 63 65 66 67 68 69 70 72 73 74	OFFENSIVE LINEMEN (1 JOSEPH, Carlos CONNOLLY, Dan NORMAN, Dennis MEESTER, Brad NAEOLE, Chris ROMBERG, Brett MANUWAI, Vince FLETCHER, Derrick BARNES, Khalif HUNTER, Wayne GIBBONS, Ryan McDOUGLE, Stockar WILLIAMS, Maurice COLLIER, Richard	OT G C C/G G C G OT OT OT OT	30 31 37 38 41 42 43 2 4 10 48	McCULLOUGH, Edorian STARKS, Scott GRANT, Deon ROBERSON, Chris SORENSEN, Nick FUDGE, Jamaal SENSABAUGH, Gerald KICKERS/SPECIALISTS HANSON, Chris GOWIN, Toby SCOBEE, Josh ECONOMOS, Andrew	CB CB S CB S FS S (5) P P PK LS
60 61 62 63 65 66 67 68 69 70 72	OFFENSIVE LINEMEN (1 JOSEPH, Carlos CONNOLLY, Dan NORMAN, Dennis MEESTER, Brad NAEOLE, Chris ROMBERG, Brett MANUWAI, Vince FLETCHER, Derrick BARNES, Khalif HUNTER, Wayne GIBBONS, Ryan McDOUGLE, Stockar WILLIAMS, Maurice COLLIER, Richard	OT G C C/G G C G OT OT OT OT OT	30 31 37 38 41 42 43 2 4 10 48	McCULLOUGH, Edorian STARKS, Scott GRANT, Deon ROBERSON, Chris SORENSEN, Nick FUDGE, Jamaal SENSABAUGH, Gerald KICKERS/SPECIALISTS HANSON, Chris GOWIN, Toby SCOBEE, Josh ECONOMOS, Andrew	CB CB S CB S FS S (5) P P P K LS
60 61 62 63 65 66 67 68 69 70 72 73 74	OFFENSIVE LINEMEN (1 JOSEPH, Carlos CONNOLLY, Dan NORMAN, Dennis MEESTER, Brad NAEOLE, Chris ROMBERG, Brett MANUWAI, Vince FLETCHER, Derrick BARNES, Khalif HUNTER, Wayne GIBBONS, Ryan McDOUGLE, Stockar WILLIAMS, Maurice COLLIER, Richard	OT G C C/G G C G OT OT OT OT OT	30 31 37 38 41 42 43 2 4 10 48	McCULLOUGH, Edorian STARKS, Scott GRANT, Deon ROBERSON, Chris SORENSEN, Nick FUDGE, Jamaal SENSABAUGH, Gerald KICKERS/SPECIALISTS HANSON, Chris GOWIN, Toby SCOBEE, Josh ECONOMOS, Andrew	CB CB S CB S FS S FS P P



HOW THE JAGUARS ARE BEING BUILT

VETERAN AND FIRST-YEAR FREE AGENTS (17)

2000: DE Paul Spicer

2001: P Chris Hanson, LS/TE Joe Zelenka 2003: LB Tony Gilbert, S Nick Sorensen 2004: G Derrick Fletcher, C Dennis Norman

2005: CB Terry Cousin, DL Walter Curry, WR Fred Stamps, DE Marcellus Wiley

2006: P Toby Gowin, WR Kahlil Hill, OT Carlos Joseph, DE Elton Patterson, OT Mike

Williams, DT Tony Williams

UNRESTRICTED FREE AGENTS (11)

1999: TE Kyle Brady (transition player)

2002: G Chris Naeole 2003: LB Mike Peterson

2004: S Deon Grant, TE Todd Yoder

2005: DE Reggie Hayward

2006: WR Troy Edwards, LB Nick Greisen, WR Randy Hymes, OT Stockar McDougle, CB

Brian Williams

TRADES (0)

WAIVERS (1)

2006: OT Wayne Hunter

COLLEGE DRAFT (35)

1998: S Donovin Darius, RB Fred Taylor 2000: C Brad Meester. DT Rob Meier

2001: DT Marcus Stroud. OT Maurice Williams 2002: QB David Garrard, DT John Henderson

2003: QB Byron Leftwich, G Vince Manuwai, CB Rashean Mathis, RB LaBrandon Toefield,

TE George Wrighster

2004: LB/DE Jorge Cordova, FB/RB Greg Jones, DT Anthony Maddox, DE Bobby McCray, PK Josh Scobee, LB Daryl Smith, WR Ernest Wilford, WR Reggie Williams

2005: OT Khalif Barnes, WR Matt Jones, WR/KR Chad Owens, RB Alvin Pearman, CB Chris Roberson, S Gerald Sensabaugh, CB Scott Starks, LB Pat Thomas

2006: LB Brent Hawkins, LB Clint Ingram, RB/KR Maurice Jones-Drew, TE Marcedes Lewis, CB Dee Webb, DE James Wyche

ROOKIE FREE AGENTS (21)

2002: QB Quinn Gray

2003: WR Cortez Hankton, C Brett Romberg

2004: RB Rich Alexis, TE Brian Jones, CB David Richardson

2005: G Dan Connolly, DE Jim Davis, LS Andrew Economos, RB Derrick Wimbush

2006: OT Richard Collier, FS Jamaal Fudge, CB Trestin George, OT Ryan Gibbons, WR Felton Huggins, LB Brian Iwuh, CB Edorian McCullough, DT Tony McDaniel, RB Montell

Owens, QB Paul Pinegar, WR Charles Sharon





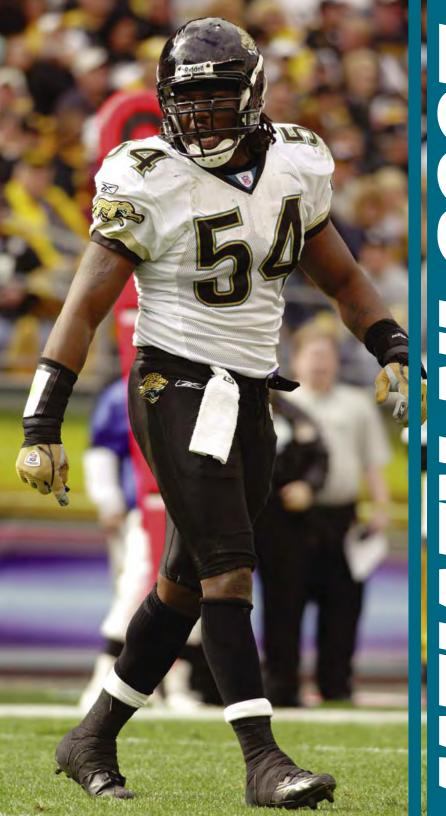
CELEBRATING OUR 31ST YEAR OF EXCELLENCE

- Largest Fleet in the State
- Group Charter Service
- Convention & Employee Shuttle Service
- Airport Transfers
- Extensively Trained Drivers & Staff
- Cellphone & GPS Equipped
- Audio & Video/DVD Equipment



"Where Quality & Service are #1"

3501 W. Beaver St., Jacksonville, FL 32254





2005 FINAL NFL STANDINGS

AMERICAN FOOTBALL CONFERENCE

AFC EAST New England Miami Buffalo New York Jets	W 10 9 5 4	L 6 7 11 12	T 0 0 0 0	PCT .625 .562 .312 .250	PTS 379 318 271 240	OPP 338 317 367 355	AFC 7-5 7-5 5-7 3-9	5-1 3-3 2-4 2-4
AFC NORTH Cincinnati Pittsburgh* Baltimore Cleveland	W 11 11 6 6	L 5 5 10 10	T 0 0 0 0	PCT .688 .688 .375 .375	PTS 421 389 265 232	OPP 350 258 299 301	AFC 7-5 7-5 4-8 4-8	DIV. 5-1 4-2 2-4 1-5
AFC SOUTH Indianapolis Jacksonville* Tennessee Houston	W 14 12 4 2	L 2 4 12 14	T 0 0 0 0	PCT .875 .750 .250 .125	PTS 439 361 299 260	OPP 247 269 421 431	AFC 11-1 9-3 3-9 1-11	6-0 4-2 2-4 0-6
AFC WEST Denver Kansas City San Diego Oakland	W 13 10 9 4	L 3 6 7 12	T 0 0 0 0	PCT .812 .625 .562 .250	PTS 395 403 418 290	OPP 258 325 312 383	AFC 10-2 9-3 7-5 2-10	5-1 4-2 3-3 0-6

NATIONAL FOOTBALL CONFERENCE										
NFC EAST New York Giants Washington* Dallas Philadelphia	W 11 10 9 6	L 5 6 7 10	T 0 0 0	PCT .688 .625 .562 .375	PTS 422 359 325 310	OPP 314 293 308 388	NFC 8-4 10-2 7-5 3-9	DIV. 4-2 5-1 3-3 0-6		
NFC NORTH Chicago Minnesota Detroit Green Bay	W 11 9 5 4	L 5 7 11 12	T 0 0 0 0	PCT .688 .562 .312 .250	PTS 260 306 254 298	OPP 202 344 345 344	NFC 10-2 8-4 3-9 4-8	DIV. 5-1 5-1 1-5 1-5		
NFC SOUTH Tampa Bay Carolina* Atlanta New Orleans	W 11 11 8 3	L 5 5 8 13	T 0 0 0 0	PCT .688 .688 .500 .188	PTS 300 391 351 235	OPP 274 259 341 398	9-3 8-4 5-7 1-11	DIV. 5-1 4-2 2-4 1-5		
NFC WEST Seattle St. Louis Arizona San Francisco	W 13 6 5 4	L 3 10 11 12	T 0 0 0 0	PCT .812 .375 .312 .250	PTS 452 363 311 239	OPP 271 429 387 428	NFC 10-2 3-9 4-8 3-9	DIV. 6-0 1-5 3-3 2-4		

^{*} Wild-Card team

2005 PLAYOFFS

AFC WILD-CARD PLAYOFFS NEW ENGLAND 28, Jacksonville 3 Pittsburgh 31, CINCINNATI 17

AFC DIVISIONAL PLAYOFFS DENVER 27, New England 13 Pittsburgh 21, INDIANAPOLIS 18

AFC CHAMPIONSHIP GAME Pittsburgh 34, DENVER 17

NFC WILD-CARD PLAYOFFS Carolina 23, NEW YORK GIANTS 0 Washington 17, TAMPA BAY 10

NFC DIVISIONAL PLAYOFFS SEATTLE 20, Washington 10 Carolina 29, CHICAGO 21

NFC CHAMPIONSHIP GAME SEATTLE 34, Carolina 14

SUPER BOWL XL at Detroit, Michigan Pittsburgh 21, Seattle 10



GAME 1 JAGUARS 26, SEAHAWKS 14





SEATTLE SEAHAWKS (0-1) 0 14 0 0 — 14 JACKSONVILLE JAGUARS (1-0) 6 7 7 6 — 26

The Jaguars kicked off their 11th season in the NFL with a 26-14 home win at Altel Stadium over the Seathle Seahawks. Alvin Pearman forced a fumble on the opening kickoff and the Jaguars got on the board with a 23-yard Josh Scobee field goal. Scobee connected on a 41-yard field goal on the Jaguars next drive. Seathle's Joe Jurevicius scored on a 33-yard touchdown pass from Matt Hasselbeck early in the second quarter but the Jaguars responded with a 30-yard touchdown pass from Byron Leftwich to Jimmy Smith. The Seahawks finished the half leading 14-13 after Hasselbeck threw his second touchdown pass to Darrell Jackson. Jacksonville dominated the second half on defense allowing only 95 yards of total offense; intercepting two passes and recovering a fumble. The Jaguars held Shaun Alexander to only six yards rushing in the second half. Leftwich connected with Smith for his second touchdown of the game and finished with seven receptions for 130 yards. Scobee finished the scoring with two more field goals of 29 and 41 yards.

TEAM	QTR	TIME	SCORING PLAY	DRIVE, TIME
Jax.	1	11:03	Scobee 23 field goal	7-36; 3:49
Jax.	1	3:49	Scobee 41 field goal	11-57; 5:05
Sea.	2	14:52	Jurevicius 33 pass from Hasselbeck (Brown kick)	8-80; 3:57
Jax.	2	4:17	J. Smith 30 pass from Leftwich (Scobee kick)	5-74; 2:02
Sea.	2	0:47	Jackson 9 pass from Hasselbeck (Brown kick)	7-80; 3:30
Jax.	3	8:39	J. Smith 7 pass from Leftwich (Scobee kick)	12-78; 6:21
Jax.	4	4:32	Scobee 29 field goal	4-4 ; 1:48
Jax.	4	1:55	Scobee 41 field goal	4-8; 1:43

TEAM STATISTICS	SEAHAWKS	JAGUARS
First Downs (Run-Pass-Pen)	20 (5-13-2)	18 (4 -13-1)
Total Yards-Plays-Avg.	322-58-5.6	362-66-5.Ś
Rushing Yards-Attempts-Avg.	97-19-5.1	119-31-3.8
Net Yards Passing (Sacked-Yds)	225 (3-21)	243 (3-15)
Att-Comp-Int	36-21-2	32-18-0
Third Down Conversions (Pct.)	3-9 (33%)	4-13 (31%)
Fourth Down Conversions (Pct.)	0-0 (0%)	0-0 (0%)
Punts-Avg.	5-46.0	4-44.0
Fumbles-Lost	3-3	1-0
Penałties-Yards	5-29	6-31
Time of Possession	25:49	3 4 :11

INDIVIDUAL STATISTICS

JAGUARS RUSHING: Taylor 20-76; M. Jones 2-28; Leftwich 4-9; Toefield 4-4; Pearman 1-2

SEAHAWKS RUSHING: Alexander 14-73; Hasselbeck 2-16; Morris 2-6; Strong 1-2

JAGUARS PASSING: Leftwich 31-17-252; 2 TDs; 0 INTs; M. Jones 1-1-6

SEAHAWKS PASSING: Hasselbeck 36-21-246; 2 TDs; 2 INTs

JAGUARS RECEIVING: J. Smith 7-130 (2 TDs); Williams 4-41; M. Jones 2-22; Taylor 2-14;

Wrighster 1-27; Wilford 1-14; G. Jones 1-10

SEAHAWKS RECEIVING: Engram 8-79; Jackson 6-65 (1 TD); Jurevicius 3-64 (1 TD); Stevens 3-41; Strong 1-(-3)

41, Subing 1-(-3)

Attendance: 65:204 Time: 2:58 82 degrees

GAME NOTES

■ The Jaguars improved to 8-3 on opening day for the NFL's best winning percentage at .727. The Jaguars also improved to 8-3 all-time in their home openers.

■ The Jaguars recorded five turnovers → two interceptions and three fumbles. The only other time the Jaguars finished plus-five in turnover ratio was 9/12/99 vs. San Francisco (three interceptions and two fumbles).







GAME 2 COLTS 10, JAGUARS 3

SEPTEMBER 18, 2005 RCA DOME, INDIANAPOLIS, IND.



JACKSONVILLE JAGUARS (1-1) 0 0 3 0 — 3 INDIANAPOLIS COLTS (2-0) 0 0 0 10 — 10

The Jaguars suffered their first defeat of the season with a 10-3 loss to the Cotts in Indianapolis. The Jaguars defense starred in the low-scoring affair helding Peyton Manning to only 122 passing yards and a rating of 44.9; both the second-lowest marks in his career. Mike Peterson recorded his first interception of the season on the Cotts' first possession. The Jaguars outrushed the Cotts 105 to 44 yards in the first half; but Josh Scobee missed on a 42-yard field goal attempt as the first half was scoreless. The Jaguars scored first in the third quarter on a 28-yard field goal by Scobee after a seven-play; 28-yard drive. In the fourth quarter; the Cotts manufactured a 17-play; 88-yard drive that featured 14 running plays and was capped off with a six-yard touchdown run by Ran Carthon. On the next drive the Cotts' Mike Vanderjagt connected on a 41-yard field goal. The Jaguars attempted to tie the score on their final drive but Byron Leftwich's pass to Jimmy Smith in the endzone fell incomplete as time expired. In the game; Leftwich was sacked six times and Donovin Darius was lost in the second quarter with a knee sprain.

TEAM	QTR	TIME	SCORING PLAY	DRIVE, TIME
Jax.	3	6:59	Scobee 28 field goal	7-23; 3: 4 0
Ind.	4	8:27	Carthon 6 run (Vanderjagt kick)	17-88; 8:59
Ind.	4	1:50	Vanderjagt 41 field goal	9-34; 3:51

TEAM STATISTICS	JAGUARS	COLTS
First Downs (Run-Pass-Pen)	12 (4 -7-1)	18 (10-7-1)
Total Yards-Plays-Avg.	303-59-5.1	268-66- 4 .1
Rushing Yards-Attempts-Avg.	128-24-5.3	146-38-3.8
Net Yards Passing (Sacked-Yds)	175 (6-23)	122 (0-0)
Att-Comp-Int	29-16-0	28-13-1
Third Down Conversions (Pct.)	6-15 (4 0%)	7-16 (44 %)
Fourth Down Conversions (Pct.)	0-0 (0%)	0-0 (0%)
Punts-Avg.	7-45.6	7-46.1
Fumbles-Lost	6-0	0-0
Penaties-Yards	7-60	6-45
Time of Possession	31:20	28:40

INDIVIDUAL STATISTICS

JAGUARS RUSHING: Taylor 16-81; G. Jones 3-29; Leftwich 3-11; M. Jones 2-7 COLTS RUSHING: James 27-128; Rhodes 4-10; Carthon 6-5 (1 TD); Mungre 1-3

JAGUARS PASSING: Leftwich 29-16-198; 0 TDs; 0 INTs COLTS PASSING: Manning 28-13-122; 0 TDs; 1 INT

JAGUARS RECEIVING: Williams 4-38; J. Smith 3-49; Taylor 3-18; Toefield 2-6; B. Jones

1-41; Wilford 1-25; Brady 1-12; M. Jones 1-9

COLTS RECEIVING: James 4-39: Harrison 3-36: Wavne 3-19: Stoklev 2-24: Clark 1-4

Attendance: 56,460 Time: 2:58 Indoors

GAME NOTES

- Jimmy Smith caught three passes for 49 yards including his 800th career reception. He became only the 12th player in NFŁ history to reach that plateau.
- The Jaguars held the Cotts scoreless for three quarters. The Cotts had not been held scoreless for three consecutive quarters since November 3, 2002 against Tennessee.





GAME 3 JAGUARS 26, JETS 20 (OT) SEPTEMBER 25. 2005

THE MEADOWLANDS, EAST RUTHERFORD, N.J.

JACKSONVILLE JAGUARS (2-1) 3 7 3 7 6 26 **NEW YORK JETS (1-2)** 20

The Jaquars defeated the New York Jets 26-20 on a game-winning 36-yard touchdown pass from Byron Leftwich to Jimmy Smith in overtime at the Meadowlands. The Jaguars began the scoring in the first quarter with a Josh Scobee 32-yard field goal. In the second quarter, Leftwich led the Jaguars on an 11-play; 65-yard drive that was capped off by a 21-yard touchdown pass to Ernest Wilford. The Jets took the ensuing kickoff and drove 80 yards with Jerald Sowell scoring on a one-yard touchdown run. The Jaguars forced New York to punt on the first series of the second half after Paul Spicer and Reggie Hayward collected back-to-back sacks of Chad Pennington. Spicer recorded a team-record three sacks on the day. Leftwich was sacked by John Abraham two plays later and James Reed returned the Leftwich fumble 33 yards for a touchdown. The Jaguar's cut the lead to 14-13 after Scobee connected on his second field goal from 40 yards. Rookie Gerald Sensabaugh recovered a fumble on a muffed punt and four plays later Fred Taylor scored on a three-yard touchdown run on the first play of the fourth quarter. On the day, Taylor carried the ball a team-record 37 times for 98 yards. The Jets scored on two Mike Nugent field goals - 35 and 25 yards - with the second forcing overtime. Both teams began the overtime with interceptions and after forcing the Jets to punt on their third drive; Leftwich threw 36 yards for the game-winner.

TEAM	QTR	TIME	SCORING PLAY	DRIVE, TIME
Jax.	1	4:37	Scobee 32 field goal	8-29; 4:26
Jax.	2	5:50	Wilford 21 pass from Leftwich (Scobee kick)	11-65; 6:17
NYJ	2	1:51	Sowell 1 run (Nugent kick)	8-80; 3:59
NYJ	3	12:17	Reed 33 fumble return (Nugent kick)	
Jax.	3	5:05	Scobee 40 field goal	12-58; 7:12
Jax.	4	14:57	Taylor 3 run (Scobee kick)	4-16; 2:05
NYJ	4	9:43	Nugent 35 field goal	9-43; 5:14
NYJ	4	1:14	Nugent 25 field goal	6-14; 1:48
Jax	5	8:55	J. Smith 36 pass from Leftwich	3-34; 1:29

TEAM STATISTICS	JAGUARS	JETS
First Downs (Run-Pass-Pen)	16 (8-7-1)	12 (4 -5-3)
Total Yards-Plays-Avg.	308-73-4.2	168-51-3.3
Rushing Yards-Attempts-Avg.	139-47-3.0	89-25-3.6
Net Yards Passing (Sacked-Yds)	169 (2-8)	79 (4 -16)
Att-Comp-Int	2 4 -16-1	22-11-2
Third Down Conversions (Pet.)	10-20 (50%)	3-12 (25%)
Fourth Down Conversions (Pet.)	1-1 (100%)	0-0 (0%)
Punts-Avg.	`6-50.Ó	7- 4 8.6
Fumbles-Lost	3-2	3-1
Penakies-Yards	9-85	6-44
Time of Possession	40:31	25:34

INDIVIDUAL STATISTICS

JAGUARS RUSHING: Taylor 37-98 (1 TD); Pearman 4-22; Leftwich 2-12; G. Jones 4-7 JETS RUSHING: Martin 18-67; Pennington 3-15; Blaylock 3-6; Sowell 1-1 (1 TD) JAGUARS PASSING: Leftwich 23-16-177; 2 TDs; 1 INT; M. Jones 1-0-0 JETS PASSING: Pennington 19-9-76; 0 TD; 2 INTs; Fiedler 3-2-19; 0 TD; 0 INT JAGUARS RECEIVING: R. Williams 5-54; M. Jones 4-31; J. Smith 2-41 (1 TD); Wilford 2-35 (1 TD): B. Jones 2-8: Pearman 1-8

JETS RECEIVING: Coles 4-17; Baker 3-45; Martin 2-4; McCareins 1-16; Chrebet 1-13 Time: 3:23

69 degrees

GAME NOTES

■ Paul Spicer recorded his first career multi-sack game with his three sacks. The three also tie the team record set two times by John Henderson against Philadelphia on 10/6/02 and Kelvin Prichett vs. Cincinnati on 10/5/97.

Rashean Mathis collected his eighth career interception as a Jaguar and moved into a tie

for third place in team history with Chris Hudson.

Attendance: 77:422







GAME 4 BRONCOS 20, JAGUARS 7

OCTOBEŘ 2, 2005 ALLTEL STADIUM, JACKSONVILLE, FLA.



DENVER BRONCOS (3-1) 0 14 0 6 — 20 JACKSONVILLE JAGUARS (2-2) 0 0 7 0 — 7

The Jaguars were handed their first home loss of the season; 20-7; by the Denver Broncos. The Jaguars were penalized 15 times for 115 yards; rushed for a franchise-record low of 12 yards; and turned the ball over four times in the loss. The first quarter was scoreless after the Broncos missed two field goals - one wide left and the second blocked by Rashean Mathis - and the Jaguars fumbled the ball on a Byron Leftwich sack late midway through the first quarter. On the first series of the second quarter; the Broncos drove 80 yards on 17 plays and Jake Plummer connected with guard Dwayne Carswell for a two-yard touchdown. On the Broncos¹ next drive; Carswell caught his second touchdown of the game on a one-yard pass after an eight-play; 64-yard drive. After the Broncos were forced to punt on the first series of the second half; Leftwich drove the Jaguars 66 yards on five plays that resulted in a 45-yard touchdown pass to Jimmy Smith; who finished with his second 100-yard receiving game of the season and 45th of his career. The Broncos intercepted Leftwich twice in the fourth quarter and Jason Elam converted on field goals of 33 and 42 yards. The Jaguars¹ finat drive of the game resulted in a fumble.

TEAM	QTR	TIME	SCORING PLAY	DRIVE, TIME
Den.	2	6:48	Carswell 2 pass from Plummer (Elam kick)	17-80; 9:15
Den.	2	0:43	Carswell 1 pass from Plummer (Elam kick)	8-64; 3:55
Jax.	3	8:52	J. Smith 45 pass from Leftwich (Scobee kick)	5-66; 2:13
Den.	4	8:48	Elam 33 field goal	7-36; 3:29
Den.	4	2:42	Elam 42 field goal	7-39: 3:22

TEAM STATISTICS	BRONCOS	JAGUARS
First Downs (Run-Pass-Pen)	24 (9-12-3)	13 (1-10-2)
Total Yards-Plays-Avg.	306-73-4.2	241-47-5.1
Rushing Yards-Attempts-Avg.	188-44-4.3	12-11-1.1
Net Yards Passing (Sacked-Yds)	118 (3-18)	229 (2-11)
Att-Comp-Int	26-19-Ó	3 4 -20-2
Third Down Conversions (Pct.)	5-15 (33%)	3-9 (33%)
Fourth Down Conversions (Pct.)	2-2 (100%)	0-0` (0%)
Punts-Avg.	` 4-4 8.Ś	6- 4 1.8
Fumbles-Lost	0-0	4-2
Penakies-Yards	5-30	15-119
Time of Possession	38.05	21:55

INDIVIDUAL STATISTICS

JAGUARS RUSHING: Taylor 8-14; Leftwich 1-3; G. Jones 1-2; M. Jones 1-(-7) BRONCOS RUSHING: Anderson 23-115; Bell 15-60; Adams 1-13; Dayne 2-3; Plummer 3-(-3)

JAGUARS PASSING: Leftwich 34-20-240; 1 TD; 2 INTs BRONCOS PASSING: Plummer 26-19-136; 2 TDs; 0 INTs

JAGUARS RECEIVING: J. Smith 5-109 (1 TD); Pearman 4-42; M. Jones 3-27; Williams 3-22; Wilford 2-17; Taylor 1-13; Wrighster 1-6; G. Jones 1-4

BRONCOS RECEIVING: Smith 4-33; Anderson 3-27; Alexander 3-27; Putzier 2-15; Carswell 2-3 (2 TDs); Letie 1-13; Adams 1-9; Bell 1-6; Sapp 1-5; K. Johnson 1-(-2)

Attendance: 66.045 Time: 3:08 82 degrees

GAME NOTES

- The Jaguars rushed 11 times for 12 yards which ranked as the lowest total in team history. The previous low was 26 yards against Pittsburgh on 10/1/00. The 11 carries tied the lowest in team history matched twice.
- The Jaguars had 15 penalties for 119 yards tying the second-most penalties in a game. They had 15 penalties against the New York Jets on 16/13/96.





GAME 5 JAGUARS 23, BENGALS 20



20

OCTOBÉR 9, 2005 ALLTEL STADIUM, JACKSONVILLE, FLA.

0 7 6 7

CINCINNATI BENGALS (4-1)

JACKSONVILLE JAGUARS (3-2)

The Jaguars defeated the Cincinnati Bengats 23-29 on ESPN Sunday Night Footbath at Attet Stadium. With the win the Jaguars improved to 3-2 and handed the Bengals (4-1) their first loss of the season. The Jaguars began the scoring with a 26-yard touchdown pass from Byron Leftwich to George Wrighster on the Jaguars' opening drive. The Jaguars added a 32-yard Josh Scobee field goal after Derrick Wimbush blocked a Kyle Larson punt in the first quarter. Scobee added a 51-yarder in the second quarter following a nine-play; 54-yard drive. The Bengals scored their first touchdown before halftime when Carson Palmer connected with Chad Johnson on a 14-yard touchdown pass. The Jaguars started the second half with a six-play; 62-yard drive that was capped off with a 11-yard touchdown pass from Leftwich to Ernest Wilford. The Bengals scored on back-to-back series in the third quarter as Shayne Graham connected on field goals from 31 and 48 yards. The second scoring drive came after Wimbush fumbled a kickoff. Scobee tied a team-record with his 53-yard field goal in the fourth quarter as the Jaguars took a 23-13 lead. The Bengals drove 73 yards in three plays late in the fourth quarter and Palmer connected with Chris Henry on a 25-yard touchdown pass. After the Jaguars punted on their next series; the Bengals drove to the Jaguars 45-yard line before Daryl Smith sacked Palmer and forced a fumble which was recovered by Akin Ayodele. The Jaguars ran out the final 1:16 of the game to preserve the victory.

TEAM	QTR	TIME	SCORING PLAY	DRIVE, TIME
Jax.	1	10:31	Wrighster 26 pass from Leftwich (Scobee kick)	5-41; 2:21
Jax.	1	0:50	Scobee 32 field goal	6-20; 3:04
Jax.	2	10:07	Scobee 51 field goal	9-54; 3:52
€in.	2	5:36	C. Johnson 14 pass from Palmer (Graham kick)	9-61; 4:31
Jax.	3	12:16	Wilford 11 pass from Leftwich (Scobee kick)	6-62 ; 2:44
€in.	3	7:05	Graham 31 field goal	10-56; 5:11
€in.	3	4:29	Graham 48 field goal	4-(-9); 2:29
Jax.	4	9:45	Scobee 53 field goal	8-26; 4:35
€in.	4	5:16	Henry 25 pass from Palmer (Graham kick)	3-73: 1:29

TEAM STATISTICS	BENGALS	JAGUARS
First Downs (Run-Pass-Pen)	20 (6-12-2)	19 (8-7-4)
Total Yards-Plays-Avg.	364-61-6.0	342-61-5.6
Rushing Yards-Attempts-Avg.	132-26-5.1	181-37-4.9
Net Yards Passing (Sacked-Yds)	232 (2-7)	161 (0-0)
Att-Comp-Int	33-22-0	24-10-0
Third Down Conversions (Pet.)	4-13 (31%)	2-11 (18%)
Fourth Down Conversions (Pct.)	0-1 (0%)	0-0 (0%)
Punts-Avg.	6-36.0	5-39.8
Fumbles-Lost	2-1	1-1
Penakies-Yards	12-9 4	10-98
Time of Possession	30:35	29:25

INDIVIDUAL STATISTICS

JAGUARS RUSHING: Taylor 24-132; G. Jones 4-24; Pearman 3-15; Williams 1-10; Leftwich 5-0

BENGALS RUSHING: R. Johnson 18-76; Perry 7-55; Palmer 1-1

JAGUARS PASSING: Leftwich 24-10-161; 2 TDs; 0 INTs BENGALS PASSING: Palmer 33-22-239; 2 TDs; 0 INTs

JAGUARS RECEIVING: J. Smith 3-43; Williams 2-41; Wrighster 2-40 (1 TD); Pearman 1-19;

Wilford 1-11 (1 TD); Brady 1-7

BENGALS RECEIVING: 6. Johnson 5-52 (1 TD); Henry 3-85 (1 TD); Schobel 3-23; Walter 3-17; Washington 2-30; Perry 2-21; R. Johnson 2-7; Kelly 1-5; J. Johnson 1-(-1)

Attendance: 66,137 Time: 3:13 80 degrees

GAME NOTES

■ With the win the Jaguars improved to 11-9 in prime time games and 9-5 in prime games at home.







GAME 6 JAGUARS 23, STEELERS 17 (OT)



OCTOBER 16, 2005 HEINZ FIELD, PITTSBURGH, PA.

JACKSONVILLE JAGUARS (4-2) 7 3 7 0 6 — 23 PITTSBURGH STEELERS (3-2) 0 14 0 3 0 — 17

The Jaguars defeated the Steelers 23-17 in Pittsburgh on a dramatic 41-yard interception return for a touchdown by Rashean Mathis in overtime. The Jaguars improved to 4-2 and won their second overtime game of the season. The opening drive for Pittsburgh was stopped after five plays when Terry Cousin intercepted a Tommy Maddox pass. Two series later Mike Peterson intercepted another pass from Maddox: who started in place of Ben Roethlisberger; and the Jaguars converted it into their first touchdown on a seven-yard run by Greg Jones; who started in place of an injured Fred Taylor. The Steelers responded with a four-play; 65-yard drive in which 44 yards came off Jaguars penalties. Maddox connected with Heath Miller on a 15-yard touchdown pass. The Jaguars went three-and-out on the ensuing drive and were forced to punt. Antwaan Randle El returned the punt 72 yards for a touchdown. Mathis partially blocked a punt late in the first half but the Jaguars drive stalled at the one-yard line and Josh Scobee connected on a 23-yard field goal for a 14-10 halftime lead for Pittsburgh. On the opening drive of the second half, Byron Leftwich drove the Jaguars 71 yards capped off with a 10-yard touchdown pass to Matt Jones in the back of the end zone. The Steelers tied the score in the fourth quarter on a Jeff Reed 29-yard field goal but failed to take the lead on their next series when Reed missed from 46 yards. The Jaguars drove 32 yards on 10 plays on their last series of the second half but Leftwich's pass was intercepted by Bryant McFadden in the endzone and sent the game into overtime. The Steelers won the toss and Quincy Morgan returned the kickoff 74 yards. On third down Maddox fumbled the snap and Reggie Hayward recovered the ball. The Jaguars stalled on offense and Chris Hanson recorded his team record-tying ninth punt of the game. Two plays later Mathis ended the game with his interception.

TEAM	QTR	TIME	SCORING PLAY	DRIVE, TIME
Jax.	1	1:12	G. Jones 7 run (Scobee kick)	1-7; 0:07
Pit.	2	14:52	Miller 15 pass from Maddox (Reed kick)	4-65; 1:20
Pit.	2	13:50	Randle El 72 punt return (Reed kick)	
Jax.	2	0:00	Scobee 23 field goal	6-10; 1:43
Jax.	3	11: 4 6	M. Jones 10 pass from Leftwich (Scobee kick)	6-71; 3:14
Pit.	4	9:38	Reed 29 field goal	11-69; 5:14
Jax.	5	11:24	Mathis 41 interception return	

TEAM STATISTICS	JAGUARS	STEELERS
First Downs (Run-Pass-Pen)	17 (6-9-2)	16 (3-7-6)
Total Yards-Plays-Avg.	246-73-3.4	218-60-3.6
Rushing Yards-Attempts-Avg.	93-35-2.7	73-30-2.4
Net Yards Passing (Sacked-Yds)	153 (3-24)	145 (2-9)
Att-Comp-Int	35-19-1	28-11-3
Third Down Conversions (Pct.)	7-19 (37%)	1-12 (8%)
Fourth Down Conversions (Pet.)	0-1` (0%)	0-0 (0%)
Punts-Avg.	9-46.9	6-31.7
Fumbles-Lost	1-9	2-1
Penakies-Yards	10-106	7-80
Time of Possession	36:09	27:27

INDIVIDUAL STATISTICS

JAGUARS RUSHING: G. Jones 18-77 (1 TD); Pearman 15-22; Leftwich 1-1; M. Jones 1-(-7) STEELERS RUSHING: Parker 21-55; Maddox 3-15; Bettis 4-4; Haynes 2-(-1)

JAGUARS PASSING: Leftwich 35-19-177; 1 TD; 1 INT

STEELERS PASSING: Pennington 28-11-154; 1 TD; 3 INTs

JAGUARS RECEIVING: Pearman 5-35; R. Williams 3-50; Smith 3-32; Brady 3-15; M.

Jones 2-20 (1 TD); Wilford 2-15; G. Jones 1-10

STEELERS RECEIVING: Miller 4-72 (1 TD); Randle El 3-27; Morgan 2-33; Haynes 1-11; Wilson 1-11

Attendance: 63,891 Time: 3:09 56 degrees

GAME NOTES

■ Rashean Mathis returned an interception for the game-winning touchdown; which was the first score of his career and the first interception returned for a touchdown by the Jaguars since 11/28/99 when Tony Brackens returned one at Baltimore.



GAME 7 RAMS 24, JAGUARS 21

OCTÓBER 30, 2005 EDWARD JONES DOME, ST. LOUIS, MO



JACKSONVILLE JAGUARS (4-3) 7 7 7 0 — 21 ST. LOUIS RAMS (3-4) 14 3 0 7 — 24

The Jaguars snapped a two-game win streak with a 24-21 road loss to the St. Louis Rams. The Rams jumped out to a quick 7-0 lead after Drew Wahlroos blocked Chris Hanson's punt on the Jaguars opening possession and Brandon Childra returned it 29 yards for the score. The Jaguars responded on the second play of the ensuing drive with a 71-yard touchdown run by Fred Taylor; who finished with a season-high 165 yards in the contest. On the third play of the first offensive drive for St. Louis: Jamie Martin hit Kevin Curtis on a 83-yard touchdown pass: which was the longest touchdown pass against the Jaguars in team history. The Jaguars went scoreless in their next four drives which ended with a fumble; a failed fourth-and-one try; a punt and the first of two missed field goal attempts by Josh Scobee. The Rams also struggled while punting twice and Martin was intercepted twice by Rashean Mathis. The Jaguars put together a seven-play; 63-yard drive off the second interception which was capped off with a 20-yard touchdown pass from Byron Leftwich to Ernest Wilford. Wilford finished the day with six receptions for 145 yards; both career highs. The Rams responded with an eight-play; 51-yard drive and a 41-yard Jeff Wilkins field goal as the half ended. The Jaguars took a 21-17 lead in the third quarter on a 15-yard touchdown pass to Matt Jones; but Leftwich was intercepted by Mike Furrey at the start of the fourth quarter. The Rams scored the eventual game-winning touchdown on a 19-yard touchdown pass to Steven Jackson. The Jaguars failed to tie the score after a 44-yard missed field goal and the Jaguars turned the ball over on downs at the Rams! 45yard line with 1:21 left in the game.

TEAM	QTR	TIME	SCORING PLAY	DRIVE, TIME
StŁ	1	12:47	Chillar 29 blocked punt return (Wilkins kick)	·
Jax.	1	12:24	Taylor 71 run (Scobee kick)	2-71; 0:23
StŁ	1	10:54	Curtis 83 pass from Martin (Wilkins kick)	3-83; 1:30
Jax.	2	2:16	Wilford 20 pass from Leftwich (Scobee kick)	7-63; 4 :32
StŁ	2	0:00	Wilkins 41 field goal	8-51; 2:16
Jax.	3	5:07	M. Jones 15 pass from Leftwich (Scobee kick)	5-66; 2:54
C#L	4	12.45	Jackenn 10 nace from Martin (Wilking kick)	4-30-2-00

TEAM STATISTICS	JAGUARS	RAMS
First Downs (Run-Pass-Pen)	16 (6-10-0)	15 (7-7-1)
Total Yards-Plays-Avg.	427-61-7.0	386-56-6.9
Rushing Yards-Attempts-Avg.	221-28-7.9	200-33-6.1
Net Yards Passing (Sacked-Yds)	206 (2-7)	186 (2-14)
Att-Comp-Int	31-18-1	21-13-3
Third Down Conversions (Pet.)	6-14 (4 3%)	4-12 (33%)
Fourth Down Conversions (Pct.)	1-3 (33%)	0-0 (0%)
Punts-Avg.	3-25.7	5-40.8
Fumbles-Lost	1-1	0-0
Pena lt ies-Yards	4-25	9-59
Time of Possession	31:22	28:38

INDIVIDUAL STATISTICS

JAGUARS RUSHING: Taylor 22-165 (1 TD); Pearman 1-45; Leftwich 1-9; G. Jones 4-2

RAMS RUSHING: Jackson 25-179; Faulk 6-29; Martin 2-(-2) JAGUARS PASSING: Leftwich 31-18-218; 2 TDs; 1 INT RAMS PASSING: Martin 21-13-200; 2 TDs; 3 INTs

JAGUARS RECEIVING: Wilford 6-145 (1 TD); M. Jones 4-38; Smith 2-27; Taylor 2-(-1);

Pearman 2- (-5); Wimbush 1-5; Brady 1-4

RAMS RECEIVING: Curtis 3-105 (1 TD); Looker 3-23; McDonald 2-41; Jackson 2-21 (1 TD); Manumaleuna 2-7; Faulk 1-3

Attendance: 65.251 Time: 2:55 Indoors

GAME NOTES

■ Fred Taylor surpassed 8;900 yards rushing for his career and became the sixth-active player to do so. He rushed for 138 yards in the first half which marked the eighth time he had 100-yards in one half. His 71-yard touchdown run in the first quarter is tied for the second longest run in team history.







GAME 8 JAGUARS 21, TEXANS 14

NOVEMBÉR 6, 2005 ALLTEL STADIUM, JACKSONVILLE, FLA.



HOUSTON TEXANS (1-7) 0 7 7 0 — 14 JACKSONVILLE JAGUARS (5-3) 0 0 7 14 — 21

The Jaguars improved to 5-3 on the season with a 21-14 come-from-behind win over the Houston Texans in an AFC South matchup. The Jaguars scored touchdowns on three consecutive drives in the second half to seal the win at home. The Texans shut out the Jaguars in the first half 7-9 after David Carr connected with Corey Bradford on a 31-yard touchdown pass in the second quarter. The two teams combined for nine punts in the first half. On the Texans' first drive of the second half; Rob Meier sacked Carr and forced a fumble which was recovered by Bobby McCray. Four plays later Byron Leftwich hit Ernest Wilford on a 12-yard touchdown pass. The Texans responded with a 13-play; 84-yard drive capped off by a seven-yard touchdown run by Jonathan Wells on fourth-and-one. The Jaguars again evened the score following a 19-play; 89-yard drive which ended in an eight-yard touchdown run by Leftwich on third down. The Jaguars forced Houston to punt on the next drive and drove 82 yards for the game-winning 12-yard run by Greg Jones. The Texans final drive ended on downs and included two of the Jaguars season-high six sacks.

TEAM	QTR	TIME	SCORING PLAY	DRIVE, TIME
Hou.	2	10:18	Bradford 31 pass from Carr (Brown kick)	10-88 ; 5:19
Jax.	3	8:46	Wilford 12 pass from Leftwich (Scobee kick)	4-29; 1:27
Hou.	3	1:19	Wells 7 run (Brown kick)	13-84; 7:27
Jax.	4	10:48	Leftwich 8 run (Scobee kick)	10-80; 5:31
Jax.	4	2:53	G. Jones 12 run (Scobee kick)	9-82: 4:50

TEAM STATISTICS	TEXANS	JAGUARS
First Downs (Run-Pass-Pen)	17 (7-10-0)	18 (4 -12-2)
Total Yards-Plays-Avg.	279-59-4.7	312-5 4 -5.8
Rushing Yards-Attempts-Avg.	88-23-3.8	98-27-3.6
Net Yards Passing (Sacked-Yds)	191 (6-28)	21 4 (2-4)
Att-Comp-Int	30-22-ó	25-Ì9-Ó
Third Down Conversions (Pct.)	4-12 (33%)	6-12 (50%)
Fourth Down Conversions (Pct.)	1-2 (50%)	0-0 (0%)
Punts-Avg.	Š- 44 .Ó	6-37.8
Fumbles-Lost	5-1	1-0
Penałties-Yards	4-30	6- 4 5
Time of Possession	30:56	29:04

INDIVIDUAL STATISTICS

JAGUARS RUSHING: Taylor 12-48; G. Jones 7-27 (1 TD); Leftwich 4-10 (1 TD); Pearman 2-7; Wimbush 2-6

TEXANS RUSHING: Wells 13-56 (1 TD); Morency 8-24; Carr 2-8

JAGUARS PASSING: Leftwich 25-19-218; 1 TD; 0 INTs TEXANS PASSING: Carr 30-22-219; 1 TDs; 0 INTs

JAGUARS RECEIVING: Pearman 5-34; Wilford 4-89 (1 TD); J. Smith 4-52; M. Jones 3-21; Todar 2 15; Wilford 1 7

Taylor 2-15; Wrighster 1-7

TEXANS RECEIVING: Johnson 9-91; Bradford 5-71 (1 TD); Wells 5-45; Gaffney 1-7;

Armstrong 1-6: Moreney 1-4-1)

Attendance: 64,613 Time: 2:51 79 degrees

GAME NOTES

- Jimmy Smith caught four passes for 52 yards and surpassed Steve Largent for 9th place in NFL history with 821 career receptions. He now has more receptions than every receiver in the Half of Fame.
- Ernest Wilford caught four passes for 89 yards and one touchdown including a 39-yard pass which is the second-longest of his career. It was his second consecutive game with a touchdown reception.





GAME 9 JAGUARS 30, RAVENS 3

NOVEMBER 13, 2005 ALLTEL STADIUM, JACKSONVILLE, FLA



BALTIMORE RAVENS (2-7) 3 0 0 0 — 3 JACKSONVILLE JAGUARS (6-3) 0 10 7 13 — 30

The Jaguars defeated the Bałtimore Ravens 30-3 at Alltel Stadium for their second straight win. The Jaguars dominated all three phases of the game and ended a streak of 58 consecutive games without scoring 30 points. Greg Jones; who got the start in place of an injured Fred Taylor; rushed for his first career100-yard game and Matt Jones recorded his first career 100-yard game. The Ravens scored their only points of the game on a 41-yard Matt Stover field goal on their opening drive of the first quarter. The Ravens final 11 drives ended with seven punts; three interceptions and a failed fourth down attempt. The Jaguars scored their first touchdown on a 32-yard touchdown pass to Jones from Byron Leftwich in the second quarter. Josh Scobee ended the first half with a 48-yard field goal to give the Jaguars a 10-3 lead. The Jaguars drove 92-yards on 13-plays for a touchdown off the first of two Terry Cousin interceptions. Greg Jones scored on a one-yard run. Jones finished with 106 yards on 25 carries. Following two three-and-out drives for Baltimore; Josh Scobee connected on two field goals from 33 and 26 yards. Mike Peterson ended the Jaguars scoring with a 26-yard interception returned for a touchdown in the final two minutes of the game. The Jaguars finished with three interceptions and four sacks of Kyle Boller.

TEAM	QTR	TIME	SCORING PLAY	DRIVE, TIME
Bał.	1	5:43	Stover 41 field goal	12-39; 7:00
Jax.	2	6:46	M. Jones 32 pass from Leftwich (Scobee kick)	7-78; 3:36
Jax.	2	0:00	Scobee 48 field goal	6-17; 1:48
Jax.	3	2:20	G. Jones 1 run (Šcobee kick)	13-92; 7:04
Jax.	4	11:27	Scobee 33 field goal	8-43; 4:10
Jax.	4	2:40	Scobee 26 field goal	8-54; 3:19
Jax.	4	2:01	Peterson 26 interception return (Scobee kick)	

TEAM STATISTICS	RAVENS	JAGUARS
First Downs (Run-Pass-Pen)	17 (7-10-0)	18 (4 -12-2)
Total Yards-Plays-Avg.	279-59-4.7	312-5 4 -5.8
Rushing Yards-Attempts-Avg.	88-23-3.8	98-27-3.6
Net Yards Passing (Sacked-Yds)	191 (6-28)	214 (2-4)
Att-Comp-Int	30-22-ó	25-Ì9-Ó
Third Down Conversions (Pct.)	4-12 (33%)	6-12 (50%)
Fourth Down Conversions (Pet.)	1-2 (50%)	0-0` (0%)
Punts-Avg.	S-44. 0	6-37.8
Fumbles-Lost	5-1	1-0
Penakies-Yards	4-30	6-45
Time of Possession	30:56	29:04

INDIVIDUAL STATISTICS

JAGUARS RUSHING: G. Jones 25-106 (1 TD); M. Jones 2-12; Pearman 3-9; Leftwich 4-3; Toefield 1-3

RAVENS RUSHING: Lewis 14-44; Boller 2-9; Clayton 1-0 JAGUARS PASSING: Leftwich 30-16-211; 1 TD; 0 INTs RAVENS PASSING: Boller 33-19-142; 0 TDs; 3 INTs

JAGUARS RECEIVING: M. Jones 5-117 (1 TD); J. Smith 3-43; Wrighster 2-10; Wimbush 2-

9: Toefield 1-11; Wilford 1-10; G. Jones 1-7; Pearman 1-4

RAVENS RECEIVING: Heap 5-58; Lewis 5-13; Mason 4-63; M. Smith 3-5; Clayton 2-3

Attendance: 66,107 Time: 3:04 75 degrees

GAME NOTES

■ Greg Jones recorded his first career 100-yard game with 25 carries for 106 yards and one touchdown. He is the first Jaguar other than Fred Taylor to rush for 100-yards since Stacey Mack on 12/30/01 vs. Kansas City. He is the fifth Jaguar to rush for 100 yards joining Taylor; Natrone Means; James Stewart and Mack.

■ The three points allowed were the fewest allowed this season and the fewest since 12/12/94 vs. Chicago.







GAME 10 JAGUARS 31, TITANS 28

NOVEMBER 20, 2005 THE COLISEUM, NASHVILLE, TENN.



JACKSONVILLE JAGUARS (7-3) 0 7 14 10 — 31 TENNESSEE TITANS (2-8) 0 14 7 7 — 28

The Jaguars extended their winning streak to three games with a 31-28 victory over the Tennessee Titans in Nashville. After scoring only seven points in the first quarter, the Jaquars erupted for 24 points in the second half. Byron Leftwich threw a career-high three touchdowns and ran for one. The Jaguars added a Josh Scobee 31-yard field goal with 2:38 left in the game to seal the win. Following a scoreless first quarter that saw seven punts and a Kenny Wright interception; the Titans began the scoring in the second quarter when Chris Brown caught a 15-yard touchdown pass from Steve McNair. On the ensuing drive Leftwich connected with Kyle Brady on a one-yard touchdown pass. On the kickoff Pacman Jones returned the ball 85 yards and Brown scored on a one-yard run before halftime. On the opening drive of the second half; the Jaguars tied the score 14-14 after Leftwich scored on a twoyard plunge. On the Jaguars next drive; Leftwich was sacked by Kyle Vanden Bosch and Antwan Odom returned the fumble 27 yards for a touchdown. The Jaguars took control of the game in the middle of the second half when Leftwich threw back-to-back touchdown passes to Ernest Wilford and Matt Jones. The first was 18-yards and the second was a seven-yarder. The Titans were forced into four punts until McNair connected with Roydell Williams on an eight-yard touchdown pass with ten seconds remaining following the Jaguars field goal. The Titans onsides kick attempt failed as time expired.

TEAM	QTR	TIME	SCORING PLAY	DRIVE, TIME
₹en.	2	7:08	Brown 15 pass from McNair (Bironas kick)	12-57; 6:20
Jax.	2	1:10	Brady 1 pass from Leftwich (Scobee kick)	11-80; 5:58
₹en.	2	0:15	Brown 1 run (Bironas kick)	4-11; 0:55
Jax.	3	8:57	Leftwich 2 run (Scobee kick)	11-61; 6:03
₹en.	3	7:08	Odom 27 fumble return (Bironas kick)	
Jax.	3	4:02	Wilford 18 pass from Leftwich (Scobee kick)	7-79; 3:06
Jax.	4	9:21	M. Jones 7 pass from Leftwich (Scobee kick)	11-89; 6:29
Jax.	4	1:52	Scobee 31 field goal	10-31; 2:38
Ten.	4	0:10	Williams 8 pass from McNair (Bironas kick)	7-72 ; 1:42

TEAM STATISTICS	JAGUARS	TITANS
First Downs (Run-Pass-Pen)	22 (5-15-2)	16 (4 -11-1)
Total Yards-Plays-Avg.	295-70-4.2	254-54-4.7
Rushing Yards-Attempts-Avg.	49-30-1.6	63-21-3.0
Net Yards Passing (Sacked-Yds)	246 (2-12)	191 (3-17)
Att-Comp-Int	38-22-0	30-20-1
Third Down Conversions (Pct.)	10-17 (59%)	5-13 (38%)
Fourth Down Conversions (Pet.)	0-0 (0%)	0-0 (0%)
Punts-Avg.	6-50.2	8-46.6
Fumbles-Lost	1-1	0-0
Penakies-Yards	3-15	11-73
Time of Possession	31:54	28:06

INDIVIDUAL STATISTICS

JAGUARS RUSHING: G. Jones 16-33; Garrard 1-12; Leftwich 6-9 (1 TD); Pearman 1-3; Taylor 6-(-8)

TITANS RUSHING: Brown 20-61 (1 TD); McNair 1-2
JAGUARS PASSING: Leftwich 38-22-258; 3 TDs; 0 INTs
TITANS PASSING: McNair 30-20-208; 2 TDs; 1 INT

JAGUARS RECEIVING: Smith 5-89; Wilford 5-47 (1 TD); M. Jones 3-46 (1 TD); Brady 3-

43 (1 TD); Pearman 2-18; G. Jones 2-7; Williams 1-9; Manuwai 1-(-1)

TITANS RECEIVING: Bennett 6-55; Kinney 5-37; Brown 4-58 (1 TD); Roby 2-24; B. Jones 1-21; Williams 1-8 (1 TD); Fleming 1-5

1-21; Wimains 1-6 (1 19); Freining 1-5

Attendance: 69,149 Time: 3:18 56 degrees

GAME NOTES

■ Ernest Wilford caught his fifth touchdown pass of the season and became one of only four Jaguars receivers to have at least five in one season.



GAME 11 JAGUARS 24, CARDINALS 17



NOVEMBER 27, 2005 SUN DEVIL STADIUM, PHOENIX, ARIZ.

JACKSONVILLE JAGUARS (8-3) 7 3 7 7 — 24
ARIZONA CARDINALS (3-8) 0 0 3 14 — 17

The Jaguars extended their winning streak to four games with a 24-17 road victory over the Arizona Cardinals. The Jaguars have won back-to-back road games and four of the last five on the road. The Cardinals began the game with an eight-play; 55-yard drive; but Neil Rackers missed wide left on a 43-vard field goal attempt. On the Jaguars opening drive; quarterback Byron Leftwich injured his ankle and was replaced by David Garrard, who scored a touchdown on a 16-yard run to complete the opening drive. The next seven drives resulted in three punts for each team and one interception by Deon Grant off Kurt Warner. Garrard drove the Jaguars 53-yards on nine-plays capped off by a 30-yard field goal by Josh Scobee. The Jaguars failed to convert a 38-yard field goal in their opening drive of the second half and on the ensuing drive Rackers connected on a 42-yard field goal for the Cardinals first score. Derrick Wimbush returned the next kickoff 91-yards for a touchdown to give the Jaguars a 17-3 lead. Arizona cut the lead to seven after a one-yard touchdown pass from Warner to Eric Edwards. The Jaguars were forced to punt after a 12-play drive; but the Cardinals failed to convert on a fourth-andone play on their next series. On first down, Greg Jones ran 25-yards for the game-winning touchdown for the Jaquars. Warner cut the lead to seven again with a five-yard touchdown pass to Larry Fitzgerald but on the Cardinals final drive Warner was sacked by Akin Ayodele and his fumble was recovered by Jacksonville's Rob Meier.

TEAM	QTR	TIME	SCORING PLAY	DRIVE, TIME
Jax.	1	2:45	Garrard 16 run (Scobee kick)	10-67; 7:43
Jax.	2	2:59	Scobee 30 field goal	9-53; 3:26
Ari.	3	4:00	Rackers 42 field goal	13-47; 5:54
Jax.	3	3:43	Wimbush 91 kickoff return (Scobee kick)	
Ari.	4	13:34	Edwards 1 pass from Warner (Rackers kick)	9-81; 5:09
Jax.	4	4:20	G. Jones 25 run (Scobee kick)	1-25; 0:07
Ari.	4	2:56	Fitzgerald 5 pass from Warner (Backers kick)	4-77-1:24

TEAM STATISTICS	JAGUARS	CARDINALS
First Downs (Run-Pass-Pen)	19 (8-9-2)	23 (2-16-5)
Total Yards-Plays-Avg.	295-61-4.8	368-65-5.7
Rushing Yards-Attempts-Avg.	162-33-4.9	67-16-4.2
Net Yards Passing (Sacked-Yds)	133 (0-0)	301 (3-14)
Att-Comp-Int	28-14-0	46-29-1
Third Down Conversions (Pct.)	8-15 (53%)	3-11 (27%)
Fourth Down Conversions (Pet.)	0-1 (0%)	0-1 (0%)
Punts-Avg.	4-39.0	4-40.0
Fumbles-Lost	0-0	1-1
Pena k ies-Yards	11-81	11-105
Time of Possession	31:41	28:19

INDIVIDUAL STATISTICS

JAGUARS RUSHING: G. Jones 23-78 (1 TD); Garrard 6-61 (1 TD); Toefield 2-9; M. Jones 1-8; Pearman 1-6

CARDINALS RUSHING: Arrington 6-39; Shipp 6-23; Warner 1-5; Boldin 1-4; Jackson 1-2; Fitzgerald 1-(-6)

JAĞUARS PAŚSING: Garrard 26-12-115; 0 TDs; 0 INTs; Leftwich 2-2-18; 0 TDs; 0 INTs

CARDINALS PASSING: Warner 46-29-315: 2 TDs: 1 INT

JAGUARS RECEIVING: Smith 7-70; Wilford 2-28; Pearman 2-21; M. Jones 1-7; Wimbush 1-6; Brady 1-1

CARDINALS RECEIVING: Boldin 10-115; Johnson 5-77; Fitzgerald 4-41 (1 TD); Shipp 3-31; McCoy 2-40; Edwards 2-1 (1 TD); Baxter 1-4; Arrington 1-4. Bergen 1-2

Attendance: 39.198 Time: 3:08 58 degrees

GAME NOTES

■ Derrick Wimbush became the second rookie in team history to return a kickoff for a touch-down with his 91-yard return. He was the first Jaguar to do so since Elvis Joseph returned a kickoff 95 yards on 11/18/91 at Pittsburgh.







JAGUARS 20, BROWNS 14

DECEMBÉR 4, 2005 BROWNS STADIUM, CLEVELAND, OHIO



JACKSONVILLE JAGUARS (9-3) 3 0 17 0 — 20 CLEVELAND BROWNS (4-8) 0 14 0 0 — 14

The Jaguars extended their winning streak to five games with a 20-14 road victory over the Cleveland Browns and finished undefeated in their three-game road trip. The Jaguars fell behind 14-3 at halftime but outscored the Browns 17-0 in the second half on two David Garrard touchdown passes and 71 yards rushing by Greg Jones. He finished with his second 100-yard rushing game of the season. The Browns took the opening drive 44 yards but were stopped on fourth-and-one by the Jaguars defense. Garrard led the Jaguars on a 13play: 68-yard drive that was capped off by a 24-yard Josh Scobee field goal. The Jaguars next three drives ended with two punts and an interception by Brian Russell. Following a punt on their next drive; Browns quarterback Charlie Frye directed three drives of 78; 64; and 59 yards. The first was capped off with a Braylon Edwards 34-yard touchdown and the second ended with a 34-yard missed field goal by Phil Dawson. On the last drive Edwards caught his second touchdown of 17 yards. The Jaguars offense erupted in the second half with three consecutive scoring drives of 40; 42; and 79-yards. On the opening drive Scobee connected on a 29-yard field goal and Garrard threw touchdown passes to George Wrighster and Jimmy Smith. On the Jaguars final drive of the game, Garrard ran 28 yards on third-and-19 to seal the win.

TEAM	I QTR	TIME	SCORING PLAY	DRIVE, TIME
Jax.	1	4:14	Scobee 24 field goal	13-68; 6:46
€le.	2	10:41	Edwards 34 pass from Frye (Dawson kick)	9-78; 5:20
€le.	2	0:44	Edwards 17 pass from Frye (Dawson kick)	4-59; 0:30
Jax.	3	10:13	Scobee 29 field goal	11-40; 4:47
Jax.	3	5:04	Wrighster 9 pass from Garrard (Scobee kick)	6-42; 2:58
.la¥	3	1.11	J. Smith 12 pass from Garrard (Seehee kiek)	4-79-1-58

TEAM STATISTICS	JAGUARS	BROWNS
First Downs (Run-Pass-Pen)	17 (7-8-2)	15 (4 -9-2)
Total Yards-Plays-Avg.	237-59-4.0	303-57-5.3
Rushing Yards-Attempts-Avg.	122-38-3.2	98-32-3.1
Net Yards Passing (Sacked-Yds)	115 (1-1)	205 (5-21)
Att-Comp-Int	20-11-1	20-13-0
Third Down Conversions (Pct.)	5-13 (38%)	4-12 (33%)
Fourth Down Conversions (Pct.)	0-0 (0%)	0-1 (0%)
Punts-Avg.	4-41.3	6-37.2
Fumbles-Łost	0-0	1-0
Pena lties-Yards	5-50	7-97
Time of Possession	29:43	30:17

INDIVIDUAL STATISTICS

JAGUARS RUSHING: G. Jones 27-103; Garrard 9-13; M. Jones 1-3; Pearman 1-3

BROWNS RUSHING: Droughns 30-88; Frye 2-10 JAGUARS PASSING: Garrard 20-11-116; 2 TDs; 1 INT BROWNS PASSING: Frye 20-13-226; 2 TDs; 0 INTs

JAGUARS RECEIVING: Smith 3-49 (1 TD); Wilford 3-36; Wrighster 2-9 (1 TD); Brady 1-

17; G. Jones 1-9; Pearman 1-(-4)

BROWNS RECEIVING: Edwards 5-86 (2 TDs); Bryant 3-63; Jackson 2-15; Northeutt 1-45; Short 1.42; Heiden 1.42

Shea 1-13; Heiden 1-4

Attendance: 70,941 Time: 2:59 28 degrees, snow

GAME NOTES

- The Jaguars had won seven of their last nine road games dating back to 2004. They finished 4-0 against the AFC North this season and 7-2 all-time against the Browns including 5-0 in Cleveland. The Jaguars finished 3-0 on their three-game road trip.
- The Jaguars won five consecutive games for the first time under Del Rio. The last five-game winning streak was in 1999 when the Jaguars won 11 straight from 10/3/99 through 12/19/99.



GAME 13 COLTS 26, JAGUARS 18

DECEMBER 11, 2005 ALLTEL STADIUM, JACKSONVILLE, FLA



INDIANAPOLIS COLTS (13-0) 7 10 6 3 — 26 JACKSONVILLE JAGUARS (9-4) 0 3 0 15 — 18

The Jaguars ended their five-game winning streak with a 26-18 loss to AFC South rival Indianapolis at Attel Stadium. The undefeated Cotts dominated the first three quarters outscoring the Jaguars 23-3 and withstood a late charge by the Jaguars in the fourth quarter. David Garrard led the Jaguars to 15 points in the final five minutes; but the Jaguars failed to stop a third-and-seven conversion with 1:39 remaining in the game. The Cotts opened the game following a six-play Jaguars opening drive. The Cotts marched 89 yards on 11 plays and scored on a nine-yard touchdown pass from Peyton Manning to Marvin Harrison. On the Jaquars third possession; Garrard directed a 12-play; 17-yard drive capped by a 27yard field goal by Josh Scobee. On the ensuing drive Manning and Harrison connected on the first play for a 65 yard touchdown. Fellowing a Jaguars punt, the Colts drove 83 yards in 10 plays but turned the ball over on downs after a failed fake field goal attempt. The Colts added a Mike Vanderjagt 40-yard field goal before the half, the first of his four consecutive field goals. He began the second half with two from 34 and 38 yards. The Jaguars next drive ended after 52 yards when Kyle Brady fumbled at the Colts' 29 yard line. The Colts scored following the turnover on a 46 yarder. The Jaguars began their comeback with a 65-yard drive to start the fourth quarter but Garrard fumbled at the three-yard line. Garrard scored the Jaguars first touchdown on a five-yard run following a Colts punt and Rashean Mathis recovered Scobee's onsides kick. Garrard then drove the Jaguars 71 yards and hit Jimmy Smith on a one-yard touchdown pass. Garrard ran in for the two-point conversion to cut the lead to eight. On the final drive Manning converted on third down to end the game.

TEAM	QTR	TIME	SCORING PLAY	DRIVE, TIME
Ind.	1	4:40	Harrison 9 pass from Manning (Vanderjagt kick)	11-89; 5:59
Jax.	2	14:11	Scobee 27 field goal	6-17; 1:36
Ind.	2	9:21	Harrison 65 pass from Manning (Vanderjagt kick)	1-65; 0:11
Ind.	2	0:00	Vanderjagt 40 field goal	7-35; 0:54
Ind.	3	8:14	Vanderjagt 34 field goal	13-52; 6:46
Ind.	3	0:45	Vanderjagt 38 field goal	13-62; 5:59
Ind.	4	12:13	Vanderjagt 46 field goal	7-15; 3:02
Jax.	4	4:08	Garrard 5 run (Seobee kiek)	7-59; 2:46
Jax.	4	1:54	Smith 1 pass from Garrard (Garrard run)	9-71; 2:14

TEAM STATISTICS	COLTS	JAGUARS
First Downs (Run-Pass-Pen)	25 (3-19-3)	18 (5-12-1)
Totał Yards-Płays-Avg.	399-74-5.4	32 4 -58-5.6
Rushing Yards-Attempts-Avg.	99-34-2.9	74-23-3.2
Net Yards Passing (Sacked-Yds)	300 (3-24)	250 (0-0)
Att-Comp-Int	37-24-6	35-26-é
Third Down Conversions (Pet.)	6-14 (43%)	3-11 (27%)
Fourth Down Conversions (Pct.)	1-2 (50%)	1-1 (100%)
Punts-Avg.	3-46.3	`5-38.6
Fumbles-Lost	1-0	4-3
Penakies-Yards	5-47	7-65
Time of Possession	33:58	26:02

INDIVIDUAL STATISTICS

JAGUARS RUSHING: G. Jones 7-43; Taylor 10-19; Garrard 5-19; Williams 1- (-7)

COLTS RUSHING: James 30-93; Manning 4-6

JAGUARS PASSING: Garrard 35-26-250, 1 TD, 0 INTs

COLTS PASSING: Manning 36-24-324; 2 TDs; 0 INTs; Smith 1-0-0

JAGUARS RECEIVING: Smith 8-102 (1 TD); Brady 5-43; Wrighster 4-21; M. Jones 3-28;

Wilford 3-23; Williams 2-25; G. Jones 1-8

COLTS RECEIVING: James 9-61; Harrison 6-137 (2 TDs); Wayne 4-81; Fletcher 3-31; Clark 2-14

Attendance: 67,164 Time: 3:00 55 degrees

GAME NOTES

■ Jimmy Smith became the 19th player in NFL history to surpass 12;900 yards receiving in his career. He recorded his third 100-yard game of the season and the 46th of his career.







GAME 14 JAGUARS 10, 49ERS 9

DECEMBER 18, 2005 ALLTEL STADIUM, JACKSONVILLE, FLA.



SAN FRANCISCO 49ERS (2-11) 3 3 0 3 — 9

JACKSONVILLE JAGUARS (10-4) 0 7 0 3 — 10

The Jaguars won their 10th game of the season with a 10-9 win over the visiting San Francisco 49ers. Josh Scobee connected on a 32-yard field goal with 9:41 remaining in the fourth quarter for the game-winner and the defense stalked the 49ers final drive with 43 seconds remaining in the game to seal the win. San Francisco began the scoring with a 35-yard field goal by Joe Nedney on the opening drive. The 49ers drove 60 yards on eight plays for the first of three field goals by Nedney. The Jaguars failed to score in the first period after a punt and their second drive was stopped after a failed fourth-and-one frem the six-yard line. On their next series; David Garrard led the Jaguars 71-yards on 12 plays. He scored a touchdown on a 13-yard run for a 7-3 lead. The 49ers had five consecutive field goals before converting on a 47-yard field goal right before half. On their three-play; 51-yard scoring drive; Frank Gore caught two passes for four and 47 yards. The Jaguars mounted two nine-play drives to open the second half; but they ended with a punt and a 52-yard missed field goal. After the miss; the 49ers drove 42 yards and converted on a 33-yard field goal. The Jaguars answered with the game-winning kick on their next drive. San Francisco came up with two punts; an interception by Kenny Wright and a turnover on downs to end the game.

TEAM	QTR	TIME	SCORING PLAY	DRIVE, TIME
SF	1	10:33	Nedney 35 field goal	8-60; 4:27
Jax.	2	6:26	Garrard 13 run (Scobee kick)	12-71; 6:30
SF	2	0:01	Nedney 47 field goal	3-51; 0:23
SF	4	14:56	Nedney 33 field goal	8-42; 4:02
Jax.	4	9:41	Scobee 32 field goal	10-47; 5:15

TEAM STATISTICS	49ERS	JAGUARS
First Downs (Run-Pass-Pen)	11 (4 -3-4)	21 (6-13-2)
Total Yards-Plays-Avg.	217-51-4.Ś	336-77-4.4
Rushing Yards-Attempts-Avg.	110-25-4.4	134-35-3.8
Net Yards Passing (Sacked-Yds)	107 (2-16)	202 (2-14)
Att-Comp-Int	24-8-1	40-21-ó
Third Down Conversions (Pct.)	1-13 (8%)	6-17 (35%)
Fourth Down Conversions (Pct.)	0-1 (0%)	0-1` (0%)
Punts-Avg.	8- 4 1.9	8-39.3
Fumbles-Lost	1-0	0-0
Penakies-Yards	8-56	10-84
Time of Possession	24:20	35:40

INDIVIDUAL STATISTICS

JAGUARS RUSHING: Taylor 17-61; G. Jones 12-44; Garrard 5-27 (1 TD); M. Jones 1-2

49ERS RUSHING: Gore 19-79; Smith 4-30; Hicks 2-1 JAGUARS PASSING: Garrard 40-21-216; 0 TDs; 0 INTs

49ERS PASSING: Smith 24-8-123; 0 TDs; 1 INT JAGUARS RECEIVING: Smith 6-70; Williams 4-65; Wilford 2-28; Taylor 2-13; M. Jones 2-

11; G. Jones 2-10; Pearman 1-8; Wimbush 1-6; Brady 1-5

49ERS RECEIVING: Gore 3-57; McAddley 1-38; Morton 1-28; Lloyd 1-6; Jones 1-(-1);

Jackson 1-(-5)

Attendance: 64,764 Time: 3:17 49 degrees

GAME NOTES

- The Jaguars were assured of their best record since 1999 and the best record under Jack Deł Rio with their 10th win of the season.
- Jimmy Smith reached 853 career receptions and surpassed Irving Fryar (851) for seventh place in team history. He had 12;170 yards and surpassed Charlie Joiner (12;146) for 12th place in NFL history. He finished the game with six receptions for 70 yards.





GAME 15 JAGUARS 38, TEXANS 20

DECEMBER 24, 2005 RELIANT STADIUM, HOUSTON, TEXAS



JACKSONVILLE JAGUARS (11-4) 7 3 7 21 — 38 HOUSTON TEXANS (2-13) 3 10 0 7 — 20

The Jaguars clinched a playoff berth for the first time since 1999 with a 38-20 win over the Houston Texans. The Jaguars finished 6-2 on the road for the second-best road record in team history. The Jaguars trailed 20-17 in the fourth quarter before scoring 21 unanswered points in the final 9:16. David Garrard completed 18 of 31 passes for 292 yards and a touchdown. Fred Taylor rushed for 101 yards and a score while LaBrandon Toefield scored a career-high three touchdowns. Ernest Wilford collected his second 100-yard game of the season with four catches for 118 yards and a score. The Jaguars forced Houston to punt on the opening drive after the first of John Henderson's two sacks of David Carr. On the ensuing drive the Jaguars drove 64 yards capped by Toefield's one-yard score. The Texans scored on their next two drives with a 37-yard field goal by Kris Brown and a 50-yard touchdown pass to Corey Bradford. The Jaguars and the Texans exchanged field goals to end the first half. Josh Scobee connected from 26 yards and Brown from 53 yards. The Jaguars began the second half scoring with a 58-yard drive capped by Toefield's second touchdown. The Texans answered with a 53-yard touchdown pass to Andre Johnson after the first of two missed field goals by Brown in the second half. The Jaguars erupted with 149 yards of offense in their last three touchdown drives to end the game. Taylor scored on a 15-yard run on the first drive. Wilford then caught a 36-yard touchdown pass and following Terry Cousin's interception Toefield scored the final touchdown on a 17-yard drive.

TEAM	QTR	TIME	SCORING PLAY	DRIVE, TIME
Jax.	1	6:02	Toefield 1 run (Scobee kick)	12-64; 6:59
Hou.	1	2:21	Brown 37 field goal	8-61; 3:41
Hou.	2	11:43	Bradford 50 pass from Carr (Brown kick)	6-69; 2:2 4
Jax.	2	4:35	Scobee 26 field goal	14-81 ; 7:08
Hou.	2	1:03	Brown 53 field goal	10-41; 3:32
Jax.	3	4:03	Toefield 2 run (Scobee kick)	8-58; 3:28
Hou.	4	12:15	Johnson 53 pass from Carr (Brown kick)	3-66; 1:19
Jax.	4	9:16	Taylor 15 run (Scobee kick)	6-66; 2:59
Jax.	4	2:37	Wilford 36 pass from Garrard (Scobee kick)	6-62; 3:26
Jax.	4	1:51	Toefield 17 run (Scobee kick)	2:21: 0:12

TEAM STATISTICS	JAGUARS	TEXANS
First Downs (Run-Pass-Pen)	30 (11-14-2)	18 (4 -13-1)
Total Yards-Plays-Avg.	448-67-6.7	370-62-6.0
Rushing Yards-Áttempts-Avg.	172-33-5.2	107-29-3.7
Net Yards Passing (Sacked-Yds)	276 (3-16)	263 (4 -32)
Att-Comp-Int	31-18-1	29-19-1
Third Down Conversions (Pet.)	5-11 (4 5%)	7-13 (54%)
Fourth Down Conversions (Pct.)	1-1 (100%)	0-0 (0%)
Punts-Avg.	2-49.0	2-32.0
Fumbles-Łost	2-0	1-0
Pena lties-Yards	6-50	7-40
Time of Possession	32:18	27:42

INDIVIDUAL STATISTICS

JAGUARS RUSHING: Taylor 22-101 (1 TD); Garrard 5-40; Toefield 4-24 (3 TDs); M. Jones 1-5; Pearman 1-2

TEXANS RUSHING: Wells 21-86; Morency 4-12; Carr 3-7; Johnson 1-2

JAGUARS PASSING: Garrard 31-18-292; 1 TD; 0 INTs TEXANS PASSING: Carr 29-15-295; 2 TDs; 1 INT

JAGUARS RECEIVING: Smith 5-71; Pearman 5-44; Wilford 4-118 (1 TD); Williams 3-48;

Taylor 1-11

TEXANS RECEIVING: Johnson 7-119 (1 TD): Bradford 4-101 (1 TD): Rivers 4-28: Wells 3-

33; Morency 1-14

Attendance: 70,025 Time: 3:09 65 degrees

GAME NOTES

■ The Jaguars scored the most points with 38 since scoring 44 against Arizona on 12/10/00.









GAME 16 JAGUARS 40, TITANS 13

JANUARY 1, 2006 ALLTEL STADIUM, JACKSONVILLE, FLA.



TENNESSEE TITANS (4-12) 0 0 0 13 — 13 JACKSONVILLE JAGUARS (12-4) 17 10 13 0 — 40

The Jaguars finished the regular season with a 40-13 win over visiting AFC South rival Tennessee. The Jaguars outscored the Titans 40-0 through three guarters. The Jaguars began the game scoring on five of their first seven series including touchdowns on their first two possessions. Alvin Pearman scored the first touchdown of his career on a six-vard run on the opening series and following a Titans punt: LaBrandon Toefield ran for a career-long 32 yards for the Jaguars second score. He finished with career-highs of 25 carries for 102 yards. On the first play of the Titans' third series; Rashean Mathis intercepted a Matt Mauck pass and the Jaguars converted on a 46-yard Josh Scobee field goal. At the start of the second quarter; Bobby McCray forced a Mauck fumble which was recovered by Tony Gilbert. Scobee then connected on his second field goal of 38 yards. The Titans turned the ball over on downs after a failed fourth-and-two attempt and Derrick Wimbush scored his first rushing touchdown on a sixyard run to give the Jaguars a 27-0 halftime lead. Quinn Gray replaced starter David Garrard in the second half and led the Jaguars to back-to-back touchdown drives in the third quarter. He connected with Matt Jones on a 10-yard touchdown pass and then hit Ernest Wilford on a 14-yard touchdown pass. The Titans scored on the final two drives behind Billy Volek who replaced Mauck in the second half. He connected with Ben Troupe and Bo Scaife on two touchdown passes. After a failed onsides attempt the Jaguars ran out the clock.

TEAM	QTR	TIME	SCORING PLAY	DRIVE, TIME
Jax.	1	11:09	Pearman 6 run (Scobee kick)	9-62; 3:51
Jax.	1	7:15	Toefield 32 run (Scobee kick)	4-61; 2:05
Jax.	1	1:35	Scobee 46 field goal	4-8; 1:32
Jax.	2	10:13	Scobee 38 field goal	4-5; 1:25
Jax.	2	4:11	Wimbush 6 run (Seobee kick)	8-65; 3:54
Jax.	3	4:24	M. Jones 10 pass from Gray (Scobee kick)	14-84; 6:30
Jax.	3	0:34	Wilford 14 pass from Gray (kick failed)	3-48; 1:29
Ten.	4	9:01	Troupe 4 pass from Volek (Bironas kick)	13-77: 6:33
Ten.	4	0:55	Scalle 10 pass from Volek (kick failed)	6-41-1:53

TEAM STATISTICS	TITANS	JAGUARS
First Downs (Run-Pass-Pen)	15 (5-9-1)	25 (6-14-5)
Total Yards-Plays-Avg.	270-62-4.4	335-69-4.9
Rushing Yards-Attempts-Avg.	99-22-4.5	122-35-3.5
Net Yards Passing (Sacked-Yds)	171 (1-8)	213 (3-21)
Att-Comp-Int	39-21-1	31-19-0
Third Down Conversions (Pct.)	6-14 (4 3%)	7-14 (50%)
Fourth Down Conversions (Pct.)	0-3 (0%)	0-0 (0%)
Punts-Avg.	5-48.0	3-38.7
Fumbles-Lost	2-1	2-1
Penakies-Yards	18-140	7-50
Time of Possession	25:49	34:11

INDIVIDUAL STATISTICS

JAGUARS RUSHING: Toefield 25-102 (1 TD); Pearman 6-13 (1 TD); Wimbush 1-6 (1 TD); Grav 3-1

TITANS RUSHING: Henry 13-48; Nash 6-32; Mauck 3-19

JAGUARS PASSING: Garrard 16-10-128; 0 TDs; 0 INTs; Gray 14-8-100; 2 TDs; 0 INTs; M. Jones 1-1-6

TITANS PASSING: Volek 25-14-114; 2 TDs; 0 INTs; Mauck 14-7-65; 0 TDs; 1 INT JAGUARS RECEIVING: Williams 4-52; Smith 4-46; M. Jones 3-55 (1 TD); Hankton 3-15; Wilford 2-40 (1 TD); Pearman 2-16; Brady 1-10

TITANS RECEIVING: Troupe 9-89 (1 TD); Nash 3-14; Wade 2-26; Scaife 2-15 (1 TD);

Fleming 1-11; Bennett 1-9; Roby 1-8; Small 1-6; Henry 1-1

Attendance: 65,485 Time: 3:10 69 degrees

GAME NOTES

■ Jimmy Smith surpassed 1,999 yards receiving for the second consecutive season with 1,923 yards. He surpassed 1,999 yards in nine of his last 10 seasons.



WILD-CARD PLAYOFF GAME PATRIOTS 28, JAGUARS 3

JANUARÝ 7, 2006 GILLETTE STADIUM, FOXBOROUGH, MASS.



JACKSONVILLE JAGUARS (12-5) 0 3 0 0 — 3 NEW ENGLAND PATRIOTS (11-6) 0 7 14 7 — 28

The Jaguars returned to the postseason for the first time since 1999 but saw their season end at New England with a 28-3 less to the Patriots. The first quarter ended scoreless as both teams punted on their first two possessions. The Jaguars stopped the Patriots on downs on fourth-and-10 to end the quarter. The Patriots began the scoring with a six-play; 37-yard drive that was capped off with an 11-yard touchdown pass from Tom Brady to Troy Brown. The Jaguars next drive was thwarted after 33 yards when Alvin Pearman lost a fumble at the Patriots' 44-yard line. After two punts; the Jaguars scored their only points on a Josh Scobee 36-yard field goal with 1:05 remaining in the half. The Patriots erupted with back-to-back touchdown drives to start the second half. Each drive ended with Brady touchdown passes; the first to David Givens for three yards and the second for 63 yards to Benjamin Watson. On the Jaguars ensuing drive; Byron Leftwich was intercepted on fourth-and-five by Asante Samuel; who returned the pick 73 yards for a touchdown. David Garrard replaced Leftwich for the final three drives which ended with a 41-yard missed field goal and two turnovers on downs.

TEAM	QTR	TIME	SCORING PLAY	DRIVE, TIME
N.E.	2	12:08	Brown 11 pass from Brady (Vinatieri kick)	6-37 2:05
Jax.	2	1:05	Scobee 36 field goal	12-56; 5: 4 5
N.E.	3	7:13	Givens 3 pass from Brady (Vinatieri kick)	12-81; 6:42
N.E.	3	3:03	Watson 63 pass from Brady (Vinatieri kick)	5-71, 2:53
N.E.	4	14:46	Samuel 73 interception return (Vinatieri kick)	

TEAM STATISTICS	JAGUARS	PATRIOTS
First Downs (Run-Pass-Pen)	15 (1-14-0)	17 (6-10-1)
Total Yards-Plays-Avg.	292-62-4.7	307-59-5.2
Rushing Yards-Attempts-Avg.	87-17-5.1	118-28-4.2
Net Yards Passing (Sacked-Yds)	205 (6-42)	189 (4 -12)
Att-Comp-Int	39-21-1	27-15-Ó
Third Down Conversions (Pct.)	1-12 (8%)	7-14 (50%)
Fourth Down Conversions (Pct.)	1- 4 (25%)	0-1 (0%)
Punts-Avg.	5-41.8	5-39.2
Fumbles-Lost	2-1	4-0
Penakies-Yards	8-40	4-32
Time of Possession	29:34	30:28

INDIVIDUAL STATISTICS

JAGUARS RUSHING: Leftwich 3-26; Taylor 8-24; G. Jones 2-15; Garrard 2-14; Pearman 2-8

PATRIOTS RUSHING: Faulk 6-51; Dillon 17-40; Davis 1-13; Brady 2-9; Pass 1-6; Cassel

JAGUARS PASSING: Leftwich 31-18-179; 0 TDs; 1 INT; Garrard 8-3-68; 0 TDs; 0 INTs PATRIOTS PASSING: Brady 27-15-201; 3 TDs; 0 INTs

JAGUARS RECEIVING: M. Jones 6-94; Williams 4-56; Wilford 4-53; J. Smith 3-30; Taylor

9-13; Brady 1-1

PATRIOTS RECEIVING: Watson 5-91 (1 TD); Faulk 4-45; Branch 2-3; Dillon 1-12; Brown

PATRIOTS RECEIVING: Watson 5-91 (1 TD); Faulk 4-45; Branch 2-3; Dillon 1-12; Brown 1-11 (1 TD); Givens 1-3 (1 TD); Davis 1-3

Attendance: 68,756 Time: 2:55 24 degrees

GAME NOTES

- Byron Leftwich set the Jaguars postseason record with seven consecutive completions in the first half.
- The Jaguars recorded four sacks of Fom Brady which marked the second-most in team history.





248



FINAL 2005 STATISTICS

DATE	OPPONE	NIT			000	DE W//	TIV	DICT
DATE PRESEA	OPPONE SON (2-2)	IN I			SCO	RE W/	LIIX	DIST.
Aug. 13	MIAMI DO				27-			4,072
Aug. 20	at Tampa ATLANTA	Bay	Buc	caneer	′s 20-	17 W		4,089
Aug. 25	ATLANTA	Cowl	ONS	5	7- 20-	23 L 27 L		0,596 1,522
Sept. 1 REGULA	at Dallas	U (12	JOYS -41		20-	21 L	54	+,522
Sept. 11	R SEASOI SEATTLE	SEA	١ĤΑ٧	VKS	26-	14 W	65	5,204
Sept. 18	at Indiana	apolis	Col	ts	3-	10 L	56	3,460
Sept. 25	at New Yo	ork Je	ets		26-200		77	7,422
Oct. 2	DENVER					20 L	. 66	3,045
Oct. 9	CINCINN	AIIE	ENC	ALS	23- 23-170	20 W OT W		5,137
Oct. 16 Oct. 23	at Pittsbu	Ign S	leen	ers	23-170	J1 VV	0.0	3,891
Oct. 30	at St. Lou	iis Ra	ıms		21-	24 L	65	5,251
Nov. 6	HOUSTO BALTIMO	N TE	XAN	IS	21-	14 W	64	4,613
Nov. 13	BALTIMO	RE F	RAVE	ENS)-3 W		5,107
Nov. 20	at Tennes				31-	28 W	69	9,149
Nov. 27 Dec. 4	at Arizona at Clevela				24- 20-		70	7,198 0,941
Dec. 11	INDIANA	POLI	S CC	DLTS	18-	26 L	67	7.164
Dec. 18	SAN FRA	NCIS	SCO	49ER	S 10)-9 W	64	7,164 4,764
Dec. 18 Dec. 24	SAN FRA at Housto	n Tex	ans		38-	20 W	/ /(0,025
Jan. 1	TENNES	SEE	TITA	.NS	40-	13 W	65	5,485
	ASON (0-1) nalan	4 D	stricto	2	28 L	-	756
Jan. 7	at New E	rigiari	ura	atriots			00	3,756
TOTAL F	IRST DOW	/NS			JA 30			OPP 273
Rushin					9	97		79
Passin	g				17	70		158
Penalty		- / ^ ++			93/22	34		36 7/205
	Down: Made Down Pct.	e /All			41	3	0	32.7
Fourth	Down: Ma	de/At	t.		4/1	0		4/14
	Down Pct.				40			28.6
POSSES	SION AVG				31:3	33		28:27
	ET YARDS				514	19		4655
Averag Total P	e per Gam	e			321 102	.8	- 2	290.9
Averag	e Per Play					.0		963 4.8
NET YAR	DS RUSH	ING			195			1709
Averag	e per Gam	e			122	.4		106.8
Total R	ushes				50)2		434
	RDS PASSI				319			2946
Averag	e per Gam d/Yards Los	e			199			184.1
Groce	1/ Yards Los Vordo	SI			32/16 335		4.	7/277 3223
Gross '	ts/Complet	ione			487/28		18	2/285
Comple	etion Pct.	10113			58		402	59.1
Had Int	tercepted					6		19
PUNTS/A	NVERAGE NTING AVE		_		83/42		88	/42.8
NET PUN	ITING AVE	RAG	E		83/36			36.7
	ES/YARDS				121/100		130/	1055
TOUCHD	S/BALLS L	.051			27/	12		21/9 30
Rushin	n CVVIVO					8		4
Passin						21		22
Return	S					3		4
SCORING	G TD	RU	PA	RT	ΡΔΤ	FG	S	TP
SCORING Josh Sco	bee 0	0	0	0	PAT 38/39	23/30	S	TP 107
Ernest W	ilford 7	0	7	0			0	42
Jimmy Sr	mith 6	0	6	0			0	36
Matt Jone	es 5	0	5	0			0	30
Greg Jon		4	0	0			0	24
LaBrandon David Ga	rrard 3	3	0	0			0	24 20
Fred Tayl	or 3	4 3 3 2	ő	0			Ö	18
Byron Le	ftwich 2	2	ŏ	Õ			0	12
Derrick W	imbush 2	1	0	1			0	12
George W	/righster 2	0	2	0			0	12
Kyle Brad	dy 1	0	1	0			0	6
Rashean		0 1	0	1 0			0	6 6
Alvin Pea Mike Pete		0	0	1			0	6
JAGUAR	S 42	18	21	3	38/39	23/30		381
OPPONE		4	22	4	29/30	20/27		269
2 point o	onversion	0		۱۸۵	LIVDE	1 1 0	n	^

RUSHING	NO	YDS	AVG	LG	TD
Fred Taylor	194	787	4.1	71t	3
Greg Jones	151	575	3.8	27	4
David Garrard	31	172	5.5	28	3
Alvin Pearman	39	149	3.8	45	1
LaBrandon Toefield	36	142	3.9	32t	4
Byron Leftwich	31	67	2.2	9	2
Matt Jones	12	51	4.3	25	0
Derrick Wimbush	3	12	4.0	. 7	1
Reggie Williams	2	3	1.5	10	0
Quinn Gray	3	1050	0.3	3	0
JAGUARS OPPONENTS	502 434	1959 1709	3.9 3.9	71t 51	18 4
RECEIVING	NO	YDS	AVG	LG	TD
Jimmy Smith	70	1023	14.6	45t	6
Ernest Wilford	41	681	16.6	39	7
Matt Jones	36	432	12.0	42	5
Reggie Williams	35	445	12.7	41	0
Alvin Pearman	32	240	7.5	19	0
Kyle Brady	18	157	8.7	33	1
George Wrighster	13	120	9.2	27	2
Fred Taylor	13 10	83 65	6.4 6.5	13 10	0
Greg Jones Derrick Wimbush	5	26	5.2	6	0
Brian Jones	3	49	16.3	41	0
LaBrandon Toefield	3	17	5.7	71	ŏ
Cortez Hankton	3	15	5.0	8	ŏ
Vince Manuwai	1	-1	-1.0	-1	ŏ
JAGUARS	283	3352	11.8	45t	21
OPPONENTS	285	3223	11.3	83t	22
INTERCEPTIONS	NO	YDS	AVG	LG	TD
Rashean Mathis	5	79	15.8	41t	1
Terry Cousin	4	18	4.5	14	0
Mike Peterson Deon Grant	3 3	54 29	18.0 9.7	26t 29	ó
Kenny Wright	2	4	2.0	4	0
Deke Cooper	1	Ŏ	0.0	Õ	0
Daryl Smith	i	ŏ	0.0	ŏ	ŏ
JAGUARS	19	184	9.7	41t	2
OPPONENTS	6	90	15.0	37	0
PUNTING NO YDS	AVG	NET	TB IN		В
Chris Hanson 82 3517	42.9	36.9	11 33	3 74	_1
JAGUARS 83 3517 OPPONENTS 88 3763	42.4 42.8	36.9 36.7	11 33		1
PUNT RETURNS NO	FC	YDS	AVG	LG	TD
Alvin Pearman 49	15	410	8.4	24	0
Chad Owens 3	0	6	2.0	6	0
Rashean Mathis 1	0	-1	-1.0	-1	0
JAGUARS 53 OPPONENTS 29	15 15	415 236	7.8 8.1	24 72t	0
KICKOFF RETURNS	NO	YDS	AVG	LG	TD
Derrick Wimbush	39		24.5	91t	1
Alvin Pearman	8	955 187	23.4	34	ó
Rich Alexis	1	31	31.0	31	ŏ
Kyle Brady	i	24	24.0	24	ŏ
Greg Jones	i	Ö	0.0	ō	ŏ
JAGUARS	50	1197	23.9	91t	1
OPPONENTS	56	1327	23.7	85	Ó
FIELD GOALS	1-19	20-29		40-49	50+
Josh Scobee	0/0	9/9	7/8	5/10	2/3
JAGUARS OPPONENTS	0/0 0/0	9/9 2/2	7/8 8/10	5/10 9/14	2/3 1/1
O OILLINIO	0,0	2,2	J, 10	3/ 17	., .

SCODEER: (23G, 41G, 43N, 29G, 41G) (42N, 28G) (32G, 40G) (32G, 51G, 53G) (23G) (49N, 44N) () (48G, 33G, 26G) (31G) (30G, 38N) (24G, 29G) (27G) (52N, 32G) (40N, 26G) (46G, 38G) OPPONENTS: () (41G) (35G, 25G) (41N, 46B, 33G, 42G) (31G, 48G) (29G, 46N) (41G) () (41G) () (43N, 42G) (34N) (40G, 34G, 38G, 46G) (35G, 47G, 33G) (37G, 53G, 38N, 48N) ()

2-point	conversions:	Garrard	JAGUARS 1-1	1 OPP 0-0

SCORE BY PERIODS	1	2	3	4	ОТ	PTS
JAGUARS	67	70	113	99	12	361
OPPONENTS	30	117	36	86	0	269

4	PASSING	ATT	CMP	PCT	YARDS	YDS/ATT	TD	INT	LG	SACK/YDS	RATING
	Byron Leftwich	* 302	175	57.9	2123	7.03	15	5	45t	23/110	89.3
	David Garrard	168	98	58.3	1117	6.65	4	1	37	8/45	83.9
	Quinn Gray	14	8	57.1	100	7.14	2	0	26	1/7	119.0
a	Matt Jones	3	2	66.7	12	4.00	0	0	6	0/0	74.3
8	JAGUARS	487	283	58.1	3352	6.88	21	6	45t	32/162	88.4
55	OPPONENTS	482	285	59.1	3223	6.69	22	19	83t	47/277	78.0
8	A 15		1	302 1							



2005 DEFENSIVE STATISTICS

TACKLES	TT	UT	Α	SACKS	INT	PD	TFL	QBP	FF	FR
Mike Peterson	190	104	86	6.0-44	3-54*	4	3	4	1	1
Daryl Smith	117	68	49	4.0-12	1-0	0	7	6	1	Θ
Akin Ayodele	100	62	38	2.5-13.5	0	0	4	2	4	1
Deen Grant	90	69	21	1.5-6	3-29	12	0	1	0	Θ
John Henderson	83	62	21	3.0-21	0	9	4	20	1	0
Deke Cooper	80	52	28	9	1-0	7	0	0	0	0
Kenny Wright	78	50	28	9	2-4	6	0	0	0	0
Rashean Mathis	70	46	24	0	5-79**	13	0	0	0	0
Mareus Stroud	66	42	24	1.0-7	0	5	4	35	1	0
Paul Spicer	56	43	13	7.5-43	0	0	4	24	1	1
Terry Cousin	56	31	25	0.5-3.5	4-18	7	1	3	0	Θ
Reggie Hayward	49	39	10	8.5-40	0	4	4	57	2	1
Rob Meier	47	35	12	6.0-36	0	0	4	8	1	0
Gerald Sensabaugh	31	21	10	0	0	1	0	1	0	0
Bebby Me€ray	23	20	3	5.5- 4 2	0	2	1	14	2	1
Marcellus Wiley	11	7	4	9	0	0	0	4	0	0
Donovin Darius	8	6	2	0	0	1	0	0	0	0
Pat Thomas	7	5	2	9	0	1	0	0	0	0
Tony Gilbert	7	3	4	0	0	0	0	0	0	1
Greg Favors	5	1	4	0	0	0	0	0	0	Θ
David Richardson	4	3	1	0	0	1	0	0	0	0
Anthony Maddox	4	3	1	1-9	0	0	1	1	0	Θ
Scott Starks	4	3	1	0	0	3	0	0	0	Θ
Jamie Winbern	2	2	0	0	0	0	1	0	0	0
Chris Roberson	2	1	1	0	0	0	0	0	0	0
Jim Davis	1	1	0	0	0	0	0	4	0	0
Nick Serensen	1	1	0	0	0	0	0	0	0	0
Martin Chase	1	0	1	0	0	0	0	0	0	0
* D-4 00		D 1	44 8	4 11 1 44						

^{*} Peterson: 26-yard TD vs. Bał. ** Mathis: 41-yard TD at Pit.

SPECIAL TEAMS	TACKLES	SOLO	ASST	BLK/KICK	FF	FR
Derrick Wimbush	18	10	8	1	9	0
Nick Serensen	11	8	3	0	0	0
Scott Starks	10	9	1	0	0	0
Brian Jones	10	9	1	0	0	0
Tony Gilbert	9	8	1	0	0	0
Pat Thomas	8	5	3	0	1	0
Deke Cooper	6	6	0	0	0	0
Gerald Sensabaugh	6	6	0	0	0	1
Tracy White	6	4	2	0	0	0
Rashean Mathis	5	5	0	1	0	2
Greg Jones	5	4	1	0	0	0
David Richardson	4	4	0	0	0	0
Josh Scobee	2	2	0	0	0	0
Jamie Winborn	2	2	0	0	0	0
Terry Cousin	2	1	1	0	0	0
Joe Zelenka	2	1	1	0	0	0
Alvin Pearman	1	1	0	0	1	0
Ernest Wilford	1	1	0	0	0	0
Daryl Smith	1	9	1	0	0	0
LaBrandon Toefield	1	0	1	0	0	0





2005 JAGUARS OFFENSIVE STARTERS GAME BY GAME

DATE	OPPONENT	WB	5	FG F	ပ	RG	ТЯ	1	WB	QB	88	85
Sept. 11	Seattle	Smith	Pearson	Manuwai	Meester	Naeole	Williams	Brady	R. Williams	Leftwich	Taylor	G. Jones
Sept. 18	at Indianapolis	Smith	Salaam	Manuwai	Meester	Naeole	Williams	Brady	R. Williams	Leftwich	Taylor	G. Jones
Sept. 25	at N.Y. Jets	Smith	Pearson	Manuwai	Meester	Naeole	Williams	Brady	R. Williams	Leftwich	Taylor	G. Jones
Oct. 2	Denver	Smith	Salaam	Manuwai	Meester	Naeole	Williams	Brady	R. Williams	Leftwich	Taylor	G. Jones
Oct. 9	Cincinnati	Smith	Barnes	Manuwai	Meester	Naeole	Williams	Brady	R. Williams	Leftwich	Taylor	G. Jones
Oct. 16	at Pittsburgh	Smith	Barnes	Manuwai	Meester	Naeole	Williams	Brady	Wrighster (TE) Leftwich) Leftwich	G. Jones	G. Jones Wimbush
Oct. 30	at St. Louis	Smith	Barnes	Manuwai	Meester	Naeole	Williams	Brady	R. Williams	Leftwich	Taylor	G. Jones
Nov. 6	Houston	Smith	Barnes	Manuwai	Meester	Naeole	Williams	Brady	Wilford	Leftwich	Taylor	Wrighster (TE)
Nov. 13	Baltimore	Smith	Barnes	Manuwai	Meester	Naeole	Williams	Brady	Wrighster (TE) Leftwich) Leftwich	Toefield	G. Jones
Nov. 20	at Tennessee	Smith	Barnes	Manuwai	Meester	Naeole	Williams	M. Jones (WR) Wilford	3) Wilford	Leftwich	Taylor	G. Jones
Nov. 27	at Arizona	Smith	Barnes	Manuwai	Meester	Naeole	Williams	Brady	Wilford	Leftwich	G. Jones	Wrighster (TE)
Dec. 4	at Cleveland	Smith	Barnes	Manuwai	Meester	Naeole	Williams	Brady	Wilford	Garrard	G. Jones	Wrighster (TE)
Dec. 11	Indianapolis	Smith	Barnes	Manuwai	Norman	Naeole	Williams	R. Williams (WR) Wilford	R) Wilford	Garrard	Taylor	G. Jones
Dec. 18	San Francisco Smith	Smith	Barnes	Manuwai	Norman	Naeole	Williams	Brady	Wilford	Garrard	Taylor	G. Jones
Dec. 24	at Houston	Smith	Barnes	Manuwai	Norman	Naeole	Williams	Brady	Wilford	Garrard	Taylor	B. Jones (TE)
Jan. 1	Tennessee	Smith	Barnes	Manuwai	Norman	Fletcher	Williams	Brady	Wilford	Garrard	Toefield	Wrighster (TE)
Jan. 7	at New England	ngland Smith	Barnes	Manuwai	Norman	Naeole	Williams	Brady	Wilford	Leftwich	Taylor	G. Jones

	200	5 JAC	SUAR	S DEF	ENSIN	05 JAGUARS DEFENSIVE STARTERS GAME BY GAME	RTER	S GAI	WE B	Y GA	ME	
DATE	OPPONENT	LDE	ᄓ	RDT	RDE	OLB	MLB	OLB	FCB	RCB	SS	ઈ
Sept. 17	Sept. 11 Seattle	Spicer	Stroud	Henderson	Hayward	Ayodele	Peterson	D. Smith	Mathis	Wright	Darius	Grant
Sept. 18	Sept. 18 at Indianapolis	Hayward	Meier	Stroud	McCray	Ayodele	Peterson	D. Smith	Mathis	Wright	Darius	Grant
Sept. 29	Sept. 25 at N.Y. Jets	Spicer	Stroud	Henderson	Hayward	Ayodele	Peterson	D. Smith	Mathis	Wright	Cooper	Grant
Oct. 2	Denver	Hayward	Stroud	Henderson	Spicer	Ayodele	Peterson	D. Smith	Mathis	Wright	Cooper	Grant
Oct. 9	Cincinnati	Hayward	Stroud	Henderson	Spicer	Ayodele	Peterson	D. Smith	Mathis	Wright	Cooper	Grant
Oct. 16	at Pittsburgh	Hayward	Stroud	Henderson	Spicer	Ayodele	Peterson	D. Smith	Mathis	Wright	Cooper	Grant
Oct. 30	at St. Louis	Hayward	Strond	Henderson	Spicer	Ayodele	Peterson	D. Smith	Mathis	Wright	Cooper	Grant
Nov. 6	Houston	Spicer	Henderson Stroud	Stroud	Hayward	Cousin (CB)	Peterson	D. Smith	Mathis	Wright	Cooper	Grant
Nov. 13	Nov. 13 Baltimore	Hayward	Henderson	Strond	Spicer	Cousin (CB)	Peterson	D. Smith	Mathis	Wright	Cooper	Grant
Nov. 20	at Tennessee	Hayward	Stroud	Henderson	Spicer	Ayodele	Peterson	D. Smith	Mathis	Wright	Cooper	Grant
Nov. 27	at Arizona	Hayward	Stroud	Henderson	Spicer	Cousin (CB)	Peterson	D. Smith	Mathis	Wright	Cooper	Grant
Dec. 4	at Cleveland	Spicer	Stroud	Henderson	Hayward	Ayodele	Peterson	D. Smith	Mathis	Wright	Cooper	Grant
Dec. 11	Dec. 11 Indianapolis	Hayward	Stroud	Henderson	Spicer	Ayodele	Peterson	D. Smith	Mathis	Wright	Cooper	Grant
Dec. 18	Dec. 18 San Francisco	Hayward	Stroud	Henderson	Spicer	Ayodele	Peterson	D. Smith	Mathis	Wright	Cooper	Grant
Dec. 24	Dec. 24 at Houston	Hayward	Stroud	Henderson	Spicer	Cousin (CB)	Peterson	D. Smith	Mathis	Wright	Sensabaugh	Grant
Jan. 1	Tennessee	Wiley	Stroud	Manuwai	Meier	Cousin (CB)	Peterson	D. Smith	Mathis	Wright	Sensabaugh	Grant
Jan. 7	at New England Hayward	l Hayward	Stroud	Henderson	Spicer	Cousin (CB)	Peterson	D. Smith	Mathis	Wright	Sensabaugh Grant	Grant



2005 JAGUARS OFFENSE GAME BY GAME

	First Tot Ri	is Do	First Downs t Rn Pa Pn	Third Down	Tot Yds	P Of	Rushing Att Yds	hing Yds	Passing Net Sacks	Passing et Sacks	Gross	Cmp	Att	重	Penalty No Yds	- 10	Fum Lost I	Punts No-Avg	Poss Time
9/11 vs SEA (W)	5	4	1	4-13	362	99	31	119	243	3-15	258	13	32	Ø	9	23	1 -0	4-44.0	34:11
9/18 at IND (E)	12	돡	7	6-15	303	29	24	128	175	6-23	198	16	53	Ø	۳	99	9-9	7-45.6	31:20
9/25 at NYJ (W-ot)	16	ලව	74	10-20	308	73	47	139	169	2-8	177	16	24	-	6	92	3-2	6-50.0	40:31
10/2 vs DEN (L)	13	-	10 2	9-6	241	47	12	Ξ	229	2-11	240	20	34	7	15	119	3-2	6-41.8	21:55
10/9 vs GIN (W)	19	ලා	7 4	2-11	342	19	37	181	161	0-0	161	10	24	Ø	10	98	Ξ	5-39.8	29:25
10/16 at PIT (W-ot)	17	9	9 2	₹-19	246	73	35	93	153	3-24	177	19	35	-	10	106	1-0	9-46.9	36:09
10/30 at STE (E)	16	6	0 01	6-14	427	19	28	221	206	2-₹	213	0	31	-	작	52	Ξ	3-25.₹	31:22
11/6 vs HOU (W)	0	돡	2 2	6-12	312	54	27	98	214	2-4	218	19	25	Ø	9	45	1-0	6-37.8	29:04
11/13 vs BAŁ (W)	20	ω —	10 2	5-14	338	99	35	133	202	1 9	211	16	30	Ø	2	42	0-0	5-40.6	34:29
11/20 at 7EN (W)	22	5	15 2	16-17	295	70	30	49	246	2-12	258	22	88	Ø	ආ	15	7	6-50.2	31:54
11/27 at ARZ (W)	19	ග	9 2	8-15	295	19	88	162	133	0-0	133	4	28	0	Ξ	50	0-0	4-39.0	31:41
12/4 at CLE (W)	17	Ν.	8 2	5-13	237	29	88	122	115	=	116	Ξ	20	-	2	99	0-0	4-41.3	29:43
12/11 vs IND (Ł)	13	5 1	12	3-11	324	58	23	74	250	0-0	250	56	34	Ø	۳	92	&-3	5-38.6	26:02
12∤18 vs SF {W)	21	9	13 2	6-17	336	77	32	134	202	2-14	216	21	40	Ø	10	84	0-0	8-39.3	35:40
12/24 at HOU (W)	30 1	_	14 5	5-11	448	67	33	172	276	3-16	292	13	31	Ø	9	99	2-0	2-49.0	32:18
1∤1 vs ₹EN {W)	25	9	14 5	7-14	332	69	35	122	213	3-21	234	19	31	Ø	۳	20	2-1	3-38.₹	34:11
TOTALS 12-4	301	170	70 34	93-225	5149	1021	502	1959	3190 32-162	2-162	3352	283	487	9	121 1006		27-11	83-42.4	31:33
1/7 at NE (Ł)	15	-	14 0	1-12	292	62	17	89	205	6-42	247	21	39	-	ග	40	2-1	5-41.8	29:34

			N	00	2005 JAGUARS DEFENSE		AA	S	H	SME	SE G	GAME	E B	BY GAME	4	JE				
	First Tot Rn	First D t Rn	owı Pa	_	Third Down	Tot Yds	P P	Rushing Att Yds	ing Yds	Pas Net S	Passing Net Sacks	Gross	Стр	Att	ᆵ	Penalty No Yds		Fum Lost 1	Punts No-Avg	Poss Time
9/11 vs SEA (W)	20	2	ي	2	3-9	322	58	19	97	225	3-21	246	21	83	0	2	53	දා දා	5-46.0	25:49
9/18 at IND (L)	<u>0</u>	10	۳	-	₹-16	268	99	88	146	122	0-0	122	8	28	-	9	45	0-0	7-46.1	28:40
9/25 at NYJ (W-ot)	12	ব	2	രാ	3-12	168	51	25	68	79	4-16	92	Ξ	22	8	9	44	1-ზ	7-48.6	25:34
16/2 vs DEN (Ł)	24	6	12	ഗ	5-15	396	73	44	188	118	3-18	136	19	56	Ø	2	30	0-0	4-48.5	38:05
16/9 vs GIN (W)	20	9	12	2	4-13	364	61	56	132	232	2-7	239	22	83	Ø	12	94	2-1	12-94	30:35
10×16 at PIT (W-ot)	16	ഗ	۳	9	1-12	218	99	30	73	145	5-9	154	Ξ	28	രാ	۳	88	2-1	6-31.7	27:27
10/30 at STE (E)	15	Dr.	۳	-	4-12	386	26	33	200	186	2-14	200	13	21	രാ	6	29	0-0	5-40.8	28:38
11/6 vs HOU (W)	1,7	۳	10	Ø	4-12	279	29	23	88	191	6-28	219	22	30	Ø	ঘ	30	5-1	5-44.0	30:56
11∤13 vs BAŁ (W)	œ	7	2	-	4-14	163	54	77	53	110	4-32	142	19	83	ශා	6	98	0-0	7-44.6	25:31
11/20 at TEN (W)	16	ব	Ξ	-	5-13	254	54	21	63	191	3-17	208	20	30	-	=	73	9-9	8-46.6	28:06
11/27 at ARZ (W)	23	7	16	2	3-11	368	92	16	67	301	3-14	315	53	46	-	=	105	Ξ	4-40.0	28:19
12/4 at GLE (W)	15	ব	6	7	4-12	303	57	32	98	205	5-21	226	13	50	Ø	۳	97	1-0	6-37.2	30:17
12/11 vs IND (E)	25	ന	19	രാ	6-14	399	74	34	66	300	3-24	324	24	37	Ø	2	47	0-0	3-46.3	33:58
12×18 vs SF (W)	Ξ	ব	ශ	ব	1-13	217	51	25	110	107	2-16	123	œ	24	-	œ	26	1-0	8-41.9	24:20
12/24 at MOU (W)	50	ব	<u>හ</u>	-	₹-13	370	62	53	107	263	4-32	295	19	53	-	۳	40	1-0	2-32.0	27:42
1/1 vs TEN (W)	15	2	6	-	6-14	270	62	22	66	171	-t 6-	179	21	39	-	± ∞	140	2-1	5-48.0	25:49
TOTALS 12-4	273	. 62	158	36	67-205	4655	963	434	1709	2946 4	47-277	3223	285	482	6	130 10	1055 2	21-9	88-42.8	28:27
147 at NE (L)	7	9	10	-	구-14	307	29	28	118	189	4-12	201	15	27	Ø	4	32	4-6	5-39.2	30:26
N. Contract of the second																				



2005 PLAYER PARTICIPATION

	SEA	-ZD	ZYZ	DEN	C-N	P T	S T L	HOU	B A L	T E N	A Z	CLE	-ND	SF	HOU	T E N	GP-GS- DNP-INAC
Alexis Ayodele	ps OLB	ps OLB	ps OLB	ps OLB	ps OLB	ps OLB	ps OLB	ps P	ps P	ps OLB	ps P	P OLB	P OLB	ina OLB	ina P	ina P	2-0-0-3 16-11-0-0
Baggs Barnes	ina	ina	ina	P TE	LT.	LT	ᄪ	LT.	LT TE	LT P	ĻŢ	ps LT	LT P	LT	LT LT	LT LT	0-0-0-0
Brady Brown Chase	ps ps	ps	TE — ina	ina	TE	TE	TE	TE	TE	_	TE	TE		TE	TE	TE P	16-14-0-0 0-0-0-0 1-0-0-2
Connolly Copper	ina P	ina P	ina SS	ina SS	ina SS	ina SS	ina SS	ina SS	ina SS	ina SS	ina SS	ina SS	P SS	P SS	P P	P P	4-0-0-12 16-12-0-0
Cordova Cousin	IR P	IR P	IR P	IR P	IR P	IR P	IR P	IR CB	IR CB	IR P	IR CB	IR P	IR P	IR P	IR CB	IR CB	0-0-0-0 16-5-0-0
Curry Darius Davis, C.	SS ps	SS ps	IR ps	IR ps	IR ps	ps IR	ps IR	ps IR	ps IR	ĪR.	ps IR	ps IR	ps IR	ps IR	ps IR	ps IR	0-0-0-0 2-2-0-0 0-0-0-0
Davis, J. Economos	ps ps	ps ps	ps ps	ps ps	ps ps	ps ps	ps ps	ps ps	ps ps	ps ps	ps ps	ps ps	ps ps	ps ps	ps ps	P ps	1-0-0-0
Favors Fletcher	_	_	ina	P	P	P	P	P	P	P	P	P	P	<u>-</u> Р	P	P RG	1-0-0-0 13-1-0-1
Garrard Gilbert	DNP P	DNP P	DNP P	DNP P	DNP P	DNP P	DNP P	DNP P	DNP P	P P	P P	QB P	QB P	QB P	QB P	QB P	7-5-9-0 16-0-0-0
Grant Gray Hankton	FS ina ina	FS ina ina	FS ina ina	FS ina ina	FS ina P	FS ina P	FS ina P	FS ina ina	FS ina ina	FS ina P	FS ina P	FS DNP ina	FS DNP ina	FS DNP ina	FS DNP ina	FS P	16-16-0-0 1-0-4-11 6-0-0-10
Hanson Hayward	P RDE	P	P RDE	P	P LDE	P LDE	P LDE	P RDE	P	P LDE	P LDE	P RDE	P LDE	P	P	P ina	16-0-0-0 15-15-0-1
Henderson Hybl	RDT	P	RDT —	RDT	RDT	RDT	RDT	LDT	LDT	RDT	RDT	RDT ps	RDT ps	RDT ps	RDT ps	RDT ps	16-15-0-0 0-0-0-0
Jones, B. Jones, G. Jones, M.	P FB P	P FB P	P FB P	P FB P	ina FB P	ina RB P	ina FB P	P P P	P FB P	P FB WR	P RB P	P RB P	P FB P	P FB P	TE ina P	P ina P	13-1-0-3 14-13-0-2 16-1-0-0
Kinney Leftwich	QB	QB	QB	QB	— QB	QB	QB	QB	QB	QB	QB	ina	ps ina	ps ina	ps ina	ps ina	0-0-0-0 11-11-0-5
Maddox Manuwai	ina LG	ina LG	DNP LG	ina LG	ina LG	ina LG	ina LG	ina LG	ina LG	ina LG	P LG	P LG	P LG	P LG	P LG	IR LG	5-0-1-9 16-16-0-0
Mathis McCray Meester	P C	RDE C	P C	LCB P C	P C	P C	P C	P C	P C	P C	P C	LCB P C	LCB P IR	LCB P IR	LCB P IR	P IR	16-16-0-0 16-1-0-0 12-12-0-0
Meier Naeole	P RG	LDT RG	P RG	P RG	P RG	P RG	P RG	P RG	P RG	P RG	P RG	P RG	P RG	P RG	P RG	RDE ina	16-2-0-0 15-15-0-1
Norman Owens	P ina	P	P ps	P ps P	P ps P	P ps	P ps P	P ps	P ps P	P ps	P ps P	P ps P	ps P	ps P	ps	ps P	16-4-0-0 1-0-0-1
Pearman Pearson Peterson	P LT MLB	P P MLB	LT MLB	ina MLB	ina MLB	ina MLB	ina MLB	ina MLB	ina MLB	ina MLB	ina MLB	ina MLB	ina MLB	ina MLB	ina MLB	P MLB	16-0-0-0 4-2-0-12 16-16-0-0
Richardson Roberson	ina ps	ina ps	ina ps	ina ps	ina ps	P	ina ps	ina ps	ina ps	ina ps	P	P	P	P	P	P	7-0-0-9 6-0-0-0
Romberg Salaam	ps P	ps LT	ps P	ps LT	ps P	ps ina	ps ina	ps ina	ps ina	ps ina	ps ina	ps ina	ina ina	ina ina	ina ina	ina —	0-0-0-4 5-2-0-10
Scobee Sensabaugh Smith, D.	P P OLB	P P OLB	P P OLB	P P OLB	P P OLB	P P OLB	P P OLB	P P OLB	P P OLB	P P OLB	P P OLB	P P OLB	P P OLB	P P OLB	P SS OLB	P SS OLB	16-0-0-0 16-2-0-0 16-16-0-0
Smith, J. Sorensen	WR P	WR P	WR P	WR	WR	WR	WR P	WR	WR P	WR	WR IR	WR	WR IR	WR	WR IR	WR	16-16-0-0 10-0-0-0
Spicer Stamps	LDE	P —	LDE	RDE	RDE	RDE	RDE	LDE	RDE	RDE ps	RDE ps	LDE	RDE ps	RDE ps	RDE ps	ina ps	15-14-0-1 0-0-0-0
Starks Stroud	P LDT	P RDT	P LDT	P LDT	P LDT	P LDT	P LDT	P RDT	P RDT	P LDT	P LDT	P LDT	P LDT	P LDT	P LDT	P LDT	16-0-0-0 16-16-0-0
Taylor Thomas Toefield	RB ina P	RB ina P	RB ina P	RB P P	RB P ina	ina ina P	RB P ina	RB P ina	ina P RB	RB ina ina	ina ina P	ina P ina	RB ina ina	RB P ina	RB P P	ina P RB	11-11-0-5 9-0-0-7 9-2-0-7
Webb White	ps P	ps P	ps P	ps P	ps P	ps P	ps P	ps P	ps P	ps P	ps P	ps P	ps P	ps P	ps P	ps IR	0-0-0-0 15-0-0-0
Wiley Wilford	P P DT	P P	P P DT	P P	P P	P P	P P	P WR	P P	P WR	ina WR	ina WR	ina WR	ina WR	ina WR	UDE WR	11-1-0-5 16-8-0-0
Williams, M. Williams, R. Wimbush	WR P	RT WR ina	RT WR P	RT WR ina	RT WR P	P FB	RT WR P	P P	RT P P	P P	P P	RT P P	RT WR P	P P	RT P P	P P	16-16-0-0 16-7-0-0 14-1-0-2
Winborn Wrighster	<u>-</u> Р	P	<u>-</u> Р	P	ina P	P TE	P P	P TE	P TE	P P	ina TE	IR TE	IR P	IR P	IR P	IR TE	5-0-0-2 16-6-0-0
Wright Yoder Zelenka	RCB IR P	RCB IR P	RCB IR	RCB IR P	RCB IR P	RCB IR	RCB IR	RCB IR	RCB IR	RCB IR	RCB IR	RCB IR	RCB IR	RCB IR	RCB IR	RCB IR P	16-16-0-0 0-0-0-0 16-0-0-0

LEGEND: POS-Started; P=played, DNP=did not play, ina=inactive, ps=practice squad, IR=injured Reserve, — =not on roster; R/S=reserve/suspended list; R/E=Roster exemption, sus=team suspension, NFI=non-football injury

jaguars.com



2005 INDIVIDUAL GAME-BY-GAME

PASSING

(Att. - Comp. - Yds. - Pct. - TD - Int. - LG - Sacked - Passer Rating)

			BYR	ON LE	EFT	wı	СН					ı	VIATI	J(ONI	S		
9/11 vs. SEA	* 31	17	252	54.8	2	0	45	3-15	103.2	1	1	61	0.00	0	0	6	0-0	91.7
9/18 at IND	* 29	16	198	55.2	0	0	41	6-23	76.5	0	0	0	0.0	0	0	0	0-0	0.0
9/25 at NYJ	* 23	16	177	69.5	2	1	36t	2-8	103.0	1	0	0	0.0	0	0	0	0-0	39.6
10/2 vs. DEN	* 34	20	240	58.8	1	2	45t	2-11	65.8	0	0	0	0.0	0	0	0	0-0	0.0
10/9 vs. CIN	* 24	10	161	41.7	2	0	26t	0-0	92.5	0	0	0	0.0	0	0	0	0-0	0.0
10/16 at PIT	* 35	19	177	54.2	1	1	41	3-24	66.0	0	0	0	0.0	0	0	0	0-0	0.0
10/30 at STL	* 31	18	213	58.1	2	1	37	2-7	87.2	0	0	0	0.0	0	0	0	0-0	0.0
11/6 vs. HOU	* 25	19	218	76.0	1	0	39	2-4	115.1	0	0	0	0.0	0	0	0	0-0	0.0
11/13 vs. BAL	* 30	16	211	53.3	1	0	42	1-6	86.9	0	0	0	0.0	0	0	0	0-0	0.0
11/20 at TEN	* 38	22	258	57.8	3	0	33	2-12	104.9	0	0	0	0.0	0	0	0	0-0	0.0
11/27 at AZ	* 2	2	18	100.0	0	0	15	0-0	104.2	0	0	0	0.0	0	0	0	0-0	0.0
12/4 at CLE			- 1	nactiv	e (a	nkl	le)			0	0	0	0.0	0	0	0	0-0	0.0
12/11 vs. IND			- 1	nactiv	e (a	nkl	le)			0	0	0	0.0	0	0	0	0-0	0.0
12/18 vs. SF			- 1	nactiv	e (a	nkl	le)			0	0	0	0.0	0	0	0	0-0	0.0
12/24 at HOU			- 1	nactiv	e (a	nkl	le)			0	0	0	0.0	0	0	0	0-0	0.0
1/1 vs. TEN			- 1	nactiv	e (3	3rd	QB)			1	1	61	0.00	0	0	6	0-0	91.7
Totals	302	175	2123	57.9	15	5	45t	23-11	0 89.3	3	2	12	66.7	0	0	6	0-0	74.3
1/7 at NE	* 31	18	179	58.1	0	1	24	4-30	61.1	0	0	0	0.0	0	0	0	0-0	0.0

			DAV	ID G	۱RI	RAF	RD			QUINN GRAY
9/11 vs. SEA				old No	t Pl	ay				Inactive (3rd QB)
9/18 at IND				Did No	t Pl	ay				Inactive (3rd QB)
9/25 at NYJ				old No	t Pl	ay				Inactive (3rd QB)
10/2 vs. DEN				Did No	t Pl	ay				Inactive (3rd QB)
10/9 vs. CIN				old No	t Pl	ay				Inactive (3rd QB)
10/16 at PIT				Did No	t Pl	ay				Inactive (3rd QB)
10/30 at STL				Did No	t Pl	ay				Inactive (3rd QB)
11/6 vs. HOU				old No	t Pl	ay				Inactive (3rd QB)
11/13 vs. BAL				old No	t Pl	ay				Inactive (3rd QB)
11/20 at TEN	0	0	0	0.0	0	0	0	0-0	0.0	Inactive (3rd QB)
11/27 at AZ	26	12	115	46.2	0	0	17	0-0	59.0	Inactive (3rd QB)
12/4 at CLE	* 20	11	116	55.0	2	1	22	1-1	84.6	Did Not Play
12/11 vs. IND	* 35	26	250	74.2	1	0	31	0-0	103.3	Did Not Play
12/18 vs. SF	* 40	21	216	52.5	0	0	30	2-14	68.3	Did Not Play
12/24 at HOU	* 31	18	292	58.1	1	0	37	3-16	100.5	Did Not Play
1/1 vs. TEN	* 16	10	128	62.5	0	0	32	2-14	87.5	14 8 100 57.1 2 0 26 1-7 119.0
Totals	168	98	1117	58.3	4	1	37	8-45	83.9	14 8 100 57.1 2 0 26 1-7 119.0
1/7 at NE	8	3	68	37.5	0	0	41	2-12	68.8	Inactive (3rd QB)

RUSHING

(Att. - Yds. - Avg. - LG - TD)

	FF	RED TA	AYLO	R			GRE	G JC)NE	s		ΑL\	/IN F	PEAF	RM/	٩N
9/11 vs. SEA	* 20	76	3.8	9	0	*0	0	0.0	0	0	1	2	2.0	2	0	
9/18 at IND	* 16	81	5.1	18	0	*3	29	9.7	27	0	0	0	0.0	0	0	
9/25 at NYJ	* 37	98	2.6	14	1	*4	7	1.8	3	0	4	22	5.5	12	0	
10/2 vs. DEN	* 8	14	1.8	5	0	*1	2	2.0	2	0	0	0	0.0	0	0	
10/9 vs. CIN	* 24	132	5.5	17	0	*4	24	6.0	11	0	3	15	5.0	18	0	
10/16 at PIT	li li	nactiv	e (an	ıkle)		*18	B 77	4.3	25	1	15	22	1.5	8	0	
10/30 at STL	* 22	165	7.5	71t	1	*4	2	0.5	2	0	1	45	45.0	45	0	
11/6 vs. HOU	* 12	48	4.0	14	0	*7	27	3.9	12	1	2	7	3.5	4	0	
11/13 vs. BAL	In	active	(anl	kle)		*25	106	4.2	20	1	3	9	3.0	4	0	
11/20 at TEN	* 6	-8	-1.3	2	0	*16	33	2.1	5	0	1	3	3.0	3	0	
11/27 at AZ	In	active	anle (anl	kle)		*23	78	3.4	25t	1	1	6	6.0	6	0	
12/4 at CLE	In	active	(anl	kle)		*27	103	3.8	22	0	1	3	3.0	3	0	
12/11 vs. IND	* 10	19	1.9	6	0	*7	43	6.1	17	0	0	0	0.0	0	0	
12/18 vs. SF	* 17	61	3.6	8	0	*12	44	3.7	10	0	0	0	0.0	0	0	
12/24 at HOU	* 22	101	4.6	18	1	li li	nacti	ve (r	neck))	1	2	2.0	2	0	
1/1 vs. TEN	In	active	9			I	nacti	ve (r	neck))	6	13	2.2	6t	1	
Totals	194	787	4.1	71t	3	151	575	3.8	27	4	39	149	3.8	45	1	0
1/7 at NE	* 8	24	3.0	7	0	*2	15	7.5	11	0	2	8	4.0	4	0	1



	LaBR	ANDO	NTO	EFIE	LD	М	ATT	JON	ES		BYRC	N L	EFTV	/ICH	ı	DAV	ID G	SARF	ARI	D
9/11 vs. SEA	4	4	1.0	3	0	2	28	14.0	25	0	*4	9	2.3	4	0		Did N	Not Pl	ay	
9/18 at IND	0	0	0.0	0	0	2	7	3.5	4	0	*3	11	3.7	4	0		Did N	Not Pl	ay	
9/25 at NYJ	0	0	0.0	0	0	0	0	0.0	0	0	*2	12	6.0	7	0	1	Did N	Not Pl	ay	
10/2 vs. DEN	0	0	0.0	0	0	1	-7	-7.0	-7	0	*1	3	3.0	3	0	- 1	Did N	Not Pl	ay	
10/9 vs. CIN		Ir	nactiv	е		0	0	0.0	0	0	*5	0	0.0	0	0	- 1	Did N	Not Pl	ay	
10/16 at PIT	0	0	0.0	0	0	1	-7	-7.0	-7	0	*1	1	1.0	1	0	1	Did N	Not Pl	ay	
10/30 at STL		Ir	nactiv	е		0	0	0.0	0	0	*1	9	9.0	9	0	- 1	Did N	Not Pl	ay	
11/6 vs. HOU		lr	nactiv	е		0	0	0.0	0	0	*4	10	2.5	8t	1	1	Did N	Not Pl	ay	
11/13 vs. BAL	* 1	3	3.0	3	0	2	12	6.0	10	0	*4	3	0.8	3	0	1	Did N	Not Pl	ay	
11/20 at TEN		Ir	nactiv	е		*0	0	0.0	0	0	*6	9	1.5	4	1	1	12	12.0	12	0
11/27 at AZ	2	9	4.5	5	0	1	8	8.0	8	0	*0	0	0.0	0	0	6	61	10.2	27	1
12/4 at CLE		lr	nactiv	е		1	3	3.0	3	0	- In	nacti	ve (a	nkle))	*9	13	3.7	28	0
12/11 vs. IND		Ir	nactiv	е		0	0	0.0	0	0	li li	nacti	ve (a	nkle))	*5	19	3.8	6	1
12/18 vs. SF		Ir	nactiv	е		1	2	2.0	2	0	li li	nacti	ve (a	nkle)	*5	27	5.4	13t	1
12/24 at HOU	4	24	6.0	17t	3	1	5	5.0	5	0	- In	nacti	ve (a	nkle))	*5	40	8.0	23	0
1/1 vs. TEN	* 25	102	4.1	32t	1	0	0	0.0	0	0	li	nacti	ve (3	rd Q	B)	*0	0	0.0	0	0
Totals	36	142	3.9	32t	4	12	51	4.3	25	0	31	67	2.2	9	2	31	172	5.5	28	3
1/7 at NE		Ir	nactiv	е		0	0	0.0	0	0	*3	26	8.7	18	0	2	14	7.0	9	0

Additional Rushes: Derrick Wimbush (2 rushes for 6 yards vs. Hou; 1 rush for 6 yards and TD vs. Ten); Reggie Williams (1 rush for 10 yards vs. Cin; 1 rush for -7 yards vs. Ind)

RECEIVING (Att. - Yds. - Avg. - LG - TD)

		MMI	Y SM	ITH		ERN	IEST	WILF	OR	D	-	REG	GIE W	/ILLI	AMS	N	ΛAT	T JO	NES	;
9/11 vs. SEA	* 7	130	18.6	45	2	1	14	14.0	14	0	*4	41	10.3	20	0	2	22	11.0	12	0
9/18 at IND	* 3	49	16.3	24	0	1	25	25.0	25	0	*4	38	9.5	15	0	1	9	9.0	9	0
9/25 at NYJ	* 2	41	20.5	36t	1	2	35	17.5 2	21t	1	*5	54	10.8	23	0	4	31	7.8	14	0
10/2 vs. DEN	* 5	109	21.8	45t	1	2	17	8.5	12	0	*3	22	7.3	11	0	3	27	9.0	14	0
10/9 vs. CIN	* 3	43	14.3	19	0	1	11	11.0	11t	1	*2	41	20.5	25	0	0	0	0.0	0	0
10/16 at PIT	* 3	32	10.7	18	0	2	15	7.5	10	0	3	50	16.7	41	0	2	20	10.0	10t	1
10/30 at STL	* 2	27	13.5	18	0	6	145	24.2	37	1	*0	0	0.0	0	0	4	38	9.5	15t	1
11/6 vs. HOU	* 4	52	13.0	23	0	*4	89	22.3	39	1	0	0	0.0	0	0	3	21	7.0	10	0
11/13 vs. BAL	* 3	43	14.3	16	0	1	10	10.0	10	0	0	0	0.0	0	0	5	117	23.4	42	1
11/20 at TEN	* 5	89	17.8	24	0	*5	47	9.4	18t	1	1	9	9.0	9	0	*3	46	15.3	28	1
11/27 at AZ	* 7	70	10.0	16	0	*2	28	14.0	17	0	0	0	0.0	0	0	1	7	7.0	7	0
12/4 at CLE	* 3	49	16.3	22	1	*3	36	12.0	18	0	0	0	0.0	0	0	0	0	0.0	0	0
12/11 vs. IND	* 8	102	12.8	31	1	*3	23	7.7	14	0	*2	25	12.5	13	0	3	28	9.3	12	0
12/18 vs. SF	* 6	70	11.7	19	0	*2	28	14.0	21	0	4	65	16.3	30	0	2	11	5.5	7	0
12/24 at HOU	* 5	71	14.2	20	0	*2	40	20.0	26	1	3	48	16.0	19	0	0	0	0.0	0	0
1/1 vs. TEN	* 4	46	11.5	14	0	*2	40	20.0	26	1	4	52	13.0	20	0	3	55	18.3	32	1
Totals	70	1023	14.6	45t	6	41	681	16.6	39	7	35	445	12.7	41	0	36	432	12.0	42	5
1/7 at NE	* 3	30	10.0	19	0	*4	53	13.3	17	0	4	56	14.0	24	0	6	94	15.7	41	0

	ΑI	VIN I	PEAR	MAI	N		KYL	E BR	ΑD	1	F	REL	TAY	LOR		GEOR	GEW	RIGH	STE	R
9/11 vs. SEA	0	0	0.0	0	0	*0	0	0.0	0	0	*2	14	7.0	9	0	1	27	27.0	27	0
9/18 at IND	0	0	0.0	0	0	*1	12	12.0	12	0	*3	18	6.0	11	0	0	0	0.0	0	0
9/25 at NYJ	1	8	8.0	8	0	*0	0	0.0	0	0	*0	0	0.0	0	0	0	0	0.0	0	0
10/2 vs. DEN	4	42	10.5	18	0	*0	0	0.0	0	0	*1	13	13.0	13	0	1	6	6.0	6	0
10/9 vs. CIN	1	19	19.0	19	0	*1	7	7.0	7	0	*0	0	0.0	0	0	2	40	20.0	26t	1
10/16 at PIT	5	35	7.0	11	0	*3	15	5.0	8	0	- In	nact	ive (a	nkle	1	*0	0	0.0	0	0
10/30 at STL	2	-5	-2.5	2	0	*1	4	4.0	4	0	*2	-1	-0.5	3	0	0	0	0.0	0	0
11/6 vs. HOU	5	34	6.8	10	0	*0	0	0.0	0	0	*2	15	7.5	12	0	1	7	7.0	7	0
11/13 vs. BAL	1	4	4.0	4	0	*0	0	0.0	0	0	- In	nact	ive (a	nkle	1	*2	10	5.0	8	0
11/20 at TEN	2	18	9.0	10	0	3	43	14.3	33	1	*0	0	0.0	0	0	0	0	0.0	0	0
11/27 at AZ	2	21	10.5	15	0	*1	1	1.0	1	0	- I	nact	ive (a	nkle	1	*0	0	0.0	0	0
12/4 at CLE	1	-4	-4.0	-4	0	*1	17	17.0	17	0	- It	nact	ive (a	nkle)		*2	9	4.5	9t	1
12/11 vs. IND	0	0	0.0	0	0	5	43	8.6	16	0	*0	0	0.0	0	0	4	21	5.3	9	0
12/18 vs. SF	1	8	8.0	8	0	*1	5	5.0	5	0	*2	13	6.5	9	0	0	0	0.0	0	0
12/24 at HOU	5	44	8.8	15	0	*0	0	0.0	0	0	*1	11	11.0	11	0	0	0	0.0	0	0
1/1 vs. TEN	2	16	8.0	10	0	*1	10	10.0	10	0	- It	nact	ive			*0	0	0.0	0	0
Totals	32	240	7.5	19	0	18	157	8.7	33	1	13	83	6.4	13	0	13	120	9.2	27	2
1/7 at NE	0	0	0.0	0	0	*1	1	1.0	1	0	*3	13	4.3	12	0	0	0	0.0	0	0



	GI	REG J	ONE	S		DEF	RRIC	K WII	ΜВ	USI	н	BRIA	AN JO	ONE	S
9/11 vs. SEA	* 1	10	10.0	10	0	0	0	0.0	0	0	0	0	0.0	0	0
9/18 at IND	* 0	0	0.0	0	0	0	0	0.0	0	0	1	41	41.0	41	0
9/25 at NYJ	* 0	0	0.0	0	0	0	0	0.0	0	0	2	8	4.0	8	0
10/2 vs. DEN	* 1	4	4.0	4	0	0	0	0.0	0	0	0	0	0.0	0	0
10/9 vs. CIN	* 0	0	0.0	0	0	0	0	0.0	0	0	0	0	0.0	0	0
10/16 at PIT	* 1	10	10.0	10	0	*0	0	0.0	0	0	0	0	0.0	0	0
10/30 at STL	* 0	0	0.0	0	0	1	5	5.0	5	0	0	0	0.0	0	0
11/6 vs. HOU	* 0	0	0.0	0	0	0	0	0.0	0	0	0	0	0.0	0	0
11/13 vs. BAL	* 1	7	7.0	7	0	2	9	4.5	5	0	0	0	0.0	0	0
11/20 at TEN	* 2	7	3.5	7	0	0	0	0.0	0	0	0	0	0.0	0	0
11/27 at AZ	* 0	0	0.0	0	0	1	6	6.0	6	0	0	0	0.0	0	0
12/4 at CLE	* 1	9	9.0	9	0	0	0	0.0	0	0	0	0	0.0	0	0
12/11 vs. IND	* 1	8	8.0	8	0	0	0	0.0	0	0	0	0	0.0	0	0
12/18 vs. SF	* 2	10	5.0	6	0	1	6	6.0	6	0	0	0	0.0	0	0
12/24 at HOU	In	active	e (nec	ck)		0	0	0.0	0	0	*0	0	0.0	0	0
1/1 vs. TEN	In	active	e (nec	ck)		0	0	0.0	0	0	0	0	0.0	0	0
Totals	194	787	4.1	71t	3	5	26	5.2	6	0	3	49	16.3	41	0
1/7 at NE	* 0	0	0.0	0	0	0	0	0.0	0	0	0	0	0.0	0	0

Additional Receptions: Cortez Hankton (3 rec. for 15 yards vs. Ten), LaBrandon Toefield (2 rec for 6 yards at Ind., 1 rec. for 11 yards vs. Bal), Vince Manuwai (1 rec. for -1 yards at Ten)

KICKOFF RETURNS (No. - Yds. - Avg. - LG - TD)

	DER	RICK	WIM	BUS	н		Α	LVIN	PEA	RM/	AΝ
9/11 vs. SEA	2	46	23.0	26	0		1	17	17.0	17	0
9/18 at IND		- 1	nactiv	е		;	3	62	20.7	28	0
9/25 at NYJ	4	93	23.3	34	0		0	0	0.0	0	0
10/2 vs. DEN	I	nacti	ve (ha	mstri	ng)	;	3	87	29.0	34	0
10/9 vs. CIN	4	73	18.3	36	0		0	0	0.0	0	0
10/16 at PIT	2	40	20.0	20	0		0	0	0.0	0	0
10/30 at STL	4	106	26.5	40	0		0	0	0.0	0	0
11/6 vs. HOU	2	46	23.0	30	0	(0	0	0.0	0	0
11/13 vs. BAL	2	63	31.5	44	0		0	0	0.0	0	0
11/20 at TEN	2	48	24.0	25	0		1	21	21.0	21	0
11/27 at AZ	3	138	46.0	91t	1		0	0	0.0	0	0
12/4 at CLE	2	56	28.0	37	0		0	0	0.0	0	0
12/11 vs. IND	5	92	18.4	28	0		0	0	0.0	0	0
12/18 vs. SF	1	16	16.0	16	0		0	0	0.0	0	0
12/24 at HOU	4	85	21.3	32	0	(0	0	0.0	0	0
1/1 vs. TEN	2	53	26.5	31	0	- (0	0	0.0	0	0
Totals	39	955	24.5	91t	1	:	8	187	23.4	34	0
1/7 at NE	4	97	24.3	28	0	(0	0	0.0	0	0

Additional Kickoffs: Kyle Brady (1 ret. for 24 yards at Cle), Rich Alexis (1 ret. for 31 yards vs. Ind), Greg Jones (1 ret. for 0 yards vs. SF)

PUNT RETURNS (No. - FC - Yds. - Avg. - LG - TD)

	Α	LVII	N PEA	١RM	ΑN		CHAD OWENS RA	ASHI	EAN IV	IATH	IS
9/11 vs. SEA	3	1	24	8.0	14	0	Inactive 0	0	0.0	0	0
9/18 at IND	2	0	402	20.0	24	0	3 0 6 2.0 6 0 0	0	0.0	0	0
9/25 at NYJ	4	2	32	8.0	11	0	Practice squad 1	0 -	1 -1.0	-1	0
10/2 vs. DEN	3	1	24	8.0	12	0	Practice squad 0	0	0.0	0	0
10/9 vs. CIN	1	1	8	8.0	8	0	Practice squad 0	0	0.0	0	0
10/16 at PIT	3	0	15	5.0	9	0	Practice squad 0	0	0.0	0	0
10/30 at STL	3	1	26	8.7	17	0	Practice squad 0	0	0.0	0	0
11/6 vs. HOU	3	1	8	2.7	4	0	Practice squad 0	0	0.0	0	0
11/13 vs. BAL	7	0	59	8.4	15	0	Practice squad 0	0	0.0	0	0
11/20 at TEN	2	3	23	11.5	12	0	Practice squad 0	0	0.0	0	0
11/27 at AZ	2	2	9	4.5	5	0	Practice squad 0	0	0.0	0	0
12/4 at CLE	3	0	21	7.0	10	0	Practice squad 0	0	0.0	0	0
12/11 vs. IND	3	0	45 1	15.0	23	0	Practice squad 0	0	0.0	0	0
12/18 vs. SF	7	1	45	6.4	13	0	Practice squad 0	0	0.0	0	0
12/24 at HOU	0	1	0	0	0	0	Practice squad 0	0	0.0	0	0
1/1 vs. TEN	3	1	31 1	10.3	13	0	Practice squad 0	0	0.0	0	0
Totals	49	15	410	8.4	24	0	3 0 6 2.0 6 0 1	0 -	1 -1.0	-1	0
1/7 at NE	3	1	12	4.0	9	0	Practice squad 0	0	0.0	0	0

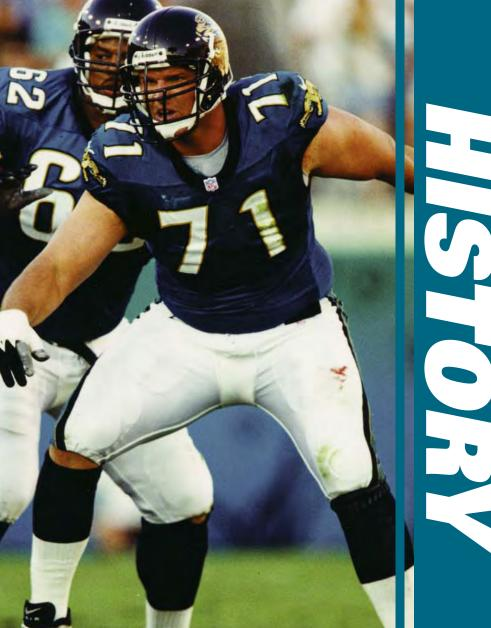


DEFENSIVE TACKLES From Coaches' Tape Review (Solo - Assist)

	#20	#21	#25	#27	#31	#35	#37	#43	#50	#51	#52
9/11 vs. SEA	2-1	3-0	4-0	3-0	0-0	0-0	5-0	0-0	0-0	4-0	4-1
9/18 at IND	4-1	1-2	2-3	5-1	0-1	3-5	0-3	0-0	0-0	5-3	1-2
9/25 at NYJ	IR	0-2	2-2	5-0	0-0	6-1	3-0	0-0	0-0	3-0	3-3
10/2 vs. DEN	IR	2-0	6-3	2-5	0-0	11-2	5-3	0-0	0-1	8-4	6-1
10/9 vs. CIN	IR	3-2	3-0	2-1	0-0	2-1	7-1	0-0	0-0	4-2	6-4
10/16 at PIT	IR	1-1	2-4	2-2	0-0	5-5	1-2	0-0	0-0	3-4	3-6
10/30 at STL	IR	2-3	2-0	4-1	0-0	5-2	4-1	0-0	0-0	5-1	6-2
11/6 vs. HOU	IR	2-3	7-3	3-0	0-0	3-2	6-0	1-0	0-0	2-3	5-5
11/13 vs. BAL	IR	4-3	1-4	3-0	0-0	1-2	2-2	2-1	0-0	1-2	4-8
11/20 at TEN	IR	5-1	2-2	1-2	0-0	1-2	4-0	0-0	0-0	4-1	5-2
11/27 at AZ	IR	3-3	4-2	2-1	0-0	6-0	9-0	3-0	0-0	4-3	3-2
12/4 at CLE	IR	0-0	2-0	6-5	0-0	2-0	2-2	3-6	0-0	6-2	3-0
12/11 vs. IND	IR	0-0	2-4	5-3	0-0	1-1	8-1	1-2	0-0	8-7	3-4
12/18 vs. SF	IR	1-1	1-0	1-1	0-0	2-1	3-3	3-1	0-0	3-4	3-1
12/24 at HOU	IR	4-4	7-1	2-2	0-0	1-0	4-0	6-0	0-0	0-1	10-8
1/1 vs. TEN	IR	0-0	3-0	0-0	3-0	3-4	6-3	2-0	3-3	2-1	3-0
Totals	6-2	31-25	50-28	46-24	3-1	52-28	69-21	21-10	3-4	62-38	68-49
1/7 at NE	IR	0-1	2-1	3-3	0-0	0-0	6-4	2-2	0-0	6-2	8-0
	#53	#54	#57	#75	#91	#92	#93	#95	#97	#98	#99
9/11 vs. SEA	INA	4-3		0-0	INA	1-1	2-0	2-0	2-1	4-0	2-2
9/18 at IND	INA	11-5		2-1	INA	0-0	1-1	3-1	2-1	8-4	4-3
9/25 at NYJ	INA	4-5		0-0	0-0	0-0	0-0	8-0	4-0	5-2	3-0
10/2 vs. DEN	0-0	7-8		2-0	INA	5-0	0-0	4-1	4-0	4-2	5-0
10/9 vs. CIN	0-0	3-9	INA	0-0	INA	1-1	1-0	2-3	4-0	5-3	3-2
10/16 at PIT	INA	5-5	1-0	0-0	INA	0-0	0-0	2-3	4-0	5-2	2-0
10/30 at STL	0-0	7-6	0-0	1-2	INA	1-0	0-0	2-0	3-4	2-1	2-2
11/6 vs. HOU	0-0	11-4	0-0	0-1	INA	5-1	2-0	4-0	0-0	2-1	0-3
11/13 vs. BAL	0-0	10-5	1-0	0-0	INA	3-2	2-2	0-1	1-1	3-1	2-1
11/20 at TEN	INA	7-5	0-0	0-0	INA	4-0	0-0	4-0	1-0	4-2	1-3
11/27 at AZ	INA	5-3	INA	INA	0-0	2-1	0-0	2-1	1-0	2-0	2-1
12/4 at CLE				INA	1-1	0-3	2-0	7-2	1-0	8-0	6-1
12/4 at CLE	0-0	7-11	IR	IINA							
12/4 at CLE 12/11 vs. IND	0-0 INA	7-11 11-8	IR IR	INA	2-0	1-2	0-0	2-0	7-0	2-1	4-2
			IR IR			1-2 5-0	0-0 0-0	2-0 1-1	7-0 1-2		3-1
12/11 vs. IND	INA	11-8	IR IR IR	INA	2-0 0-0 0-0	1-2			7-0 1-2 4-1	2-1	
12/11 vs. IND 12/18 vs. SF 12/24 at HOU 1/1 vs. TEN	0-0 0-0 5-2	11-8 6-3 5-6 1-0	IR IR IR IR	INA INA	2-0 0-0 0-0 IR	1-2 5-0 5-0 2-1	0-0 5-0 5-0	1-1 0-0 INA	7-0 1-2 4-1 INA	2-1 2-1 6-1 0-0	3-1 3-2 0-1
12/11 vs. IND 12/18 vs. SF 12/24 at HOU	0-0 0-0	11-8 6-3 5-6	IR IR IR	INA INA INA	2-0 0-0 0-0	1-2 5-0 5-0	0-0 5-0	1-1 0-0	7-0 1-2 4-1	2-1 2-1 6-1	3-1 3-2

Additional Tackles: D. Richardson (3 tackles and 1 assist vs.TEN), C. Roberson (1 tackle and 1 assist vs.TEN), N. Sorensen (1 tackle at PIT), G. Favors (1 tackle and 4 assists vs.TEN), M. Chase (1 assist vs.TEN), J. Davis (1 tackle vs.TEN)

			QUARTERBACK SACKS		<u>INTERCEPTIONS</u>
	9/11 vs. SEA	3-21	A. Ayodele (1-10), R. Hayward (1-3),	2-29	D. Grant (1-29), D. Smith (1-0)
			B. McCray (0.5-4), D. Grant (0.5-4)		
	9/18 at IND	0-0		1-14	M. Peterson (1-14)
	9/25 at NYJ	4-16	P. Spicer (3-14), R. Hayward (1-2)	2-9	R. Mathis (1-9), D. Cooper (1-0)
	10/2 vs. DEN	3-18	R. Hayward (1.5-8), R. Meier (1-6), P. Spicer (0.5-4)	0-0	
	10/9 vs. CIN	2-7	M. Stroud (1-7), D. Smith (1-0)	0-0	
	10/16 at PIT	2-9	R. Hayward (2-9)	3-54	R. Mathis (1-41t), M. Peterson
					(1-14), T. Cousin (1-[-1])
	10/30 at STL	2-14	M. Peterson (1-7), P. Spicer (1-7)	3-20	R. Mathis (2-20), D. Grant (1-0)
	11/6 vs. HOU	6-28	D. Smith (1-6), R. Meier (1-8), M. Peterson (1-5),	0-0	
			P. Spicer (1-5), B. McCray (1-4), D. Grant (1-2)		
	11/13 vs. BAL	4-32	B. McCray (2-17), R. Meier (1-8), M. Peterson (1-7)	3-31	T. Cousin (2-5),
					M. Peterson (1-26t)
	11/20 at TEN	3-17	P. Spicer (1-8), D. Smith (1-6), R. Meier (1-3)	1-0	K. Wright (1-0)
	11/27 at AZ	3-14	A. Ayodele (1.5-7), R. Meier (1-7), T. Cousin (0.5-0)	1-0	D. Grant (1-0)
	12/4 at CLE	5-21	B. McCray (1-9), M. Peterson (1-6), P. Spicer (1-5),	0-0	
			J. Henderson (1-1), D. Smith (1-0)		
90	12/11 vs. IND	3-24	R. Hayward (2-15), A. Maddox (1-9)	0-0	
To the second	12/18 vs. SF	2-16	M. Peterson (1-10), R. Meier (1-6)	1-4	K. Wright (1-4)
	12/24 at HOU	4-32	J. Henderson (2-20), M. Peterson (1-9), R. Hayward (1-3)	1-14	T. Cousin (1-14)
	1/1 vs. TEN	1-8	B. McCray (1-8)	1-9	R. Mathis (1-9)
1100	Totals	47-277	TO A WARRIED	19-18	4
	1/7 at NE	4-12	R. Hayward (1-4), R. Meier (1-4), M. Peterson (1-3),	0-0	



SIOR

HISTORICAL HIGHLIGHTS

1989

Aug. 17 — Touchdown Jacksonville!, a partnership to lead the community effort to win an NFL franchise is formed. The group, led by Tom Petway, includes Jeb Bush, Hamilton Jordan and Arthur "Chick" Sherrer.

1990

April 4 — National Football League commissioner Paul Tagliabue announces that the League will expand by two teams no later than the 1993 season.

July 26 — The NFL Realignment and Expansion Committee recommends that the League expand by two teams for the 1993 season.

1991

Feb. 12 — In a unanimous vote, the Jacksonville City Council votes to commit \$60 million to renovate the Gator Bowl, contingent upon the City being awarded an expansion football team.

May 15 — The NFL Realignment and Expansion Committee recommends the League expand by two teams for the 1994 season, contrary to the July 26, 1990 vote.

May 22 — At the owners' meeting in Minneapolis, a plan is approved that will add two expansion teams to the League for the 1994 season.

May 30 — Florida Governor Lawton Chiles signs into law the Professional Sports Facilities Program, a state statute that provides state funding of up to \$2 million for 30 years for funding new sports facilities that operate in the state of Florida.

June 25 — The lease that includes the recently approved \$60 million package to renovate the Gator Bowl is approved by City Council.

July 17 — The NFL announces it will accept applications for expansion teams.

Sept. 16 — The City of Jacksonville files an expansion application with the League, one of 11 cities to apply.

Oct. 1 — Touchdown Jacksonvillel, Ltd. submits its ownership application to the League. The nine-member partnership includes local businessman and Touchdown Jacksonvillel, Ltd. general partner Tom Petway. J. Wayne Weaver is one of the eight limited partners, along with Jeb Bush, Lawrence DuBow, Earl Hadlow, Preston Haskell, Sandy McArthur, Charles Towers and Ron Weaver.

Oct. 24 — David Seldin is named president and chief operating officer of Touchdown Jacksonville!, Ltd.

Dec. 6 — Touchdown Jacksonville!, Ltd. announces that the team name will be the

Jacksonville Jaguars if an expansion team is awarded.

Dec. 10 — Touchdown Jacksonville!, Ltd. and City officials make the group's first presentation to commissioner Tagliabue and other NFL officials in New York.

1992

March 17 — At the League's annual winter meeting in Phoenix, the list of expansion candidate cities is cut from 11 to seven. Jacksonville is one of the seven; Nashville, San Antonio, Raleigh-Durham, and Honolulu are eliminated.

May 19 — The five finalists in the expansion race are named: Jacksonville, Charlotte, Baltimore, Memphis, St. Louis. Sacramento and Oakland are eliminated.

Oct. 20 — Citing complications surrounding the ongoing labor situation, the NFL votes to delay the expansion announcement to its 1993 fall meeting in Chicago and for expansion teams to begin play in 1995.

1993

Jan. 6 — A seven-year Collective Bargaining Agreement is reached between the League and its players. With the labor situation resolved, a new expansion timetable is expected in March.

March 18 — J. Wayne Weaver is introduced as managing general partner of Touchdown Jacksonville!, Ltd.

March 23 — The expansion race is officially resumed by the NFL.

April 12 — After a tour with Touchdown Jacksonville!, Ltd. representatives, NFL officials indicate that additional renovations beyond those already planned would be necessary to renovate the Gator Bowl to NFL standards.

June 25 — Negotiations for a new lease between Jacksonville Mayor Ed Austin and Touchdown Jacksonville!, Ltd. break down.

July 1 — Mayor Austin and Touchdown Jacksonville!, Ltd. resume negotiations and agree on a plan that caps stadium renovation costs at \$112 million and protects the city from cost overruns. Mayor Austin sends the lease to City Council for approval.

July 21 — The Jacksonville City Council fails to approve the newly-negotiated \$112 million stadium proposal. As a result, Weaver announces that Touchdown Jacksonville!, Ltd. is ending its bid for an NFL expansion franchise.

July 22 — Touchdown Jacksonville!, Ltd. closes offices and club seat and executive suite deposits are returned.

Aug. 20 — The Florida Times-Union reports that negotiations between Touchdown Jacksonville!, Ltd. and the City have resumed, encouraged by the NFL and at the

request of Times-Union publisher Carl Cannon and Chamber of Commerce chairman Adam Herbert.

Aug. 21— Mayor Austin and Touchdown Jacksonville! reach an agreement on a new stadium lease capping stadium renovation costs at \$121 million, \$53 million to come from city funds and \$68 million from team and team related sources. As project manager, Touchdown Jacksonville! assumes responsibility for any cost overruns.

Aug. 22 — Facing the challenge of selling 9,000 club seats, a committee of civic and business leaders is formed called NFL Now!, headed by Carl Cannon and Adam Herbert.

Aug. 23 — The City Council votes 14-4 to approve the new lease.

Aug. 24 — With the new public/private partnership, Weaver and Mayor Austin meet with Commissioner Tagliabue, who welcomes Jacksonville back into the expansion race.

Aug. 25 — NFL Now! begins a 10-day drive to sell the required club seats.

Aug. 26 — Former Kansas City Chiefs defensive back Deron Cherry joins Touchdown Jacksonville! as the ninth member of the ownership group.

Sept. 3 — Carl Cannon of NFL Now! announces that 9,737 club seats have been sold, a number that rises to 10,112 once all the applications are processed.

Sept. 21 — Weaver and other Touchdown Jacksonville! officials make their presentation to the NFL finance and expansion committees.

Oct. 26 — In Chicago, NFL owners select the Carolina Panthers for an expansion team but delay the announcement of the second expansion city.

Nov. 30 (4:12 p.m. ET) — In Chicago, Jacksonville is awarded the 30th franchise in the National Football League.

Dec. 1 — A victory celebration in the Gator Bowl, as 25,000 Jaguars fans battle cold and rain to welcome Wayne Weaver, Jaguars officials, city officials and community leaders upon their return from Chicago.

1994

Jan. 3 — Demolition of the Gator Bowl begins.

Jan. 6 — The Jaguars announce a season ticket sellout for their first three seasons. Over 56,000 season tickets are sold through Dec. 31, just one month after the awarding of the team

Feb. 21 — Tom Coughlin is hired as Jaguars head coach. The former Boston College head coach and assistant with the New York Giants brings six of his assistants with him.

Aug. 24 — The Jaguars announce they will hold their first training camp in 1995 at the University of Wisconsin-Stevens Point.

Sept. 14 — The Jacksonville Jaguars Foundation, Inc. is established, under the direction of Delores Barr Weaver and Dr. Gregory S. Gross.

Sept. 28 — The NFL announces specific plans to stock the expansion teams.

Nov. 1 — The Jaguars hold their first official workout at Bishop Kenny High School. Thirteen offensive linemen work out in front of 1,500 fans.

Nov. 2 — The NFL announces its plans for division alignment, putting the Jaguars in the AFC Central Division along with the Cincinnati Bengals, Cleveland Browns, Houston Oilers and Pittsburgh Steelers. The Carolina Panthers will join the NFC West Division.

Dec. 15 — The Jaguars sign the first 10 players in team history: WR Shannon Baker, LB Hillary Butler, DE Ferric Collons, OL Greg Huntington, RB Randy Jordan, DE Ernie Logan, OT Rickie Shaw, DE Jason Simmons, DE Ricky Sutton, DE Chris Williams.

1995

Jan. 12 — Dick Jauron is hired as defensive coordinator. Jauron had spent nine years with the Green Bay Packers as an assistant coach in charge of defensive backs.

Jan. 14 — Kevin Gilbride is introduced as the Jaguars' offensive coordinator. He had previously been the assistant head coach/offensive coordinator of the Houston Oilers.

Jan. 20 — The Jaguars unveil their new logo and team uniform.

Jan. 21 — Larry Pasquale is hired as the team's special teams coordinator.

Feb. 14 — The Jaguars draft 31 players in the expansion draft. The first player selected is Arizona quarterback Steve Beuerlein. During the draft, the Jaguars acquire such veteran players as Desmond Howard, Keith Goganious, Darren Carrington, Reggie Cobb, Eugene Chung, Derek Brown and Willie Jackson.

Feb. 28 — The Jaguars sign their first unrestricted free agents: guard Shawn Bouwens and defensive linemen Joel Smeenge and Don Davey. Within 15 days, six more unrestricted free agents are signed: cornerback Vinnie Clark, punter Bryan Barker, cornerback Mickey Washington, defensive tackle Kelvin Pritchett, defensive end Jeff Lageman and center Dave Widell.

March 23 — The Jacksonville Jaguars Foundation awards its first grants to eight local organizations totaling \$139,850.

April 21 — The first trade in Jaguars history: Jacksonville acquires quarterback Mark Brunell from the Green Bay Packers in exchange for draft picks in the third and fifth rounds of the 1995 draft.

April 22 — Southern California offensive tackle Tony Boselli becomes the Jaguars' first-ever selection in the college draft, the second overall pick. Later in the first round, running back James Stewart is chosen 19th overall after the Jaguars trade up in the round. The Jaguars select a total of 10 players during the two-day draft.

April 28-30 — The first minicamp is held on the practice fields adjacent to the new stadium.



June 1 — The Jaguars sign their entire first class of draft choices at the same time, an event unprecedented in NFL history.

June 2-8 — The second minicamp is held, with one practice session being conducted in front of 2,500 fans at Bishop Kenny High. June 10 — "The Roar of the Jaguars," the team's cheerleader squad, is introduced at The Landing in downtown Jacksonville. The squad includes 36 cheerleaders.

July 8 — The Jaguars' first-ever training camp opens at the University of Wisconsin-Stevens Point.

July 29 — The Jaguars play their first preseason contest in the Pro Football Hall of Fame game in Canton, Ohio, but lose to the Carolina Panthers 20-14 when a last-minute drive ends at the Panthers' two-yard line.

Aug. 18 — Jacksonville Municipal Stadium opens, as the Jaguars host their first home preseason game. However, they lose to the St. Louis Rams, 27-10.

Sept. 3 — The Jaguars play their inaugural game in front of 72,363 fans but lose to the Houston Oilers, 10-3.

Oct. 1 — The Jaguars get their first win, 17-16, at Houston in the fifth week of the regular season — the third-fastest first victory in NFL expansion history and the fastest to earn a win on the road.

Oct. 8 — The Jaguars defeat AFC Central rival Pittsburgh Steelers 20-16 for their first home victory, the only time in NFL history an expansion team has ever defeated a team that would go on to play in the Super Bowl in the same season.

Dec. 3 — Jaguars wide receiver Jimmy Smith scores a team-record three touchdowns three different ways at Denver — on a blocked punt, off a lateral on a kickoff return and on a pass reception — an extreme rarity in NFL history.

Dec. 24 — The Jaguars break the previous record for victories by an expansion team with a last-second, 24-21 win over Cleveland in the Browns' final game before a three-year absence.

1996

Feb. 18 — Pittsburgh Steelers offensive tackle Leon Searcy becomes the first unrestricted free agent to sign with the Jaguars in 1996.

March 1 — Free agent Eddie Robinson signs from Houston, bolstering a young line-backer corps.

March 2 — Keenan McCardell, Cleveland's leading wide receiver in 1995, signs a free agent contract with the Jaguars.

April 20 — Illinois outside linebacker Kevin Hardy is selected with the Jaguars' first pick in the 1996 college draft, the second overall player chosen. By the early third round, the Jaguars also draft defensive end Tony Brackens, center Michael Cheever and

defensive back Aaron Beasley.

July 19 — The Jaguars open their second training camp, their first at Ferrell Fields at Jacksonville Municipal Stadium. The practice fields were named in memory of Roger Ernest Ferrell Sr. in a morning dedication.

Sept. 1 — The Jaguars open their second season with a 24-9 victory over the defending AFC-champion Pittsburgh Steelers. It marks the first game the Jacksonville defense does not allow a touchdown.

Sept. 22 — Mark Brunell throws for a teamrecord 432 yards and three touchdowns, but the Jaguars lose their first-ever overtime game, 28-25, at New England.

Sept. 29 — In the first regular-season game

between the two 1995 expansion teams, Jacksonville beats Carolina, 24-14, as James Stewart runs for two TDs and the Jaguars rush for a team-record 179 yards.

Oct. 20 — Keenan McCardell catches 16 passes — tied for the third-highest total in pro football history — for a team-record 232 yards. However, despite breaking or tying 28 team records for single-game performances, the Jaguars lose at St. Louis, 17-14.

Nov. 24 — The Jaguars win at Baltimore, 30-27 for their first overtime victory on a 34-

yard field goal by Mike Hollis.

Dec. 12 — Keenan McCardell becomes the first Jaguar voted to the Pro Bowl. Mark Brunell and Tony Boselli are later added as replacements, and Brunell goes on to win MVP honors in the Feb. 2 game in Honolulu.

Dec. 22 — The Jaguars clinch their first playoff berth in franchise history with a 19-17 victory over the Atlanta Falcons, as Morten Andersen's 30-yard field goal attempt goes wide left.

Dec. 28 — The first second-year expansion franchise in NFL history to play a postseason game, the Jaguars become the first team to defeat the Buffalo Bills in a playoff game in Rich Stadium. Natrone Means leads the way in the 30-27 victory by running for 175 yards.

1997

Jan. 4 — The Jaguars post the biggest upset in the NFL since Joe Namath led the Jets to victory in Super Bowl III, as they stun the football world and the Denver Broncos with a 30-27 victory. After flying back to Jacksonville, the team finds 40,000 fans waiting for them at 1:30 a.m. in Jacksonville Municipal Stadium.

Jan. 12 — The Jaguars' Cinderella season ends short of the Super Bowl, as Jacksonville is defeated by the New England Patriots 20-6 in the AFC Championship game. Jaguars turnovers led to 17 of the Patriots' 20 points in a game played in a wind chill of zero degrees.

Jan. 23 — David Seldin resigns as Jaguars president but remains a partner.

Feb. 5 — Chris Palmer is named offensive coordinator, replacing Kevin Gilbride who had become head coach of the San Diego Chargers.



March 5 — The Jaguars sign their only 1997 unrestricted free agent, Pittsburgh cornerback Deon Figures.

April 18 — Alltel Stadium becomes the new name for Jacksonville Municipal Stadium in a sponsorship agreement with the information technology and communications provider.

April 19 — Jacksonville selects defensive tackle Renaldo Wynn of Notre Dame with the 21st pick of the first round of the NFL draft. In all, the Jaguars draft seven players.

Aug. 9 — QB Mark Brunell suffers a knee injury in a preseason game against the New York Giants and misses the next four games,

including the first two of the regular season.

Aug. 31 — In his first NFL start, Rob Johnson leads the Jaguars to a 28-27 victory at Baltimore in the season opener. Johnson displayed incredible courage in returning twice from a severe ankle sprain, setting a team record with 20 completions in 24 attempts (83.3 percent), 2 TD passes and a 25-yard TD run.

Sept. 7 — The Jaguars win their home opener, 40-13, over the New York Giants as Steve Matthews makes his first NFL start for an injured Rob Johnson. The Jaguars started 2-0 for the first time in team history and set a franchise record with 40 points. It marked the first time in 30 years that a team won twice with two different quarterbacks making their first start in consecutive games.

Sept. 22 — Mark Brunell returns and leads the Jaguars to a 30-21 victory over the Pittsburgh Steelers in the Jaguars' first appearance on "Monday Night Football." Brunell threw for 306 yards, but the victory wasn't clinched until the final play, when Clyde Simmons blocked a 40-yard game-winning field goal attempt and Chris Hudson returned the ball 58 yards for a touchdown as time expired.

Oct. 12 — James Stewart rushes for five touchdowns in the Jaguars' 38-21 victory over the visiting Philadelphia Eagles. It marks only the fourth time in NFL history and the first time since 1963 that a player scored five TDs rushing in a game, and Stewart became one of only 12 NFL players with five or more touchdowns in one game.

Dec. 11 — Five Jaguars are named to the AFC squad for the Pro Bowl: Tony Boselli, Bryan Barker and Mike Hollis as starters, and Mark Brunell and Jimmy Smith as backups.

Dec. 14 — The Jaguars clinch a playoff berth for the second straight year after defeating the Bills, 20-14, in Buffalo one week before the end of the regular season. Keenan McCardell and Jimmy Smith both go over the 1,000-yard mark, becoming the eighth tandem in NFL history to have back-to-back 1,000-yard receiving seasons.

Dec. 21 — The Jaguars win their team-record 11th game of the season by defeating the Oakland Raiders. The victory gave the team a 4-4 mark on the road for the first time ever, and matched division-winner Pittsburgh's 11-5 record. It takes five tie-breaker steps to determine the Steelers win the division.

Dec. 27 — The Jaguars' third season comes to an end in Denver, with the eventual Super Bowl-champion Broncos winning the Wild-Card playoff, 42-17.

1998

Feb. 13 — Quarterback Rob Johnson is traded to the Buffalo Bills for the ninth pick in the first round and a fourth-round choice in the 1998 NFL draft.

Feb. 16 — The Jaguars sign Buffalo Bills linebacker Bryce Paup, an unrestricted free agent.

April 18-19 — The Jaguars draft 11 players, their most ever, in the NFL draft. Two players are selected in the first round: running back Fred Taylor from the University of Florida with the ninth pick and safety Donovin Darius from Syracuse with the 25th choice.

May 12 — Rick Reiprish, who had been responsible for the Jaguars' first four successful drafts, is promoted to director of player personnel. Fran Foley is named director of pro scouting, and Rick Mueller is named director of college scouting.

Sept. 20 — Running back James Stewart is injured on the Jaguars' second play of the game and lost for the season. But first-round draft choice Fred Taylor takes over and runs 52 yards for a touchdown on his first carry. The Jaguars defeat the Baltimore Ravens, 24-10, for their third win of the season.

Oct. 12 — The Jaguars post a franchise-best 5-0 start, beating the visiting Miami Dolphins 28-21 on "Monday Night Football" when Mark Brunell and Keenan McCardell hook up for two touchdown passes in the fourth quarter. Fred Taylor ran for a 77-yard TD on the game's first play from scrimmage.

Nov. 1 — The Jaguars explode for a team-record number of points in a 45-19 victory at Baltimore. Jacksonville scored six TDs in the first half — the seventh-most ever in a half in NFL history — jumping out to a 42-7 lead. Taylor's 78-yard TD reception becomes the longest play from scrimmage in team history.

Dec. 13 — Mike Hollis becomes the most accurate field goal kicker in NFL history by making two attempts, giving him an 81.45 percentage in four seasons (101 of 124), dethroning Philadelphia's Chris Boniol.

Dec. 20 — The Jaguars clinch their first-ever AFC Central Division championship prior to kickoff of a Sunday night game at Minnesota, dethroning the Pittsburgh Steelers after a four-year run.

Dec. 28 — With a 21-3 victory over the Steelers on "Monday Night Football," the Jaguars win their 11th game for the second straight year and becomes the NFL's first expansion team to qualify for the playoffs three times in its first four seasons. Fred Taylor finishes the year with 17 touchdowns, tied for the third-most ever by a rookie in NFL history.

Jan. 3 — In their first-ever home playoff game, the Jaguars defeat the New England Patriots, 25-10. Mark Brunell returns after missing three games with an ankle injury to throw a TD pass and Mike Hollis kicks four field goals, as Jacksonville claims its first postseason win in two years.

Jan. 10 — The Jaguars' fourth season ends with a 34-24 loss to the New York Jets in the divisional playoffs.

Jan. 13 — Head coach Tom Coughlin is rewarded with a contract extension through the 2003 season.

Jan. 26 — Dom Capers, the former head coach of the Carolina Panthers, is named defensive coordinator, replacing Dick Jauron, who became head coach of the Chicago Bears.

Feb. 12 — On the first day of free agency, the Jaguars sign two unrestricted free agents: DT Gary Walker of the Tennessee Titans and S Carnell Lake of the Pittsburgh Steelers.

Feb. 16 — The Jaguars sign TE Kyle Brady, a transition free agent from the New York Jets, to an offer sheet. The next day, the Jets decline to match the offer, making Brady a Jaguar.

April 24-25 — The Jaguars draft eight players in the NFL draft, including Fernando Bryant, a cornerback selected in the first round from Alabama.

Sept. 12 — The Jaguars open their fifth season with a 41-3 victory over the San Francisco 49ers at Alltel Stadium.

Nov. 7— Jacksonville makes a team-record nine sacks and forces four turnovers in a 30-7 win at Atlanta.

Nov. 28 — The Jaguars score 23 points (three touchdowns, two two-point conversions) in the fourth quarter at Baltimore and leave with a 30-23 victory.

Dec. 11 — The Jaguars win their 11th consecutive game, setting a team record, as they defeat the Cleveland Browns, 24-14.

2000

Jan. 2 — The Jaguars conclude the regular season with a 14-2 mark — the best record in the NFL — and head into the playoffs as the No. 1 seed in the AFC. Jimmy Smith catches 14 passes to finish the year with 116 receptions, the most in the league and the sixth-highest total in NFL history. The defense allows only 217 points, the 12th-fewest allowed since the 16-game schedule began in 1978.

Jan. 15 — The Jaguars trounce the Miami Dolphins 62-7 in the Divisional Playoffs in what would be the last game for Dan Marino and Jimmy Johnson. Jacksonville's 62 points and 55-point margin are the second most ever in NFL postseason history, and

Fred Taylor's 90-yard run is the longest ever in an NFL playoff game.

Jan. 23 — Tennessee claims its third win of the season over the Jaguars in the AFC Championship game. Jacksonville led 14-10 at halftime before losing 33-14.

Feb. 10 — Tony Brackens is designated as a franchise player before the start of free agency.

Feb. 22 — Jacksonville signs middle linebacker Hardy Nickerson, an unrestricted free agent from the Tampa Bay Buccaneers. April 15-16 — The Jaguars select wide receiver R. Jay Soward from Southern California in the first round of the draft. Altogether, 11 players are drafted by Jacksonville.

Sept. 10 — Jimmy Smith catches 15 passes for 291 yards — the fifth-highest receiving total in NFL history in a game against the Baltimore Ravens, who would go on to win the Super Bowl and set an NFL record for fewest points allowed in a 16-game season. Sept. 17 — The Jaguars win their home opener 13-0 over Cincinnati, the first shutout in team history

team history.

Oct. 29 — The Jaguars defeat the Dallas Cowboys 23-17 in overtime on a 37-yard TD pass from Mark Brunell to Alvis Whitted to snap a five-game losing streak.

Nov. 1 — At their annual fall meeting in Atlanta, NFL owners award Super Bowl XXXIX to the city of Jacksonville. The game will be played at Alltel Stadium on February 6, 2005.

Nov. 19 — Fred Taylor rushes for 234 yards, setting a Jaguars record and at the time what was the 12th-most rushing yards in a game in NFL history (and the most ever at Three Rivers Stadium), as the Jaguars beat the Steelers 34-24. Taylor scored four touchdowns in the game.

Nov. 26 — Jacksonville defeats Tennessee 16-13 on a last-second 38-yard field goal by Mike Hollis, ending a five-game losing streak to the Titans.

Dec. 3 — The Jaguars shut out the Browns 48-0 in the most dominating game in team history. Cleveland has only two first downs and 53 yards on offense. For the Jaguars, Fred Taylor runs for 181 yards and three TDs to pass the 1,000-yard rushing mark, Jimmy Smith surpasses 1,000 yards receiving for the fifth straight season and Mark Brunell reaches the 3,000-yard mark passing.

Dec. 17 — Fred Taylor rushes for more than 100 yards in his ninth consecutive game, tying Walter Payton for the third-longest streak in NFL history. However, the Jaguars lose on the road to the Bengals 17-14 after allowing 10 points in the final 1:15 of the game.

Dec. 23 — The Jaguars lose their season finale 28-25 to the Giants, finishing 7-9 and marking their first losing season since 1995.



Jan. 12 — Bob Petrino, who had been the team's quarterbacks coach the previous two seasons, is promoted to offensive coordinator.

Feb. 6 — Gary Moeller is named defensive coordinator, replacing Dom Capers, who became head coach of the Houston Texans.

March 30 — The Jaguars sign quarterback

Mark Brunell to a new four-year contract.

April 20-21 — The Jaguars select defensive tackle Marcus Stroud from Georgia in the first round of the draft. A total of 10 players are drafted by Jacksonville.

May 22 — NFL owners approve a realignment plan which will place the Jaguars into a new AFC South Division — along with the expansion Houston Texans, Indianapolis Colts and Tennessee Titans — beginning with the 2002 season.

Sept. 9 — The Jaguars win their sixth straight season opener, 21-3 over the Pittsburgh Steelers at Alltel Stadium. It is the second-longest active streak in the NFL.

Sept. 16 — The NFL postpones all games for the weekend due to the terrorist attacks in New York and Washington D.C.

Dec. 9 — The Jaguars win at Cincinnati, only their second victory in 11 games. Jimmy Smith surpasses 1,000 yards receiving for the sixth straight season, only the fifth player in NFL history to do so.

Dec. 16 — The Jaguars play their final AFC Central Division game, defeating the Cleveland Browns 15-10 in a game marred by bottle throwing in the final minutes. The Jaguars' intradivision record in the AFC Central closes out at 39-23.

Dec. 23 — The Jaguars defeat the Minnesota Vikings in the Metrodome, completing a sweep of three road victories in three consecutive weeks, a first in the NFL since 1997. Jimmy Smith gets his 100th reception of the season, making him one of only six players in NFL history to do so twice.

2002

Jan. 6 — The Jaguars complete their seventh season with a 6-10 record, losing six games in the final five minutes and 13 seconds.

Feb. 18 — OT Tony Boselli and DTs Gary Walker and Seth Payne are selected in the expansion draft by the Houston Texans.

April 20-21 — The Jaguars select nine players in the draft, including John Henderson, a defensive tackle from Tennessee in the first round.

June 13 — The Jaguars sign their sixth unrestricted free agent of the offseason, their most since 1995, including WRs Patrick Johnson and Bobby Shaw and G Chris Naeole. The team also signed veteran free agents DE Marco Coleman and TE Pete Mitchell and acquired MLB Wali Rainer in a draft day trade.

Oct. 6 — The Jaguars defeat the Philadelphia Eagles to finish the first month of the season with a 3-1 record and are one of the surprise teams in the NFL.

Nov. 17 — WR Jimmy Smith joins the NFL's top 20 leading all-time receivers. He would finish the season in 19th place among career receivers with 664 catches.

Dec. 29 — The Jaguars lose their season finale 20-13 in Indianapolis and finish their eighth season with a 6-10 record, their third consecutive losing season.

Dec. 30 — Wayne Weaver asks Tom Coughlin to step down as head coach, following eight seasons in which he led the team to a 68-60 record and four playoff appearances.

2003

Jan. 17 — Jack Del Rio is hired as the second head coach in franchise history. More than 2,200 fans cheer as Del Rio is introduced at ALLTEL Stadium.

Jan. 21 — The team's new coordinators are announced: Bill Musgrave (offense), Mike Smith (defense) and Bill Bates (special teams).

Jan. 23 — James Harris is hired as the vice president of player personnel, joining the team from the Baltimore Ravens, where he was the pro personnel director.

March 13 — The Jaguars sign star linebacker Mike Peterson, an unrestricted free agent from the division-rival Indianapolis Colts.

March 15 — The Jaguars sign two more unrestricted free agents: Pro Bowl defensive end Hugh Douglas from the Philadelphia Eagles and fullback Marc Edwards from the New England Patriots.

April. 26-27 — The Jaguars select QB Byron Leftwich with the seventh overall choice in the NFL draft. In the first draft under the Del Rio-Harris regime, the Jaguars choose nine players. July 25 — The Jaguars open their ninth training camp and first under head coach Jack Del Rio.

Sept. 28 — QB Byron Leftwich makes his first NFL start at Houston for the Jaguars replacing an injured Mark Brunell.

Nov. 30 — The Jaguars defeat the World-Champion Tampa Bay Buccaneers 17-10 at Alltel on ESPN "Sunday Night Football." The game was on the Jaguars' 10th anniversary of receiving a franchise.

Dec. 28 — The Jaguars conclude the season at Atlanta at 5-11 under Del Rio but finish with the NFL's second-ranked run defense.

2004

Feb. 9 — Del Rio hires Pete Rodriguez as the new special teams coordinator.

Mar. 2 — QB Mark Brunell is traded to Washington for a third-round pick in the 2004 draft.

March 10 — The Jaguars sign star safety Deon Grant, an unrestricted free agent from Carolina, who is one of eight UFAs to sign.

Apr. 24 — The Jaguars select WR Reggie



Williams with the ninth choice in the NFL draft. In the second draft under the Del Rio-Harris regime, the Jaguars choose 10 players.

July 30 — The Jaguars open their 10th training camp and second under head coach Jack Del Rio. NFL Films will spend training camp with the Jaguars to film "Jaguars Summer: Inside Training Camp with the Jacksonville Jaguars" to air on NFL Network.

Sept. 12 — The Jaguars begin the season with a last second 13-10 win over the Buffalo Bills on an Ernest Wilford TD.

Sept. 26 — The Jaguars defeat the Tennessee Titans for the first time ever in The Coliseum in Nashville, 15-12.

Oct. 24 — At Indianapolis, the Jaguars pull off the upset of the Colts, 27-24, for first win ever in the RCA Dome.

Nov. 14 — QB David Garrard starts for injured Byron Leftwich and leads the Jaguars to a 23-17 overtime win. The game was the first overtime game at home for the Jaguars.

Dec. 19 — The Jaguars defeat the Green Bay Packers in Lambeau Field, 28-25, for the Packers' first ever loss with the temperature under 36 degrees under Brett Favre. The game temperature was 12 degrees.

2005

Jan. 2 — The Jaguars win, 13-6, in Oakland and finish the 2004 season 9-7 for their first winning season since 1999. They also finish 5-3 on the road.

Jan. 25 — Southern California's Carl Smith is hired as the Jaguars offensive coordinator.

Feb. 17 — Dave Campo is hired as the Jaguars assistant head coach/secondary.

Mar. 2 — Jaguars sign unrestricted free agent defensive end Reggie Hayward from the Denver Broncos.

Apr. 14 — Jaguars re-sign defensive tackle Marcus Stroud to contract extension.

Apr. 23-24 - The Jaguars select wide

receiver Matt Jones from Arkansas in the first round of the draft. All together, 8 players are drafted by Jacksonville.

Sept. 11 — The Jaguars open their 11th season in the NFL with a 26-14 win over the Seattle Seahawks at Alltel Stadium.

Oct. 16 — The Jaguars knock off the eventual Super Bowl champion Pittsburgh Steelers in overtime on Rashean Mathis' 41-yard touchdown return off a Tommy Maddox interception.

Dec. 4 — The Jaguars finish 3-0 on their three-game road trip at Tennessee, Arizona and Cleveland.

Dec. 24 — With their 38-20 win over Houston, the Jaguars qualify for the post-season for the first time since 1999.

2006

Jan. 1 — The regular season ends with a 40-13 win over Tennessee as the Jaguars finish 12-4 overall and 4-2 in the AFC South. Jan. 7 — The Patriots end the Jaguars season in Foxborough with a 28-3 playoff loss. Jan. 30 — Mike Tice is hired as the Jaguars assistant head coach/offense.

Mar. 11 — Jaguars sign unrestricted free agent cornerback Brian Williams from the Minnesota Vikings.

Mar. 20 — Former offensive tackle Tony Boselli signs a one-day contract and retires as a Jaguar.

Mar. 21 — Jaguars re-sign defensive tackle John Henderson to contract extension.

Apr. 29 — The Jaguars select tight end Marcedes Lewis from UCLA in the first round of the draft. All together, six players are drafted by Jacksonville.

May 11 — Jimmy Smith retires and ends his 13-year career with the last 11 years in Jacksonville.

JAGUARS FIRSTS

First players signed — December 15, 1994 — WR Shannon Baker, LB Hillary Butler, DT Ferric Collons, G Greg Huntington, RB Randy Jordan, DE Ernie Logan, OT Rickie Shaw, DE Jason Simmons, DT Ricky Sutton, DE Chris Williams

First selection in expansion draft — February 15, 1995: QB Steve Beuerlein from Arizona

First trade — April 21, 1995 — QB Mark Brunell from Green Bay Packers for thirdand fifth-round draft choices in 1995

First selection in college draft — April 22, 1995 — OT Tony Boselli from Southern California First draft choices signed — June 1, 1995 — OT Tony Boselli, RB James Stewart, OT Brian DeMarco, LB Bryan Schwartz, S Chris Hudson, QB Rob Johnson, DT Mike Thompson, FB Ryan Christopherson, OT Marcus Price, WR Curtis Marsh (all 10 in first draft class)

First Pro Bowl selection — Dec. 12, 1996 — WR Keenan McCardell

PRESEASON

First game — July 29, 1995 vs. Carolina Panthers at Canton, Ohio, Hall of Fame — Carolina 20, Jaguars 14

First home game — Aug. 18, 1995 vs. St.





Louis Rams — St. Louis 27, Jaguars 10

First victory — Aug. 4, 1995 at Miami
Dolphins — Jaguars 24, Miami 21

First victory at home — Aug. 25, 1995 vs.
Denver Broncos — Jaguars 23, Denver 17

First touchdown — WR Desmond Howard,
66-yard punt return, July 29, 1995 vs.
Carolina Panthers

REGULAR SEASON

First game — Sept. 3, 1995 vs. Houston— Houston 10, Jaguars 3

First victory — Oct. 1, 1995 at Houston— Jaguars 17, Houston 16

First victory at home — Oct. 8, 1995 vs. Pittsburgh — Jaguars 20, Pittsburgh 16

First shutout — Sept. 17, 2000 vs. Cincinnati

First shutout — Sept. 17, 2000 vs. Cincinnati — Jaguars 13, Bengals 0

First shutout, opponent — Dec. 17, 1995 at Detroit — Detroit 44, Jaguars 0

First lead — Sept. 10, 1995 at Cincinnati, 7-3 in first quarter

First coin toss — Sept. 3, 1995 vs. Houston Oilers (won by Oilers)

First national anthem performance — Boyz II Men, followed by Navy jet flyover (broadcast nationally during NBC's pre-game show), Sept. 3, 1995

First broadcasters — NBC's Don Criqui and Beasley Reece

First halftime entertainment — Leanza Cornett (1993 Miss America and Jacksonville native), with two card stunts, Sept. 3, 1995
First Jaguars captains — C Dave Widell, DE Jeff Lageman, CB Dave Thomas, Sept. 3, 1995 vs. Houston

First kickoff — PK Mike Hollis, 67 yards to 3yard line, Sept. 3, 1995 vs. Houston

First tackle on kickoff — LB Santo Stephens tackled Houston's Mel Gray after 19-yard return, Sept. 3, 1995

First tackle on play from scrimmage — CB Mickey Washington tackled Houston TE Frank Wycheck after 9-yard reception, Sept. 3, 1995

First play from scrimmage — QB Steve Beuerlein, incomplete pass to WR Ernest Givins, Sept. 3, 1995 vs. Houston

First tackle on play from scrimmage, opponent — Houston DE Henry Ford of James Stewart after 5-yard gain, Sept. 3, 1995

First kickoff return — Jimmy Smith, 12 yards, Sept. 3, 1995 vs. Houston

First kickoff return, opponent — Houston's Mel Gray, 19 yards, Sept. 3, 1995

First kickoff returned for a touchdown — Jimmy Smith, 89 yards, Dec. 3, 1995 at Denver (after lateral from Desmond Howard) First kickoff returned for a touchdown, opponent — Indianapolis' Aaron Bailey, 95 yards, Dec. 10, 1995 (on opening kickoff)

First punt — Bryan Barker, 35 yards (fair catch by Houston's Mel Gray), Sept. 3, 1995 vs. Houston

First punt, opponent — Houston's Rich

Camarillo, 35 yards (downed), Sept. 3, 1995 First punt return — Desmond Howard, 4 yards, Sept. 3, 1995 vs. Houston

First punt return, opponent — Houston's Mel Gray, 7 yards, Sept. 3, 1995

First punt returned for a touchdown — Reggie Barlow, 85 yards, Sept. 13, 1998 vs. Kansas City

First punt returned for a touchdown, opponent — Peter Warrick, 82 yards, Dec. 17, 2000 at Cincinnati

First penalty — G Shawn Bouwens, false start, Sept. 3, 1995 vs. Houston

First penalty, opponent — Houston G Bruce Mathews, false start, Sept. 3, 1995

First field goal attempt — Mike Hollis, 36 yards (wide left), Sept. 3, 1995 vs. Houston First field goal attempt, opponent — Houston's Al Del Greco, 19 yards (good), Sept. 3, 1995

First field goal — Mike Hollis, 26 yards, Sept. 3, 1995 vs. Houston

First field goal, opponent — Houston's Al Del Greco, 19 yards, Sept. 3, 1995

First field goal blocked — Clyde Simmons of Cincinnati PK Doug Pelfrey's 42-yard attempt, Dec. 1, 1996

First field goal blocked by opponent — Cincinnati's John Copeland of Mike Hollis' 47-yard attempt, Nov. 26, 1995

First turnover — RB Reggie Cobb, fumble, Sept. 3, 1995 vs. Houston

First fumble recovery — DT Corey Mayfield of Houston RB Rodney Thomas, Sept. 3, 1995

First fumble returned for a touchdown — S Chris Hudson, 32 yards, November 2, 1997 at Tennessee

First interception — S Harry Colon off N.Y. Jets QB Boomer Esiason (returned 5 yards), Sept. 17, 1995

First interception, opponent — Houston CB Darryll Lewis off Mark Brunell (returned 10 yards), Sept. 3, 1995

First interception returned for a touchdown — CB Mickey Washington off Cleveland QB Vinny Testaverde (returned 48 yards), Oct. 22, 1995

First interception returned for a touchdown, opponent — Oakland DT Jerry Ball (returned 66 yards) off Mark Brunell, Sept. 15, 1996

First scoring play — Mike Hollis, 26-yard field goal, Sept. 3, 1995 vs. Houston

First scoring play, opponent — Houston WR Haywood Jeffires, 4-yard pass from Chris Chandler, Sept. 3, 1995

First scoring drive — 11 plays, 66 yards, 4:32, 26-yard field goal by Mike Hollis, Sept. 3, 1995 vs. Houston (4th quarter)

First scoring drive, opponent — Houston, 13 plays, 78 yards, 8:17, 4-yard TD catch by Haywood Jeffires, Sept. 3, 1995 (1st quarter) First touchdown — RB Randy Jordan, 71-yard pass from Steve Beuerlein, Sept. 10,



1995 at Cincinnati

First touchdown, opponent - Houston WR Haywood Jeffires, 4-yard pass from Chris Chandler, Sept. 3, 1995

First rushing touchdown - QB Mark Brunell, 8 yards, Sept. 10, 1995 at Cincinnati

First rushing touchdown by a running back — RB Ryan Christopherson, 1 yard, Oct. 1, 1995 at Houston

First rushing touchdown, opponent -Cincinnati RB Harold Green, 10 yards, Sept. 10. 1995

First passing touchdown — QB Steve Beuerlein, 71 yards to RB Randy Jordan, Sept. 10, 1995 at Cincinnati

First passing touchdown, opponent -Houston QB Chris Chandler, 4 yards to WR Haywood Jeffires, Sept. 3, 1995

First defensive touchdown — CB Mickey Washington, 48-yard interception return, Oct. 22, 1995 at Cleveland

First defensive touchdown, opponent -Oakland DT Jerry Ball's 66-yard interception return, Sept.15, 1996 at Oakland

First blocked punt - Mike Dumas of Denver's Tom Rouen, Dec. 3, 1995

First blocked punt, opponent — Rod Smart of Carolina off Chris Hanson, Sept. 7,

First blocked punt for a touchdown -WR Jimmy Smith recovered in endzone (off Mike Dumas' block), Dec. 3, 1995 at Denver First safety — Tennessee P Craig Hentrich forced out of the end zone by team, Sept. 26, 1999

First safety, opponent — Seattle DT Sam Adams sacked QB Mark Brunell in endzone, Nov. 12, 1995

First two-point conversion attempt — QB Steve Beuerlein pass to WR Jimmy Smith, (out of bounds), Nov. 19, 1995 at Tampa Bay

First two-point conversion — QB Mark Brunell pass to WR Jimmy Smith, Dec. 24, 1995 vs. Cleveland

First two-point conversion, opponent -Carolina QB Kerry Collins run, Sept. 29, 1996

First QB sack — DE Jeff Lageman and DT Corey Mayfield of Cincinnati QB Jeff Blake (4-yard loss), Sept. 10, 1995

First QB sack, opponent — Houston DE Anthony Cook of QB Steve Beuerlein (2yard loss), Sept. 3, 1995

First extra point — Mike Hollis, Sept. 10, 1995 at Cincinnati

First extra point, opponent - Al Del

Greco, Houston, Sept. 3, 1995 First missed extra point — Mike Hollis (hit

left upright), Oct. 22, 1995 at Cleveland First missed extra point, opponent —New England PK Adam Vinatieri (blocked by Clyde Simmons), Sept. 22, 1996 at New England

First first down — WR Ernest Givins, 10yard pass from Steve Beuerlein, Sept. 3, 1995 vs. Houston (1st quarter)

First first down, opponent — Houston RB Gary Brown, 3-yard run, Sept. 3, 1995 (1st quarter)

First fourth-down conversion — WR Desmond Howard, 9-yard pass from Mark Brunell on 4th-and-2, Sept. 10, 1995 at Cincinnati

First fourth-down conversion, opponent Cincinnati RB Harold Green, 5-yard run on 4th-and-5, Sept. 10, 1995

First trick play — WR Desmond Howard, 8yard reverse, Sept. 10, 1995 at Cincinnati First trick play, opponent — Houston WR Travis Hannah, 5-yard reverse, Sept. 3, 1995

First rushing attempt — RB James Stewart, 5 yards (tackled by Houston DE Henry Ford), Sept. 3, 1995

First rushing attempt, opponent — Houston RB Gary Brown, 3 yards (tackled by James Williams, Kelvin Pritchett), Sept. 3, 1995

First passing attempt - QB Steve Beuerlein (incomplete to Ernest Givins), vs. Houston Sept. 3, 1995

First passing attempt, opponent Houston QB Chris Chandler, 9 yards to TE Wycheck (tackled by Mickey Washington), Sept. 3, 1995

First pass reception — WR Ernest Givins. 10 yards from Steve Beuerlein, Sept. 3, 1995

First pass reception, opponent —Houston TE Frank Wycheck, 9 yards from Chris Chandler, Sept. 3, 1995

First 100-yard rushing game — RB James Stewart, 112 yards, Oct. 20, 1996 at St. Louis (29 carries)

First 100-yard rushing game, opponent Houston RB Gary Brown, 101 yards, Sept. 3, 1995 (29 carries)

First 200-yard rushing game — RB Fred Taylor, 234 yards, Nov. 19, 2000 at Pittsburgh (30 carries)

First 100-yard receiving game — TE Pete Mitchell, 161 yards, Nov. 19, 1995 at Tampa Bay (10 catches)

First 100-yard receiving game, opponent Cincinnati WR Carl Pickens, 102 yards,

Sept. 10, 1995 (5 catches) First 200-yard receiving game - WR Keenan McCardell, 232 yards, Oct. 20,

1996 at St Louis (16 catches) First 200-yard receiving game, opponent Washington WR Albert Connell, 211

yards, Oct. 22, 2000 (7 catches) First 300-yard passing game — QB Mark Brunell, Oct. 15, 1995 vs. Chicago (302

First 300-yard passing game, opponent Cleveland QB Vinny Testaverde, Dec. 24, 1995 (325 yards) First 400-yard passing game — QB Mark

jaguars.com



Brunell, Sept. 22, 1996 at New England (432 vards)

First 400-yard passing game, opponent — QB Peyton Manning, Sept. 25, 2000 at Indianapolis (440 yards)

First overtime victory — 30-27 at Baltimore, Nov. 24, 1996 (on 34-yard field goal by Mike Hollis)

First overtime loss — 28-25 at New England, Sept. 22, 1996 (on 27-yard field goal by Adam Vinatieri)

First player to lead the NFL in a statistical category — Bryan Barker, 38.6-yard net punting average in 1995

First player to lead the NFL in scoring-

POSTSEASON

Jimmy Smith, 116 catches in 1999

First game — December 28, 1996 at Buffalo

Bills - Jaguars 30, Buffalo 27

First home game — January 3, 1999 vs. New England Patriots — Jaguars 25, New England 10

First victory — December 28, 1996 at Buffalo Bills — Jaguars 30, Buffalo 27

First victory at home — January 3, 1999 vs. New England Patriots — Jaguars 25, New England 10

First loss — January 12, 1997 at New England Patriots (AFC Championship game) — Patriots 20, Jaguars 6

First touchdown — DE Clyde Simmons, 20yard interception return, December 28, 1996 at Buffalo Bills

First rushing touchdown — RB Natrone Means, 30 yards, Dec. 28, 1996 at Buffalo First passing touchdown — QB Mark Brunell, 2 yards to WR Jimmy Smith, Dec. 28, 1996 at Buffalo Bills

First 100-yard rushing game — RB Natrone Means, 175 yards, Dec. 28, 1996 at Buffalo (31

PRESEASON RESULTS

		1995 (2-3)		
DATE	SITE	SCORE	W-L	ATTENDANCE
July 29	Canton, Ohio	Carolina 20, Jacksonville 14	L	24,625
Aug. 4	Miami	Jacksonville 24, Miami 21	W	51,745
Aug. 10	Detroit	Detroit 19, Jacksonville 3	Ļ	44,690
Aug. 18	Jacksonville Jacksonville	St. Louis 27, Jacksonville 10 Jacksonville 23, Denver 17	L W	71,884 66,023
Aug. 25	Jacksonville	,	VV	00,023
		1996 (2-2)		
DATE	SITE	SCORE	W-L	ATTENDANCE
Aug. 2	Jacksonville	N.Y. Giants 24, Jacksonville 17	Ļ	67,675
Aug. 9	St. Louis Jacksonville	St. Louis 17, Jacksonville 10 Jacksonville 38, San Francisco 10	W	55,626 67,858
Aug. 18 Aug. 23	Denver	Jacksonville 31, Denver 24	W	57,665
rtug. 20	Deliver	·	**	07,000
		1997 (4-0)		
DATE	SITE	SCORE	W-L	ATTENDANCE
Aug. 3	Jacksonville	Jacksonville 23, Carolina 9	W	67,280
Aug. 9	E. Rutherford, N.J.	Jacksonville 38, N.Y. Giants 16	W	48,762
Aug. 18 Aug. 22	San Francisco Jacksonville	Jacksonville 28, San Francisco 20 Jacksonville 26, Atlanta 17	W	50,346 67,743
Aug. ZZ	dacksorrville		**	07,740
		1998 (2-2)		
DATE	SITE	SCORE	W-L	ATTENDANCE
Aug. 8	Charlotte, N.C.	Carolina 30, Jacksonville 27	L.	62,925
Aug. 14	Jacksonville	Jacksonville 24, N.Y. Giants 10	W	61,159
Aug. 22	Kansas City Jacksonville	Kansas City 22, Jacksonville 21 Jacksonville 42, Dallas 20	L W	71,079
Aug. 27	Jacksonville	•	VV	71,526
		1999 (3-1)		
DATE	SITE	SCORE	W-L	ATTENDANCE
Aug. 13	Jacksonville	Jacksonville 35, Carolina 10	W	59,120
Aug. 21	E. Rutherford, N.J. Jacksonville	N.Y. Giants 27, Jacksonville 20	L W	43,699
Aug. 26 Sept. 2	Irving, Texas	Jacksonville 31, Kansas City 6 Jacksonville 27, Dallas 6	W	56,932 58,872





		2000 (3-1)		
DATE Aug. 4 Aug. 11 Aug. 19 Aug. 24	SITE Charlotte, N.C. Jacksonville Kansas City Jacksonville	SCORE Jacksonville 34, Carolina 14 Jacksonville 16, N.Y. Giants 13 Jacksonville 26, Kansas City 22 Atlanta 31, Jacksonville 20	W-L W W W L	ATTENDANCE 72,949 62,370 75,120 55,946
		2001 (2-2)		
DATE Aug. 10 Aug. 16 Aug. 23 Aug. 30	Jacksonville E. Rutherford, N.J. Jacksonville Dallas	SCORE Jacksonville 18, Carolina 16 N.Y. Giants 27, Jacksonville 5 Jacksonville 28, Kansas City 23 Dallas 27, Jacksonville 17	W-L W L W L	50,970 77,004 48,623 35,228
		2002 (1-3)		
DATE Aug. 9 Aug. 16 Aug. 23 Aug. 29	SITE Atlanta Jacksonville Champaign, Ill. Jacksonville	SCORE Atlanta 23, Jacksonville 13 Tampa Bay 20, Jacksonville 0 Jacksonville 24, Chicago 16 Dallas 28, Jacksonville 25	W-L L W L	43,264 47,036 52,143 48,809
		2003 (3-1)		
DATE Aug. 9 Aug. 15 Aug. 23 Aug. 28	SITE Minneapolis Jacksonville Tampa Bay Jacksonville	Jacksonville 16, Minnesota 14 Jacksonville 27, Miami 23 Tampa Bay 10, Jacksonville 6 Jacksonville 17, Washington 15	W-L W W L W	ATTENDANCE 63,370 49,751 65,266 44,314
		2004 (3-1)		
Aug. 14 Aug. 20 Aug. 27 Sept. 1	SITE Miami Jacksonville Jacksonville New England	SCORE Miami 16, Jacksonville 5 Jacksonville 14, Tampa Bay 6 Jacksonville 9, Green Bay 7 Jacksonville 31, New England 0	W-L W W W	67,978 50,021 50,846 68,756
		2005 (2-2)		
DATE Aug. 13 Aug. 20 Aug. 25 Sept. 1	SITE Jacksonville Tampa Bay Jacksonville Dallas	Jacksonville 27, Miami 17 Jacksonville 20, Tampa Bay 17 Atlanta 23, Jacksonville 7 Dallas 27, Jacksonville 20	W-L W L L	64,072 64,089 60,596 54,522

JAGUARS RECORD VS. PRESEASON OPPONENTS (All-time record 27-18)

OPPONENT	W	L	Т	PCT.	PTS.	OPP.	LAST
Atlanta	1	3	0	.250	66	94	2005
Carolina	4	2	0	.667	151	99	2001
Chicago	1	0	0	1.000	24	16	2002
Dallas	2	3	0	.400	131	108	2005
Denver	2	0	0	1.000	54	41	1996
Detroit	0	1	0	.000	3	19	1995
Green Bay	1	0	0	1.000	9	7	2004
Kansas City	3	1	0	.750	106	73	2001
Miami	3	1	0	.750	83	77	2005
Minnesota	1	0	0	1.000	16	14	2003
New England	1	0	0	1.000	31	0	2004
New York Giants	3	3	0	.500	120	117	2001
St. Louis	0	2	0	.000	20	44	1996
San Francisco	2	0	0	1.000	66	30	1997
Tampa Bay	2	2	0	.500	40	53	2005
Washington	1	0	Ō	1.000	17	15	2003





REGULAR SEASON RESULTS

		4005		
		1995		
RECORD		FC CENTRAL		EAD COACH: TOM COUGHLIN
Sept. 3	HOUSTON	3-10	L	73,000
Sept. 10	at Cincinnati	17-24	Ļ	48,318
Sept. 17	at N.Y. Jets	10-27	L	49,970
Sept. 24	GREEN BAY	14-24	L	66,744
Oct. 1	at Houston	17-16	W	36,346
Oct. 8	PITTSBURGH	20-16	W	72,042
Oct. 15	CHICAGO et Cleveland	27-30 23-15	L W	72,020 64,405
Oct. 22 Oct. 29	at Cleveland	23-15 7-24	Ľ	64,405 54,516
Nov. 12	at Pittsburgh SEATTLE	30-47	Ĺ	71,290
Nov. 12	at Tampa Bay	16-17	Ĺ	71,629
Nov. 26	CINCINNATI	13-17	Ĺ	68,249
Dec. 3	at Denver	23-31	Ē	72,231
Dec. 10	INDIANAPOLIS	31-41	Ē	66.099
Dec. 17	at Detroit	0-44	Ē	70,204
Dec. 24	CLEVELAND	24-21	W	66,007
		1996		
RECORD		FC CENTRAL		EAD COACH: TOM COUGHLIN
Sept. 1	PITTSBURGH	24-9	W	70,210
Sept. 8	HOUSTON	27-34	Ļ	66,468
Sept. 15	at Oakland	3-17 25-28	L	46,291 50,446
Sept. 22 Sept. 29	at New England (OT) CAROLINA	25-26 24-14	W	59,446 71,537
Oct. 6	at New Orleans	13-17	Ľ	71,537 34,231
Oct. 13	NEW YORK JETS	21-17	w	65,699
Oct. 20	at St. Louis	14-17	Ľ	60,066
Oct. 27	at Cincinnati	21-28	Ē	45,890
Nov. 10	BALTIMORE	30-27	w	64,628
Nov. 17	at Pittsburgh	3-28	L	58,879
Nov. 24	at Baltimore (OT)	28-25	W	57,384
Dec. 1	CINCINNATI	30-27	W	57,408
Dec. 8	at Houston	23-17	W	20,196
Dec. 15	SEATTLE	20-13	W	66,134
Dec. 22	ATLANTA	19-17	W	71,449
Dec. 28	at Buffalo	30-27	W	70,213 Wild-Card Playoff
Jan. 4	at Denver	30-27	W L	75,678 Divisional Playoff
Jan. 12	at New England	6-20	ᆫ	60,190 AFC Championship
		1997		
RECORD	: 11-5, 0-1 2ND IN A	FC CENTRAL		HEAD COACH: TOM COUGHLIN
Aug. 31	at Baltimore	28-27	W	61,018
Sept. 7	NEW YORK GIANTS	40-13	W	70,581
Sept. 22	PITTSBURGH	30-21	W	73,016
Sept. 28	at Washington	12-24	L	74,421
Oct. 5	CINCINNATI	21-13	W	67,128
Oct. 12	PHILADELPHIA	38-21	W	69,150
Oct. 19	at Dallas	22-26	L	64,464
Oct. 26 Nov. 2	at Pittsburgh (OT) at Tennessee	17-23 30-24	W	57,011 27,208
Nov. 2 Nov. 9	KANSAS CITY	24-10	W	70,444
Nov. 16	TENNESSEE	17-9	W	70,070
Nov. 23	at Cincinnati	26-31	Ľ	55,158
Nov. 30	BALTIMORE	29-27	w	63,712
Dec. 7	NEW ENGLAND	20-26	Ľ	73,446
Dec. 14	at Buffalo	20-14	w	41,231
Dec. 21	at Oakland	20-9	W	40,032
Dec. 27	at Denver	17-42	L	74,481 Wild-Card Playoff



		1009			
PECORD	11 5 1 1 1 1 1 1 1 A	1998 FC CENTRAL	μr	EAD COACH	TOM COUGHLIN
Sept. 6	: 11-5, 1-1 1ST IN A at Chicago	24-23	W	55,614	TOWI COUGHLIN
Sept. 13	KANSAS CITY	21-16	W	69,821	
Sept. 20	BALTIMORE	24-10	W	67,069	
Sept. 27	at Tennessee	27-22	W	34,656	
Oct. 12 Oct. 18	MIAMI at Buffalo	28-21 16-17	W L	74,051 77,635	
Oct. 25	at Denver	24-37	Ĺ	77,033 75,217	
Nov. 1	at Baltimore	45-19	W	68,915	
Nov. 8	CINCINNATI	24-11	W	67,040	
Nov. 15 Nov. 22	TAMPA BAY	29-24	W L	72,974	
Nov. 22 Nov. 29	at Pittsburgh at Cincinnati	15-30 34-17	W	59,124 55,432	
Dec. 6	DETROIT	37-22	W	70,717	
Dec. 13	TENNESSEE	13-16	L	65,657	
Dec. 20	at Minnesota	10-50	L	64,363	
Dec. 28 Jan. 3	PITTSBURGH NEW ENGLAND	<u>21-3</u> 25-10	W	74,143 71,139	Wild-Card Playoff
Jan. 10	at New York Jets	24-34	L	76,469	Divisional Playoff
		1999			
DECORD	: 14-2, 1-1 1ST IN A	FC CENTRAL	ш		TOM COUGHLIN
Sept. 12	SAN FRANCISCO	41-3	W	68,678	TOW COOGHLIN
Sept. 19	at Carolina	22-20	W	64,261	
Sept. 26	TENNESSEE	19-20	L	61,502	
Oct. 3	at Pittsburgh	17-3	W	57,308	
Oct. 11 Oct. 17	at New York Jets CLEVELAND	16-6 24-7	W W	78,216 62,047	
Oct. 31	at Cincinnati	41-10	W	49,138	
Nov. 7	at Atlanta	30-7	W	68,466	
Nov. 14	BALTIMORE	6-3	W	67,391	
Nov. 21 Nov. 28	NEW ORLEANS at Baltimore	41-23 30-23	W W	69,772 68,428	
Dec. 2	PITTSBURGH	20-6	W	68,806	
Dec. 13	DENVER	27-24	W	71,357	
Dec. 19	at Cleveland	24-14	W	72,038	
Dec. 26	at Tennessee	14-41	L	66,641	
<u>Jan. 2</u> Jan. 15	CINCINNATI MIAMI	24-7 62-7	W	70,532 75,173	Divisional Playoff
Jan. 23	TENNESSEE	14-33	ï	75,206	AFC Championship
		2000			
RECORD	: 7-9 4TH IN A	FC CENTRAL	Н	EAD COACH:	TOM COUGHLIN
Sept. 3	at Cleveland	27-7	W	72,418	
Sept. 10	at Baltimore	36-39	L	68,843	
Sep. 17 Sept. 25	CINCINNATI at Indianapolis	13-0 14-43	W L	45,653 56,816	
Oct. 1	PITTSBURGH	13-24	Ē	64,351	
Oct. 8	BALTIMORE	10-15	L	65,194	
Oct. 16	at Tennessee	13-27	Ļ	68,498	
Oct. 22	WASHINGTON	16-35	L W	69,061	
Oct. 29 Nov. 12	at Dallas (OT) SEATTLE	23-17 21-28	L VV	63,554 68,063	
Nov. 19	at Pittsburgh	34-24	w	50,925	
Nov. 26	TENNESSEE	16-13	W	65,454	
Dec. 3	CLEVELAND	48-0	W	51,262	
Dec. 10 Dec. 17	ARIZONA at Cincinnati	44-10 14-17	W L	53,472 50,469	
Dec. 17	at New York Giants	25-28	Ĺ	77,924	
		2001		,	
RECORD	6-10 STH IN A	FC CENTRAL	ы	AD COACH	TOM COUGHLIN
Sept. 9	PITTSBURGH	21-3	W	63,785	. SW SSSGILIN
Sept. 23	TENNESSEE	13-6	W	65,994	
Sept. 30	CLEVELAND	14-23	L	57,875	
Secretary of the	-5600				



	Oct. 7 Oct. 18 Oct. 28 Nov. 4 Nov. 11 Nov. 18 Nov. 25 Dec. 3 Dec. 9 Dec. 16 Dec. 23	at Seattle BUFFALO at Baltimore at Tennessee CINCINNATI at Pittsburgh BALTIMORE GREEN BAY at Cincinnati at Cleveland at Minnesota	10-13 17-18 24-28 30-13 7-20 21-24 21-28 14-10 15-10 33-3		54,324 58,893 69,439 68,798 57,161 62,644 53,530 66,908 44,920 72,818 64,150	
	Dec. 30 Jan. 6	KANSAS CITY at Chicago	26-30 13-33	L L	59,396 66,944	
			2002	_		
	RECORD: Sept. 8 Sept. 15 Sept. 29 Oct. 6 Oct. 13 Oct. 20 Oct. 27 Nov. 3 Nov. 10 Nov. 17 Nov. 24	INDIANAPOLIS at Kansas City	25-28 23-16 28-3 28-3 28-25 14-23 10-17 19-21 17-24 26-7 24-21 19-21	H L W W L L L L W W L	56,595 77,934 55,670 65,005 68,804 69,173 53,721 78,337 66,665 69,711 62,204	
	Dec. 1 Dec. 8 Dec. 15 Dec. 22 Dec. 29	PITTSBURGH CLEVELAND at Cincinnati TENNESSEE at Indianapolis	23-25 20-21 29-15 10-28 13-20 2003	L W L L	55,260 46,267 42,092 51,033 56,755	
	RECORD Sept. 7 Sept. 14 Sept. 21 Sept. 28 Oct. 5 Oct. 12 Oct. 26 Nov. 2 Nov. 9 Nov. 16 Nov. 23 Nov. 30 Dec. 7 Dec. 14 Dec. 21 Dec. 28	at Carolina BUFFALO at Indianapolis at Houston SAN DIEGO MIAMI TENNESSEE at Baltimore INDIANAPOLIS at Tennessee at New York Jets TAMPA BAY HOUSTON at New England NEW ORLEANS at Atlanta	23-24 17-38 13-23 20-24 27-21 10-24 17-30 17-24 28-23 3-10 10-13 17-10 27-0 13-27 20-19 14-21		HEAD COACH: JACK DEL RIO 72,134 58,613 55,770 70,041 48,954 66,437 55,918 69,486 45,037 68,809 77,614 60,543 43,363 68,436 49,207 70,266	HISTORY
	RECORD	· 9-7 2ND II	2004 N AFC SOUTH		HEAD COACH: JACK DEL RIO	
	Sept. 12 Sept. 19 Sept. 26 Oct. 3 Oct. 10 Oct. 17 Oct. 24 Oct. 31 Nov. 14 Nov. 21 Nov. 28 Dec. 5 Dec. 12	at Buffalo DENVER	13-10 7-6 15-12 17-24 21-34 22-16 27-24 6-20 23-17 15-18 16-27 16-17 22-3	888188118	72,389 69,127 68,932 73,114 52,101 66,413 56,615 70,502 66,431 69,703 64,004 76,877 67,572	278
2	OOG MED	IA GUIDE JACKSOI	NVIIIE IAGIIARS	1326		

15-24 L 54,524

Oct. 7 at Seattle



Dec. 19	at Green Bay	28-25	W	78,836
Dec. 26	HOUSTON	0-21	L	66,227
Jan. 2	at Oakland	13-6	W	41,112

oun. L	at Gardana	10 0	• • •	11,112
		2005		
RECORD	: 12-4, 0-1 2ND IN AI	C SOUTH		HEAD COACH: JACK DEL RIO
Sept. 11	SEATTLE	26-14	W	65,204
Sept. 18	at Indianapolis	3-10	L	56,460
Sept. 25	at New York Jets (OT)	26-20	W	77,422
Oct. 2	DENVER	7-20	L	66,045
Oct. 9	CINCINNATI	23-20	W	66,137
Oct. 16	at Pittsburgh (OT)	23-17	W	63,891
Oct. 30	at St. Louis	21-24	L	65,251
Nov. 6	HOUSTON	21-14	W	64,613
Nov. 13	BALTIMORE	30-3	W	66,107
Nov. 20	at Tennessee	31-28	W	69,149
Nov. 27	at Arizona	24-17	W	39,198
Dec. 4	at Cleveland	20-14	W	70,941
Dec. 11	INDIANAPOLIS	18-26	L	67,164
Dec. 18	SAN FRANCISCO	10-9	W	64,764
Dec. 24	at Houston	38-20	W	70,025
Jan. 1	TENNESSEE	40-13	W	65,485
Jan. 7	at New England	3-28	L	68,756 Wild-Card Playoff

TEAM-BY-TEAM SERIES HISTORY

JAGUARS 2. ARIZONA 0

2000 — at Jacksonville 44, Arizona 10 2005 — Jacksonville 24, at Arizona 17

JAGUARS 2, ATLANTA 1

1996 — at Jacksonville 19, Atlanta 17 1999 — Jacksonville 30, at Atlanta 7 2003 — at Atlanta 21, Jacksonville 14

JAGUARS 9, BALTIMORE 6

1996 — at Jacksonville 30, Baltimore 27 Jacksonville 28, at Baltimore 25

(OT)

1997 — Jacksonville 28, at Baltimore 27 at Jacksonville 29, Baltimore 27

1998 — at Jacksonville 24, Baltimore 10 Jacksonville 45, at Baltimore 19

1999 — at Jacksonville 6, Baltimore 3

Jacksonville 30, at Baltimore 23 2000 — at Baltimore 39, Jacksonville 36

Baltimore 15, at Jacksonville 10 2001 — at Baltimore 18, Jacksonville 17

2001 — at Baltimore 18, Jacksonville 17
Baltimore 24, at Jacksonville 21

2002 — at Baltimore 17, Jacksonville 10

2003 — at Baltimore 24, Jacksonville 17 2005 — at Jacksonville 30, Baltimore 3

BUFFALO 3, JAGUARS 2

1997 - Jacksonville 20, at Buffalo 14

1998 - at Buffalo 17, Jacksonville 16

2001 — Buffalo 13, at Jacksonville 10

2003 — Buffalo 38, at Jacksonville 17

2004 - Jacksonville 13, at Buffalo 10

JAGUARS 2, CAROLINA 1

1996 — at Jacksonville 24, Carolina 14 1999 — Jacksonville 22, at Carolina 20 2003 — at Carolina 24, Jacksonville 23

JAGUARS 2, CHICAGO 2

1995 — Chicago 30, at Jacksonville 27 1998 — Jacksonville 24, at Chicago 23 2001 — at Chicago 33, Jacksonville 13 2004 — at Jacksonville 22, Chicago 3

JAGUARS 11, CINCINNATI 5

1995 — at Cincinnati 24, Jacksonville 17 Cincinnati 17, at Jacksonville 13

1996 — at Cincinnati 28, Jacksonville 21 at Jacksonville 30, Cincinnati 27 1997 — at Jacksonville 21, Cincinnati 13

at Cincinnati 31, Jacksonville 26

1998 — at Jacksonville 24, Cincinnati 11 Jacksonville 34, at Cincinnati 17

1999 — Jacksonville 41, at Cincinnati 10 at Jacksonville 24. Cincinnati 7

2000 — at Jacksonville 13, Cincinnati 0 at Cincinnati 17, Jacksonville 14

2001 — at Jacksonville 30, Cincinnati 13 Jacksonville 14, at Cincinnati 10

2002 — Jacksonville 29, at Cincinnati 15 2005 — at Jacksonville 23, Cincinnati 20

JAGUARS 8. CLEVELAND 2

1995 — Jacksonville 23, at Cleveland 15 at Jacksonville 24, Cleveland 21

1999 — at Jacksonville 24, Cleveland 7 Jacksonville 24, at Cleveland 14

2000 — Jacksonville 27, at Cleveland 7

at Jacksonville 48, Cleveland 0 2001 — Cleveland 23, at Jacksonville 14

Jacksonville 15, at Cleveland 10 2002 — Cleveland 21, at Jacksonville 20

2002 — Cieveland 21, at Jacksonville 20 2005 — Jacksonville 20, at Cleveland 14

DALLAS 2, JAGUARS 1

1997 — at Dallas 26, Jacksonville 22 2000 — Jacksonville 23, at Dallas 17 (OT) 2002 - at Dallas 21, Jacksonville 19

DENVER 3, JAGUARS 2

1995 – at Denver 31, Jacksonville 23 1998 – at Denver 37, Jacksonville 24 1999 – at Jacksonville 27, Denver 24 2004 – at Jacksonville 7, Denver 6 2005 – Denver 20, at Jacksonville 7

JAGUARS 2, DETROIT 1

1995 — at Detroit 44, Jacksonville 0 1998 — at Jacksonville 37, Detroit 22 2004 — at Jacksonville 23, Detroit 17 (OT)

GREEN BAY 2, JAGUARS 1

1995 — Green Bay 24, at Jacksonville 14 2001 — Green Bay 28, at Jacksonville 21 2004 — Jacksonville 28, at Green Bay 25

JAGUARS 4, HOUSTON 4

2002 — Houston 21, at Jacksonville 19 Jacksonville 24, at Houston 21

2003 — at Houston 24, Jacksonville 20 at Jacksonville 27, Houston 0

2004 — at Houston 20, Jacksonville 6 Houston 21, at Jacksonville 0

2005 — at Jacksonville 21, Houston 14 Jacksonville 38, at Houston 20

INDIANAPOLIS 8, JAGUARS 2

1995 — Indianapolis 41, at Jacksonville 31 2000 — at Indianapolis 43, Jacksonville 14 2002 — Indianapolis 28, at Jacksonville 25

at Indianapolis 20, Jacksonville 23

2003 — at Indianapolis 23, Jacksonville 13 at Jacksonville 28, Indianapolis 23

2004 — Indianapolis 24, at Jacksonville 17 Jacksonville 27, at Indianapolis 24

2005 — at Indianapolis 10, Jacksonville 3 Indianapolis 26, at Jacksonville 18

JAGUARS 4, KANSAS CITY 1

1997 — at Jacksonville 24, Kansas City 10 1998 — at Jacksonville 21, Kansas City 16 2001 — Kansas City 30, at Jacksonville 26 2002 — Jacksonville 23, at Kansas City 16 2004 — at Jacksonville 22, Kansas City 16

JAGUARS 1, MIAMI 1

1998 — at Jacksonville 28, Miami 21 2003 — Miami 24, at Jacksonville 10

MINNESOTA 2, JAGUARS 1

1998 — at Minnesota 50, Jacksonville 10 2001 — Jacksonville 33, at Minnesota 3 2004 — at Minnesota 27, Jacksonville 16

NEW ENGLAND 3, JAGUARS 0

1996 — at New England 28, Jacksonville 25 (OT) 1997 — New England 26, at Jacksonville 20 2003 — at New England 27, Jacksonville 13

JAGUARS 2, NEW ORLEANS 1

1996 — at New Orleans 17, Jacksonville 13 1999 — at Jacksonville 41, New Orleans 23 2003 — at Jacksonville 20, New Orleans 19

NEW YORK GIANTS 2, JAGUARS 1

1997 — at Jacksonville 40, N.Y. Giants 13

2000 — at N.Y. Giants 28, Jacksonville 25 2002 — at N.Y. Giants 24, Jacksonville 17

JAGUARS 4, NEW YORK JETS 2

1995 — at New York Jets 27, Jacksonville 10 1996 — at Jacksonville 21, New York Jets 17

1999 — Jacksonville 16, at New York Jets 6 2002 — at Jacksonville 28, New York Jets 3

2003 — at New York Jets 13, Jacksonville 10 2005 — Jacksonville 26, at New York Jets 20 (OT)

JAGUARS 2, OAKLAND 1

1996 — at Oakland 17, Jacksonville 3 1997 — Jacksonville 20, at Oakland 9 2004 — Jacksonville 13, at Oakland 6

JAGUARS 2, PHILADELPHIA 0

1997 — at Jacksonville 38, Philadelphia 21 2002 — at Jacksonville 28, Philadelphia 25

JACKSONVILLE 9, PITTSBURGH 8

1995 — at Jacksonville 20, Pittsburgh 16 at Pittsburgh 24, Jacksonville 7

1996 — at Jacksonville 24, Pittsburgh 9
 at Pittsburgh 28, Jacksonville 3
 1997 — at Jacksonville 30, Pittsburgh 21

at Pittsburgh 23, Jacksonville 17 (OT) 1998 — at Pittsburgh 30, Jacksonville 15

at Jacksonville 21, Pittsburgh 3 1999 — Jacksonville 17, at Pittsburgh 3 at Jacksonville 20, Pittsburgh 6

2000 — Pittsburgh 24, at Jacksonville 13 Jacksonville 34, at Pittsburgh 24

2001 — at Jacksonville 21, Pittsburgh 3 at Pittsburgh 20, Jacksonville 7

2002 — Pittsburgh 25, at Jacksonville 23 2004 — Pittsburgh 17, at Jacksonville 16 2005 — Jacksonville 26, at Pittsburgh 20 (OT)

ST. LOUIS 2, JAGUARS 0

1996 — at St. Louis 17, Jacksonville 14 2005 — at St. Louis 24, Jacksonville 21

JAGUARS 1, SAN DIEGO 1

2003 — at Jacksonville 27, San Diego 21 2004 — at San Diego 34, Jacksonville 21

JAGUARS 2, SAN FRANCISCO 0

1999 — at Jacksonville 41, San Francisco 3 2005 — at Jacksonville 10, San Francisco 9

SEATTLE 3, JAGUARS 2

1995 — Seattle 47, at Jacksonville 30 1996 — at Jacksonville 20, Seattle 13

2000 — Seattle 28, at Jacksonville 21 2001 — at Seattle 24, Jacksonville 15 2005 — at Jacksonville 26, Seattle 14

JAGUARS 2, TAMPA BAY 1

1995 — at Tampa Bay 17, Jacksonville 16 1998 — at Jacksonville 29, Tampa Bay 24 2003 — at Jacksonville 17, Tampa Bay 10

TENNESSEE 12, JAGUARS 10

1995 — Houston 10, at Jacksonville 3
 Jacksonville 17, at Houston 16
 1996 — Houston 34, at Jacksonville 27



Oakland

Philadelphia

Pittsburgh

San Diego

Tampa Bay

Tennessee

Washington

San Francisco

St. Louis

Seattle



Jacksonville 23, at Houston 17

1997 — Jacksonville 30, at Tennessee 24
at Jacksonville 17, Tennessee 29

1998 — Jacksonville 27, at Tennessee 22
Tennessee 16, at Jacksonville 13

1999 — Tennessee 20, at Jacksonville 19
at Tennessee 41, Jacksonville 14

2000 – at Tennessee 27, Jacksonville 13
 at Jacksonville 16, Tennessee 13
 2001 – at Jacksonville 13. Tennessee 6

2001 — at Jacksonville 13, Tennessee 6 at Tennessee 28, Jacksonville 24 2002 — at Tennessee 23, Jacksonville 14 Tennessee 28, at Jacksonville 10

2003 — Tennessee 30, at Jacksonville 17 at Tennessee 10, Jacksonville 3

2004 — Jacksonville 15, at Tennessee 12 Tennessee 18. at Jacksonville 15

2005 — Jacksonville 31, at Tennessee 28 at Jacksonville 40, Tennessee 13

WASHINGTON 2, JAGUARS 1

1997 — at Washington 24, Jacksonville 12 2000 — Washington 35, at Jacksonville 16

OPPONENT	W	L	T	PCT	PTS	OPP	LAST	HOME	ROAD
Arizona	2	0	0	1.000	68	27	2005	1-0	1-0
Atlanta	2	1	0	.667	63	45	2003	1-0	1-1
Baltimore	9	6	0	.600	361	301	2005	5-2	4-4
Buffalo	2	3	0	.400	76	92	2004	0-2	2-1
Carolina	2	1	0	.667	69	58	2003	1-0	1-1
Chicago	2	2	0	.500	86	89	2004	1-1	1-1
Cincinnati	11	5	0	.688	374	260	2005	7-1	4-4
Cleveland	8	2	0	.800	239	132	2005	3-2	5-0
Dallas	1	2	0	.333	64	64	2002	_	1-2
Denver	2	3	0	.400	88	118	2005	2-1	0-2
Detroit	2	1	0	.667	60	83	2004	2-0	0-1
Green Bay	1	2	0	.333	63	77	2004	0-2	1-0
Houston	4	4	0	.500	155	141	2005	2-2	2-2
Indianapolis	2	8	0	.200	179	262	2005	1-4	1-4
Kansas City	4	1	0	.800	116	88	2004	3-1	1-0
Miami	1	1	0	.500	38	45	2003	1-1	_
Minnesota	1	2	0	.333	59	80	2004	_	1-2
New England	0	3	0	.000	58	81	2003	0-1	0-2
New Orleans	2	1	0	.667	74	59	2003	2-0	0-1
New York Giants	1	2	0	.333	82	65	2002	1-0	0-2
New York Jets	4	2	0	.667	111	86	2005	2-0	2-2

.667

.529

.000

.500

1.000

.400

.667

.455

.333

1.000

36

66

311

35

48

51

112

62

54

401

32

46

293

41

54

12

126

51

445

2004

2002

2005

2005

2004

2005

2005

2003

2005

2002

2-0

6-3

1-0

2-0

2-2

2-0

4-7

1-1

ALL-TIME WON-LOST RECORDS

OVERTIME GAMES

LOCATION	W	L	Т	WON TOSS	LOST TOSS
HOME	1	0	0	1	0
ROAD	4	2	0	2	4
TOTALS	5	2	0	3	4

0

0

0

0

0

0

0

0

0

2

9

0

1

2

2

2

10

1

0

8

2

1

0

3

1

2

12

September 22, 1996 — at New England 28, Jacksonville 25

After spotting New England a 22-0 lead, the Jaguars rallied in the second half, scoring three touchdowns on 51-, 41- and 61-yard receptions from Mark Brunell and a Mike Hollis field goal, to tie the score at 25-25. The Patriots had the only possession in overtime and won on a 40-yard field goal by Adam Vinatieri.

November 24, 1996 — Jacksonville 28, at Baltimore 25

The Ravens led 25-10 going into the fourth quarter. After a touchdown pass from Mark Brunell to Pete Mitchell, the defense recovered a fumble at the Raven's 19-yard line. Brunell found Willie

4/

2-1

3-5

0-2

0-1

0 - 1

0-1

6-5

0-1



Jackson six plays later, and Brunell ran in for the two-point conversion to tie the game at 25-25 with 1:24 remaining. The Jaguars won the toss, but were forced to punt. The Ravens fumbled, and Jacksonville drove down the field, with Mike Hollis winning the game with a 34-yard field goal.

October 26, 1997 — at Pittsburgh 23, Jacksonville 17

The Jaguars took a 10-0 lead into the second half, but Pittsburgh came back to take a 14-10 fourthquarter lead. After a Brunell TD pass to Pete Mitchell, the Jaguars took a 17-14 lead. The Steelers scored a 19-yard field goal at the end of the fourth quarter to tie the game 17-17. The Steelers won the toss and scored on a 17-yard shovel pass from Kordell Stewart to Jerome Bettis.

October 29, 2000 - Jacksonville 23, at Dallas 17

The Jaguars ended a five-game losing streak with a 23-17 overtime road victory over the Cowboys, with Alvis Whitted scoring on a 37-yard pass from Mark Brunell on the first series of overtime for his second touchdown of the game. Brunell threw for three TDs and tied a team record for passing accuracy, as he completed 20 of 24 passes. Kyle Brady caught 10 of those passes for 134 yards, as he eclipsed the 100-yard mark for the second straight week.

November 14, 2004 — at Jacksonville 23, Detroit 17

The Jaguars continued their dramatic play with a 23-17 overtime win over the Detroit Lions at Altel Stadium. David Garrard started his first game since 2002 in place of injured Byron Leftwich and led the team with 198 yards passing and two touchdowns. Jimmy Smith caught the game-winning 36-yard touchdown pass from Garrard in overtime. The Lions erased a 17-3 fourth-quarter lead with two Eddie Drummond touchdown returns.

September 25, 2005 — Jacksonville 26, at New York Jets 20

The Jaguars defeated the New York Jets 26-20 on a game-winning 36-yard touchdown pass from Byron Leftwich to Jimmy Smith at the Meadowlands. Both teams began the overtime with interceptions and after forcing the Jets to punt on their third drive, Leftwich threw 36-yards for the game-winner.

October 16, 2005 — Jacksonville 23, at Pittsburgh 17

The Jaguars defeated the Steelers 23-17 in Pittsburgh on a dramatic 41-yard interception return for a touchdown by Rashean Mathis in overtime. The Jaguars improved to 4-2 and won their second overtime game of the season. The Steelers won the toss and Quincy Morgan returned the kick-off 74 yards. On third down Maddox fumbled the snap and Reggie Hayward recovered the ball for Jacksonville. The Jaguars stalled on offense and Chris Hanson recorded his team record-tying ninth punt of the game. Two plays later Mathis ended the game with his interception.

JAGUARS IN PRIME TIME

LOCATION	W	L	т	NETWORK	w	L	Т	
HOME	9	5	0	TNT	0	1	0	
ROAD	2	4	0	ESPN	6	5	0	
TOTALS	11	9	0	ABC	5	3	0	

JAGUARS' PRIME TIME GAMES

SUNDAY NIGHT		
9/24/95 vs. Green Bay (TNT)	L	14-24
12/15/96 vs. Seattle (ESPN)	W	20-13
12/20/98 at Minnesota (ESPN)	L	10-50
11/21/99 vs. New Orleans (ESPN)	W	41-23
10/8/00 vs. Baltimore (ESPN)	L	10-15
11/19/00 at Pittsburgh (ESPN)	W	34-24
11/3/02 at New York Giants (ESPN)	L	17-24
11/30/03 vs. Tampa Bay (ESPN)	W	17-10
12/5/04 vs. Pittsburgh (ESPN)	L	16-17
10/9/05 vs. Cincinnati (ESPN)	W	23-20

THURSDAY NIGHT

12/2/99 vs. Pittsburgh (ESPN)	W	20-6
10/18/01 vs. Buffalo (ESPN)	L	10-13

MONDAY NIGHT

9/22/97 vs. Pittsburgh (ABC)	W 30-21
10/12/98 vs. Miami (ABC)	W 28-21
12/28/98 vs. Pittsburgh (ABC)	W 21-3
10/11/99 at New York Jets (ABC)	W 16-6
12/13/99 vs. Denver (ABC)	W 27-24
9/25/00 at Indianapolis (ABC)	L 14-43
10/16/00 at Tennessee (ABC)	L 13-27
12/3/01 vs. Green Bay (ABC)	1 21-28



JAGUARS VS. AFC CENTRAL

YEAR	BALT	CIN	CLEV	HOU	TENN	PIT	TOTAL	
1995	_	0-2	2-0	1-1	_	1-1	4-4	
1996	2-0	1-1	_	1-1	_	1-1	5-3	
1997	2-0	1-1	_	_	2-0	1-1	6-2	
1998	2-0	2-0	_	_	1-1	1-1	6-2	
1999	2-0	2-0	2-0	_	0-2	2-0	8-2	
2000	0-2	1-1	2-0	_	1-1	1-1	5-5	
2001	0-2	2-0	1-1	_	1-1	1-1	5-5	
TOTALS	8-4	9-5	7-1	2-2	5-5	8-6	39-23	

JAGUARS VS. AFC SOUTH

YEAR	HOU	IND	TENN	TOTAL	
2002	1-1	0-2	0-2	1-5	
2003	1-1	1-1	0-2	2-4	
2004	0-2	1-1	1-1	2-4	
2005	2-0	0-2	2-0	4-2	
TOTALS	4-4	2-6	3-5	9-15	

HOME/AWAY RECORDS

		HOME			AWAY		
YEAR	W	L	Т	W	L	Т	
1995	2	6	0	2	6	0	
1996	7	1	0	2	6	0	
1997	7	1	0	4	4	0	
1998	7	1	0	4	4	0	
1999	7	1	0	7	1	0	
2000	4	4	0	3	5	0	
2001	3	5	0	3	5	0	
2002	3	5	0	3	5	0	
2003	5	3	0	0	8	0	
2004	4	4	0	5	3	0	
2005	6	2	0	6	2	0	
TOTALS	55	33	0	39	49	0	

YEAR-BY-YEAR STATISTICS

			— OFF	ENSE —			
	TOTAL	FIRST	RUSH	PASSING	TOTAL	TOTAL	NFL RANK
YEAR	PLAYS	DOWNS	YARDS	YARDS	YARDS	POINTS	T-R-P
1995	962	283	1,705	2,790	4,495	275	28-17-27
1996	1,038	325	1,650	4,110	5,760	325	2-17-1
1997	998	308	1,720	3,704	5,424	394	7-18-4
1998	989	287	2,102	3,112	5,214	392	10-5-20
1999	1,085	331	2,091	3,495	5,586	396	7-1-12
2000	1,080	318	2,032	3,658	5,690	367	7-10-9
2001	969	289	1,600	3,240	4,840	294	20-26-18
2002	959	275	2,089	2,762	4,851	328	25-10-28
2003	1,024	305	2,073	3,285	5,358	276	12-8-15
2004	991	279	1,850	3,159	5,009	261	21-16-19
2005	1,021	301	1,959	3,190	5,149	361	15T-10-19



		Е		

			— DL	LLIASE —			
	TOTAL	FIRST	RUSH	PASSING	TOTAL	TOTAL	NFL RANK
YEAR	PLAYS	DOWNS	YARDS	YARDS	YARDS	POINTS	T-R-P
1995	1,030	320	2,003	3,512	5,515	404	21-24-17
1996	993	316	1,781	3,314	5,095	335	16-19-16
1997	1,035	318	1,734	3,504	5,238	318	23-13-24
1998	1,057	309	2,000	3,559	5,559	338	25-22-23
1999	951	248	1,444	2,890	4,334	217	4-6-3
2000	934	252	1,685	3,160	4,845	327	12-11-14
2001	1,056	300	1,611	3,459	5,070	286	16-10-22
2002	1,042	324	2,071	3,264	5,335	315	20-25-14
2003	976	276	1,406	3,251	4,657	331	6-2-18
2004	972	290	1,777	3,357	5,134	280	11-11-16
2005	963	273	1,709	2,946	4,655	269	6-14-7

(Boldface denotes team record)

JAGUARS HONOR ROLL

PRO BOWL

Starters CAPITALIZED. Number in parentheses shows player's number of Pro Bowls as a Jaguar. (* did not play due to injury)

1996 — OT Tony Boselli QB Mark Brunell

WR Keenan McCardell

1997 — P BRYAN BARKER OT TONY BOSELLI (2) QB Mark Brunell (2) PK MIKE HOLLIS WR Jimmy Smith

1998 — OT TONY BOSELLI (3) WR JIMMY SMITH (2)

1999 — OT TONY BOSELLI (4)*
DE TONY BRACKENS
QB Mark Brunell (3)
LB KEVIN HARDY
S CARNELL LAKE
OT Leon Searcy
WR JIMMY SMITH (3)

2000 — OT TONY BOSELLI (5)*

WR Jimmy Smith (4) 2001 — WR Jimmy Smith (5)*

DT Gary Walker

2002 — P Chris Hanson

2003 — DT MARCUS STROUD 2004 — DT MARCUS STROUD (2)

DT John Henderson

2005 — DT MARCUS STROUD (3)

ALL-PRO SELECTIONS

Legend: AP — Associated Press; PFWA — Pro Football Writers of America; TSN — The Sporting News; PFW — Pro Football Weekly; FN — Football News; FD — Football Digest; USA — USA Today; SI — Sports Illustrated; CPFN — College & Pro Football Newsweekly

OT Tony Boselli — 1996: USA, SI; 1997: AP, PFWA, TSN, PFW, FN, USA, CPFN; 1998: AP, PFWA, TSN, PFW, FN, USA, CPFN, FD; 1999: AP, PFWA, SI, TSN, PFW, USA, CPFN, FN, FD; 2000: FN (All-AFC)

P Bryan Barker — 1997: AP, PFW, FD PR Reggie Barlow — 1998: CPFN; 1999: CPFN (second team)

CB Aaron Beasley - 1999: CPFN

DE Tony Brackens — 1999: SI, USA, FN, AP (second team), PFW (All-AFC), CPFN (second team)

S Donovin Darius — 1999: FD (second team)

P Chris Hanson — 2002: AP (second team), PFWA, PFW (All-AFC), FD (second team) LB Kevin Hardy — 1999: AP, TSN, PFW, USA, CPFN, FN, FD

PK Mike Hollis — 1997: CPFN

S Carnell Lake — 1999: PFW, CPFN, FN, FD, AP (second team), FD (second team)

LB Mike Peterson — 2005: AP (second team) **OT Leon Searcy** — 1997: USA; 1999: AP (second team), CPFN (second team)

WR Jimmy Smith — 1998: AP (second team); 1999: FN, AP (second team), CPFN (second team), PFW (All-AFC)

DT Marcus Stroud — 2003: AP (second team), PFW (All-AFC), FN (second team); 2004: PFW (All-AFC), FD (second team); 2005: TSN (All-Pro)

DT Gary Walker — 2001: SI, FD (second team)

ALL-ROOKIE SELECTIONS

Legend: PFWA — Pro Football Writers of America; PFW — Pro Football Weekly; FN — Football News; CPFN — College & Pro Football Newsweekly; FD — Football Digest

OT Khalif Barnes — PFW/PFWA (2005)

OT Tony Boselli — PFWA, PFW, FN, CPFN (1995) CB Aaron Beasley — FN (1996)

DE Tony Brackens — PFWA, PFW, FN, CPFN (1996)

CB Fernando Bryant — PFWA, PFW, CPFN, FN, FD (1999)

C Michael Cheever — FN, CPFN (1996) S Donovin Darius — PFW, FN, FD (1998)

LB Kevin Hardy — PFWA, PFW, FN, CPFN (1996)



DT John Henderson — PFWA, PFW (2002)

QB Byron Leftwich — PFW (2003) G Vince Manuwai — PFW (2003)

G Brad Meester — PFWA, PFW, FN (2000)

MLB Bryan Schwartz — FN (1995)

DT Larry Smith — FN (1999)

RB Fred Taylor — PFW, FN, CPFN, FD (1998)

OT Maurice Williams — FN (2001)
DT Renaldo Wynn — PFW, FN, CPFN (1997)

COACHING AWARDS

Dom Capers — Assistant Coach of the Year, Pro Football Writers of America, *USA Today* and Defensive Coordinator of the Year, *Football Digest* (1999)

NFL PLAYERS ASSOC. AWARDS

1997 — Bryan Barker, AFC Punter of the Year

PRO BOWL MVP

INDIVIDUAL LEAGUE LEADERS

PASSING YARDS

1996 Mark Brunell 4,367
POINTS
1997 Mike Hollis 134

RECEIVING

1999 Jimmy Smith 116

JAGUARS ALL-TIME ROSTER

PLAYERS

(active one or more games on the 53-man roster)

		— A —	
Adams, Blue	CB	Cincinnati	2003
Akbar, Hakim	LB	Washington	2003
Alexander, Dan	RB/FB	Nebraska	2002
Alexis, Rich	RB	Washington	2005
Allen, David	RB/KR	Kansas State	2003-04
Anderson, Curtis	CB	Pittsburgh	1997
Armour, JoJuan	S	Miami (Ohio)	1999
Ayodele, Akin	LB	Purdue	2002-05

-BBallard, Clenton DT Southwest Texas State 2002 OT Baniewicz, Mark Syracuse 2000-01 1998-99 Banks, Tavian RB Iowa Barker, Bryan P Santa Clara 1995-2000 Barlow, Reggie WR Alabama State 1996-2000 Barnes. Khalif OT Washington 2005 Barnes, Lionel DE Louisiana-Monroe 2003-04 Battles, Ainsley S Vanderbilt 2001-02 Bean, Robert CB Mississippi State 2002 Beasley, Aaron CB 1996-2001 West Virginia Bell. Ricky CB North Carolina State 1996 Beuerlein, Steve QB Notre Dame 1995 Blade, Willie DT Mississippi State 2004 Bolden, Juran CB Mississippi Delta 2004 Boselli, Tony OT Southern California 1995-2001 Bouwens, Shawn G Nebraska Wesleyan 1995 Boyer, Brant ΙB Arizona 1995-2000 PK Louisiana State 2002 Boyd, Danny S Penn State 2001-02 Boyd, James S Boykin, Deral Louisville 1995 Brackens, Tony DE Texas 1996-2003 Brady, Kyle TE Penn State 1999-2005 Brooks, Bobby LB Fresno State 2002 CB North Carolina 1996-97 Brooks, Bucky

280



Brown, Chris Brown, Delvin Brown, Derek Brunell, Mark Bryant, Fernando Bullard, Kendricke Burnett, Chester	CB S TE QB CB WR MLB	Alabama-Birmingham Miami (Fla.) Notre Dame Washington Alabama Arkansas State Arizona	2003 2001 1995-97 1995-2003 1999-2003 1996 1999
		— C —	
Carrington, Darren Carter, Bernard Cesario, Anthony Chambers, Derrick Chamblin, Corey Chanoine, Roger Charlton, Ike Chase, Martin Cheever, Michael Christopherson, Ryan Chung, Eugene Clark, Danny Clark, Reggie Clark, Vinnie Cobb, Reggie*	S LB G OT CB OT CB DT C FB G LB CB RB	Northern Arizona East Carolina Colorado State Florida Tennessee Tech Temple Virginia Tech Oklahoma Georgia Tech Wyoming Virginia Tech Illinois North Carolina Ohio State Tennessee	1995 1995 1999 2001-02 1999 2002 2002 2005 1996-98 1995-96 1995 2000-03 1995-96 1995-96 1995
Coleman, Ben	G	Wake Forest	1995-99
Coleman, Marco Colinet, Stalin Colon, Harry Combs, Chris	DE DE S DE	Georgia Tech Boston College Missouri Duke	2002 2002 1995 2002
Compton, Mike	G	West Virginia	2004
Connolly, Dan	G	Southeast Missouri State	2005
Cooper, Deke	S	Notre Dame	2003-05

UCLA

Maryland

Missouri

Alabama

South Carolina

Colorado State

Southwestern Louisiana

Florida State

CB Cousin, Terry Cox, Renard DB Craft, Jason CB Crockett, Zack FΒ CB Criss, Shad Cunningham, Richie Curry, Eric

Cornish. Frank*

Darius, Donovin

Davey, Don

Davis, Jim

PK DE S DT/DE DT

С

Davis, Andre DE Davis, Travis S Dawkins, Sean WR TF DeLong, Greg DeMarco, Brian OT Devine, Kevin CB FΒ Dickerson, Bryan Dingle, Nate LB Douglas, Henry WR Douglas, Hugh DF Dukes, Chad RB Dumas, Mike S RB Dunbar, Vaughn

Edwards, Marc FΒ Edwards, Troy WR Epstein, Hayden PΚ

— D — Syracuse Wisconsin Southern Virginia Tech Notre Dame California North Carolina Michigan State California Eastern Kentucky Cincinnati North Carolina A&T Central State Pittsburgh

-E-Notre Dame Louisiana Tech Michigan

Indiana

Indiana





1995

2005

2001

1998

2000

2002

1998-99

1998-2005

1995-98

1995-98

1995-98

1997-98

1996

2005

2001

2000

1995

1996

2002

2003

2000

1995

1995

1999-2003



Favors, Greg Fiedler, Jay Figures, Deon Fletcher, Derrick Fordham, Todd Franklin, Brad Frase, Paul Freeman, Eddie Fuamatu-Ma'afala, Chris Furrer, Will	LB QB CB G OG/OT CB DE/DT DL RB QB	Mississippi State Dartmouth Colorado Baylor Florida State Louisiana-Lafayette Syracuse Alabama-Birmingham Utah Virginia Tech	2004-05 1999 1997-98 2004-05 1997-2002 2003 1995-96 2004 2003-04 1998
Garrard, David Gayle, Rashid Gibson, Damon Gilbert, Tony Gildon, Jason Givins, Ernest Goebel, Brad Goganious, Keith Graham, Kent Graham, Roger Grant, Deon Gray, Quinn Green, Donny Green, Brandon Green, Rogerick Griffin, Chris Griffith, Dish	QB CB WR/KR LB DE WR QB LB QB RB S QB LB CB FB/TE	East Carolina Boise State lowa Georgia Oklahoma State Louisville Baylor Penn State Ohio State New Haven Tennessee Florida A&M Virginia Rice Kansas State New Mexico	2002-05 1996 2001-02 2003-05 2004 1995 1995 1995 2002 1996 2004-05 2003-05 2001 2003-04 1995 1996
Griffith, Rich Grow, Monty Hall, Dana Hall, Ray Hallock, Ty Hamilton, James Hammonds, Juan Hankton, Cortez Hanson, Chris Hardy, Kevin Hatchette, Matthew Hayward, Reggie Henderson, John Hendricks, Tommy Herndon, Jimmy Hollis, Mike Holmes, Jaret Howard, Chris Howard, Desmond Hudson, Chris Humphrey, Deon Huntington, Greg	LB DE WR P LB WR DE DT LB OT PK PK RB WR S LB G/C	Arizona Florida — H — Washington Washington State Michigan State North Carolina Michigan State Texas Southern Marshall Illinois Langston lowa State Tennessee Michigan Houston Idaho Auburn Michigan Michigan Michigan Michigan Colorado Florida State Penn State	1995-2000 1995 1996-97 1995 1996-97 1997-98 1996 2003-05 2001-05 1996-2001 2002 2002-05 2004 1996 1995-2001 2001 1998-2000 1995-98 2003 1995-97
Ingram, Steve Inzer, Drew Jackson, Lenzie Jackson, Willie Janes, Ron Johnson, Anthony	G/OT C/G WR WR FB RB	Maryland Brown — J — Arizona State Florida Missouri Notre Dame	1999 2002 1999 1995-97 1998 2000
Johnson, Kevin Johnson, Patrick Johnson, Rob	WR WR QB	Syracuse Oregon Southern California	2000 2003 2002 1995-97



Johnson, Tommy Jones, Brian Jones, Damon Jones, George Jones, Greg Jones, Matt	CB TE TE RB RB WR G/OT	Alabama Arkansas-Pine Bluff Southern Illinois San Diego State Florida State Arkansas	1995 2004-05 1997-2001 1998 2004-05 2005 2002
Jordan, Leander Jordan, Randy	RB	Indiana (Pa.) North Carolina	2002 1995-97
Joseph, Elvis	RB	Southern	2001-02
Jurkovic, John	DT	Eastern Illinois	1996-98
		- K -	
Kadela, Dave	ОТ	Virginia Tech	2002
Keith, Craig	TE	Lenoir-Rhyne	1995
I/ I- A	$\alpha \alpha \tau$	O Oi-1-	0000 00

Kadela, DaveOTVirginia Tech2002Keith, CraigTELenoir-Rhyne1995Koch, AaronG/OTOregon State2000-02Kopp, JeffLBSouthern California1996-98

Lageman, Jeff DE Virginia 1995-98 Lake, Carnell S **UCLA** 1999-2000 Landolt, Kevin DT West Virginia 1999 ΤE Laro, Gordon Boston College 1995 Ledford, Dwayne G East Carolina 2000 Leftwich, Byron QB Marshall 2003-05 Leonard, Matt DT Stanford 2003 Leroy, Emarlos DT Georgia 1999-2000 WR/KR Lewis, Jermaine Maryland 2003-04 PΚ 1999-2000 Lindsey, Steve Mississippi Lockett, Kevin WR Kansas State 2002 East Carolina Logan, Ernie DE 1995-96 Logan, Mike S West Virginia 1997-2000 Lowe, Reggie LB Troy State 1998 TE Virginia 2002-03 Luzar, Chris

-M-

		— IVI —	
Mack, Stacey	RB	Temple	1999-2002
Maddox, Anthony	DT	Delta State	2004-05
Malaefoe, MacKenzie	FB	Southern California	2003
Manuwai, Vince	G	Hawaii	2003-05
Marler, Seth	PK	Tulane	2003
Marsh, Curtis	WR	Utah	1995-96
Martin, Jamie	QB	Weber State	1998, 2000
Marts, Lonnie	LB	Tulane	1999-2000
Mason, Eddie	LB	North Carolina	1998
Mason, Michael	DE	Kentucky State	2000
Massey, Robert	CB	North Carolina Central	1996
Maston, Le'Shai	FB	Baylor	1995-96
Mathis, Rashean	CB/S	Bethune-Cookman	2003-05
Matthews, Steve	QB	Memphis	1997
Mayfield, Corey	DT	Oklahoma	1995
McCardell, Keenan	WR	Nevada-Las Vegas	1996-2001
McClain, Jimmy	LB	Troy State	2004
McCray, Bobby	DE	Florida	2004-05
McCree, Marlon	S	Kentucky	2001-03
McElmurry, Blaine	S	Montana	1998-99
McManus, Tom	LB	Boston College	1995-99
Means, Natrone	RB	North Carolina	1996-97
Meester, Brad	G	Northern Iowa	2000-05
Meier, Rob	DE	Washington State	2000-05
Miller, Bronzell	DE	Utah	1995
Miller, Craig	S	Utah State	2000
Miller, Jim	QB	Michigan State	1997
			0000

Auburn

Tuskegee

2002

2003

2006 MEDIA GUIDE JACKSONVILLE JAGUARS

DE

Mills, Javor

Mitchell, Anthony



Mitchell, Keith Mitchell, Pete Moore, Will Moreau, Frank Moreland, Earthwind Myslinski, Tom	LB TE WR RB CB G	Texas A&M Boston College Texas Southern Louisville Georgia Southern Tennessee	2003 1995-98, 2002 1997-98 2001 2001 1995
Naeole, Chris Nelson, Reggie Nesbit, Jamar Neufeld, Ryan Neujahr, Quentin Nickerson, Hardy Nori, Mark Norman, Dennis Novak, Jeff	G OT G TE C MLB OG C G/OT	— N — Colorado McNeese State South Carolina UCLA Kansas State California Boston College Princeton Southwest Texas State	2002-05 2000 2003 2000 1998-2000 2000-01 1997-98 2004-05 1995-98
Ogden, Marques Olson, Erik Owens, Chad	OL S WR/KR	— 0 — Howard Colorado State Hawaii	2003 2000 2005
Parker, Chris Parker, Ricky Patterson, Elton Paup, Bryce Payne, Seth Pearman, Alvin Pearson, Mike Pelshak, Troy Perryman, Ray Peterson, Mike Philcox, Todd Posey, Jeff Prince, Ryan Pritchett, Kelvin	RB CB DE LB DT RB OT LB S LB QB LB TE	Marshall San Diego State Central Florida Northern Iowa Cornell Virginia Florida North Carolina A&T Northern Arizona Florida Syracuse Southern Mississippi Weber State Mississippi	1997 1997 2004 1998-99 1997-2001 2005 2002-05 2000 2003-04 2003-05 1996 2001 2001 1995-98
Quinn, Jonathan	QB	— Q — Middle Tennessee State	1998-2001
Rainer, Wali Ransom, Derrick Redmond, Jimmy Richardson, David Richie, David Rison, Andre Roberson, Chris Roberson, James Robinson, Eddie Robinson, Roderick Romberg, Brett Ross, Micah Royals, Mark	MLB DT WR CB DE WR CB DE C WR CB DE LB QB C WR P	Virginia Cincinnati McNeese State Cal Poly-SLO Washington Michigan State Eastern Michigan Florida State Alabama State Arkansas-Pine Bluff Miami (Fla.) Jacksonville Appalachian State	2002 2004 2002-03 2004-05 2000 1996 2005 1999 1996-97 2001 2003-05 2001-03 2003
Sadowski, Troy Salaam, Ephraim Schwartz, Bryan Scobee, Josh Searcy, Leon Seder, Tim Sensabaugh, Gerald	TE OT MLB PK OT PK S	— S — Georgia San Diego State Augustana (S.D.) Louisiana Tech Miami (Fla.) Ashland (Ohio) North Carolina	1998 2004-05 1995-99 2004-05 1996-2000 2002 2005

jaguars.com



Settles, Tawambi	S	Duke	1998	
Shaw, Bobby	WR	California	2002	
Shelton, Daimon	FB	Sacramento State	1997-2000	
Sheppard, Ashley*	LB	Clemson	1995	
Shepherd, Gannon	OT	Duke	2000-01	
Simmons, Clyde	DE	Western Carolina	1996-97	
Slaughter, T.J.	MLB	Southern Mississippi	2000-03	
Smeenge, Joel	DE/LB	Western Michigan	1995-2000	
Smith, Daryl	LB	Georgia Tech	2004-05	
Smith, Emanuel	WR	Arkansas	2000	
Smith, Fernando	DE	Jackson State	1998	
Smith, Jeff	C	Tennessee	2000-01	
Smith, Jimmy	WR	Jackson State	1995-2005	
Smith, Joe	RB	Louisiana Tech	2003	
Smith, Larry	DT	Florida State	1999-2002	
Smith, Steve	CB	Oregon	2002	
Sorensen, Nick	S	Virginia Tech	2003-05	
Soward, R. Jay	WR	Southern California	2000-01	
Spicer, Paul	DE	Saginaw Valley State	2000-05	
Stai, Brenden	OT	Nebraska	2000	
Stambaugh, Phil	QB	Lehigh	2001	
Starks, Scott	CB	Wisconsin	2005	
Stephens, Santo	LB	Temple	1995	
Stewart, James	RB	Tennessee	1995-99	
Stewart, Rayna	S	Northern Arizona	1999-2000	
Stith, Shyrone	RB	Virginia Tech	2000	
Stokes, J.J.	WR	UCLA	2003	
Storz, Erik	LB	Boston College	1998-2000	
Stroud, Marcus	DT	Georgia	2001-05	
Studstill, Darren	S	West Virginia	1995-96	
Swift, Michael	CB	Austin Peay	2000	
Swirt, Michael	OB	Austiniteay	2000	
		— T —		
Tarle, Jim	PK	Arkansas State	2000-01	
Taylor, Cordell	CB	Hampton	1998	
Taylor, Fred	RB	Florida	1998-2005	
Taylor, Shannon	LB	Virginia	2003	
Terrell, Daryl	G/OT	Southern Mississippi	2002	
Terry, Corey	LB	Tennessee	1999	
Thomas, Dave	CB	Tennessee	1995-99	
Thomas, Edward	LB	Georgia Southern	2000-02	
Thomas, Kiwaukee	CB	Georgia Southern	2000-04	
Thomas, Pat	LB	North Carolina State	2005	
Thompson, Chris	CB	Nicholls State	2004	
Thompson, Mike	DT	Wisconsin	1995	- E
Threats, Jabbar	DE	Michigan State	1997-98	<u> </u>
Tillman, Cedric	WR	Alcorn State	1995	2
Toefield, LaBrandon	RB	Louisiana State	2003-05	
Trapp, James	CB	Clemson	2003	HISTORY
Tuaolo, Esera	DT	Oregon State	1997	- 1
Tuipala, Joseph	MLB	San Diego State	2001-02	
Tylski, Rich	OG	Utah State	1996-99	
•				
		U		
Upshaw, Regan	DE	California	1999	
		_ v _		285
Vanzka Patriak	OT	•	2001	200
Venzke, Patrick	OT	Idaho	2001	
		— w —		
Wade, John	С	Marshall	1998-2002	
Walker, Gary	DT	Auburn	1999-2001	herees
Warren, Terrence	WR	Hampton	1995	-
Washington, Dewayne	CB	North Carolina State	2004	
- J ,	-			
			i la	A THE WAY
			No. of the last of	
		The state of the s		



Washington, Mickey Washington, Patrick Wesley, Joe Westmoreland, Eric Wheeler, Damen White, Chris White, Jose White, Reggie White, Tracy Whitfield, Bob Whitted, Alvis Widell, Dave Wiegert, Zach Wiley, Marcellus Wilford, Ernest Wilkerson, Bruce Williams, James Williams, Jermaine Williams, Lamanzer Williams, Mark Williams, Maurice Williams, Reggie Williams, Randal Williams, Reggie Williams, Sammy	CB FB LB CB DE RB LB OT WR C G/OT DE WR OT LB FB DE LB OT WR OT RB/KB	Texas A&M Virginia Louisiana State Tennessee Colorado Southern Howard Oklahoma State Howard Stanford North Carolina State Boston College Nebraska Columbia Virginia Tech Tennessee Mississippi State Houston Minnesota Ohio State Michigan New Hampshire Washington Oklahoma Eort Valley State	1995-96 2001-02 2001 2001-03 2001 1999 1996-98 2001 2005 2004 1998-2001 1995-97 1999-2002 2005 2004-05 1995 2004-05 1998 1995 2001-05 2001 2004-05 2001 2004-05 2003 2005
•			
Wimbush, Derrick	RB/KR	Fort Valley State	2005
Winborn, Jamie	LB	Vanderbilt	2005
Wrighster, George	TE	Oregon	2003-05
Wright, Kenny	CB DT	Northwestern State	2005
Wynn, Renaldo	וט	Notre Dame	1997-2001
		— Y —	
Yoder, Todd	TE	Vanderbilt	2004-05
Young, David	S	Georgia Southern	2003
		_ z _	

Wake Forest * Cobb, Cornish and Sheppard were on the expanded 56-man roster (for expansion teams) during the first three weeks of the 1995 season

Kent State

2001

2001-05

INJURED RESERVE

1995
2002
2000
2004-05
1996
1995
2003
2002
1995
2002
2

ОТ

TE/LS

Zahursky, Steve Zelenka, Joe

PRACTICE SQUAD

DE Nathaniel Adibi (2004), RB Rich Alexis (2004), RB David Allen (2002-03), WR Chad Askew (1997), LB Stevie Baggs (2005), DE Troy Bailey (1999), WR Donnell Baker (1997), DT David Barnard (1997), OT Mark Bristol (2002), RB Jason Brookins (2000), CB Chris Brown (2003), OT Lester Brown (2005), OT Sean Bubin (2004), WR Matt Cherry (2004), OT Ronald Cherry (1996), LB Sedric Clark (1996), DT James Clyburn (1998), RB Leroy Collins (1999), DE Jomo Cousins (2000), LB Jamal Cox (1995), DL Walter Curry (2005), WR Chris

286



Davis (2005), OT Seth Dittman (1996), G Konrad Dean (2003), WR Henry Douglas (2001), WR Damon Dunn (1998), LS Andrew Economos (2005), G Derrick Fletcher (2004), WR Richmond Flowers (2001), OT Mike Flynn (1997), DE Randy Garner (2001), DE Harold Gragg (1997), QB Quinn Gray (2003), OG Andrew Greene (1998), C-G Brock Gutierrez (1998), DE Omari Hand (2004), WR Darren Hall (1999), LB Tyrone Hines (1997), G Tam Hopkins (2001), G Tyrone Hopson (2001), WR Mike Horacek (2000), WR Harrison Houston (1995), LB Aaron Humphrey (2002), QB Nate Hybl (2005), DE Michael Josiah (2003), RB Morgan Kane (2000), C David Kempfert (1999), LB James Kinney (2005), RB Steve Lee (1997), DT Matt Leonard (2003), CB Clarence Love (1999), DT Anthony Maddox (2004), DT Jeff Marriott (2000), LB Ryan McCoy (1995), TE Rod Monroe (2000), WR Ramondo North (2001-02), DE Gabe Nyenhuis (2004), TE Tevita Ofahengaue (2001), CB Jason Olford (2002), OT Chris Oltmanns (1996), WR Corey Parchman (2002), RB Chris Parker (1996), RB Pepe Pearson (1998), S Kevin Peoples (1999), S Ray Perryman (2003), LB Duke Pettijohn (2002), LB Curtis Randall (2003), WR Jimmy Redmond (2001), LB Moses Regular (1996), C Brett Romberg (2003), DT Richard Seals (2000), DE Jason Simmons (1995), RB Joe Smith (2003), LB Brandon Southward (1999), WR Fred Stamps (2005), G Barry Stokes (1996), DE Rahmaan Streater (1999), G Joe Tate (2004), DE Josh Taves (1996), WR Ryan Thelwell (1999), RB Malcolm Thomas (1997-98), TE Mark Thomas (1998), LB Cedric Thornton (1996), LB Deryck Toles (2004), OT Keith Wagner (1996), LB Al Wallace (1997), G Chad Ward (2001), OT Craig Warren (1997), FB Lee Webb (2005), WR Huey Whittaker (2004), DE Seante Williams (2004)

HEAD COACHES

Tom Coughlin Syracuse 1995-2002 Jack Del Rio Southern California 2003-05

ASSISTANT COACHES

Ken Anderson	Augustana	2003-05
Mark Asanovich	St. Cloud State	2003-05
Joe Baker	Princeton	1995-98
John Bonamego	Central Michigan	1999-2002
Paul Boudreau	Boston College	2003-05
Dave Campo	Central Connecticut State	2005
Dom Capers	Mount Union (Ohio)	1999-2000
Pete Carmichael	Montclair State	1995-99
Les Ebert	Minnesota-Duluth	2004-05
Randy Edsall	Syracuse	1995-97
Perry Fewell	Lenoir-Ryhne	1998-2002
Greg Finnegan	Cornell	1998-2002
Frank Gansz	Navy	2000-01
Kevin Gilbride	Southern Connecticut State	1995-96
Mike Haluchak	Southern California	2003-04
Ray Hamilton	Oklahoma	2003-05
Paul Haynes	Kent State	2001
Andy Heck	Notre Dame	2004-05
Fred Hoaglin	Pittsburgh	1997-2001
Todd Howard	Texas A&M	2003-05
Jeff Hurd	Fort Hays (Kan.) State	1995-97
John Hufnagel	Penn State	2002
Jerald Ingram	Michigan	1995-2002
Dick Jauron	Yale	1995-98
Lane Kiffin	Fresno State	2000
Larry Kirksey	Eastern Kentucky	2003
Ty Knott	Oregon Tech	2002
Bob Ligashesky	Indiana (Pa.)	2004
Anthony Lynn	Texas Tech	2003-04
Mike Maser	Buffalo	1995-2002
Paul McCord	Western Maryland	2003
Garrick McGee	Oklahoma	2000-01
John McNulty	Penn State	1998-2002
Mark Michaels	Connecticut	2005
Gary Moeller	Ohio State	2001
Bill Musgrave	Oregon	2003-04
A 11 1 A 11 1	0 11 0 11 1 01 1	1005 00

Southern Connecticut State

Southern Connecticut State

1995-96

1997-98

2006 MEDIA GUIDE JACKSONVILLE JAGUARS

Nick Nicolau

Chris Palmer



Jerry Palmieri Montclair State 1995-2002 Larry Pasquale Bridgeport (Conn.) 1995-99 1995-2002 John Pease Utah Bob Petrino 1999-2001 Carroll (Mont.) Kennedy Pola Southern California 2005 Mike Priefer Navv 2002 2003-05 Alvin Revnolds Indiana State Alfredo Roberts Miami (Fla.) 2003-05 Pete Rodriguez Western State 2004-05 Lucious Selmon Oklahoma 1995-2002 Steve Shafer **Utah State** 2003-04 Carl Smith Cal Poly-San Luis Obispo 2005 2003-05 Mike Smith East Tennessee Tony Sparano New Haven (Conn.) 2002 Miké Sullivan Army 2002-03 Steve Szabo 1995-2002 Navy Brian VanGorder Wayne State 2005 Steve Walters Arkansas 2005

JAGUARS ALL-TIME BY COLLEGE

10 - Tennessee

8 — Virginia Tech, North Carolina

- 7 Boston College, Florida, Notre Dame, Virginia, Washington
- 6 Michigan State, Florida State
- 5 California, Michigan, Southern Cal, Syracuse, West Virginia
- 4 Colorado, East Čarolina, Georgia, Georgia Southern, Kansas State, Mississippi State, North Carolina State, Penn State, San Diego State, UCLA
- 3 Alabama, Arizona, Auburn, Baylor, Čincinnati, Colorado State, Duke, Georgia Tech, Howard, Louisiana State, Louisiana Tech, Louisville, Marshall, Maryland, Miami (Fla.), Missouri, Nebraska, Northern Arizona, Ohio State, Oklahoma, Oregon, Southern U., Southern Mississippi, Temple, Utah, Vanderbilt, Wisconsin
- 2 Alabama-Birmingham, Alabama State, Arkansas, Arkansas-Pine Bluff, Arkansas State, Clemson, Hampton, Hawaii, Houston, Idaho, Illinois, Indiana, Jackson State, Marshall, McNeese State, Mississippi, North Carolina A&T, Northern Iowa, Oklahoma State, Oregon State, Pittsburgh, Stanford, South Carolina, Southwest Texas State, Texas A&M, Texas Southern, Troy State, Tulane, Utah State, Wake Forest, Washington State, Weber State
- 1 Alcorn State, Appalachian State, Arizona State, Augustana (S.D.), Austin Peay, Bethune-Cookman, Boise State, Brown, Cal Poly-SLO, Central Floida, Central State, Columbia, Cornell, Dartmouth, Delta State, Eastern Illinois, Eastern Kentucky, Eastern Michigan, Florida A&M, Fort Valley State, Fresno State, Indiana (Pa.), Iowa, Iowa State, Jacksonville, Kent State, Kentucky, Kentucky State, Langston, Lehigh, Lenoir-Rhyne, Louisiana-Lafayette, Louisiana-Monroe, Memphis, Miami (Ohio), Middle Tennessee State, Minnesota, Mississippi Delta, Montana, New Hampshire, Nebraska Wesleyan, Nevada-Las Vegas, Nevada-Reno, New Haven, New Mexico, Nicholls State, North Carolina Central, Northwestern State, Princeton, Purdue, Rice, Sacramento State, Saginaw Valley State, Santa Clara, Southeast Missouri State, Southern Illinois, Southwest Louisiana, Tennessee Tech, Texas, Tuskegee, Western Carolina, Western Michigan, Wyoming

ALL-TIME TRADES

(includes trades involving players only)

— 1995 —

- April 21 QB Mark Brunell from Green Bay for third- and fifth-round draft choices in 1995
- May 30 TE Ty Hallock from Detroit for CB Corey Raymond
- Aug. 26 TE Craig Keith from Pittsburgh for a seventh-round draft choice in 1996
- Aug. 27 TE Pete Mitchell from Miami for WR Mike Williams

— 1997 –

- Aug. 24 DE Paul Frase to Green Bay for a sixth-round draft choice in 1998
- Aug. 24 OT Jimmy Herndon to Chicago for a seventh-round draft choice in 1998

— 1998 —

Feb. 13 QB Rob Johnson to Buffalo for first- (No. 9 overall) and fourth-round draft choices in 1998

— 1999 —

288

Oct. 19 DE Regan Upshaw from Tampa Bay for a sixth-round draft choice in 2001

— 2000 —

Aug. 16 G Brenden Stai from Kansas City for a fourth-round draft choice in 2001

— 2002 —

- Apr. 20 MLB Wali Rainer from Cleveland in exchange for moving down three spots in third round of 2002 draft
- June 20 CB lke Charlton from Seattle for a seventh-round draft choice in 2003

— 2003 —

Aug. 26 S Anthony Mitchell from Baltimore for a conditional draft choice in 2004

— 2004 —

Mar. 3 QB Mark Brunell to Washington for a third-round draft choice in 2004
Apr. 8 CB Jason Craft to New Orleans for a fifth-round draft choice in 2004
Apr. 25 WR Kevin Johnson to Baltimore for a fourth-round draft choice in 2004

— 2005 —

Oct. 6 LB Jamie Winborn from San Francisco for a seventh-round draft choice in 2006

— 2006 — None

1995 EXPANSION DRAFT

(Draft round, position, player, former team) 1. QB Steve Beuerlein, Arizona; 2. CB Corey Raymond, N.Y. Giants; 3. OT Jeff Novak, Miami; 4. DE John Duff, L.A. Raiders; 5. LB Keith Goganious, Buffalo; 6. LB Mark Williams, Green Bay; 7. CB Al Jackson, Philadelphia; 8. C/OG Mark Tucker, Arizona; 9. DT Paul Frase, N.Y. Jets; 10. G Tom Myslinski, Chicago; 11. WR Willie Jackson, Dallas; 12 DB Othello Henderson, New Orleans; 13. LB Santo Stephens, Cincinnati; 14. DB Darren Carrington, San Diego; 15. DB Michael Davis, Houston; 16. DB Dave Thomas, Dallas; 17. RB Mazio Royster, Tampa Bay; 18. FB Le'Shai Maston, Houston; 19. WR Charles Davenport, Pittsburgh; 20. S Monty Grow, Kansas City; 21. RB Marcus Wilson, Green Bay; 22. LB Brant Boyer, Miami; 23. S Harry Colon, Detroit; 24. TE Derek Brown, N.Y. Giants; 25. LB James Williams, New Orleans; 26. G Eugene Chung, New England; 27. RB Reggie Cobb, Green Bay; 28. WR Desmond Howard, Washington; 29. WR Kelvin Martin, Seattle; 30. WR Cedric Tillman, Denver; 31. DB Rogerick Green, Tampa Bay

— 1995 —

JAGUARS ALL-TIME DRAFT CHOICES

RD	PLAYER	POS	COLLEGE	OVERALL	(drafted alternately 2-1)
1a	Tony Boselli	OT	Southern California	2	
1b	James Stewart	RB	Tennessee	19	
2a	Brian DeMarco	OT	Michigan State	40	
2b	Bryan Schwartz	MLB	Augustana (S.D.)	64	
3	Chris Hudson	S	Colorado	71	
4a	Rob Johnson	QB	Southern California	99	
4b	Mike Thompson	DT	Wisconsin	123	
5	Ryan Christopherson	FB	Wyoming	169	
6	Marcus Price	OT	Louisiana State	172	
7	Curtis Marsh	WR	Utah	219	

	— 1996 —									
RD	PLAYER	POS	COLLEGE	OVERALL	(drafted alternately 2-3)					
1	Kevin Hardy	LB	Illinois	2						
2a	Tony Brackens	DE	Texas	33						
2b	Michael Cheever	С	Georgia Tech	60						
3	Aaron Beasley	CB	West Virginia	63						
4	Reggie Barlow	WR	Alabama State	110						
5	Jimmy Herndon	OT	Houston	146	The second secon					
6a	John Fisher	SS	Missouri Western	170	1					



6b	Chris Doering	WR	Florida	185	
7a		WR	Tennessee State	227	
7b	Gregory Spann	WR	Jackson State	228	
-	DI AVED	DOO	— 1997 —	0)/50411	(1 % 1 % . 1 04 00
	PLAYER	POS	COLLEGE	OVERALL	(drafted alternately 21-20-
1 2	Renaldo Wynn Mike Logan	DT S	Notre Dame West Virginia	21 50	19-18-17)
3	James Hamilton	LB	North Carolina	79	
4	Seth Payne	DT	Cornell	114	
	Damon Jones	TĖ	Southern Illinois	147	
6	Daimon Shelton	FB	Sacramento State	184	
7	Jon Hesse	LB	Nebraska	221	
			4000		
DD	DI AVED	DOC	— 1998 —	OVEDALL	(duestical attaumatation 25 20)
1a	PLAYER Fred Taylor	POS RB	COLLEGE Florida	9	(drafted alternately 25-26)
1b	Donovin Darius	S	Syracuse	25	
2	Cordell Taylor	СВ	Hampton	57	
3	Jonathan Quinn	QB	Middle Tennessee	86	
4a		RB	Iowa	101	
4b	Harry Deligianis	DT	Youngstown State	118	
5	John Wade	С	Marshall	148	
	Lamanzer Williams	DE	Minnesota	179	
<u>6</u> b		FB	Auburn	182	
7a		WR	North Carolina State		
7b	Brandon Tolbert	OLB	Georgia	214	
			— 1999 —		
RD	PLAYER	POS	COLLEGE	OVERALL	(drafted alternately 26-25)
1	Fernando Bryant	СВ	Alabama	26	
	Larry Smith	DT	Florida State	56	
3		G	Colorado State	88	
	Kevin Landolt	DT	West Virginia	121	
	Jason Craft	CB	Colorado State	160	
	Emarlos Leroy	DT	Georgia	182	
7a 7b	Dee Moronkola Chris White	CB DE	Washington State Southern	242 246	
70	Chins white	DE	Southern	240	
			— 2000 —		
RD	PLAYER	POS	COLLEGE	OVERAL	L (drafted 29th)
1	R. Jay Soward	WR	Southern California	29	
2	Brad Meester	G/C	Northern Iowa	60	
3	T.J. Slaughter	MLB	Southern Mississippi		
4	Joe Chustz	OT	Louisiana Tech	123	
5 6	Kiwaukee Thomas Emanuel Smith	CB WR	Georgia Southern Arkansas	159 196	
7a		S	Colorado State	236	
7b	Rob Meier	DE	Washington State	241	
7c	Shyrone Stith	RB	Virginia Tech	243	
7d	Danny Clark	LB	Illinois	245	
7e	Mark Baniewicz	OT	Syracuse	247	
			0004		
PΠ	PLAYER	POS	— 2001 — COLLEGE	OVERALL	(drafted alternately 13, 11, 12)
1	Marcus Stroud	DT	Georgia	13	Cirated alternately 15, 11, 12)
2	Maurice Williams	OT	Michigan	43	
3a	Eric Westmoreland	LB	Tennessee	73	
3b	James Boyd	S	Penn State	94	
5	David Leaverton	Р	Tennessee	142	
6	Chad Ward	G	Washington	170	
7a	Anthony Denman	LB	Notre Dame	213	
7b	Marlon McCree	S	Kentucky	233	
7c 7d	Richmond Flowers Randy Chevrier	WR LS/DT	Tennessee-Chattano		
74	Harluy Cheviler	20/01	McGill (Quebec, Can — 2002 —	aua, 241	
	No. of the second	Diam.	5-		
TO STORY	AND SECTION	Som and I	-1		

jaguars.com



	PLAYER	POS	COLLEGE		(drafted alternately 9, 8, 11, 10)
1	John Henderson	DT	Tennessee	9	
2	Mike Pearson	OT	Florida	40	
3	Akin Ayodele	LB	Purdue	89	
4a	David Garrard	QB	East Carolina	108	
4b	Chris Luzar Clenton Ballard	TE DT	Virginia SW Texas State	118 180	
6 7a	Kendall Newson	WR	Middle Tennessee S		
7a 7b	Steve Smith	CB	Oregon	247	
7b 7c	Hayden Epstein	PK	Michigan	247 248	
70	riayueri Epstelli	I IX	-	240	
DD	DI AVED	POS	— 2003 —	OVEDALI.	(duestical alternations 0.7)
	Puren Leftwich	QB	COLLEGE Marshall	OVERALI	(drafted alternately 8, 7)
1	Byron Leftwich Rashean Mathis	DB	Bethune-Cookman	7 39	
3	Vince Manuwai	G	Hawaii	39 72	
4a	George Wrighster	TE	Oregon	104	
	LaBrandon Toefield	RB	Louisiana State	132	
	Brandon Green	DE	Rice	176	
6b	David Young	S	Georgia Southern	179	
6c	Marques Ogden	ОТ	Howard	193	
7	Malaefou MacKenzie		Southern California	218	
'	Malacioa Macrenzie			210	
-	DI AVED	DOO	— 2004 —	OVERALL	(-l
	PLAYER	POS WR	COLLEGE	OVERALL	(drafted alternately 9, 8, 7, 6)
1 2a	Reggie Williams	WH LB	Washington	9 39	
2a 2b	Daryl Smith Greg Jones	RB	Georgia Tech Florida State	55	
3	Jorge Cordova	LB	Nevada	86	
4a	Anthony Maddox	DT	Delta State	118	
4b	Ernest Wilford	WR	Virginia Tech	120	
	Josh Scobee	PK	Louisiana Tech	137	
	Chris Thompson	CB	Nicholls State	150	
5c	Sean Bubin	OT	Illinois	159	
7	Bobby McCray	DE	Florida	249	
	, ,		— 2005 —		
RD	PLAYER	POS	COLLEGE	OVERALL	(drafted alternately 21,20,
1	Matt Jones	WR	Arkansas	21	23,22)
2	Khalif Barnes	OT	Washington	52	
3	Scott Starks	CB	Wisconsin	87	
4	Alvin Pearman	RB	Virginia	127	
5	Gerald Sensabaugh	S	North Carolina	157	
	Chad Owens	WR	Hawaii	185	
6b	Pat Thomas	LB	North Carolina State	e 194	
7	Chris Roberson	CB	Eastern Michigan	237	
			— 2006 —		
RD	PLAYER	POS	COLLEGE	OVERALL	(drafted 28)
1	Marcedes Lewis	TE	UCLA	28	(a. artou zo)
ż	Maurice Drew		UCLA	60	
3	Clint Ingram	LB	Oklahoma	80	
	Brent Hawkins	LB	Illinois State	160	
7a	James Wyche	DE	Syracuse	213	
7b	Dee Webb	CB	Florida	236	
		FIRS	T ROUND BY P	OSITION	

FIRST ROUND BY POSITION							
Defensive tackle	3	Offensive tackle	1				
Quarterback	1	Running back	1				
Cornerback	1	Safety	1				
Tight end	1	•					

Linebacker

Quarterback





ALL-TIME DRAFT BY POSITION						
Wide receiver	14	Guard	4			
Running back	12	Tight end	4			
Offensive tackle	11	Center	2			
Safety	11	Placekicker	2			
Defensive tackle	11	Punter	1			
Cornerback	10	Long snapper	1			
Defensive end	7					
	— 199	95 —				

UNRESTRICTED FREE AGENT HISTORY

PLAYERS SIGNED (12)	POS	DATE (TEAM)
Shawn Bouwens	G	Signed on February 28 (from Detroit)
Don Davey Joel Smeenge	DT DE	Signed on February 28 (from Green Bay) Signed on February 28 (from New Orleans)
Vinnie Clark	CB	Signed on March 3 (from New Orleans)
Bryan Barker	P	Signed on March 7 (from Philadelphia)
Kelvin Pritchett	DT	Signed on March 11 (from Detroit)
Jeff Lageman	DE	Signed on March 14 (from N.Y. Jets)
Mickey Washington Dave Widell	CB C	Signed on March 14 (from Buffalo) Signed on March 15 (from Denver)
Mike Dumas	Š	Signed on April 24 (from Buffalo)
Mike Williams	WR	Signed on May 4 (from Miami)
Ernest Givins	WR	Signed on June 2 (from Houston)
PLAYERS SIGNED (5)	POS	— 1996 — DATE (TEAM)
Leon Searcy	OT	Signed on February 18 (from Pittsburgh)
Eddie Robińson	LB	Signed on March 1 (from Houston)
Keenan McCardell	WR	Signed on March 2 (from Baltimore)
Todd Philcox John Jurkovic	QB DT	Signed on April 11 (from Tampa Bay) Signed on April 13 (from Green Bay)
	Di	Signed on April 13 (noin Green bay)
PLAYERS LOST (5) Eugene Chung	G	Signed by San Francisco on March 20
Steve Beuerlein	QВ	Signed by Carolina on April 3
Darren Carrington	S	Signed by Oakland on April 22
Desmond Howard	WR	Signed by Green Bay on July 12
Tom Myslinski	G	Signed by Pittsburgh on April 24
DI AVEDO GIONED (4)	DOO	— 1997 —
PLAYERS SIGNED (1) Deon Figures	POS CB	DATE (TEAM) Signed on March 5 (from Pittsburgh)
· ·	OB	olghod on Maron o (nom r Mobargin)
PLAYERS LOST (1) Ernie Logan	DE	Signed by New York Jets on March 20
o _oga		eighea by them term dete en maren ze
DI AVEDE CICNED (0)	POS	— 1998 —
PLAYERS SIGNED (2) Bryce Paup	LB	DATE (TEAM) Signed on February 16 (from Buffalo)
Quentin Neujahr	C	Signed on March 3 (restricted free agent from Balt.)
PLAYERS LOST (6)		
Ty Hallock	FB	Signed by Chicago on February 16
Natrone Means	RB	Signed by San Diego on March 6
Derek Brown Dave Widell	TE C	Signed by Oakland on May 13 Signed by Atlanta on May 13
Esera Tuaolo	DT	Signed by Atlanta on May 13 Signed by Atlanta on May 14
Randy Jordan	RB	Signed by Oakland on June 2
		— 1999 —
PLAYERS SIGNED (3)	POS	DATE (TEAM)
Gary Walker	DT	Signed on February 12 (from Tennessee)
Carnell Lake	S	Signed on February 13 (from Pittsburgh)
Kyle Brady	TE	Signed on February 16 (transition player from N.Y. Jets)



Zack Crockett Travis Davis Brian DeMarco Chris Hudson John Jurkovic Pete Mitchell Kelvin Pritchett Troy Sadowski Fernando Smith	FB S G/OT S DT TE DT TE DE	Signed by Oakland on March 16 Signed by Pittsburgh on April 19 Signed by Cincinnati on April 2 Signed by Chicago on April 22 Signed by Cleveland on March 26 Signed by New York Giants on March 24 Signed by Detroit on April 27 Signed by Washington on April 21 Signed by Baltimore on March 19
DI AVEDO GIONED (O)	DOO	<u></u>
PLAYERS SIGNED (2) Hardy Nickerson	POS MLB	DATE (TEAM) Signed on February 22 (from Tampa Bay)
Jamie Martin	QB	Signed on February 22 (from Cleveland)
PLAYERS LOST (7) Ben Coleman Jay Fiedler Joe Patton James Stewart Dave Thomas Rich Tylski Regan Upshaw	OT/G QB OT RB CB G DE	Signed by San Diego Chargers on June 15 Signed by Miami on February 22 Signed by San Diego on March 16 Signed by Detroit on February 15 Signed by New York Giants on April 7 Signed by Pittsburgh on February 29 Signed by Oakland on March 1
PLAYERS SIGNED (0) None	POS	— 2001 — DATE (TEAM)
PLAYERS LOST (4) Bryan Barker Todd Fordham Mike Logan Daimon Shelton	P G/OT S FB	Signed by Washington on April 12 Signed by Denver on April 17 Signed by Pittsburgh on April 2 Signed by Chicago on May 23
		— 2002 —
PLAYERS SIGNED (4) Patrick Johnson	POS WR	DATE (TEAM) Signed on March 18 (from Baltimore)
Bobby Shaw	WR	Signed on April 3 (from Pittsburgh)
Chris Naeole	G FB	Signed on April 5 (from New Orleans)
Detron Smith	ГБ	Signed on April 8 (from Denver)
PLAYERS LOST (5) Renaldo Wynn	DE	Signed by Washington on March 28
Mike Hollis	PK	Signed by Buffalo on April 9
Jeff Posey Sean Dawkins	LB WR	Signed by Minnesota on April 25
Jonathan Quinn	QB	Signed by Minnesota on April 25 Signed by Kansas City on May 1
		— 2003 —
PLAYERS SIGNED (4)	POS	DATE (TEAM)
Mike Peterson Keith Mitchell	LB LB	Signed on March 13 (from Indianapolis) Signed on March 14 (from Houston)
Hugh Douglas	DE	Signed on March 14 (from Philadelphia)
Marc Edwards	FB	Signed on March 15 (from New England)
PLAYERS LOST (7)		a
Zach Wiegert Patrick Johnson	OT WR	Signed by Houston on March 3 Signed by Washington on March 11
John Wade	C	Signed by Tampa Bay on March 12
Bobby Shaw	WR	Signed by Buffalo on March 18
Todd Fordham Wali Rainer	OT/G MLB	Signed by Pittsburgh on March 20 Signed by Detroit on April 7
Stacey Mack	RB	Signed by Houston on April 8
		— 2004 —
PLAYERS SIGNED (8)	POS	DATE (TEAM)
Todd Yoder Tommy Hendricks	TE LB	Signed on March 5 (from Tampa Bay) Signed on March 8 (from Miami)
Mike Ćompton	OT	Signed on March 9 (from New England)
Lewis Sanders	DB	Signed on March 9 (from Cleveland)
Deon Grant Juran Bolden	S CB	Signed on March 10 (from Carolina) Signed on March 24 (from Atlanta)
25.50.1		



Greg Favors Doug Johnson	LB QB	Signed on March 24 (from Carolina) Signed on April 28 (from Atlanta)
PLAYERS LOST (4) Leander Jordan Fernando Bryant Danny Clark Jamar Nesbit	OT CB LB G/C	Signed by San Diego on March 4 Signed by Detroit on March 5 Signed by Oakland on March 12 Signed by New Orleans on March 29
PLAYERS SIGNED (3) Reggie Hayward Kenny Wright Tony Williams	POS DE CB DT	— 2005 — DATE (TEAM) Signed on March 2 (from Denver) Signed on March 31 (from Houston) Signed on April 6 (from Cincinnati)
PLAYERS LOST (1) Bob Whitfield	POS OT	DATE (TEAM) Signed by New York Giants on May 4
PLAYERS SIGNED (5) Brian Williams Stockar McDougle Nick Greisen Randy Hymes Troy Edwards	POS CB OT LB WR WR	— 2006 — DATE (TEAM) Signed on March 11 (from Minnesota) Signed on March 16 (from Miami) Signed on April 28 (from New York Giants) Signed on May 18 (from Baltimore) Signed on May 19 (from Detroit)
PLAYERS LOST (6) Akin Ayodele Kenny Wright Jamie Winborn Deke Cooper Mike Pearson Ephraim Salaam	POS LB CB LB S OT OT	DATE (TEAM) Signed by Dallas on March 13 Signed by Washington on April 3 Signed by Tampa Bay on April 3 Signed by Miami on April 5 Signed by Miami on April 29 Signed by Houston on May 1

JAGUARS BY THE NUMBERS

- 1 Mike Hollis (1995-2001)
- 2 Steve Lindsey (1999-2000), Chris Hanson (2001-05)
- 3 Jaret Holmes (2001), Tim Seder (2002), Mark Royals (2003)
- 4 Bryan Barker (1995-2000)
- 5 Todd Philcox (1996), Jim Tarle (2000-01), Danny Boyd (2002), Quinn Gray

(2003-05)

- 6 Hayden Epstein (2002), Seth Marler (2003-04)
- 7 Steve Beuerlein (1995). Will Furrer (1998), Richie Cunningham (2002), Byron Leftwich (2003-05)
- 8 Mark Brunell (1995-2003)
- 9 Brad Goebel (1995), David Garrard (2002-05)
- 10 Jamie Martin (1998, 2000), Roderick Robinson (2001), Kent Graham (2002), Josh Scobee (2004-05)
- 11 Rob Johnson (1995-97), Jay Fiedler (1999), Reggie Williams (2004-05)
- 12 Jim Miller (1997), Jonathan Quinn (1998-2001)
- 16 Steve Matthews (1997), Troy Edwards

(2004)

17 - Phil Stambaugh (2001), Jimmy Redmond (2003)

- 18 Matt Jones (2005)
- 19 Ernest Wilford (2004-05)
- 20 Chris Hudson (1995), Natrone Means (1996-97), Donovin Darius (1998-2005)
- 21 Deral Boykin (1995), Tommy Johnson (1995), Aaron Beasley (1996-2001), Steve Smith (2002), Brad Franklin (2003), Juran Bolden (2004), Terry Cousin (2005)
- 22 Bucky Brooks (1996-97), Tavian Banks (1998-99), Frank Moreau (2001), Reggie White (2001), Robert Bean (2002), LaBrandon Toefield (2003-

05)

- 23 Randy Jordan (1995-97), Cordell Taylor (1998), Corey Chamblin (1999), Anthony Johnson (2000), Ike Charlton (2002), Ray Perryman (2003-04)
- 24 Harry Colon (1995), Rashid Gayle (1996), Chris Howard (1998-2000), Craig Miller (2000), Delvin Brown (2001), Kiwaukee Thomas (2003-04)
- 25 Mickey Washington (1995-96), Curtis

Anderson (1997), Fernando Bryant (1999-2003), Kenny Wright (2005)

Rogerick Green (1995), Kevin Devine (1997-98), Rayna Stewart (1999-

2000),

Ainsley Battles (2001-02), Blue Adams



- (2003), David Richardson (2004-05) 27 — Vinnie Clark (1995-96), Deon Figures (1997-98), Shad Criss (2000),
 - Earthwind Moreland (2001), Damen Wheeler (2001), Rashean Mathis (2003-05)
- 28 Monty Grow (1995), Dana Hall (1996-97), Fred Taylor (1998-2005)
- 29 Darren Carrington (1995), Ricky Parker (1997), Tawambi Settles (1998), Jason Craft (1999-2003), Chris Thompson (2004)
- 30 Darren Studstill (1995-96), Michael Swift (2000), Dewayne Washington (2004)
- 31 Daimon Shelton (1997-2000), Patrick Washington (2001-02), Chris Brown (2003), Scott Starks (2005)
- 32 Vaughn Dunbar (1995), Mike Logan (1997-2000), Marlon McCree (2001-03), David Allen (2004)
- 33 James Stewart (1995-99), Shyrone Stith (2000), James Trapp (2003), Greg Jones (2004-05)
- 34 Reggie Cobb (1995), Roger Graham (1996), Zack Crockett (1998), Stacey Mack (1999-2002), David Allen (2003), Alvin Pearman (2005)
- 35 Le'Shai Maston (1995-96), Elvis Joseph (2001-02), Deke Cooper (2003-05)
- 36 Ryan Christopherson (1995-96), Ron Janes (1998), Renard Cox (2001), Derrick Wimbush (2005)
- 37 Chris Hudson (1996-98), Carnell Lake (1999-2000), David Young (2003), Deon Grant (2004-05)
- 38 Mike Dumas (1995), Blaine McElmurry (1998-99), Dan Alexander (2002), Chris Roberson (2005)
- 39 Chris Parker (1997)
- 40 Gordon Laro (1995), Robert Massey (1996), Malaefoe MacKenzie (2003), Rich Alexis (2005)
- 41 Dave Thomas (1995-99), Kiwaukee Thomas (2000-02), Nick Sorensen (2003-05)
- 42 Ricky Bell (1996), Chad Dukes (2000), James Boyd (2001-02), Anthony Mitchell (2003)
- 43 George Jones (1998), Jermaine Williams (2000), Gerald Sensabaugh (2005)
- 44 Bryan Dickerson (1995), Marc Edwards (2003-04)
- 45 Travis Davis (1995-98), JoJuan Armour (1999), Erik Olson (2000), Chris Fuamatu-Ma'afala (2003-04)
- 48 Chris Griffin (1996)
- 49 Ty Hallock (1997)
- 50 Tom Myslinski (1995), Eddie Robinson (1996-97), Erik Storz (1998-2000), Joe Wesley (2001), Tony Gilbert (2003-
- 05)51 — Mark Williams (1995), Kevin Hardy

- (1996-01), Akin Ayodele (2002-05)
- Brant Boyer (1995-2000), Eric Westmoreland (2001-03), Daryl Smith (2004-05)
- 53 Santo Stephens (1995), Nate Dingle (1996), Eddie Mason (1998), T.J. Slaughter (2000-03), Hakim Akbar (2003), Pat Thomas (2005)
- 54 Keith Goganious (1995), Ty Hallock (1996), James Hamilton (1997-98), Chester Burnett (1999), Troy Pelshak (2000), Donny Green (2001), Mike Peterson (2003-05)
- 55 Tom McManus (1995-99), Danny Clark (2000-03), Greg Favors (2004-05)
- 56 Jeff Lageman (1995-98), Lonnie Marts (1999), Hardy Nickerson (2000-01), Bobby Brooks (2002), Shannon Taylor, (2003), Deon Humphrey (2003), Jason Gildon (2004)
- 57 Jeff Kopp (1996-98), Reggie Lowe (1998), Corey Terry (1999), Joseph Tuipala (2001-02), Tommy Hendricks (2004), Jamie Winborn (2005)
- 58 Bryan Schwartz (1995-99), Lonnie Marts (2000), Jeff Posey (2001), Wali Rainer (2002), Hugh Douglas (2003), Jorge Cordova (2004-05)
- 59 Reggie Clark (1995-96), Edward Thomas (2000-02), Keith Mitchell (2003), Jimmy McClain (2004), Tracy White

(2005)

- 60 Sammy Williams (2003)
- 61 Emarlos Leroy (1999), Dan Connolly (2005)
- 62 Ben Coleman (1995-99), Dennis Norman (2004-05)
- 63 Frank Cornish (1995), Michael Cheever (1996-98), Brad Meester (2000-05)
- 64 John Jurkovic (1996-98), Aaron Koch (2000-02), Jamar Nesbit (2003)
- 65 Bronzell Miller (1995), Quentin Neujahr (1998-2000), Chris Naeole (2002-05)
- 66 Shawn Bouwens (1995), Greg Huntington (1996-97), John Wade (1998-2002), Brett Romberg (2003-05)
- 67 Jeff Novak (1995-98), Steve Ingram (1999), Gannon Shepherd (2000-01), Daryl Terrell (2002), Vince Manuwai (2003-05)
- 68 Bruce Wilkerson (1995), Mark Nori (1997-98), Brenden Stai (2000), Derrick Fletcher (2004-05)
- 69 Eugene Chung (1995), Mark Baniewicz (2000-01), Roger Chanoine (2002), Khalif Barnes (2005)
- 70 Patrick Venzke (2001), Bob Whitfield
- 71 Tony Boselli (1995-2001)
- 72 Leon Searcy (1996-2000), Steve Zahursky (2001), Derrick Chambers (2001), Mike Pearson (2002-05)
- 73 Brian DeMarco (1995-98), Jeff Smith (2000-01), Dave Kadela (2002)



- 74 Jimmy Herndon (1996), Lamanzer Williams (1998), Chris White (1999), Joe Chustz (2000), Maurice Williams (2001-05)
- 75 Eric Curry (1998-99), Michael Mason (2000), Marcellus Wiley (2005)
- 76 Rich Tylski (1996-99), Dwayne Ledford (2000), Leander Jordan (2002-03), Ephraim Salaam (2004-05)
- 77 Andre Davis (1996), Zach Wiegert (1999-2002), Marques Ogden (2003), Mike Compton (2004)
- 78 Greg Huntington (1995), Todd Fordham (1997-2002), Elton Patterson (2004), Martin Chase (2005)
- 79 Dave Widell (1995-97), Anthony Cesario (1999), Reggie Nelson (2000), Drew Inzer (2002)
- 80 Willie Jackson (1995-97), Kyle Brady (1999-2005)
- Desmond Howard (1995), Andre Rison (1996), Chris Griffin (1996), Will Moore (1997-98), R. Jay Soward (2000-01), Bobby Shaw (2002), Matthew Hatchette (2003)
- 82 Jimmy Smith (1995-2005)
- 83 Pete Mitchell (1995-98, 2002), Lenzie Jackson (1999), Greg DeLong (2000), Ryan Neufeld (2000), Joe Zelenka (2001), J.J. Stokes (2003), Kevin Johnson (2003), Todd Yoder (2004-05)
- 84 Ernest Givins (1995), Terrence Warren (1995), Reggie Barlow (1996-2000), Sean Dawkins (2001), Patrick Johnson (2002), Jermaine Lewis (2003-04), Chad Owens (2005)
- 85 Rich Griffith (1995-2000), Damon Gibson (2001-02), Henry Douglas (2002), Kevin Lockett (2002), Cortez Hankton (2003-05)

- 86 Derek Brown (1995-97), Alvis Whitted (1998-2001), Micah Ross (2001-03), Troy Edwards (2003), Brian Jones (2004-05)
- 87 Cedric Tillman (1995), Keenan McCardell (1996-2001), Jimmy Redmond (2002), George Wrighster (2003-05)
- 88 Craig Keith (1995), Kendricke Bullard (1996), Ty Hallock (1996), Damon Jones (1997-2001), Joe Zelenka (2002-05)
- 89 Curtis Marsh (1995-96), Troy Sadowski (1998), Emanuel Smith (2000), Randal Williams (2001), Ryan Prince (2001), Chris Luzar (2002-03)
- 90 James Williams (1995), Tony Brackens (1996-2003), Derrick Ransom (2004)
- 91 Paul Frase (1995-96), Seth Payne (1997-01), Marco Coleman (2002), Anthony Maddox (2004-05)
- 92 Don Davey (1995-98), James Roberson (1999), Rob Meier (2000-05)
- 93 Ernie Logan (1995-96), Esera Tuaolo (1997), Jose White (1998), Kevin Landolt (1999), Emarlos Leroy (2000), Stalin Colinet (2002), Javor Mills (2002), Bobby McCray (2004-05)
- 94 Kelvin Pritchett (1995-98), Larry Smith (1999-2002), Lionel Barnes (2003-04), Jim Davis (2005)
- 95 Mike Thompson (1995), Jose White (1997), Bryce Paup (1998-99), Paul Spicer (2000-05)
- 96 Bernard Carter (1995), Ashley Sheppard (1995), Clyde Simmons (1996-97), Fernando Smith (1998), Gary Walker (1999-2001), Chris Combs (2002), Matt Leonard (2003), Willie Blade (2004), Eddie Freeman (2004)
- 97 Ray Hall (1995), Juan Hammonds (1996), Renaldo Wynn (1997-2001),

CAREER LEADERS

	RUSHING YARDS						
PLAYER	YEARS	NO	YARDS	AVG	LG	TD	
Fred Taylor	1998-2005	1,831	8,367	4.6	77t	51	
James Stewart	1995-1999	765	2,951	3.9	44t	33	
Mark Brunell	1995-2003	429	2,223	5.2	38	14	
Stacey Mack	1999-2002	372	1,498	4.0	54	19	
Natrone Means	1996-1997	396	1,330	3.4	35	11	
Greg Jones	2004-05	213	737	3.5	27	7	

PASSING YARDS								
PLAYER	YEARS	COMP	ATT	PCT	YARDS	TD	INT	RTG
Mark Brunell	1995-2003	2,184	3,612	60.5	25,698	144	86	85.5
Byron Leftwich	2003-05	681	1,161	58.7	7,883	44	31	80.8
David Garrard	2002-05	168	298	56.4	1,808	8	4	77.7
Steve Beuerlein	1995	71	142	50.5	952	4	7	60.5
Jonathan Quinn	1998-2001	66	125	52.8	748	3	4	65.7
Jamie Martin	1998, 2000	49	78	62.8	662	4	1	101.5
Jay Fiedler	1999	61	94	64.9	656	2	2	83.5



		REC	EPT	IONS					
PLAYER	YEARS	REC		RDS	AV	'G	LG	TD	
Jimmy Smith	1995-2005	862	12	2,287	14	.3	75	67	•
Keenan McCardell	1996-2001	499	6	5,393	12	.8	67t	30	ı
Fred Taylor	1998-2005	238		1,963	_	.2	78t	7	
Kyle Brady	1999-2005	236		2,463	10		42t	13	
Pete Mitchell	1995-98, 2002	191	2	2,089	10		45	11	
James Stewart	1995-1999	119		853		.2	40	5	
Willie Jackson	1995-1997	103		1,281	12		58	10	
Troy Edwards	2003-04	85		1,015	11	.9	84t	4	•
				OIT					
PLAYER	YEARS	NO	YA	RDS	AV		LG	TD	
Aaron Beasley	1996-2001	15		279	18		93t	2	
Donovin Darius	1998-2005	14		189	13		39	0	
Rashean Mathis Chris Hudson	2003-05 1995-1998	12 8		121 61	10	.1	41t 23	1 0	
Jason Craft	1995-1996	o 7		33	-	.o .7	23 21	0	
Dave Thomas	1995-1999	7		77	11		36	0	
Marlon McCree	2001-2003	7		139	19		53	0	
manon moores	2001 2000								
		S	COR	NG					
PLAYER	YEARS		TDR	TDP	TDRt	PAT	FG		OINTS
Mike Hollis	1995-2001	0	0	0	0	239	175	0	764
Jimmy Smith	1995-2005	69	0	67	2	0	0	2	418
Fred Taylor	1998-2005	58	51	7	0	0	0	2	352
James Stewart Josh Scobee	1995-1999	38	33 0	5 0	0 0	0 59	0 47	0 0	228 200
Keenan McCardell	2004-05 1996-2001	0 30	0	30	0	59 0	47	5	190
Stacey Mack	1999-2002	20	19	1	0	0	0	0	120
Mark Brunell	1995-2002	14	14	0	0	0	0	3	90
Seth Marler	2003	0	0	0	Ö	30	20	0	90
Kyle Brady	1999-2005	13	Ö	13	Ö	0	0	2	82
	PUN ⁻	T RE	ΓURN	N AVE	RAGE				
PLAYER	YEARS	NO	YA	RDS	AV	'G	LG	TD	
Bobby Shaw	2002	25		310	12	.4	69t	1	
David Allen	2003-04	42		468	11	.1	52	0	ı
Chris Hudson	1995-1997	32		348	10	.9	60	0	1
Reggie Barlow	1997-2000	146		1,581	10	-	85t	2	
Desmond Howard	1995	24		246	10	.3	40	0	1
	KICKO	FF R	ETUI	RN A	VERAG	ìΕ			
PLAYER	YEARS	NO	YA	RDS	AV		LG	TD	
Derrick Wimbush	2005	39		955	24	.5	91t	1	

Desiriona Howard	1000	27	240	10.5	70	U			
KICKOFF RETURN AVERAGE									
PLAYER	YEARS	NO	YARDS	AVG	LG	TD			
Derrick Wimbush	2005	39	955	24.5	91t	1			
Shyrone Stith	2000	33	785	23.8	47	0			
Mike Logan	1997-2000	29	675	23.4	53	0			
Reggie Barlow	1997-2000	70	1,634	23.3	92t	1			
Jimmy Smith	1995-2001	26	589	22.7	89t	1			
Elvis Joseph	2001-2002	44	990	22.5	95t	1			

	SACKS		TACKLES				
PLAYER	YEARS	SACKS	PLAYER	YEARS	NO		
Tony Brackens	1996-2003	55.0	Donovin Darius	1998-2005	798		
Joel Smeenge	1995-2000	34.0	Kevin Hardy	1996-2001	789		
Kevin Hardy	1996-2001	28.5	Mike Peterson	2003-2005	535		
Gary Walker	1999-2001	22.5	Akin Ayodele	2002-2005	489		
John Henderson	2002-2005	18.5	Bryan Schwartz	1995-1997	487		
Marcus Stroud	2001-2005	16.5	Tony Brackens	1996-2003	469		
Clyde Simmons	1996-1997	16.0	Marcus Stroud	2001-2005	388		
Paul Spicer	2000-2005	14.5	John Henderson	2002-2005	337		
Renaldo Wynn	1997-2001	13.5	T.J. Slaughter	2000-2003	331		



YEARLY LEADERS

		R	JSHING					
YEAR	PLAYER	NO	YARDS		VG	LG	TD	
1995 1996	James Stewart James Stewart	137 190	525 723		3.8 3.8	22 34	2 8	
1996	Natrone Means	190 244	723 823		3.8 3.4	34 20	9	
1998	Fred Taylor	264	1,223		4.6	77t	14	
1999	James Štewart	249	931		3.7	44t	13	
2000 2001	Fred Taylor Stacey Mack	292 213	1,399 877		4.8 4.1	71 54	12 9	
2002	Fred Taylor	287	1,314		4.6	63t	8	
2003	Fred Taylor	345	1,572		4.6	62	6	
2004	Fred Taylor	260	1,224		4.7	46	2	
2005	Fred Taylor	194	787 ASSING		4.1	71t	3	
YEAR	PLAYER	ATT	CMP	PCT	YARDS	TD	INT	RTG
1995	Mark Brunell	346	201	58.1	2,168	15		82.6
1996	Mark Brunell	557	353	63.4	4,367	19	20	84.0
1997	Mark Brunell	435	264	60.7	3,281	18		91.2
1998 1999	Mark Brunell Mark Brunell	354 441	208 259	58.8 58.7	2,601 3,060	20 14		89.9 82.0
2000	Mark Brunell	512	259 311	60.7	3,640	20		84.0
2001	Mark Brunell	473	289	61.1	3,309	19	13	84.1
2002	Mark Brunell	416	245	58.9	2,788	17		85.7
2003 2004	Byron Leftwich Byron Leftwich	418 441	239 267	57.2 60.5	2,819 2,941	14 15		73.0 82.2
2005	Byron Leftwich	302	175	57.9	2,123	15		89.3
		RECEI	VING YA	RDS				
YEAR	PLAYER	YARDS	REC		VG	LG	TD	
1995 1996	Willie Jackson	589 1,244	53 83		1.1 5.0	45 62	5 7	
1990	Jimmy Smith Jimmy Smith	1,324	82		6.1	75	4	
1998	Jimmy Smith	1,182	78		5.2	72t	8	
1999	Jimmy Smith	1,636	116		4.1	62	6	
2000 2001	Jimmy Smith Jimmy Smith	1,213 1,373	91 112		3.3 2.3	65t 35t	8 8	
2002	Jimmy Smith	1,027	80		2.8	47	7	
2003	Jimmy Smith	805	54		4.9	67	4	
2004 2005	Jimmy Smith Jimmy Smith	1,172 1,023	74 70		5.8 4.6	65 45t	6 6	
2000	Onliny Child		CORING	•	1.0	101		
YEAR	PLAYER	TD		'DP	PAT	FG	2PAT PO	INTS
1995	Mike Hollis	0	0	0	27	20	0	87
1996 1997	Mike Hollis Mike Hollis	0 0	0 0	0 0	27 41	30 31	0	117 134
1998	Mike Hollis	0	0	Ö	45	21	0	108
1999	Mike Hollis	0	0	0	37	31	0	130
2000	Mike Hollis	0	0	0	33	24	0	105
2001 2002	Mike Hollis Stacey Mack	0 9	0 9	0	29 0	18 0	0	83 54
2002	Seth Marler	0	0	ő	30	20	ő	90
2004	Josh Scobee	0	0	0	21	24	0	93
2005	Josh Scobee	0	0	0	38	23	0	107
VEAD	DI AVED		RETUR		VC	1.0		
YEAR 1995	PLAYER Desmond Howard	NO 24	YARDS 246		VG 0.3	LG 40	TD 0	
1996	Chris Hudson	32	348		0.9	60	ő	
1997	Reggie Barlow	36	412	1	1.4	52	0	
1998 1999	Reggie Barlow Reggie Barlow	43 38	555 414		2.9 0.9	85t 74t	1 1	
2000	Reggie Barlow Reggie Barlow	29	200		0.9 6.9	74t 21	0	
2001	Damon Gibson	38	333		8.8	24	0	
2002	Bobby Shaw	25	310	1	2.4	69t	1	
	A CONTRACTOR							



2003 2004 2005	David Allen Jermaine Lewis Alvin Pearman		27 23 49	324 227 410	12.0 9.9 8.4		52 50 24	0 0 0	
		K	ICKOF	RETUR	NS				
YEAR 1995 1996 1997 1998 1999 2000 2001 2002 2003 2004 2005	PLAYER Jimmy Smith Randy Jordan Willie Jackson Reggie Barlow Reggie Barlow Shyrone Stith Damon Gibson Elvis Joseph David Allen Jermaine Lewis Derrick Wimbush		NO) 24 26 32 30 19 33 26 27 41 21 39	540 553 653 747 396 785 511 562 831 386 955	AVG 22.5 21.3 20.4 24.9 20.8 23.8 19.7 20.8 20.3 18.4 24.5	8773399 54433	9t 33 88 91 96 97 95 96 96	TD 1 0 0 0 0 0 0 0 0	
2000	Bernek Willibash			CEPTION		<u> </u>		'	
YEAR	PLAYER			ARDS	AVG	1	G	TD	
1995 1996	Harry Colon Chris Hudson Kevin Hardy Dave Thomas Travis Davis		3 2 2 2 2	46 25 19 7 0	15.3 12.5 9.5 3.5 0.0	4	11 21 3 8 0	0 0 0 0	
1997 1998	Deon Figures Aaron Beasley Chris Hudson		5 3 3	48 35 10	9.6 11.7 3.3	3	32 34 8	0 0 0	
1999 2000	Aaron Beasley Rayna Stewart Donovin Darius Mike Logan		6 2 2 2	200 37 26 14	33.3 18.5 13.0 7.0	2	3t 24 21 4	2 0 0 0	
2001	Hardy Nickerson Aaron Beasley		3 3	4 0	1.3 0.0		2	0	
2002 2003 2004	Marlon McCree Mike Peterson Donovin Darius Rashean Mathis		6 3 5 5	129 8 80 42	21.5 2.7 16.0 8.4	3	53 7 87 21	0 0 0 0	
2005	Rashean Mathis		5	79	15.8	4	1t	1	
				NTING					
YEAR 1995 1996 1997 1998 1999 2000 2001 2002 2003 2004 2005	Bryan Barker Bryan Barker Bryan Barker Bryan Barker Bryan Barker Bryan Barker Chris Hanson Chris Hanson Mark Royals Chris Hanson Chris Hanson	82 69 66 85 78 76 82 81 45 84 82	3,591 3,016 2,964 3,260 3,194 3,577 3,583 1,852 3,592 3,517	43.8 43.7 44.9 45.0 41.8 42.0 43.6 44.2 41.2 42.8 42.9	38.6 35.6 38.8 38.5 36.9 34.4 37.1 37.6 34.8 35.5 36.9	5 8 8 11 6 5 12 10 5 9	19 16 27 28 32 29 24 27 9 28 33	63 62 64 65 83 65 59 64 51 69 74	0 0 0 0 0 0 0 0 0 0
WEAR.	SACKS		0.1.01/0	<u> </u>		TACK	LES		
YEAR 1995 1996 1997 1998 1999 2000 2001 2002 2003 2004	PLAYER Joel Smeenge Clyde Simmons Clyde Simmons Joel Smeenge Tony Brackens Tony Brackens Tony Brackens Marcus Stroud, John Tony Brackens Greg Favors John Henderson Reggie Hayward	Hend	SACKS 4.0 7.5 8.5 7.5 12.0 7.5 11.0 erson 6.5 6.0 5.5 8.5	1998 1999 2000 2001 2002 2003 2004	Br Ec Br Ke Ke Ha Wa Mi	AYER yan Sch ldie Rok yan Sch evin Har evin Har ardy Nic ali Raine ke Pete ke Pete	oinson nwartz dy dy dy kerson er rson rson	TACH	161 165 165 186 153 149 230 188 167 178
2000	i loggio i laywaiu		0.5	2000	IVII	NO I CIE	13011	4	130



1995 STATISTICS (4-12)

Land	Caach	Tom	Coughlir

DATE	OPPONENT	SCORE	W/	L ATT
Sept. 3	HOUSTON	3-10	L	72,363
Sep. 10	at Cincinnati	17-24	L	48,318
Sep. 17	at N.Y. Jets	10-27	L	49,970
Sep. 24	GREEN BAY	14-24	L	66,744
Oct. 1	at Houston	17-16	W	36,346
Oct. 8	PITTSBURGH	20-16	W	72,042
Oct. 15	CHICAGO	27-30	L	72,020
Oct. 22	at Cleveland	23-15	W	64,405
Oct. 29	at Pittsburgh	7-24	L	54,516
Nov. 5	Open date			
Nov. 12	SEATTLE	30-47	L	71,290
Nov. 19	at Tampa Bay	16-17	L	71,629
Nov. 26	CINCINNATI	13-17	L	68,249
Dec. 3	at Denver	23-31	L	72,231
Dec. 10	INDIANAPOLIS	31-41	L	66,099
Dec. 17	at Detroit	0-44	L	70,204
Dec. 24	CLEVELAND	24-21	W	66,007

	JAX	OPP
TOTAL FIRST DOWNS	283	320
Rushing	100	121
Passing	154	177
Penalty	29	22
3rd Down: Made/Att.	74/205	107/222
3rd Down Pct.	36.1	48.2
4th Down: Made/Att.	6/15	10/16
4th Down Pct.	40.0	62.5
POSSESSION AVG.	28:37	31:23
TOTAL NET YARDS	4495	5515
Average Per Game	280.9	344.7
Total Plays	962	1030
Average Per Play	4.7	5.4
NET YARDS RUSHING	1705	2003
Average Per Game	106.6	125.2
Total Rushes	410	504
NET YARDS PASSING	2790	3512
Average Per Game	174.4	219.5
Sacked/Yards Lost	57/354	17/72
Gross Yards	3144	3584
Att./Comp.	495/275	509/304
Completion Pct.	55.6	59.7
Had Intercepted	15	13
PUNTS/AVERAGE	82/43.8	61/42.0
NET PUNTING AVG.	38.6	36.1
PENALTIES/YARDS	121/970	102/958
FUMBLES/BALL LOST	23/13	22/11
TOUCHDOWNS	31	46
Rushing	9	17
Passing	19	28
Returns	3	1

BY PERIODS 1 2 3 4 OT PTS Jaguars 64 67 28 116 0 275 Opponents 75 138 91 100 0 404

Opponents		15	13	0	91 1	00 (, -	104
SCORING T	D	RU	PAI	RT	PAT	FG	s	TP
Hollis	0	0	0	0	27/28	20/27	0	87
Jackson	5	0	5	0			0	32
Smith	5	0	3	2			0	30
Brunell	4	4	0	0			0	24
Givins	3	0	3	0			0	18
Stewart	3	2	1	0			0	18
Tillman	3	0	3	0			0	18
Dunbar	2	2	0	0			0	12
Mitchell	2	0	2	0			0	12
Christopherson	۱1	1	0	0			0	6
Howard	1	0	1	0			0	6
Jordan	1	0	1	0			0	6
Washington	1	0	0	1			0	6
						20/27		
Opponents ⁴	46	17	28	1	45/45	27/31	1	404

2-point conversions: W. Jackson, Jaguars 1-3. Opponents 0-1

RUSHING	NO	YDS	AVG	LG	TD
Stewart	137	525	3.8	22	2
Brunell	67	480	7.2	27t	4
Dunbar	110	361	3.3	26	2
Maston	41	186	4.5	21	0
Jordan	21	62	3.0	10	0
Beuerlein	5	32	6.4	13	0
Cobb	9	18	2.0	5	0
Johnson	3	17	5.7	7	0
Christopherson	16	16	1.0	10	1
Howard	1	8	8.0	8	0
Jaguars	410	1705	4.2	27t	9
Opponents	504	2003	4.0	86t	17

RECEIVING	NO	YDS	AVG	LG	TD
Jackson	53	589	11.1	45	5
Mitchell	41	527	12.9	35	2
Tillman	30	368	12.3	28	3
Givins	29	280	9.7	18	3
Howard	26	276	10.6	24	1
J. Smith	22	288	13.1	33	3
Stewart	21	190	9.0	38	- 1
Maston	18	131	7.3	19	0
Griffith	16	243	15.2	39	0
Marsh	7	127	18.1	34	0
Jordan	5	89	17.8	71t	1
Keith	3	20	6.7	9	0
Dunbar	2	11	5.5	8	0
Laro	- 1	6	6.0	6	0
Christopherson	1	-1	-1.0	-1	0
Jaguars	275	3144	11.4	71t	19
Opponents	304	3584	11.8	68t	28
INTERCEPTIONS	NO.	YDS	AVG	LG	TD

INTERCEPTIONS	NO	YDS	AVG	LG	TD
Colon	3	46	15.3	41	0
Williams	2	19	9.5	16	0
Goganious	2	11	5.5	6	0
Washington	- 1	48	48.0	48t	1
Carrington	- 1	17	17.0	17	0
Smeenge	- 1	12	12.0	12	0
Grow	- 1	2	2.0	2	0
Clark	- 1	0	0.0	0	0
Dumas	- 1	0	0.0	0	0
Jaguars	13	155	11.9	48t	1
Opponents	15	178	11.9	45	0

PUNTING	NO	YDS	AVG	NET	rb in	ILG	В
Barker	82	3591	43.8	38.6	5 19	63	0
Jaguars	82	3591	43.8	38.6	5 19	63	0
Орр.	61	2564	42.0	36.1	6 30	58	1

PUNT RET.	NO	FCYE	SAV	GLG	TD
Howard	24	8 24	16 10.	3 40	0
Givins	2	0	-7 -3	.5 -1	0
Tillman	2	0	6 3	.0 9	0
Jackson	1	0	-2 -2	.0 -2	0
Jaguars	29	8 24	13 8.	4 40	0
Opponents	45	11 32	23 7.	2 25	0
KICKOFF RET.	NO	YDS	AVG	LG	TD
J. Smith	24	540	22.5	89t	1
Jackson	19	404	21.3	47	0
Marsh	15	323	21.5	39	0

Opponents	54	1278	23.7	95t
Jaguars	74	1532	20.7	94t
Maston	1	5	5.0	5
Griffith	1	9	9.0	9
Jordan	2	41	20.5	21
Dunbar	2	32	16.0	21
Howard	10	178	17.8	24

PASSING ATT CMP PCT YARDS YDS/ATT TD INT LG SK/YDS RATING Brunell 58.1 45 39/238 201 2168 6.27 15 82.6 71t Beuerlein 50.0 952 6.70 17/103 60.5 Johnson 42.9 24 3.43 0 19 1/13 12.5 3 495 15 71t 57/354 Opponents 509 7.04 13 68t 17/72 88.9

Standings: Fifth in AFC Central

FIELD GOALS	S1-19:	20-293	0 - 394	0-49	50+
Hollis	0/0	7/9	7/8	4/7	2/3
Jaguars	0/0	7/9	7/8	4/7	2/3
Opponents	2/2	10/10	9/9	5/8	1/2

Hollis: (36N, 26G), (29G), (34G), (), (22G), (53G, 32G), (47N, 49G, 40G, 54N), (31G), (), (26G, 50G, 29G), (22G), (41N, 47B, 36G, 39G), (47G), (27B, 37G), (27N), (42G, 21G, 34G)

(42G, 21G, 34G) Opponents: (19G), (42G, 48N), (21G, 48G), (47N, 49G), (29G, 53G, 32G, 52N), (41G, 19G, 22G), (25G, 21G, 20G), (36G, 29G, 21G), (36G), (25G), (33G), (31G), (38G), (22G, 44G), (38G, 39G, 33G), (40N)

SACKS

Smeenge 4.0, Davey 3.0, Lageman 3.0, Logan 3.0, Mayfield 1.5, Pritchett 1.5, Frase 1.0, Jaguars 17. Opponents 57.

TACKLES (Solo, Assists, Total)

Schwartz (88-73-161), Goganious (59-73-132), Pritchett (50-51-101), Colon (58-22-80), J. Williams (49-30-79), Davey (39-36-75), Smeenge (40-33-73), V. Clark (59-10-69), Washington (57-8-65), Lageman (35-20-55), Dumas (36-18-54), M. Williams (26-23-49), T. Davis (30-11-41), Thomas (23-7-39), Mayfield (18-634), McManus (15-16-31), Frase (16-13-29), Carrington (14-4-18), Logan (10-6-16), Grow (4-5-9), Stephens (3-6-9), Carter (3-5-9), Sheppard (6-1-7), Hall (5-1-6), Green (4-2-6), R. Clark (1-4-5), Miller (0-2-2), Thompson (0-2-2)

USUAL STARTING LINEUP

OFFENSE

· · ·	-1402
WR	Ernest Givins (9)
	Jimmy Smith (4)
LT	Tony Boselli (12)
LG	Shawn Bouwens (9)
	Jeff Novak (7)
С	Dave Widell (16)
RG	Tom Myslinski (9)
	Ben Coleman (5)
RT	Brian DeMarco (16)
TE	Rich Griffith (15)
	Pete Mitchell (5)

WR Willie Jackson (10)
Desmond Howard (6)
QB Mark Brunell (10)
Steve Beuerlein (6)

RB James Stewart (8)
Vaughn Dunbar (6)
FB Le'Shai Maston (10)

DEFENSE

0

0

0

LE Joel Smeenge (11) LT Kelvin Pritchett (16) RT Don Davey (12) RE Jeff Lageman (11)

Paul Frase (5)
SLB Keith Goganious (10)
James Williams (6)
MLB Bryan Schwartz (9)

MLB Bryan Schwartz (9) Keith Goganious (5) WLB Mark Williams (10)

Joel Smeenge (4) LCB Vinnie Clark (16) RCB Mickey Washington (16)

LS Harry Colon (11) Travis Davis (5)

RS Mike Dumas (8) Harry Colon (5)

1996 STATISTICS (9-7)

Head Coach: Tom C	Cough	lin	
DATE OPPONENT S	CORE	W/	L ATT
Sep. 1 PITTSBURGH	24-9	W	70,210
Sep. 8 HOUSTON	27-34	L	66,468
Sep. 15 at Oakland	3-17	L	46,291
Sep. 22 at New England (OT	25-28	L	59,446
Sep. 29 CAROLINA	24-14	W	71,537
Oct. 6 at New Orleans	13-17	L	34,231
Oct. 13 N.Y. JETS	21-17	W	65,699
Oct. 20 at St. Louis	14-17	L	60,066
Oct. 27 at Cincinnati	21-28	L	45,890
Nov. 3 Open date			
Nov. 10 BALTIMORE	30-27	W	64,628
Nov. 17 at Pittsburgh	3-28	L	58,879
Nov. 24 at Baltimore (OT)	28-25	W	57,384
Dec. 1 CINCINNATI	30-27	W	57,408
Dec. 8 at Houston	23-17	W	20,196
Dec. 15 SEATTLE	20-13	W	66,134
Dec. 22 ATLANTA	19-17	W	71,449
Dec. 28 at Buffalo	30-27	W	70,213
Jan. 4 at Denver	30-27	W	75,678
Jan. 12 at New England	d 6-20	L	60,190
	JA)		OPP
TOTAL FIRST DOWNS	325		316
Rushing	90		110
Passing	208	-	181
Penalty	27	7	25

				JAX		OPP
TOTAL FIRST	DOV	VNS		325		316
Rushing				90		110
Passing				208		181
Penalty				27		25
3rd Down: N		/Att.		208	9	3/211
3rd Down Po			4	1.8		44.1
4th Down: N		/Att.		5/8		3/8
4th Down Po				2.5		37.5
POSSESSION			31	:18		28:42
TOTAL NET Y			5	760		5095
Average Per	Gar	ne	36	0.0		318.4
Total Plays			1	038		993
Average Per				5.5		5.1
NET YARDS F				650		1781
Average Per		ne		3.1		111.3
Total Rushes				431		447
NET YARDS P				110		3314
Average Per				6.9		207.1
Sacked/Yard		st		257	3	7/237
Gross Yards				367		3551
Att./Comp.			557/		50	9/291
Completion			6	3.4		57.2
Had Intercep				20		13
PUNTS/AVER			69/4			1/42.0
NET PUNTING			69/3			1/34.5
PENALTIES/Y/			27/1			7/800
FUMBLES/BAI		DST	29	9/10		26/14
TOUCHDOWN	IS			33		37
Rushing				13		9
Passing				19		24
Returns				1		4
BY PERIODS	1	2	3	4	ОТ	PTS
Jaguars	68	80	80	94	3	325

SCORING	TD	RU	PA	RT	PAT	FG	s	TP
Hollis	0	0	0	02	27/273	0/36	01	117
Stewart	10	8	2	0			0	60
Smith	7	0	7	0			0	42
Brunell	3	3	0	0			0	22
McCardell	3	0	3	0			0	22
Jackson	3	0	3	0			0	20
Means	3	2	- 1	0			0	18
Rison	2	0	2	0			0	12
Mitchell	1	0	- 1	0			0	6
Washingto	n 1	0	0	- 1			0	6
Jaguars	33	13	19	12	7/273	0/36	03	325
Opponent	s37	9	24	43	3/352	6/34	03	335

70 117 65 80

Opponents

2-point conversions: Brunell 2 McCardell 2, Jackson 1, Jaguars 5-6. Opponents 1-2

PASSING	ATT	CMP	PCT	YARDS	YDS/ATT	TD	INT	LGSK/YDS	RATING
Brunell	557	353	63.4	4367	7.84	19	20	62 50/257	84.0
Jaguars	557	353	63.4	4367	7.84	19	20	62 50/257	84.0
Opponent	s 509	291	57.2	3551	6.98	24	13	63t 37/237	83.9

Postseason: 2-1											
RUSHING	NO	YDS	AVG	LG	TD						
Stewart	190	723	3.8	34	8						
Means	152	507	3.3	35	2						
Brunell	80	396	5.0	33	3						
Maston	8	22	2.8	7	0						
Jackson	1	2	2.0	2	0						
Jaguars	431	1650	3.8	35	13						
Opponents	447	1781	4.0	76	9						
DECEMBRO	NO	VDC	41/0		TD						

Jackson	- 1	- 2	2.0	2	0
Jaguars	431	1650	3.8	35	13
Opponents	447	1781	4.0	76	9
RECEIVING	NO	YDS	AVG	LG	TD
McCardell	85	1129	13.3	52	3
Smith	83	1244	15.0	62	7
Mitchell	52	575	11.1	30	1
Rison	34	458	13.5	61t	2
Jackson	33	486	14.7	58	3
Stewart	30	177	5.9	21t	2
Brown	17	141	8.3	16	0
Means	7	45	6.4	11t	1
Maston	6	54	9.0	17	0
Griffith	5	53	10.6	18	0
Hallock	1	5	5.0	5	0
Jaguars	353	4367	12.4	62	19
Opponents	291	3551	12.2	63t	24

INTERCEPTIONS	NO	YDS	AVG	LG	TD
Hudson	2	25	12.5	21	0
Hardy	2	19	9.5	13	0
Thomas	2	7	3.5	8	0
Davis	2	0	0.0	0	0
Brackens	1	27	27.0	27	0
Hall	1	20	20.0	20	0
Clark	1	15	15.0	15	0
Washington	1	1	1.0	1	0
Beasley	1	0	0.0	0	0
Jaguars	13	114	8.8	27	0
Opponents	20	370	18.5	92t	3

PUNTING	NO	YDS	AVG	NET	TB	INLG	В
Barker	69	3016	43.7	35.6	8	16 62	0
Jaguars	69	3016	43.7	35.6	8	16 62	0
Opp.	71	2979	42.0	34.5	9	19 70	0

NO FCYDSAVG LG TD

12 348 10.9 60

49 24 5

71 1674 23.6 62

PUNT RET.

Hudson

Maston

Jaquars

Opponents

McCardell	- 1	- 1	2 2	.02	0
Thomas	- 1	0	1 1	.0 1	0
Jaguars	34	13 3	51 10	.3 60	0
Opponents	44	7 4	00 9	.1 40	0
KICKOFF RET.	NO	YDS	AVG	LG	TD
Jordan	26	553	21.3	73	0
Brooks	17	412	24.2	36	0
Bullard	7	157	22.4	36	0
Jackson	7	149	21.3	27	0
Bell	6	119	19.8	28	0
Griffith	2	24	12.0	16	0

67 1463 21.8 Standings: Second in AFC Central

FIELD GOALS	S1-19	20-293	30-394	10-49	50+
Hollis	2/2	9/9	12/14	5/8	2/3
Jaguars	2/2	9/91	12/14	5/8	2/3
Opponents	0/0	16/16	5/7	5/10	0/1

Hollis: (52G), (38G, 37G, 31N), (33G), (42N, 27G), (53G), (48N, 36G, 19G), (35G,40G), (), (), (23G, 33G, 24G), (40G), (29G, 41N, 34G), (25G, 46G, 40G, 39G, 39G, 20G), (51N, 34G, 38G, 31G), (36G, 19G, 39G), (23G, 26G, 22G, 42G).

Opponents: (48G, 29G, 23G), (32G, 29G), (32G), (23G, 30G, 29G, 44N, 41G, 40G), (45N), (27G), (20G, 36N), (25G), (), (21G, 21G), (51N), (21G, 29G, 41G, 33G, 49N), (42B, 22G, 34G), (44N, 27G), (27G, 24G), (46G, 30N)

SACKS

Simmons 7.5, Brackens 7.0, Hardy 5.5, Smeenge 5.0, Lageman 4.5, Pritchett 2.0, Beasley 1.0, Jurkovic 1.0, Robinson 1.0, Davey 0.5, T. Davis 0.5, Hudson 0.5, Jaguars 37. Opponents 50.

TACKLES (Solo, Assists, Total)
Robinson (67-98-165), Hardy (65-65-130), McManus (57-62-119), Washington (65-9-74), Jurkovic (39-33-72), Simmons (25-41-66), Brackens (43-22-65), T. Davis (40-25-65), Hudson (50-14-64), Lageman (46-16-64), Hall (42-18-60), Davey (26-34-60), Smeenge (20-23-43), Schwartz (20-22-42), Pritchett (17-22-39), Thomas (33-3-36), Massey (30-4-34), Beasley (25-6-31), Clark (15-1-16), Boyer (3-4-7), Frase (1-6-7), Logan (4-0-4), Brooks (4-0-4), Bell (2-1-3), A. Davis (0-2-2)

USUAL STARTING LINEUP

OFFENSE

Andre Rison (9) WR Jimmy Smith (7) Tony Boselli (16) I G Ben Coleman (16) Dave Widell (14) С RG Brian DeMarco (9) Rich Tylski (7) RT Leon Searcy (16) ΤE Derek Brown (14) Pete Mitchell (7) WR Keenan McCardell (15) QB Mark Brunell (16) James Stewart (11) Natrone Means (4)

DEFENSE 1 F

FB

0

Joel Smeenge (10) Jeff Lageman (6) Don Davey (11) IT RT John Jurkovic (14) Clyde Simmons (13) RE SLB Kevin Hardy (15) MLB Tom McManus (11) WLB Eddie Robinson (15) Aaron Beasley (5) Dave Thomas (5) Vinnie Clark (4) RCB Mickey Washington (16) LS Dana Hall (9) Travis Davis (7) RS Chris Hudson (16)

Le'Shai Maston (8)



335



1997 STATISTICS (11-5)

Head C	Head Coach: Tom Coughlin								
DATE	OPPONENT	SCORE	W	L ATT					
Aug. 31	at Baltimore	28-27	W	61,018					
Sep. 7	NY. GIANTS	40-13	W	70,581					
Sept. 14	Open date								
Sep. 22	PITTSBURGH	30-21	W	73,016					
Sep. 28	at Washington	12-24	L	74,421					
Oct. 5	CINCINNATI	21-13	W	67,128					
Oct. 12	PHILADELPH	IA38-21	W	69,150					
Oct. 19	at Dallas	22-26	L	64,464					
Oct. 26	at Pittsburgh (OT	Γ) 17-23	L	57,011					
Nov. 2	at Tennessee	30-24	W	27,208					
Nov. 9	KANSAS CITY	24-10	W	70,444					
Nov. 16	TENNESSEE	17- 9	W	70,070					
Nov. 23	at Cincinnati	26-31	L	55,158					
Nov. 30	BALTIMORE	29-27	W	63,712					
Dec. 7	NEW ENGLAN	ID20-26	L	73,446					
Dec. 14	at Buffalo	20-14	W	41,231					
Dec. 21	at Oakland			40,032					
Dec. 27	at Denver	17-42	L	74,481					

	JAX	OPP
TOTAL FIRST DOWNS	308	318
Rushing	103	107
Passing	187	190
Penalty	18	21
3rd Down: Made/Att.	82/209	102/226
3rd Down Pct.	39.2	45.1
4th Down: Made/Att.	5/12	12/23
4th Down Pct.	41.7	52.2
POSSESSION AVG.	29:40	30:20
TOTAL NET YARDS	5424	5238
Average Per Game	339.0	327.4
Total Plays	998	1035
Average Per Play	5.4	5.1
NET YARDS RUSHING	1720	1734
Average Per Game	107.5	108.4
Total Rushes	454	455
NET YARDS PASSING	3704	3504
Average Per Game	231.5	219.0
Sacked/Yards Lost	40/218	48/331
Gross Yards	3922	3835
Att./Comp.	504/313	532/320
Completion Pct.	62.1	60.2
Had Intercepted	9	14
PUNTS/AVERAGE	66/44.9	73/41.9
NET PUNTING AVG.	66/38.8	73/34.4
PENALTIES/YARDS	110/914	90/800
FUMBLES/BALL LOST	17/11	26/15
TOUCHDOWNS	43	39
Rushing	20	12
Passing	20	24
Returns	3	3

DITIENTO		_		_		_	<u> </u>		
Jaguars			11			100			94
Opponents	8	65	9	1	58	98	6	3	18
SCORING	TD	RU	PA	RT	PA	T	FG	s	TP
Hollis	0	0	0	0	41/4	131	/36	0.	134
Means	9	9	0	0				0	54
Stewart	9	8	- 1	0				0	54
McCardell	5	0	5	0				0	30
Mitchell	4	0	4	0				0	24
Smith	4	0	4	0				0	24
Jackson	2	0	2	0				0	14
Brunell	2	2	0	0				0	12
Hudson	2	0	0	2				0	12
Jones	2	0	2	0				0	12
Barlow	1	0	0	1				0	6
Brown	1	0	1	0				0	6
Hallock	1	0	1	0				0	6
Johnson	1	1	0	0				0	6
Jaguars	43	20	20	3	41/4	131	/36	0	394
A	~~		~ .	_	~ 4 10	~	10-	~	

BY PERIODS 1

Opponents39 12 24 331/3217/25 0318 2-point conversions: Jackson 1, Jaguars 1-2, Opponents 1-6

PASSING	ATT	CMP	PCT	YARDS	YDS/ATT	TD	INT	LG	SK/YDS	RATING
Brunell	435	264	60.7	3281	7.54	18	7	75	33/189	91.2
Matthews	40	26	65.0	275	6.88	0	0	43	1/0	84.9
Johnson	28	22	78.6	344	12.29	2	2	40	6/29	111.9
Barker	1	1	100.0	22	22.0	0	0	22	0/0	118.8
Jaguars	504	313	62.1	3922	7.78	20	9	75	40/218	92.0
Onnonento	E20	220	60.0	2025	7.01	24	44	64+	40/224	06.2

4 OT PTS

Postseason: 0-1

	i ootocasoni o i										
RUSHING	NO	YDS	AVG	LG	TD						
Means	244	823	3.4	20	9						
Stewart	136	555	4.1	33	8						
Brunell	48	257	5.4	15	2						
Johnson	10	34	3.4	25t	- 1						
Hallock	4	21	5.3	11	0						
Jackson	3	14	4.7	13	0						
Matthews	1	10	10.0	10	0						
Shelton	6	4	0.7	2	0						
Jordan	1	2	2.0	2	0						
Barker	1	0	0.0	0	0						
Jaguars	454	1720	3.8	33	20						
Opponents	455	1734	3.8	30	12						
RECEIVING	NO	YDS	AVG	LG	TD						
McCardell	85	1164	13.7	60	- 5						

RECEIVING	NO	YDS	AVG	LG	TD
McCardell	85	1164	13.7	60	5
Smith	82	1324	16.1	75	4
Stewart	41	336	8.2	40	1
Mitchell	35	380	10.9	33	4
Hallock	18	131	7.3	23	1
Jackson	17	206	12.1	45	2
Means	15	104	6.9	21	0
Brown	8	84	10.5	21	- 1
Jones	5	87	17.4	26t	2
Barlow	5	74	14.8	29	C
Hall	- 1	22	22.0	22	C
Moore	1	10	10.0	10	0
lanuare	313	3022	125	75	20

Opponents

NTERCEPTIONS	NO	YDS	AVG	LG	TD
Figures	5	48	9.6	32	0
Hudson	3	26	8.7	23	0
Thomas	2	34	17.0	23	0
Davis	1	23	23.0	23	0
Kopp	1	9	9.0	9	0
Beasley	1	5	5.0	5	0
Robinson	1	0	0.0	0	0
Jaguars	14	145	10.4	32	0
Opponents	9	184	20.4	47t	2

320 3835 12.0 64t 24

PUNTINGNO YDS AVG NETTB INLG B Barker 66 2964 44.9 38.8 8 27 64 0 65 2964 44.9 38.8 8 27 64 0 **Jaguars** 73 3060 41.9 34.4 7 20 72 1 Opp.

PUNT RET.	NO	FCYE	SAVG	LG	TD
Barlow	36	16 4	12 11.4	- 52	0
Jaguars	36	16 4	1211.4	52	0
Opponents	29	7 2	41 8.3	25	0
KICKOFF RET.	NO	YDS	AVG	LG	TD
Jackson	32	653	20.4	38	0

Barlow 10 267 26.7 Logan 10 236 23.6 39 Mitchell 17 8.5 12 Davis 9 9.0 9 0 0 Hallock 6 6.0 6 Moore 36 36.0 36 0 Parker 9 9.0 9 58 1233 21.3 92t **Jaguars** Opponents 77 1730 22.5

Standings: Second in AFC Central

FIELD GOALS	S1-19	20-293	0-394	0-49	50+
Hollis	2/2	12/14	8/9	7/9	2/2
Jaguars	2/2	12/14	8/9	7/9	2/2
Opponents	1/1	3/3	9/12	4/8	0/1

Hollis: (43N), (29G, 52G, 35N, 42G), (29N, 20G, 45G, 38N, 27G), (30G, 42G, 25G, 47G), (27N), (38G), (), (20G), (30G,30G, 37G), (52G), (23G), (21G, 35G, 29G, 25G), (41G, 42G, 31G, 29G, 330, 29G, 29G, (41G, 42G, 31G, 29G, 22G), (44N), (19G, 47G), (19G, 23G)

Opponents: (33G, 25G), (), (40B), (33N, 41G), (), (43N), (37G, 21G, 63N), (19G), (33N, 36G, 41N), (45G), (41N, 35G), (20G), (), (44G, 41G, 33G, 39G, 32N),

SACKS

(38G, 31G), (33G)

Simmons 8.5, Brackens 7.0, Smeenge 6.5, Lageman 5.0, Davey 3.0, Pritchett 3.0, Hardy 2.5, Wynn 2.5, Davis 2.0, Robinson 2.0, Boyer 1.5, Hamilton 1.0, Kopp 1.0, Tuaolo 1.0, Schwartz 0.5, Jaguars 48, Opponents 40.

TACKLES (Solo, Assists, Total)
Schwartz (69-96-165), Robinson (70-91-161), T. Davis (88-28-116), Thomas (75-13-88), Hudson (61-19-80), Hardy (34-39-73), Simmons (31-40-71), Figures (60-3-63), Brackens (36-26-62), Wynn (25-35-60), Lageman (26-30-56), Smeenge (25-30-55), Davey (16-38-54), Pritchett (20-24-44), Boyer (27-16-43), Payne (13-19-32), Beasley (26-5-31), Tuaolo (12-14-26), Kopp (7-7-14), Hall (11-3-14), Devine (7-1-0), Jurkovic (4-2-0), White (3-3-6), Logan (5-0-5), Hamilton (2-1-3), Brooks (1-1-2), Parker (0-1-1)

USUAL STARTING LINEUP

OFFENSE

WR Jimmy Smith (16) Tony Boselli (12) LG Ben Coleman (12) С Dave Widell (12) Michael Cheever (4)

RG Rich Tylski (11) Brian DeMarco (5) RT Leon Searcy (16) Pete Mitchell (12) TE Derek Brown (8)

Keenan McCardell (16) QB Mark Brunell (14) Natrone Means (11)

James Stewart (5) Ty Hallock (7)

DEFENSE

Jeff Lageman (16) LT Renaldo Wynn (8) Kelvin Pritchett (5)

Don Davey (10) Seth Payne (5) RE Clyde Simmons (13)

SLB Kevin Hardy (11) MLB Bryan Schwartz (16) WLB Eddie Robinson (13)

LCB Dave Thomas (9) Aaron Beasley (7)

Deon Figures (9) Dave Thomas (7) Travis Davis (16)

Chris Hudson (16)



1998 STATISTICS (11-5)

Head Coach: Tom	Cough	lin	
DATE OPPONENT	SCORE	W/	L ATT
Sep. 6 at Chicago	24-23	W	55,614
Sep. 13 KANSAS CITY	21-16	W	69,821
Sep. 20 BALTIMORE	24-10	W	67,069
Sep. 27 at Tennessee	27-22	W	34,656
Oct. 4 Open date			
Oct. 12 MIAMI	28-21	W	74,051
Oct. 18 at Buffalo	16-17	L	77,635
Oct. 25 at Denver	24-37	L	75,217
Nov. 1 at Baltimore	45-19	W	68,915
Nov. 8 CINCINNATI	24-11	W	67,040
Nov. 15 TAMPA BAY	29-24	W	72,974
Nov. 22 at Pittsburgh	15-30	L	59,124
Nov. 29 at Cincinnati	34-17	W	55,432
Dec. 6 DETROIT	37-22	W	70,717
Dec. 13 TENNESSEE	13-16	L	65,657
Dec. 20 at Minnesota	10-50	L	64,363
Dec. 28 PITTSBURGH	21-3	W	74,143
Jan. 3 NEW ENGLANI	D 25-10	W	71,139
Jan. 10 at N.Y. Jets	24-34	L	78,817

	JAX	OPP
TOTAL FIRST DOWNS	287	309
Rushing	111	108
Passing	153	178
Penalty	23	23
3rd Down: Made/Att	94/220	81/222
3rd Down Pct.	42.7	36.5
4th Down: Made/Att	4/8	10/20
4th Down Pct.	50.0	50.0
POSSESSION AVG.	28:59	31:01
TOTAL NET YARDS	5214	5559
Avg. Per Game	325.9	347.4
Total Plays	989	1057
Avg. Per Play	5.3	5.3
NET YARDS RUSHING		2000
Avg. Per Game	131.4	125.0
Total Rushes	487	450
NET YARDS PASSING	3112	3559
Avg. Per Game	194.5	222.4
Sacked/Yards Lost	39/231	30/209
Gross Yards	3343	3768
Att./Comp.	463/269	577/325
Completion Pct.	58.1	56.3
Had Intercepted	12	13
PUNTS/AVERAGE	85/45.0	78/43.5
NET PUNTING AVG.	85/38.5	78/34.0
PENALTIES/YARDS	121/898	109/953
FUMBLES/BALL LOST	18/8	25/17
TOUCHDOWNS	47	36
Rushing	19	9
Passing	24	23
Returns	4	4
BY PERIODS 1	2 3	4 OTPTS

Hollis	0	0	0	045/4521/26	0	108
Taylor	17	14	3	0	0	102
Smith	8	0	8	0	0	48
McCardell	6	0	6	0	0	38
Jones	4	0	4	0	0	24
Stewart	3	2	1	0	0	18
Mitchell	2	0	2	0	0	12
Banks	1	1	0	0	0	6
Barlow	1	0	0	1	0	6
Beasley	1	0	0	1	0	6
Darius	1	0	0	1	0	6
Quinn	1	1	0	0	0	6
Shelton	1	1	0	0	0	6
Whitted	1	0	0	1	0	6
Jaguars	47	19	24	445/4521/26	0	392
Opponent	s36	9	23	430/3030/35	0	338

SCORING TO RU PA RT PAT FG S TP

100 127 81 84

42 138 53 105 0 338

0.392

Jaguars

Opponents

2-point conversions: McCardell, Jaguars

1-2, Oppoi	iciita	1-0								
PASSING	ATT	CMP	PCT	YARDS	YDS/ATT	TD	INT	LG	SK/YDS	RATIN
Brunell	354	208	58.8	2601	7.35	20	9	78t	28/172	89.
Quinn	64	34	53.1	387	6.05	2	3	64	9/49	62.
Martin	45	27	60.0	355	7.89	2	0	67t	2/10	99.
Jaguars	463	269	58.1	3343	7.22	24	12	78t	39/231	87.
Opponents	s 577	325	56.3	3768	6.53	23	13	79t	30/209	80.

	Postseason: 1-1					
RUSHING	NO	YDS	AVG	LG	TD	
Taylor	264	1223	4.6	77t	14	
Stewart	53	217	4.1	30	2	
Brunell	49	192	3.9	18	0	
Banks	26	140	5.4	51	1	
Jones	39	121	3.1	21	0	
Shelton	30	95	3.2	16	1	
Quinn	11	77	7.0	17	1	
Howard	7	16	2.3	5	0	
Whitted	3	13	4.3	16	0	
Martin	5	8	1.6	6	0	
Jaguars	487	2102	4.3	77t	19	
Opponents	450	2000	4.4	61	9	

RECEIVING	NO	YDS	AVG	LG	TD
Smith	78	1182	15.2	72t	8
McCardell	64	892	13.9	67t	6
Taylor	44	421	9.6	78t	3
Mitchell	38	363	9.6	38	2
Barlow	11	168	15.3	31	0
Shelton	10	79	7.9	19	0
Jones	8	90	11.3	31t	4
Stewart	6	42	7.0	19	- 1
Banks	4	20	5.0	10	0
Whitted	2	61	30.5	55	0
Jones	1	9	9.0	9	0
Moore	1	9	9.0	9	0
Crockett	1	4	4.0	4	0
Howard	1	3	3.0	3	0
Jaguars	269	3343	12.4	78t	24
Opponents	325	3768	11.6	79t	23

Onnonento	40	216	100	70+	•
Jaguars	13	119	9.2	34	0
Thomas	1	0	0.0	0	0
Figures	1	0	0.0	0	0
Devine	1	0	0.0	0	0
Davis	2	34	17.0	34	0
Hardy	2	40	20.0	24	0
Hudson	3	10	3.3	8	0
Beasley	3	35	11.7	34	0
INTERCEPTIONS	NO	YDS	AVG	LG	TD

PUNTING	NO	YDS	AVG	NET	TB	INLG	В
Barker	85	3824	45.0	38.5	11	28 65	0
Jaguars	85	3824	45.0	38.5	11	28 65	0
Opp.	78	3395	43.5	34.0	8	1767	0

PUNT RET.	NO	FC	YDS	AVG	LG	TD
Barlow	43	14	555	12.9	85t	1
Logan	2	0	26	13.0	17	0
Jaguars	45	14	581	12.9	85t	1
Opponents	40	11	332	8.3	25	0

KICKOFF RET.	NO	YDS	AVG	LG	TD
Barlow	30	747	24.9	91	0
Logan	18	414	23.0	53	0
Banks	5	133	26.6	65	0
Jones	2	-1	5	0	C
Mitchell	2	27	13.5	14	0
Fordham	1	0	0.0	0	C
Jones	1	21	21.0	21	C
McCardell	1	15	15.0	15	C
Sadowski	1	0	0.0	0	C
Moore	0	10		10	0
Jaguars	61	1366	22.4	91	0
Opponents	76	1858	24.4	88t	1

Standings: First in AFC Central

FIELD (GOALS1-19	20-29	30-39	40-49	50-
Hollis	1/1	8/10	8/9	4/5	0/
Jaguars	s 1/1	8/10	8/9	4/5	0/1
Oppone	ents 1/1	7/7	12/12	7/11	3/4

Hollis: (23G) (37N, 21N) (34G, 25B) (18G, 36G) (45N) (35G, 23G, 27G) (45G, 51N) (33G) (39G) (31G, 27G, 34G) () (23G, 47G) (343) (396) (315, 276, 343) (1235, 476) (446, 436, 306) (216, 296) (256) ()

Opponents: (456, 356, 42N, 196) (366, 436, 296) (256) (346, 326, 326) (540) (246) (316, 636, 326) () (505) (346) (386, 296, 416) (42N, 306) (47N, 346, 446) (280, 360, 416) (486, 536, 536) 44G) (47N, 24G)

SACKS

Smeenge 7.5, Paup 6.5, Brackens 3.5, Pritchett 3.0, White 3.0, Smith 2.0, Hardy 1.5, Boyer 1.0, Wynn 1.0, Davis 0.5, Jurkovic 0.5, Jaguars 30, Opponents 39.

TACKLES (Solo, Assists, Total)

Hardy (100-86-186), Schwartz (49-64-113), Paup (56-50-106), Darius (61-44-105), Beasley (70-16-86), Thomas (51-18-69), Smeenge (24-42-66), T. Davis (44-20-64), Smearge (44-42-06), 1. Davis (44-20-04), Hudson (44-20-64), Jurkovic (23-38-61), Wynn (25-33-68), McManus (17-32-49), Brackens (26-22-48), Figures (37-9-46), White (18-20-38), Priichett (23-14-37), Logan (16-13-29), Boyer (11-15-26), F. Smith (9-17-26), Curry (4-11-15), Payne (5-8-13), Mason (5-4-9), Hamilton (2-3-5), Settles (3-1-4), McElmurry (2-1-3), Threats (1-1-2), Devine (1-0-1)

USUAL STARTING LINEUP

OFFENSE

Jimmy Smith (15) WR LT Tony Boselli (15) LG Ben Coleman (15) С Quentin Neujahr (16) Brian DeMarco (8) Rich Tylski (7)

Leon Searcy (15) Pete Mitchell (16) Damon Jones (7) WR Keenan McCardell (15) OB Mark Brunell (14)

RB Fred Taylor (12) FB Daimon Shelton (8)

DEFENSE

Joel Smeenge (14) LE LT John Jurkovic (9) Kelvin Pritchett (5) John Jurkovic (7) Kelvin Pritchett (4) Renaldo Wynn (4) Tony Brackens (8) Renaldo Wynn (7) Bryce Paup (16) Bryan Schwartz (12) Tom McManus (4) WLB Kevin Hardy (16)

LCB Aaron Beasley (15) RCB Dave Thomas (12) Deon Figures (4)

Donovin Darius (13) RS Chris Hudson (13)





1999 STATISTICS (14-2)

Head (Coach: Tom (Cough	lin	
DATE	OPPONENT S	CORE	W	L ATT
Sep. 12	SAN FRANCISC	0041-3	W	68,678
Sep. 19	at Carolina	22-20	W	64,261
Sep. 26	TENNESSEE	19-20	L	61,502
Oct. 3	at Pittsburgh	17-3	W	57,308
Oct. 11	at N.Y. Jets	16-6	W	78,216
Oct. 17	CLEVELAND	24-7	W	62,047
Oct. 24	Open date			
Oct. 31	at Cincinnati	41-10	W	49,138
Nov. 7	at Atlanta	30-7	W	68,466
Nov. 14	BALTIMORE	6-3	W	67,391
Nov. 21	NEW ORLEAN	S41-23	W	69,772
Nov. 28	at Baltimore	30-23	W	68,428
Dec. 2	PITTSBURGH	20-6	W	68,806
Dec.13	DENVER	27-24	W	71,357
Dec. 19	at Cleveland	24-14	W	72,038
Dec. 26	at Tennessee	14-41	L	66,641
Jan. 2	CINCINNATI	24-7	W	70,532
Jan. 15	MIAMI	62-7	W	75,173
Jan. 23	TENNESSEE	14-33	L	75,206

	JAX	OPP
TOTAL FIRST DOWNS	331	248
Rushing	116	72
Passing	194	159
Penalty	21	17
3rd Down: Made/Att	92/230	72/215
3rd Down Pct.	40.0	33.5
4th Down: Made/Att	5/10	5/20
4th Down Pct.	50.0	25.0
POSSESSION AVG.	31:57	28:03
TOTAL NET YARDS	5586	4334
Avg. Per Game	349.1	270.9
Total Plays	1085	951
Avg. Per Play	5.1	4.6
NET YARDS RUSHING	2091	1444
Avg. Per Game	130.7	90.3
Total Rushes	514	373
NET YARDS PASSING	3495	2890
Avg. Per Game	218.4	180.6
Sacked/Yards Lost	36/221	57/373
Gross Yards	3716	3263
Att./Comp.	535/320	521/291
Completion Pct.	59.8	55.9
Had Intercepted	11	19
PUNTS/AVERAGE	78/41.8	96/41.4
NET PUNTING AVG.	78/36.9	96/34.5
PENALTIES/YARDS	90/755	93/728
FUMBLES/BALL LOST	18/7	31/11
TOUCHDOWNS	42	24
Rushing	20	6
Passing	16	18
Returns	6	0

BY PERIODS	_ 1	2	3	4	ОТ	PTS
Jaguars	61	109	103	123	0	396
Onnonente	44	81	40	52	n	217

SCORING	TD	RU	PA	RT	PAT	FG S	S	TP
Hollis	0	0	0	03	7/373	1/38 (0	130
J. Stewart	13	13	0	0		(О	78
J. Smith	6	0	6	0		(0	38
F. Taylor	6	6	0	0		(0	36
McCardell	5	0	5	0		(0	32
Jones	4	0	4	0		(0	24
Beasley	2	0	0	2		(0	12
Brady	1	0	1	0		(0	8
Brunell	1	- 1	0	0		(0	8
Barlow	1	0	0	- 1		(0	6
Brackens	1	0	0	- 1		(0	6
Craft	1	0	0	- 1		(0	6
Whitted	1	0	0	- 1		(0	6
Team	0	0	0	0		:	2	4
Smeenge	0	0	0	0			1	2
Jaguars	42	20	16	63	7/373	1/38	3	396

Opponents 521

Postseason: 1-1	
2-point conversions: Brady Brunell	Mc-

z-point conv	513101	13. DIG	iuy, Di	unien,	IVIC
Cardell, Smith	, Jag	uars 4	1-5, O _I	opon	ents
0-2					
RUSHING	NO	YDS	AVG	LG	TD
J. Stewart	249	931	3.7	44t	13
Taylor	159	732	4.6	52	6
Brunell	47	208	4.4	15	1
Banks	23	82	3.6	21	C
Howard	13	55	4.2	22	C
Mack	7	40	5.7	19	C
Fiedler	13	26	2.0	15	C
Whitted	1	9	9.0	9	C
Barker	1	6	6.0	6	C
Shelton	1	2	2.0	2	C
Jaguars	514	2091	4.1	52	20
Opponents	373	1444	3.9	46	6
RECEIVING	NO	YDS	AVG	LG	TD
J. Smith	116	1636	14.1	62	6

RECEIVING	NO	TUS	AVG	LG	טו
J. Smith	116	1636	14.1	62	6
McCardell	78	891	11.4	49	5
Brady	32	346	10.8	30	- 1
J. Stewart	21	108	5.1	19	0
Jones	19	221	11.6	31	4
Barlow	16	202	12.6	31	0
Banks	14	137	9.8	38	0
Shelton	12	87	7.3	13	0
Taylor	10	83	8.3	41	0
Howard	1	8	8.0	8	0
Wiegert	1	-3	-3.0	-3	0
Jaguars	320	3716	11.6	62	16
Opponents	291	3263	11.2	65t	18
INTERCEPTIONS NO YDS			AVG	LG	TD

Beasley	6	200	33.3	93t	2
Darius	4	37	9.3	29	0
Thomas	2	36	18.0	36	0
Brackens	2	16	8.0	16t	1
Bryant	2	0	0.0	0	0
McElmurry	1	26	26.0	26	0
Marts	1	10	10.0	10	0
Boyer	1	5	5.0	5	0
Jaguars	19	330	17.4	93t	3
Opponents	11	149	13.5	43	0

PUNTING	NOYDS AVGNET	TB INLG	В
Barker	783260 41.836.9	6 32 83	0
Jaguars	783260 41.836.9	6 32 83	0
A	000070 44 404 5	40.04.75	-

PUNT RET.	NO	FC	YDSAVG LG	TD
Barlow	38	17	41410.9 74t	1
McCardell	6	4	41 6.8 19	0
Logan	1	0	7 7.0 7	0
Jaguars	45	21	46210.374t	1
Opponents	37	12	259 7.0 36	0

KICKOFF RET.	NO	YDS	AVG	LG	TD
Barlow	19	396	20.8	56	0
Whitted	8	187	23.4	98t	1
Mack	6	112	18.7	32	0
Banks	5	78	15.6	20	0
Jackson	3	58	19.3	23	0
McCardell	2	19	9.5	10	0
Chamblin	1	6	6.0	6	0
Logan	1	25	25.0	25	0
Shelton	1	0	0.0	0	0
Jones	0	0			0
Jaguars	46	881	19.2	98t	1
Opponents	64	1474	23.0	66	0

19 65t 57/373

Standings: First in AFC Central

FIELD GOALS	31-1920-2	930-3940-49	50+
Hollis	0/0 12/1:	3 8/910/15	1/1
Jaguars	0/0 12/1	3 8/910/15	1/1
Opponents	0/0 3/3	3 5/6 8/8	1/1

Hollis: (41G,32G,50G,42G) (36G,40G,31G,49N) (42G) (27G,41G) (32G,44G,21G) (20G.36G.24G) (43G,21G) (27G,48B,24G,34G) (28G,28G,41N) (45G,32G) () (25G,32G) (49G,23G) (49N,41G,48N) (34N,27G,28N) Opponents: (42G) () (44G,48G) (48G) (33G,42G) () (29G) () (23G) (52G,39N)

(46G,31G,33G) (40G,38G) (40G) () (30G,20G) ()

SACKS

Brackens 12.0, Hardy 10.5, Walker 10.0, Smeenge 5.0, Boyer 4.0, Lake 3.5, L. Smith 3.0, Marts 2.0, Beasley 1.5, Payne 1.5, Wynn 1.5, Paup 1.0, Curry 0.5, Jaguars 57, Opponents 36.

TACKLES (Solo, Assists, Total)
Hardy (87-66-153), Darius (68-47-115),
Marts (66-46-112), Bryant (64-14-78), Brackens (47-29-76), Lake (56-15-71), Walker (34-37-71), Beasley (55-12-67), Payne (20-40-60), Smeenge (28-28-56), Paup (23-29-52), Boyer (23-20-43), Wynn (9-28-37), McElmurry (21-7-28), L. Smith (10-14-24), Thomas (12-3-15), Curry (4-6-10), McManus (5-4-9), Leroy (2-6-8), R. Stewart (3-5-8), Upshaw (4-4-8), Schwartz (3-3-6)

USUAL STARTING LINEUP

OFFENSE

WR	Jimmy Smith (16)	
LT	Tony Boselli (16)	
LG	Ben Coleman (12)	
С	John Wade (16)	
RG	Zach Wiegert (12)	
	Rich Tylski (8)	
RT	Leon Searcy (16)	
TE	Kyle Brady (12)	
	Damon Jones (8)	
WR	Keenan McCardell (15)	
QB	Mark Brunell (15)	
DR	Frod Taylor (0)	

James Stewart (7)

Daimon Shelton (9)

FR DEFENSE

DL. L	INOL
LE	Renaldo Wynn (10)
	Joel Smeenge (7)
LT	Gary Walker (16)
RT	Seth Payne (16)
RE	Tony Brackens (15)
SLB	Bryce Paup (14)
MLB	Lonnie Marts (16)
WLB	Kevin Hardy (16)
LCB	Fernando Bryant (16
RCB	Aaron Beasley (16)
SS	Donovin Darius (16)
FS	Carnell Lake (16)

Opponents24 6 18 022/2217/18 0 217										
PASSING	ATT	CMP	PCT	YARDS	YDS/ATT	TD	INT	LG	SK/YDS	RATING
Brunell	441	259	58.7	3060	6.94	14	9	62	29/174	82.0
Fiedler	94	-61	64.9	656	6.98	2	2	25t	7/47	83.5

2000 STATISTICS (7-9)

nead Coach: 10111	Cougn	ш	
DATE OPPONENT	SCORE	W/	L ATT
Sept. 3 at Cleveland	27-7	W	72,418
Sept. 10at Baltimore	36-39	L	68,843
Sept. 17CINCINNATI	13-0	W	45,653
Sept. 25at Indianapolis	14-43	L	56,816
Oct. 1 PITTSBURGH	13-24	L	64,351
Oct. 8 BALTIMORE	10-15	L	65,194
Oct. 16 at Tennessee	13-27	L	68,498
Oct. 22 WASHINGTON	I 16-35	L	69,061
Oct. 29 at Dallas (OT)	23-17	W	63,554
Oct. 5 Open date			
Nov. 12 SEATTLE	21-28	L	68,063
Nov. 19 at Pittsburgh	34-24	W	50,925
Nov. 26 TENNESSEE	16-13	W	65,454
Dec. 3 CLEVELAND	48-0	W	51,262
Dec. 10 ARIZONA	44-10	W	53,472
Dec. 17 at Cincinnati	14-17	L	50,469
Dec. 23 at N.Y. Giants	25-28	L	77,924

Head Coach: Tom Coughlin

Dec. 25 at N. T. Giarits	23-20 L	11,924
	JAX	OPP
TOTAL FIRST DOWNS	318	252
Rushing	109	85
Passing	193	144
Penalty	16	23
Third Down: Made /At		
Third Down Pct.	42.6	36.5
Fourth Down: Made/A		4/8
Fourth Down Pct.	35.7	50.0
POSSESSION AVG.	31:32	28:28
TOTAL NET YARDS	5690	4845
Average per Game	355.6	302.8
Total Plays	1080	934
Average Per Play	5.3	5.2
NET YARDS RUSHING	2032	1685
Average per Game	127.0	105.3
Total Rushes	481	436
NET YARDS PASSING	3658	3160
Average per Game	228.6	197.5
Sacked/Yards Lost	54/289	40/247
Gross Yards	3947	3407
Attempts/Completions		458/258
Completion Pct.	61.1	56.3
Had Intercepted	15	12
PUNTS/AVERAGE	79/41.9	90/42.5
NET PUNTING AVERAGE		
PENALTIES/YARDS	95/703	96/814
FUMBLES/BALLS LOST		26/18
TOUCHDOWNS	40	39
Rushing	18	14
Passing	22	23
Returns	0	2
BY PERIODS 1 2	3 4	OT PTS

SCORING'	TD	RU	PA	RT	PAT	FG	S	TP
Hollis	0	0	0	03	33/33	24/26	0.	105
F. Taylor	14	12	2	0			0	84
J. Smith	8	0	8	0			0	48
McCardell	5	0	5	0			0	30
Brady	3	0	3	0			0	20
Lindsey	0	0	0	0	5/5	5/7	0	20
Whitted	3	0	3	0			0	18
Brunell	2	2	0	0			0	12
Howard	1	1	0	0			0	6
A. Johnson	1	- 1	0	0			0	6
Mack	1	- 1	0	0			0	6
Soward	1	0	1	0			0	6
Stith	1	1	0	0			0	6
Jaguars	40	18	22	03	88/38	29/33	0	367
Opponents	s39	14	23	23	86/36	17/24	1;	327

69 142 74 76

59 88 61 119 0 327

6 367

Jaquars

2-point conversions: Brady, Jaguars 1-1, Opponents 2-3

PASSING	ATT	CMP	PCT	YARDS	YDS/ATT	TD	INT	LGSK/YDS	RATING
Brunell	512	311	60.7	3640	7.1	20	14	67t 54/289	84.0
Martin	33	22	66.7	307	9.30	2	1	65t 0/0	104.0
Jaguars	545	333	61.1	3947	7.24	22	15	67t 54/289	85.2
Opponent	s 458	258	56.3	3407	7.44	23	12	77t 40/247	85.8

RUSHING	NO	YDS	AVG	LG	TE
F. Taylor	292	1399	4.8	71	12
Brunell	48	236	4.9	16	2
Mack	54	145	2.7	14	
A. Johnson	28	112	4.0	19	
Stith	20	55	2.8	12	
Howard	21	52	2.5	9t	
Soward	3	28	9.3	20	(
J. Williams	2	8	4.0	4	(
Shelton	2	3	1.5	2	(
Dukes	2	2	1.0	2	(
Quinn	2	-2	1.0	-1	(
Martin	7	-6	-0.9	2	(
Jaguars	481	2032	4.2	71	18
Opponents	436	1685	3.9	45t	14

Opponents	436	1685	3.9	45t	14
RECEIVING	NO	YDS	AVG	LG	TD
McCardell	94	1207	12.8	67t	5
J. Smith	91	1213	13.3	65t	8
Brady	64	729	11.4	36	3
F. Taylor	36	240	6.7	19	2
Soward	14	154	11.0	45	- 1
Whitted	13	137	10.5	37t	3
 A. Johnson 	12	153	12.8	48	0
Shelton	4	48	12.0	16	0
Howard	3	26	8.7	13	0
Barlow	1	28	28.0	28	0
Jones	1	12	12.0	12	0
Jaguars	333	3947	11.9	67t	22
Opponents	258	3407	13.2	77t	23
INTERCEPTION	IS NO	YDS	AVG	LG	TD

INTERCEPTIONS	NO	YDS	AVG	LG	TD
R. Stewart	2	37	18.5	24	0
Darius	2	26	13.0	21	0
Logan	2	14	7.0	14	0
Beasley	1	39	39.0	39	0
Boyer	1	12	12.0	12	0
Nickerson	1	10	10.0	10	0
Brackens	1	7	7.0	7	0
Bryant	1	0	0.0	0	0
Hardy	1	0	0.0	0	0
Jaguars	12	145	12.1	39	0
Opponents	11	149	13.5	43	0

PUNTING	NO	YDS	AVG NET	тв	IN	LG	В
Barker	76	3194	42.0 34.4	5	29	65	0
Lindsey	3	117	39.0 32.3	1	0	46	0
Jaguars	79	3311	41.9 34.3	6	29	65	0
Opp.	90	3822	42.5 37.0	8	25	67	1

Opponents	38	7	478	12.6	82t	1
Jaguars	46	19	333	7.2	22	0
McCardell	3	0	25	8.3	22	0
Soward	14	5	108	7.7	18	0
Barlow	29	14	200	6.9	21	0
PUNT RET.	NO	FC	YDS	AVG	LG	TD

KICKOFF RET.	NO	YDS	AVG	LG	TD
Stith	33	785	23.8	47	0
Barlow	11	224	20.4	27	0
Mack	6	104	17.3	35	0
Soward	4	93	23.3	28	0
Whitted	4	67	16.8	20	0
J. Williams	2	50	25.0	30	0
Fordham	1	0	0.0	0	0
Leroy	1	0	0.0	0	0
Jaguars	62	1323	21.3	47	0
Opponents	73	1523	20.9	66	1

Standings: Fourth in AFC Central

S1-19 2	0-29	30-39	10-49	50+
0/0	6/7	8/8	7/8	3/3
2/2	0/0	1/3	2/2	0/0
2/2	6/7	9/11	9/10	3/3
2/2	6/7	4/5	5/10	0/0
	0/0 2/2 2/2	0/0 6/7 2/2 0/0 2/2 6/7	0/0 6/7 8/8 2/2 0/0 1/3 2/2 6/7 9/11	2/2 0/0 1/3 2/2 2/2 6/7 9/11 9/10

Hollis: (50G,25G) (36G, 45G, 48G, 34G, 48G) () () () () (23G, 45G) (23G,33G, 51G) (42G, 49B) () (36G, 33G) (27G, 20G, 38G) (40G, 24G) (36G, 50G, 40G) (28N) (36G) Lindsey: (30G, 33N, 19G) () (19G, 48G) (49G, 31N)

Opponents: () (44G) (44N, 47N) (41G, 22G) (19G) (47G, 32G, 43G, 21G, 24G) (26G, 44N, 28G) () (19G) () (40G, 42N) (30G, 38G, 28N) () (47N, 32G) (27G) (39N)

Brackens 7.5, Smeenge 6.0, Beasley 5.0, Walker 5.0, Boyer 3.5, Wynn 3.5, Hardy 3.0, Payne 2.0, Darius 1.0, Logan 1.0, Nickerson 1.0, Spicer 1.0, Meier 0.5, Jaguars 40, Opponents 54.

TACKLES (Solo, Assists, Total)

Hardy (88-61-149), Darius (80-32-112), Slaughter (45-63-108), Brackens (47-31-78), Nickerson (34-41-75), Payne (32-42-74), Walker (30-38-68), Logan (50-11-61), Bryant (42-15-57), Wynn (26-29-55), Beasley (45-8-53), Boyer (21-24-45), R. Stewart (28-11-39), Smeenge (13-18-31), L. Smith (11-19-30), Craft (24-5-29), Storz (10-15-25), K. Thomas (17-3-20), Meier (11-6-17), Marts (5-9-14), Leroy (5-8-13), Clark (3-3-6), Spicer (2-2-4), Swift (0-1-1)

USUAL STARTING LINEUP

OFFENSE

Jimmy Smith (14) Tony Boselli (16) LG Brad Meester (16) С Jeff Smith (12) RG Brenden Stai (16) RT Zach Wiegert (8) Todd Fordham (8) TF Kyle Brady (16) WR Keenan McCardell (16) Mark Brunell (16) OB RR Fred Taylor (13) FB Daimon Shelton (9)

DEFENSE LE Renaldo Wynn (14) LT Gary Walker (14) Seth Payne (16) RT Tony Brackens (16) SLB Kevin Hardy (6) Lonnie Marts (2) MLB T.J. Slaughter (7) Hardy Nickerson (4) WLB Kevin Hardy (10) Brant Boyer (4) LCB Fernando Bryant (14) RCB Aaron Beasley (14) Donovin Darius (16) SS Rayna Stewart (9)

Mike Logan (7)

305





2001 STATISTICS (6-10)

Head Coach: Tom Coughlin

DATE	OPPONENT	SCORE	W	/L	ATT
Sept. 9	PITTSBURGH	1 21-3	W	63,	785
Sept. 23	TENNESSEE	13-6	W	65,	994
Sept. 30	CLEVELAND	14-23	L	57,	875
Oct. 7	at Seattle	15-24	L	54,	,524
Oct. 14	OPEN DATE				
Oct. 18	BUFFALO●	10-13	L	58,	893
Oct. 28	at Baltimore	17-18	L	69,	439
Nov. 4	at Tennessee	24-28	L	68,	798
Nov. 11	CINCINNATT	30-13	W	57,	,161
Nov. 18	at Pittsburgh	7-20			
Nov. 25	BALTIMORE	21-24	L	53,	,530
Dec. 3	GREEN BAY	21-28			
Dec. 9	at Cincinnatti	14-10			
Dec. 16	at Cleveland	15-10	W	72,	,818
Dec. 23	at Minnesota	33-3			
Dec. 30	KANSAS CIT				
Jan. 6	at Chicago	13-33	L	66,	944
TV bla	ckout				

TV blackout	10-00 L	. 00,34
• I v blackout	JAX	OPP
TOTAL FIRST DOWNS	289	300
Rushing	85	89
Passing	181	193
Penalty	23	18
Third Down: Made /At	t.70/198	87/227
Third Down Pct.	35.4	38.3
Fourth Down: Made/A	tt. 3/12	5/18
Fourth Down Pct.	25.0	27.8
POSSESSION AVG.	28:01	31:59
TOTAL NET YARDS	4840	5070
Average per Game	302.5	316.9
Total Plays	969	1056
Average Per Play	5.0	
NET YARDS RUSHING	1600	
Average per Game	100.0	
Total Rushes	372	
NET YARDS PASSING	3240	
Average per Game	202.5	
Sacked/Yards Lost	63/430	
Gross Yards	3670	3757
Attempts/Completions		
Completion Pct.	60.1	65.1
Had Intercepted	14	12
PUNTS/AVERAGE	82/43.6	
NET PUNTING AVERAG		
PENALTIES/YARDS	97/710	96/834
FUMBLES/BALLS LOST		28/12
TOUCHDOWNS	34	30
Rushing	11	15
Passing	20	13
Returns	3	2

BY PERIODS	_1_	2	3	4 (<u>OT PTS</u>
Jaguars	49	83	90	72	0 294
Opponents	43	89	75	79	0 286

Орронон				-		•		_	-
SCORING	TD	RU	PA	RT	PA	Т	FG	S	TP
Hollis	0	0	0	0	29/3	11	8/28	0	83
Mack	10	9	1	0				0	60
J. Smith	8	0	8	0				0	48
McCardell	6	0	6	0				0	38
Joseph	3	0	2	- 1				0	18
Brady	2	0	2	0				0	12
Battles	1	0	0	- 1				0	6
Beasley	1	0	0	- 1				0	6
Brunell	1	1	0	0				0	6
D. Jones	1	0	1	0				0	6
Moreau	1	- 1	0	0				0	6
Brackens	0	0	0	0				1	2
Holmes	0	0	0	0	1/	1	0/0	0	1
Jaguars	34	11	20	3	30/3	21	8/28	22	94
Opponent	s30	15	13	2	28/2	82	6/35	02	86

2-point conversions: McCardell, Jaguars 1-2, Opponents 0-2

PASSING	ATT	CMP	PCT	YARDS	YDS/ATT	TD	INT	LG	SK/YDS	RATING
Brunell	473	289	61.1	3309	7.00	19	13	44	57/387	84.1
Quinn	61	-32	52.5	361	5.92	- 1	1	45	6/43	69.1
Jaguars	534	321	60.1	3670	6.87	20	14	45	63/430	82.4
Opponents	544	354	65.1	3757	6.91	13	12	63	43/298	83.9

RUSHING YDS AVG LG TD Joseph 68 294 4.3 27 0 Brunell 39 224 5.7 38 Taylor 30 116 3.9 24 0 Quinn 8 42 5.3 27 0 Moreau 8 27 34 14 Gibson 2 19 9.5 18 Λ Whitted 4 4 0 Λ 0.0 0 Hanson 2 n Λ Smith -3.0 -3

Jaguars	372	1600	4.3	54	11
Opponents	469	1611	3.4	40	15
RECEIVING	NO	YDS	AVG	LG	TD
Smith	112	1373	12.3	35t	8
McCardell	93	1110	11.9	45	6
Brady	36	386	10.7	20t	2
Mack	23	165	7.2	25	1
Dawkins	20	234	11.7	28	C
Joseph	18	183	10.2	29t	2
Jones	8	140	17.5	40	1
Washington	5	36	7.2	12	C
Whitted	2	17	8.5	10	C
Gibson	2	13	6.5	9	C
F. Taylor	2	13	6.5	11	C
Jaguars	321	3670	11.4	45	20
Opponents	354	3757	10.6	63	13

NTERCEPTIONS	NO	YDS	AVG	LG	TD
Vickerson	3	4	1.3	2	0
Beasley	3	0	0.0	0	0
Battles	2	26	13.0	26	0
Craft	2	4	2.0	4	0
Darius	1	39	39.0	39	0
McCree	1	10	10.0	10	0
Jaguars	12	83	6.9	39	0
Opponents	14	299	21.4	97t	2

PUNTING	NO	YDS	AVG	NET	ΤВ	IN	LG	Е
Hanson	82	3577	43.6	37.1	12	24	59	C
Jaguars	82	3577	43.6	37.1	12	24	59	C
Opp.	83	3359	40.5	35.0	6	31	68	C

NO FCYDSAVG LGTD

58 1164 20 1 95t 1

65 1266 19 5 49 0

PUNT RET.

Jaquars

Opponents

Gibson	38	22 3	33 8.8	24	0
Jaguars	38	22 3	33 8.8	24	0
Opponents	38	15 2	95 7.8	43	0
KIOKOEE DET	NO	YDS	AVG	LGT	-
KICKOFF RET.					_
Gibson	26	511	19.7	35	0
Joseph	17	428	25.2	95t	1
Ross	8	150	18.8	26	0
Mack	2	49	24.5	31	0
Meier	2	14	7.0	8	0
Boyd	1	0	0.0	0	0
Price	1	4	4.0	4	0
Spicer	- 1	8	8.0	8	0

Standings: Fifth in AFC Central

FIELD GOALS	31-192	0-29	30-39	40-49	50+
Hollis	0/0	4/5	8/11	6/11	0/1
Jaguars	0/0	4/5	8/11	6/11	0/1
Opponents	0/01	1/12	4/5	10/15	1/3

Hollis: (22N) (35G, 37N, 39G) (42N) (32G, 48G 52N 48G) (41G) (40G) (38G) () (47N) (38N) (34G, 30G, 42N) (44N) (43G, 46G, 37G) (39G, 23G 21G, 21G) (28G, 42N) (36B)

Opponents: (41G) (47N, 22G, 43G) (35G, 28G, 30G) (40N, 25G) (41N, 39N, 30G, 46G) (49G, 28G) (51N, 46N) (26G, 52G) (48G, 28G) (41G, 41N) (52N, 29B) (47G) (29G) (32G) (47G, 40G, 29G) (47G, 23G, 25G, 22G)

SACKS

Brackens 11.0, Walker 7.5, Hardy 5.5, Payne 5.0, Wynn 5.0, K. Thomas 3.0, Spicer 2.0, Battles 1.0, McCree 1.0, Slaughter 1.0, Westmoreland 1.0, Jaguars 43, Opponents 63.

TACKLES (Solo, Assists, Total)

Nickerson (102-128-230), Darius (74-25-99), Hardy (61-37-98), Slaughter (50-42-29), Payne (46-40-86), Wynn (40-35-75), Walker (42-31-73), Brackens (41-30-71), Btattles (50-14-64), Stroud (24-38-62), McCree (36-22-58), Bryant (50-6-56), Craft (48-8-56), Clark (20-28-48), K. Thomas (42-5-47), E. Thomas (15-29-44), Beasley (36-6-42), Spicer (22-19-41), Westmoreland (17-19-36), Meier (12-9-21), Posey (5-8-13), Tuipala (7-5-12), Wheeler (10-1-11), L. Smith (3-5-8), Boyd (2-2-4)

USUAL STARTING LINEUP

OFFENSE

Jimmy Smith (16) WR Todd Fordham (12) LT Tony Boselli (3) LG Brad Meester (16) С Jeff Smith (16) RG Zach Wiegert (16) Maurice Williams (16) RT Kyle Brady (16) WR Keenan McCardell (16) QB Mark Brunell (15) RB Stacey Mack (11) FB Patrick Washington (6)

Renaldo Wynn (16)

Gary Walker (16)

DEFENSE LE Ren

RT Seth Payne (16)
RE Tony Brackens (12)
SLB Kevin Hardy (9)
Jeff Posey (5)
MLB Hardy Nickerson (14)
WLB T.J. Slaughter (6)

Edward Thomas (4) LCB Fernando Bryant (9) Jason Craft (4)

RCB Aaron Beasley (12) SS Donovin Darius (11) Ainsley Battles (5) FS Marlon McCree (10)

Ainsley Battles (6)

jaguars.com

2002 STATISTICS (6-10)

Head Coach: Tom C	Coughlir	า
DATE OPPONENT S	CORE V	V/L ATT
Sept. 8 INDIANAPOLIS	25-28 L	. 56,595
Sept. 15at Kansas City	23-16 V	
Sept. 22 Open date		
Sept. 29NEW YORK JET	S 28-3 V	V 55,670
Oct. 6 PHILADELPHIA		W
65.005		•••
Oct. 13 at Tennessee	14-23 L	68,804
Oct. 20 at Baltimore	10-17 L	
Oct. 27 HOUSTON	19-21 L	
	17-24 L	
Nov. 3 at N.Y. Giants Nov. 10 WASHINGTON		V 66,665
Nov. 17 at Houston		
Nov. 24 at Dallas	19-21 L	
Dec. 1 PITTSBURGH	23-25 L	,
Dec. 8 CLEVELAND	20-21 L	
Dec. 15 at Cincinnati		V 42,092
Dec. 22 TENNESSEE●	10-28 L	51,033
Dec. 29 at Indianapolis	13-20 L	. 56,755
TV blackout	IAV	ODD
TOTAL FIRST DOWNS	JAX	OPP
	275	324
Rushing	105	112
Passing	156	188
Penalty	14	24
Third Down: Made /At		83/212
Third Down Pct.	34.3	39.2
Fourth Down: Made/A	tt. 18/26	11/20
Fourth Down Pct.	69.2	55.0
POSSESSION AVG.	28:39	31:21
TOTAL NET YARDS	4851	5335
Average per Game	303.2	333.4
Total Plays	959	1042
Average Per Play	5.1	5.1
NET YARDS RUSHING	2089	2071
Average per Game	130.6	129.4
Total Rushes	455	487
NET YARDS PASSING	2762	3264
Average per Game	172.6	204.0
Sacked/Yards Lost	42/257	36/224
	3019	36/224
Gross Yards		
Attempts/Completions		519/314
Completion Pct.	58.0	60.5
Had Intercepted	9	14
PUNTS/AVERAGE	81/44.2	65/38.7
NET PUNTING AVERAG	E81/37.	6 65/32.1
PENALTIES/YARDS	89/685	96/717
FUMBLES/BALLS LOST	12/6	20/13
TOUCHDOWNS	38	35
Rushing	19	14
Passing	18	19
_ : "		- 1

BY PERIODS	1	2	3	4	от	PTS	
Jaguars	41	102	72	113	0	328	
Opponents	47	100	74	94	0	315	

Returns

SCORING	TD	RU	PA	RT	PAT	FG	s	TP
Mack	9	9	0	0			0	54
Taylor	8	8	0	0			0	52
Smith	7	0	7	0			0	44
Seder	0	0	0	0	11/11	8/12	0	35
Epstein	0	0	0	0.	13/13	5/9	0	28
Brady	4	0	4	0			0	24
Boyd	0	0	0	0	7/7	5/5	0	22
Garrard	2	2	0	0			0	12
Johnson	2	0	2	0			0	12
Lockett	2	0	2	0			0	12
Mitchell	2	0	2	0			0	12
Shaw	2	0	1	1			0	12
Cunningh	am0	0	0	0	2/2	1/1	0	5
Meier	0	0	0	0			1	_2
Jaguars	38	19	18	13	33/33	19/27	2	328
Opponen	ts35	14	19	23	32/32	23/34	0	315

RUSHING	NO	YDS	AVG	LG	TD
Taylor	287	1314	4.6	63t	8
Mack	98	436	4.4	23	9
Brunell	43	207	4.8	27	(
Garrard	25	139	5.6	41t	2
Smith	1	2	2.0	2	(
Johnson	1	-9	-0.9	-9	(
Jaguars	455	2089	4.6	63t	19
Opponents	487	2071	4.3	44t	14
RECEIVING	NO	YDS	AVG	LG	TD
I Smith	80	1027	12.8	47	

Орронена	401	2011	4.0		
RECEIVING	NO	YDS	AVG	LG	TE
J. Smith	80	1027	12.8	47	7
Taylor	49	408	8.3	72	(
Shaw	44	525	11.9	48	1
Brady	43	461	10.7	42t	4
Mitchell	25	246	9.8	45	2
Mack	11	79	7.2	12	(
Johnson	9	187	20.8	79t	2
Lockett	5	76	15.2	35	2
Luzar	1	5	5.0	5	(
Jones	1	5	5.0	5	(
Jaguars	268	3019	11.3	79t	18
Opponents	314	3488	11.1	60t	19

INTERCEPTIONS	S NO	YDS	AVG	LG	TD
McCree	6	129	21.5	53	C
Craft	3	0	0.0	0	0
Bryant	1	26	26.0	26	0
Ayodele	1	22	22.0	22	0
Clark	1	7	7.0	7	0
Battles	1	6	6.0	6	0
Darius	1	3	3.0	3	0
Jaguars	14	193	13.8	53	0
Onnonento	•	444	45.7	40+	•

PUNTING NO YDS AVG NET TB IN LG B Hanson 81 3583 44.2 37.6 10 27 64 0 81 3583 44.2 37.6 10 27 64 0 Jaquars 65 2518 38.7 32.1 6 19 65 1 Opp.

PUNT RET.	NO	FC	YDS	AVG	LG	TD
Shaw	25	17	310	12.4	69t	1
Charlton	1	0	0	0.0	0	0
Craft	1	0	1	1.0	1	0
Gibson	1	0	0	0.0	0	0
Jaguars	28	17	311	11.1	69t	1
Opponents	39	11	339	8.7	43	0

KICKOFF RET.	NO	YDS	AVG	LG	TD
Joseph	27	562	20.8	53	0
Mack	13	234	19.5	54	0
Charlton	10	236	23.6	32	0
Washington	5	35	7.0	11	0
Shaw	3	53	17.7	22	0
Lockett	1	-2	-2.0	-2	0
Luzar	1	0	0.0	0	0
Redmond	1	32	32.0	32	0
Spicer	1	12	12.0	12	0
Tuipala	1	3	3.0	3	0
Jaguars	62	1323	21.3	47	0
Opponents	73	1523	20.9	66	1

2-point conversions: Taylor 2, Smith, Jaquars 3-5. Opponents 2-3

PCT YARDS YDS/ATT LG SK/YDS PASSING ATT CMP TD INT RATING Brunell 416 245 58.9 2788 6.70 17 79t 34/210 85.7 Garrard 46 23 50.0 5.02 2 22 7/40 53.8 231 Johnson 0 0 0.00 0 0.00 0 0 1/7 0.0 462 268 58.0 3019 6.53 79t 42/257 82.5 Jaguars 18 Opponents 519 60.5 60t 36/224 81.5

Standings: Fourth in AFC Central

FIELD GOALS	1-19	20-29	30-394	40-49	50+
Seder	0/0	4/4	2/3	2/4	0/1
Epstein	0/0	3/3	2/3	0/2	0/1
Boyd	0/0	3/3	2/2	0/0	0/0
Cunningham	0/0	1/1	0/0	0/0	0/0
Jaguars	0/0	11/11	6/8	2/6	0/2
Opponents	2/2	7/7	7/12	5/11	2/2

Seder: () () () () () () (50N, 35N, 34G) (24G) (27G, 43G, 27G, 42G) (22G, 40N) (41N, 31G) () () () () ()

Boyd: () () () () () () () () () () () (33G, 22G) () (24G) (32G, 23G)

Cunningham: () () () () () () () () () () () (23G) () () ()

(23G) () () () () TEAM: (52N, 27G) (26G, 43N) (44N) (34G, 31G) () (39N, 22G) (50N, 35N, 34G) (24G) (27G, 43G, 27G, 42G) (22G, 40N) (41N, 31G) (23G) (33G, 22G) () (24G) (32G, 23G) Opponents: (33B) (25G, 38G, 39G) (46G) (31G) (40G, 26G, 33G, 32N) (46N, 30G) (45N, 43G, 45G) (41N, 37N, 27G) (49N) () (33N) (25G, 29G, 30G, 46G, 33G, 50G) (42N, 36B) (51G, 18G, 25G) (46N) (19G, 27G)

Henderson 6.5, Stroud 6.5, Coleman 5.0, Spicer 4.0, Ayodele 3.0, Clark 2.0, Meier 2.0, Brackens 1.0, Charlton 1.0, Darius 1.0, McCree 1.0, Rainer 1.0, L. Smith 1.0, 1.0, Westmoreland Jaquars Opponents 42

TACKLES (Solo, Assists, Total)
Rainer (87-101-188), Clark (73-79-152),
Darius (74-42-116), Ayodele (51-57-108, Slaughter (47-59-106), McCree (63-22-85), Stroud (40-39-79), Henderson (59-20-79), (61-6-67), Craft (55-11-66), Westmoreland (26-38-65), Coleman (27-27-54), Spicer (28-17-45), Smith (16-20-36), Meier (20-12-32), Battles (19-6-25), Thomas (23-1-24), Charlton (22-2-24), Brackens (8-8-16), Tuipala (1-4-5), Boyd (3-1-4), Bean (1-0-1), Colinet (1-0-1), Combs (0-1-1), Mills (0-1-1)

USUAL STARTING LINEUP

OFFENSE

Jimmy Smith (16) WR LT Zach Wiegert (5) Mike Pearson (11) Brad Meester (16) John Wade (16) RG Chris Naeole (16) RT Maurice Williams (5) Todd Fordham (9) TF Kyle Brady (16) WR Patrick Johnson (6) Bobby Shaw (10) OB Mark Brunell (16) RR Fred Taylor (16) FR/TF Pete Mitchell (11)

DEFENSE

RCB

LE Marco Coleman (16) DТ Marcus Stroud (16) John Henderson (13) Tony Brackens (5) Rob Meier (7) Paul Spicer (4) SLB Danny Clark (12) MIB Wali Rainer (14) WI B T.J. Slaughte) LCB Fernando Bryant (16)

Jason Craft (16)

Patrick Washington (3)

SS Donovin Darius (16) FS Marlon McCree (16)





2003 STATISTICS (5-11)

Head Coach: Jack I	Del Ri	0	
DATE OPPONENT S	CORE	W	/L ATT
Sept. 7 at Carolina	23-24	L	72,134
Sept. 14BUFFALO●	17-38	L	58,613
Sept. 21 at Indianapolis	13-23	L	55,770
Sept. 28at Houston	20-24	L	70,041
Oct. 5 SAN DIEGO	27-21	W	48,954
Oct. 12 MIAMI	10-24	L	66,437
Oct. 19 OPEN DATE			
Oct. 26 TENNESSEE	17-30	L	55,918
Nov. 2 at Baltimore	17-24	L	69,486
Nov. 9 INDIANAPOLIS	28-23	W	45,037
Nov. 16 at Tennessee	3-10		68.809
Nov. 23 at N.Y. Jets	10-13	L	77,614
Nov. 30 TAMPA BAY	17-10	w	60.543
Dec. 7 HOUSTON●	27-0	w	43,363
Dec. 14 at New England		Ĺ	68,436
Dec. 21 NEW ORLEANS			49,207
Dec. 28 at Atlanta		Ĺ	70,266
TV blackout		_	,
	JA	Х	OPP
TOTAL FIRST DOWNS	30	5	276
Rushing	11	8	84
Passing	16	3	172
Penalty	2	4	20
Third Down: Made/Att	80/21	6	92/218
Third Down Pct.	37.		42.2
Fourth Down: Made/A	tt. 13/2	6	7/14
Fourth Down Pct.	50.	0	50.0
POSSESSION AVG.	30:0	9	29:51
TOTAL NET YARDS	535	8	4657
Average per Game	334.	9	291.1
Total Plays	102		976
Average Per Play	5.	2	4.8
NET YARDS RUSHING	207		1406
Average per Game	129.		87.9
Total Rushes	48		442
NET YARDS PASSING	328		3251
Average per Game	205.		203.2
Sacked/Yards Lost	28/13		24/134
Gross Yards	342		3385
Atts/Completions	515/30	3	510/303
Completion Pct.	58.		59.4
Had Intercepted		7	15
PUNTS/AVERAGE	69/41.		75/41.0
NET PUNTING AVE.	69/33.		75/34.1
PENALTIES/YARDS	108/89		103/881
FUMBLES/BALLS LOST			26/12
TOUCHDOWNS	3		37
Rushing		3	12
Passing		7	23
Returns		1	23
rictums			

BY PERIODS	- 1	2	3	4	OT	PTS
Jaguars	34	93	57	92	0	276
Opponents	85	81	57	108	0	331

Opponents		05		01	31	100	٠	٠	01
SCORINGT	D	RU	PA	RT	PA	Т	FG	s	TP
Marler	0	0	0	0;	30/3	0 20	/33	0	90
Taylor	7	6	1	0				0	42
Smith	4	0	4	0				0	24
T. Edwards	3	0	3	0				0	18
Toefield	3	2	1	0				0	18
Hatchette	2		2	0				0	12
Leftwich	2		0	0				0	12
Wrighster	2	0	2	0				0	12
Allen	1	0	1	0				0	6
Ayodele	1	0	0	1				0	6
Brady	1	0	1	0				0	6
Brunell	1	1	0	0				0	6
M. Edwards	1	1	0	0				0	6
FMa'afala	1	1	0	0				0	6
Johnson	1	0	1	0				0	6
Lewis	1	0	_1	0				0	6
Januars 3	₹1	13	17	1:	30/3	0 20	/33	O:	776

2-point conversions: Jaguars 0-1, Opp. 1-3

37 12 23 233/34 24/27 1331

RUSHING	NO	YDS	AVG	LG	TD
Taylor	345	1572	4.6	62	6
Toefield	53	212	4.0	30	2
Fuamatu-Ma'afa	ala 35	144	4.1	18	1
Leftwich	25	108	4.3	18	2
Brunell	8	19	2.4	12	- 1
M. Edwards	7	13	1.9	3	- 1
Allen	4	8	2.0	6	0
Lewis	1	6	6.0	6	0
T. Edwards	3	-9	-3.0	4	0
Jaguars	481	2073	4.3		13
Opponents	442	1406	3.2	29t	12
RECEIVING	NO	YDS	AVG	LG	TD
Smith	54	805	14.9	67	4
Taylor	48	370	7.7		1
T. Edwards	35	487	13.9	84t	3
M. Edwards	31	226	7.3	32	0
Brady	29	281	9.7	26	1
Brady Johnson	29 17	281 253		26 28	1
Johnson Hankton		253 166			1 0
Johnson Hankton Hatchette	17	253	14.9	28	1 0 2
Johnson Hankton Hatchette Toefield	17 17	253 166	14.9	28 22	1 0 2 1
Johnson Hankton Hatchette	17 17 15	253 166 203	14.9 9.8 13.5	28 22 45	1 0 2
Johnson Hankton Hatchette Toefield	17 17 15 14	253 166 203 105	14.9 9.8 13.5 7.5	28 22 45 16	1 0 2 1

Lewis

Luzar

Redmond

Fuamatu-Ma

Opponents

INTERCEPTIONS	S NO	YDS	AVG	LG	TD
Peterson	3	8	2.7	7	0
Craft	2	29	14.5	21	0
Ayodele	2	15	7.5	13	0
Mathis	2	0	0.0	0	0
Cooper	1	12	12.0	12	0
Brackens	1	4	4.0	4	0
Darius	1	4	4.0	4	0
Trapp	1	4	4.0	4	0
Spicer	1	2	2.0	2	0
Bryant	1	0	0.0	0	0
Jaguars	15	78	5.2	21	0
Opponents	17	198	11.6	52	1

100 25.0 65t

2.0

11.3 84t

0

67 22.3 29

30 10.0 21

303 3385 11.2 75t

303 3421

PUNTING	NO	YDS	AVG NET	TB	INLG	В
Royals	45	1852	41.234.8	5	9 51	0
Hanson	23	1001	43.5 31.1	1	4 58	1
Jaguars	69	2853	41.3 33.5	6	13 58	1
Opp.	75	3077	41.0 34.1	7	24 58	0

PUNT RET.	NO	FC	YDS	AVG	LG	TE
Allen	27	15	324	12.0	52	(
Lewis	5	0	45	9.0	14	(
Mathis	2	3	7	3.5	6	(
Jaguars	34	18	376	11.1	52	(
Opponents	40	3	420	10.5	40	(
KICKOFF RET.	NO	YE	S A	VG I	_G	TD
Allen	41	83	31 2	0.3	61	(

KICKOFF RET.	NO	YDS	AVG	LG	TD
Allen	41	831	20.3	61	0
Toefield	14	272	19.4	35	0
Lewis	6	111	18.5	26	0
M. Edwards	2	44	22.0	24	0
Redmond	1	21	21.0	21	0
T. Edwards	1	20	20.0	20	0
Brady	1	10	10.0	10	0
Mathis	1	7	7.0	7	0
Jaguars	67	1316	19.6	61	0
Opponents	58	1227	21.2	58	0

FIELD GOALS 1-19 20-29 30-3940-49 50+

PASSING	ATT	CMP	PCT	YARDS	YDS/ATT	TD	INT	LG	SK/YDS	RATING
Leftwich	418	239	57.2	2819	6.74	14	16	84t	19/90	73.0
Brunell	82	54	65.9	484	5.90	2	0	65t	9/46	89.7
Garrard	12	9	75.0	86	7.17	1	0	28	0/0	122.2
Toefield	2	Car I	50.0	32	16.00	- 0	0	32	0/0	95.8
Royals	1	0	0.00	0	0.00	0	1	0	0/0	0.0
Jaguars	515	303	58.8	3421	6.64	17	17	84t	28/136	76.0
Opponents	510	303	59.4	3385	6.64	23	15	75t	24/134	82.0

Standings: Third in AFC South

Marler	0/0	10/11	4/8	5/12	1/2
Jaguars	0/0 1	10/11	4/8	5/12	1/2
Opponents	0/0	8/8	9/9	6/8	1/2

Marler: (40G, 55B) (48N, 44G) (46N, 49G, 41N, 37G) (29G, 20G) (53G, 27G) (20G, 31N) (49G) (24G) () (44N, 39G) (36N, 23G) (46N, 28G, 41N) (35G, 41N, 28G) (24G, 23G, 34N) (43G, 35G, 21B) (30B)

Opponents: (49G) (27G) (46G, 36G, 29G) (48G, 50N) () (51G) (43G, 43G, 33G) (23G, 32G, 23G) (27G, 26G, 27G) (33G, 48N) (36G, 35G) (47G, 45N) () (22G, 31G) (33G, 38G) ()

SACKS

Brackens 6.0, Stroud 4.5, Douglas 3.5, Henderson 3.5, Meier 1.5, Ayodele 1.0, Barnes 1.0, Peterson 1.0, Slaughter 1.0, Thomas 1.0, Jaguars 24, Opponents 28.

TACKLES (Solo, Assists, Total)

Peterson (87-80-167), Ayodele (97-53-150), Darius (65-53-118), Stroud (82-19-101), Mathis (72-19-91), Henderson (60-17-77), Cooper (37-37-74), Clark (38-35-73), Bryant (59-12-71), Brackens (41-12-53), Spicer (24-13-37), Douglas (27-4-31), Craft (25-5-30), Meier (25-5-30), Slaughter (14-11-25), Barnes (13-2-15), Thomas (7-5-12), A. Mitchell (7-3-10), K. Mitchell (3-7-10), Trapp (3-2-5), Leonard (4-0-4), McCree (0-2-2), Franklin (1-0-1), Adams (0-1-1)

USUAL STARTING LINEUP

OFFENSE

WR Jimmy Smith (12) Matthew Hatchette (4) IT Mike Pearson (16) I G Vince Manuwai (14) Jamar Neshit (2) С Brad Meester (16) RG Chris Naeole (16)

RT Maurice Williams (16) ΤE Kyle Brady (15) Troy Edwards (11) J.J. Stokes (3)

Byron Leftwich (13) Mark Brunell (3) RR Fred Taylor (16)

Marc Edwards (16) FB

DEFENSE

Tony Brackens (15) 1 F DT Marcus Stroud (16) DT John Henderson (16) Hugh Douglas (16) RF OLB Akin Ayodele (16) MLB Mike Peterson (16) OLB Danny Clark (9)

T.J. Slaughter (3) Keith Mitchell (2) Fernando Bryant (16) RCB Rashean Mathis (10)

Jason Craft (6) Donovin Darius (16) FS Deke Cooper (10)

Rashean Mathis (6)

2004 STATISTICS (9-7)

Head Coach: Jack	Del Ri	0	
DATE OPPONENT S	CORE	W/	L ATT
Sept. 12at Buffalo	13-10	W	72,389
Sept. 19DENVER●	7-6	W	69,127
Sept. 26at Tennessee	15-12	W	68,932
Oct. 3 INDIANAPOLIS	17-24	L	73,114
Oct. 10 at San Diego	21-34	L	52,101
Oct. 17 KANSAS ČITY	22-16	W	66,413
Oct. 24 at Indianapolis	27-24	W	56,615
Oct. 31 at Houston Nov. 7 OPEN DATE	6-20	L	70,502
Nov. 14 DETROIT (OT)	- 22 17	w	66,431
Nov. 21 TENNESSEE	15-18	L	69,703
Nov. 28 at Minnesota	16-27	Ĺ	64,004
Dec. 5 PITTSBURGH	16-17	Ĺ	76,877
Dec. 12 CHICAGO●	22-3	w	67,572
Dec. 12 of fload O	28-25	w	70,437
Dec. 26 HOUSTON●	0-21	L	66,227
Jan. 2 at Oakland	13-6	w	41,112
● TV blackout	13-0	vv	41,112
	JA		OPP
TOTAL FIRST DOWNS	30		276
TOTAL FIRST DOWNS	27		290
Rushing		88	83
Passing	16		181
Penalty		80	26
Third Down: Made /Att.			84/205
Third Down Pct.	36		41.0
Fourth Down: Made/A			5/10
Fourth Down Pct.	55		50.0
POSSESSION AVG.	30:2		29:32
TOTAL NET YARDS	500		5134
Average per Game	313		320.9
Total Plays	99		972
Average Per Play		.1	5.3
NET YARDS RUSHING	185		1777
Average per Game	115		111.1
Total Rushes	44		438
NET YARDS PASSING	315		3357
Average per Game	197		209.8
Sacked/Yards Lost	32/15		37/217
Gross Yards	331		3574
Attempts/Completions	513/30		97/306
Completion Pct.	59		61.6
Had Intercepted		11	16
PUNTS/AVERAGE	84/42		74/44.1
NET PUNTING AVG.	84/35		74/35.1
PENALTIES/YARDS	109/94		18/966
FUMBLES/BALLS LOST			30/12
TOUCHDOWNS	2	26	31
Rushing		9	7
Passing	1	7	18
Returns		0	6
BY PERIODS 1 2	3	4 0	T PTS
Jaguars 35 75		39	6 261
Opponents 61 86		99	0 280
SCORING TO BU PART		-	GSTP

SCORING	TD	RU	PA	RT	PAT	FG	s	ΤP
Scobee	0	0	0	0	21/21	24/31	0	93
J. Smith	6	0	6	0			0	36
G. Jones	3	3	0	0			0	18

Jaguars Opponents	26 31	_	17 18	021/21 627/28		
D. Smith	0	0	0	0	1	2
Favors	0	0	0	0	1	2
Wrighster	1	0	1	0	0	6
Toefield	1	0	1	0	0	6
Garrard	1	1	0	0	0	6
FuMafala	1	1	0	0	0	6
T. Edwards	1	0	1	0	0	6
Brady	1	0	1	0	0	6
B. Jones	1	0	1	0	0	8
R. Williams	1	0	1	0	0	10
Leftwich	2	2	0	0	0	12
Hankton	2	0	2	0	0	12
Wilford	2	0	2	0	0	14
Taylor	3	2	1	0	0	18
G. Jones	3	3	0	0	0	18
J. Smith	6	0	6	0	0	36

2-point conversions: R. Williams 2, B. Jones, Wilford, Jaguars 4-4, Opp. 2-3

RUSHING	NO	YDS	AVG	LG	TD
Taylor	260	1224	4.7	46	2
Toefield	51	169	3.3	16	0
G. Jones	62	162	2.6	12	3
Leftwich	39	148	3.8	17	2
Garrard	12	76	6.3	12	1
Fuamatu-Ma'afala	20	69	3.5	10	- 1
T. Edwards	2	2	1.0	2	0
Jaguars	446	1850	4.1	46	9
Opponents	438	1777	4.1	47	7

Jaguars Opponents	305 306	3315 3574	10.9 11.7	65 54	17
Leftwich	1	-7	-7.0	-7	
Lewis	1	4	4.0	4	(
Allen	2	8	4.0	5	(
G. Jones	3	13	4.3	9	(
Fuamatu-Ma'af		19	4.8	8	(
B. Jones	6	84	14.5	26t	1
M. Edwards	7	41	5.9	15	(
Hankton	9	81	9.0	14t	2
Wrighster	10	69	6.9	12	1
Brady	14	103	7.4	21	1
Yoder	14	157	11.2	56	(
Wilford	19	271	14.3	46	2
Williams	27	268	9.9	26	
Toefield	28	151	5.4	16	
Taylor	36	345	9.6	64t	
T. Edwards	50	533	10.7	36	1
Smith	74	1172	15.8	65	(
RECEIVING	NO	YDS	AVG	LG	TD

INTERCEPTIONS	NO	YDS	AVG	LG	TD
Peterson	3	8	2.7	7	О
Darius	5	80	16.0	37	0
Mathis	5	42	8.4	21	0
Grant	2	4	2.0	4	0
Washington	2	0	0.0	0	0
Cooper	1	0	0.0	0	0
D. Smith	1	0	0.0	0	0
Jaguars	16	126	7.9	37	0
Opponents	11	163	14.8	43t	1

PUNTING NO YDS AVG NET TB IN LG B Hanson 84 3592 42.8 35.5 9 28 69 0 Jaguars 84 3592 42.8 35.5 9 28 69 0 Opponents743265 44.1 35.1 13 19 80 0

PUNT RET.

G. Jones

Toefield

Brady M. Edwards NO FC YDS AVG LG TD

18.0 23

8.0

Ö 15

Lewis	23	/ 2	2/ 3	9.9	οu	U
Allen	15	2 1	44 9	9.6	32	0
T. Edwards	3	1	26 8	3.7	14	0
Mathis	1	0	8 8	3.0	8	0
Jaguars	42	10 4	05 9	9.6	50	0
Opponents	38	13 4	29 1	1.3	83t	2
KICKOFF RET.	NO	YDS	AVC	à L	G	TD
Allen	41	831	20.3	3 6	1	0
Lewis	21	386	18.4	1 2	6	0
T. Edwards	15	335	22.3	3 4	5	0
Allon	11	210	10 -		15	Λ

Jaguars	5	7 108	7 19.1	45	0
Opponents	5	0 99	5 19.9	52	0
FIELD GOALS	1-19	20-29	30-39	40-49	50+
Scobee			8/11	5/7	1/3
JAGUARS	0/0	10/10	8/11	5/7	1/3
OPPONENTS	0/0	9/9	7/10	5/8	0/1

3 43 14.3 19

15 15.0

Scobee: (25G, 27G) () () (35N, 48G, 42G, 22G) () (51N) (26G, 32G, 26G, 53G) (44G, 49N, 36G) (31G) (35G, 48G, 44N) (33G, 32G, 42G) (32N, 20G, 29G, 36G, 60N) (30G, 25G) () (31N) (26G, 22G)

Opponents: (42N, 25G) (44G, 22G, 51N)

PASSING ATT CMP PCT YARDS YDS/ATT LG SK/YDS INT 239 57.2 84t Leftwich 418 2819 6.74 14 16 19/90 73.0 5.90 9/46 Brunell 82 54 65.9 484 2 0 65t 89.7 12 9 75.0 86 7.17 28 0/0 122.2 Garrard 0 Toefield 50.0 32 16.00 0 32 0/0 95.8 0 0.00 0 0.00 0 0/0 0.0 Rovals 515 84t 28/136 Jaguars 303 58.8 6.64 76.0 Opponents 510 3385 75t 24/134 82.0 303 59.4 6.64

Standings: Second in AFC South

(26G, 40G) (46G) (21G, 28G) (31G, 42N) (34G) (38G, 21G) (32N, 21G) (41G) (25G, 33G) (37G) (47N, 42G) (35G, 31N) (34B) (35G, 27G)

Favors 5.5, Henderson 5.5, Peterson 5.0, Stroud 4.5, McCray 3.5, Gildon 3.0, Ayodele 2.0, D. Smith 2.0, Barnes 1.0, Cooper 1.0, Grant 1.0, Patterson 1.0, Meier 0.5, Ransom 0.5, Jaguars 37, Opponents 32.

TACKLES (Solo, Assists, Total)
Peterson (102-76-178), Ayodele (82-49-131), Darius (78-47-125), Henderson (78-20-98), Washington (65-21-86), Grant (63-21-84), Stroud (63-17-80), D. Smith (43-35-78), Mathis (54-17-71), Favors (27-12-39), Cooper (23-12-35), Meier (21-12-33), McCray (21-6-27), Bolden (22-3-25), Hendricks (13-10-23), Gildon (16-3-19), Thomas (14-2-16), Ransom (9-7-16), Barnes (5-5-10), Patterson (2-6-8), Spicer (5-2-7), Blade (4-1-5), Green (2-0-0), Maddox (1-0-1)

USUAL STARTING LINEUP

OFFENSE

WR	Jimmy Smith (16)
LT	Ephraim Salaam (12)
	Mike Pearson (4)
LG	Vince Manuwai (16)
С	Brad Meester (16)
RG	Chris Naeole (16)
RT	Maurice Williams (16)
TE	Kyle Brady (8)
	Todd Yoder (8)
	George Wrighster (3)
WR	Reggie Williams (15)
OB	Byron Leftwich (14)

Fred Taylor (14) Marc Edwards (5) Greg Jones (3)

DEFENSE Rob Meier (8)

	Bobby McCray (7)
	Paul Spicer (2)
DT	Marcus Stroud (16)
DT	John Henderson (16)
RE	Greg Favors (11)
	Lionel Barnes (3)
OLB	Akin Ayodele (16)
MLB	Mike Peterson (16)
OLB	Daryl Smith (13)
LCB	Rashean Mathis (16)
RCB	Dewayne Washington (16)
SS	Donovin Darius (16)
FS	Deon Grant (16)







PLAYOFF GAME SUMMARIES

1996 AFC WILD-CARD PLAYOFF ● JAGUARS 30, BILLS 27 DECEMBER 28, 1996, RICH STADIUM

JACKSONVILLE JAGUARS (10-7) 10 7 3 10 — 30 BUFFALO BILLS (10-7) 14 3 3 7 — 27

The Jaguars won their first-ever playoff game with a come-from-behind victory over Buffalo and became the first road team to win a postseason game at Rich Stadium. Natrone Means rushed for 175 yards and a touchdown, and Mike Hollis kicked three field goals, the game-winner with 3:07 to play. Buffalo jumped out to a 7-0 lead, but Clyde Simmons intercepted Jim Kelly and ran 20 yards for a score to tie the game. Simmons also had two sacks. Buffalo took a 27-20 lead early in the fourth quarter, but Mark Brunell found Jimmy Smith for a 2-yard TD pass to tie the score, and Aaron Beasley recovered a fumble prior to Hollis' field goal.

	TEAM	QTR	TIME	SCORING PLAY	TEAM STATS JAX BUFF
	Buf.		1	11:30	Thomas 7 pass from Kelly
	(Christi	e kick)	First D	owns	18 19
	Jax.	1	6:26	Simmons 20 interception return (Hollis kick)	Total Yards 409 308
	Buf.		1	2:26	Thomas 2 run (Christie kick)
	Rushin	g Yard	s 184	92	
	Jax.	1	0:10	Hollis 27 field goal	Passing Yards 225 216
	Jax.	2	3:45	Means 30 run (Hollis kick)	Att-Comp-Int 33-18-2 36-22-1
	Buf.		2	1:56	Christie 33 field goalThird Downs
	7-17	5-15			
	Buf.		3	10:20	Christie 47 field goalFourth Downs
	1-1	0-1			
	Jax.	3	2:45	Hollis 24 field goal	Punts-Avg. 5-50.6 5-43.2
	Buf.		4	14:17	Burris 38 interception return
(Christie kick)Fumbles-Lost			Fumble	es-Lost	0-0 4-2
	Jax.	4	8:40	Smith 2 pass from Brunell (Hollis kick)	Penalties-Yards 6-42 6-39
	Jax.	4	3:07	Hollis 45 field goal	Possession 33:06 26:54
	Attenda	ance: 7	0 213		

JAGUARS RUSHING: Means 31-175 (1 TD), Brunell 3-9, Stewart 1-0.

BILLS RUSHING: Thomas 14-50 (1 TD), Kelly 4-18, Holmes 9-10, Tasker 1-9, Tindale 1-5.

JAGUARS PASSING: Brunell 33-18-239, 1 TD, 2 INT.

BILLS PASSING: Kelly 32-21-239, 1 TD, 1 INT, Collins 4-1-7, 0 TD, 0 INT.

JAGUARS RECEIVING: Smith 5-58 (1 TD), McCardell 4-76, Mitchell 3-64, Maston 2-21, Jackson 1-11,

Brown 1-8, Stewart 1-5, Means 1-(-4).

BILLS RECEIVING: Early 9-122, Reed 3-32, Tasker 3-30, Johnson 3-27, Thomas 3-24, Holmes 1-11.

1996 AFC DIVISIONAL PLAYOFF ● JAGUARS 30, BRONCOS 27 JANUARY 4, 1997, MILE HIGH STADIUM

JACKSONVILLE JAGUARS (11-7) 0 13 7 10 — 30 DENVER BRONCOS (13-4) 12 0 0 15 — 27

The Jaguars won their seventh straight game as they shocked the football world with their upset victory over the 13-3 Broncos. After falling behind 12-0, the Jaguars scored on their next six possessions, all on drives of 50 yards and longer, taking a 30-20 lead. Denver had not lost at home all season and had not lost a playoff game at Mile High Stadium since 1984. Natrone Means rushed for 140 yards, and Mark Brunell threw TD passes to Keenan McCardell and Jimmy Smith. The Jaguars dominated in yards, first downs and time of possession.

TEAM	QTR	TIME	SCORING PLAY	TEAM STATS	JAX	DEN
Den.	1	6:22	Hebron 1 run (Elam kick blocked by Simmons)	First Downs	22	21
Den.	1	0:33	Sharpe 18 pass from Elway (run failed)	Total Yards	443	351
Jax.	2	11:15	Hollis 46 field goal	Rushing Yards	203	126
Jax.	2	2:58	Means 8 run (Hollis kick)	Passing Yards	240	225
Jax.	2	0:10	Hollis 42 field goal	Att-Comp-Int 2	29-18-0	38-25-0
Jax.	3			Third Downs	8-15	6-12
Jax.	4	10:51	Hollis 22 field goal	Fourth Downs	0-0	1-1
Den.	4		Davis 2 run (Davis run)	Punts-Avg.	3-39.7	5-42.6
Jax.	4		Smith 16 pass from Brunell (Hollis kick)	Fumbles-Lost	0-0	1-0
Den.	4	1:50	McCaffrey 15 pass from Elway (Elam kick)	Penalties-Yards	3-18	8-64
Vincella	100			Possession	32:24	27:36

Attendance: 75,678

JAGUARS RUSHING: Means 21-140 (1 TD), Brunell 7-44, Stewart 8-19. **BRONCOS RUSHING:** Davis 14-91 (1 TD), Elway 5-30, Hebron 2-5 (1 TD). **JAGUARS PASSING:** Brunell 29-18-245, 2 TD, 0 Int.



1996 AFC CHAMPIONSHIP GAME ● PATRIOTS 20, JAGUARS 6 JANUARY 12, 1997, FOXBORO STADIUM

JACKSONVILLE JAGUARS (11-8) 0 3 3 0 — 6
NEW ENGLAND PATRIOTS (13-5) 7 6 0 7 — 20

In just their second season, the Jaguars' saw their hopes of reaching the Super Bowl end in the AFC Championship game on a cold night in New England. The game began ominously for Jacksonviille on its first series, when punter Bryan Barker fielded a high snap and was tackled at the Jaguars' four-yard line. The Patriots scored a touchdown two plays later. Mistakes haunted the Jaguars throughout the game, with a total of four turnovers - three on their last four possessions - including an end zone interception and a fumble that was returned for a touchdown. The Jaguars held the ball for 34:43 and held the Patriots to just 234 yards, but Jacksonville could manage only two field goals by Mike Hollis.

TEAM	QTR	TIME	SCORING PLAY	TEAM STATS	JAX	NE
NE	1	12:34	Martin 1 run (Vinatieri kick)	First Downs	18	13
Jax.	2	10:33	Hollis 32 field goal	Total Yards	289	234
NE	2	7:23	Vinatieri 29 field goal	Rushing Yards	101	73
NE	2	0:00	Vinatieri 20 field goal	Passing Yards	188	161
Jax.	3	2:37	Hollis 28 field goal	Att-Comp-Int	38-20-2	33-20-1
NE	4	2:24	Smith 47 fumble return (Vinatieri kick)	Third Downs	5-14	2-13
				Fourth Downs	0-2	1-2
				Punts-Avg.	5-36.4	6-39.7
				Fumbles-Lost	3-2	2-1
				Penalties-Yards	4-23	2-5
				Possession	34:43	25:17

Attendance: 60,190

JAGUARS RUSHING: Means 19-43, Stewart 7-40, Brunell 6-34, Barker 1-(-16). PATRIOTS RUSHING: Martin 19-59 (1 TD), Meggett 3-9, Bledsoe 1-4, Byars 1-1.

JAGUARS PASSING: Brunell 38-20-190, 0 TD, 2 Int. PATRIOTS PASSING: Bledsoe 33-20-178, 0 TD, 1 Int.

JAGUARS RECEIVING: Mitchell 7-63, McCardell 6-62, Smith 3-45, Stewart 2-8, Brown 1-10, Barlow 1-2.

PATRIOTS RECEIVING: Glenn 5-33, Jefferson 4-91, Byars 4-16, Martin 3-18, Meggett 3-15, Coates 1-5.

1997 AFC WILD-CARD PLAYOFF ● BRONCOS 42, JAGUARS 17 DECEMBER 27, 1997, MILE HIGH STADIUM

JACKSONVILLE JAGUARS (11-6) 0 7 10 0 — 17 DENVER BRONCOS (13-4) 14 7 0 21 — 42

The Jaguars returned to the site of their historic playoff upset over Denver a year earlier, but the outcome was not to be the same. The Broncos took a 21-0 lead early in the second quarter, however the Jaguars closed the gap to 21-17 in the third quarter with a blocked punt returned for a touchdown and looked to make a rally. On the next series the defense forced a fumble, but the Jaguars could not capitalize as a fumbled snap at the Denver 16-yard line ended the Jaguars' momentum. The Broncos rolled up 511 yards on offense, 310 of them on the ground, and scored five rushing touchdowns in the game. The Jaguars held the ball for just 19:01, their lowest time of possession ever.

TEAM	QTR	TIME	SCORING PLAY	TEAM STATS	JAX	DEN
Den.	1	6:22	Hebron 1 run (Elam kick blocked by Simmons)	First Downs	14	28
Den.	1	7:39	Davis 2 run (Elam kick)	Total Yards	237	511
Den.	1	2:37	Smith 43 pass from Elway (Elam kick)	Rushing Yards	50	310
Den.	2	10:46	Davis 5 run (Elam kick)	Passing Yards	187	201
Jax.	2	5:09	Means 1 run (Hollis kick)	Att-Comp-Int	32-18-1	24-16-0
Jax.	3		Hollis 38 field goal	Third Downs	3-10	12-16
Jax.	3	9:16	Davis 29 blocked punt return (Hollis kick)	Fourth Downs	0-1	1-1
Den.	4	13:21	Loville 25 run (Elam kick)	Punts-Avg.	4-29.5	3-33.0
Den.	4		Loville 8 run (Elam kick)	Fumbles-Lost	1-1	3-2
Den.	4	1:11	Hebron 6 run (Elam kick)	Penalties-Yards	9-54	9-94
				Possession	19:01	40:59
A 44I -						

Attendance: 74,481

JAGUARS RUSHING: Means 10-40 (1 TD), Stewart 1-6, Brunell 3-4.

BRONCOS RUSHING: Davis 31-184 (2 TD), Loville 11-103 (2 TD), Hebron 6-23 (1 TD), Elway 1-0.

JAGUARS PASSING: Brunell 32-18-203, 0 TD, 1 INT. BRONCOS PASSING: Elway 24-16-223, 1 TD, 0 INT.

JAGUARS RECEIVING: McCardell 6-55, Smith 6-55, Stewart 3-46, Jones 1-37, Mitchell 1-7, Means 1-3 BRONCOS RECEIVING: Davis 4-11, Smith 3-99 (1 TD), McCaffrey 2-33, Green 2-32, Sharpe 2-29,

Griffith 2-9, Loville 1-10





1998 AFC WILD-CARD PLAYOFF ● JAGUARS 25, PATRIOTS 10 JANUARY 3, 1999, ALLTEL STADIUM

NEW ENGLAND PATRIOTS (9-8) 0 0 7 3 — 10 JACKSONVILLE JAGUARS (12-5) 6 6 0 13 — 25

The Jaguars hosted their first-ever home playoff game and defeated the Patriots to advance to the divisional playoffs. Mark Brunell returned as the starter after missing nearly three games with a high-ankle sprain. For the Patriots, Scott Zolak started for the injured Drew Bledsoe. The Patriots did not score on their eight first-half possessions. The Jaguars took advantage and scored on two Mike Hollis field goals and a 13-yard run by Fred Taylor. New England scored 10 points before the Jaguars bounced back with 13 in the fourth quarter. Taylor's 162 yards rushing were the second-most in a post-season game in Jaguars' history, and his 33 attempts were the most. Hollis' four field goals without a miss extended his streak of consecutive field goals in the postseason to 12 and broke his postseason single-game record.

TEAM	QTR	TIME	SCORING PLAY	TEAM STATS	NE	JAX
Jax.	1	8:57	Hollis 35 field goal	First Downs	14	17
Jax.	1	2:01	Hollis 24 field goal	Total Yards	206	308
Jax.	2	5:58	Taylor 13 run (2-point run failed)	Rushing Yards	35	160
N.E.	3	4:27	Edwards 1 run (Vinatieri kick)	Passing Yards	171	148
N.E.	4	14:48	Vinatieri 27 field goal	Att-Comp-Int	44-21-1	34-14-0
Jax.	4	12:24	Smith 37 pass from Brunell (Hollis kick)	Third Downs	5-15	7-18
Jax.	4	5:52	Hollis 34 field goal	Fourth Downs	0-1	0-1
Jax.	4	1:44	Hollis 21 field goal	Punts-Avg.	8-47.3	6-44.8
			_	Fumbles-Lost	4-2	2-0
				Penalties-Yards	6-50	4-35
				Possession	28:00	32:00

Attendance: 71, 139

JAGUARS RUSHING: F. Taylor 33-162 (1 TD), Brunell 4- (-2) PATRIOTS RUSHING: Edwards 17-28 (1 TD), Shaw 1-4, Carter 1-3

JAGUARS PASSING: Brunell 34-14-161, 1 TD, 0 INT PATRIOTS PASSING: Zolak 44-21-190, 0 TD, 1 INT

JAGUARS RECEIVING: McCardell 6-72, Smith 5-56 (1 TD), Mitchell 1-22, D. Jones 1-8, Shelton 1-3 PATRIOTS RECEIVING: Brown 4-46, Jefferson 4-30, Simmons 3-42, Edwards 3-33, Cullors 2-17,

Coates 2-10, Carter 2-3, Purnell 1-9

1998 AFC DIVISIONAL PLAYOFF ● JETS 34, JAGUARS 24 JANUARY 10, 1999, GIANTS STADIUM

JACKSONVILLE JAGUARS (12-6) 0 7 7 10 — 24 NEW YORK JETS (13-4) 7 10 14 3 — 34

The Jaguars' season ended in 26 degree temperatures in New York, with the Jets jumping out to a 17-0 lead and coasting to the win. Jacksonville's only first-half score was a 52-yard pass from Mark Brunell to Jimmy Smith on the final play. The Jaguars couldn't stop New York's Keyshawn Johnson, who scored both rushing and receiving and also intercepted a pass. With the score 31-24 late in the fourth quarter, Brunell, who threw three TDs and three interceptions, had a chance to tie the game late after a Donovin Darius interception of Vinny Testaverde in the end zone. But the Jaguars went 3-and-out and the Jets added a field goal for their final points. Smith caught two TD passes and became the first Jaguar to have 100 receiving yards in a playoff game.

TEAM	QTR	TIME	SCORING PLAY	TEAM STATS	JAX	NYJ
NYJ	1	10:26	Johnson 21 pass from Testaverde (Hall kick)	First Downs	14	29
NYJ	2	10:35	Hall 52 field goal	Total Yards	251	429
NYJ	2	0:33	Johnson 10 run (Hall kick)	Rushing Yards	95	151
Jax.	2	0:00	Smith 52 pass from Brunell (Hollis kick)	Passing Yards	156	278
NYJ	3	9:13	Martin 1 run (Hall kick)	Att-Comp-Int	31-12-3	36-24-1
Jax.	3	8:08	McCardell 3 pass from Brunell (Hollis kick)	Third Downs	4-12	10-14
NYJ	3	2:16	Martin 1 run (Hall kick)	Fourth Downs	1-2	0-0
Jax.	4	9:58	Smith 19 pass from Brunell (Hollis kick)	Punts-Avg.	3-37.0	2-34.5
Jax.	4	6:38	Hollis 37 field goal	Fumbles-Lost	1-1	2-2
NYJ	4	0:24	Hall 30 field goal	Penalties-Yards	3-25	5-38
			-	Possession	20:44	39:16

Attendance: 78,817

JAGUARS RUSHING: F. Taylor 20-86, Brunell 2-9

JETS RUSHING: Martin 36-124 (2 TD), Johnson 2-28 (1 TD), Testaverde 1-(-1)

JAGUARS PASSING: Brunell 31-12-156, 3 TD, 3 INT

JETS PASSING: Testaverde 36-24-284, 1 TD, 1 INT JAGUARS RECEIVING: Smith 5-104 (2 TD), McCardell 4-32 (1 TD), Mitchell 2-13, Banks 1-7 JETS RECEIVING: Johnson 9-121 (1 TD), Martin 6-58, Chrebet 4-45, Byars 2-11, Ward 1-18, Brady

1-17, Meggett 1-14



1999 AFC DIVISIONAL PLAYOFF ● JAGUARS 62, DOLPHINS 7 JANUARY 15, 2000, ALLTEL STADIUM

MIAMI DOLPHINS (10-8) 0 7 0 0 — 7 JACKSONVILLE JAGUARS (15-2) 24 17 14 7 — 62

Scoring on their first five possessions, the Jaguars advanced to their second AFC Championship game in four seasons with a record-setting defeat of Miami, in what would be Dan Marino's final game. The 62 points scored were the second-most in NFL postseason history and the most scored in an AFC playoff game, and the 55-point margin of victory was the second-largest in NFL postseason history. Mark Brunell returned to action after missing the season finale with a knee injury. Fred Taylor ran 90 yards for a touchdown, the longest in NFL postseason history. The 41 points in the first half also tied the NFL postseason record. Jay Fiedler connected with Jimmy Smith for a 70-yard touchdown to take a 48-7 lead. The Jaguars scored twice more in the game, on a touchdown catch by Alvis Whitted and a five-yard run by Chris Howard. The 62 points scored were the Jaguars' most ever.

TEAM	OTR	TIME	SCORING PLAY	TEAM STATS	MIA	JAX	
Jax.	1		Smith 8 pass from Brunell (Hollis kick)	First Downs	10	21	
Jax.	1		Hollis 45 field goal	Total Yards	131	520	
Jax.	1		Taylor 90 run (Hollis kick)	Rushing Yards	21	257	
Jax.	1		Brackens 16 fumble return (Hollis kick)	Passing Yards	110	263	
Jax.	2	14:48	Taylor 39 pass from Brunell (Hollis kick)	Att-Comp-Int	41-16-2	20-12-1	
Jax.	2	12:05	Stewart 25 run (Hollis kick)	Third Downs	2-13	8-16	
Jax.	2	1:51	Hollis 28 field goal	Fourth Downs	0-2	0-0	
Mia.	2	0:03	Gadsden 20 pass from Marino (Mare kick)	Punts-Avg.	9-39.6	5-39.0	
Jax.	3	12:03	Smith 70 pass from Fiedler (Hollis kick)	Fumbles-Lost	6-5	1-1	
Jax.	3	6:19	Whitted 38 pass from Fiedler (Hollis kick)	Penalties-Yards	9-88	7-51	
Jax.	4	10:37	Howard 5 run (Hollis kick)	Possession	24:37	35:23	
Attendance: 75 173							

JAGUARS RUSHING: Taylor 18-135 (1 TD), Stewart 11-62 (1 TD), Howard 15-54 (1 TD), Brunell 1-6, Shelton 1-0 DOLPHINS RUSHING: Denson 6-10, Pritchett 2-10, Johnson 8-9, Hutton 1-(-8), Marino 1-0 JAGUARS PASSING: Brunell 9-5-105, 2 TD, 0 INT; Fiedler 11-7-172, 2 TD, 1 INT; Quinn 0-0-0 DOLPHINS PASSING: Marino 25-11-95, 1 TD, 2 INT; Huard 16-5-46, 0 TD, 0 INT

JAGUARS RECEIVING: Smith 5-136 (2 TD), McCardell 4-52, Taylor 1-39 (1 TD), Whitted 1-38 (1 TD), Shelton 1-12

DOLPHINS RECEIVING: Gadsden 6-62 (1 TD), Konrad 3-30, McDuffie 2-19, Pritchett 2-7, Johnson 2-11, Drayton 1-2

1999 AFC CHAMPIONSHIP GAME ● TITANS 33, JAGUARS 14 JANUARY 23, 2000, ALLTEL STADIUM

TENNESSEE TITANS (16-3) 7 3 16 7 — 33 JACKSONVILLE JAGUARS (15-3) 7 7 0 0 — 14

The Jaguars' season came to a sudden end, as Tennessee defeated Jacksonville for the third time in the season. A record crowd of 75,206 saw the Jaguars get off to a fast start, with Kyle Brady scoring a touchdown on a seven-yard pass from Mark Brunell. The Titans responded with a nine-yard touchdown catch by Yancey Thigpen. Then the Jaguars took a 14-7 lead on a 33-yard TD run by James Stewart. But Reggie Barlow fumbled a punt that was recovered by the Titans and converted into a 34-yard field goal. The second half was all Tennessee, as the Titans scored 23 unanswered points and shut out the Jaguars. The Titans got a one-yard touchdown run by Steve McNair. Then came a safety of Mark Brunell, and on the free kick Derrick Mason returned the ball 80 yards for a touchdown. The Jaguars could not recover, as they had three turnovers in the last 16 minutes of the game. Tennessee scored once in the fourth quarter for the 33-14 final score.

TEAM	QTR	TIME	SCORING PLAY	TEAM STATS	JAX	TEN
Jax.	1	11:20	Brady 7 pass from Brunell (Hollis kick)	First Downs	17	20
Ten.	1	5:30	Thigpen 9 pass from McNair (Hollis kick)	Total Yards	289	360
Jax.	2	4:36	Stewart 33 run (Hollis kick)	Rushing Yards	177	144
Ten.	2	0:20	Del Greco 34 field goal	Passing Yards	112	216
Ten.	3	9:24	McNair 1 run (Del Greco kick)	Att-Comp-Int	23-14-1	38-14-2
Ten.	3	5:13	Brunell sacked by Evans and Fisk for safety	Third Downs	3-10	3-10
Ten.	3	4:56	Mason 80 free kick return (Del Greco kick)	Fourth Downs	0-0	0-2
Ten.	4	6:59	McNair 1 run (Del Greco kick)	Punts-Avg.	5-39.8	3-45.3
				Fumbles-Lost	5-3	5-4
				Penalties-Yards	5-39	9-100
				Possession	31:36	28:24

Attendance: 75,206

JAGUARS RUSHING: F. Taylor 19-110, Stewart 3-35 (1 TD), Brunell 1-(-1)

TITANS RUSHING: McNair 9-91 (2 TD), George 25-86 JAGUARS PASSING: Brunell 38-19-226, 1 TD, 2 INT TITANS PASSING: McNair 23-14-112, 1 TD, 1 INT

JAGUARS RECEIVING: McCardell 6-67, Smith 5-92, Brady 5-44 (1 TD), Taylor 2-16, Jones 1-7 TITANS RECEIVING: Harris 3-33, George 3-19, Byrd 2-19, Thigpen 2-16 (1 TD), Wycheck 2-12,

Dyson 1-12, Neal 1-1





TicketsNow is an Official Sponsor of the Jacksonville Jaguars.



JAGUARS FANS SAVE \$25

on any order of sports, concert, or theater tickets from TicketsNow.


Go to: www.TicketsNow.com/jaguars

Or call: (800) 842-7112

Discount code: 8043-6002-5839-3469

This Discount Code is valid for \$25 off every order through January 31, 2007. Discount Code is redeemable only at www.TicketsNow.com/jaguars or by calling (800) 842-7112. To redeem online, enter the 16-digit code in the Discount Code field on the order form. The \$25 discount will be applied when the order is processed. Limit one Discount Code per order. Discount Code may not be combined with any other discount, coupon, or special offer. Discount Code is non-refundable, has no cash value, and has no residual value. Not valid towards the purchase of any parking pass or gift card. Discount Code expires 01/31/07.

SPORTS • CONCERTS • THEATER www.TicketsNow.com • (800) 842-7112



INDIVIDUAL RECORDS / REGULAR SEASON

SERVICE

SEASONS

- 11 Jimmy Smith
- Mark Brunell
- 8 Tony Brackens, Donovin Darius, Fred
 - Tony Boselli, Kyle Brady, Mike Hollis
- Bryan Barker, Aaron Beasley, Brant Boyer, Todd Fordham, Rich Griffith, Kevin Hardy, Keenan McCardell, Brad Meester, Rob Meier, Joel Smeenge, Paul Spicer

MOST GAMES PLAYED

- 171 Jimmy Smith
- 120 Mark Brunell
- 108 Mike Hollis
- 107 Tony Brackens
- 105 Donovin Darius
- 104 Kyle Brady 97
- Fred Taylor 96 Bryan Barker
- Keenan McCardell 95
- 92 **Brad Meester**
- Tony Boselli, Rob Meier
- 87 Rich Griffith
- 86 Kevin Hardy
- 80 Marcus Stroud
- 79 Joe Zelenka

MOST CONSECUTIVE GAMES PLAYED

- Bryan Barker (1995-2000)
- 92 Brad Meester (2000-05)
- Jimmy Smith (1995-2000)
- Mike Hollis (1995-2000)
- Marcus Stroud (2001-05), Joe Zelenka (2001-05)
- 75 Rob Meier (2000-04)
- 74 Ben Coleman (1995-99)
- 67 Kyle Brady (1999-2003)
- 64 Pete Mitchell (1995-98), Akin Ayodele (2002-05), John Henderson (2002-05)
- Chris Naeole (2002-05)

MOST STARTS

- 150 Jimmy Smith
- 117 Mark Brunell
- 105 **Donovin Darius**
- 96 Kyle Brady
- Fred Taylor
- 92 Keenan McCardell, Brad Meester
- 90 Tony Boselli
- 83 Kevin Hardy
- 75 Tony Brackens
- 69 Maurice Williams

MOST CONSECUTIVE STARTS

- Brad Meester (9/3/00 through 12/4/05) 92
- 64 Marcus Stroud (9/8/02 through 1/1/06)
- Chris Naeole (9/8/02 through 12/24/05) 63
- 58 Kevin Hardy (12/21/97 through 11/18/01)
- 52 Kyle Brady (9/17/00 through 10/12/03)
- 48 Ben Coleman (9/1/96 through 12/28/98)
- Mike Peterson (9/7/03 through 1/1/06)
- Maurice Williams (9/7/03 through

SCORING

MOST POINTS

Career

764 Mike Hollis (1995-2001), 175 FG, 239

PAT

418 Jimmy Smith (1995-2005), 69 TD, 2 2-PT

352 Fred Taylor (1998-2005), 58 TD, 2 2-PT 228 James Stewart (1995-99), 38 TD

200 Josh Scobee (2004-05), 47 FG, 59

PAT

190 Keenan McCardell (1996-2001), 30 TD, 5 2-PT

- 120 Stacey Mack (1999-2002), 20 TD
- 90 Mark Brunell (1995-2003), 14 TD, 3 2-PT
- 90 Seth Marler (2003), 20 FG, 30 PAT 82
- Kyle Brady (1999-2005), 13 TD, 2 2-PT 72 Natrone Means (1996-97), 12 TD

Season

134

- Mike Hollis (1997), 31 FG, 41 PAT 130
- Mike Hollis (1999), 31 FG, 37 PAT
- Mike Hollis (1996), 30 FG, 27 PAT Mike Hollis (1998), 21 FG, 45 PAT 117
- 108
- 107 Josh Scobee (2005), 23 FG, 38 PAT Mike Hollis (2000), 24 FG, 33 PAT 105
- 102 Fred Taylor (1998), 17 TD
- 93 Josh Scobee (2004), 24 FG, 21 PAT
- 90 Seth Marler (2003), 20 FG, 30 PAT
- 87 Mike Hollis (1995), 20 FG, 27 PAT
- 84 Fred Taylor (2000), 14 TD

Game

- 30 James Stewart (10/12/97 vs. Phil.), 5 TD
- 24 Fred Taylor (11/19/00 at Pitt.), 4 TD 18 Jimmy Smith (12/3/95 at Den.), 3 TD
- 18 Fred Taylor (11/15/98 vs. T.B.), 3 TD
- 18 Jimmy Śmith (9/10/00 at Balt.), 3 TD
- 18 Mike Hollis (9/10/00 at Balt.), 5 FG, 3 PAT
- Fred Taylor (12/3/00 vs. Clev.), 3 TD 18 18 Stacey Mack (9/29/02 vs. NYJ), 3 TD
- 18 LaBrandon Toefield (12/24/05 at Hou.), 3 TD

MOST POINTS, ROOKIE

Season

- 102 Fred Taylor (1998), 17 TD
- 93 Josh Scobee (2004), 24 FG, 21 PAT
- 90 Seth Marler (2003), 20 FG, 30 PAT
- 30 Matt Jones (2005), 5 TD
- 28 Hayden Epstein (2002), 13 PAT, 5 FG
- 18 LaBrandon Toefield (2003), 3 TD
- 18 James Stewart (1995), 3 TD
- 18 Elvis Joseph (2001), 3 TD
- Greg Jones (2004), 3 TD

MOST CONSECUTIVE GAMES SCORING

- Mike Hollis (12/24/95 through 9/10/00) 67
- 25 Mike Hollis (10/16/00 through 12/30/01)
- 17 Josh Scobee (1/2/05 through 1/1/06)
- 16 Seth Marler (9/7/03 through 12/28/03) 14
- Mike Hollis (9/3/95 through 12/10/95) Josh Scobee (9/12/04 through 12/19/04)

MOST CONSECUTIVE GAMES SCORING A TOUCHDOWN

- 7 Fred Taylor (11/12/00 through 12/23/00)
- Fred Taylor (10/25/98 through 11/22/98)
- Natrone Means (11/9/97 through 11/30/97)
 - James Stewart (11/21/99 through 12/13/99) Fred Taylor (12/13/99 through 1/2/00)

MOST TOUCHDOWNS Career





- 69 Jimmy Smith (1995-2005), 67 receiving
 - 1 kickoff return, 1 blocked punt
- 58 Fred Taylor (1998-2005), 51 rushing, 7 receiving
- James Stewart (1995-99), 33 rushing, 38 5 receiving
- 30 Keenan McCardell (1996-2001), 30 receiving 20 Stacey Mack (1999-2002), 19 rushing, 1 receiving
- 14 Mark Brunell (1995-2003), 14 rushing Season
 - 17 Fred Taylor (1998), 14 rushing, 3 receiving
 - Fred Taylor (2000), 12 rushing, 2 receiving 13 James Stewart (1999), 13 rushing
 - 10 James Stewart (1996), 8 rushing, 2 receiving
 - Stacey Mack (2001), 9 rushing, 1 receiving
 - 9 James Stewart (1997), 8 rushing, 1 receiving 9
 - Natrone Means (1997), 9 rushing 9 Stacey Mack (2002), 9 rushing

Game

- James Stewart (10/12/97 vs. Phil.), 5 rushing 5 4 Fred Taylor (11/19/00 at Pitt.), 3 rushing,
- 1 receivina Jimmy Smith (12/3/95 at Den.), 1 receiving,
- 3 1 kickoff return, 1 blocked punt
- 3 Fred Taylor (11/15/98 vs. T.B.), 3 rushing Jimmy Smith (9/10/00 at Balt.), 3 receiving
- Fred Taylor (12/3/00 vs. Clev.), 3 rushing
- Stacey Mack (9/29/02 vs. NYJ), 3 rushing
- LaBrandon Toefield (12/24/05 at Hou.), 3 rushing

MOST TOUCHDOWNS, ROOKIE

- Fred Taylor (1998), 14 rushing, 3 receiving 17
 - Matt Jones (2005), 5 receiving
 - James Stewart (1995), 2 rushing, 1 receiving
- Elvis Joseph (2001), 2 receiving, 1 kickoff return
- LaBrandon Toefield (2003), 2 rushing, 1 receiving
- Greg Jones (2004), 3 rushing

MOST FIELD GOALS

Career

- Mike Hollis (1995-2001), 217 attempts 175
- 47 Josh Scobee (2004-05), 61 attempts
 - Seth Marler (2003), 33 attempts
 - Tim Seder (2002), 12 attempts
- 5 Danny Boyd (2002), 5 attempts
- 5 Hayden Epstein (2002), 9 attempts

Season

- 31 Mike Hollis (1997), 36 attempts
- 31 Mike Hollis (1999), 38 attempts 30
- Mike Hollis (1996), 36 attempts 24
- Mike Hollis (2000), 26 attempts
- 24 Josh Scobee (2004), 31 attempts
- 23 Josh Scobee (2005), 30 attempts

Game

- Mike Hollis (12/1/96 vs. Cin.), 5 attempts
- Mike Hollis (11/30/97 vs. Balt.), 5 attempts Mike Hollis (9/10/00 at Balt.), 5 attempts
- Josh Scobee (12/24/05 at Hou.), 5 atts.
- 4 Mike Hollis (6 games)
- 4 Josh Scobee (10/24/04 at Ind.), 4 attempts
- Josh Scobee (11/20/05 at Ten.), 4 attempts
- Josh Scobee (1/1/06 vs. Ten.), 5 attempts

MOST CONSECUTIVE GAMES SCORING A FIELD GOAL

- 10 Mike Hollis (9/12/99 through 11/21/99)
- 8 Mike Hollis (12/24/95 through 10/13/96)
- Seth Marler (9/7/03 through 11/2/03)
- Josh Scobee (11/13/05 through 1/1/06)

- Josh Scobee (10/24/04 through 12/12/04)
- MOST CONSECUTIVE FIELD GOALS
 - Mike Hollis (11/1/98 through 9/19/99) 20 16 Mike Hollis (10/12/97 through 11/30/97)
 - Mike Hollis (9/3/00 through 10/29/00) 13
 - Mike Hollis (9/26/99 through 11/7/99)

HIGHEST FIELD GOAL PERCENTAGE Career (minimum 25 attempts)

80.65 Mike Hollis (1995-2001), 175 of 217

77.00 Josh Scobee (2004-05), 47 of 61 Season (minimum 16 attempts)

- 92.3 Mike Hollis (2000), 24 of 26
- 86.1 Mike Hollis (1997), 31 of 36
- 83.3 Mike Hollis (1996), 30 of 36 81.6
- Mike Hollis (1999), 31 of 38 8.08 Mike Hollis (1998), 21 of 26
- 77.4 Josh Scobee (2004), 24 of 31

LONGEST FIELD GOALS

- Mike Hollis (10/8/95 vs. Pittsburgh) 53
- 53 Mike Hollis (9/29/96 vs. Carolina)
- 53 Seth Marler (10/5/03 vs. San Diego)
- 53 Josh Scobee (10/24/04 at Indianapolis)
- Josh Scobee (10/9/05 vs. Cincinnati) 53

MOST EXTRA POINTS

Career

- 239 Mike Hollis (1995-2001), 242 attempts
 - 59 Josh Scobee (2004-05), 60 attempts
- 30 Seth Marler (2003), 30 attempts
- Hayden Epstein (2002), 13 attempts 13 Season
 - 45 Mike Hollis (1998), 45 attempts
 - 41 Mike Hollis (1997), 41 attempts
 - 38 Josh Scobee (2005), 39 attempts 37 Mike Hollis (1999), 37 attempts
 - 33 Mike Hollis (2000), 33 attempts
 - 21 Josh Scobee (2004), 21 attempts

Game

- Mike Hollis (11/1/98 at Balt.), 6 attempts 6
- Mike Hollis (12/3/00 vs. Clev.), 6 attempts Mike Hollis (10/12/97 vs. Phil.), 5 attempts
- Mike Hollis (10/31/99 at Cin.), 5 attempts
- 5 Mike Hollis (11/21/99 vs. N.O.), 5 attempts
- Mike Hollis (12/10/00 vs. Ariz.), 5 attempts
- Josh Scobee (12/24/05 at Hou.), 5 atts.

MOST CONSECUTIVE EXTRA POINTS

- 220 Mike Hollis (10/22/95 through 12/9/01)
 - 59 Josh Scobee (9/12/04 through 1/1/06)
 - Seth Marler (9/7/03 through 12/28/03)

HIGHEST EXTRA-POINT PERCENTAGE Career

- 100.0 Seth Marler (2003), 30 of 30
- 98.8 Mike Hollis (1995-2001), 239 of 242
- 98.3 Josh Scobee (2004-05), 59 of 60

MOST TWO-POINT CONVERSIONS Career

- 5 Keenan McCardell (1996-2001), 5 pass
- 3 Willie Jackson (1995-97), 3 pass
- 3 Mark Brunell (1995-2003), 3 run

Game Willie Jackson (12/24/95 vs. Clev.), 1 pass

- 1 Mark Brunell (9/22/96 at N.E.), 1 run Keenan McCardell (10/13/96 vs. NYJ), 1 pass
- Keenan McCardell (11/10/96 vs. Balt.), 1 pass 1 1 Mark Brunell (11/24/96 at Balt.), 1 run
- Willie Jackson (12/1/96 vs. Cin.), 1 pass
- Willie Jackson (10/19/97 at Dall.), 1 pass



- Keenan McCardell (11/22/98 at Pitt), 1 pass Mark Brunell (9/12/99 vs. S.F.), 1 run Kyle Brady (10/17/99 at NYJ), 1 pass Keenan McCardell (11/28/99 at Balt.), 1 pass Jimmy Smith (11/28/99 at Balt.), 1 pass Kyle Brady (12/23/00 at NYG), 1 pass Keenan McCardell (12/3/01 vs. G.B.), 1 pass Jimmy Smith (9/8/02 vs. Ind.), 1 pass Fred Taylor (10/6/02 vs. Phil.), 1 pass
 - Fred Taylor (12/15/02 at Cin.), 1 run Reggie Williams (10/17/04 vs. K.C.), 1 pass Reggie Williams (9/26/04 at Tenn.), 1 pass Ernest Wilford (10/24/04 at Ind.), 1 pass Brian Jones (10/3/04 vs. Ind.), 1 pass

1 David Garrard (12/11/05 vs. Ind.) 1 run PASSING

MOST YARDS PASSING

Career

25,698 Mark Brunell (1995-2003), 2,184 of 3,612 7,883 Byron Leftwich (2003-2005), 681 of 1,161 1,808 David Garrard (2002-2005) 168 of 298 952 Steve Beuerlein (1995), 71 of 142 748 Jonathan Quinn (1998-2001), 66 of 125 662 Jamie Martin (1998, 2000), 49 of 78

656 Jay Fiedler (1999), 61 of 94 368 Rob Johnson (1995-97), 25 of 35 Season

4,367* Mark Brunell (1996), 353 of 557

* NFL Leader 3,640 Mark Brunell (2000), 311 of 512 3,309 Mark Brunell (2001), 289 of 473

3,281 Mark Brunell (1997), 264 of 435 3,060 Mark Brunell (1999), 259 of 441

Byron Leftwich (2004) 267 of 441 2,941 2,819 Byron Leftwich (2003), 239 of 418 Game

432 Mark Brunell (9/22/96 at N.E.), 23 of 39 421 Mark Brunell (10/20/96 at St. L.), 37 of 52 386 Mark Brunell (9/10/00 at Balt.), 28 of 50

376 Mark Brunell (9/20/98 vs. Balt.), 25 of 34 357 Byron Leftwich (10/10/04 at S.D.) 36 of 54

356 Mark Brunell (12/1/96 vs. Cin.), 21 of 34 Mark Brunell (11/10/96 vs. Balt.), 24 of 37 354

MOST YARDS PASSING, ROOKIE Season

2,819 Byron Leftwich (2003), 239 of 418

Jonathan Quinn (1998), 34 of 64 387 David Garrard (2002), 23 of 46 231

Game 336 Byron Leftwich (10/5/03 vs. S.D.), 19 of 28

192 Jonathan Quinn (12/20/98 at Minn.), 10 of 19 135 David Garrard (12/29/02 at Ind.), 13 of 26

MOST PASS ATTEMPTS

Career

3,612 Mark Brunell (1995-2003), 2,184 comp. 1,161 Byron Leftwich (2003-2005), 681 comp.

298 David Garrard (2002-2005), 168 comp. 142 Steve Beuerlein (1995), 71 comp.

125 Jonathan Quinn (1998-2001), 66 comp. 94 Jay Fiedler (1999), 61 comp.

Season

Game

557 Mark Brunell (1996), 353 completions 512 Mark Brunell (2000), 311 completions

473 Mark Brunell (2001), 289 completions 441

Mark Brunell (1999), 259 completions Byron Leftwich (2004), 267 completions 441

Byron Leftwich (10/10/04 at S.D.), 36 comp.

Mark Brunell (10/20/96 at St. L.), 37 comp. 52

50 Mark Brunell (9/10/00 at Balt.), 28 comp. 48

Mark Brunell (10/15/95 vs. Chi.), 30 comp.

47 Mark Brunell (11/17/96 at Pitt.), 28 comp.

MOST PASS ATTEMPTS, ROOKIE

Season

418 Byron Leftwich (2003), 239 comp. 64 Jonathan Quinn (1998), 34 comp.

46 David Garrard (2002), 23 comp.

Game

42 Byron Leftwich (10/12/03 vs. Miami), 24 comp. 40 Byron Leftwich (12/14/03 at N.E.), 21 comp.

36 Byron Leftwich (9/28/03 at Hou.), 17 comp.

34 Byron Leftwich (11/2/03 at Balt.), 22 comp.

34 Byron Leftwich (11/30/03 vs. T.B.),20 comp.

Byron Leftwich (11/23/03 at N.Y.J.), 24 comp. 33 32 Byron Leftwich (12/28/03 at Atl.), 19 comp.

Byron Leftwich (11/16/03 at Tenn.), 15 comp.

MOST PASS COMPLETIONS

Career

2,184 Mark Brunell (1995-2003), 3,612 att.

681 Byron Leftwich (2003-2005), 1,161 att. 168 David Garrard (2002-2005), 298 att.

71 Steve Beuerlein (1995), 142 att. 66 Jonathan Quinn (1998-2001), 125 att.

61 Jay Fiedler (1999), 94 att.

49 Jamie Martin (1998, 2000), 78 att.

Season

353 Mark Brunell (1996), 557 attempts 311 Mark Brunell (2000), 512 attempts 289 Mark Brunell (2001), 473 attempts

267 Byron Leftwich (2004), 441 attempts 264 Mark Brunell (1997), 435 attempts

Game 37 Mark Brunell (10/20/96 at St. L.), 52 att. 36 Byron Leftwich (10/10/04 at S.D.), 54 att.

30 Mark Brunell (10/15/95 vs. Chi.), 48 att. 28 Mark Brunell (10/6/96 at N.O.), 35 att.

28 Mark Brunell (11/17/96 at Pitt.), 47 att. 28 Mark Brunell (11/24/96 at Balt.), 46 att.

28 Mark Brunell (10/25/98 at Den.), 46 att. 28 Jay Fiedler (1/2/00 vs. Cin.), 39 att.

28 Mark Brunell (9/10/00 at Balt.), 50 att.

MOST CONSECUTIVE PASS COMPLETIONS

15 Byron Leftwich (10/17/04 vs. K.C. through 10/24/04 at Indianapolis)

13 Mark Brunell (10/6/96 at New Orleans)

Mark Brunell (9/7/03 at Carolina) 13 Mark Brunell (12/15/96 vs. Seattle

through 12/22/96 vs. Atlanta) 11 Mark Brunell (10/22/00 vs. Washington

through 10/29/00 at Dallas) Jay Fiedler (1/2/00 vs. Cincinnati)

MOST PASS COMPLETIONS, ROOKIE Season

239 Byron Leftwich (2003), 418 attempts

34 Jonathan Quinn (1998), 64 attempts 23 David Garrard (2002), 46 attempts

Game 24 Byron Leftwich (10/12/03 vs. Mia.), 42 att.

22 Byron Leftwich (11/2/03 at Balt.), 34 att.

21 Byron Leftwich (12/14/03 at N.E.), 40 att. 20

Byron Leftwich (11/30/03 vs. T.B.), 34 att. 19 Byron Leftwich (10/5/03 vs. S.D.) 28 att. 19

Byron Leftwich (12/28/03 at Atl.), 32 att. 18 Byron Leftwich (12/7/03 vs. Hou.), 29 att.

MOST TOUCHDOWN PASSES



Career

- 144 Mark Brunell (1995-2003)
- 44 Byron Leftwich (2003-2005)
- David Garrard (2002-2005)
- Steve Beuerlein (1995)
- 4 Jamie Martin (1998-2000)
- 3 Jonathan Quinn (1998-2001)

Season

- 20 Mark Brunell (1998)
- 20 Mark Brunell (2000)
- 19 Mark Brunell (1996)
- Mark Brunell (2001) 19
- 18 Mark Brunell (1997)
- Byron Leftwich (2004) 15
- 15 Byron Leftwich (2005)

Game

- Mark Brunell (11/29/98 at Cincinnati)
- Mark Brunell (11 times, last time, 3 12/15/02 at Cin.)
- Byron Leftwich (11/20/05 at Tennessee)

MOST CONSECUTIVE GAMES WITH A TOUCHDOWN PASS

- 14 Mark Brunell (10/7/01 through 9/15/02)
- Mark Brunell (10/22/00 through 12/23/00)
- Byron Leftwich (9/25/05 through 11/20/05) 8
- Mark Brunell (9/17/95 through 11/12/95)
- Mark Brunell (10/19/97 through 12/7/97) 8
- Byron Leftwich (9/12/04 through 10/24/04)

MOST TOUCHDOWN PASSES, ROOKIE Season

- 14 Byron Leftwich (2003)
 - 2 Jonathan Quinn (1998)
 - David Garrard (2002) 1

Game

- Byron Leftwich (10/5/03 vs. S.D.)
- Byron Leftwich (11/30/03 vs. T.B.)
- Byron Leftwich (10 times, last
- 12/28/03 at Atlanta)
- Jonathan Quinn (12/20/98 at Minn.), (12/28/98 vs. Pitt.)
- David Garrard (12/22/02 vs. Tenn.)

MOST PASSES HAD INTERCEPTED Career

- Mark Brunell (1995-2003), 3,612 attempts 86
- Byron Leftwich (2003-2005), 1,161 31
- Steve Beuerlein (1995), 142 attempts
- David Garrard (2002-2005), 298 attempts 4
- 4 Jonathan Quinn (1998-2001), 125 attempts
- 3 Rob Johnson (1995-97), 35 attempts

Season

- Mark Brunell (1996), 557 attempts 20
- 16 Byron Leftwich (2003), 418 attempts
- Mark Brunell (2000), 512 attempts 14
- Mark Brunell (2001), 473 attempts 13
- Byron Leftwich (2004) 441 attempts 10
- Mark Brunell (1998), 354 attempts 9 Mark Brunell (1999), 441 attempts

- Mark Brunell (10/20/96 at St. L.), 52 att. 5
- Steve Beuerlein (12/17/95 at Det.), 21 att.
- Mark Brunell (11/22/98 at Pitt.), 42 att., (9/26/99 vs. Tenn.), 42 att.,(1/6/02 at Chi.), 36 att., (10/20/02 at Balt.), 46 att.
- Byron Leftwich (9/28/03 at Hou.), 36 att., (10/12/03 vs. Mia.) 42 att.

MOST PASSES HAD INTERCEPTED, ROOKIE

Season

- 16 Byron Leftwich (2003), 418 attempts
- Jonathan Quinn (1998), 64 attempts
- David Garrard (2002), 46 attempts 2
- Rob Johnson (1995), 7 attempts

Game

- Byron Leftwich (9/28/03 at Hou.), 36 att., (10/12/03 vs. Mia.) 42 att.
 - Jonathan Quinn (12/20/98 at Minn.), 27 att.
 - David Garrard (10/13/02 at Tenn.), 7 att. 2
 - Rob Johnson (12/17/95 at Det.), 7 att.
 - Jonathan Quinn (12/13/98 vs. Tenn.), 18 att.

MOST CONSECUTIVE GAMES WITH NO PASSES INTERCEPTED

- 5 Mark Brunell (12/1/96 through 9/22/97)
 - Mark Brunell (10/11/99 through 11/14/99)

MOST CONSECUTIVE PASSES WITHOUT AN INTERCEPTION

- Mark Brunell (11/24/96 through 9/28/97) 172
- Mark Brunell (10/3/99 through 11/21/99)
- Mark Brunell (9/24/95 through 10/15/95)

LOWEST INTERCEPTION RATE

- Career (minimum 125 attempts)
- David Garrard (2002-2005), 4 of 298 att. 1 34
- 2.44 Mark Brunell (1995-2003), 86 of 3,530 att.
- 2.67 Byron Leftwich (2003-2005), 31 of 1,161 att.
- 3.20 Jonathan Quinn (1998-2001), 4 of 125 att.
- 4.93 Steve Beuerlein (1995), 7 of 142 att.

Season (minimum 140 attempts)

- 0.06 David Garrard (2005), 1 of 168 attempts
- Byron Leftwich (2005), 5 of 302 attempts 0.17
- 1.61 Mark Brunell (1997), 7 of 435 attempts
- 1.68 Mark Brunell (2002), 7 of 416 attempts
- 2.02 Mark Brunell (1995), 7 of 346 attempts
- Mark Brunell (1999), 9 of 441 attempts 2.04 Byron Leftwich (2004), 10 of 441 attempts 2.27

HIGHEST COMPLETION PERCENTAGE

Career (minimum 140 completions)

- 60.5 Mark Brunell (1995-2003), 2,184 of 3,612 att.
- 58.7 Byron Leftwich (2003-2005), 681 of 1,161 att.
- David Garrard (2002-05), 168 of 298 att 56.4
- 52.8 Jonathan Quinn (1998-2001), 66 of 125 att. 50.0 Steve Beuerlein (1995), 71 of 142 att.
- Season (minimum 70 completions)
- 63.4 Mark Brunell (1996), 353 of 557 att. 61.1 Mark Brunell (2001), 289 of 473 att.
- Mark Brunell (1997), 264 of 435 att. 60.7
- 60.7 Mark Brunell (2000), 311 of 512 att.
- 60.5 Byron Leftwich (2004), 267 of 441 att.
- 58.9 Mark Brunell (2002), 245 of 416 att. (minimum 15 completions) Game
- 85.2 Mark Brunell (9/7/03 at Car.), 23 of 27 att.
- Rob Johnson (8/31/97 at Balt.), 20 of 24 att. 83.3
- Mark Brunell (10/29/00 at Dall.), 20 of 24 att. 83.3
- 0.08 Mark Brunell (10/6/96 at N.O.), 28 of 35 att.
- 76.7 Byron Leftwich (10/24/04 at Ind.) 23 of 30 att. 76.0 Byron Leftwich (11/6/05 vs. Hou.) 19 of 25 att
- Mark Brunell (12/14/97 at Buff.), 24 of 32 att. 75.0
- 74.2 David Garrard (12/11/05 vs. Ind.) 26 of 35 att.

HIGHEST PASSER RATING

Career (minimum 250 attempts)

Mark Brunell (1995-2003) 85.5

80.8





#91 2	Mark Brunell (1997) #AFC leader	78t	Mark Brunell to Fred Taylor
89.9			(11/1/98 at Baltimore)
	Byron Leftwich (2005)	75	Mark Brunell to Jimmy Śmith
			(11/9/97 vs. Kansas City)
85.7	Byron Leftwich (2004) Mark Brunell (2002)	72t	Mark Brunell to Jimmy Smith
9/11	Mark Brunell (2001)		(9/20/98 vs. Baltimore)
		72	Mark Brunell to Fred Taylor
63.9	David Garrard (2005)		(9/29/02 vs. New York Jets)
		71t	Steve Beuerlein to Randy Jordan
(0/1			(9/10/95 at Cincinnati)
	er (minimum 250 attempts)		(9/10/95 at Officialitati)
7.11	Mark Brunell (1995-2003),	T 03707	TOTAL TOTAL DAGS
	3,612 attempts, 25,698 yards		EST TOUCHDOWN PASS
6.79	Byron Leftwich (2003-2005),1,161		LETIONS
	attempts, 7,883 yards	84	Byron Leftwich to Troy Edwards
6.07	David Garrard (2002-2005), 298		(9/28/03 at Houston)
	attempts, 1,808 yards	79	Mark Brunell to Patrick Johnson
Seaso	on (minimum 150 attempts)		(9/15/02 at Kansas City)
*7.84	Mark Brunell (1996), *NFL leader	78	Mark Brunell to Fred Taylor
	557 attempts, 4,367 yards		(11/1/98 at Baltimore)
7.54	Mark Brunell (1997),	72	Mark Brunell to Jimmy Smith
	435 attempts, 3,281 yards		(9/20/98 vs. Baltimore)
7.35		71	Steve Beuerlein to Randy Jordan
	354 attempts, 2,601 yards		(9/10/95 at Cincinnati)
7.11	Mark Brunell (2000),		
7.11	512 attempts, 3,640 yards		RUSHING
7.03		MOST	RUSHING YARDS
7.03		Care	
7.00	302 attempts, 2,123 yards		Fred Taylor (1998-2005), 1,831 att.
7.00	Mark Brunell (2001),		James Stewart (1995-99), 765 att.
~	473 attempts, 3,309 yards	2 204	Mark Brunell (1995-2002), 421 att.
	(minimum 20 attempts)		Stacey Mack (1999-2002), 372 att.
12.25	Rob Johnson (8/31/97 at Baltimore),		Natrone Means (1996-97), 396 att.
	24 attempts, 294 yards		
12.00	Byron Leftwich (10/5/03 vs. San Diego),	Seaso	
	28 attempts, 336 yards		Fred Taylor (2003), 345 attempts
11.85	Mark Brunell (11/1/98 at Baltimore),		Fred Taylor (2000), 292 attempts
	20 attempts, 237 yards		Fred Taylor (2002), 287 attempts
11.70	Mark Brunell (11/21/99 vs. New Orleans),		Fred Taylor (1998), 264 attempts
	30 attempts, 351 yards		Fred Taylor (2004), 260 attempts
11.08	Mark Brunell (9/22/96 at New England),	931	James Stewart (1999), 249 attempts
	39 attempts, 432 yards	Game	
	• * *	234	Fred Taylor (11/19/00 at Pitt.), 30 att.
MOST	400-YARD PASSING GAMES	194	Fred Taylor (12/21/03 vs. N.O.), 34 att.
Care		183	Fred Taylor (12/6/98 vs. Det.), 32 att.
2 Mark Brunell (1995-2003)		181	Fred Taylor (12/3/00 vs. Clev.), 30 att.
Seaso		165	Fred Taylor (12/19/04 at G.B.), 22 att.
	Mark Brunell (1996)	165	Fred Taylor (10/30/05 at STL), 22 att.
_	Mark Branen (1000)	163	Fred Taylor (12/7/03 vs. Hou.), 24 att.
MOST	300-YARD PASSING GAMES		, , , , , , , , , , , , , , , , , , , ,
Care		MOST	RUSHING YARDS, ROOKIE
	Mark Brunell (1995-2003)	Seaso	
			Fred Taylor (1998), 264 attempts
	Byron Leftwich (2003-2005)	525	
Seaso			Elvis Joseph (2001), 68 attempts
6	Mark Brunell (1996)		LaBrandon Toefield, (2003), 53 attempts
		Game	
	Mark Brunell (1999)		Fred Taylor (12/6/98 vs. Det.), 32 att.
	Mark Brunell (2000)		Fred Taylor (9/20/98 vs. Balt.), 32 att.
3			FIEU 144101 (9/20/96 VS. Dail.), 23 all.
1	Byron Leftwich (2004)		
	Byron Leftwich (2004) Byron Leftwich (2003)		Fred Taylor (11/15/98 vs. T.B.), 20 att.
	Byron Leftwich (2003)	128	Fred Taylor (11/15/98 vs. T.B.), 20 att.
MOST		128 MOST	Fred Taylor (11/15/98 vs. T.B.), 20 att. RUSHING ATTEMPTS
GAMES	Býron Leftwich (2003) CONSECUTIVE 300-YARD PASSING	128 MOST Care	Fred Taylor (11/15/98 vs. T.B.), 20 att. RUSHING ATTEMPTS
	Byron Leftwich (2003) CONSECUTIVE 300-YARD PASSING	128 MOST Caree 1,831	Fred Taylor (11/15/98 vs. T.B.), 20 att. RUSHING ATTEMPTS ET Fred Taylor (1998-2005), 8,367 yards
GAMES	Býron Leftwich (2003) CONSECUTIVE 300-YARD PASSING	MOST Caree 1,831 765	Fred Taylor (11/15/98 vs. T.B.), 20 att. RUSHING ATTEMPTS Fred Taylor (1998-2005), 8,367 yards James Stewart (1995-99), 2,951 yards
GAMES	Byron Leftwich (2003) CONSECUTIVE 300-YARD PASSING Mark Brunell (11/21/99 through 12/2/99)	MOST Caree 1,831 765 421	Fred Taylor (11/15/98 vs. T.B.), 20 att. RUSHING ATTEMPTS Fred Taylor (1998-2005), 8,367 yards James Stewart (1995-99), 2,951 yards Mark Brunell (1995-2003), 2,204 yards
GAMES 3 2	Byron Leftwich (2003) CONSECUTIVE 300-YARD PASSING Mark Brunell (11/21/99 through 12/2/99) Mark Brunell (11/24/96 through 12/1/96)	MOST Caree 1,831 765 421 396	Fred Taylor (11/15/98 vs. T.B.), 20 att. RUSHING ATTEMPTS Fred Taylor (1998-2005), 8,367 yards James Stewart (1995-99), 2,951 yards Mark Brunell (1995-2003), 2,204 yards Natrone Means (1996-97), 1,330 yards
GAMES 3 2 2	Byron Leftwich (2003) CONSECUTIVE 300-YARD PASSING Mark Brunell (11/21/99 through 12/2/99) Mark Brunell (11/24/96 through 12/1/96) Mark Brunell (9/3/00 through 9/10/00)	MOST Caree 1,831 765 421 396 372	Fred Taylor (11/15/98 vs. T.B.), 20 att. RUSHING ATTEMPTS Fred Taylor (1998-2005), 8,367 yards James Stewart (1995-99), 2,951 yards Mark Brunell (1995-2003), 2,204 yards Natrone Means (1996-97), 1,330 yards Stacey Mack (1999-2002), 1,498 yards
GAMES 3 2 2 2	Byron Leftwich (2003) CONSECUTIVE 300-YARD PASSING Mark Brunell (11/21/99 through 12/2/99) Mark Brunell (11/24/96 through 12/1/96) Mark Brunell (9/3/00 through 9/10/00)	128 MOST Caree 1,831 765 421 396 372 Seaso	Fred Taylor (11/15/98 vs. T.B.), 20 att. RUSHING ATTEMPTS Fred Taylor (1998-2005), 8,367 yards James Stewart (1995-99), 2,951 yards Mark Brunell (1995-2003), 2,204 yards Natrone Means (1996-97), 1,330 yards Stacey Mack (1999-2002), 1,498 yards
GAMES 3 2 2 2 LONGE	Byron Leftwich (2003) CONSECUTIVE 300-YARD PASSING Mark Brunell (11/21/99 through 12/2/99) Mark Brunell (11/24/96 through 12/1/96) Mark Brunell (9/3/00 through 9/10/00) Byron Leftwich (10/3/04 through 10/10/04)	MOST Caree 1,831 765 421 396 372 Seaso 345	Fred Taylor (11/15/98 vs. T.B.), 20 att. RUSHING ATTEMPTS Fred Taylor (1998-2005), 8,367 yards James Stewart (1995-99), 2,951 yards Mark Brunell (1995-2003), 2,204 yards Natrone Means (1996-97), 1,330 yards Stacey Mack (1999-2002), 1,498 yards Pred Taylor (2003), 1,572 yards
GAMES 3 2 2 2 LONGE	Byron Leftwich (2003) CONSECUTIVE 300-YARD PASSING Mark Brunell (11/21/99 through 12/2/99) Mark Brunell (11/24/96 through 12/1/96) Mark Brunell (9/3/00 through 9/10/00) Byron Leftwich (10/3/04 through 10/10/04) EST PASS COMPLETIONS Byron Leftwich to Troy Edwards	128 MOST Caree 1,831 765 421 396 372 Seaso	Fred Taylor (11/15/98 vs. T.B.), 20 att. RUSHING ATTEMPTS Fred Taylor (1998-2005), 8,367 yards James Stewart (1995-99), 2,951 yards Mark Brunell (1995-2003), 2,204 yards Natrone Means (1996-97), 1,330 yards Stacey Mack (1999-2002), 1,498 yards on Fred Taylor (2003), 1,572 yards Fred Taylor (2000), 1,399 yards
GAMES 3 2 2 2 LONGE 84t	Byron Leftwich (2003) CONSECUTIVE 300-YARD PASSING Mark Brunell (11/21/99 through 12/2/99) Mark Brunell (11/24/96 through 12/1/96) Mark Brunell (9/3/00 through 9/10/00) Byron Leftwich (10/3/04 through 10/10/04) EST PASS COMPLETIONS Byron Leftwich to Troy Edwards (9/28/03 at Houston)	128 MOST Caree 1,831 765 421 396 372 Seaso 345 292 287	Fred Taylor (11/15/98 vs. T.B.), 20 att. RUSHING ATTEMPTS Fred Taylor (1998-2005), 8,367 yards James Stewart (1995-99), 2,951 yards Mark Brunell (1995-2003), 2,204 yards Natrone Means (1996-97), 1,330 yards Stacey Mack (1999-2002), 1,498 yards DT Fred Taylor (2003), 1,572 yards Fred Taylor (2000), 1,399 yards Fred Taylor (2000), 1,314 yards
GAMES 3 2 2 2 LONGE 84t	Byron Leftwich (2003) CONSECUTIVE 300-YARD PASSING Mark Brunell (11/21/99 through 12/2/99) Mark Brunell (9/3/00 through 9/10/00) Byron Leftwich (10/3/04 through 10/10/04) EST PASS COMPLETIONS Byron Leftwich to Troy Edwards (9/28/03 at Houston) Mark Brunell to Patrick Johnson	128 MOST Caree 1,831 765 421 396 372 Seaso 345 292	Fred Taylor (11/15/98 vs. T.B.), 20 att. RUSHING ATTEMPTS Fred Taylor (1998-2005), 8,367 yards James Stewart (1995-99), 2,951 yards Mark Brunell (1995-2003), 2,204 yards Natrone Means (1996-97), 1,330 yards Stacey Mack (1999-2002), 1,498 yards on Fred Taylor (2003), 1,572 yards Fred Taylor (2000), 1,399 yards
GAMES 3 2 2 2 LONGE 84t	Byron Leftwich (2003) CONSECUTIVE 300-YARD PASSING Mark Brunell (11/21/99 through 12/2/99) Mark Brunell (11/24/96 through 12/1/96) Mark Brunell (9/3/00 through 9/10/00) Byron Leftwich (10/3/04 through 10/10/04) EST PASS COMPLETIONS Byron Leftwich to Troy Edwards (9/28/03 at Houston)	128 MOST Caree 1,831 765 421 396 372 Seaso 345 292 287	Fred Taylor (11/15/98 vs. T.B.), 20 att. RUSHING ATTEMPTS Fred Taylor (1998-2005), 8,367 yards James Stewart (1995-99), 2,951 yards Mark Brunell (1995-2003), 2,204 yards Natrone Means (1996-97), 1,330 yards Stacey Mack (1999-2002), 1,498 yards DT Fred Taylor (2003), 1,572 yards Fred Taylor (2000), 1,399 yards Fred Taylor (2000), 1,314 yards



Game

- 37 Fred Taylor (9/25/05 at NYJ), 98 yards
- 34 Fred Taylor (12/21/03 vs. N.O.), 194 yards
- 32 Fred Taylor (12/6/98 vs. Det.), 183 yards
- 32 Fred Taylor (12/17/00 at Cin.), 110 yards
- 32 Fred Taylor (11/23/03 at NYJ), 142 yards
- 31 Fred Taylor (10/29/00 at Dall.), 107 yards
- 30 James Stewart (12/2/99 vs. Pitt.), 145 yards
- 30 Fred Taylor (11/19/00 at Pitt.), 234 yards
- 30 Fred Taylor (12/3/00 vs. Clev.), 181 yards

MOST RUSHING ATTEMPTS, ROOKIE Season

- 264 Fred Taylor (1998), 1,223 yards
- James Stewart (1995), 525 yards 137
- 68 Elvis Joseph (2001), 294 yards
- 62 Greg Jones (2004), 162 vards
- 53 LaBrandon Toefield, (2003), 212 yards

Game

- 32 Fred Taylor (12/6/98 vs. Det.), 183 yards
- 27 Fred Taylor (11/7/98 vs. Cin.), 118 yards
- Fred Taylor (9/27/98 at Tenn.), 116 yards

MOST RUSHING TOUCHDOWNS

Career

- 51 Fred Taylor (1998-2005)
- 33 James Stewart (1995-99)
- 19 Stacey Mack (1999-2002)
- Mark Brunell (1995-2003)
- 11 Natrone Means (1996-97)

Season

- 14 Fred Taylor (1998)
- 13 James Stewart (1999)
- 12 Fred Taylor (2000)
- Natrone Means (1997)
- 9 Stacey Mack (2001, 2002)

Game

- James Stewart (10/12/97 vs. Philadelphia)
- 3 Fred Taylor (11/15/98 vs. Tampa Bay)
- 3 Fred Taylor (11/19/00 at Pittsburgh)
- Fred Taylor (12/3/00 vs. Cleveland)
- 3 Stacey Mack (9/29/02 vs. N.Y. Jets) 3 LaBrandon Toefield (1/1/06 vs. Tenn.)

MOST RUSHING TOUCHDOWNS, ROOKIE Season

- 14 Fred Taylor (1998)
- Greg Jones (2004)
- James Stewart (1995) 2
- David Garrard (2002)
- 2 LaBrandon Toefield (2003)

Game

- Fred Taylor (11/15/98 vs. Tampa Bay)
- 2 Fred Taylor (10/12/98 vs. Miami),
- (12/6/98 vs. Detroit), (11/9/03 vs. Ind.)
- 2 David Garrard (10/13/02 at Tennessee)

MOST CONSECUTIVE GAMES WITH A RUSH-ING TOUCHDOWN

- 4 Natrone Means (11/9/97 through 11/30/97)
 - 4 Fred Taylor (11/1/98 through 11/22/98)
 - James Stewart (11/21/99 through 12/13/99)
 - Fred Taylor (12/13/99 through 1/2/00)
 - 4 Fred Taylor (12/3/00 through 12/23/00)

HIGHEST RUSHING AVERAGE

Career (minimum 100 attempts)

- 5.2 Mark Brunell (1995-2003),
- 429 attempts, 2,223 yards
- 4.6 Fred Taylor (1998-2005),
 - 1,831 attempts, 8,367 yards

- Stacey Mack (1999-2002), 372 attempts, 1,498 yards
- 3.9 James Stewart (1995-99),
- 765 attempts, 2,951 yards 3.7 LaBrandon Toefield (2003-2005)
- 140 attempts, 523 yards
- Greg Jones (2004-05)
- 213 attempts, 737 yards Natrone Means (1996-97),

396 attempts, 1,330 yards Season (minimum 50 attempts)

- 7.2 Mark Brunell (1995), 67 att., 480 yards Mark Brunell (1996), 80 att., 396 yards
- 5.0
- 4.8 Fred Taylor (2000), 292 att., 1,399 yards
- 47 Fred Taylor (2004), 260 att., 1,224 yards
- 4.6 Fred Taylor (1998), 264 att., 1,223 yards
- 4.6 Fred Taylor (1999), 159 att., 732 yards
- 4.6 Fred Taylor (2002), 287 att., 1,314 yards Fred Taylor (2003), 345 att., 1,572 yards 4.6
- Game (minimum 10 attempts) Fred Taylor (10/31/99 at Cincinnati),
 - 15 for 128 yards 78 Fred Taylor (11/19/00 at Pittsburgh),
 - 30 for 234 yards 7.8 Stacey Mack (12/30/01 vs. Kansas City),
 - 16 for 125 yards Fred Taylor (12/19/04 at Green Bay),
 - 22 for 165 yards 7.5 Fred Taylor (10/30/05 at St. Louis)
 - 22 for 165 yards Fred Taylor (10/12/98 vs. Miami),
 - 12 for 89 yards James Stewart (10/12/97 vs. Phildelphia), 15 for 102 yards
- Fred Taylor (9/29/02 vs. N.Y. Jets), 21 for 142 yards

MOST 200-YARD RUSHING GAMES Career

Fred Taylor (1998-2005)

Season 1 Fred Taylor (2000)

MOST 100-YARD RUSHING GAMES Career

- 38 Fred Taylor (1998-2005)
- James Stewart (1995-99) 6
- 3 Stacey Mack (1999-2002)
- Greg Jones (2004-05)
- 1 Natrone Means (1996-97)
- LaBrandon Toefield (2003-05) 1

Season

- 9 Fred Taylor (2000)
- 7 Fred Taylor (2003)
- Fred Taylor (1998)
- 5 Fred Taylor (2004)
- Fred Taylor (2002)
- Fred Taylor (2005)
- 3 Fred Taylor (1999)
- Stacey Mack (2001)

MOST CONSECUTIVE 100-YARD RUSHING GAMES

- Fred Taylor (10/16/00 to 12/17/00)
- 3 Fred Taylor (11/14/04 to 11/28/04)
- Stacey Mack (12/16/01 to 12/30/01)
- 3
- Fred Taylor (9/20/98 to 9/27/98),







11/7/99), (9/15/02 to 9/29/02), (10/9/05 to 10/30/05)

LONGEST RUNS FROM SCRIMMAGE

77t Fred Taylor (10/12/98 vs. Miami)

71t Fred Taylor (10/30/05 at St. Louis)

Fred Taylor (10/16/00 at Tennessee)

70t Fred Taylor (11/15/98 vs. Tampa Bay)

63t Fred Taylor (9/15/02 at Kansas City)

62 Fred Taylor (12/07/03 vs. Houston)

54 Stacey Mack (12/30/01 vs. Kansas City) 52t Fred Taylor (9/20/98 vs. Baltimore)

52 Fred Taylor (10/31/99 at Cincinnati)

LONGEST TOUCHDOWN RUNS FROM SCRIMMAGE

Fred Taylor (10/12/98 vs. Miami)

71 Fred Taylor (10/30/05 at St. Louis)

70 Fred Taylor (11/15/98 vs. Tampa Bay) Fred Taylor (9/15/02 at Kansas City)

52 Fred Taylor (9/20/98 vs. Baltimore)

James Stewart (9/19/99 at Carolina)

Fred Taylor (12/23/00 at N.Y. Giants)

RECEIVING

MOST RECEPTION

Career

862 Jimmy Smith (1995-2005), 12,287 yards, 67 TD

499 Keenan McCardell (1996-2001), 6,393 yards, 30 TD

238 Fred Taylor (1998-2005), 1,951 yards, 7 TD

236 Kyle Brady (1999-2005), 2,463 yards, 13 TD

191 Pete Mitchell (1995-98, 2002), 2,089 yards, 11 TD

Season

*116 Jimmy Smith (1999), 1,636 yards, 6 TD * NFL leader

112 Jimmy Smith (2001), 1,373 yards, 8 TD

Keenan McCardell (2000), 1,207 yards, 5 TD 93 Keenan McCardell (2001), 1,110 yards, 6 TD

91 Jimmy Smith (2000), 1,213 yards, 8 TD 85 Keenan McCardell (1996), 1,129 yards, 3 TD

85 Keenan McCardell (1997), 1,164 yards, 5 TD

Game

16 Keenan McCardell (10/20/96 at St.L.), 232 yards

15 Jimmy Smith (9/10/00 at Balt.), 291 yards, 3 TD

14 Jimmy Smith (1/2/00 vs. Cin.), 165 yards 11 Keenan McCardell (12/7/97 vs. N.E.),

152 yards, 2 TD 11 Keenan McCardell (10/8/00 vs. Pitt.), 137 yards, 1 TD

Keenan McCardell (12/23/00 at NYG), 131 yards

MOST RECEPTIONS, ROOKIE

Season

44 Fred Taylor (1998), 421 vards, 3 TD

41 Pete Mitchell (1995), 527 yards, 2 TD

Matt Jones (2005), 432 yards, 5 TD 36

Alvin Pearman (2005), 240 yards, 0 TD 32 27 Reggie Williams (2004), 268 yards, 1

21 James Stewart (1995), 190 yards, 1

19 Ernest Wilford (2004), 271 yards, 2 TD

17 Cortez Hankton (2003), 166 yards, 0 TD Game

10 Pete Mitchell (11/19/95 at T.B.), 161 yards, 1 TD

9 Fred Taylor (9/20/98 vs. Balt.), 85 yards 7 Fred Taylor (12/13/98 vs. Tenn.), 32 yards

Ernest Wilford (10/3/04 vs. Ind.), 56 yards 6

MOST RECEIVING YARDS

Career

12,287 Jimmy Smith (1995-2005), 862 receptions, 67 TD

6,393 Keenan McCardell (1996-2001), 499 receptions, 30 TD

2,463 Kyle Brady (1999-2005).

236 receptions, 13 TD

2,089 Pete Mitchell (1995-98, 2002), 191 receptions, 11 TD

1,951 Fred Taylor (1998-2005) 238 receptions, 7 TD

1,281 Willie Jackson (1995-97) 103 receptions, 10 TD

Season

1.636 Jimmy Smith (1999), 116 receptions, 6 TD

1,373 Jimmy Smith (2001), 112 receptions, 8 TD 1,324 Jimmy Smith (1997), 82 receptions, 4 TD 1.244

Jimmy Smith (1996), 83 receptions, 7 TD 1,213 Jimmy Smith (2000), 91 receptions, 8 TD Game

291 Jimmy Smith (9/10/00 at Baltimore). 15 receptions, 3 TD

232 Keenan McCardell (10/20/96 at St. Louis), 16 receptions

220 Jimmy Smith (11/21/99 vs. New Orleans), 9 receptions 165

Jimmy Smith (1/2/00 vs. Cincinnati), 14 receptions 164 Jimmy Smith (9/22/97 vs. Pittsburgh),

10 receptions, 1 TD 162 Jimmy Smith (12/1/96 vs. Cincinnati), 7 receptions

MOST RECEIVING YARDS, ROOKIE

Season

527 Pete Mitchell (1995), 41 receptions, 2 TD 432 Matt Jones (2005), 36 receptions, 5 TD

Fred Taylor (1998), 44 receptions, 3 TD 421 271 Ernest Wilford (2004), 19 receptions, 2 TD

268 Reggie Williams (2004), 27 receptions, 1 TD

240 Alvin Pearman (2005), 32 receptions, 0 TD 190 James Stewart (1995), 21 receptions, 1 TD

166 Cortez Hankton (2003), 17 receptions Game

161 Pete Mitchell (11/19/95 at T.B.), 10 receptions, 1 TD

Matt Jones (11/13/05 vs. Balt.), 5 receptions, 1 TD

85 Fred Taylor (9/20/98 vs. Balt.), 9 receptions

MOST RECEIVING TOUCHDOWNS

Career

67 Jimmy Smith (1995-2005), 862 receptions

30 Keenan McCardell (1996-2001), 499 receptions

Kyle Brady (1999-2005), 218 receptions 13

11 Damon Jones (1997-2001), 41 receptions

11 Pete Mitchell (1995-98, 2002),

191 receptions Season

8 Jimmy Smith (1998), 78 receptions



8Jimmy Smith (2000), 91 receptions

- Jimmy Smith (2001), 112 receptions
- Ernest Wilford (2005), 41 receptions
- 7 Jimmy Smith (1996), 83 receptions
- 7 Jimmy Smith (2002), 80 receptions

Game

- Jimmy Smith (9/10/00 at Balt.), 15 rec. 2
- Jimmy Smith (9/11/05 vs. Sea.), 7 rec. Willie Jackson (9/25/95 vs. G.B.), 7 rec.
- Willie Jackson (12/10/95 vs. Ind.), 6 rec.
- 2 Andre Rison (9/22/96 at N.E.), 4 rec.
- Jimmy Smith, 5 times, last time
- (12/19/04 at G.B.) 2 Keenan McCardell, 3 times, last time (11/29/98 vs. Cin.)
- 2 Alvis Whitted (10/29/00 at Dall.), 3 rec.

MOST RECEIVING TOUCHDOWNS, ROOKIE Season

- Matt Jones (2005), 36 receptions
- 3 Fred Taylor (1998), 44 receptions
- Pete Mitchell (1995), 41 receptions
- Damon Jones (1997), 5 receptions 2 Elvis Joseph (2001), 18 receptions
- 2 George Wrighster (2003), 13 receptions
- 2 Ernest Wilford (2004), 19 receptions

MOST CONSECUTIVE GAMES WITH A RECEP-TION

- 80 Jimmy Smith (10/29/95 through 10/22/00)
- 76 Jimmy Smith (9/9/01 through 1/1/06)
- 49 Keenan McCardell (12/28/98 through 1/6/02)
- 40 Keenan McCardell (9/1/96 through 11/1/98)
- Pete Mitchell (10/22/95 through 9/22/97) 28 21 Pete Mitchell (11/23/97 through 12/28/98)

MOST CONSECUTIVE GAMES WITH A RECEIVING TOUCHDOWN

- 3 Cedric Tillman (10/8/95 through 10/22/95)
- Jimmy Smith (11/26/95 through 12/10/95)
- 3 Pete Mitchell (10/26/97 through 11/9/97)
- 3 Jimmy Smith (9/6/98 through 9/20/98) 3
- Jimmy Smith (11/22/98 through 12/6/98) Jimmy Smith (11/21/99 through 12/2/99)
- Keenan McCardell (12/23/01 through 1/6/02)
- HIGHEST AVERAGE per reception Career (minimum 40 receptions)
- 15.9 Ernest Wilford (2004-2005) 60 receptions, 952 yards
- 143 Jimmy Smith (1995-2005), 862 receptions, 12,287 yards
- 13.4 Damon Jones (1997-2001),
- 41 receptions, 550 yards
- Keenan McCardell (1996-2001), 499 receptions, 6,393 yards
- Willie Jackson (1995-97) 103 receptions, 1,281 yards
- Troy Edwards (2003-04),
- 85 receptions, 1,015 yards 11.9 Bobby Shaw (2002),
- 44 receptions, 525 yards
- Season (minimum 20 receptions)
- 16.6 Ernest Wilford (2005) 41 receptions, 681 yards
- 161 Jimmy Smith (1997), 82 receptions, 1,324 yards
- 15.8 Jimmy Smith (2004), 74 receptions, 1,172 yards
- 15.2 Jimmy Smith (1998), 78 receptions, 1,182 yards

- 15.0 Jimmy Smith (1996),
 - 83 receptions, 1,244 vards
- 14.9 Jimmy Smith (2003),
- 54 receptions, 805 yards
- 14.6 Jimmy Smith (2005)
 - 70 receptions, 1,023 yards
- 14.7 Willie Jackson (1996).
- 33 receptions, 486 yards 14.1 Jimmy Smith (1999),
- 116 receptions, 1,636 yards 13.9 Keenan McCardell (1998),
- 64 receptions, 892 yards 13.9 Troy Edwards (2003)
- 35 receptions, 487 yards Game (minimum 4 receptions)
- 29.5 Ernest Wilford (12/24/05 at Houston) 4 receptions, 118 yards
- 28.8 Andre Rison (9/22/96 at New England), 4 receptions, 115 yards
- 28.0 Jimmy Smith (11/9/97 vs. Kansas City), 4 receptions, 112 yards
- 27.0 Jimmy Smith (10/13/96 vs. N.Y. Jets), 5 receptions, 135 yards
- 26.0 Jimmy Smith (12/26/99 at Tennessee), 4 receptions, 104 yards
- 26.0 Keenan McCardell (11/12/00 vs. Seattle), 6 receptions, 156 vards
- 25.3 Willie Jackson (9/22/96 at New England), 4 receptions, 101 yards

HIGHEST AVERAGE PER RECEPTION, ROOKIE Season (minimum 20 receptions)

- Pete Mitchell (1995), 41 receptions, 527 yards
- 12.0 Matt Jones (2005), 36 receptions, 432 yards
- Reggie Williams (2004), 27 receptions, 268 yards
- Fred Taylor (1998), 44 receptions, 421 yards (minimum 4 receptions) Game
- 23.4 Matt Jones (11/13/05 vs. Balt.)
- 5 receptions, 117 yards 16.1 Pete Mitchell (11/19/95 at T.B.),
- 10 receptions, 161 yards Reggie Williams (12/12/04 vs. Chic.), 4 receptions, 62 yards
- 13.6 Fred Taylor (11/15/98 vs. T.B.) 5 receptions, 68 yards

MOST 200-YARD RECEIVING GAMES Career

- 2 Jimmy Smith (1995-2005)
- 1 Keenan McCardell (1996-2001)

Season

- 1 Keenan McCardell (1996)
- 1 Jimmy Smith (1999)
- Jimmy Smith (2000)

MOST 100-YARD RECEIVING GAMES Career

- 46 Jimmy Smith (1995-2005)
- 19 Keenan McCardell (1996-2001)
 - Ernest Wilford (2004-05)
- 2 Willie Jackson (1995-97)
- 2 Kyle Brady (1999-2005)
- Pete Mitchell (1995-98, 2002), Andre Rison (1996), Troy Edwards (2003-04), Matt Jones

(2005)





- Jimmy Smith (1998) 5
- 5 Jimmy Smith (2000)
- Keenan McCardell (2000)

MOST 100-YARD RECEIVING GAMES, ROOKIE 1,569 Fred Taylor (2004), Season

- Pete Mitchell (1995)
- Matt Jones (2005)

MOST CONSECUTIVE 100-YARD RECEIV-ING GAMES

- 3 Jimmy Smith (8/31/97 through 9/22/97)
- Jimmy Smith (11/9/97 through 11/23/97)
- Jimmy Smith (11/29/98 through 12/13/98)
- Jimmy Smith (9/12/99 through 9/26/99)
- Jimmy Smith (11/21/99 through 12/2/99)
- Jimmy Smith (12/19/99 through 1/2/00)

LONGEST RECEPTIONS

- 84t Troy Edwards from Byron Leftwich (9/28/03 at Houston)
- 79t Patrick Johnson from Mark Brunell (9/15/02 at Kansas City)
- 78t Fred Taylor from Mark Brunell (11/1/98 at Baltimore)
- Jimmy Smith from Mark Brunell (11/9/97 vs. Kansas City)
- 72t Jimmy Smith from Mark Brunell (9/20/98 vs. Baltimore)
- Fred Taylor from Mark Brunell (9/29/02 vs. New York Jets)
- 71t Randy Jordan from Steve Beuerlein (9/10/95 at Cincinnati)

LONGEST TOUCHDOWN RECEPTIONS

- Troy Edwards from Byron Leftwich (9/28/03 at Houston)
- Patrick Johnson from Mark Brunell (9/15/02 at Kansas City)
- 78 Fred Taylor from Mark Brunell (11/1/98 at Baltimore)
- Jimmy Smith from Mark Brunell (9/20/98 vs. Baltimore)
- Randy Jordan from Steve Beuerlein (9/10/95 at Cincinnati)
- Keenan McCardell from Jamie Martin (12/16/98 vs. Detroit)
- Keenan McCardell from Mark Brunell (11/12/00 vs. Seattle)

YARDS FROM SCRIMMAGE

(rushing and receiving)

Career

12,285 Jimmy Smith (1995-2005),

-1 rushing, 12,286 receiving 10.318 Fred Taylor (1998-2005),

8,367 rushing, 1,951 receiving

6,393 Keenan McCardell (1996-2001), 0 rushing, 6,393 receiving

3,804 James Stewart (1995-99), 2,951 rushing, 853 receiving

2,473 Kyle Brady (1999-2005), 2.473 receiving

2,223 Mark Brunell (1995-2003), 2,223 rushing, 0 receiving

Season 1,942 Fred Taylor (2003)

1,572 rushing, 370 receiving

1,722 Fred Taylor (2002), 1,314 rushing, 408 receiving

,644 Fred Taylor (1998),

1,223 rushing, 421 receiving

1,639 Fred Taylor (2000),

1.399 rushing, 240 receiving

1.636 Jimmy Smith (1999),

0 rushing, 1,636 receiving

1,224 rushing, 345 receiving Game

291 Jimmy Smith (9/10/00 at Baltimore), 0 rushing, 291 receiving

248 Fred Taylor (11/19/00 at Pittsburgh), 234 rushing, 14 receiving

232 Keenan McCardell (10/20/96 at St. Louis), 0 rushing, 232 receiving

220 Jimmy Smith (11/21/99 vs. New Orleans), 0 rushing, 220 receiving

225 Fred Taylor (12/21/03 vs. New Orleans) 194 rushing, 31 receiving

Fred Taylor (9/20/98 vs. Baltimore) 128 rushing, 85 receiving

By Rookie, Season

1,644 Fred Taylor (1998),

1,223 rushing, 421 receiving 715 James Stewart (1995),

525 rushing, 190 receiving

ALL-PURPOSE YARDS

(rushing/receiving/returns)

Career 12,875 Jimmy Smith (1995-2005),

-1 rushing, 12,287 receiving, 589 returns 10,318 Fred Taylor (1998-2005),

8,367 rushing, 1,951 receiving, 0 returns

6.495 Keenan McCardell (1996-2001). 0 rushing, 6,393 receiving, 102 returns

3,804 James Stewart (1995-99), 2,951 rushing, 853 receiving, 0 returns

3,687 Reggie Barlow (1996-2000).

0 rushing, 472 receiving, 3,215 returns Season

1,942 Fred Taylor (2003),

2,359rushing, 370 receiving, 0 returns 1,722 Fred Taylor (2002),

1,314 rushing, 408 receiving, 0 returns

1,644 Fred Taylor (1998).

1,223 rushing, 421 receiving, 0 returns 1,639 Fred Taylor (2000),

1,399 rushing, 240 receiving, 0 returns 1,636 Jimmy Smith (1999),

0 rushing, 1,636 receiving, 0 returns 1,569

Fred Taylor (2004)

1,224 rushing, 345 receiving, 0 returns Game

291 Jimmy Smith (9/10/00 at Baltimore), 0 rushing, 291 receiving, 0 returns

248 Fred Taylor (11/19/00 at Pittsburgh),

234 rushing, 14 receiving, 0 returns Keenan McCardell (10/20/96 at St. Louis), 232

0 rushing, 232 receiving, 0 returns

227 Reggie Barlow (10/25/98 at Denver) 0 rushing, 20 receiving, 207 returns

Fred Taylor (12/21/03 vs. Houston), 225 194 rushing, 31 receiving, 0 returns

Jimmy Smith (11/21/99 vs. New Orleans), 220 0 rushing, 220 receiving, 0 returns

By Rookie, Season

1,644 Fred Taylor (1998),

1,223 rushing, 421 receiving, 0 returns

993 Derrick Wimbush (2005)

12 rushing, 26 receiving, 955 returns 986 Alvin Pearman (2005)

149 rushing, 240 receiving, 597 returns



905 Elvis Joseph (2001),

294 rushing, 183 receiving, 428 returns

840 Shyrone Stith (2000),

55 rushing, 0 receiving, 785 returns

PUNTING

MOST PUNTS

Career

456 Bryan Barker (1995-2000), 43.5 average

352 Chris Hanson (2001-05), 43.4 average Season

85 Bryan Barker (1998), 45.0 average

84 Chris Hanson (2004), 42.8 average

82 Bryan Barker (1995), 43.8 average

82 Chris Hanson (2001), 43.6 average 82 Chris Hanson (2005), 42.9 average

81 Chris Hanson (2002), 44.2 average

Game

Chris Hanson (9/19/04 vs. Den.), 397 yards

9 Chris Hanson (10/16/05 at Pitt.), 422 yards 9 Bryan Barker (10/29/95 at Pitt.), 369 yards

Bryan Barker (11/14/99 vs. Balt.), 383 yards

Bryan Barker (9/25/00 at Ind.), 389 yards

HIGHEST GROSS PUNTING AVERAGE

Career (minimum 50 punts)

43.5 Bryan Barker (1995-2000), 456 punts

43.4 Chris Hanson (2001-05), 352 punts

Season (minimum 40 punts)

45.0 Bryan Barker (1998), 85 punts

44.9 Bryan Barker (1997), 66 punts

44 2 Chris Hanson (2002), 81 punts

43.8 Bryan Barker (1995), 82 punts

43.7 Bryan Barker (1996), 69 punts

Game (minimum 4 punts)

53.8 Bryan Barker (10/19/97 at Dall.), 5 punts

53.2 Chris Hanson (9/29/02 vs. NYJ), 5 punts

52.4 Bryan Barker (10/18/98 at Buff.), 5 punts

HIGHEST NET PUNTING AVERAGE

Career (minimum 50 punts)

37 2 Bryan Barker (1995-2000), 456 punts Chris Hanson (2001-2005), 352 punts

Season (minimum 40 punts)

38.8 Bryan Barker (1997), 66 punts *38.6 Bryan Barker (1995), 82 punts

*NFL leader 38.5

Bryan Barker (1998), 85 punts 37.6 Chris Hanson (2002), 81 punts

37.1 Chris Hanson (2001), 82 punts

Game (minimum 4 punts)

48 2

Chris Hanson (11/10/02 vs. Wash.), 5 punts 47.2 Chris Hanson (9/25/05 at NYJ), 6 punts

46.8 Bryan Barker (11/2/97 at Tenn.), 4 punts

Bryan Barker (11/24/96 at Balt.), 4 punts

LONGEST PUNTS

83 Bryan Barker (10/11/99 at NYJ), net 72

74 Chris Hanson (11/20/05 at Tenn.), net 74

69 Chris Hanson (9/12/04 at Buff.), touchback

65 Bryan Barker (10/18/98 at Buff.), touchback

65 Bryan Barker (10/1/00 vs. Pitt.), net 52

64 Bryan Barker (4 times)

Chris Hanson (2 times)

MOST PUNTS INSIDE THE 20

Career (minimum 50 punts)

Bryan Barker (1995-2000) 116 Chris Hanson (2001-2005)

Season

33 Chris Hanson (2005)

32 Bryan Barker (1999)

29 Bryan Barker (2000)

28 Chris Hanson (2004)

28 Bryan Barker (1998)

27 Bryan Barker (1997)

27 Chris Hanson (2002)

Game

Bryan Barker (11/14/99 vs. Baltimore)

Bryan Barker (10/3/99 vs. Pittsburgh)

Bryan Barker (11/9/97 vs. Kansas City)

FEWEST TOUCHBACKS

Career (minimum 50 punts)

43 Chris Hanson (2001-05), 352 punts

43 Bryan Barker (1995-2000), 456 punts Season

5 Bryan Barker (1995), 82 punts

Bryan Barker (2000), 76 punts

5 Mark Royals (2003), 45 punts

Bryan Barker (1999), 78 punts

MOST CONSECUTIVE PUNTS WITHOUT A BLOCK

456 Brvan Barker (1995-2000)

168 Chris Hanson (2001-03)

139 Chris Hanson (2003-05)

PUNT RETURNS

MOST PUNT RETURNS

Career

146 Reggie Barlow (1996-2000), 1,581 yards

49 Alvin Pearman (2005), 410 yards

42 David Allen (2003-04), 468 yards

39 Damon Gibson (2001-02), 333 yards

32 Chris Hudson (1995-98), 348 yards

28 Jermaine Lewis (2003-04), 272 yards

25 Bobby Shaw (2002), 310 yards

24 Desmond Howard (1995), 246 yards

Season

49 Alvin Pearman (2005), 410 yards

43 Reggie Barlow (1998), 555 yards

38 Reggie Barlow (1999), 414 yards

38 Damon Gibson (2001), 333 yards

36 Reggie Barlow (1997), 412 yards

32 Chris Hudson (1996), 348 yards Game

7 Alvin Pearman (11/13/05 vs. Balt.), 59 yards 7 Alvin Pearman (12/18/05 vs. S.F.), 45

yards

Reggie Barlow (9/20/98 vs. Balt.), 81 yards

Reggie Barlow (11/14/99 vs. Balt.), 73 yards 6

Reggie Barlow (12/3/00 vs. Clev.), 64 yards

R. Jay Soward (10/8/00 vs. Balt.), 38 yards

David Allen (12/7/03 vs. Hou.), 55 yards

MOST PUNT RETURN YARDS

Career

1,581 Reggie Barlow (1996-2000), 146 returns

468 David Allen (2003-04), 42 returns 410

Alvin Pearman (2005), 49 returns 348

Chris Hudson (1995-98), 32 returns 333 Damon Gibson (2001-02), 39 returns

310 Bobby Shaw (2002), 25 returns

272 Jermaine Lewis (2003-04), 28 returns Season

555 Reggie Barlow (1998), 43 returns

414 Reggie Barlow (1999), 38 returns

412 Reggie Barlow (1997), 36 returns 410 Alvin Pearman (2005), 49 returns

348 Chris Hudson (1996), 32 returns

333 Damon Gibson (2001), 38 returns





- 134 Reggie Barlow (9/13/98 vs. K.C.), 3 returns
- Desmond Howard (9/24/95 vs. G.B.), 82 4 returns
- 81 Reggie Barlow (9/20/98 vs. Balt.), 6 ret. 80 Reggie Barlow (11/21/99 vs. N.O.), 2 ret.
- 79 Reggie Barlow (11/23/97 at Cin.), 3 ret.

MOST PUNT RETURN TOUCHDOWNS Career

- 2 Reggie Barlow (1996-2000) 1 Bobby Shaw (2002)
- Season
 - Reggie Barlow (1998)
 - Reggie Barlow (1999) 1
 - 1 Bobby Shaw (2002)

Game

- Reggie Barlow (9/13/98 vs. K.C.), 85 yards
- Reggie Barlow (11/21/99 vs. N.O.), 74 yards
- Bobby Shaw (10/6/02 vs. Phil.), 69 yards

LONGEST PUNT RETURNS

- 85t Reggie Barlow (9/13/98 vs. Kansas City) 74t Reggie Barlow (11/21/99 vs. New Orleans)
- Bobby Shaw (10/6/02 vs. Philadelphia)
- Chris Hudson (10/6/96 at New Orleans) 60 52 Reggie Barlow (11/2/97 at Tennessee)
- 52 David Allen (11/23/03 at N.Y. Jets)

HIGHEST AVERAGE PER PUNT RETURN Career (minimum 20 returns)

- Bobby Shaw (2002), 25 for 310 yards
- 11.1 David Allen (2003-04), 42 for 468 yards 10.9 Chris Hudson (1995-98), 32 for 348 yards
- 10.8 Reggie Barlow (1996-2000), 146 for 1,581 yards
- 10.3 Desmond Howard (1995), 24 for 246 yards Season (minimum 15 returns)
- 12.9 Reggie Barlow (1998), 43 for 555 yards
- 124 Bobby Shaw (2002), 25 for 310 yards 12.0 David Allen (2003), 27 for 324 yards
- 11.4 Reggie Barlow (1997), 36 for 412
- yards
- 10.9 Chris Hudson (1996), 32 for 348 yards 10.9 Reggie Barlow (1999), 38 for 414
- yards
- (minimum 3 returns) Game
- 44.6 Reggie Barlow (9/13/98 vs. K.C.) 3 for 134 yards, 1 TD
- 26.3 Reggie Barlow (11/23/97 at Cin.), 3 for 79 yards
- 25.3 Reggie Barlow (11/2/97 at Tenn.), 3 for 76 yards

MOST FAIR CATCHES

Career

- 61 Reggie Barlow (1996-2000)
- Damon Gibson (2001-02)
- 17 Bobby Shaw (2002)
- 17 David Allen (2003-04)

Season

- 22 Damon Gibson (2001)
- 17 Reggie Barlow (1999)
- 17 Bobby Shaw (2002)

KICKOFF RETURNS

- Reggie Barlow (9/7/97 vs. N.Y. Giants)
- Damon Gibson (12/9/01 at Cleveland)

MOST KICKOFF RETURNS

Career

- 70 Reggie Barlow (1996-2000), 1,634 yards
- Willie Jackson (1995-97), 1,206 yards 58
- 52 David Allen (2003-04), 1,041 yards 44 Elvis Joseph (2001-02), 990 yards
- 39 Derrick Wimbush (2005), 955 yards
- 33 Shyrone Stith (2000), 785 yards Season

David Allen (2003), 831 yards

- 39 Derrick Wimbush (2005), 955 yards
- Shyrone Stith (2000), 785 yards
- Willie Jackson (1997), 653 yards 32
- 30 Reggie Barlow (1998), 747 yards
- 27 Elvis Joseph (2002), 562 yards Game

Jermaine Lewis (10/10/04 at S.D.), 122 yds

- 7 Curtis Marsh (11/12/95 vs. Sea.), 169 yds 7
- 6 Willie Jackson (10/19/97 at Dall.), 135 yds
- Willie Jackson (11/23/97 at Cin.), 92 yds 6
- 6 Reggie Barlow (10/25/98 at Den.), 206 yds

MOST KICKOFF RETURN YARDS

Career

- 1,634 Reggie Barlow (1996-2000), 70 returns
- 1,206 Willie Jackson (1995-97), 58 returns
- David Allen (2003-04), 52 returns 1,041
- 990 Elvis Joseph (2001-02), 44 returns
- 955 Derrick Wimbush (2005), 39 returns
- Shyrone Stith (2000), 33 returns 785

Season 955 Derrick Wimbush (2005), 39 returns

- 831 David Allen (2003), 41 returns
- Shyrone Stith (2000), 33 returns 785
- 747 Reggie Barlow (1998), 30 returns
- Willie Jackson (1997), 32 returns 653
- 562 Elvis Joseph (2002), 27 returns

Game

- 206 Reggie Barlow (10/25/98 at Den.), 6 returns 169 Curtis Marsh (11/12/95 vs. Sea.), 7 returns
- Reggie Barlow (12/7/97 vs. N.E.), 5 returns 157
- 147 Alvis Whitted (12/26/99 at Tenn.), 4 returns
- 138 Derrick Wimbush (11/27/05 at Ariz.),
 - 3 returns
- 135 Willie Jackson (10/19/97 at Dall.), 6 returns

MOST KICKOFF RETURN TOUCHDOWNS Career

- Jimmy Smith (1995-2005)
- Reggie Barlow (1996-2000) 1
- Alvis Whitted (1998-2001) 1
- 1 Elvis Joseph (2001-02)
- 1 Derrick Wimbush (2005)

Season

- 1 Jimmy Smith (1995)
- Reggie Barlow (1997) 1
- 1 Alvis Whitted (1999)
- Elvis Joseph (2001) 1
- 1 Derrick Wimbush (2005)

Game

- Jimmy Smith (12/3/95 at Den.), 89 yards 1 1 Reggie Barlow (12/7/97 vs. N.E.), 92 yards
- Alvis Whitted (12/26/99 at Tenn.), 98 yards 1
- Elvis Joseph (11/18/01 at Pitt.), 95 yards 1 1 Derrick Wimbush (11/27/05 at Ariz.),
 - 91 yards

LONGEST KICKOFF RETURNS

98t Alvis Whitted (12/26/99 at Tennessee)

95t Elvis Joseph (11/18/01 at Pittsburgh)



- 92t Reggie Barlow (12/7/97 vs. New England)
- 91t Derrick Wimbush (11/27/05 at Arizona)
- 91 Reggie Barlow (10/25/98 at Denver)
- 89t Jimmy Smith (12/3/95 at Denver) on lateral from Desmond Howard

HIGHEST AVERAGE PER KICKOFF RETURN Career (minimum 20 returns)

- Derrick Wimbush (2005), 39 for 955 yards
- 23.8 Shyrone Stith (2000), 33 for 785 yards
- 23.4 Mike Logan (1997-2000), 29 for 675 yards 23.3 Reggie Barlow (1996-2000),
- 70 for 1,634 yards
- 22.7 Jimmy Smith (1995-2004), 26 for 589 yards
- 22.5 Elvis Joseph (2001-02), 44 for 990 yards

Season (minimum 20 returns)

- 24.9 Reggie Barlow (1998), 30 for 747 yards 24.5 Derrick Wimbush (2005), 39 for 955 yards
- 23.8 Shyrone Stith (2000), 33 for 785 yards
- 23.0 Mike Logan (1998), 18 for 414 yards
- 22.5 Jimmy Smith (1995), 24 for 540 yards (minimum 3 returns) Game
- 46.0 Derrick Wimbush (11/27/05 at Ariz.) 3 for 138 yards
- 39.7 Randy Jordan (10/13/96 vs. N.Y. Jets), 3 for 119 yards 36.8 Alvis Whitted (12/26/99 at Tennessee),
- 4 for 147 yards 34.3 Reggie Barlow (10/25/98 at Denver),

INTERCEPTIONS

MOST INTERCEPTIONS

15 Aaron Beasley (1996-2001)

6 for 206 yards

- 14 Donovin Darius (1998-2005)
- Rashean Mathis (2003-05)
- Chris Hudson (1995-98)
- Deon Figures (1998-99)
- Dave Thomas (1995-99)
- Marlon McCree (2001-02)
- Jason Craft (1999-2003)

Season

- 6 Aaron Beasley (1999)
- 6 Marlon McCree (2002)
- Deon Figures (1997) Donovin Darius (1999, 2004)
- 5 Rashean Mathis (2004, 2005)
- 4 Terry Cousin (2005)

Game

- Deon Figures (8/31/97 at Baltimore)
- Aaron Beasley (9/12/99 vs. San Francisco)
- Rayna Stewart (9/10/00 at Baltimore)
- 2 Marlon McCree (9/15/02 at Kansas City)
- Donovin Darius (1/2/05 at Oakland)
- 2 Rashean Mathis (12/19/04 at Green Bay; 10/30/05 at St. Louis)
- 2 Terry Cousin (11/13/05 vs. Baltimore)

MOST CONSECUTIVE GAMES WITH AN

- INTERCEPTION
 - James Williams (11/26/95 through 12/3/95) Chris Hudson (11/2/97 through 11/9/97)
 - Chris Hudson (9/20/98 through 9/27/98)
 - 2 Donovin Darius (10/31/99 through 11/7/99),
 - (11/21/04 through 11/28/04) Marlon McCree (11/10/02 through 11/17/02), (12/1/02 through 12/8/02)
 - Mike Peterson (11/23/03 though 11/30/03)
 - Rashean Mathis (10/16/05 through 10/30/05)

- MOST INTERCEPTIONS, ROOKIE
 - 2 Kevin Hardy (1996)
 - 2 Fernando Bryant (1999)
 - Rashean Mathis (2003)

MOST INTERCEPTION RETURN YARDS

Career

- 279 Aaron Beasley (1996-2001), 15 int.
- 189 Donovin Darius (1998-2005), 15 int.
- 139 Marlon McCree (2001-02), 7 int.
- 121 Rashean Mathis (2003-05), 12 int.
- 77 Dave Thomas (1995-99), 7 int.
- Mike Peterson (2003-05), 6 int. 62
- 61 Chris Hudson (1995-98), 8 int.

Season

- 200 Aaron Beasley (1999), 6 interceptions
- 129 Marlon McCree (2002), 6 interceptions
- 80 Donovin Darius (2004), 5 interceptions
- 79 Rashean Mathis (2005), 5 interceptions
- 54 Mike Peterson (2005), 3 interceptions 48
- Mickey Washington (1995), 1 interception 48 Deon Figures (1997), 5 interceptions
- Game
 - 93 Aaron Beasley (9/12/99 vs. S.F.), 2 int.
 - Marlon McCree (11/17/02 at Hou.), 1 int 53
 - 48 Mickey Washington (10/22/95 at Clev.), 1 interception
 - 41 Harry Colon (11/12/95 vs. Sea.), 1 int.
 - 41t Rashean Mathis (10/16/05 at Pitt.) 1 int

LONGEST INTERCEPTION RETURNS

- 93t Aaron Beasley (9/12/99 vs. San Francisco)
- Marlon McCree (11/17/02 at Houston)
- 48t Mickey Washington (10/22/95 at Cleveland)
- 41 Harry Colon (11/12/95 vs. Seattle) Rashean Mathis (10/16/05 at Pitt.) 41t

MOST INTERCEPTIONS RETURNED FOR A TOUCHDOWN

Career

- 2 Aaron Beasley (1996-2001)
- Mickey Washington (1995-96)
- Tony Brackens (1996-2003)
- Rashean Mathis (2003-05) 1
- 1 Mike Peterson (2003-05)

Season

- 2 Aaron Beasley (1999)
- Mickey Washington (1995)
- 1 Tony Brackens (1999) Rashean Mathis (2005) 1
- 1 Mike Peterson (2005)

Game

- Mickey Washington (10/22/95 at Clev.), 1 48 yards
 - Aaron Beasley (9/12/99 vs. S.F.), 93 yards
- 1 Aaron Beasley (9/26/99 vs. Tenn.), 35 yards
- Tony Brackens (11/28/99 at Balt.), 16 yards Rashean Mathis (10/16/05 at Pitt.), 41 yards
- Mike Peterson (11/13/05 vs. Balt.), 26 yards

SACKS

MOST SACKS

Career

55.0 Tony Brackens (1996-2003)

34.0

- Joel Smeenge (1995-2000) 28.5 Kevin Hardy (1996-2001)
- 22.5
- 18.5 16.5





- 16.0 Clyde Simmons (1996-97)
- 14.5 Paul Spicer (2001-05)

Season

- 12.0 Tony Brackens (1999)
- 11.0 Tony Brackens (2001)
- 10.5 Kevin Hardy (1999)
- 10.0 Gary Walker (1999)
- 8.5 Clyde Simmons (1997)
- 8.5 Reggie Hayward (2005)

*f*ame

- 3.0 Kelvin Pritchett (10/5/97 vs. Cincinnati)
- 3.0 John Henderson (10/6/02 vs. Philadelphia)
- 2.5 Clyde Simmons (10/27/96 at Cincinnati)
- 2.5 Tony Brackens (10/3/99 vs. Pittsburgh)

MOST CONSECUTIVE GAMES WITH A SACK

- 8 Tony Brackens (11/11/01 through 12/30/01)
- 4 Tony Brackens (9/22/97 through 10/12/97) 4 Keyin Hardy (10/11/99 through 11/7/99)
- 4 Kevin Hardy (10/11/99 through 11/7/99)
- 4 Tony Brackens (11/28/99 through 12/19/99)4 Gary Walker (10/18/01 through 11/11/01)

MOST SACKS, ROOKIE

- 7.0 Tony Brackens (1996)
- 6.5 John Henderson (2002)
- 5.5 Kevin Hardy (1996)

TACKLES

MOST TACKLES

Career

- 798 Donovin Darius (1998-2005)
- 789 Kevin Hardy (1996-2001)
- 535 Mike Peterson (2003-05)
- 489 Akin Ayodele (2002-05)
- 487 Bryan Schwartz (1995-99)
- 469 Tony Brackens (1996-2003)
- 388 Marcus Stroud (200105) 337 John Henderson (2002-05)

Season

- 230 Hardy Nickerson (2001)
- 190 Mike Peterson (2005)
- 188 Wali Rainer (2002)
- 186 Kevin Hardy (1998)
- 178 Mike Peterson (2004)
- 167 Mike Peterson (2003)
- 165 Eddie Robinson (1996)165 Bryan Schwartz (1997)

Game

- 23 Hardy Nickerson (11/25/01 vs. Baltimore)
- 22 T.J. Ślaughter (11/25/01 vs. Baltimore)
- 22 Wali Rainer (10/13/02 at Tennessee)
- 21 Bryan Schwartz (12/17/95 at Detroit)
- 20 Kevin Hardy (11/1/98 at Baltimore)

MOST TACKLES, ROOKIE

Season

- 161 Bryan Schwartz (1995)
- 130 Kevin Hardy (1996)
- 108 T.J. Slaughter (2000)
- 108 Akin Ayodele (2002)
- 105 Donovin Darius (1998)

Game

- 21 Bryan Schwartz (12/17/95 at Detroit)
- 19 Bryan Schwartz (12/24/95 vs. Cleveland)
- 17 Bryan Schwartz (12/10/95 vs. Indianapolis)
- 15 T.J. Slaughter (10/16/00 at Tennessee)
- 15 Akin Ayodele (11/3/02 at N.Y. Giants)

MOST CONSECUTIVE GAMES LEADING

- TEAM IN TACKLES
 - 9 Mike Peterson (9/12/04 through 11/14/04)

- 8 Hardy Nickerson (11/8/01 through 1/6/02)
- Bryan Schwartz (11/26/95 through 9/1/96)
- 5 Kevin Hardy (10/3/99 through 11/7/99)
- 5 T.J. Slaughter (10/8/00 through 11/12/00)

FUMBLES

MOST FUMBLES

Career

- 51 Mark Brunell (1995-2003)
 - 23 Byron Leftwich (2003-05)
 - 19 Fred Taylor (1998-2005)
 - 11 Jimmy Smith (1995-2005)
 - 9 James Stewart (1995-99)
 - 8 Natrone Means (1996-97)

Season

- 13 Mark Brunell (1996)
- 11 Byron Leftwich (2003)
- 8 Byron Leftwich (2005) 7 Mark Brunell (2000)
- 7 Mark Brunell (2000)7 Mark Brunell (2001)
- 6 Mark Brunell (1999)

Game

- 3 Mark Brunell (11/17/96 at Pittsburgh)
- Mark Brunell (12/13/99 vs. Denver)
- Mark Brunell (10/8/00 vs. Baltimore)
- 3 Jonathan Quinn (11/18/01 at Pittsburgh)
- Byron Leftwich (11/2/03 at Baltimore)Byron Leftwich (9/18/05 at Indianapolis)
- 3 Kyle Brady (12/11/05 vs. Indianapolis)

MOST FUMBLES LOST

Career

- 18 Mark Brunell (1995-2003)
- 10 Byron Leftwich (2003-05)
- 9 Fred Taylor (1998-2005)
- 7 James Stewart (1995-99)5 Jimmy Smith (1995-2005)
- 4 Natrone Means (1996-97)
- 4 Jonathan Quinn (1998-2001)

Season

- 6 Byron Leftwich (2003)
- 3 Le'Shai Maston (1995)
- 3 Mark Brunell (1996, 2000, 2001)
- 3 Natrone Means (1997)
- 3 James Stewart (1999)
- 3 Keenan McCardell (2000)
- 3 Jonathan Quinn (2001)
- 3 Byron Leftwich (2005)

Game

- 3 Jonathan Quinn (11/18/01 at Pittsburgh)
- 2 Mark Brunell (11/17/96 at Pittsburgh)
- 2 Byron Leftwich (11/2/03 at Baltimore)
- 2 Kyle Brady (12/11/05 vs. Indianapolis)

MOST FORCED FUMBLES

Career

- 28 Tony Brackens (1996-2003)
- 9 Joel Smeenge (1995-2000)
- 8 Kevin Hardy (1996-2001)
- 8 Aaron Beasley (1996-2001)
- 7 Marcus Stroud (2001-05)7 Donovin Darius (1998-2005)
- 7 Akin Ayodele (2002-05)

Season

Game

- 8 Tony Brackens (1999)
- 6 Tony Brackens (1997)
- 5 Tony Brackens (1996)
- 5 Tony Brackens (2001)
- 3 Tony Brackens (10/3/99 vs. Pittsburgh)
- 2 Tony Brackens (9/29/96 vs. Carolina)



- Tony Brackens (10/26/97 at Pittsburgh)
- 2 Dave Thomas (9/6/98 at Chicago)
- Marcus Stroud (10/20/02 at Baltimore)
- T.J. Slaughter (9/28/03 at Houston)

MOST OPPONENT FUMBLE RECOVERIES Career

- 13 Tony Brackens (1996-2003)
- 6 Bryan Schwartz (1995-99) 6 Travis Davis (1995-98)
- 6 Kevin Hardy (1996-2001)
- Fernando Bryant (1999-2003) 6 6 Donovin Daruis (1998-2005)
- 5 Akin Ayodele (2002-05)

Season

- Bryan Schwartz (1998)
- 4 Donovin Darius (2004)
- 3 Tony Brackens (1996, 1998)
- 3 Travis Davis (1997)
- 3 Fernando Bryant (1999)
- 3 Larry Smith (2000)
- 3 Akin Ayodele (2003)

Game

- 2 Darren Carrington (10/1/95 at Houston)
- Tony Brackens (9/29/96 vs. Carolina)

LONGEST FUMBLE RECOVERY RETURNS

- 90t Aaron Beasley (11/8/98 vs. Cincinnati)
- 83t Donovin Darius (11/1/98 at Baltimore)
- 60t Ainsley Battles (12/3/01 vs. Green Bay)
- 40t Aaron Beasley (9/30/01 vs. Cleveland) 32t Chris Hudson (11/2/97 at Tennessee)

TAKEAWAYS

15t Akin Ayodele (11/2/03 at Baltimore)

MOST TAKEAWAYS, ROOKIE

- Fernando Bryant (1999), 2 int., 3 fumbles
- Tony Brackens (1996), 1 int., 3 fumbles

BLOCKED KICKS

MOST BLOCKED PUNTS

Career

- 2 Dave Thomas (1995-99)
- Donovin Darius (1998-2005) 2
- Mike Dumas (1995)
- 1 Alvis Whitted (1998-2001)
- Eric Westmoreland (2001-2003) 1
- 1 Derrick Wimbush (2005)

Season

- Mike Dumas (1995) 1
- Dave Thomas (1997,1999)
- Alvis Whitted (1998)
- Donovin Darius (2000, 2001) 1
- 1 Eric Westmoreland (2002)
- 1 Derrick Wimbush (2005)

Game

- Mike Dumas (12/3/95 at Denver)
- 1 Dave Thomas (10/12/97 vs. Philadelphia)
- Alvis Whitted (11/1/98 at Baltimore) 1
- Dave Thomas (11/14/99 vs. Baltimore) 1
- Donovin Darius (10/1/00 vs. Pittsburgh)
- Donovin Darius (9/10/01 vs. Pittsburgh) 1
- Eric Westmoreland (10/27/02 vs. Houston)
- Derrick Wimbush (10/9/05 vs. Cincinnati)

BLOCKED PUNT RETURNS

- Jimmy Smith (12/3/95 at Denver).
 - recovered in end zone for a touchdown
- Alvis Whitted (11/1/98 at Baltimore), returned 24 yards for a touchdown

(interceptions and fumble recoveriesMOST BLOCKED FIELD GOALS

Career

MOST TAKEAWAYS

- 20 Donovin Darius (1998-2005),
- 14 interceptions, 6 fumbles
- 18 Aaron Beasley (1996-2001),
- 15 interceptions, 3 fumbles Tony Brackens (1996-2003),
- 5 interceptions, 13 fumbles 13 Rashean Mathis (2003-05),
- 12 interceptions, 1 fumble
- Chris Hudson (1995-98), 12 8 interceptions, 4 fumbles
- Travis Davis (1995-98), 5 interceptions, 6 fumbles
- 11 Kevin Hardy (1996-2001), 5 interceptions, 6 fumbles
- 10 Mike Peterson (2003-05),
- 6 interceptions, 4 fumbles

Season

- 9 Donovin Darius (2004), 5 interceptions, 4 fumbles 6
- Aaron Beasley (1999), 6 interceptions
- Marlon McCree (2002), 6 interceptions Chris Hudson (1997), 3 interceptions,
- 2 fumbles 5 Deon Figures (1997), 5 interceptions
- 5 Fernando Bryant (1999),
- 2 interceptions, 3 fumbles 5 Akin Ayodele (2003), 2 interceptions,
- 3 fumbles 5 Mike Peterson (2003), 3 interceptions, 2 fumbles
- 5 Rashean Mathis (2005), 5 interceptions
- Game
 - 3 Darren Carrington (10/1/95 at Hou.), 1 interception, 2 fumbles

- Career
 - 2 Clyde Simmons (1996-97)
 - 2 Marcus Stroud (2001-05)
 - John Henderson (2002-05) 1
 - Rashean Mathis (2003-05) 1

Season

- Clyde Simmons (1996)
- Clyde Simmons (1997) 1
- Marcus Stroud (2001) 1
- 1 Marcus Stroud (2002)
- John Henderson (2002) Rashean Mathis (2005) 1

Game

- Clyde Simmons (12/1/96 vs. Cincinnati) 1
- Clyde Simmons (9/22/97 vs. Pittsburgh)
- 1 Marcus Stroud (12/3/01 vs. Green Bay)
- Marcus Stroud (9/8/02 vs. Indianapolis) 1
- John Henderson (12/8/02 vs. Cleveland)
- 1 Rashean Mathis (10/2/05 vs. Denver)

BLOCKED FIELD GOAL RETURNS

- Mickey Washington (12/1/96 vs. Cin.), 65 yards for a touchdown
- Chris Hudson (9/22/97 vs. Pitt.), 58 yards for a touchdown

BLOCKED EXTRA POINTS

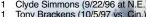
Career

- Clyde Simmons (1996-97)
- 1 Tony Brackens (1996-2003)

Season

- 1 Clyde Simmons (1996)
- 1 Tony Brackens (1997)

Game







330

TEAM RECORDS / REGULAR SEASON

SERVICE

REGULAR-SEASON RECORD 94-82 HOME RECORD 55-33 ROAD RECORD 39-49 MOST CONSECUTIVE WINS 10/3/99 through 12/19/99 8 11/24/96 through 9/22/97 MOST CONSECUTIVE HOME WINS 13 9/29/96 through 11/30/97 10/17/99 through 9/17/00 6 9/13/98 through 12/6/98 MOST CONSECUTIVE ROAD WINS 9/19/99 through 12/19/99 4 12/14/97 through 9/27/98 4 11/20/05 through 12/25/05 MOST CONSECUTIVE LOSSES 10/29/95 through 12/17/95 6 12/22/02 through 9/28/03 MOST CONSECUTIVE HOME LOSSES 10/15/95 through 12/10/95 4 10/1/00 through 11/12/00 12/1/02 through 9/14/03 MOST CONSECUTIVE ROAD LOSSES 10/29/95 through 11/17/96 12/29/02 through 12/28/03 POSTSEASON RECORD

SCORING

HOME POSTSEASON RECORD

ROAD POSTSEASON RECORD

MOST POINTS SCORED Season 396 394 1997 392 1998 Game 48 12/3/00 vs. Cleveland 11/1/98 at Baltimore 45 44 12/10/00 vs. Arizona 41 In 3 games FEWEST POINTS SCORED Season 261 2004 275 1995 276 2003

276 2003

Game
0 12/26/04 vs. Houston
0 12/17/95 at Detroit
3 9/3/95 vs. Houston
3 9/15/96 at Oakland

3 9/15/96 at Oakland
 3 11/17/96 at Pittsburgh
 3 11/16/03 at Tennessee

3 9/18/05 at Indianapolis

FEWEST POINTS ALLOWED Season 217 1999 269 2005 280 2004 286 2001

Game 0 9/17/00 vs. Cincinnati

0 12/3/00 vs. Cleveland 0 12/7/03 vs. Houston

3 12/12/04 vs. Chicago3 12/28/98 vs. Pittsburgh

3 9/12/99 vs. San Francisco

3 10/3/99 at Pittsburgh

3 11/14/99 vs. Baltimore
 3 9/9/01 vs. Pittsburgh

3 12/23/01 at Minnesota

9/29/02 vs. New York Jets
 11/13/05 vs. Baltimore

MOST POINTS ALLOWED

Season 404 1995 338 1998 335 1996 Game

50 12/20/98 at Minnesota

47 11/12/95 vs. Seattle 44 12/17/95 at Detroit

MOST POINTS, BOTH TEAMS

77 11/12/95, Jaguars (30), vs. Seattle

75 9/10/00, Jaguars (36), at Baltimore (39)

72 12/10/95, Jaguars (31), vs. Indianapolis (41)

FEWEST POINTS, BOTH TEAMS

9 11/14/99, Jaguars (6), vs. Baltimore (3) 13 9/19/04. Jaguars (7), vs. Denver (6)

13 9/19/04, Jaguars (7), vs. Denver (6) 13 9/3/95, Jaguars (3), vs. Houston (10)

13 9/17/00, Jaguars (13), vs. Cincinnati (0)

13 11/16/03, Jaguars (3), at Tenn. (10)

13 9/18/05, Jaguars (3), at Ind. (10)

MOST TOUCHDOWNS SCORED

Season

47 1998 43 1997

42 1999 42 2005

Game

6 11/1/98 at Baltimore

6 12/3/00 vs. Cleveland

5 In 6 games

MOST TOUCHDOWNS ALLOWED

Season

46 1995 39 1997

39 2000

Game

6 11/12/95 vs. Seattle

6 12/20/98 at Minnesota

5 In 7 games

MOST EXTRA POINTS

Season

45 1998

41 1997

38 2000

38 2005

jaguars.com



MOST DEFENSIVE TDS, OPPONENTS Game 6 11/1/98 at Baltimore Season 6 12/3/00 vs. Cleveland 4 1996 4 2004 5 In 5 games MOST EXTRA POINTS, OPPONENTS 3 1997 Season 3 1998 45 1995 Game 36 2000 11/15/98 at Pittsburgh 33 1996, 2003 Game MOST SPECIAL TEAMS TOUCHDOWNS 6 11/12/95 vs. Seattle Season 5 In 7 games 3 1999 2 1995 2 1997 MOST 2-POINT CONVERSIONS 2 1998 Season 5 1996 Game 4 1999 12/3/95 at Denver 4 2004 MOST SPECIAL TEAMS TDS, OPPONENTS Game 11/28/99 at Baltimore Season 2 2000 MOST 2-PT CONVERSIONS, OPPONENTS 2 2004 2 2005 Season 2 2000 1 1995 2 1 2002 1998 2 2004 Game 4 times 11/14/04 vs. Detroit 1 12/10/95 vs. Indianapolis Game In 8 games 9/6/98 at Chicago 1 12/17/00 at Cincinnati MOST FIELD GOALS 1 12/23/00 at New York 10/16/05 at Pittsburgh 1 Season 31 1997 10/30/05 at St. Louis 1999 31 30 1996 MISCELLANEOUS Game 5 11/30/97 vs. Baltimore LARGEST MARGIN OF VICTORY 12/1/96 vs. Cincinnati 12/3/00 vs. Cleveland (48-0) 5 48 9/10/00 at Baltimore 38 9/12/99 vs. San Francisco (41-3) 34 12/10/00 vs. Arizona (44-10) MOST FIELD GOALS, OPPONENTS LARGEST MARGIN OF DEFEAT Season 30 1998 44 12/17/95 at Detroit (0-44) 27 40 12/20/98 at Minnesota (10-50) 1995 26 1996 9/25/00 at Indianapolis (14-43) 26 2001 Game MOST POINTS IN 1ST QUARTER 10/12/97 vs. Philadelphia 6 12/1/02 vs. Pittsburgh 21 5 9/22/96 at New England 17 11/2/97 at Tennessee 9/10/00 at Baltimore 10/8/00 vs. Baltimore 17 17 1/1/06 vs. Tennessee MOST DEFENSIVE TOUCHDOWNS MOST POINTS IN 2ND QUARTER Season 3 1999 28 11/1/98 at Baltimore 2 1998 21 9/9/01 vs. Pittsburgh 2 20 11/12/95 vs. Seattle 2001 2 2005 20 9/7/97 vs. New York Giants Game 10/22/95 at Cleveland MOST POINTS IN 3RD QUARTER 11/2/97 at Tennessee 21 12/3/00 vs. Cleveland 11/1/98 at Baltimore 21 11/11/01 vs. Cincinnati 1 11/8/98 vs. Cincinnati 18 9/12/99 vs. San Francisco 9/12/99 vs. San Francisco 9/26/99 vs. Tennessee MOST POINTS IN 4TH QUARTER 11/28/99 at Baltimore 11/28/99 at Baltimore 1 23 9/30/01 vs. Cleveland 21 12/10/95 vs. Indianapolis 1 12/3/01 vs. Green Bay 21 12/24/05 at Houston 17 In 4 games 1 11/2/03 at Baltimore 10/16/05 at Pittsburgh 1 11/13/05 vs. Baltimore MOST OPPONENT POINTS IN 1ST QUARTER

Cincinnati, 11/23/97



.	14 San Diego, 10/10/04 14 Seattle, 11/12/95 14 Indianapolis, 12/10/95 14 Seattle, 10/7/01 14 vs. Buffalo, 9/14/03	1st	42 11/1/98 at Baltimore 27 11/12/95 vs. Seattle 27 10/31/99 at Cincinnati 27 12/10/00 vs. Arizona 27 1/1/06 vs. Tennessee
	14 at Atlanta, 12/28/03 14 at St. Louis, 10/30/05	2nd	35 9/12/99 vs. San Francisco 28 12/3/00 vs. Cleveland
	MOST OPPONENT POINTS IN 2ND QUARTER 24 Denver, 10/25/98 17 Baltimore, 8/31/97		28 12/24/05 at Houston 27 11/10/96 vs. Baltimore
	17 Detroit, 12/17/95 17 Tennessee, 12/26/99		POINTS BY HALF, OPPONENTS 28 11/23/97 at Cincinnati 27 12/17/95 at Detroit
	MOST OPPONENT POINTS IN 3RD QUARTER 17 at Indianapolis, 9/21/03 15 Baltimore, 9/10/00	2nd	 27 10/25/98 at Denver 38 12/20/98 at Minnesota 32 9/10/00 at Baltimore 26 11/12/95 vs. Seattle
	MOST OPPONENT POINTS IN 4TH QUARTER 24 Minnesota, 12/28/98 21 Cincinnati, 10/27/96	MOST 1st	
	21 New York Giants, 12/23/00 MOST POINTS IN FIRST QUARTER, BOTH T	2nd	48 11/12/95, Jaguars (27), vs. Seattle (21) 45 12/20/98, Jaguars (7), at Minnesota (38) 45 9/10/00, Jaguars (13), at Baltimore (32)
	28 11/23/97, Jaguars (7), at Cincinnati (21)		ST SCORING DRIVE (YARDS)
	 24 11/2/97, Jaguars (17), at Tennessee (7) 21 In 6 games 	98 97	10/31/99 at Cincinnati (9 plays, TD) 9/3/00 at Baltimore (15 plays, TD)
	MOST POINTS IN SECOND QTR., BOTH TEA 34 11/1/98, Jaguars (28), at Baltimore (6)	MS 96 96	12/5/04 vs. Pittsburgh (9 plays, FG) 11/19/95 at Tampa Bay (11 plays, TD) 11/17/02 at Houston (6 plays, TD)
	31 10/25/98, Jaguars (7), at Denver (24) 28 11/12/00, Jaguars (14), vs. Seattle (14) 28 9/25/00, Jaguars (14) at Indianapolis (14)	93 93 93	10/13/96 vs. N.Y. Jets (5 plays, TD) 8/31/97 at Baltimore (12 plays, TD) 11/9/97 vs. Kansas City (5 plays, TD)
	MOST POINTS IN THIRDOTR., BOTH TEAMS	93	11/9/03 vs. Indianapolis (7 plays, TD)
	22 12/3/01, Jaguars (8), vs. Green Bay (14) 21 9/26/99, Jaguars (7), vs. Tennessee (14)	18 TD)	CST SCORING DRIVE (PLAYS) 12/22/02 vs. Tennessee (85 yards,
	 21 12/26/99, Jaguars (14), at Tennessee (7) 21 12/3/00, Jaguars (21), vs. Cleveland (0) 21 11/11/01, Jaguars (21), vs. Cincinnati (0) 21 12/8/02, Jaguars (7), vs. Cleveland (14) 21 11/21/05, Jaguars (14), at Tennessee (7) 	17 17 17 17 16	1/2/05 at Oakland (67 yards, FG) 9/3/00 at Cleveland (68 yards, TD) 9/8/02 vs. Indianapolis (81 yards, TD) 10/20/02 at Baltimore (89 yards, FG) 7 times, last time 12/28/03 at Atlanta
	MOST POINTS IN FOURTH QTR., BOTH TEA		(74 yards, downs)
	36 12/23/00, Jaguars (15), at N.Y. Giants (21) 35 12/10/95, Jaguars (21), vs. Indianapolis (14) 31 12/20/98, Jaguars (7), at Minnesota (24)	LONGE 10:27 10:18 10:04	9/3/00 at Clev. (17 plays, 68 yards, TD)
3	MOST CONSECUTIVE QUARTERS SCORED,		(1 3 / 3 / /
A CORDA	JAGUARS 19 10/3/99 at Pitt. to 11/7/99 at Atl.	SHORT -7 0	
7	MOST CONSECUTIVE QUARTERS SCORED, OPPONENTS	0	9/20/98 vs. Baltimore (2 plays, FG)
	14 12/30/01 vs. K.C. to 9/15/02 at K.C. 13 10/8/00 vs. Balt. to 10/29/00 at Dallas 11/26/95 vs. Cin. to 12/17/95 at Det.	SHORT 0:04 0:06 0:06	PEST SCORING DRIVE (TIME) 9/8/96 vs. Houston (1 play, 3 yards, TD) 11/12/95 vs. Seattle (2 plays, 7 yards, FG) 12/3/00 vs. Cleveland (1 play, 8 yards, TD)
	MOST CONSECUTIVE QUARTERS HELD SCORELESS, JAGUARS		
32	 All 4 quarters 12/26/04 vs. Houston and 1 quarter at Oakland 1/2/05 All 4 quarters 12/17/95 at Detroit 	Seaso	
	MOST CONSECUTIVE QUARTERS HELD SCORELESS, OPPONENTS 6 11/30/03 vs. Tampa Bay (3rd quarter)	331 325 318 Game	1999 1996 2000
Í	through 127/03 vs. Houston (all 4 quarters) 5 12/3/00 vs. Cleveland (1st quarter) through 12/10/00 vs. Arizona (1st quarter) MOST POINTS BY HALF JAGUARS	36 30 30	10/20/96 at St. Louis 11/21/99 vs. New Orleans 1/2/00 vs. Cincinnati

jaguars.com

٧.	٧.	

			T.
30	12/24/05 at Houston	208	1996
		194	1999
FEWEST	FIRST DOWNS	193	2000
Season	1	Game	
275	2002	24	10/20/96 at St. Louis
279	2004	20	11/28/99 at Baltimore
283	1995	19	9/3/00 at Cleveland
Jame		19	1/2/00 vs. Cincinnati
6	12/26/04 vs. Houston	19	10/10/04 at San Diego
8	9/19/04 vs. Denver		
9	11/14/99 vs. Baltimore	FEWEST	FIRST DOWNS PASSING
10	9/3/95 vs. Houston, 10/13/96 vs. N.Y. Jets	Season	
		153	1998
MOST F	FIRST DOWNS ALLOWED	154	1995
Season		156	2002
324	2002	Game	
	1995	2	12/26/04 vs. Houston
	1997	3	12/20/98 at Minnesota
Game		4	9/3/95 vs. Houston
29	11/24/96 at Baltimore (OT)	4	10/13/02 at Tennessee
28	12/17/95 at Detroit	4	12/8/02 vs. Cleveland
28	10/6/02 vs. Philadelphia	4	9/19/04 vs. Denver
_0	10.0.02 vo. 1 madorpina		
TPWEST	FIRST DOWNS ALLOWED	MOST F	IRST DOWNS, PENALTY
Season		Season	
248	1999	34	2005
252	2000	30	2004
273	2005	29	1995
276	2003	27	1996
Jame	2003	Game	1990
2	12/3/00 vs. Cleveland	5	12/19/04 at Green Bay
7	12/7/03 vs. Houston	5	12/24/05 at Houston
		5	
8	11/13/05 vs. Baltimore	4	1/1/06 vs. Tennessee
9	3 times, last 11/2/03 at Baltimore	-	10/1/95 at Houston
40.0m =	TROE BOING DOWN BRANC	4	12/10/95 vs. Indianapolis
	FIRST DOWNS, BOTH TEAMS	4	11/17/96 at Pittsburgh
Jame	14/04/00 L (00) LD II (00) (OT)	4	12/6/98 vs. Detroit
52	11/24/96, Jaguars (23), at Balt. (29) (OT)	4	11/21/99 vs. New Orleans
51	11/21/99, Jaguars (30), vs. N.O. (21)	4	9/10/00 at Baltimore
49	10/15/95, Jaguars (26), vs. Chicago (23)	4	10/12/03 vs. Miami
		4	12/7/03 vs. Houston
	FIRST DOWNS, BOTH TEAMS	4	12/5/04 vs. Pittsburgh
Game		4	12/12/04 vs. Chicago
22	11/28/99, Jaguars (9), vs. Baltimore (13)	4	10/9/05 vs. Cincinnati
24	9/3/95, Jaguars (10), vs. Houston (14)		
		FEWEST	FIRST DOWNS, PENALTY
MOST F	FIRST DOWNS RUSHING	Season	
Season		14	2002
118	2003	16	2000
116	1999	18	1997
111	1998	Game	
Jame		0	In 40 games
15	12/3/00 vs. Cleveland		
14	12/10/00 vs. Arizona	MOST F	IRST DOWNS RUSHING, OPPONENT
12	In 6 games	Season	
		121	1995
FEWEST	FIRST DOWNS RUSHING	112	2002
Season	1	Game	
85	2001	13	10/1/00 vs. Pittsburgh
88	2004	13	12/1/02 vs. Pittsburgh
90	1995		-
Jame		FEWEST	FIRST DOWNS RUSHING, OPPONENT
1	9/22/96 at New England (OT)	Season	
1	11/29/98 at Cincinnati	72	1999
i	11/14/99 vs. Baltimore	79	2005
i	10/1/00 vs. Pittsburgh	83	2004
i	11/18/01 at Pittsburgh	84	2003
i	10/2/05 vs. Denver	Game	2000
'	10/200 vg. Dollvoi	0	12/12/04 vs. Chicago
MOST T	FIRST DOWNS PASSING	0	12/21/03 vs. New Orleans
MOSI F Season		1	9/29/96 vs. Carolina
JCasUII	1	'	SIZUIU VS. Galoliila

334



1	12/7/97 vs. New England	~	
i	11/7/99 at Atlanta	Game 533	0/25/00 et Indiananalia
i	10/8/00 vs. Baltimore	485	9/25/00 at Indianapolis 12/1/96 vs. Cincinnati
1	12/3/00 vs. Cleveland	481	11/12/95 vs. Seattle
1	11/23/03 at New York Jets	.0.	11712700 Vo. Obalilo
		FEWEST	NET YARDS ALLOWED
	IRST DOWNS PASSING, OPPONENT	Season	
Season			1999
	2001	4,655	2005
190 188	1997 2002	4,657	2003
Game	2002	4,845	2000
21	12/19/04 at Green Bay	Game 53	12/3/00 vs. Cleveland
19	11/24/96 at Baltimore (OT)	124	12/7/03 vs. Houston
19	12/11/05 vs. Indianapolis	163	11/13/05 vs. Baltimore
18	9/17/95 at New York Jets	168	9/25/05 at New York Jets
18	10/12/97 vs. Philadelphia	182	11/7/99 at Atlanta
DELTE CE	TIRGE DOUBLE DISCING OFFICIAL		
	FIRST DOWNS PASSING, OPPONENT		ET YARDS GAINED, BOTH TEAMS
Season 144	2000	Season	
158	2005		1996
	1999	10,773 Game	1990
Game		907	12/1/96, Jaguars (422), vs. Cincinnati
0	12/3/00 vs. Cleveland	(485)	12 1700, bagaaro (122), vo. ontonnan
3	11/14/04 vs. Detroit	860	10/24/04, Jaguars (414) at Ind. (446)
3	10/20/96 at St. Louis	834	11/24/96, Jaguars (374), at Balt. (460) (OT)
MOOM D	TOOM DOUBLE BY DEWLINE ORDONER	833	11/21/99, Jaguars (494), vs. N.O. (339)
	IRST DOWNS BY PENALTY, OPPONENT		
Season 36	2005		NET YARDS GAINED, BOTH TEAMS
26	2004	Season 9,804	2005
	1996	9,910	2003
Game		9,920	1999
6	9/29/96 vs. Carolina	Game	
6	10/16/05 at Pittsburgh	374	11/14/99, Jaguars (132), vs. Balt. (242)
		0, 1	
5	11/27/05 at Arizona	386	9/3/95, Jaguars (140), vs. Hou. (246)
5 4	11/27/05 at Arizona In 7 games		
4	In 7 games	386 420	9/3/95, Jaguars (140), vs. Hou. (246) 10/3/99, Jaguars (204), at Pitt. (216)
4	In 7 games FIRST DOWNS BY PENALTY, OPPONE	386 420	9/3/95, Jaguars (140), vs. Hou. (246)
4 FEWEST Season 17	In 7 games FIRST DOWNS BY PENALTY, OPPONE 1999	386 420	9/3/95, Jaguars (140), vs. Hou. (246) 10/3/99, Jaguars (204), at Pitt. (216)
FEWEST Season 17 18	In 7 games FIRST DOWNS BY PENALTY, OPPONE	386 420	9/3/95, Jaguars (140), vs. Hou. (246) 10/3/99, Jaguars (204), at Pitt. (216) PASSING ET YARDS PASSING
FEWEST Season 17 18 Game	In 7 games FIRST DOWNS BY PENALTY, OPPONE 1999 2001	386 420 MOST N Season 4,110	9/3/95, Jaguars (140), vs. Hou. (246) 10/3/99, Jaguars (204), at Pitt. (216) PASSING ET YARDS PASSING 1996
FEWEST Season 17 18	In 7 games FIRST DOWNS BY PENALTY, OPPONE 1999	386 420 MOST N. Season 4,110 3,704	9/3/95, Jaguars (140), vs. Hou. (246) 10/3/99, Jaguars (204), at Pitt. (216) PASSING ET YARDS PASSING 1996 1997
FEWEST Season 17 18 Game	In 7 games FIRST DOWNS BY PENALTY, OPPONE 1999 2001 In 36 games	386 420 MOST N Season 4,110 3,704 3,658	9/3/95, Jaguars (140), vs. Hou. (246) 10/3/99, Jaguars (204), at Pitt. (216) PASSING ET YARDS PASSING 1996
FEWEST Season 17 18 Game	In 7 games FIRST DOWNS BY PENALTY, OPPONE 1999 2001	386 420 MOST N. Season 4,110 3,704 3,658 Game	9/3/95, Jaguars (140), vs. Hou. (246) 10/3/99, Jaguars (204), at Pitt. (216) PASSING ET YARDS PASSING 1996 1997 2000
FEWEST Season 17 18 Game 0	In 7 games FIRST DOWNS BY PENALTY, OPPONE 1999 2001 In 36 games	386 420 MOST N. Season 4,110 3,704 3,658 Game 420	9/3/95, Jaguars (140), vs. Hou. (246) 10/3/99, Jaguars (204), at Pitt. (216) PASSING ET YARDS PASSING 1996 1997 2000 10/20/96 at St. Louis
4 FEWEST Season 17 18 Game 0 MOST NI Season	In 7 games FIRST DOWNS BY PENALTY, OPPONE 1999 2001 In 36 games TOTAL NET YARDS ET YARDS GAINED	386 420 MOST N. Season 4,110 3,704 3,658 Game	9/3/95, Jaguars (140), vs. Hou. (246) 10/3/99, Jaguars (204), at Pitt. (216) PASSING ET YARDS PASSING 1996 1997 2000
FEWEST Season 17 18 Game 0	In 7 games FIRST DOWNS BY PENALTY, OPPONE 1999 2001 In 36 games TOTAL NET YARDS ET YARDS GAINED 1996	386 420 MOST N. Season 4,110 3,704 3,658 Game 420 413	9/3/95, Jaguars (140), vs. Hou. (246) 10/3/99, Jaguars (204), at Pitt. (216) PASSING ET YARDS PASSING 1996 1997 2000 10/20/96 at St. Louis 9/22/96 at New England (OT)
4 FEWEST Season 17 18 Game 0 MOST NI Season 5,760 5,690	In 7 games FIRST DOWNS BY PENALTY, OPPONE 1999 2001 In 36 games TOTAL NET YARDS ET YARDS GAINED 1996 2000	386 420 MOST N. Season 4,110 3,704 3,658 Game 420 413 375 FEWEST	9/3/95, Jaguars (140), vs. Hou. (246) 10/3/99, Jaguars (204), at Pitt. (216) PASSING ET YARDS PASSING 1996 1997 2000 10/20/96 at St. Louis 9/22/96 at New England (OT) 9/10/00 at Baltimore NET YARDS PASSING
4 FEWEST Season 17 18 Game 0 MOST NI Season 5,760 5,690 5,586	In 7 games FIRST DOWNS BY PENALTY, OPPONE 1999 2001 In 36 games TOTAL NET YARDS ET YARDS GAINED 1996	386 420 MOST N Season 4,110 3,704 3,658 Game 420 413 375 FEWEST Season	9/3/95, Jaguars (140), vs. Hou. (246) 10/3/99, Jaguars (204), at Pitt. (216) PASSING ET YARDS PASSING 1996 1997 2000 10/20/96 at St. Louis 9/22/96 at New England (OT) 9/10/00 at Baltimore NET YARDS PASSING
4 FEWEST Season 17 18 Game 0 MOST NI Season 5,760 5,690 5,586 Game	In 7 games FIRST DOWNS BY PENALTY, OPPONE 1999 2001 In 36 games TOTAL NET YARDS ET YARDS GAINED 1996 2000 1999	386 420 MOST N. Season 4,110 3,704 3,658 Game 420 413 375 FEWEST Season 2,762	9/3/95, Jaguars (140), vs. Hou. (246) 10/3/99, Jaguars (204), at Pitt. (216) PASSING ET YARDS PASSING 1996 1997 2000 10/20/96 at St. Louis 9/22/96 at New England (OT) 9/10/00 at Baltimore NET YARDS PASSING 2002
4 FEWEST Season 17 18 Game 0 MOST N Season 5,760 5,690 5,586 Game 538	In 7 games FIRST DOWNS BY PENALTY, OPPONE 1999 2001 In 36 games TOTAL NET YARDS ET YARDS GAINED 1996 2000 1999 10/20/96 at St. Louis	MOST N. Season 4,110 3,704 3,658 Game 420 413 375 FEWEST Season 2,762 2,790	9/3/95, Jaguars (140), vs. Hou. (246) 10/3/99, Jaguars (204), at Pitt. (216) PASSING ET YARDS PASSING 1996 1997 2000 10/20/96 at St. Louis 9/22/96 at New England (OT) 9/10/00 at Baltimore NET YARDS PASSING 2002 1995
4 FEWEST Season 17 18 Game 0 MOST NI Season 5,760 5,690 5,586 Game	In 7 games FIRST DOWNS BY PENALTY, OPPONE 1999 2001 In 36 games TOTAL NET YARDS ET YARDS GAINED 1996 2000 1999	386 420 MOST N Season 4,110 3,704 3,658 Game 420 413 375 FEWEST Season 2,762 2,790 3,112	9/3/95, Jaguars (140), vs. Hou. (246) 10/3/99, Jaguars (204), at Pitt. (216) PASSING ET YARDS PASSING 1996 1997 2000 10/20/96 at St. Louis 9/22/96 at New England (OT) 9/10/00 at Baltimore NET YARDS PASSING 2002
4 FEWEST Season 17 18 Game 0 MOST N Season 5,760 5,690 5,586 Game 538 519	In 7 games FIRST DOWNS BY PENALTY, OPPONE 1999 2001 In 36 games TOTAL NET YARDS ET YARDS GAINED 1996 2000 1999 10/20/96 at St. Louis 9/20/98 vs. Baltimore	MOST N. Season 4,110 3,704 3,658 Game 420 413 375 FEWEST Season 2,762 2,790	9/3/95, Jaguars (140), vs. Hou. (246) 10/3/99, Jaguars (204), at Pitt. (216) PASSING ET YARDS PASSING 1996 1997 2000 10/20/96 at St. Louis 9/22/96 at New England (OT) 9/10/00 at Baltimore NET YARDS PASSING 2002 1995
4 FEWEST Season 17 18 Game 0 MOST NI Season 5,760 5,690 5,586 Game 538 519 494 FEWEST	In 7 games FIRST DOWNS BY PENALTY, OPPONE 1999 2001 In 36 games TOTAL NET YARDS ET YARDS GAINED 1996 2000 1999 10/20/96 at St. Louis 9/20/98 vs. Baltimore 11/21/99 vs. New Orleans NET YARDS GAINED	386 420 MOST N Season 4,110 3,704 3,658 Game 420 413 375 FEWEST Season 2,762 2,790 3,112 Game	9/3/95, Jaguars (140), vs. Hou. (246) 10/3/99, Jaguars (204), at Pitt. (216) PASSING ET YARDS PASSING 1996 1997 2000 10/20/96 at St. Louis 9/22/96 at New England (OT) 9/10/00 at Baltimore NET YARDS PASSING 2002 1995 1998
4 FEWEST Season 17 18 Game 0 MOST NI Season 5,760 5,586 Game 538 519 494 FEWEST Season	In 7 games FIRST DOWNS BY PENALTY, OPPONE 1999 2001 In 36 games TOTAL NET YARDS ET YARDS GAINED 1996 2000 1999 10/20/96 at St. Louis 9/20/98 vs. Baltimore 11/21/99 vs. New Orleans NET YARDS GAINED	386 420 MOST N Season 4,110 3,704 3,658 Game 420 413 375 FEWEST Season 2,762 2,790 3,112 Game 31 45 54	9/3/95, Jaguars (140), vs. Hou. (246) 10/3/99, Jaguars (204), at Pitt. (216) PASSING ET YARDS PASSING 1996 1997 2000 10/20/96 at St. Louis 9/22/96 at New England (OT) 9/10/00 at Baltimore NET YARDS PASSING 2002 1995 1998 12/26/04 vs. Houston 9/3/95 vs. Houston 12/8/02 vs. Cleveland
4 FEWEST Season 17 18 Game 0 MOST NI Season 5,760 5,690 5,586 Game 538 519 494 FEWEST Season 4,495	In 7 games FIRST DOWNS BY PENALTY, OPPONE 1999 2001 In 36 games TOTAL NET YARDS ET YARDS GAINED 1996 2000 1999 10/20/96 at St. Louis 9/20/98 vs. Baltimore 11/21/99 vs. New Orleans NET YARDS GAINED 1995	386 420 MOST N Season 4,110 3,704 3,658 Game 420 413 375 FEWEST Season 2,762 2,790 3,112 Game 311 45	9/3/95, Jaguars (140), vs. Hou. (246) 10/3/99, Jaguars (204), at Pitt. (216) PASSING ET YARDS PASSING 1996 1997 2000 10/20/96 at St. Louis 9/22/96 at New England (OT) 9/10/00 at Baltimore NET YARDS PASSING 2002 1995 1998 12/26/04 vs. Houston 9/3/95 vs. Houston
4 FEWEST Season 17 18 Game 0 MOST NI Season 5,760 5,586 Game 538 519 494 FEWEST Season 4,495 4,840	In 7 games FIRST DOWNS BY PENALTY, OPPONE 1999 2001 In 36 games TOTAL NET YARDS ET YARDS GAINED 1996 2000 1999 10/20/96 at St. Louis 9/20/98 vs. Baltimore 11/21/99 vs. New Orleans NET YARDS GAINED 1995 2001	MOST N. Season 4,110 3,704 3,658 Game 420 413 375 Season 2,762 2,790 3,112 Game 31 45 54 68	9/3/95, Jaguars (140), vs. Hou. (246) 10/3/99, Jaguars (204), at Pitt. (216) PASSING ET YARDS PASSING 1996 1997 2000 10/20/96 at St. Louis 9/22/96 at New England (OT) 9/10/00 at Baltimore NET YARDS PASSING 2002 1995 1998 12/26/04 vs. Houston 9/3/95 vs. Houston 12/8/02 vs. Cleveland 10/13/02 at Tennessee
4 FEWEST Season 17 18 Game 0 MOST N Season 5,760 5,586 Game 538 519 494 FEWEST Season 4,495 4,840 4,851	In 7 games FIRST DOWNS BY PENALTY, OPPONE 1999 2001 In 36 games TOTAL NET YARDS ET YARDS GAINED 1996 2000 1999 10/20/96 at St. Louis 9/20/98 vs. Baltimore 11/21/99 vs. New Orleans NET YARDS GAINED 1995	MOST N. MOST N. A,110 3,704 3,658 Game 420 413 375 FEWEST Season 2,762 2,790 3,112 Game 31 45 54 68 MOST N.	9/3/95, Jaguars (140), vs. Hou. (246) 10/3/99, Jaguars (204), at Pitt. (216) PASSING ET YARDS PASSING 1996 1997 2000 10/20/96 at St. Louis 9/22/96 at New England (OT) 9/10/00 at Baltimore NET YARDS PASSING 2002 1995 1998 12/26/04 vs. Houston 9/3/95 vs. Houston 12/8/02 vs. Cleveland 10/13/02 at Tennessee ET YARDS PASSING ALLOWED
4 FEWEST Season 17 18 Game 0 MOST NI Season 5,760 5,586 Game 538 519 494 FEWEST Season 4,495 4,840	In 7 games FIRST DOWNS BY PENALTY, OPPONE 1999 2001 In 36 games TOTAL NET YARDS ET YARDS GAINED 1996 2000 1999 10/20/96 at St. Louis 9/20/98 vs. Baltimore 11/21/99 vs. New Orleans NET YARDS GAINED 1995 2001	386 420 MOST N Season 4,110 3,704 3,658 Game 420 413 375 FEWEST Season 2,762 2,790 3,112 Game 31 45 54 68 MOST N Season	9/3/95, Jaguars (140), vs. Hou. (246) 10/3/99, Jaguars (204), at Pitt. (216) PASSING ET YARDS PASSING 1996 1997 2000 10/20/96 at St. Louis 9/22/96 at New England (OT) 9/10/00 at Baltimore NET YARDS PASSING 2002 1995 1998 12/26/04 vs. Houston 9/3/95 vs. Houston 12/8/02 vs. Cleveland 10/13/02 at Tennessee ET YARDS PASSING ALLOWED
4 FEWEST Season 17 18 Game 0 MOST NI Season 5,760 5,690 5,586 Game 538 519 494 FEWEST Season 4,495 4,840 4,851 Game	In 7 games FIRST DOWNS BY PENALTY, OPPONE 1999 2001 In 36 games TOTAL NET YARDS ET YARDS GAINED 1996 2000 1999 10/20/96 at St. Louis 9/20/98 vs. Baltimore 11/21/99 vs. New Orleans NET YARDS GAINED 1995 2001 2002	MOST N. Season 4,110 3,704 3,658 Game 420 413 375 Season 2,762 2,790 3,112 Game 31 45 54 68 MOST N. Season 3,559	9/3/95, Jaguars (140), vs. Hou. (246) 10/3/99, Jaguars (204), at Pitt. (216) PASSING ET YARDS PASSING 1996 1997 2000 10/20/96 at St. Louis 9/22/96 at New England (OT) 9/10/00 at Baltimore NET YARDS PASSING 2002 1995 1998 12/26/04 vs. Houston 9/3/95 vs. Houston 12/8/02 vs. Cleveland 10/13/02 at Tennessee ET YARDS PASSING ALLOWED 1998
4 FEWEST Season 17 18 Game 0 MOST NI Season 5,760 5,586 Game 538 519 494 FEWEST Season 4,495 4,840 4,851 Game 126 132 146	In 7 games FIRST DOWNS BY PENALTY, OPPONE 1999 2001 In 36 games TOTAL NET YARDS ET YARDS GAINED 1996 2000 1999 10/20/96 at St. Louis 9/20/98 vs. Baltimore 11/21/99 vs. New Orleans NET YARDS GAINED 1995 2001 2002 12/26/04 vs. Houston 11/14/99 vs. Baltimore 9/3/95 vs. Houston	386 420 MOST N Season 4,110 3,704 3,658 Game 420 413 375 FEWEST Season 2,762 2,790 3,112 Game 31 45 54 68 MOST N Season	9/3/95, Jaguars (140), vs. Hou. (246) 10/3/99, Jaguars (204), at Pitt. (216) PASSING ET YARDS PASSING 1996 1997 2000 10/20/96 at St. Louis 9/22/96 at New England (OT) 9/10/00 at Baltimore NET YARDS PASSING 2002 1995 1998 12/26/04 vs. Houston 9/3/95 vs. Houston 12/8/02 vs. Cleveland 10/13/02 at Tennessee ET YARDS PASSING ALLOWED
4 FEWEST Season 17 18 Game 0 MOST NI Season 5,760 5,586 Game 538 519 494 FEWEST Season 4,495 4,840 4,851 Game 126 132 146 176	In 7 games FIRST DOWNS BY PENALTY, OPPONE 1999 2001 In 36 games TOTAL NET YARDS ET YARDS GAINED 1996 2000 1999 10/20/96 at St. Louis 9/20/98 vs. Baltimore 11/21/99 vs. New Orleans NET YARDS GAINED 1995 2001 2002 12/26/04 vs. Houston 11/14/99 vs. Baltimore 9/3/95 vs. Houston 9/19/04 vs. Denver	MOST N. Season 4,110 3,704 3,658 Game 420 413 375 52,790 3,112 Game 31 45 54 68 MOST N. Season 3,559 3,512	9/3/95, Jaguars (140), vs. Hou. (246) 10/3/99, Jaguars (204), at Pitt. (216) PASSING ET YARDS PASSING 1996 1997 2000 10/20/96 at St. Louis 9/22/96 at New England (OT) 9/10/00 at Baltimore NET YARDS PASSING 2002 1995 1998 12/26/04 vs. Houston 9/3/95 vs. Houston 12/8/02 vs. Cleveland 10/13/02 at Tennessee ET YARDS PASSING ALLOWED 1998 1995 9/25/00 at Indianapolis
4 FEWEST Season 17 18 Game 0 MOST NI Season 5,760 5,690 5,586 Game 538 519 494 FEWEST Season 4,495 4,840 4,851 Game 126 132 146 MOST NI MOST NI MOST NI	In 7 games FIRST DOWNS BY PENALTY, OPPONE 1999 2001 In 36 games TOTAL NET YARDS ET YARDS GAINED 1996 2000 1999 10/20/96 at St. Louis 9/20/98 vs. Baltimore 11/21/99 vs. New Orleans NET YARDS GAINED 1995 2001 2002 12/26/04 vs. Houston 11/14/99 vs. Baltimore 9/3/95 vs. Houston	MOST N. Season 4,110 3,704 3,658 Game 420 413 375 FEWEST Season 2,762 2,790 3,112 Game 31 54 68 MOST N. Season 3,559 3,512 Game	9/3/95, Jaguars (140), vs. Hou. (246) 10/3/99, Jaguars (204), at Pitt. (216) PASSING ET YARDS PASSING 1996 1997 2000 10/20/96 at St. Louis 9/22/96 at New England (OT) 9/10/00 at Baltimore NET YARDS PASSING 2002 1995 1998 12/26/04 vs. Houston 9/3/95 vs. Houston 12/8/02 vs. Cleveland 10/13/02 at Tennessee ET YARDS PASSING ALLOWED 1998 1995 9/25/00 at Indianapolis 10/24/04 at Indianapolis
4 FEWEST Season 17 18 Game 0 MOST N Season 5,760 5,760 5,586 Game 538 519 494 FEWEST Season 4,495 4,845 4,845 Game 126 132 146 176 MOST N N Season	In 7 games FIRST DOWNS BY PENALTY, OPPONE 1999 2001 In 36 games TOTAL NET YARDS ET YARDS GAINED 1996 2000 1999 10/20/96 at St. Louis 9/20/98 vs. Baltimore 11/21/99 vs. New Orleans NET YARDS GAINED 1995 2001 2002 12/26/04 vs. Houston 11/14/99 vs. Baltimore 9/3/95 vs. Houston 9/19/04 vs. Denver ET YARDS ALLOWED	MOST N. Season 4,110 3,704 3,658 Game 420 413 375 FEWEST Season 2,762 2,790 3,112 Game 31 45 54 68 MOST N. Season 3,559 3,512 Game 440 359 356	9/3/95, Jaguars (140), vs. Hou. (246) 10/3/99, Jaguars (204), at Pitt. (216) PASSING ET YARDS PASSING 1996 1997 2000 10/20/96 at St. Louis 9/22/96 at New England (OT) 9/10/00 at Baltimore NET YARDS PASSING 2002 1995 1998 12/26/04 vs. Houston 9/3/95 vs. Houston 12/8/02 vs. Cleveland 10/13/02 at Tennessee ET YARDS PASSING ALLOWED 1998 1995 1998 1995 19/25/00 at Indianapolis 10/24/04 at Indianapolis 10/24/04 at Indianapolis 11/24/96 at Baltimore (OT)
4 FEWEST Season 17 18 Game 0 MOST NI Season 5,760 5,586 Game 538 519 494 FEWEST Season 4,495 4,840 4,851 Game 126 132 146 176 MOST NI Season 5,559	In 7 games FIRST DOWNS BY PENALTY, OPPONE 1999 2001 In 36 games TOTAL NET YARDS ET YARDS GAINED 1996 2000 1999 10/20/96 at St. Louis 9/20/98 vs. Baltimore 11/21/99 vs. New Orleans NET YARDS GAINED 1995 2001 2002 12/26/04 vs. Houston 11/14/99 vs. Baltimore 9/3/95 vs. Houston 9/19/04 vs. Denver ET YARDS ALLOWED 1998	MOST N. Season 4,110 3,704 3,658 Game 420 413 375 Season 2,762 2,790 3,112 Game 31 45 54 68 MOST N. Season 3,559 3,512 Game 440 359	9/3/95, Jaguars (140), vs. Hou. (246) 10/3/99, Jaguars (204), at Pitt. (216) PASSING ET YARDS PASSING 1996 1997 2000 10/20/96 at St. Louis 9/22/96 at New England (OT) 9/10/00 at Baltimore NET YARDS PASSING 2002 1995 1998 12/26/04 vs. Houston 9/3/95 vs. Houston 12/8/02 vs. Cleveland 10/13/02 at Tennessee ET YARDS PASSING ALLOWED 1998 1995 9/25/00 at Indianapolis 10/24/04 at Indianapolis
4 FEWEST Season 17 18 Game 0 MOST N Season 5,760 5,760 5,586 Game 538 519 494 FEWEST Season 4,495 4,845 4,845 Game 126 132 146 176 MOST N N Season	In 7 games FIRST DOWNS BY PENALTY, OPPONE 1999 2001 In 36 games TOTAL NET YARDS ET YARDS GAINED 1996 2000 1999 10/20/96 at St. Louis 9/20/98 vs. Baltimore 11/21/99 vs. New Orleans NET YARDS GAINED 1995 2001 2002 12/26/04 vs. Houston 11/14/99 vs. Baltimore 9/3/95 vs. Houston 9/19/04 vs. Denver ET YARDS ALLOWED	MOST N. Season 4,110 3,704 3,658 Game 420 413 375 FEWEST Season 2,762 2,790 3,112 Game 31 45 54 68 MOST N. Season 3,559 3,512 Game 440 359 356	9/3/95, Jaguars (140), vs. Hou. (246) 10/3/99, Jaguars (204), at Pitt. (216) PASSING ET YARDS PASSING 1996 1997 2000 10/20/96 at St. Louis 9/22/96 at New England (OT) 9/10/00 at Baltimore NET YARDS PASSING 2002 1995 1998 12/26/04 vs. Houston 9/3/95 vs. Houston 12/8/02 vs. Cleveland 10/13/02 at Tennessee ET YARDS PASSING ALLOWED 1998 1995 1998 1995 19/25/00 at Indianapolis 10/24/04 at Indianapolis 10/24/04 at Indianapolis 11/24/96 at Baltimore (OT)

jaguars.com



FEWEST Season 2,890 2,946 3,160	NET YARDS PASSING ALLOWED 1999 2005 2000	Game 33 71 80	12/3/00 vs. Cleveland 12/7/03 vs. Houston 9/3/95 vs. Houston
Game	10/2/00 vo. Claveland		ASSING ATTEMPTS
-9 54	12/3/00 vs. Cleveland 12/7/03 vs. Houston	Season 557	1996
79	9/25/05 at New York Jets	545	2000
80	9/3/95 vs. Houston	535	1999
		Game	10/10/01 1 O DI
	IET YARDS PASSING, BOTH TEAMS	54 52	10/10/04 at San Diego
Season 7,424	1996	52 50	10/20/96 at St. Louis 9/10/00 at Baltimore
7,208	1997	48	10/15/95 vs. Chicago
Game			· ·
669	12/1/96, Jaguars (356), vs. Cin. (313)		PASSING ATTEMPTS
648	11/24/96, Jaguars (292), at Balt. (356) (OT)	Season 462	
645 643	10/24/04, Jaguars (286), at Ind. (359) 9/22/96, Jaguars (413), at N.E. (230) (OT)	462	2002 1998
0.10	5/22/00, dagaaro (110), at 14.2. (200) (01)	487	2005
FEWEST	NET YARDS PASSING, BOTH TEAMS	Game	
Season		13	10/13/02 at Tennessee
6,026	2002	14 15	12/8/02 vs. Cleveland 9/29/02 vs. New York Jets
6,136 6,302	2005 1995	16	9/19/02 vs. New York Jets 9/19/04 vs. Denver
Game	1000		0,10,01 vo. Donvoi
125	9/3/95, Jaguars (45), vs. Hou. (80)	MOST P	ASSING ATTEMPTS, OPPONENT
145	12/26/04, Jaguars (31) vs. Hou. (114)	Season	
179	10/3/99, Jaguars (80), at Pitt. (99)	577 544	1998
196	12/3/00, Jaguars (205), vs. Cle. (-9)	Game	2001
MOST G	ROSS YARDS PASSING	51	11/10/02 vs. Washington
Season	1	50	11/24/96 at Baltimore (OT)
4,367	1996	50	11/9/97 vs. Kansas City
3,947	2000 1997	тритоп	DACCING ATTEMPTS OPPONENT
3,922 Game	1997	Season	PASSING ATTEMPTS, OPPONENT
432	9/22/96 at New England (OT)	458	2000
421	10/20/96 at St. Louis	482	2005
386	9/10/00 at Baltimore	497	2004
FFWFST	GROSS YARDS PASSING	509 509	1995 1996
Season		Game	1000
3,019	2002	16	12/10/95 vs. Indianapolis
3,144	1995	16	9/22/97 vs. Pittsburgh
3,315	2004	16	10/1/00 vs. Pittsburgh
Game 54	12/26/04 vs. Houston	MOST P	ASS COMPLETIONS
69	9/3/95 vs. Houston	Season	
73	12/8/02 vs. Cleveland	353	1996
84	10/13/02 at Tennessee	333	2000
MOST C	ROSS YARDS PASSING ALLOWED	321 Game	2001
Season		37	10/20/96 at St. Louis
3,835	1997	36	10/10/04 at San Diego
3,768	1998	30	10/15/95 vs. Chicago
Game 440	0/25/00 at Indianapolis	29 29	10/3/04 vs. Indianapolis 10/8/00 vs. Baltimore
368	9/25/00 at Indianapolis 10/24/04 at Indianapolis	29	10/6/00 vs. Baitimore
367	12/19/04 at Green Bay	FEWEST	PASS COMPLETIONS
366	11/24/96 at Baltimore (OT)	Season	
362	12/3/01 vs. Green Bay	268	2002
трыыда	GROSS YARDS PASSING ALLOWED	269 275	1998 1995
Season		215	
3,223	2005		
3,263	1999		
3,385	2003		





Comme	19 2005
Game	16 2004
7 10/13/02 at Tennessee	15 2003
8 9/19/04 vs. Denver 9 12/19/04 at Green Bay	14 1997, 2002
9 11/9/97 vs. Kansas City 9 11/8/98 vs. Cincinnati	
9 12/21/03 vs. New Orleans	FEWEST INTERCEPTIONS THROWN, OPPO-
9 12/21/05 VS. New Offeatis	NENT
MOST PASS COMPLETIONS, OPPONENT	Season
Season	12 2000
354 2001	12 2001
325 1998	
Game	MOST TIMES SACKED
31 11/24/96 at Baltimore (OT)	Season
30 12/19/04 at Green Bay	63 2001
30 10/12/98 vs Miami	57 1995
31 11/24/96 at Baltimore (OT) 30 12/19/04 at Green Bay 30 10/12/98 vs. Miami 29 11/9/97 vs. Kansas City	54 2000
29 11/27/05 at Arizona	Game
20 11/21/00 00/10/2010	8 12/9/01 at Cincinnati
FEWEST PASS COMPLETIONS, OPPONENT	8 12/16/01 at Cleveland
Season	7 In 3 games
258 2000	
285 2005	MOST TIMES SACKED, OPPONENT
291 1996	Season
291 1999	57 1999
Game	48 1997
7 11/17/96 at Pittsburgh	47 2005
7 12/3/00 vs. Cleveland	43 2001
	Game
MOST TOUCHDOWN PASSES	9 11/7/99 at Atlanta
Season	6 In 6 games
24 1998	
22 2000	MOST CONSECUTIVE GAMES WITH A
21 2005	PASSING TOUCHDOWN
20 1997	13 9/10/95 at Cin. through 12/10/95 vs. Ind.
20 2001	10 10/22/00 vs. Wash. through 9/9/01 vs. Pitt.
Game	9 11/25/01 vs. Balt. through 9/15/02 at K.C.
4 11/29/98 at Cincinnati	MOST CONSECUTIVE GAMES WITH A
3 In 13 games	PASSING TOUCHDOWN, OPPONENT
MOST TOUCHDOWN PASSES, OPPONENT	15 9/8/96 vs. Hou. through 12/22/96 vs. Sea.
Season	13 9/20/98 vs. Balt. through 12/20/98 at Minn.
28 1995	· · · · · · · · · · · · · · · · · · ·
24 1996	MOST 300-YARD PASSING GAMES BY AN
24 1997	INDIVIDUAL
Game	Season
5 12/26/99 at Tennessee	6 1996
5 9/10/00 at Baltimore	3 1997, 1999, 2000, 2004
4 In 3 games	
	MOST 300-YARD PASSING GAMES BY AN
MOST INTERCEPTIONS THROWN	INDIVIDUAL, OPPONENT
Season	Season
20 1996	3 1996, 1997, 2004
17 2003	
15 1995, 2000	RUSHING
Game 5 10/20/96 at St. Louis	MOST RUSHING YARDS
4 12/17/95 at Detroit	Season
4 12/1/195 at Delioit	2,102 1998
FEWEST INTERCEPTIONS THROWN	2,091 1999
Season	2,089 2002
6 2005	Game
9 1997	244 12/3/00 vs. Cleveland
9 2002	243 12/21/03 vs. New Orleans
11 1999	240 11/19/00 at Pittsburgh
11 2004	239 11/14/04 vs. Detroit
Game	
0 In 88 games	FEWEST RUSHING YARDS
	Season
MOST INTERCEPTIONS THROWN, OPPONENT	1,600 2001
Season	1,650 1996 1,705 1995
19 1999	1,705 1995



Como		прынгоп	DISCULLAR ATTEMPTS COORS
Game	10/0/05 vo. Donvor		RUSHING ATTEMPTSSeason
12	10/2/05 vs. Denver	372	2001
26	10/1/00 vs. Pittsburgh	410	1995
29	9/29/96 at New England (OT)	431	1996
39	10/31/04 at Houston	Game	0/00/06 at New England (OT)
40	9/22/97 vs. Pittsburgh	11	9/22/96 at New England (OT)
		11	10/26/03 vs. Tennessee
	USHING YARDS ALLOWED	11	10/2/05 vs. Denver
Season		12	10/31/04 at Houston
2,071	2002	14	11/4/01 at Tennessee
2,003	1995		
2,000	1998		RUSHING ATTEMPTS, OPPONENT
Game	44/40/05 0	Season	
246	11/12/95 vs. Seattle	504	1995
219	12/1/02 vs. Pittsburgh	487	2002
219	12/26/04 vs. Houston	Game	10/1/00 vs. Dittaburah
209	10/1/00 vs. Pittsburgh	44	10/1/00 vs. Pittsburgh
		44	12/26/04 vs. Houston
	RUSHING YARDS ALLOWED	44	10/2/05 vs. Denver
Season		42	9/28/97 at Washington
1,406	2003	42	11/25/01 vs. Baltimore
1,444	1999		
1,611	2001		RUSHING ATTEMPTS, OPPONENT
Game	10/00/01 at Mina a at-	Season	
28	12/23/01 at Minnesota	373	1999
31	12/12/04 vs. Chicago	434	2005
36	10/6/96 at New Orleans	436	2000
37	12/3/01 vs. Green Bay	Game	11/7/00 at Atlanta
MOOTE D	VIGUENA VIADOS DOMVI MENNO	11	11/7/99 at Atlanta
	USHING YARDS, BOTH TEAMS	13	10/5/03 vs. San Diego
Season		14	12/12/04 vs. Chicago
4,160	2002		
4 400	1000	****	TE DISCUSSION AND AND AND AND AND AND AND AND AND AN
4,102	1998		ST RUSHING AVERAGE
3,717	1998 2000	Season	1
3,717 Game	2000	Season 4.59	2002
3,717 Game 421	2000 10/30/05, Jaguars (221), at STL (200)	Season 4.59 4.32	2002 1998
3,717 Game 421 407	2000 10/30/05, Jaguars (221), at STL (200) 11/12/95, Jaguars (161), vs. Seattle (246)	Season 4.59 4.32 4.31	2002
3,717 Game 421 407 387	2000 10/30/05, Jaguars (221), at STL (200) 11/12/95, Jaguars (161), vs. Seattle (246) 11/19/00, Jaguars (240), at Pittsburgh (147)	Season 4.59 4.32 4.31 Game	2002 1998 2003
3,717 Game 421 407	2000 10/30/05, Jaguars (221), at STL (200) 11/12/95, Jaguars (161), vs. Seattle (246)	4.59 4.32 4.31 Game 8.09	2002 1998 2003 10/12/98 vs. Miami (23 att., 186 yards)
3,717 Game 421 407 387 334	2000 10/30/05, Jaguars (221), at STL (200) 11/12/95, Jaguars (161), vs. Seattle (246) 11/19/00, Jaguars (240), at Pittsburgh (147) 12/28/98, Jaguars (129), vs. Pittsburgh (205)	Season 4.59 4.32 4.31 Game 8.09 7.90	1 2002 1998 2003 10/12/98 vs. Miami (23 att., 186 yards) 10/30/05 at St. Louis (28 att., 221 yards)
3,717 Game 421 407 387 334 FEWEST	2000 10/30/05, Jaguars (221), at STL (200) 11/12/95, Jaguars (161), vs. Seattle (246) 11/19/00, Jaguars (240), at Pittsburgh (147) 12/28/98, Jaguars (129), vs. Pittsburgh (205)	Season 4.59 4.32 4.31 Game 8.09 7.90 7.00	2002 1998 2003 10/12/98 vs. Miami (23 att., 186 yards) 10/30/05 at St. Louis (28 att., 221 yards) 12/30/01 vs. K.C. (26 att., 182 yards)
3,717 Game 421 407 387 334 FEWEST Season	2000 10/30/05, Jaguars (221), at STL (200) 11/12/95, Jaguars (161), vs. Seattle (246) 11/19/00, Jaguars (240), at Pittsburgh (147) 12/28/98, Jaguars (129), vs. Pittsburgh (205) C RUSHING YARDS, BOTH TEAMS	Season 4.59 4.32 4.31 Game 8.09 7.90	1 2002 1998 2003 10/12/98 vs. Miami (23 att., 186 yards) 10/30/05 at St. Louis (28 att., 221 yards)
3,717 Game 421 407 387 334 FEWEST Season 3,211	2000 10/30/05, Jaguars (221), at STL (200) 11/12/95, Jaguars (161), vs. Seattle (246) 11/19/00, Jaguars (240), at Pittsburgh (147) 12/28/98, Jaguars (129), vs. Pittsburgh (205) RUSHING YARDS, BOTH TEAMS	Season 4.59 4.32 4.31 Game 8.09 7.90 7.00 6.67	2002 1998 2003 10/12/98 vs. Miami (23 att., 186 yards) 10/30/05 at St. Louis (28 att., 221 yards) 12/30/01 vs. K.C. (26 att., 182 yards) 11/19/00 at Pittsburgh (36 att., 240 yards)
3,717 Game 421 407 387 334 FEWEST Season 3,211 3,431	2000 10/30/05, Jaguars (221), at STL (200) 11/12/95, Jaguars (161), vs. Seattle (246) 11/19/00, Jaguars (240), at Pittsburgh (147) 12/28/98, Jaguars (129), vs. Pittsburgh (205) RUSHING YARDS, BOTH TEAMS 1 2001 1996	Season 4.59 4.32 4.31 Game 8.09 7.90 7.00 6.67	2002 1998 2003 10/12/98 vs. Miami (23 att., 186 yards) 10/30/05 at St. Louis (28 att., 221 yards) 12/30/01 vs. K.C. (26 att., 182 yards) 11/19/00 at Pittsburgh (36 att., 240 yards)
3,717 Game 421 407 387 334 FEWEST Season 3,211 3,431 3,454	2000 10/30/05, Jaguars (221), at STL (200) 11/12/95, Jaguars (161), vs. Seattle (246) 11/19/00, Jaguars (240), at Pittsburgh (147) 12/28/98, Jaguars (129), vs. Pittsburgh (205) RUSHING YARDS, BOTH TEAMS	Season 4.59 4.32 4.31 Game 8.09 7.90 7.00 6.67 LOWEST Season	2002 1998 2003 10/12/98 vs. Miami (23 att., 186 yards) 10/30/05 at St. Louis (28 att., 221 yards) 12/30/01 vs. K.C. (26 att., 182 yards) 11/19/00 at Pittsburgh (36 att., 240 yards)
3,717 Game 421 407 387 334 FEWEST Season 3,211 3,431 3,454 Game	2000 10/30/05, Jaguars (221), at STL (200) 11/12/95, Jaguars (161), vs. Seattle (246) 11/19/00, Jaguars (240), at Pittsburgh (147) 12/28/98, Jaguars (129), vs. Pittsburgh (205) RUSHING YARDS, BOTH TEAMS 2001 1996 1997	Season 4.59 4.32 4.31 Game 8.09 7.90 7.00 6.67 LOWEST Season 3.79	2002 1998 2003 10/12/98 vs. Miami (23 att., 186 yards) 10/30/05 at St. Louis (28 att., 221 yards) 12/30/01 vs. K.C. (26 att., 182 yards) 11/19/00 at Pittsburgh (36 att., 240 yards)
3,717 Game 421 407 387 334 FEWEST Season 3,211 3,431 3,454 Game 99	2000 10/30/05, Jaguars (221), at STL (200) 11/12/95, Jaguars (161), vs. Seattle (246) 11/19/00, Jaguars (240), at Pittsburgh (147) 12/28/98, Jaguars (129), vs. Pittsburgh (205) RUSHING YARDS, BOTH TEAMS 2001 1996 1997 12/3/01, Jaguars (62), vs. Green Bay (37)	Season 4.59 4.32 4.31 Game 8.09 7.90 7.00 6.67 LOWEST Season 3.79 3.83	2002 1998 2003 10/12/98 vs. Miami (23 att., 186 yards) 10/30/05 at St. Louis (28 att., 221 yards) 12/30/01 vs. K.C. (26 att., 182 yards) 11/19/00 at Pittsburgh (36 att., 240 yards) RUSHING AVERAGE
3,717 Game 421 407 387 334 FEWEST Season 3,211 3,431 3,454 Game 99 112	2000 10/30/05, Jaguars (221), at STL (200) 11/12/95, Jaguars (161), vs. Seattle (246) 11/19/00, Jaguars (240), at Pittsburgh (147) 12/28/98, Jaguars (129), vs. Pittsburgh (205) RUSHING YARDS, BOTH TEAMS 2001 1996 1997 12/3/01, Jaguars (62), vs. Green Bay (37) 11/20/05, Jaguars (49), at Tenn. (63)	Season 4.59 4.32 4.31 Game 8.09 7.90 7.00 6.67 LOWEST Season 3.79 3.83 3.90	2002 1998 2003 10/12/98 vs. Miami (23 att., 186 yards) 10/30/05 at St. Louis (28 att., 221 yards) 12/30/01 vs. K.C. (26 att., 182 yards) 11/19/00 at Pittsburgh (36 att., 240 yards)
3,717 Game 421 407 387 334 FEWEST Season 3,211 3,431 3,454 Game 99 112 122	2000 10/30/05, Jaguars (221), at STL (200) 11/12/95, Jaguars (161), vs. Seattle (246) 11/19/00, Jaguars (240), at Pittsburgh (147) 12/28/98, Jaguars (129), vs. Pittsburgh (205) RUSHING YARDS, BOTH TEAMS 2001 1996 1997 12/3/01, Jaguars (62), vs. Green Bay (37) 11/20/05, Jaguars (49), at Tenn. (63) 12/9/01, Jaguars (62), at Cincinnati (60)	4.59 4.32 4.31 6ame 8.09 7.90 7.00 6.67 LOWEST Season 3.79 3.83 3.90 Game	2002 1998 2003 10/12/98 vs. Miami (23 att., 186 yards) 10/30/05 at St. Louis (28 att., 221 yards) 12/30/01 vs. K.C. (26 att., 182 yards) 11/19/00 at Pittsburgh (36 att., 240 yards) RUSHING AVERAGE
3,717 Game 421 407 387 334 FEWEST Season 3,211 3,431 Game 99 112 122 131	2000 10/30/05, Jaguars (221), at STL (200) 11/12/95, Jaguars (161), vs. Seattle (246) 11/19/00, Jaguars (240), at Pittsburgh (147) 12/28/98, Jaguars (129), vs. Pittsburgh (205) RUSHING YARDS, BOTH TEAMS 2001 1996 1997 12/3/01, Jaguars (62), vs. Green Bay (37) 11/20/05, Jaguars (49), at Tenn. (63) 12/9/01, Jaguars (62), at Cincinnati (60) 12/12/04, Jaguars (90) vs. Chicago (31)	Season 4.59 4.32 4.31 Game 8.09 7.00 6.67 LOWEST Season 3.79 3.83 3.90 Game 1.11	2002 1998 2003 10/12/98 vs. Miami (23 att., 186 yards) 10/30/05 at St. Louis (28 att., 221 yards) 12/30/01 vs. K.C. (26 att., 182 yards) 11/19/00 at Pittsburgh (36 att., 240 yards) RUSHING AVERAGE 1997 1996 2005 10/2/05 vs. Den. (11 att., 12 yards)
3,717 Game 421 407 387 334 FEWEST Season 3,211 3,431 3,454 Game 99 112 122 131 132	2000 10/30/05, Jaguars (221), at STL (200) 11/12/95, Jaguars (161), vs. Seattle (246) 11/19/00, Jaguars (240), at Pittsburgh (147) 12/28/98, Jaguars (129), vs. Pittsburgh (205) RUSHING YARDS, BOTH TEAMS 2001 1996 1997 12/3/01, Jaguars (62), vs. Green Bay (37) 11/20/05, Jaguars (49), at Tenn. (63) 12/9/01, Jaguars (62), at Cincinnati (60) 12/12/04, Jaguars (90) vs. Chicago (31) 10/31/04, Jaguars (39) at Houston (93)	4.59 4.32 4.31 Game 8.09 7.00 6.67 LOWEST Season 3.79 3.83 3.90 Game 1.11	2002 1998 2003 10/12/98 vs. Miami (23 att., 186 yards) 10/30/05 at St. Louis (28 att., 221 yards) 12/30/01 vs. K.C. (26 att., 182 yards) 11/19/00 at Pittsburgh (36 att., 240 yards) RUSHING AVERAGE 1 1997 1996 2005 10/2/05 vs. Den. (11 att., 12 yards) 9/22/97 vs. Pitt. (26 att., 40 yards)
3,717 Game 421 407 387 334 FEWEST Season 3,211 3,431 3,454 Game 99 112 122 131 132 135	2000 10/30/05, Jaguars (221), at STL (200) 11/12/95, Jaguars (161), vs. Seattle (246) 11/19/00, Jaguars (240), at Pittsburgh (147) 12/28/98, Jaguars (129), vs. Pittsburgh (205) RUSHING YARDS, BOTH TEAMS 2001 1996 1997 12/3/01, Jaguars (62), vs. Green Bay (37) 11/20/05, Jaguars (49), at Tenn. (63) 12/9/01, Jaguars (62), at Cincinnati (60) 12/12/04, Jaguars (39) at Houston (93) 11/14/99, Jaguars (47), vs. Baltimore (88)	Season 4.59 4.32 4.31 Game 8.09 7.00 6.67 LOWEST Season 3.79 3.83 3.90 Game 1.11 1.53	2002 1998 2003 10/12/98 vs. Miami (23 att., 186 yards) 10/30/05 at St. Louis (28 att., 221 yards) 12/30/01 vs. K.C. (26 att., 182 yards) 11/19/00 at Pittsburgh (36 att., 240 yards) RUSHING AVERAGE 1997 1996 2005 10/2/05 vs. Den. (11 att., 12 yards) 9/22/97 vs. Pitt. (26 att., 40 yards) 11/20/05 at Tenn. (30 att., 49 yards)
3,717 Game 421 407 387 334 FEWEST Season 3,211 3,431 3,454 Game 99 112 122 131 132	2000 10/30/05, Jaguars (221), at STL (200) 11/12/95, Jaguars (161), vs. Seattle (246) 11/19/00, Jaguars (240), at Pittsburgh (147) 12/28/98, Jaguars (129), vs. Pittsburgh (205) RUSHING YARDS, BOTH TEAMS 2001 1996 1997 12/3/01, Jaguars (62), vs. Green Bay (37) 11/20/05, Jaguars (49), at Tenn. (63) 12/9/01, Jaguars (62), at Cincinnati (60) 12/12/04, Jaguars (90) vs. Chicago (31) 10/31/04, Jaguars (39) at Houston (93)	Season 4.59 4.32 4.31 Game 8.09 7.00 6.67 LOWEST Season 3.79 3.83 3.90 Game 1.11 1.53 1.60 1.63	2002 1998 2003 10/12/98 vs. Miami (23 att., 186 yards) 10/30/05 at St. Louis (28 att., 221 yards) 12/30/01 vs. K.C. (26 att., 182 yards) 11/19/00 at Pittsburgh (36 att., 240 yards) TRUSHING AVERAGE 1 1997 1996 2005 10/2/05 vs. Den. (11 att., 12 yards) 9/22/97 vs. Pitt. (26 att., 40 yards) 11/20/05 at Tenn. (30 att., 49 yards) 10/1/00 vs. Pitt. (16 att., 26 yards)
3,717 Game 421 407 387 334 FEWEST Season 3,211 3,431 Game 99 112 122 131 132 135 135	2000 10/30/05, Jaguars (221), at STL (200) 11/12/95, Jaguars (161), vs. Seattle (246) 11/19/00, Jaguars (240), at Pittsburgh (147) 12/28/98, Jaguars (129), vs. Pittsburgh (205) RUSHING YARDS, BOTH TEAMS 2001 1996 1997 12/3/01, Jaguars (62), vs. Green Bay (37) 11/20/05, Jaguars (49), at Tenn. (63) 12/9/01, Jaguars (62), at Cincinnati (60) 12/12/04, Jaguars (62), at Cincinnati (60) 12/12/04, Jaguars (39) at Houston (93) 11/14/99, Jaguars (47), vs. Baltimore (88) 9/10/00, Jaguars (46), at Baltimore (89)	Season 4.59 4.32 4.31 Game 8.09 7.00 6.67 LOWEST Season 3.79 3.83 3.90 Game 1.11 1.53	2002 1998 2003 10/12/98 vs. Miami (23 att., 186 yards) 10/30/05 at St. Louis (28 att., 221 yards) 12/30/01 vs. K.C. (26 att., 182 yards) 11/19/00 at Pittsburgh (36 att., 240 yards) RUSHING AVERAGE 1997 1996 2005 10/2/05 vs. Den. (11 att., 12 yards) 9/22/97 vs. Pitt. (26 att., 40 yards) 11/20/05 at Tenn. (30 att., 49 yards)
3,717 Game 421 407 387 334 FEWEST Season 3,211 3,431 3,454 Game 99 112 122 131 132 135 135	2000 10/30/05, Jaguars (221), at STL (200) 11/12/95, Jaguars (161), vs. Seattle (246) 11/19/00, Jaguars (240), at Pittsburgh (147) 12/28/98, Jaguars (129), vs. Pittsburgh (205) RUSHING YARDS, BOTH TEAMS 2001 1996 1997 12/3/01, Jaguars (62), vs. Green Bay (37) 11/20/05, Jaguars (49), at Tenn. (63) 12/9/01, Jaguars (62), at Cincinnati (60) 12/12/04, Jaguars (39) vs. Chicago (31) 10/31/04, Jaguars (39) at Houston (93) 11/14/99, Jaguars (47), vs. Baltimore (88) 9/10/00, Jaguars (46), at Baltimore (89)	Season 4.59 4.32 4.31 Game 8.09 7.90 7.00 6.67 LOWEST Season 3.79 3.83 3.90 Game 1.11 5.53 1.60 1.63 1.81	2002 1998 2003 10/12/98 vs. Miami (23 att., 186 yards) 10/30/05 at St. Louis (28 att., 221 yards) 12/30/01 vs. K.C. (26 att., 182 yards) 11/19/00 at Pittsburgh (36 att., 240 yards) RUSHING AVERAGE 1 1997 1996 2005 10/2/05 vs. Den. (11 att., 12 yards) 9/22/97 vs. Pitt. (26 att., 40 yards) 11/20/05 at Tenn. (30 att., 49 yards) 10/1/00 vs. Pitt. (16 att., 25 yards) 11/14/99 vs. Balt. (26 att., 47 yards)
3,717 Game 421 407 387 334 FEWEST Season 3,211 3,431 3,454 Game 99 112 122 131 135 135	2000 10/30/05, Jaguars (221), at STL (200) 11/12/95, Jaguars (161), vs. Seattle (246) 11/19/00, Jaguars (240), at Pittsburgh (147) 12/28/98, Jaguars (240), vs. Pittsburgh (205) RUSHING YARDS, BOTH TEAMS 2001 1996 1997 12/3/01, Jaguars (62), vs. Green Bay (37) 11/20/05, Jaguars (49), at Tenn. (63) 12/9/01, Jaguars (62), at Cincinnati (60) 12/12/04, Jaguars (39) vs. Chicago (31) 10/31/04, Jaguars (39) at Houston (93) 11/14/99, Jaguars (47), vs. Baltimore (88) 9/10/00, Jaguars (46), at Baltimore (89)	Season 4.59 4.32 4.31 Game 8.09 7.00 6.67 LOWEST Season 3.79 3.83 3.90 Game 1.11 1.53 1.60 1.63 1.81 HIGHES	2002 1998 2003 10/12/98 vs. Miami (23 att., 186 yards) 10/30/05 at St. Louis (28 att., 221 yards) 12/30/01 vs. K.C. (26 att., 182 yards) 11/19/00 at Pittsburgh (36 att., 240 yards) RUSHING AVERAGE 1997 1996 2005 10/2/05 vs. Den. (11 att., 12 yards) 9/22/97 vs. Pitt. (26 att., 40 yards) 11/20/05 at Tenn. (30 att., 49 yards) 10/1/00 vs. Pitt. (16 att., 26 yards) 11/14/99 vs. Balt. (26 att., 47 yards)
3,717 Game 421 407 387 334 FEWEST Season 3,211 3,431 Game 99 112 122 131 132 135 MOST R Season 514	2000 10/30/05, Jaguars (221), at STL (200) 11/12/95, Jaguars (161), vs. Seattle (246) 11/19/00, Jaguars (240), at Pittsburgh (147) 12/28/98, Jaguars (129), vs. Pittsburgh (205) RUSHING YARDS, BOTH TEAMS 2001 1996 1997 12/3/01, Jaguars (62), vs. Green Bay (37) 11/20/05, Jaguars (49), at Tenn. (63) 12/9/01, Jaguars (62), at Cincinnati (60) 12/12/04, Jaguars (39) vs. Chicago (31) 10/31/04, Jaguars (39) vs. Chicago (31) 10/31/04, Jaguars (37), vs. Baltimore (88) 9/10/00, Jaguars (46), at Baltimore (89)	Season 4.59 4.32 4.31 Game 8.09 7.00 6.67 LOWEST Season 3.79 3.83 3.90 Game 1.11 1.53 1.60 1.63 1.81 HIGHES Season	2002 1998 2003 10/12/98 vs. Miami (23 att., 186 yards) 10/30/05 at St. Louis (28 att., 221 yards) 12/30/01 vs. K.C. (26 att., 182 yards) 11/19/00 at Pittsburgh (36 att., 240 yards) F RUSHING AVERAGE 1997 1996 2005 10/2/05 vs. Den. (11 att., 12 yards) 9/22/97 vs. Pitt. (26 att., 40 yards) 11/20/05 at Tenn. (30 att., 49 yards) 10/1/00 vs. Pitt. (16 att., 26 yards) 11/14/99 vs. Balt. (26 att., 47 yards)
3,717 Game 421 407 387 334 FEWEST Season 3,211 3,431 3,454 Game 99 112 122 131 132 135 135 NOST R Season 514 502	2000 10/30/05, Jaguars (221), at STL (200) 11/12/95, Jaguars (161), vs. Seattle (246) 11/19/00, Jaguars (240), at Pittsburgh (147) 12/28/98, Jaguars (129), vs. Pittsburgh (205) RUSHING YARDS, BOTH TEAMS 2001 1996 1997 12/3/01, Jaguars (62), vs. Green Bay (37) 11/20/05, Jaguars (49), at Tenn. (63) 12/9/01, Jaguars (62), at Cincinnati (60) 12/12/04, Jaguars (62), at Cincinnati (60) 12/12/04, Jaguars (39) at Houston (93) 11/14/99, Jaguars (47), vs. Baltimore (88) 9/10/00, Jaguars (46), at Baltimore (89) 2005	Season 4.59 4.32 4.31 Game 8.09 7.90 7.00 6.67 LOWEST Season 3.79 3.83 3.90 Game 1.11 1.53 1.60 1.63 1.81 HIGHES Season 4.44	2002 1998 2003 10/12/98 vs. Miami (23 att., 186 yards) 10/30/05 at St. Louis (28 att., 221 yards) 12/30/01 vs. K.C. (26 att., 182 yards) 11/19/00 at Pittsburgh (36 att., 240 yards) 7 RUSHING AVERAGE 1 1997 1996 2005 10/2/05 vs. Den. (11 att., 12 yards) 9/22/97 vs. Pitt. (26 att., 40 yards) 11/20/05 at Tenn. (30 att., 49 yards) 10/1/00 vs. Pitt. (16 att., 26 yards) 11/14/99 vs. Balt. (26 att., 47 yards)
3,717 Game 421 407 387 334 FEWEST Season 3,211 3,431 Game 99 112 122 131 132 135 MOST R Season 514	2000 10/30/05, Jaguars (221), at STL (200) 11/12/95, Jaguars (161), vs. Seattle (246) 11/19/00, Jaguars (240), at Pittsburgh (147) 12/28/98, Jaguars (240), at Pittsburgh (205) RUSHING YARDS, BOTH TEAMS 2001 1996 1997 12/3/01, Jaguars (62), vs. Green Bay (37) 11/20/05, Jaguars (49), at Tenn. (63) 12/9/01, Jaguars (62), at Cincinnati (60) 12/12/04, Jaguars (39) vs. Chicago (31) 10/31/04, Jaguars (39) at Houston (93) 11/14/99, Jaguars (47), vs. Baltimore (88) 9/10/00, Jaguars (46), at Baltimore (89) RUSHING ATTEMPTS 1999 2005 1998	Season 4.59 4.32 4.31 Game 8.09 7.00 6.67 LOWEST Season 3.79 3.83 3.90 Game 1.11 1.53 1.60 1.63 1.81 HIGHES Season 4.44 4.25	2002 1998 2003 10/12/98 vs. Miami (23 att., 186 yards) 10/30/05 at St. Louis (28 att., 221 yards) 12/30/01 vs. K.C. (26 att., 182 yards) 11/19/00 at Pittsburgh (36 att., 240 yards) F RUSHING AVERAGE 1997 1996 2005 10/2/05 vs. Den. (11 att., 12 yards) 9/22/97 vs. Pitt. (26 att., 40 yards) 11/20/05 at Tenn. (30 att., 49 yards) 10/1/00 vs. Pitt. (16 att., 26 yards) 11/14/99 vs. Balt. (26 att., 47 yards)
3,717 Game 421 407 387 334 FEWEST Season 3,211 3,454 Game 99 112 122 131 135 135 135 MOST R Season 514 502 487 481	2000 10/30/05, Jaguars (221), at STL (200) 11/12/95, Jaguars (161), vs. Seattle (246) 11/19/00, Jaguars (240), at Pittsburgh (147) 12/28/98, Jaguars (129), vs. Pittsburgh (205) RUSHING YARDS, BOTH TEAMS 2001 1996 1997 12/3/01, Jaguars (62), vs. Green Bay (37) 11/20/05, Jaguars (49), at Tenn. (63) 12/9/01, Jaguars (62), at Cincinnati (60) 12/12/04, Jaguars (62), at Cincinnati (60) 12/12/04, Jaguars (39) at Houston (93) 11/14/99, Jaguars (47), vs. Baltimore (88) 9/10/00, Jaguars (46), at Baltimore (89) 2005	Season 4.59 4.32 4.31 Game 8.09 7.00 6.67 LOWEST Season 3.79 3.83 3.90 Game 1.11 1.53 1.60 1.63 1.81 HIGHES Season 4.44 4.25 Game	2002 1998 2003 10/12/98 vs. Miami (23 att., 186 yards) 10/30/05 at St. Louis (28 att., 221 yards) 12/30/01 vs. K.C. (26 att., 182 yards) 11/19/00 at Pittsburgh (36 att., 240 yards) RUSHING AVERAGE 1997 1996 2005 10/2/05 vs. Den. (11 att., 12 yards) 9/22/97 vs. Pitt. (26 att., 40 yards) 11/20/05 at Tenn. (30 att., 49 yards) 10/1/00 vs. Pitt. (16 att., 26 yards) 11/14/99 vs. Balt. (26 att., 47 yards) ST RUSHING AVERAGE, OPPONENT 1998 2002
3,717 Game 421 407 387 334 FEWEST Season 3,211 3,431 Game 99 112 132 135 MOST R Season 514 502 487 481 Game	2000 10/30/05, Jaguars (221), at STL (200) 11/12/95, Jaguars (161), vs. Seattle (246) 11/19/00, Jaguars (240), at Pittsburgh (147) 12/28/98, Jaguars (129), vs. Pittsburgh (205) RUSHING YARDS, BOTH TEAMS 2001 1996 1997 12/3/01, Jaguars (62), vs. Green Bay (37) 11/20/05, Jaguars (49), at Tenn. (63) 12/9/01, Jaguars (62), at Cincinnati (60) 12/12/04, Jaguars (62), at Cincinnati (60) 12/12/04, Jaguars (39) at Houston (93) 11/14/99, Jaguars (47), vs. Baltimore (88) 9/10/00, Jaguars (46), at Baltimore (89) RUSHING ATTEMPTS 1 1999 2005 1998 2000, 2003	Season 4.59 4.32 4.31 Game 8.09 7.00 6.67 LOWEST Season 3.79 3.83 3.90 Game 1.11 1.53 1.60 1.63 1.81 HIGHES Season 4.44 4.25	2002 1998 2003 10/12/98 vs. Miami (23 att., 186 yards) 10/30/05 at St. Louis (28 att., 221 yards) 12/30/01 vs. K.C. (26 att., 182 yards) 11/19/00 at Pittsburgh (36 att., 240 yards) F RUSHING AVERAGE 1997 1996 2005 10/2/05 vs. Den. (11 att., 12 yards) 9/22/97 vs. Pitt. (26 att., 40 yards) 11/20/05 at Tenn. (30 att., 49 yards) 10/1/00 vs. Pitt. (16 att., 26 yards) 11/14/99 vs. Balt. (26 att., 47 yards) ST RUSHING AVERAGE, OPPONENT 1998 2002 10/6/02 vs. Phil. (30 att., 199 yards)
3,717 Game 421 407 387 334 FEWEST Season 3,211 3,431 3,454 Game 99 112 122 131 132 135 135 MOST R Season 514 502 487 481 Game	2000 10/30/05, Jaguars (221), at STL (200) 11/12/95, Jaguars (161), vs. Seattle (246) 11/19/00, Jaguars (240), at Pittsburgh (147) 12/28/98, Jaguars (129), vs. Pittsburgh (205) RUSHING YARDS, BOTH TEAMS 2001 1996 1997 12/3/01, Jaguars (62), vs. Green Bay (37) 11/20/05, Jaguars (49), at Tenn. (63) 12/9/01, Jaguars (62), at Cincinnati (60) 12/12/04, Jaguars (62), at Cincinnati (60) 12/12/04, Jaguars (39) at Houston (93) 11/14/99, Jaguars (47), vs. Baltimore (88) 9/10/00, Jaguars (46), at Baltimore (89) 2USHING ATTEMPTS 1999 2005 1998 2000, 2003 11/14/04 vs. Detroit	Season 4.59 4.32 4.31 Game 8.09 7.00 6.67 LOWEST Season 3.79 3.83 3.90 Game 1.11 1.53 1.60 1.63 1.81 HIGHES Season 4.44 4.25 Game 6.63	2002 1998 2003 10/12/98 vs. Miami (23 att., 186 yards) 10/30/05 at St. Louis (28 att., 221 yards) 12/30/01 vs. K.C. (26 att., 182 yards) 11/19/00 at Pittsburgh (36 att., 240 yards) RUSHING AVERAGE 1997 1996 2005 10/2/05 vs. Den. (11 att., 12 yards) 9/22/97 vs. Pitt. (26 att., 40 yards) 11/20/05 at Tenn. (30 att., 49 yards) 10/1/00 vs. Pitt. (16 att., 26 yards) 11/14/99 vs. Balt. (26 att., 47 yards) ST RUSHING AVERAGE, OPPONENT 1998 2002
3,717 Game 421 407 387 334 FEWEST Season 3,211 3,431 Game 99 112 132 135 MOST R Season 514 502 487 481 Game	2000 10/30/05, Jaguars (221), at STL (200) 11/12/95, Jaguars (161), vs. Seattle (246) 11/19/00, Jaguars (240), at Pittsburgh (147) 12/28/98, Jaguars (129), vs. Pittsburgh (205) RUSHING YARDS, BOTH TEAMS 2001 1996 1997 12/3/01, Jaguars (62), vs. Green Bay (37) 11/20/05, Jaguars (49), at Tenn. (63) 12/9/01, Jaguars (62), at Cincinnati (60) 12/12/04, Jaguars (62), at Cincinnati (60) 12/12/04, Jaguars (39) at Houston (93) 11/14/99, Jaguars (47), vs. Baltimore (88) 9/10/00, Jaguars (46), at Baltimore (89) RUSHING ATTEMPTS 1 1999 2005 1998 2000, 2003	Season 4.59 4.32 4.31 Game 8.09 7.00 6.67 LOWEST Season 3.79 3.83 3.90 Game 1.11 1.53 1.60 1.63 1.81 HIGHES Season 4.44 4.25 Game 6.63 6.15	2002 1998 2003 10/12/98 vs. Miami (23 att., 186 yards) 10/30/05 at St. Louis (28 att., 221 yards) 12/30/01 vs. K.C. (26 att., 182 yards) 11/19/00 at Pittsburgh (36 att., 240 yards) F RUSHING AVERAGE 1997 1996 2005 10/2/05 vs. Den. (11 att., 12 yards) 9/22/97 vs. Pitt. (26 att., 40 yards) 11/20/05 at Tenn. (30 att., 49 yards) 10/1/00 vs. Pitt. (16 att., 26 yards) 11/14/99 vs. Balt. (26 att., 47 yards) ST RUSHING AVERAGE, OPPONENT 1998 2002 10/6/02 vs. Phil. (30 att., 199 yards)

2001 3.43 Game 9/14/03 vs. Buffalo (32 att., 43 yards) 12/9/01 vs. Green Bay (21 att., 37 yards) 1.34 1.76

Season 3.18

2003

9/19/99 at Carolina

10/22/95 at Cleveland

12/21/03 vs. New Orleans

12/10/00 vs. Arizona

46

45

45





MOST TOUCHDOWNS SCORED RUSHING	269 1998
Season	275 1995
20 1997	Game 7 10/13/02 at Tennessee
20 1999	8 9/19/04 vs. Denver
19 1998 19 2002	9 12/19/04 at Green Bay
Game	9 11/9/97 vs. Kansas City
5 10/12/97 vs. Philadelphia	9 11/8/98 vs. Cincinnati 9 12/21/03 vs. New Orleans
5 12/3/00 vs. Cleveland 4 9/7/97 vs. New York Giants	9 12/21/03 vs. New Orleans
4 9/29/02 vs. New York Jets	FEWEST RECEPTIONS, OPPONENT
4 12/24/05 at Houston	Season
	258 2000 285 2005
MOST TOUCHDOWNS SCORED RUSHING, OPPONENT	291 1996, 1999
Season	Game
17 1995	7 11/17/96 at Pittsburgh
15 2001	7 12/3/00 vs. Cleveland
Game 4 11/12/95 vs. Seattle	MOST RECEIVING YARDS
3 In 5 games	Season
ŭ	4,367 1996
MOST 100-YARD RUSHING GAMES BY AN	3,947 2000 3,922 1997
INDIVIDUAL Season	Game
9 2000	432 9/22/96 at New England (OT)
8 1998	421 10/20/96 at St. Louis 386 9/10/00 at Baltimore
7 2003	386 9/10/00 at Baltimore
MOST 100-YARD RUSHING GAMES BY AN	MOST RECEIVING YARDS, OPPONENTS
INDIVIDUAL, OPPONENT	Season
Season	3,835 1997 3,768 1998
6 1998 5 2002	3,766 1996 Game
3 2002	440 9/25/00 at Indianapolis
MOST CONSECUTIVE GAMES WITH A	368 10/24/04 at Indianapolis
RUSHING TOUCHDOWN	367 12/19/04 at Green Bay 366 11/24/96 at Baltimore (OT)
 8 11/21/99 vs. N.O. through 9/3/00 at Clev. 7 9/8/02 vs. Ind. through 10/27/02 vs. Hou. 	362 12/3/01 vs. Green Bay
7 3/0/02 vs. ma. unough 10/2/702 vs. 110a.	•
MOST CONSECUTIVE GAMES WITH A	FEWEST RECEIVING YARDS
RUSHING TOUCHDOWN, OPPONENT 7 10/28/01 at Balt. through 12/9/01 at Cin.	Season 3,019 2002
7 11/17/02 vs. Wash. through 12/29/02 at Ind.	3,144 1995
	3,315 2004
RECEIVING	3,343 1998 Game
MOST RECEPTIONS	54 12/26/04 vs. Houston
Season	69 9/3/95 vs. Houston
353 1996	73 12/8/02 vs. Cleveland 84 10/13/02 at Tennessee
333 2000 321 2001	84 10/13/02 at Tennessee
321 2001 Game	FEWEST RECEIVING YARDS, OPPONENT
37 10/20/96 at St. Louis	Season
36 10/10/04 at San Diego	3,223 2005 3,263 1999
30 10/15/95 vs. Chicago 29 10/3/04 vs. Indianapolis	3,385 2003
29 10/3/04 vs. Indianapolis 29 10/8/00 vs. Baltimore	3,407 2000
	Game
MOST RECEPTIONS, OPPONENT	33 12/3/00 vs. Cleveland 71 12/7/03 vs. Houston
Season 354 2001	80 9/3/95 vs. Houston
325 1998	
Game	MOST RECEIVING TOUCHDOWNS
31 11/24/96 at Baltimore (OT)	Season 24 1998
30 12/19/04 at Green Bay 30 10/12/98 vs. Miami	22 2000
To the state of th	21 2005
FEWEST RECEPTIONS	20 1997
Season	20 2001
268 2002	
The second secon	



Game 4 11/29/98 at Cincinnati 3 In 13 games

MOST RECEIVING TOUCHDOWNS, OPPONENT Season

1995 28 24 1996

24 1997 Game

5 12/26/99 at Tennessee 5 9/10/00 at Baltimore

4 In 3 games

HIGHEST RECEIVING AVERAGE

Season 12.5 1997 12.4 1996 12.4 1998

Game 22.1 11/9/97 vs. Kansas City (9 for 199) 19.2 12/28/98 vs. Pittsburgh (10 for 192)

HIGHEST RECEIVING AVERAGE, OPPONENT Season

13.2 2000 12.2 1996 Game

20.4 11/16/97 vs. Tennessee (9 for 184) 11/15/98 vs. Tampa Bay (10 for 194) 19.4

MOST 100-YARD RECEIVING GAMES BY AN INDIVIDUAL

Season

12 1999 12 2000 9 1996

PUNTING

MOST PUNTS

Season 85 1998

2004 84 83 2005

82 1995, 2001

Game

9 10/29/95 at Pittsburgh

9 11/14/99 vs. Baltimore 9/25/00 at Indianapolis 9

9 9/19/04 vs. Denver

9 10/16/05 at Pittsburgh

FEWEST PUNTS Season

> 1997 66 69 1996, 2003

Game

10/20/96 at St. Louis n

MOST PUNTING YARDS

Season 3,824 1998 3,592 2004 3,591 1995 3,583 2002

Game 10/16/05 at Pittsburgh (9 punts) 422 397

9/19/04 vs. Denver (9 punts) 389 9/25/00 at Indianapolis (9 punts) 388 10/8/95 vs. Pittsburgh (8 punts)

FEWEST PUNTING YARDS

Season 2,853 2003 2,964 1997

> 10/20/96 at St. Louis (0 punts) 0 10/3/04 vs. Indianapolis (1 punt) 33 36 10/24/04 at Indianapolis (1 punt)

38 9/22/97 vs. Pittsburgh (1 punt)

MOST PUNTS, OPPONENT

Season 1999 96

90 2000

Game

Game

12 12/3/00 vs. Cleveland

10 9/20/98 vs. Baltimore

10 12/7/03 vs. Houston

FEWEST PUNTS, OPPONENT Season

1995 61 65 2002

Game

10/15/95 vs. Chicago 1 1 12/17/95 at Detroit 10/13/02 at Tennessee 1 12/1/02 vs. Pittsburgh 1

MOST PUNTING YARDS, OPPONENT

Season 3,976 1999 3,822 2000 Game

> 517 12/3/00 vs. Cleveland (12 punts) 9/20/98 vs. Baltimore (10 punts) 491

FEWEST PUNTING YARDS, OPPONENT

Season 2002 2,518 2,564 1995 Game

28 12/17/95 at Detroit (1 punt) 29 10/15/95 vs. Chicago (1 punt)

MOST PUNTS, BOTH TEAMS

Game

18 9/20/98, Jaguars (8), vs. Baltimore (10)

18 11/14/99, Jaguars (9), vs. Baltimore (9) 9/3/95, Jaguars (8), vs. Houston (9) 17

17 12/3/00, Jaguars (5), vs. Cleveland (12)

FEWEST PUNTS, BOTH TEAMS Game

10/15/95, Jaguars (1), vs. Chicago (1)

3 9/8/96, Jaguars (1), vs. Houston (2) 3

9/22/97, Jaguars (1), vs. Pittsburgh (2)

HIGHEST PUNTING AVERAGE

Season 45.0

1998 (85 punts) 44.9 1997 (66 punts) 44.2

2002 (81 punts) Game (minimum 4 punts)

10/19/97 at Dallas (5 punts) 53.8

53.2 9/29/02 vs. New York Jets (5 punts)

HIGHEST PUNTING AVERAGE, OPPONENT Season

44.1 2004 (74 punts) 43.5 1998 (78 punts)



	2005 (88 punts)		KICKOFF RETURNS
	(minimum 4 punts) 11/4/01 at Tennessee (4 punts)	MOST I	KICKOFF RETURNS
	11/4/01 at Tennessee (4 punts) 12/2/99 vs. Pittsburgh (6 punts)	Season	
52.3	9/26/04 at Tennessee (4 punts)	74	1995
		67	1996, 2003
	PUNT RETURNS	62 Game	2000, 2002
MOST I	PUNT RETURNS	9	12/17/95 at Detroit
Seasor		8	11/12/95 vs. Seattle, 12/1/02 vs. Pittsburgh
53 46	2005 2000	MOCT I	KICKOFF RETURN YARDS
	1998, 1999	Season	
Game	40/0/00	1,532	1995
7 7	12/3/00 vs. Cleveland 11/13/05 vs. Baltimore	1,463	1996
7	12/18/05 vs. San Francisco	1,366 Game	1998
6	in 4 games	223	10/25/98 at Denver
MOOT I	NAME DESCRIPTION AND DESCRIPTION OF THE PROPERTY OF THE PROPER	209	
Season	PUNT RETURN YARDS	198	12/26/99 at Tennessee
	1998	HIGHES	ST KICKOFF RETURN AVERAGE
	1999	Season	
	2005 1997	23.9	
Game	1997	22.4 21.8	
134	9/13/98 vs. Kansas City		(minimum 4 returns)
	9/24/95 vs. Green Bay	33.5	10/6/96 at New Orleans (4 for 134 yards)
78	9/19/04 vs. Denver	32.0	12/26/99 at New Orleans (6 for 192 yards)
	ST PUNT RETURN AVERAGE	MOST '	TOUCHDOWNS, KICKOFF RETURN
Seasor		Game	10/0/05 at Danier
11.4	1998 (45 for 581 yards) 1997 (36 for 412 yards)	1	12/3/95 at Denver 12/7/97 vs. New England
11.1	2002 (28 for 311 yards)	1	12/26/99 at Tennessee
	2003 (34 for 376 yards) (minimum 4 returns)	1	11/18/01 at Pittsburgh
	9/24/95 vs. Green Bay (4 for 82 yards)	1	11/27/05 at Arizona
	10/6/96 at New Orleans (4 for 70 yards)	MOST I	KICKOFF RETURNS, OPPONENT
MOOT I	DINE DESIDNG ODDONENE	Season	
Season	PUNT RETURNS, OPPONENT	77 76	1997 1998
	1995	Game	1990
44	1996	9	9/10/00 at Baltimore
Game 6	9/29/96 vs. Carolina	9	12/3/00 vs. Cleveland
6	11/17/96 at Pittsburgh	9	12/10/00 vs. Arizona
6	9/17/00 vs. Cincinnati	MOST 1	KICKOFF RETURN YARDS,
6 6	9/7/03 at Carolina 11/14/04 vs. Detroit	OPPON	
0	11/14/04 VS. Delloit	Season 1,858	າ 1998
	PUNT RETURN YARDS, OPPONENT	1,730	
Season		Game	
	2000 2004	235	
Game	2001	198	12/6/98 vs. Detroit
199	11/14/04 vs. Detroit	HIGHE	ST KICKOFF RETURN AVERAGE,
102 94	9/7/03 at Carolina 10/16/05 at Pittsburgh	OPPONI	
87	12/17/00 at Cincinnati	Season 24.4	n 1998 (76 for 1,858 yards)
87	9/23/01 vs. Tennessee	23.7	1995 (54 for 1,278 yards)
		23.7	2005 (56 for 1,327 yards)
OPPONE	ST PUNT RETURN AVERAGE,		(minimum 4 returns)
Season		39.4 36.3	9/6/98 at Chicago (5 for 197 yards) 11/28/99 at Baltimore (4 for 145 yards)
12.6	2000 (38 for 478 yards)	50.0	3.00 at Zata (1101 110 yarda)
11.3	2004 (38 for 429 yards) 2003 (40 for 420 yards)		FOUCHDOWNS, KICKOFF RETURN,
	(minimum 4 returns)	OPPONI Game	ENT.
33.2	11/14/04 vs. Detroit (6 for 199 yards)	1	12/10/95 vs. Indianapolis
18.8	10/16/05 at Pittsburgh (5 for 94 yards)	1	9/6/98 at Chicago
4	9/23/01 vs. Tennessee (5 for 87 yards)	1	12/23/00 at New York Giants
	The second secon		



INTERCEPTIONS

MOST INTERCEPTIONS Season 19 1999

2003

19 2005 16 2004

15 Game

3 11/26/95 vs. Cin.; 12/24/95 vs. Clev.; 8/31/97 at Balt.; 9/12/99 vs. S.F.; 11/7/99 at Atl.; 10/8/00 vs. Balt.; 11/10/02 vs. Wash.; 12/19/04 at GB.; 1/2/05 at Oak.; 10/16/05 at Pitt.; 10/30/05 at STL; 11/13/05 vs. Balt.

MOST INTERCEPTIONS, OPPONENT

Season

20 1996 17 2003

Game

5 10/20/96 at St. Louis

12/17/95 at Detroit

MOST INTERCEPTION RETURN YARDS Season

330 1999 193 2002 184 2005

155 Game

90 9/12/99 vs. San Francisco (3 ints) 1/2/00 vs. Cincinnati (2 ints)

MOST INTERCEPTION RETURN YARDS, OPPONENT

Season

370 1996 299 2001

Game

177 10/20/96 at St. Louis (5 interceptions) 11/22/98 at Pittsburgh (3 interceptions)

MOST INTERCEPTIONS RETURNED FOR A TD Season

3 1999 2 2005

1 1995

Game

10/22/95 at Cleveland 9/12/99 vs. San Francisco 1

9/26/99 vs. Tennessee 1 1 11/28/99 at Baltimore

10/16/05 at Pittsburgh 1 11/13/95 vs. Baltimore

MOST INTERCEPTIONS RETURNED FOR A TOUCHDOWN, OPPONENT

Season

3 1996 3 1998

Game

11/22/98 at Pittsburgh 2

1 In 10 games

PENALTIES

MOST PENALTIES Season

> 127 1996

121 1995

121 1998 121 2005

Game

17 9/22/96 at New England (OT) 15 10/13/96 vs. New York Jets

15 10/2/05 vs. Denver

FEWEST PENALTIES

Season

gα 2002 90 1999

Game

0 12/1/02 vs. Pittsburgh

1 12/22/96 vs. Atlanta, 9/3/00 at Cleveland

MOST YARDS PENALIZED

Season

1.006 1996 1.006 2005 970 1995

Game

148 9/22/96 at New England 123 10/13/96 vs. New York Jets

122 11/30/97 vs. Baltimore

FEWEST YARDS PENALIZED

Season 685 2002 703 2000

Game 0 12/1/02 vs. Pittsburgh 3 12/22/96 vs. Atlanta

MOST PENALTIES, OPPONENT

Season 130 2005 118 2004

1998

109 Game

18 1/1/06 vs. Tennessee

14 11/26/95 vs. Cincinnati 13 12/12/04 vs. Chicago 12 12/19/04 at Green Bay

12 10/24/04 at Indianapolis 12 10/9/05 vs. Cincinnati

FEWEST PENALTIES, OPPONENT

Season

90 1997 93 1999

Game

12/15/97 at Buffalo

MOST YARDS PENALIZED, OPPONENT

Season 1,055 2005

966

Game

149 10/12/05 vs. Miami 140 1/1/06 vs. Tennessee

2004

129 11/12/95 vs. Seattle

FEWEST YARDS PENALIZED, OPPONENT Season

717 2002 728 1999

Game

12/14/97 at Buffalo 0

10 12/3/95 at Denver 10





342



12/23/03 at Tennessee

SACKS

MOST SACKS Season

57 1999 48 1997 47 2005 43 2001

Game

g 11/7/99 at Atlanta 6 In 5 games

MOST SACKS, OPPONENT

Season

63 2001 57 1995

Game

8 12/9/01 at Cincinnati 12/16/01 at Cleveland

MOST CONSECUTIVE GAMES WITH NO SACKS ALLOWED

9/26/99 vs. Tenn.; 10/29/00 at Dal.; 12/10/00 vs. Ariz.; 9/15/02 at K.C.; 9/28/03 at Hou.; 11/9/03 at Ind.; 11/30/03 vs. T.B.

OPPONENTS RECORDS / REGULAR SEASON

PASSING

MOST YARDS PASSING

440 Peyton Manning, Indianapolis (9/25/00, 23 of 36)

368 Peyton Manning, Indianapolis (10/24/04, 27 of 39)

367 Brett Favre, Green Bay (12/19/04, 30 of 44)

366 Vinny Testaverde, Baltimore (11/24/96, 31 of 50)

362 Brett Favre, Green Bay (12/3/01, 24 of 42)

MOST PASS ATTEMPTS

Vinny Testaverde, Balt. (11/24/96)

50 Rich Gannon, K.C. (11/9/97)

50 Shane Matthews, Wash. (11/10/02)

49 Dan Marino, Miami (10/12/98)

48 Jon Kitna, Cin. (11/11/01)

48 Donovan McNabb, Phil. (10/6/02)

MOST PASS COMPLETIONS

Vinny Testaverde, Baltimore (11/24/96)

30 Brett Favre, Green Bay (12/19/04)

Dan Marino, Miami (10/12/98) 30

29 Rich Gannon, Kansas City (11/9/97)

29 Kurt Warner, Arizona (11/27/05)

28 4 times, last Peyton Manning, Indianapolis (11/9/03)

MOST CONSECUTIVE PASS COMPLETIONS

13 Rodney Peete, Philadelphia (10/12/97)

9 Neil O'Donnell, Pittsburgh (10/29/95)

9 David Carr, Houston (11/17/02)

9 Tim Couch, Cleveland (12/8/02)

MOST TOUCHDOWN PASSES

Steve McNair, Tennessee (12/26/99)

5 Tony Banks, Baltimore (9/10/00)

4 John Elway, Denver (12/3/95)

Peyton Manning, Indianapolis (9/25/00)

MOST PASSES HAD INTERCEPTED

Jeff Blake, Cincinnati (11/26/95) 3

3 Vinny Testaverde, Cleveland (12/24/95)

3 Vinny Testaverde, Baltimore (8/31/97)

3 Brett Favre, Green Bay (12/19/04)

3 Kerry Collins, Oakland (1/2/05)

3 Tommy Maddox, Pitt. (10/16/05)

Jamie Martin, St. Louis (10/30/05)

3 Kyle Boller, Baltimore (11/13/05)

LONGEST PASS PLAYS

83t Jamie Martin (St. Louis) to Kevin Curtis (10/30/05)

79t Trent Dilfer (Tampa Bay) to Reidel Anthony (11/15/98)

77t Brad Johnson (Washington) to Albert Connell (10/22/00)

76t Peyton Manning (Indianapolis) to Marvin Harrison (9/25/00)

70 Peyton Manning (Indianapolis) to Marcus Pollard (11/9/03)

68t Jeff Blake (Cincinnati) to Carl Pickens (9/10/95)

RUSHING

MOST RUSHING YARDS

Steven Jackson, St. Louis (10/30/05) 179 25 attempts

Shawn Alexander, Seattle (10/7/01), 176 31 attempts

Eddie George, Tennessee (10/16/00), 165 30 attempts

Anthony Thomas, Chicago (1/6/02), 160 33 attempts

Domanick Davis, Houston (12/26/04), 158 31 attempts

143 Eddie George, Houston (9/8/96), 17 attempts

MOST RUSHING ATTEMPTS

33

Terry Allen, Washington (9/28/97), 122 yards

Anthony Thomas, Chicago (1/6/02),

160 yards 31 Terrell Davis, Denver (10/25/98), 136 yards

Shawn Alexander, Seattle (10/7/01), 31

176 yards 31 Eddie George, Tennessee (10/13/02),

113 yards 31 Domanick Davis, Houston (12/26/04), 158 yards

MOST RUSHING TOUCHDOWNS

Terrell Davis, Denver (10/25/98)

3 Travis Henry, Buffalo (9/14/03)

Errict Rhett, Tampa Bay (11/19/95)

Barry Sanders, Detroit (12/17/95)

Ki-Jana Carter, Cincinnati (10/27/96) Ricky Williams, New Orleans (11/21/99)

2 2 2 Jerome Bettis, Pittsburgh (10/1/00)

Stephen Davis, Washington (10/22/00)



- 2 Kordell Stewart, Pittsburgh (11/19/00)
- 2 Shawn Alexander, Seattle (10/7/01)
- 2 Steve McNair, Tennessee (11/4/01)
- 2 Jason Brookins, Baltimore (11/25/01)
- 2 Tiki Barber, N.Y. Giants (11/3/02)
- 2 David Carr, Houston (11/17/02)
- 2 Eddie George, Tennessee (12/22/02)

LONGEST RUN FROM SCRIMMAGE

86t Joey Galloway, Seattle (11/12/95)

76 Eddie George, Houston (9/8/96)

61 Corey Dillon, Cincinnati (11/29/98)

LONGEST TOUCHDOWN RUNS FROM

SCRIMMAGE

86t Joey Galloway, Seattle (11/12/95)

45t Kordell Stewart, Pittsburgh (11/19/00)

44t Tiki Barber, N.Y. Giants (11/3/02)

RECEIVING

MOST RECEPTIONS

- 14 Tim Brown, Oakland (12/21/97)
- 14 David Boston, San Diego (10/5/03)
- 12 Wayne Chrebet, N.Y. Jets (10/13/96)
- 11 Yancy Thigpen, Pittsburgh (10/26/97)
- 11 Javon Walker, Green Bay (12/19/04)

MOST RECEIVING YARDS

211 Albert Connell, Washington (10/22/00), 7 receptions

196 Yancey Thigpen, Pittsburgh (10/26/97), 11 receptions

193 Amani Toomer, N.Y. Giants (12/23/00), 8 receptions

181 David Boston, San Diego (10/5/03), 14 receptions

MOST RECEIVING TOUCHDOWNS

- 3 Curtis Conway, Chicago (10/15/95)
- 3 Carl Pickens, Cincinnati (12/1/96)3 Irving Fryar, Philadelphia (10/12/97)
- 3 Albert Connell, Washington (10/22/00)

LONGEST RECEPTIONS

83t Kevin Curtis (St. Louis) from Jamie Martin (10/30/05)

79t Reidel Anthony (Tampa Bay) from Trent Dilfer (11/15/98)

77t Albert Connell (Washington) from Brad Johnson (10/22/00)

76t Marvin Harrison (Indianapolis) from Peyton Manning (9/25/00)

70 Marcus Pollard (Indianapolis) from Peyton Manning (11/9/03)

68t Carl Pickens (Cincinnati) from Jeff Blake (9/10/95)

TOTAL YARDS FROM SCRIMMAGE

(rushing and receiving)
212 Terrell Davis, Denver (10/25/98),
136 rushing, 76 receiving

211 Albert Connell, Washington

(10/22/00), 0 rushing, 211 receiving 207 Eddie George, Tenn. (10/16/00),

165 rushing, 42 receiving 200 Joey Galloway, Seattle (11/12/95),

86 rushing, 114 receiving 200 Steven Jackson, St. Louis 10/30/05, 179 rushing, 21 receiving

COMBINED YARDS

(rushing/receiving/returns)

269 Reidel Anthony, Tampa Bay (11/15/98), 0 rushing, 126 receiving, 143 returns

257 Eddie Drummond, Detroit (11/14/04), 0 rushing, 0 receiving, 257 returns

237 Joey Galloway, Seattle (11/12/95), 86 rushing, 114 receiving, 37 returns

226 Adam Jones, Tennessee (11/20/05) 226 returns

216 Tim Dwight, Atlanta (11/7/99), 0 rushing, 47 receiving, 169 returns

215 Jermaine Lewis, Baltimore (8/31/97), 5 rushing, 73 receiving, 137 returns

PUNTING

MOST PUNTS

12 Chris Gardocki, Cleveland, (12/3/00),517 yards

10 Kyle Richardson, Baltimore (9/20/98), 491 yards

HIGHEST GROSS PUNTING AVERAGE

(minimum 4 punts)

57.5 Craig Hentrich, Tenn. (11/4/01), 4 punts

52.7 Josh Miller, Pittsburgh (12/2/99), 6 punts

50.8 Chris Gardocki, Clev. (9/3/00), 5 punts

LONGEST PUNTS

80 Brian Moorman, Buff. (9/12/04), net 68

75 Josh Miller, Pittsburgh (12/2/99), net 55

75 Kyle Larson, Cincinnati (10/9/05) net 75 72 Josh Miller, Pittsburgh (10/26/97), net 72

72 Josh Miller, Pittsburgh (10/26/97), net 72 70 Sean Landeta, St. L. (10/20/96), net 50

MOST PUNTS INSIDE THE 20

5 Rich Camarillo, Hou. (9/3/95), 9 punts

5 Josh Miller, Pitt. (11/18/01), 8 punts

PUNT RETURNS

MOST PUNT RETURNS

6 Craig Yeast, Cincinnati (9/17/00)

6 Steve Smith, Carolina (9/7/03)

6 Eddie Drummond, Detroit (11/14/04)

5 By 9 players

MOST PUNT RETURN YARDS

199 Eddie Drummond, Detroit (11/14/04), 6 returns

102 Steve Smith, Carolina (9/7/03),

6 returns

Antwaan Randle-El, Pittsburgh

10/16/05, 5 returns 87 Peter Warrick, Cin. (12/17/00),

3 returns
81 Deion Sanders, Dallas (10/19/97),
5 returns

LONGEST PUNT RETURNS

83t Eddie Drummond, Detroit (11/14/04)

82t Peter Warrick, Cincinnati (12/17/00)

72t Antwaan Randle-El, Pittsburgh (10/16/05)

55t Eddie Drummond, Detroit (11/14/04)

47 Aaron Glenn, Houston (10/27/02), (after throwback from Jabar Gaffney)





HIGHEST PUNT RETURN AVERAGE

(minimum 3 returns)

- 33.2 Eddie Drummond, Detroit (11/14/04), 6 for 199 yards
- 29.0 Peter Warrick, Cincinnati (12/17/00), 3 for 87 yards
- Dave Meggett, New England (9/22/96), 23.3 3 for 70 yards
- 18.8 Antwaan Randle-El, Pittsburgh (10/16/05), 5 for 94 yards
- Steve Smith, Carolina (9/7/03), 17.0 6 for 102 yards

MOST FAIR CATCHES

Six times, last time, Troy Walters, Indianapolis 9/18/2005

KICKOFF RETURNS

MOST KICKOFF RETURNS

- MarTay Jenkins, Arizona (12/10/00), 193 yards
- 8 Nate Jacquet, Minnesota (12/23/01), 155 yards
- 7 Reidel Anthony, Tampa Bay (11/15/98), 143 yards
- 7 Corey Harris, Baltimore (9/10/00), 153 yards

MOST KICKOFF RETURN YARDS

- 197 Glyn Milburn, Chicago (9/6/98), 5 returns
- 196 Adam Jones, Tennessee (11/20/05)
- 193 MarTay Jenkins, Arizona (12/10/00), 8 returns
- 175 Terry Fair, Detroit (12/6/98), 5 returns

MOST KICKOFF RETURN TOUCHDOWNS

- Aaron Bailey, Indianapolis 1 (12/10/95), 95 yards
- 1 Glyn Milburn, Chicago (9/6/98), 88 yards
- 1 Jason Sehorn, N.Y. Giants (12/23/00), 38 yards (onside kick)

LONGEST KICKOFF RETURNS

- 95t Aaron Bailey, Indianapolis (12/10/95)
- 88t Glyn Milburn, Chicago (9/6/98)
- 85 David Dunn, Cincinnati (11/23/97)
- Adam Jones, Tennessee (11/20/05)

HIGHEST KICKOFF RETURN AVERAGE (minimum 3 returns)

- Corey Harris, Baltimore (11/28/99), 43.3 3 for 130 yards
- 39.4 Glyn Milburn, Chicago (9/6/98), 5 for 197 yards
- Will Blackwell, Pittsburgh (9/22/97), 37.7 4 for 151 yards

INTERCEPTIONS

MOST INTERCEPTIONS

- Samari Rolle, Tennessee (12/26/99)
- 2 Marcus Robertson, Houston (9/8/96)
- 2 Anthony Parker, St. Louis (10/20/96)
- 2 Keith Lyle, St. Louis (10/20/96)
- 2 Dewayne Washington, Pittsburgh (11/22/98)
- Samari Rolle, Tennessee (11/26/00)
- Anthony Henry, Cleveland (12/16/01)

- Kenny Wright, Houston (9/28/03)
- Sam Madison, Miami (10/12/03)
- Tyrone Poole, New England (12/14/03)

MOST INTERCEPTION RETURN YARDS

- 130 Dewayne Washington, Pitt. (11/22/98)
- 106 Anthony Parker, St. Louis (10/20/96)
- 97 Anthony Henry, Cleveland (12/16/01)

LONGEST INTERCEPTION RETURN

- 97t Anthony Henry, Cleveland (12/16/01)
- 92t Anthony Parker, St. Louis (10/20/96) 78t
- Dewayne Washington, Pitt. (11/22/98)

INTERCEPTIONS RETURNED FOR A TD

Dewayne Washington, Pitt. (11/22/98)

SACKS

MOST SACKS

- 3.0 Hugh Douglas, N.Y. Jets (9/17/95)
- 3.0 Bennie Thompson, Baltimore (11/10/96)
- 30 Chad Brown, Pittsburgh (11/17/96)
- 3.0 Michael McCrary, Seattle (12/15/96)
- 3.0 Trevor Pryce, Denver (12/13/99)
- 3.0 Jevon Kearse, Tennessee (11/4/01)
- 3.0 Justin Smith, Cincinnati (12/9/01)
- 3.0 Jamir Miller, Cleveland (12/16/01) 3.0
- Mike Rucker, Carolina (9/7/03) 3.0 Adewale Ogunleve, Miami (10/12/03)
- 3.0 Montae Reagor, Indianapolis (9/18/05)

TACKLES

MOST TACKLES

- 15 Keith Brooking, Atlanta (12/28/03)
- 14 Roman Phifer, St. Louis (10/20/96) 14
- Anthony Parker, St. Louis (10/20/96) Ray Lewis, Baltimore (1/2/03)
- 14 14 Lance Briggs, Chicago (12/12/04)

FUMBLES

MOST FORCED FUMBLES

- 2 Tony Parrish, Chicago (9/6/98)
- John Randle, Minnesota (12/20/98)
- 2 Jamie Sharper, Baltimore (9/10/00)
- 2 Al Wilson, Denver (10/2/05)
- 2 Shantee Orr, Houston (12/24/05)

MOST FUMBLE RECOVERIES

- Bobby Houston, N.Y. Jets (9/17/95)
- 2 Samari Rolle, Tennessee (9/23/01)
- 2 Kimo von Oelhoffen, Pittsburgh (11/18/01)

SCORING

POINTS

- Jeff Reed, Pittsburgh, (12/1/02), 6 FGs, 1 XP
- 18 Curtis Conway, Chicago (10/15/95), 3 TDs
- 18 Joey Galloway, Seattle (11/12/95), 3 TDs
- 18 Carl Pickens, Cincinnati (12/1/96), 3 TDs
- 18 Irving Fryar, Philadelphia (10/12/97), 3 TDs
- 18 Terrell Davis, Denver (10/25/98), 3 TDs
- 18 Albert Connell, Washington (10/22/00),
- 18 Travis Henry, Buffalo (9/14/03), 3 TDs

- LONGEST FIELD GOALS *63
 - Jason Elam, Denver (10/25/98) 53 Al Del Greco, Houston (10/1/95)
 - 53
 - Gary Anderson, Minnesota (12/20/98)
 - Tied NFL record

3 Joey Galloway, Sea. (11/12/95), 1 rush., 2 rec.

Curtis Conway, Chic. (10/15/95), 3 rec.

- 3 Carl Pickens, Cin. (12/1/96), 3 rec. Irving Fryar, Phil. (10/12/97), 3 rec. 3
- 3 Terrell Davis, Den. (10/25/98), 3 rush.
- 3 Albert Connell, Wash. (10/22/00), 3 rec.
- 3 Travis Henry, Buffalo (9/14/03), 3 rush.

FIELD GOALS

TOUCHDOWNS

- Jeff Reed, Pittsburgh, (12/1/02)
 - Adam Vinatieri, N.E. (9/22/96) (OT)
- Matt Stover, Baltimore (10/8/00)

EXTRA POINTS

- Todd Peterson, Seattle (11/12/95)
- By 7 players

BLOCKED KICKS

MOST BLOCKED KICKS (FGs, PATs)

- John Copeland, Cincinnati (11/26/95)
- Tony Siragusa, Indianapolis (12/10/95)
- Ray Buchanan, Atlanta (11/7/99)
- Greg Ellis, Dallas (10/29/00)
- James Williams, Chicago (1/6/02)
- Rod Smart, Carolina (9/7/03)
- Mike Minter, Carolina (9/7/03)
- Fakhir Brown, New Orleans (12/21/03)
- Juran Bolden, Atlanta (12/28/03)

THE LAST TIME IT HAPPENED

OVERTIME GAME WON

By Jaguars Jaguars 23, at Pittsburgh 17, 10/16/05 (Rashean Mathis 41-yard interception return for a touchdown)

By Opponents- at Pittsburgh 23, Jaguars 17, 10/26/97 (on 17-yard touchdown pass from Kordell Stewart to Jerome Bettis)

KICKOFF RETURNED FOR A TOUCHDOWN By Jaguars- Derrick Wimbush (91 yards) at Arizona, 11/27/05

By Opponents— Jason Sehorn of New York Giants (38 yards), 12/23/00

PUNT RETURNED FOR A TOUCHDOWN By Jaguars- Bobby Shaw (69 yards) vs. Philadelphia, 10/6/02

By Opponents- Antwaan Randle El of Pittsburgh (72 yards), 10/16/05

INTERCEPTED PASS RETURNED FOR A TOUCHDOWN

By Jaguars- Mike Peterson (26 yards) vs. Baltimore, 11/13/05

By Opponents- DeMarcus Faggins of Houston (43 yards), 10/31/04

FUMBLE RETURNED FOR A TOUCHDOWN By Jaguars- Akin Ayodele (15 yards) at Baltimore, 11/2/03

By Opponents- Antwan Odom of Tennessee (27 yards), 11/20/05

BLOCKED FIELD GOAL RETURNED FOR A TOUCHDOWN

By Jaguars- Chris Hudson (58 yards) vs. Pittsburgh, 9/22/97

By Opponents-None

BLOCKED PUNT RETURNED FOR A TOUCH -

By Jaguars- Alvis Whitted (24 yards) at Baltimore, 11/1/98

By Opponents- Brandon Chillar (29 yards) at St. Louis, 10/30/05

BLOCKED FIELD GOAL

By Jaguars- Rashean Mathis vs. Denver (Jason Elam), 10/2/05

By Opponents-Juran Bolden of Atlanta (Seth Marler), 12/28/03

BLOCKED PUNT

By Jaguars Derrick Wimbush vs. Cincinnati (Kyle Larson), 10/9/05

By Opponents— Brandon Chillar of St. Louis (Chris Hanson), 10/30/05

BLOCKED EXTRA POINT

By Jaguars- Tony Brackens vs. Cincinnati (Doug Pelfrey), 10/5/97

By Opponents- None

SAFETY SCORED

By Jaguars- Daryl Smith vs. Chicago, 12/12/04

By Opponents— Team, Carolina (Ball kicked out of endzone), 9/7/03

SHUTOUT

By Jaguars Jaguars 27, Houston 0, 12/7/03 By Opponents-vs. Houston 21, Jaguars 0, 12/26/04

100 YARDS RUSHING

By Jaguars- LaBrandon Toefield vs. Tennessee (102 yards), 1/1/06

By Opponents-Steven Jackson of St. Louis (179 yards), 10/30/05

200 YARDS RUSHING

By Jaguars- Fred Taylor at Pittsburgh (234 yards), 11/19/00

By Opponents- None

300 YARDS PASSING

By Jaguars- Byron Leftwich at Indianapolis (300 yards), 10/24/04

By Opponents-Peyton Manning of Indianapolis (324 yards), 12/11/05

100 YARDS RECEIVING

By Jaguars Jimmy Smith vs. Indianapolis (102 yards), 12/11/05



By Opponents— Andre Johnson of Houston (119 yards), 12/24/05 200 YARDS RECEIVING

By Jaguars- Jimmy Smith at Baltimore (291 yards), 9/10/00

By Opponents— Albert Connell of Washington (211 yards), 10/22/00

100 YARDS RUSHING IN A HALF
By Jaguars Fred Taylor vs. St. Louis (138 yards in first half), 10/30/05
By Opponents—Steven Jackson of St. Louis (138 yards in second half), 10/30/05

100 YARDS RECEIVING IN A HALF By Jaguars Jimmy Smith vs. San Diego (116 yards in first half), 10/5/03 By Opponents— Marvin Harrison of Indianapolis (110 yards in first half), 12/11/05

TWO 100-YARD RECEIVERSIN SAME GAME By Jaguars- Keenan McCardell (119 yards) and Jimmy Smith (118 yards) at Baltimore, 10/28/01

By Opponents—Bill Schroeder (106 yards) and Antonio Freeman (104 yards) of Green Bay, 12/3/01

FOUR TOUCHDOWN PASSES
By Jaguars Mark Brunell at Cincinnati,
11/29/98
By Opponents— Peyton Manning of
Indianapolis, 9/25/00

THREE TOUCHDOWN PASSES
By Jaguars Byron Leftwich at Tennessee,
11/20/05
By Opponents— Peyton Manning of

THREE TOUCHDOWN RECEPTIONS
By Jaguars Jimmy Smith at Baltimore,
9/10/00

By Opponents— Albert Connell of Washington, 10/22/00

Indianapolis, 10/24/04

TWO TOUCHDOWN RECEPTIONS
By Jaguars Jimmy Smith vs. Seattle,
9/11/05

By Opponents— Marvin Harrison of Indianapolis, 12/11/05

THREE TOUCHDOWNS RUSHING By Jaguars LaBrandon Toefield at Houston, 12/24/05 By Opponents— Travis Henry of Buffalo, 9/14/03

FIVE FIELD GOALS
By Jaguars Mike Hollis at Baltimore,
9/10/00
By Opponents Jeff Reed of Pittsburgh,
12/1/02 (six field goals)

THREE SACKS
By Jaguars Paul Spicer at N.Y. Jets,
9/25/05
By Opponents— Montae Reagor of
Indianapolis, 9/18/05

TWO SACKS
By Jaguars John Henderson at Houston, 12/24/05
By Opponents— Shantae Orr of Houston, 12/24/05

MISSED POINT AFTER TOUCHDOWN ATTEMPT By Jaguars Josh Scobee vs. Tennessee, 1/1/06 By Opponents— Rob Bironas of Tennessee, 1/1/06

TWO-POINT CONVERSION
By Jaguars David Garrard run vs.
Indianapolis, 12/11/05
By Opponents— Donald Driver of Green Bay
(pass from Brett Favre), 12/19/04

MISSED TWO-POINT CONVERSION
By Jaguars Mark Brunell vs. Carolina, run
failed, 9/7/03
By Opponents— Derrick Mason of
Tennessee, pass from Steve McNair failed,
10/3/04



INDIVIDUAL RECORDS / POSTSEASON

SERVICE

MOST GAMES PLAYED

- Jimmy Smith
- Bryan Barker, Reggie Barlow, Aaron Beasley, Mark Brunell, Ben Coleman, Kevin Hardy, Mike Hollis, Keenan McCardell, Leon Searcy

MOST CONSECUTIVE GAMES PLAYED

- Jimmy Smith
- Bryan Barker, Reggie Barlow, 8 Aaron Beasley, Mark Brunell, Ben Coleman, Kevin Hardy, Mike Hollis, Keenan McCardell, Leon Searcy

MOST STARTS

- Jimmy Smith
- Mark Brunell, Ben Coleman, Keenan 8 McCardell, Leon Searcy

MOST CONSECUTIVE STARTS

- Jimmy Smith
- 8 Mark Brunell, Ben Coleman, Keenan McCardell, Leon Searcy

SCORING

MOST POINTS

Career

- 70 Mike Hollis (1996-99), 16 FG, 22 PAT
- Jimmy Smith (1996-99, 2005), 7 TD 42
- 18 Natrone Means (1996-97), 3 TD
- 18 Fred Taylor (1998-99, 2005), 3 TD
- Keenan McCardell (1996-99), 2 TD 12
- 12 James Stewart (1996-99), 2 TD

Game

- 14 Mike Hollis (1/15/00 vs. Mia.) 2 FG. 8 PAT
 - 13 Mike Hollis (1/3/99 vs. N.E.), 4 FG,1 PAT
 - 12 Mike Hollis (12/28/96 at Buff.), 3 FG, 3 PAT
 - 12 Mike Hollis (1/4/97 at Den.), 3 FG, 3 PAT
- 12 Jimmy Smith (1/10/99 at NYJ), 2 TD
- 12 Jimmy Smith (1/15/00 vs. Miami.), 2 TD
- 12 Fred Taylor (1/15/00 vs. Miami), 2 TD

MOST CONSECUTIVE GAMES SCORING

- Mike Hollis (12/28/96 through 1/10/99)
- 3 Jimmy Smith (1/3/99 through 1/15/00) 2 Natrone Means (12/28/96 through 1/4/97)
- Jimmy Smith (12/28/96 through 1/4/97)
- James Stewart (1/15/00 through 1/23/00)

MOST CONSECUTIVE GAMES SCORING A TOUCHDOWN

- Jimmy Smith (1/3/99 through 1/15/00)
- 2 Natrone Means (12/28/96 through 1/4/97)
- Jimmy Smith (12/28/96 through 1/4/97)
- James Stewart (1/15/00 through 1/23/00)

MOST TOUCHDOWNS

Career

- Jimmy Smith (1996-99, 2005)
- Natrone Means (1996-97)
- Fred Taylor (1998-99, 2005)
- 2 Keenan McCardell (1996-99)
 - James Stewart (1996-99)
- Travis Davis (1996-97)
- Clyde Simmons (1996-97)

Tony Brackens (1996-99)

Game

- Jimmy Smith (1/10/99 at NYJ)
- 2 Jimmy Smith (1/15/00 vs. Miami)
- Fred Taylor (1/15/00 vs. Miami)

MOST FIELD GOALS

Career

Mike Hollis (1996-99), 18 attempts 16

Game

- Mike Hollis (1/3/99 vs. N.E.), 4 attempts
- 3 Mike Hollis (12/28/96 at Buff.), 4 attempts
- 3 Mike Hollis (1/4/97 at Den.), 3 attempts
- 2 Mike Hollis (1/12/97 at N.E.), 2 attempts
- Mike Hollis (1/15/00 vs. Mia.), 3 attempts

MOST CONSECUTIVE GAMES SCORING A FIELD GOAL

Mike Hollis (12/28/96 through 1/15/00)

MOST CONSECUTIVE FIELD GOALS

Mike Hollis (12/28/96 through 1/15/00)

HIGHEST FIELD GOAL PERCENTAGE Career

88.9 Mike Hollis (1996-99), 16 of 18

LONGEST FIELD GOALS

- 46 Mike Hollis (1/4/97 at Denver)
- 45 Mike Hollis (12/28/96 at Buffalo) 45 Mike Hollis (1/15/00 vs. Miami)
- 42 Mike Hollis (1/4/97 at Denver)

MOST EXTRA POINTS

Career

22 Mike Hollis (1996-99), 22 attempts

Game

- Mike Hollis (1/15/00 vs. Miami), 8 att. 8
- 3 Mike Hollis (12/28/96 at Buff.), 3 att.
- Mike Hollis (1/4/97 at Den.), 3 att. 3
- 3 Mike Hollis (1/10/99 at NYJ), 3 att.

MOST CONSECUTIVE EXTRA POINTS Mike Hollis (12/28/96 through 1/23/00)

Career

HIGHEST EXTRA-POINT PERCENTAGE Mike Hollis (1996-99), 22 of 22 100.0

PASSING

MOST YARDS PASSING

Career

- 1.525 Mark Brunell (1996-99), 124 of 244
 - 179 Byron Leftwich (2005), 18 of 31
 - 172 Jay Fiedler (1999), 7 of 11

Game

- 245 Mark Brunell (1/4/97 at Den.), 18 of 29 239 Mark Brunell (12/28/96 at Buff.), 18 of 33
- 226 Mark Brunell (1/23/00 vs. Tenn.), 19 of 38
- 203 Mark Brunell (12/27/97 at Den.) 18 of 32
- 190 Mark Brunell (1/12/97 at N.E.), 20 of 38
- 179 Byron Leftwich (1/7/06 at N.E.), 18 of 31





MOST PASS ATTEMPTS

Career

- Mark Brunell (1996-99), 124 comp. 244 31 Byron Leftwich (2005), 18 comp.
 - 11 Jay Fiedler (1999), 7 comp.

Game

- Mark Brunell (1/12/97 at N.E.), 20 comp. 38
- 38 Mark Brunell (1/23/00 vs. Tenn.), 19 comp. 34 Mark Brunell (1/3/99 vs. N.E.), 14 comp.
- 33 Mark Brunell (12/28/96 at Buff.), 18 comp.
- 32 Mark Brunell (12/27/97 at Den.), 18 comp.
- 31 Mark Brunell (1/10/99 at NYJ), 12 comp. 31 Byron Leftwich (1/7/06 at N.E.), 18 comp.
- 29 Mark Brunell (1/4/97 at Den.), 18 comp.

MOST PASS COMPLETIONS

Career

124 Mark Brunell (1996-98), 244 att.

Game

- Mark Brunell (1/12/97 at N.E.), 38 att. 20
- Mark Brunell (1/23/00 vs. Tenn.), 38 att. 19
- Mark Brunell (12/28/96 at Buff.), 33 att. 18
- Mark Brunell (1/4/97 at Den.), 29 att. 18 18 Mark Brunell (12/27/97 at Den.), 32 att.
- 18 Byron Leftwich (1/7/06 at N.E.), 31 att.

MOST CONSECUTIVE PASS COMPLETIONS

- Byron Leftwich (1/7/06 at N.E.) 5
- Mark Brunell (12/28/96 at Buffalo)
- Mark Brunell (1/12/97 at New England)
- 5 Mark Brunell (12/27/97 at Denver)
- Mark Brunell (1/3/99 vs. New England)

MOST TOUCHDOWN PASSES Career

10 Mark Brunell (1996-99)

Game

- 3 Mark Brunell (1/10/99 at N.Y. Jets)
- 2 Mark Brunell (1/4/97 at Denver)
- 2 Mark Brunell (1/15/00 vs. Miami)
- 2 Jay Fiedler (1/1500 vs. Miami)

MOST CONSECUTIVE GAMES WITH A TOUCHDOWN PASS

- Mark Brunell (1/3/99 through 1/23/00)
- 2 Mark Brunell (12/28/96 through 1/4/97)

MOST PASSES HAD INTERCEPTED

Career

10 Mark Brunell (1996-99), 244 att.

Game

- Mark Brunell (1/10/99 at N.Y. Jets)
 - 2 Mark Brunell (12/28/96 at Buffalo)
 - 2 Mark Brunell (1/12/97 at New England)
- 2 Mark Brunell (1/23/00 vs. Tennessee)

MOST CONSECUTIVE PASSES WITHOUT AN INTERCEPTION

Mark Brunell (12/28/96 through 1/12/97) 66

LOWEST INTERCEPTION RATE

Career (minimum 100 attempts) 4.10

Mark Brunell (1996-99), 10 of 244 att.

HIGHEST COMPLETION PERCENTAGE

Career

- Byron Leftwich (2005), 18 of 31 att. 58.7
- 50.8 Mark Brunell (1996-98), 124 of 244 att. Game (minimum 15 completions)
 - Mark Brunell (1/4/97 at Denver),

18 of 29 attempts

- 58.1 Byron Leftwich (1/7/06 at N.E.) 18 of 31 attempts
- 56.3 Mark Brunell (12/27/97 at Denver), 18 of 32 attempts
- 54.6 Mark Brunell (12/28/96 at Buffalo). 18 of 33 attempts

HIGHEST PASSER RATING

Career

- 68.8 David Garrard (2005)
- 67.1 Mark Brunell (1996-99)
- 61.1 Byron Leftwich (2005)

HIGHEST AVERAGE GAIN Career

6.25

- Mark Brunell (1996-99),
 - 244 attempts, 1,525 yards
- 5.77 Byron Leftwich (2005), 31 attempts, 179 yards

Game (minimum 20 attempts)

- 8.45 Mark Brunell (1/4/97 at Denver), 29 attempts, 245 yards
 - 7.24 Mark Brunell (12/28/96 at Buffalo), 33 attempts, 239 yards

LONGEST PASS COMPLETIONS

- 70t Jav Fiedler to Jimmy Smith (1/15/00 vs. Miami)
- 52t Mark Brunell to Jimmy Smith
- (1/10/99 at N.Y. Jets) 47 Mark Brunell to Pete Mitchell
- (12/28/96 at Buffalo) Mark Brunell to Jimmy Smith
- (1/4/97 at Denver) 41 David Garrard to Matt Jones
- (1/7/06 at New England)
- 39t Mark Brunell to Fred Taylor (1/15/00 vs. Miami)
 - 38t Jay Fiedler to Alvis Whitted (1/15/00 vs. Miami)

LONGEST TOUCHDOWN PASS COMPLETIONS

- 70 Jay Fiedler to Jimmy Smith (1/15/00 vs. Miami)
- 52 Mark Brunell to Jimmy Smith
- (1/10/99 at N.Y. Jets) 30 Mark Brunell to Fred Taylor
- (1/15/00 vs. Miami) 38 Jay Fiedler to Alvis Whitted
- (1/15/00 vs. Miami)
- 37 Mark Brunell to Jimmy Smith (1/3/99 vs. New England)
- 31 Mark Brunell to Keenan McCardell (1/4/97 at Denver)

RUSHING

MOST RUSHING YARDS

Career

- 517 Fred Taylor (1998-99, 2005), 98 attempts 398 Natrone Means (1996-97), 81 attempts
 - 166 James Stewart (1996-99), 30 attempts
 - 103 Mark Brunell (1996-99), 27 attempts

Game

- 175 Natrone Means (12/28/96 at Buff.), 31 att.
- 162 Fred Taylor (1/3/99 vs. N.E.), 33 att.
- 140 Natrone Means (1/4/97 at Den.), 21 att.
- 135 Fred Taylor (1/15/00 vs. Miami), 18 att.

110 Fred Taylor (1/23/00 vs. Tenn.), 19 att.



Career 98 Fred Taylor (1998-99, 2005), 517 yards 81 Natrone Means (1996-97), 398 yards 30 James Stewart (1996-99), 166 yards 27 Mark Brunell (1996-99), 103 yards

Game
33 Fred Taylor (1/3/99 vs. N.E.),
162 yards

31 Natrone Means (12/28/96 at Buffalo), 175 yards

21 Natrone Means (1/4/97 at Denver), 140 yards

MOST RUSHING TOUCHDOWNS

Career

- 3 Natrone Means (1996-97)
- 2 Fred Taylor (1998-99, 2005)
- 2 James Stewart (1996-99)

Game

- 1 Natrone Means (12/28/96 at Buffalo)
- 1 Natrone Means (1/4/97 at Denver)
- Natrone Means (12/27/97 at Denver)
- Fred Taylor (1/3/99 vs. N.E.)
 Fred Taylor (1/15/00 vs. Miar
- Fred Taylor (1/15/00 vs. Miami)
 James Stewart (1/15/00 vs. Miami)
- 1 James Stewart (1/23/00 vs. Tenn.)

MOST CONSECUTIVE GAMES WITH A

RUSHING TOUCHDOWN

- 2 Natrone Means (12/28/96 through 1/4/97)
- 2 James Stewart (1/15/00 through 1/23/00)

HIGHEST RUSHING AVERAGE Career

Care

- 5.5 James Stewart (1996-99), 30 attempts, 166 yards
- 5.3 Fred Taylor (1998-99, 2005),
- 98 attempts, 517 yards 4.9 Natrone Means (1996-97),
- 81 attempts, 398 yards 3.8 Mark Brunell (1996-99),

27 attempts, 103 yards

Game (minimum 10 attempts)

- 7.5 Fred Taylor (1/15/00 vs. Miami), 18 for 135 yards
- 6.7 Natrone Means (1/4/97 at Denver), 21 for 140 yards
- 5.8 Fred Taylor (1/23/99 vs. Tennessee), 19 for 110 yards
- 5.6 Natrone Means (12/28/96 at Buffalo),31 for 175 yards
- 5.6 James Stewart (1/15/00 vs. Miami), 11 for 62 yards

MOST 100-YARD RUSHING GAMES Career

- 3 Fred Taylor (1998-99, 2005)
- 2 Natrone Means (1996-97)

LONGEST RUNS FROM SCRIMMAGE

- 90t Fred Taylor (1/15/00 vs. Miami)
- 62 Natrone Means (12/28/96 at Buffalo)
- 46 Fred Taylor (1/3/99 vs. New England)
- 33t James Stewart (1/23/00 vs. Tennessee)
- 31 Fred Taylor (1/23/00 vs. Tennessee)

Natrone Means (12/28/96 at Buffalo)

LONGEST TOUCHDOWN RUNS FROM SCRIMMAGE

30t

90 Fred Taylor (1/15/00 vs. Miami)

- 33 James Stewart (1/23/00 vs. Tennessee)
- Natrone Means (12/28/96 at Buffalo)

RECEIVING

MOST RECEPTIONS

Career

- 41 Keenan McCardell (1996-99), 475 yards, 2 TD
- 40 Jimmy Smith (1996-99, 2005), 647 yards, 7 TD
- 16 Pete Mitchell (1996-98), 178 yards

Game

- 7 Pete Mitchell (1/12/97 at N.E), 63 yards
- 6 Keenan McCardell (1/12/97 at N.E.), 62 yards
- 6 Keenan McCardell (12/27/97 at Den.), 55 yards
- 6 Jimmy Smith (12/27/97 at Den.), 55 yards
- 6 Keenan McCardell (1/3/99 vs. N.E.), 72 yards
- 6 Keenan McCardell (1/23/00 vs. Tenn.) 67 yards
- 6 Matt Jones (1/7/06 at N.E.), 94 yards

MOST RECEIVING YARDS

Career

- 647 Jimmy Smith (1996-99, 2005),
 - 40 rec., 7 TD
- 475 Keenan McCardell (1996-99), 31 rec., 2 TD178 Pete Mitchell (1996-98), 16 receptions
- ame
 - 136 Jimmy Smith (1/15/00 vs. Miami), 5 rec.
 - 104 Jimmy Smith (1/10/99 at NYJ), 5 rec.
 - 94 Matt Jones (1/7/06 at N.E.), 6 rec.
 - 92 Jimmy Smith (1/23/00 vs. Tenn.), 5 rec.
 - 76 Keenan McCardell (12/28/96 at Buff.), 4 rec.

MOST RECEIVING TOUCHDOWNS

Career

- 7 Jimmy Smith (1996-99, 2005)
- 2 Keenan McCardell (1996-99)

Game

- 2 Jimmy Smith (1/10/99 at N.Y. Jets)
- 2 Jimmy Smith (1/15/00 vs. Miami)

MOST CONSECUTIVE GAMES WITH A RECEPTION

- 9 Jimmy Smith (12/28/96-1/7/06)
- 8 Keenan McCardell (12/28/96-1/23/00)
- 6 Pete Mitchell (12/28/96-1/10/99)

MOST CONSECUTIVE GAMES WITH A RECEIVING TOUCHDOWN

- 2 Jimmy Smith (12/28/96 through 1/4/97)
- 2 Jimmy Smith (1/3/99 through 1/10/99)

HIGHEST RECEIVING AVERAGE

Career

- 16.2 Jimmy Smith (1996-99, 2005),
- 40 receptions, 647 yards 11.6 Keenan McCardell (1996-99).
- 41 receptions, 475 yards
- 11.1 Pete Mitchell (1996-98),
 - 16 receptions,178 yards
- Game (minimum 4 receptions)
 27.2 Jimmy Smith (1/15/00 vs. Miami),
 - 5 receptions, 136 yards 20.8 Jimmy Smith (1/10/99 at N.Y. Jets),
 - 5 receptions, 104 yards
 19.0 Keenan McCardell (12/28/96 at Buffalo),
 4 receptions, 76 yards



LONGEST RECEPTIONS

Jimmy Smith from Jay Fiedler 70t (1/15/00 vs. Miami)

Jimmy Smith from Mark Brunell 52t (1/10/99 at N.Y. Jets)

47 Pete Mitchell from Mark Brunell (12/28/96 at Buffalo)

44 Jimmy Smith from Mark Brunell (1/4/97 at Denver)

41 Matt Jones from David Garrard (1/7/06 at New England)

39t Fred Taylor from Mark Brunell (1/15/00 vs. Miami)

LONGEST TOUCHDOWN RECEPTIONS

Jimmy Smith from Jay Fiedler 70 (1/15/00 vs. Miami)

52 Jimmy Smith from Mark Brunell (1/10/99 at N.Y. Jets)

39 Fred Taylor from Mark Brunell (1/15/00 vs. Miami)

Alvis Whitted from Jay Fiedler 38 (1/15/00 vs. Miami)

37 Jimmy Smith from Mark Brunell (1/3/99 vs. New England)

PUNTING

MOST PUNTS

Career

34 Bryan Barker (1996-99), 40.6 average 5 Chris Hanson (2005), 41.8 average

Game

Bryan Barker (1/3/99 vs. N.E.), 269 yards

5 Bryan Barker (12/28/96 at Buff.), 253 yards

Bryan Barker (1/12/97 at N.E.), 182 yards 5 5 Bryan Barker (1/15/00 vs. Mia.), 195 yards

5 Chris Hanson (1/7/06 at N.E.), 209 yards

HIGHEST GROSS PUNTING AVERAGE

Career

41.8 Chris Hanson (2005), 5 punts 40.6 Bryan Barker (1996-99), 34 punts

Game (minimum 4 punts)

50.6 Bryan Barker (12/28/96 at Buff.), 5 punts

44.8 Bryan Barker (1/3/99 vs. N.E.), 6 punts

HIGHEST NET PUNTING AVERAGE Career

Chris Hanson (2005), 5 punts 35.6 35.0 Bryan Barker (1996-99), 34 punts

Game (minimum 4 punts)

44.2 Bryan Barker (12/28/96 at Buff.), 5 punts

40.3 Bryan Barker (1/3/99 vs. N.E.), 6 punts

LONGEST PUNTS

60 Bryan Barker (1/3/99 vs. N.E.), net 40

59 Bryan Barker (12/28/96 at Buff.), net 58

Bryan Barker (1/3/99 vs. N.E.), net 35 55

MOST KICKS INSIDE THE 20

Career

7 Bryan Barker (1996-99)

1 Chris Hanson (2005)

Game

Bryan Barker (12/28/96 at Buffalo)

MOST CONSECUTIVE PUNTS WITHOUT A BLOCK 34

PUNT RETURNS

MOST PUNT RETURNS

Career

17 Reggie Barlow (1996-99), 128 yards

7 Chris Hudson (1996-98), 29 yards

Game

7 Reggie Barlow (1/3/99 vs. N.E.), 72 yards 5 Reggie Barlow (1/15/00 vs. Mia.), 44 yards

4 Chris Hudson (1/12/97 at N.E.), 15 yards

3 Reggie Barlow (1/23/00 vs. Tenn.), 2 yards

3 Alvin Pearman (1/7/06 at N.E.) 12 yards

MOST PUNT RETURN YARDS

Career

Reggie Barlow (1996-99), 17 returns 128

29 Chris Hudson (1996-98), 7 returns

Game

72 Reggie Barlow (1/3/99 vs. N.E.), 7 returns

44 Reggie Barlow (1/15/00 vs. Mia.), 5 returns

LONGEST PUNT RETURNS

24 Reggie Barlow (1/15/00 vs. Miami)

14 Reggie Barlow (1/3/99 vs. N.E.)

11 Chris Hudson (12/28/96 at Buffalo)

HIGHEST PUNT RETURN AVERAGE

Career

Reggie Barlow (1996-99), 17 for 128 yards 7.5

Chris Hudson (1996-98), 7 for 29 yards 4.1 Game (minimum 3 returns)

Reggie Barlow (1/3/99 vs. N.E.), 10.3 7 for 72 yards

Reggie Barlow (1/15/00 vs. Miami), 8.8 5 for 44 yards

MOST FAIR CATCHES Career

Chris Hudson (1996-98)

Game

2 Chris Hudson (12/28/96 at Buffalo)

2 Chris Hudson (1/4/97 at Denver)

2 Reggie Barlow (1/23/00 vs. Tenn.)

KICKOFF RETURNS

MOST KICKOFF RETURNS

Career

Reggie Barlow (1996-99), 360 yards 12

12 Bucky Brooks (1996), 218 yards

Game

4 Bucky Brooks (1/4/97 at Den.), 75 yards

4 Bucky Brooks (12/28/96 at Buff.), 74 yards

4 Bucky Brooks (1/12/97 at N.E.), 69 yards

4 Derrick Wimbush (1/7/06 at N.E.), 97 yards

MOST KICKOFF RETURN YARDS

Career

360 Reggie Barlow (1996-99), 12 ret.

218 Bucky Brooks (1996), 12 ret.

Game

Reggie Barlow (12/27/97 at Denver), 118 3 returns

Reggie Barlow (1/10/99 at N.Y. Jets), 118 3 returns

97 Derrick Wimbush (1/7/06 at N.E.) 4 returns

Bucky Brooks (1/4/97 at Denver), 75 4 returns





LONGEST KICKOFF RETURNS

- 88 Reggie Barlow (1/10/99 at N.Y. Jets)
- 58 Reggie Barlow (12/27/97 at Denver)

HIGHEST KICKOFF RETURN AVERAGE

Career

- 30.0 Reggie Barlow (1996-99), 12 for 360 yards 24.3 Derrick Wimbush (2005), 4 for 97
- yards `
- 18.2 Bucky Brooks (1996), 12 for 218 yards Game (minimum 3 returns)
 - 39.3 Reggie Barlow (12/27/97 at Denver), 3 for 118 yards
 - 39.3 Reggie Barlow (1/10/99 at N.Y. Jets), 3 for 118 yards

INTERCEPTIONS

MOST INTERCEPTIONS

- Career
 - 3 Aaron Beasley (1996-99)
 - Clyde Simmons (1996-97)
 Chris Hudson (1996-98)
 - 1 Donovin Darius (1998-99)
 - 1 Fernando Bryant (1999)

Game

2 Aaron Beasley (1/15/00 vs. Miami)

MOST INTERCEPTION RETURN YARDS

Career

- Aaron Beasley (1996-99), 3 interceptionsClyde Simmons (1996-97), 1 interception
- 17 Chris Hudson (1996-98), 1 interception

Game

- 20 Clyde Simmons (12/28/96 at Buff.), 1 int.
- 17 Chris Hudson (1/3/99 vs. N.E.), 1 int.
- 15 Aaron Beasley (1/12/97 at N.E.), 1 int.

LONGEST INTERCEPTION RETURNS

- 20t Clyde Simmons (12/28/96 at Buff.)
- 17 Chris Hudson (1/3/99 vs. N.E.)

MOST INTERCEPTIONS RETURNED FOR A TD Career

1 Clyde Simmons (1996-97)

Game

1 Clyde Simmons (12/28/96 at Buffalo), 20 yards

SACKS

MOST SACKS

Career

- 4.0 Tony Brackens (1996-99)
- 3.5 Clyde Simmons (1996-97)2.0 Joel Smeenge (1997-99)
- 2.0 Gary Walker (1999)

Game

- 2 Clyde Simmons (12/28/96 at Buff.)
- 2 Gary Walker (1/15/00 vs. Miami)

MOST CONSECUTIVE GAMES WITH A SACK

- 3 Tony Brackens (1/3/99 through 1/23/00)
 - 2 Eddie Robinson (1/4/97 through 1/12/97)
- 2 Joel Smeenge (12/27/97 through 1/3/99)

TACKLES

MOST TACKLES

Career

96 Kevin Hardy (1996-99)

- 42 Eddie Robinson (1996-97)
- 35 Donovin Darius (1996-99)

34 Game

- 34 Bryan Schwartz (1997-98) e 23 Kevin Hardy (1/10/99 at N.Y. Jets)
- 16 Bryan Schwartz (12/27/97 at Denver)
- 15 Donovin Darius (1/10/99 at N.Y. Jets)
- 15 Kevin Hardy (1/23/00 vs. Tennessee)

COMBINED YARDS

(rushing and receiving)

Career 647

- Jimmy Smith (1996-99, 2005), 0 rushing, 647 receiving
- 585 Fred Taylor (1998-99, 2005), 517 rushing, 68 receiving
- 475 Keenan McCardell (1996-98), 0 rushing, 475 receiving
- 443 Natrone Means (1996-97), 398 rushing, 45 receiving

Game

- 186 Natrone Means (1/4/97 at Denver),
 - 140 rushing, 46 receiving
- 174 Fred Taylor (1/15/00 vs. Miami), 135 rushing, 39 receiving
- 171 Natrone Means (12/28/96 at Buffalo), 175 rushing, minus-4 receiving

FUMBLES

MOST FUMBLES

Career

- 6 Mark Brunell (1996-99)
- 2 Chris Hudson (1996-98)
- 2 Kyle Brady (1999, 2005)

Game

- 2 Mark Brunell (1/3/99 vs. N.E.)
- 2 Mark Brunell (1/23/00 vs. Tenn.)
- 2 Kyle Brady (1/23/00 vs. Tenn.)

MOST FORCED FUMBLES

Career

- 3 Joel Smeenge (1997-99)
- 3 Kevin Hardy (1996-99)
- 2 Chris Hudson (1996-98)
- 2 Tony Brackens (1996-99)

Game

1 18 times by 14 players

- MOST OPPONENT FUMBLE RECOVERIES Career
 - 3 Tony Brackens (1996-99)2 Dave Thomas (1997-99)
 - 2 Donovin Darius (1998-99)

Game

Donovin Darius (1/15/00 vs. Miami)

BLOCKED KICKS

MOST BLOCKED PUNTS Career

- areer
 1 Travis Davis (1996-98)
 - 1 Corey Chamblin (1999)

Game

- 1 Travis Davis (12/27/97 at Denver)
- 1 Corey Chamblin (1/15/00 vs. Miami)

BLOCKED PUNT RETURNS





37



TEAM RECORDS / POSTSEASON

SERVICE

POSTSEASON RECORD

HOME POSTSEASON RECORD

2-1

ROAD POSTSEASON RECORD

SCORING

MOST POINTS SCORED

Season

1999 76

66 1996

Game

62 1/15/00 vs. Miami

12/28/96 at Buf .: 1/4/97 at Den.

FEWEST POINTS SCORED

Season

2005 1997

17

Game

1/7/06 at New England

1/12/97 at New England

FEWEST POINTS ALLOWED

Season

28 2005

40 1999 Game

1/15/00 vs. Miami

1/3/99 vs. New England

MOST POINTS ALLOWED

Season

74 1996

44 1998

Game

42 12/27/97 at Denver

34 1/10/99 at New York Jets

MOST POINTS, BOTH TEAMS

1/15/00, Jaguars (62) vs. Miami (7)

12/27/97, Jaguars (17) at Denver (42)

FEWEST POINTS, BOTH TEAMS

(20)

1/12/97, Jaguars (6) at New England 31 1/7/06, Jaguars (3) at New England (28)

MOST TOUCHDOWNS SCORED

Season

10 1999

Game

8 1/15/00 vs. Miami

3 In 3 games

MOST TOUCHDOWNS ALLOWED

Season

6 1996

1996

MOST FIELD GOALS

Season

8 1996

5 1998 Game

> 4 1/3/99 vs. New England

3 12/28/96 at Buffalo

1/4/97 at Denver

MOST FIELD GOALS ALLOWED

Season

1996

3 1998

Game

12/28/96 at Buffalo

1/12/97 at New England 1/10/99 at New York Jets

FIRST DOWNS

MOST FIRST DOWNS

Season

58 1996

41 1999 Game

22 1/4/97 at Denver

1/15/00 vs. Miami

MOST FIRST DOWNS ALLOWED

Season 53 1996

43 1998

Game

29 1/10/99 at New York Jets

28 12/27/97 at Denver

MOST FIRST DOWNS RUSHING

Season 1996 20

15 1999

Game

1/15/00 vs. Miami 10

a 1/4/97 at Denver

MOST FIRST DOWNS RUSHING ALLOWED Season

18

18 1997

Game

12/27/97 at Denver

1/10/99 at New York Jets

MOST FIRST DOWNS PASSING

Season

36 1996 23 1999

Game

14 1/7/06 at New England

13 12/28/96 at Buf.; 1/23/00 vs. Ten.

MOST FIRST DOWNS PASSING ALLOWED

Season

34 1996 28 1998

Game

1/10/99 at New York Jets

12/28/96 at Buffalo 14

6 1997 Game 1/4/97 at Denver 4 In 4 games

MOST FIRST DOWNS PENALTY Season

> 3 1998 3 1999

Game

2 In 4 games

MOST FIRST DOWNS PENALTY ALLOWED

Season

1999 2 1997

Game

4 1/15/00 vs. Miami

2 In 2 games

TOTAL NET YARDS

MOST NET YARDS GAINED

Season 1996 1.141 880 1999

Game

520 1/15/00 vs. Miami 443 1/4/97 at Denver

MOST NET YARDS ALLOWED

Season

893 1996 635 1998

Game

511 12/27/97 at Denver 429 1/10/99 at New York Jets

MOST NET YARDS GAINED BOTH TEAMS

Season

2,033 1996 1,300 1999

Game 794 1/4/97 at Denver 12/27/97 at Denver 748

PASSING

MOST NET YARDS PASSING

Season 653

1996 503 1999

Game

277 1/15/00 vs. Miami 245 1/4/97 at Denver

MOST NET YARDS PASSING ALLOWED Season

619

1996 449 1998

Game

284 1/10/99 at New York Jets 276 12/28/96 at Buffalo

MOST NET YARDS PASSING, BOTH TEAMS Season

1,273 1996

778 1998 Game

1/4/97 at Denver 465 434 1/10/99 at New York Jets

MOST GROSS YARDS PASSING

Season

674 1996 503 1999

Game

277 1/15/00 vs. Miami 247 1/7/06 at New England MOST GROSS YARDS PASSING ALLOWED

Season

650 1996 474 1998

Game

284 1/10/99 at New York Jets

246 12/28/96 at Buffalo

MOST PASSING ATTEMPTS

Season 100 1996

65 1998

Game

39 1/7/06 at New England

38 1/12/97 at N.E.; 1/23/00 vs. Ten.

MOST PASSING ATTEMPTS ALLOWED

Season 107 1996

80 1998

Game

44 1/3/99 vs. New England

41 1/15/00 vs. Miami

MOST PASS COMPLETIONS

Season 56 1996

31 1999

Game

21 1/7/06 at New England

1/12/97 at New England 20

MOST PASS COMPLETIONS ALLOWED Season

1996 67 45 1998

Game 25 1/4/97 at Denver

24 1/10/99 at New York Jets

MOST TOUCHDOWN PASSES Season

5 1999

4 1998

Game

4 1/15/00 vs. Miami

3 1/10/99 at New York Jets

MOST TOUCHDOWN PASSES ALLOWED Season

> 3 1996, 2005

2 1999

Game

3 1/7/06 at New England 2

1/4/97 at Denver

MOST INTERCEPTIONS THROWN

Season

1996 3 1998, 1999

Game

3 1/10/99 at New York Jets

2 In 3 games

MOST INTERCEPTIONS ALLOWED Season

1999

2 1996, 1998 Game







MOST TIMES SACKED

2005 6

1996, 1999

Season

Game

5

1/7/06 at New England 6 MOST RUSHING TOUCHDOWNS 3 12/27/97 at Den.; 1/23/00 vs. Ten. Season 1999 MOST TIMES SACKED, OPPONENT 2 1996 Season Game 6 1996 3 1/15/00 vs. Miami 6 1999 In 5 games Game 5 1/15/00 vs. Miami MOST RUSHING TOUCHDOWNS ALLOWED 4 1/7/06 at New England Season 5 1997 RUSHING 4 1996, 1998 Game MOST YARDS RUSHING 5 12/27/97 at Denver Season 3 1/10/99 at New York Jets 1996 488 401 1999 MOST 100-YARD RUSHERS Game 203 1/4/97 at Denver Season 1996 257 1/15/00 vs. Miami 2 1999 MOST YARDS RUSHING ALLOWED Game In 5 games Season 1997 310 MOST 100-YARD RUSHERS ALLOWED 291 1996 Season Game 310 12/27/97 at Denver 2 1997 1 1998 177 1/23/00 vs. Tennessee Game 12/27/97 at Denver MOST YARDS RUSHING, BOTH TEAMS 1/10/99 at New York Jets 1 Season 779 1996 RECEIVING 599 1999 MOST RECEPTIONS Game 360 12/27/97 Jaguars (50) at Denver Season (310)56 1996 329 1/4/97 Jaguars (203) at Denver (126) 31 1999 Game 21 MOST RUSHING ATTEMPTS 1/7/06 at New England 20 1/12/97 at New England Season 1996 104 1999 69 MOST RECEPTIONS ALLOWED Game Season 46 1/15/00 vs. Miami 1996 67 37 1/3/99 vs. New England 45 1998 Game 25 1/4/97 at Denver MOST RUSHING ATTEMPTS ALLOWED Season 24 1/10/99 at New York Jets 74 1996 58 1998 MOST YARDS RECEIVING Game Season 49 12/27/97 at Denver 674 1996 1/10/99 vs. New York Jets 503 1999 39 Game HIGHEST RUSHING AVERAGE 277 1/15/00 vs. Miami Season 247 1/7/05 at New England 5.81 1999 2005 MOST YARDS RECEIVING ALLOWED 5.18 354 Game Season 6.26 1/23/00 vs. Tennessee 650 1996 5.64 1/4/97 at Denver 474 1998 HIGHEST RUSHING AVERAGE ALLOWED Game 284 1/10/99 at New York Jets Season 6.33 1997 246 12/28/96 at Buffalo 4.21 2005

Game

6.33

6.00

12/27/97 at Denver

1/4/97 at Denver



MOST RECEIVING TOUCHDOWNS MOST PUNTING YARDS ALLOWED Season Season 5 1999 667 1996 4 555 1998 1999 Game Game 378 1/3/99 vs. New England 1/15/00 vs. Miami 356 1/15/00 vs. Miami 3 1/10/99 at New York Jets MOST PUNTS, BOTH TEAMS MOST RECEIVING TOUCHDOWNS ALLOWED Season 29 1996 Season 1996, 2005 22 1999 2 1999 Game 14 1/3/99, Jaguars (6) at New England (8) Game 3 1/5/05 at New England 14 1/15/00, Jaguars (5) vs. Miami (9) 2 1/4/97 at Denver HIGHEST PUNTING AVERAGE HIGHEST RECEIVING AVERAGE Season 1996 Season 42.6 16.23 1999 42.2 1998 12.19 1998 Game (minimum 4 punts) 50.6 12/28/96 at Buffalo (4 punts) Game 23.08 1/15/00 vs. Miami 44.8 1/3/99 vs. New England (6 punts) 1/4/97 at Denver 13.61 HIGHEST PUNTING AVERAGE ALLOWED HIGHEST RECEIVING AVERAGE ALLOWED Season 44.7 1998 Season 43.0 13.94 1997 2005 13.40 2005 Game 47.3 1/3/99 vs. New England (8 punts) Game 13.94 12/28/96 at Buffalo (5 punts) 12/27/97 at Denver 43.2 13.40 1/7/06 at New England PUNT RETURNS MOST 100-YARD RECEIVERS MOST PUNT RETURNS Season Season 1998 1998 q 1 1999 8 1999 Game Game 1 1/10/99 at New York Jets 7 1/3/99 vs. New England 1 1/15/00 at Miami 5 1/15/00 vs. Miami MOST 100-YARD RECEIVERS ALLOWED MOST PUNT RETURNS ALLOWED Season Season 1 1996 1996 10 1 1998 5 1998, 1999 Game Game 12/28/96 at Buffalo 5 12/28/96 at Buffalo 1/10/99 at New York Jets 1 1/3/99 vs. New England 1/7/06 at New England PUNTING MOST PUNTS MOST PUNT RETURN YARDS Season Season 13 69 1998 1996 46 9 1998 1999 Game Game 6 1/3/99 vs. New England 72 1/3/99 vs. New England (7 returns) 5 In 4 games 1/15/00 vs. Miami (4 returns) 44 MOST PUNTS ALLOWED MOST PUNT RETURN YARDS ALLOWED Season Season 16 1996 84 1999 14 1999 73 1996 Game Game 9 1/15/00 vs. Miami 70 1/15/00 vs. Miami (3 returns) 8 1/3/99 vs. New England 32 12/28/96 at Buffalo (5 returns) MOST PUNTING YARDS HIGHEST PUNT RETURN AVERAGE Season Season 1996 554 7.7 1998 380 1998 5.8 1999

1/3/99 vs. New England

12/28/96 at Buffalo

Game 269



Game 10.3

8.8

Season

1/3/99 vs. New England (7 returns)

1/15/00 vs. Miami (5 returns)

HIGHEST PUNT RETURN AVERAGE ALLOWED

1 16.8 1999 In 6 games 14.0 1997 MOST INTERCEPTION YARDS Game 7.8 1/7/05 at New England (4 returns) Season 1/3/99 vs. New England (4 returns) 6.8 35 1996 18 1998 KICKOFF RETURNS Game 20 12/28/96 at Buffalo MOST KICKOFF RETURNS 17 1/3/99 vs. New England Season 13 1996 MOST INTERCEPTION YARDS ALLOWED 10 1998 Season Game 2005 12/27/97 at Denver 73 1996 50 7 1/10/99 at New York Jets Game 73t 1/7/06 at New England MOST KICKOFF RETURNS ALLOWED 40 1/10/99 at New York Jets Season 1996 16 PENALTIES 1999 13 Game MOST PENALTIES q 1/15/00 vs. Miami Season 7 In 2 games 17 1999 1996 13 MOST KICKOFF RETURN YARDS Game 9 12/27/97 at Denver Season 243 1996 9 1/23/00 vs. Tennessee 224 1998 MOST PENALTIES, OPPONENT Game 166 12/27/97 at Denver (7 returns) Season 1996 158 1/10/99 at New York Jets (7 returns) 16 14 1999 MOST KICKOFF RETURN YARDS ALLOWED Game 12/27/97 at Denver 9 Season 380 1999 9 1/15/00 vs. Miami 347 1996 MOST YARDS PENALIZED Game 206 1/15/00 vs. Miami (9 returns) Season 1/23/00 vs. Tennessee (4 returns) 151 1999 1996 83 HIGHEST KICKOFF RETURN AVERAGE Game 100 1/23/00 vs. Tennessee Season 23.7 1997 54 12/27/97 at Denver 22 4 1998 MOST YARDS PENALIZED, OPPONENT Game 23.7 12/27/97 at Denver (7 for 166 Season 1996 yards) 127 22.6 1/10/99 at N.Y. Jets (7 for 158 yards) 108 1999 Game HIGHEST KICKOFF RETURN AVERAGE ALLOWED 94 12/27/97 at Denver 88 1/15/00 vs. Miami Season 29.2 1999 SACKS 29.0 1997 Game MOST SACKS 43.5 1/23/00 vs. Tennessee (9 for 206 yards) Season 24.6 12/28/96 at Buffalo (7 for 172 yards) 1996, 1999 Game 356 INTERCEPTIONS 1/15/00 vs. Miami MOST INTERCEPTIONS 4 1/7/05 at New England Season 4 1996 MOST SACKS, OPPONENT 3 1998, 1999 Season Game 6 2005 3 1/10/99 at New York Jets 5 1996, 1999 In 3 games Game 6 1/7/06 at New England 3 12/27/97 at Den.; 1/23/00 vs. Ten. jaguars.com

MOST INTERCEPTIONS ALLOWED


1996, 1998

1/15/00 vs. Miami

Season

Game 2

3 1999





JAGUARS IN THE COMMUNITY

JAGUARS COMMUNITY RELATIONS VISION STATEMENT

The Jacksonville Jaguars Community Relations Department works by creating and implementing a broad scope of community support. We are committed to being a contributing member of the Jacksonville community by executing a variety of programs and services that positively impact and enhance all facets of our community. Through teamwork and partnerships we will continue to empower the people to be successful.

The Jacksonville Jaguars have been partners with many Jacksonville communities since the team's inception in 1993. One of our platforms as a team has been focused on ways we can positively impact our community.

Community outreach plays an important role in the goals of the organization with players; coaches and front office staff involved in appearances; charitable donations and outreach programs with non-profit and community groups. The team's Community Relations Department manages a broad scope of this support; including player involvement; NFL outreach and recognition programs; corporate partner programs; youth football; and other programs. Over 2;500 organizations are assisted annually through the Department's programs and services.

For more information about the Jacksonville Jaguars community relations programs; visit the "Community" section of www.jaguars.com.



FOOD DRIVE

Since the team's inception in 1995; the Jaguars have organized an annual holiday food drive each fall in conjunction with the Lutheran Social Services Second Harvest Food Bank.

Jaguars staff; players and coaches' wives along with players; cheerleaders and the team mascot volunteer to support this community-wide effort; which culminates with a food collection on game day at Alltel Stadium

NFL TUESDAY Our players



recognize the effect they have on the people who they come in contact with. While Tuesdays are generally the only day off for our players during the regular season; it doesn't stop most NFL players from using

the day to go to work in their communities.

GATORADE JUNIOR TRAINING CAMP

The Jacksonville Jaguars Gatorade Junior Training camp is a free; year round; grass roots program; which is run by the Jaguars for elementary school kids between the ages of 6 and 12.

Gatorade Junior Training Camp is a program which features educational benefits along with recreational benefits in a safe and fun environment while at the same time puts an emphasis on fun for the day instead of winning and testing skills.



The Jaguars in partnership with several corporate partners identify and host small groups of children for a special day during the team's annual training camp held during the summer on the Jaguars Practice Fields at Alltel Stadium.





ΗΔΒΙ.ΙΔΥ

Wayne and Delores Weaver, Jaguars staff; players and cheerleaders volunteer each spring during the homebuilding blitz to offer a hand to those less fortunate who are willing to work and make the commitment of home ownership a reality.

HabiJax is the largest affiliate homebuilder within the Habitat for Humanity organization and continues to make progress through the tireless efforts of countless volunteers and the Delores Barr Weaver Golf Tournament; which has sponsored 62 houses rep-

jaguars.com



resenting a cash contribution in excess of \$2.1 million since its inception in 1996.

Friends of HabiJax; founded by Delores in 2001; the Weaver Family Foundation and the Jaguars together have sponsored 147 houses which represents a contribution of almost \$5.5 million. Delores says "HabiJax builds houses and families build homes." Each year; members of the Jaguars front office; The ROAR cheerleaders and players get together for a day of building.



HOMETOWN HUDDLE

Each fall; the Jaguars partner with the United Way of Northeast Florida for a hands-on community service project called Hometown Huddle. The seventh annual Hometown Huddle took place last fall where four Jaguars players delivered the message You can Succeed; Achieve and Accomplish! Terry Cousin; Nick Sorensen; Jamie Winborn and Joe Zelenka; along with ROAR Cheerleaders took this encouraging message to two schools in Duval County as part of this special NFL-wide day of service that provides NFL players from each team the opportunity to take part in a variety of community-service activities.

JAGUARS READERS

This is a special reading program at local elementary schools supported by Jaguars front office staff since 1997. Staff volunteers commit to spend an hour each week at the school where students read some of their favorite books.

HOSPITAL VISITS

Players on any given Tuesday led by long snapper Joe Zelenka make several visits to Wolfson Children's Hospital to meet with kids; sign autographs or to push the Wolfie Cart; a special cart that nurses take around to all the children's rooms containing items such as candy; soft drinks; books; balloons; and stuffed animals. You name it; this cart has it.



JAGUARS COACH OF THE WEEK

Since 1996; the Jaguars have recognized the hard work; dedication and selflessness of area high school coaches in

Northeast Florida and in 2003 the Jaguars partnered with the Jacksonville Quarterback Club. Ten weekly winners are chosen during the high school season and each winner is awarded a plaque and \$1,000 for his school. During the final regular season home game; the Coach of the Year is announced at the 50-yard line in a pre-game ceremony. The coach of the year winner receives \$2:000.



JAGUARS ROOKIE CLUB FOOTBALL CAMP

In June of 2003 the Jaguars established the "Rookie Club" for all incoming rookies to assist in the transition from college to the NFL. In 2005; this rookie club held a "Got Skills" football clinic sponsored by Winn Dixie for 200 youths in the Jacksonville area. This clinic was held on the practice fields at Alltel stadium and included instruction: gift bags; autographs and food.

JUNIOR COMMUNITY **QUARTERBACK AWARD**

Junior

@emmunity

the

Through Quarterback Award; high school and college students are encouraged to apply for grants of \$1:000-\$5,000 to help finance a student-initiated project focused on community betterment. In 2005; six high school and college volunteers represent the spirit of excellence among our local youth; providing significant volunteer leadership in volunteer projects at local non-profit organizations.



NFL TACKLING HUNGER

Campbell Soup Company and the NFL have been working together to tackle hunger across the country since 1997; generating millions of pounds of soup can donations to food banks in NFL communities.



PRACTICE LIKE THE PROS

In 2004 the Jaguars introduced a program called "Practice Like the Pros" which gave six NFL Flag and six Pop Warner teams a chance to practice on the Jaguars' practice fields during training camp. Teams held practices prior to the Jaguars night practices and were invited to stay and watch practice from a covered area and receive autographs from Jaguars players following practice. Last season 16 teams participated in the program.



OPERATION BLESSING

For the past seven years the Jaguars and Operation Blessing International have partnered to bring Operation Blessing to families living on Jacksonville's Eastside. Each

November Jaguars players; led by SS Donovin Darius and over 250 Wachovia & Winn-Dixie Store volunteers: off-load truckloads of groceries and distribute non-perishable food items donated by growers; food processors and manufacturers that support Operation Blessing International. Since it's inception over 21,000 families



have been served.

PLAYS FOR A PURPOSE PROGRAM

The second season of the "Plays for a Purpose" program kicked off during the 2005 season. In 2004; the Jaguars Community Relations Department created this season-long player performance pledge program to help raise money for non-profit organizations in the Jacksonville community based on the players? on-field performance.

Eight local not-for-profit organizations were selected and "placed" with one of eight Jaguars position groups. Jaguars players hand picked local organizations and regularly visited their facilities to tend a hand in support. The program provided a unique way for small businesses or individuats to financially support their favorite local charities. At the end of the 2005 season: a grand total of \$120;281 was raised; surpassing the inaugural year's grand year total by more than \$40;000.

TASTE OF THE NFL

Branching out from the national event held every year at the Super Bowl; Jacksonville is one of several NFL cities which have launched a local Taste of the NFL dinner to help raise awareness in the fight against hunger. Since our inception in 2003; over \$245,000 has been raised for LSS Second Harvest Food Bank.

POP WARNER JUNIOR JAGUARS BOWL

Since 1996; the Jaguars have sponsored the Pop Warner Junior Jaguars Bowl at Alltel Stadium in cooperation with the Greater Jacksonville Pop Warner Association. Thousands of players; cheerleaders and families have enjoyed the fun and spirit of this bowl game format. Participants (8-14 years old) must sign a pledge card with their parents and make a commitment not

to use tobacco; alcohol or illegal drugs in order to be involved. The Jaguars have awarded approximately 1;200 tickets to Jaguars home games each fall to Pop Warner youth and coaches as part of the program. The Junior Jaguars Bowl is a three-day event which includes a host party Friday night



at the Pepsi Plaza; games played at seven area sites on Saturday and a chance to attend a Jaguars regular season game on Sunday. More than 90 teams participate each year from states as far away as Indiana; Pennsylvania and North Carolina.

SHOP WITH A JAGUARS

The Jacksonville Jaguars and DICK'S Sporting Goods teamed up in 2005 to present the First Annual Shop with a Jaguars. This program is designed to bring holiday joy to children from various community agencies in Jacksonville.

360

ALLTEL STADIUM



On August 18, 1995, when the Jacksonville Jaguars played their first game in their new stadium, it marked the first time in sports history that an expansion team had played its first home game in its first season in a new stadium or arena. Not only that, but it was built faster than any major-league stadium had ever been built in North America.

In the short period of 19 1/2 months, the old Gator Bowl was demolished and a new stadium arose on the shores of the St. Johns River. And, very quickly, it was called the best stadium in the country. Just seconds before the Jaguars kicked off their first regular-season game on September 3, 1995, NBC broadcaster Don Criqui said, "There isn't a better football facility in America." For its 10th year of operation, Alltel Stadium was the host site of Super Bowl XXXIX, the biggest single-day sporting event in the world.

To ensure that Jacksonville has the finest venue in the NFL, Alltel Stadium underwent a \$63 million renovation. Among the additions were the Terrace Suite, a 25,000-square-foot sports bar called the Bud Zone, a 20,000-square-foot Patio, 20 new escalators and four new elevators, a new secure perimeter fence around the stadium, two new state of the art scoreboards, and newly renovated clubs and suites.

The practice fields that were used from 1995 through 2003 are now a 400,000-square-foot entertainment zone

adjacent to the stadium, known as the Pepsi Plaza. For Jaguars game days, this area includes tailgate cabanas for pregame hospitality, a corporate hospitality area, interactive games, and a stage for pregame and postgame entertainment.

Alltel Stadium signature features include the two Crown Royal Touchdown Clubs, which are located on both sides of stadium. The Crown the Roval Touchdown Clubs and all 10,000 club seats are located at midfield, rather than being spread out horizontally through the stadium. Each Club provides more than 70,000 square feet of air-conditioned comfort with a variety of food and beverage selections. In all, 75 percent of the seats in Alltel Stadium are located on the sides, with just 25 percent behind the end zones.

Alltel Stadium seats 67,164, but additional temporary seats were added behind the South End Zone — expanding the capacity to well over 82,000 — for the annual Florida-Georgia game and Super Bowl XXXIX.

In 1997, Jacksonville Municipal Stadium was re-named Alltel Stadium after the Little Rock, Ark.-based wireless telecommunications and information services company that is listed in Forbes 500 and Fortune 500. Revenue from the 10-year grant of naming rights is shared equally between the Jaguars and the city of Jacksonville.



RADIO BROADCASTERS



In the Jaguars radio booth: Jeff Lageman and Brian Sexton

Original Jaguars defensive end Jeff Lageman joined the Jaguars Radio Network team in 2003 and pairs with Brian Sexton on all Jaguars games. Lageman handles color analysis on radio for his fourth year, while Sexton continues calling play-by-play.

Sexton, 37, returns for his 12th season as the "Voice of the Jaguars." He has called every game in the Jaguars 11 years and is one of just a handful of observers and the only media member who has witnessed every Jaguars game played. He is one of 18 staff members who joined the franchise in 1994. Sexton anchors the Jaguars Radio Network's coverage on game day and is also the host of 'The Jack Del Rio Show' on Tuesdays and 'Jaguars This Week' on Wednesdays on the Jaguars flagship radio station (690 WOKV). He also serves as the Jaguars lead TV personality hosting 'The Jack Del Rio Show' and 'The Coggin Pregame Show' on Sunday mornings prior to kickoff, as well as 'THE Jaguars Show' on Monday evenings, all on WTEV. Additionally he provides commentary and insight on jaguars.com. Sexton has broadcast NFL Europe games for FOX Sports for two seasons including a game with Jaguars tight end Kyle Brady. In 2000 he was a contestant on the highly rated ABC-TV show 'Who Wants to Be A Millionaire?' walking away with \$32,000. In 2002 he was named one of the Jacksonville Business Journal's 'Forty Under Forty' as one of the community's up and coming young leaders. He has become an active and visible part of the Northeast Florida community as a speaker, volunteer and goodwill ambassador. He serves on the Boards of Directors for the United Way of Northeast Florida, The Ronald McDonald House, and Daniel Inc. 2006-07 will mark his

third consecutive year as the Leadership Giving Chairman on the United Way's Campaign Cabinet. An Eagle Scout, he's also active with the Boy Scouts in Northeast and Central Florida and the Diocese of St. Augustine. He and his wife Jennifer live in Atlantic Beach with their sons, Keegan, Rian and Kolbe.

Lageman, 39, played for the Jaguars from 1995 to '98 and was the team's first captain. He started 37 of 40 games played in the Jaguars' first four seasons, making 175 tackles and 12.5 sacks. His final year was ended in the season opener because of a torn right biceps. In 10 NFL seasons, including his first six with the New York Jets, Lageman played in 122 games, making 118 starts. He was a first-round draft choice of the Jets in 1989. the 14th player selected overall. After his retirement he joined the Jaguars' preseason TV booth as color analyst for the 1999 to 2002 preseasons. Lageman also called NFL regular-season games for Fox Sports from 1999 to 2001. He is a co-host of the "Jaguars This Week" radio show along with Sexton and Vic Ketchman on Wednesday nights on WOKV. He also continues as cohost of "THE Jaguars Show" on television along with Sexton. For the last eight years, Lageman has been co-host/co-owner of "The Outdoor Show" aired Saturday mornings on WOKV. Since 1996, he has been honorary chairman of the Children's Miracle Network, and is a board member of the Georgia Sheriff's Boy's Home in Hahira, Ga. Lageman and his wife, Misti, live in Jacksonville with their six-year-old son, Dvlan.

Also part of the game day team are Cole Pepper and Vic Ketchman on the pregame show, and Pepper with former Oakland Raiders star Pete Banaszak on the postgame show.



JAGUARS RADIO NETWORK

The Jaguars' flagship stations are WOKV (690 AM) and WJGL (96.9 FM). The Jaguars Radio Network extends to 15 affiliates in Florida and Georgia.

FLORIDA			Jacksonville	WOKV-AM	690	Port St. Lucie	WPSL-AM	1590
Altamonte Springs	WHOO-AM	1080	Jacksonville	WJGL-FM	96.9	St. Augustine	WFOY-AM	1240
Amelia Island	WOKV-AM	690	Lake Buena Vista	WHOO-AM	1080	Stuart	WPSL-AM	1590
Brooksville	WRUF-AM	850	Lake City	WNFB-FM	94.3	Titusville	WHOO-AM	<i>l</i> 1080
Chiefland	WRUF-AM	850	Lakeland	WHOO-AM	1080	Winter Garden	WHOO-AM	A 1080
Cocoa Beach	WHOO-AM	1080	Live Oak	WNFB-FM	94.3			
Crescent Beach	WFOY-AM	1240	Longwood	WHOO-AM	1080	GEORGIA		
Crystal River	WRUF-AM	850	Macclenny	WOKV-AM	690	Brunswick	WHFX-FM	107.7
Dade City	WRUF-AM	850	Melbourne	WIXC-AM	1060	Cuthbert	WCUG-AM	850
Daytona Beach	WELE-AM	1380	Ocala	WRUF-AM	850	Dawson	WCUG-AM	850
Deltona	WHOO-AM	1080	Orange Park	WOKV-AM	690	Hinesville	WIFO-FM	105.5
Fernandina Beach	WOKV-AM	690	Orlando	WHOO-AM	1080	Homerville	WWSN-FM	103.3
Flagler Beach	WFOY-AM	1240	Ormond Beach	WELE-AM	1380	Jesup	WIFO-FM	105.5
Fort Pierce	WPSL-AM	1590	Palatka	WIYD-AM	1260	Quitman	WSTI-FM	105.3
Gainesville	WRUF-AM	850	Palm Coast	WFOY-AM	1420	Waycross	WHFX-FM	107.7
Haines City	WHOO-AM	1080	Ponte Vedra Beach	WOKV-AM	690			

PRESEASON TELEVISION

Three of the Jaguars' preseason games in 2006 will be telecast locally in Jacksonville on WTEV Channel 47 (cable Ch. 6), with the game against Tampa Bay on Saturday, August 26 nationally telecast on CBS.

A new broadcast team will make its first appearance this preseason. FOX broadcaster Curt Menefee will call the play-by-play and former Jaguars Pro Bowler Tony Boselli will be the Jaguars' preseason color analyst.

Boselli, 34, was the first draft pick of the Jaguars and played in 91 career games with 90 starts in his six seasons in Jacksonville. He holds the team record with five consecutive Pro Bowl starts. Boselli will begin his first season in the broadcast booth for the Jaguars after spending time as a local Jacksonville radio personality.

DAY

SHOW



PLAY-BY-PLAY



TONY BOSELLI
COLOR ANALYST

Menefee, serves as one of Fox's NFL play-by-play personalities. He has called NFL games for over eight years. Prior to joining FOX, he worked in New York and in Dallas.

The Jaguars will air a live pregame show on WTEV before kickoff of each game.

STATION

WOKV/WJGL FM 96.9

Throughout the Jaguars Radio Network

BROADCAST LINEUP

Mon.	Jaguars Reporters	6:00 p.m.	WOKV AM 690
	THE Jaguars Show	7:00 p.m.	WTEV-TV, Ch. 47
Tues.	The Jack Del Rio Show	6:00 p.m.	WOKV AM 690
Wed.	Jaguars This Week	6:00 p.m.	WOKV AM 690
Sat.	Jaguars Weekend	7:30 p.m. & 11:35 p.m.	WTEV-TV, Ch. 47
Sun.	Jaguars Tailgate Show	3 hours before kickoff	WOKV/WJGL FM 96.9
	Suddath Pregame Show	1 hour before kickoff	WOKV/WJGL FM 96.9
	The Jack Del Rio Show		
	Presented By Wachovia	11:00 a.m.	WTEV-TV, Ch. 47
	Coggin Pregame Show	11:30 a.m.	WTEV-TV, Ch. 47
	Winn-Dixie Postgame Show	Immediately after game	WOKV/WJGL FM 96.9
	Bank of America		-

Follows postgame show

Morning Drive

2006 MEDIA GUIDE JACKSONVILLE JAGUARS

Scoreboard Show

Mon.-Fri. The Jaguars Report

JAXSON DE VILLE





JAXSON DE VILLE

MASCOT

Height: 8.5 paws (about 7 feet)

Weight: 403

College: Denied admission due to size, but is working on his MBA, just in

case Jaguars owner Wayne Weaver needs any business advice

Birthdate: Not sure, but he'll celebrate it later this year at one of the

Jaquars' home games

Birthplace: Jacksonville (where else would a cat have teal spots?)

First Appearance: August 18, 1996, Jaguars vs. 49ers preseason game

How Acquired: Was a stray cat found during the building of Alltel Stadium

NFL Experience: 11th year

SEASON: Has never seen action in an NFL-sanctioned game ... Has played in several half-time games against some very tough Pop Warner teams (9- and 10-year olds) and has done quite well ... Head coach Jack Del Rio said he was "very impressed" with Jaxson during spring minicamps ... Currently lobbying the league for bigger helmets so he can play this year ... Until then, will remain a starter at his All-Pro position, "Left Out!"

STATS: Completed his tenth straight season as "The Self-Proclaimed Best Mascot in Sports" ... Best statistics include most pizzas consumed in one game (56) and highest rapell off a scoreboard (175 feet) ... First mascot ever to go overseas to visit our troops ... Has never been tackled, sacked, intercepted or blocked — mostly because he never plays (but that's beside the point) ... Most loved and hated mascot in the NFL ... Has hugged and kissed more than 200,000 people during his 4,000-plus appearances over the last ten years ... Speaking of appearances ...

OFFSEASON: Jaxson de Ville does not have an "offseason," as he does appearances year-round at any event where a 403-pound cat is needed ... so give him a call and find out why everyone loves Jaxson!

For appearances call: (904) 633-6544

THE ROAR



The ROAR of the Jaguars was formed in 1995 and has been an integral part of the Jaguars' entertainment package during all home games. Under the direction of manager Christy Stechman Zynda, these professional cheerleaders captivate Jaguars fans with their explosive, high-energy routines. When not on the playing field, members of The ROAR serve as goodwill ambassadors for the Jaguars by participating in various corporate, community and charitable events throughout Florida and around the world.

rate, community and ci	naritab	ie events throughout Fiorida and	around the world.	
NAME	AGE	OCCUPATION	HOMETOWN	EXP
Shannon Arnette	22	Student	Jacksonville	1
Tiffany Bowen	25	Elementary school teacher	Aganya, Guam	6
Courtney Brown	20	Student	Jacksonville	3
Erin Carlisle	18	Student	Jacksonville	1
Joni Collins	26	Physician assistant	Jacksonville	2
Laurie Conley	21	Student	Richmond, Va.	2
Emily Dickert	20	Student	Jacksonville	1
Lacey Drohan	20	Student	Titusville, Fla.	1
Theresa Edwards	29	Physical therapist	Jacksonville	4
Amy Froemming	26	Diagnostic medical sonographer	Hutchinson, Minn.	4
Missy Gallup	23	High school teacher	Jacksonville	4
Karen Gordon	29	Financial Services	Jacksonville	5
Jennifer Hamilton	36	Associate architect	Jacksonville	2
Kim Hayes	29	Elementary school teacher	St. Louis, Mo.	2
Sunny Hill	26	Student	Asheville, N.C.	3
Kelsey Hoover	18	Student	Jacksonville Beach	1
Phillipa Jones	36	Assistant director of nursing	Nassau, Bahamas	10
Michelle Knox	25	Stock market investor	Tallahassee, Fla.	1
Danielle Lafontaine	22	Nurse	Deltona, Fla.	3
Samantha MacPherson	23	Elementary school teacher	Naples, Fla.	6
Amanda Matthews	27	Owner of local dance assoc.	Jacksonville	5
Heather Miller	23	Graduate student	Jacksonville	2
Cheryl O'Brien	27	Financial services	Santa Rosa, Ca.	4
Mandy Perdue	22	Student	Jacksonville	1
Erica Prescott	26	Court Reporter	Jacksonville	3
Kristina Robinson	21	Student	Jacksonville	1
Christie Rodgers	20	Student	Melbourne, Fla.	2
Liana Rothstein	28	Attorney	Jacksonville	3
Alexi Smith	25	Student	Ponte Vedra Beach, F	la. 1
Kristen Smith	23	Teacher/Behavior Analyst	Columbia, S.C.	2
Tisha Swearingen	33	Manager of tax exempt bond services		6
Jamie Thomas 5 1	22	Cosmotologist	Lake City, Fla.	1
Darlene Waterous	34	Branding & public service coord.	Queens, N.Y.	3



2006 NFL SCHEDULE

Thursday, Aug. 31

PRESEASON		Buffalo at Detroit	7:30
(All times Eastern)		Carolina at Pittsburgh	7:30
HALL OF FAME WEEK		Jacksonville at Atlanta	7:30
Sunday, Aug. 6		New England at New York Giants	7:30
Oakland vs. Philadelphia (Canton, Ohio)	8:00	St. Louis at Miami	7:30
		Baltimore at Washington	8:00
WEEK ONE		Chicago at Cleveland	8:00
Thursday, Aug. 10		Minnesota at Dallas	8:00
Indianapolis at St. Louis	8:00	Tampa Bay at Houston New Orleans at Kansas City	8:00 8:30
Cleveland at Philadelphia	7:30	Denver at Arizona	10:00
Friday, Aug. 11	0.00	Oakland at Seattle	10:00
New England at Atlanta Denver at Detroit	8:00 7:30	Friday, Sept. 1	
New York Jets at Tampa Bay	7:30	Tennessee at Green Bay	4:00
New York Giants at Baltimore	8:00	Cincinnati at Indianapolis	7:00
Chicago at San Francisco	10:00	Philadelphia at New York Jets	7:00
Saturday, Aug. 12		San Diego at San Francisco	10:00
Pittsburgh at Arizona	4:00	DEC!!! 4D 0E400!	
Buffalo at Carolina	7:30	REGULAR SEASON	
Jacksonville at Miami	7:30	WEEK ONE	
Kansas City at Houston	8:00	Thursday, Sept. 7	
New Orleans at Tennessee Dallas at Seattle	8:00 10:00	Miami at Pittsburgh	8:30
Green Bay at San Diego	10:00	Sunday, Sept. 10	
Sunday, Aug. 13	10.00	Atlanta at Carolina	1:00
Washington at Cincinnati	8:00	New Orleans at Cleveland	1:00
Monday, Aug. 14		Seattle at Detroit	1:00
Oakland at Minnesota	8:00	Philadelphia at Houston	1:00
WEEK TWO		Cincinnati at Kansas City	1:00
Thursday, Aug. 17		Buffalo at New England Denver at St. Louis	1:00 1:00
Kansas City at New York Giants	8:00	Baltimore at Tampa Bay	1:00
Philadelphia at Baltimore	8:00	New York Jets at Tennessee	1:00
Friday, Aug. 18		San Francisco at Arizona	4:15
San Diego at Chicago	8:00	Chicago at Green Bay	4:15
Cincinnati at Buffalo	7:00	Dallas at Jacksonville	4:15
Detroit at Cleveland	7:30	Indianapolis at New York Giants	8:15
Saturday, Aug. 19 Arizona at New England	8:00	Monday, Sept. 11	
Carolina at Jacksonville	7:30	Minnesota at Washington	7:00
Miami at Tampa Bay	7:30	San Diego at Oakland	10:15
Atlanta at Green Bay	8:00	WEEK TWO	
Houston at St. Louis	8:00	Sunday, Sept. 17	
Minnesota at Pittsburgh	8:00	Tampa Bay at Atlanta	1:00
New York Jets at Washington	8:00	Oakland at Baltimore	1:00
Tennessee at Denver	9:00	Detroit at Chicago	1:00
Sunday, Aug. 20 Seattle at Indianapolis 8:00		Cleveland at Cincinnati	1:00
San Francisco at Oakland	8:00	New Orleans at Green Bay Houston at Indianapolis	1:00 1:00
Monday, Aug. 21	0.00	Buffalo at Miami	1:00
Dallas at New Orleans	8:00	Carolina at Minnesota	1:00
		New York Giants at Philadelphia	1:00
WEEK THREE		St. Louis at San Francisco	4:05
Thursday, Aug. 24		Arizona at Seattle	4:05
Miami at Carolina	8:00	Kansas City at Denver	4:15
Friday, Aug. 25 Pittsburgh at Philadelphia	8:00	New England at New York Jets	4:15
Arizona at Chicago	8:00	Tennessee at San Diego	4:15
Baltimore at Minnesota	8:00	Washington at Dallas Monday, Sept. 18	8:15
New York Giants at New York Jets	8:00	Pittsburgh at Jacksonville	8:30
Detroit at Oakland	10:00	r ittobargir at baoksonvino	0.00
Saturday, Aug. 26		WEEK THREE	
Tampa Bay at Jacksonville	8:00	(Open dates: Dallas, Kansas City, Oakland,	San Diego)
Cleveland at Buffalo	6:00	Sunday, Sept. 24	can blogo,
Indianapolis at New Orleans	7:00	New York Jets at Buffalo	1:00
Atlanta at Tennessee San Francisco at Dallas	8:00 8:00	Green Bay at Detroit	1:00
Washington at New England	8:00	Washington at Houston	1:00
St. Louis at Kansas City	8:30	Jacksonville at Indianapolis	1:00
Seattle at San Diego	11:00	Tennessee at Miami	1:00
Sunday, Aug. 27		Chicago at Minnesota Cincinnati at Pittsburgh	1:00
Houston at Denver	8:00	Carolina at Tampa Bay	1:00 1:00
Monday, Aug. 28	0.00	Baltimore at Cleveland	4:05
Green Bay at Cincinnati WEEK FOUR	8:00	St. Louis at Arizona	4:15
WEEK FUUK			
1 - 500	7		
The second secon			

8:15

8:30

Philadelphia at San Francisco	4:15	Arizona at Oakland	4:15
New York Giants at Seattle Denver at New England	4:15 8:15	Minnesota at Seattle Monday, Oct. 23	4:15
Monday, Sept. 25	0.10	New York Giants at Dallas	8:30
Atlanta at New Orleans	8:30	WEEK FIGUT	
WEEK FOUR		WEEK EIGHT (Open dates: Buffalo, Detroit,	Miami,
(Open dates: Denver, New York. Giants, Pitt	sburgh,	Washington)	iviiaiiii,
Tampa Bay)		Sunday, Oct. 29	
Sunday, Oct. 1 Arizona at Atlanta	1:00	San Francisco at Chicago Atlanta at Cincinnati	1:00 1:00
San Diego at Baltimore	1:00	Arizona at Green Bay	1:00
Minnesota at Buffalo	1:00	Seattle at Kansas City	1:00
New Orleans at Carolina Miami at Houston	1:00 1:00	Baltimore at New Orleans	1:00
San Francisco at Kansas City	1:00	Tampa Bay at New York Giants Jacksonville at Philadelphia	1:00 1:00
Indianapolis at New York Jets	1:00	Houston at Tennessee	1:00
Dallas at Tennessee	1:00	St. Louis at San Diego	4:05
Detroit at St. Louis New England at Cincinnati	4:05 4:15	New York Jets at Cleveland	4:15 4:15
Cleveland at Oakland	4:15	Indianapolis at Denver Pittsburgh at Oakland	4:15
Jacksonville at Washington	4:15	Dallas at Carolina	8:15
Seattle at Chicago	8:15	Monday, Oct. 30	
Monday, Oct. 2 Green Bay at Philadelphia	8:30	New England at Minnesota	8:30
•		WEEK NINE	
WEEK FIVE		(Open dates: Arizona, Carolina, New Y	ork Jets,
(Open dates: Atlanta, Cincinnati, Houston Seattle)	1,	Philadelphia)	
Sunday, Oct. 8		Sunday, Nov. 5 Cincinnati at Baltimore	1:00
Cleveland at Carolina	1:00	Green Bay at Buffalo	1:00
Buffalo at Chicago	1:00 1:00	Miami at Chicago	1:00
St. Louis at Green Bay Tennessee at Indianapolis	1:00	Atlanta at Detroit Tennessee at Jacksonville	1:00 1:00
Detroit at Minnesota	1:00	Houston at New York Giants	1:00
Miami at New England	1:00	Kansas City at St. Louis	1:00
Tampa Bay at New Orleans	1:00 1:00	New Orleans at Tampa Bay	1:00
Washington at New York Giants Kansas City at Arizona	4:05	Dallas at Washington Minnesota at San Francisco	1:00 4:05
New York Jets at Jacksonville	4:05	Denver at Pittsburgh	4:15
Oakland at San Francisco	4:05	Cleveland at San Diego	4:15
Dallas at Philadelphia Pittsburgh at San Diego	4:15 8:15	Indianapolis at New England	8:15
Monday, Oct. 9	0.15	Monday, Nov. 6 Oakland at Seattle	8:30
Baltimore at Denver	8:30		0.50
WEEK SIX		WEEK 10	
(Open dates: Cleveland, Green Bay, India	anapolis.	Sunday, Nov. 12 Cleveland at Atlanta	1:00
Jacksonville, Minnesota, New England)	.,	San Diego at Cincinnati	1:00
Sunday, Oct. 15		San Francisco at Detroit	1:00
New York Giants at Atlanta Carolina at Baltimore	1:00 1:00	Buffalo at Indianapolis	1:00
Houston at Dallas	1:00	Houston at Jacksonville Kansas City at Miami	1:00 1:00
Buffalo at Detroit	1:00	Green Bay at Minnesota	1:00
Philadelphia at New Orleans	1:00	New York Jets at New England	1:00
Seattle at St. Louis Cincinnati at Tampa Bay	1:00 1:00	Chicago at New York Giants	1:00
Tennessee at Washington	1:00	Washington at Philadelphia New Orleans at Pittsburgh	1:00 1:00
Miami at New York Jets	4:15	Baltimore at Tennessee	1:00
Kansas City at Pittsburgh	4:15	Denver at Oakland	4:05
San Diego at San Francisco Oakland at Denver	4:15 8:15	Dallas at Arizona	4:15
Cariana di Denvei	0.10	St. Louis at Seattle	4:15

WEEK 11

Monday, Nov. 13

NBC Game TBD

Tampa Bay at Carolina

8:30

1:00

1:00

1:00

1:00

1:00

1:00

1:00

1:00

4:05

4:15

Sunday, Nov. 19 Atlanta at Baltimore 1:00 St. Louis at Carolina 1:00 Pittsburgh at Cleveland 1:00 Indianapolis at Dallas 1:00 1:00 New England at Green Bay Buffalo at Houston 1:00 Oakland at Kansas City 1:00 Minnesota at Miami 1:00 1:00 1:00 Cincinnati at New Orleans Chicago at New York Jets

2006 MEDIA GUIDE JACKSONVILLE JAGUARS

Monday, Oct. 16

WEEK SEVEN
(Open dates: Baltimore, Chicago, New Orleans, St.

Sunday, Oct. 22

Chicago at Arizona

Pittsburgh at Atlanta

New England at Buffalo

Jacksonville at Houston

Detroit at New York Jets

Philadelphia at Tampa Bay

Washington at Indianapolis

San Diego at Kansas City

Carolina at Cincinnati

Green Bay at Miami

Denver at Cleveland

Louis, San Francisco, Tennessee)



Tennessee at Philadelphia	1:00	Dallas at Atlanta	8:00
Washington at Tampa Bay	1:00	Sunday, Dec. 17	0.00
Detroit at Arizona	4:05	Cleveland at Baltimore	1:00
Seattle at San Francisco	4:05	Miami at Buffalo	1:00
San Diego at Denver	4:15	Pittsburgh at Carolina	1:00
NBC Game TBD	8:15	Tampa Bay at Chicago	1:00
Monday, Nov. 20		Detroit at Green Bay	1:00
New York Giants at Jacksonville	8:30	New York Jets at Minnesota	1:00
MEEK 40		Houston at New England	1:00
WEEK 12		Washington at New Orleans	1:00
Thursday, Nov. 23	40.00	Philadelphia at New York Giants	1:00 1:00
Miami at Detroit	12:30	Jacksonville at Tennessee Denver at Arizona	4:05
Tampa Bay at Dallas	4:15 8:00	Kansas City at San Diego	4:05
Denver at Kansas City Sunday, Nov. 26	8.00	St. Louis at Oakland	4:15
New Orleans at Atlanta	1:00	NBC Game TBD	8:15
Pittsburgh at Baltimore	1:00	Monday, Dec. 18	00
Jacksonville at Buffalo	1:00	Cincinnati at Indianapolis	8:30
Cincinnati at Cleveland	1:00		
Philadelphia at Indianapolis	1:00	WEEK 16	
Arizona at Minnesota	1:00	Thursday, Dec. 21	0.00
Chicago at New England	1:00	Minnesota at Green Bay	8:00
Houston at New York Jets	1:00	Saturday, Dec. 23 Kansas City at Oakland	8:00
San Francisco at St. Louis	1:00	Sunday, Dec. 24	0.00
New York Giants at Tennessee	1:00	Carolina at Atlanta	1:00
Carolina at Washington	1:00	Tennessee at Buffalo	1:00
Oakland at San Diego	4:05	Tampa Bay at Cleveland	1:00
NBC Game TBD Monday, Nov. 27	8:15	Chicago at Detroit	1:00
Green Bay at Seattle	8:30	Indianapolis at Houston	1:00
Green Buy at Country	0.00	New England at Jacksonville	1:00
WEEK 13		New Orleans at New York Giants	1:00
Monday, Nov. 30		Baltimore at Pittsburgh	1:00
Baltimore at Cincinnati	8:00	Washington at St. Louis	1:00
Sunday, Dec. 3		Arizona at San Francisco	4:05
San Diego at Buffalo	1:00	Cincinnati at Denver	4:15
Minnesota at Chicago	1:00	San Diego at Seattle Monday, Dec. 25	4:15
Kansas City at Cleveland	1:00	Philadelphia at Dallas	5:00
New York Jets at Green Bay	1:00 1:00	New York Jets at Miami	8:30
Jacksonville at Miami Detroit at New England	1:00	Trow Tork dots at Infam.	0.00
San Francisco at New Orleans	1:00	WEEK 17	
Dallas at New York Giants	1:00	Saturday, Dec. 30	
Tampa Bay at Pittsburgh	1:00	New York Giants at Washington	8:00
Arizona at St. Louis	1:00	Sunday, Dec. 31	
Indianapolis at Tennessee	1:00	Buffalo at Baltimore	1:00
Atlanta at Washington	1:00	Green Bay at Chicago	1:00
Houston at Oakland	4:05	Pittsburgh at Cincinnati	1:00
Seattle at Denver	4:15	Detroit at Dallas	1:00
NBC GameTBD	8:15	Cleveland at Houston	1:00
Monday, Dec. 4		Miami at Indianapolis Jacksonville at Kansas City	1:00 1:00
Carolina at Philadelphia	8:30	St. Louis at Minnesota	1:00
WEEK 14		Carolina at New Orleans	1:00
Thursday, Dec. 7		Oakland at New York Jets	1:00
Cleveland at Pittsburgh	8:00	Atlanta at Philadelphia	1:00
Sunday, Dec. 10		Seattle at Tampa Bay	1:00
New York Giants at Carolina	1:00	New England at Tennessee	1:00
Oakland at Cincinnati	1:00	San Francisco at Denver	4:15
New Orleans at Dallas	1:00	Arizona at San Diego	4:15
Minnesota at Detroit	1:00	NBC GameTBD	8:15
Tennessee at Houston	1:00		
Indianapolis at Jacksonville	1:00	POSTSEASON	
Baltimore at Kansas City New England at Miami	1:00 1:00	Caturday January 6	
Buffalo at New York Jets	1:00	Saturday, January 6	
Atlanta at Tampa Bay	1:00	AFC and NFC Wild-Card Games Sunday, January 7	
Philadelphia at Washington	1:00	AFC and NFC Wild-Card Games	
Seattle at Arizona	4:05	Saturday, January 13	
Green Bay at San Francisco	4:05	AFC and NFC Divisional Playoffs	
Denver at San Diego	4:15	Sunday, January 14	
NBC Game TBD	8:15	AFC and NFC Divisional Playoffs	
Monday, Dec. 11		Sunday January 21	

AFC and NFC Divisional Playoffs Sunday, January 14 AFC and NFC Divisional Playoffs Sunday, January 21 AFC and NFC Championship Games Sunday, February 4 Super Bowl XLI at Dolphin Stadium, Miami Sunday, February 10 Pro Bowl at Honolulu, Hawaii

MEDIA INFORMATION

CREDENTIALS: Credential requests are honored only for working media on specific assignment for a recognized news organization or sports publication. Credentials are not issued to freelance writers or photographers unless requested by a recognized news organization or sports publication. Independent web sites cannot be credentialed. All credential requests must be submitted in writing on company letterhead to Dan Edwards, Vice President of Communications and Media, Jacksonville Jaguars, One Alltel Stadium Place, Jacksonville, FL 32202, or by fax to (904) 633-6055. Requests must be received at least one week prior to a home game.

PARKING: Parking in lots surrounding the stadium is limited. Every effort will be made to accommodate requests for parking passes, but parking cannot be provided for all credentialed media. The appropriate parking pass will be required for access to all stadium parking lots on game days. Television trucks which provide satellite, uplink or microwave functions will be parked in the TV truck compound near Gate 1, and a parking pass is required.

MEDIA ENTRANCE, CREDENTIAL WILL CALL: The media entrance at the stadium is Gate 1, at the southwest corner of the stadium. The appropriate game credential must be presented at the media entrance for admission to the stadium. Game credentials not picked up in advance will be available on game day at the media will-call window at Gate 1. The Media Will Call window will open three hours prior to kickoff. Parking passes will not be left at the Will Call window.

PHOTOGRAPHERS: Sideline access for NFL games is limited to photographers on assignment for a recognized news organization or sports publication. No one except network television personnel and authorized game personnel will be admitted to the field without a camera. All field photographers must remain outside the bench areas and outside the yellow border surrounding the playing field. The photographers check-in location is near the media entrance in the service hallway.

POSTGAME INTERVIEWS AND LOCKERROOM ACCESS: Members of the media needing to conduct postgame interviews will be given access to the Jaguars' interview room after each game, as well as the home and visiting lockerrooms. Jaguars head coach Jack Del Rio conducts his postgame news conference in the team meeting room. The visiting head coach will be available in a room off the visitors lockerroom.

DURING THE WEEK

MEDIA WORKROOM: The media workroom in the stadium is located just inside the media entrance. This room is available to working media during business hours throughout the week. High speed internet access, phones, Jaguars updates and NFL news releases, and other information is available.

JACK DEL RIO INTERVIEWS: Head coach Jack Del Rio conducts his weekly news conference on Mondays in the media workroom. He is not available on Tuesdays, but is available to the media on Wednesdays and Fridays.

PLAYER INTERVIEWS: The Jaguars lockerroom is open to accredited media for specific interview periods during the week. Players are available on Mondays, Wednesdays, Thursdays and Fridays. All interviews should be arranged through the Jaguars communications department. Interviews may be conducted in person or by phone, but please call in advance to schedule.

MEDIA WEBSITE: The Jaguars' media website can be accessed on the worldwide web at: www.jaguars.com/pr and on the NFL's Web Site at: www.nfl.com. Daily updates, transcripts, injury reports and other news is posted as well.

HOW TO REACH THE JAGUARS' COMMUNICATIONS STAFF

RYAN ROBINSON — Phone: (904) 633-6598; E-mail: robinsonr@jaguars.nfl.com HUNTER ROBINSON — Phone: (904) 633-6581; E-mail: robinsonh@jaguars.nfl.com ALISA ABBOTT — Phone: (904) 633-6590; E-mail: abbotta@jaguars.nfl.com DAN EDWARDS — Phone: (904) 633-6202; E-mail: edwardsd@jaguars.nfl.com



At the Coggin Automotive Group, our gameface is always on when it comes to taking care of our customers. That is what makes us the #1 automotive group in Northeast Florida. Some might say we're a little fanatical about having the best prices, the best quality, and the best service, but that's just how the Coggin team plays. You can trust Coggin to provide you with the vehicle and service you're looking for. As the official car and truck dealer of the Jacksonville Jaguars, you can count on us to go the extra yard for you. Stop by one of our 17 locations today to score big on your next vehicle.



