



### JACKSONVILLE JAGUARS MEDIA GUIDE



### 2018 SCHEDULE JACKSONVILLE JAGUARS

HOME GAMES AT TIAA Bank Field

### **PRESEASON**

VS <b>NEW ORLEANS</b> SAINTS	тни 08.09	7 P.M.	WFOX-TV
AT MINNESOTA VIKINGS	SAT 08.18	<b>1</b> P.M.	WJAX-TV
VS ATLANTA FALCONS	SAT 08.25	7 P.M.	WFOX-TV
AT TAMPA BAY BUCCANEERS	тни 08.30	7:30 р.м.	WJAX-TV

### **REGULAR SEASON**

AT <b>NEW YORK</b> GIANTS	SUN 09.09	1 P.M.	FOX
VS <b>NEW ENGLAND</b> PATRIOTS	SUN 09.16	4:25 P.M.	CBS
VS TENNESSEE TITANS	SUN 09.23	1 P.M.	CBS
VS <b>NEW YORK</b> JETS	SUN <b>09.30</b>	1 P.M.	FOX
AT KANSAS CITY CHIEFS	SUN 10.07	1 P.M.	CBS
AT DALLAS COWBOYS	SUN 10.14	4:25 P.M.	CBS
VS HOUSTON TEXANS	SUN 10.21	1 P.M.	CBS
VS PHILADELPHIA EAGLES	sun 10.28	9:30 A.M.	NFLN

### **BYE WEEK**

AT INDIANAPOLIS COLTS	SUN	11.11	<b>1</b> P.M.	CBS	
VS PITTSBURGH STEELERS	SUN	11.18	8:20 P.M.	NBC	
AT BUFFALO BILLS	SUN	11.25	<b>1</b> P.M.	CBS	
VS INDIANAPOLIS COLTS	SUN	12.02	1 P.M.	CBS	
AT TENNESSEE TITANS	THU	12.06	8:20 P.M.	FOX NFLN	
VS <b>WASHINGTON</b> REDSKINS	SUN	12.16	<b>1</b> P.M.	FOX	
AT <b>MIAMI</b> DOLPHINS 12.23 /	12.22 [	DATE TO E	BE DETERMIN	IED BY THE NF	L
AT HOUSTON TEXANS	SUN	12.30	1 P.M.	CBS	







BIOGRAPHIES	
Shad Khan	4
Management	5
Doug Marrone	10
Coaching Staff	11
Player Personnel	23
Football Operations	27
Medical Staff	31
Front Office	33
Veteran Players	37
Draft Class	141
Rookie Free Agents	148
-	
2017 IN REVIEW	
Final NFL Standings	
Game-By-Game Starters	
Game-By-Game Participation	
Statistics	
Game Summaries	161
HISTORY	
The Pride of the Jaquars	171
All-Time Honors	
Draft History	
All-Time Trades	
Free Agency History	
All-Time Alphabetical Roster	102
All-Time Coaches Roster	
All-Time Numerical Roster	
Team All-Time Results	
Year-By-Year Results	
Preseason Results	
Series Results	
Statistics (1995-2017)	
Playoff Game Summaries	
Attendance & Weather Records	
Prime-time Games	
Overtime Annearances	

nreenne	
RECORDS	
Yearly Statistics	231
Yearly Leaders	232
Team Records	236
Career Records	249
Single-Season Records	255
Single-Game Records	259
Rookie Records	261
Opponent Records	263
Postseason Records	
Plays of 30+ Yards	272
Last Time It Happened	274

### FRANCHISE FACTS

TIAA Bank Field	277
Daily's Place	
Jaguars Foundation	279
Jaguars in the Community	280
The ROAR and Jaxson De Ville	281
Broadcast Information	282
NFL Schedule	283

JACKSONVILLE JAGUARS, LLC 1 TIAA BANK FIELD DRIVE, JACKSONVILLE, FL 32202 (904) 633-6000 - (904) 633-2000 (TICKETS) - (904) 633-6050 (FAX) WWW.JAGUARS.COM

The Jacksonville Jaguars Media Guide was written by Dan Edwards, Tad Dickman, Amanda Holt, Alex Brooks, Andy Esworthy and Gaby Moran.

Photography by Rick Wilson. Media guide design by Alex Brooks, Gaby Moran and David Wolf. Cover design by Laura Sliva.

Copyright 2018, Jacksonville Jaguars, LLC

### STAFF DIRECTORY

EXEC	CUTIVE
President	Shad Khan Mark Lamping Tom Coughlin David Caldwell Alisa Abbott Parations Dana DesJarlais ElizaBeth Mayers Kate McCoy
BUSINESS OPERATIO	NS LEADERSHIP TEAM
Senior Vice President and Chief Financial Officer	Dan Edwards Kelly Flanagan Chad Johnson Scott Massey Hussain Naqi Megha Parekh Peter Racine Larry Wilson
	CHING
Head CoachDoug MarroneSpecial Teams CoordinatorJoe DeCamillisOffensive CoordinatorNathaniel HackettStrength and Conditioning CoordinatorTom MyslinskiDefensive CoordinatorTodd WashLinebackers CoachMark CollinsAssistant Secondary CoachJoe DannaOffensive AssistantJohn DonovanSecondary CoachPerry FewellOffensive Line CoachPat FlahertyDefensive Line CoachMarion HobbyStrength and Conditioning AssociateSean Karpf	Strength and Conditioning Associate Jess Langvardt Assistant Special Teams Coordinator Mike Mallory Wide Receivers Coach Keenan McCardell Tight Ends Coach Ron Middleton Quarterbacks Coach Scott Milanovich Offense-Research Eric Price Assistant Defensive Line Coach Jason Rebrovich Assistant Linebackers Coach Mike Rutenberg Assistant Strength and Conditioning Coach Cedric Scott Assistant Offensive Line Coach Tony Sparano Jr. Running Backs Coach Tyrone Wheatley Director of Team Administration Tyler Wolf
FRONT	OFFICE
SCOUTING  Director of Player Personnel	Head Equipment Manager
Assistant Director of Pro Personnel DeJuan Polk Pro Scout. Greg Jones Assistant Director of College Scouting Paul Roell Assistant Director of College Personnel Tim Mingey College Scout Casey Belongia College Scout Jason DesJarlais College Scout Jarod Highberger College Scout Jarod Highberger College Scout Arty Miller College Scout Antonio Robinson College Scout Antonio Robinson College Scout Chris Snee	TRAINING & MEDICAL  Head Athletic Trainer
Scouting Associate Joseph Anile Scouting Associate Brian Squeglia	Director of Public Relations
Tim Walsh Special Assistant to the General Manager	Director of Communications       Amanda Holt         Manager of Public Relations       Alex Brooks         Public Relations Assistant       David Wolf         Director of Broadcasting       Patrick Kavanagh         Executive Producer       Dave DeCandis         Broadcast Media Coordinator       Max Hochman         Dgital Reporter and Host       Ashlyn Sullivan         Senior Writer       John Oehser         Senior Correspondent       Brian Sexton         Senior Reporter and Editor       J.P. Shadrick
FOOTBALL TECHNOLOGY  Senior Vice President of Football Administration and Technology  Tony Khan	Manager of Radio
Senior Vice President of Football Administration and Technology	LEGAL, PEOPLE DEVELOPMENT, IT & OFFICE SERVICES  General Counsel
FOOTBALL LOGISTICS	Vice President of Technology Mike Webb Senior Manager of Technology and Events Jason Dean
Director of Football Operations	Database and Applications Development Manager

IT/AV Support Technician Brad Scull
Principal Software Architect Justin VonHagen Software Development and Technical Support Analyst .......Steven Fowler

### STAFF DIRECTORY

FACILITIES	Account Executive, Corporate Partnerships
Director of Facility OperationsRyan Prep Director of Concessions and Capital ProjectsNik Sobic	PARTNER RELATIONS
Director of Private Event SalesKristen Inman	
Facilities Project ManagerLori Windisch	Vice President of Partnership Activations
Senior Manager of Private Events and SalesMianne Williams Private Events ManagerJackie Scibelli	Senior Account Manager, Partnership Activations
Manager of Office Logistics	Account Manager, Partnership Activations Megan Ker
Event Coordinator	Account Manager, Partnership Activations
Booking and Event CoordinatorSavannah Halley	Account Manager, Partnership Activations
FINANCE AND ANALYTICS	TICKET SALES, SERVICE AND OPERATIONS
/ice President of FinanceMark Sirota	Vice President of Sales and Service
Director of Financial Planning and Analysis	Senior Director of Ticket Sales and Service Sean Floor Director of Ticket Operations Tim Bishkr
inancial Planning and Analysis Coordinator	Director of Group and Inside Sales
ccounts Payable Coordinator	Director of Premium Sales and Entertainment
enior Accountant	Senior Manager of Ticket Operations
irector of Payroll and Benefit Plans	Manager of Premium Sales
irector of Analytics	Manager of Member Experience
enior Manager of CRM Analytics Jeff Miranda	Manager of Inside Sales Shawn Dubrov
enior CRM Analyst	Manager of Concert Ticketing
anager of Advanced Analytics	Manager of Champions Club and Stadium Tours
dvanced Analytics DeveloperVictor Li	Account Manager, Ticket Sales
aff AccountantStephanie Camillo	Account Manager, Ticket Sales Thurman Morri
INTERNATIONAL DEVELOPMENT	Account Manager, Ticket Sales
INTERNATIONAL DEVELOPMENT	Account Manager, Ticket Sales
K Sponsorship Sales DirectorScott McCubbin	Account Manager, Ticket Sales
K Commercial ManagerBertie Graham	Group Sales Representative
arketing and Events Executive	Group Sales Representative
FAN EXPERIENCE	Group Sales Representative
enior Manager of Fan ExperienceSarah Mathis	Group Sales Representative
lanager of Fan Experience	Member Experience Specialist
an Experience Coordinator Kelsey Holmgaard	Member Experience Specialist
BRANDED ENTERTAINMENT	Member Experience Specialist
	Member Experience Specialist
irector of Branded Entertainment	Member Experience Specialist
randed Entertainment CoordinatorAlex Shepard	Ticket Operations Specialist
EVENTS AND ENTERTAINMENT	Senior Inside Sales Representative
Town Town	Inside Sales Representative
enior Manager of Events and Entertainment	Inside Sales Representative Shirley Clement. Inside Sales Representative Samuel Burgasse
vents and Entertainment Coordinator	Inside Sales Representative
vents and Entertainment CoordinatorJenna Ladd	Inside Sales Representative
	Inside Sales Representative
JAGS CINEMA	Inside Sales Representative
	Inside Sales Representative
enior Executive Video Producer	Executive Assistant, Corporate Partnership, Fan Experience and Ticketing Teresa Michae
roduction Manager	JAGUARS FOUNDATION
ideo Production Coordinator	JAGOARS TOURDALION
roducer/Editor Bryan Thomas	Director of Finance and Funding Development
ead Entertainment and Events DesignerEric Wierenga	Director of Community Partnerships
FX Artist	Manager of Nonprofit Partnerships and Executive Assistant Lisa Sahi-Kira Director of Programs T-Neisha Tat
MARKETING	Manager of Community Relations
ivestor of Marketine	Manager of Communications and Events
irector of MarketingJosh Margulies anager of Media and PromotionsAdrienne Cartagena	Program Coordinator Michael Carnaha
anager of Social Media	
atabase Marketing Coordinator	
arketing Coordinator	
rassroots Marketing CoordinatorSidney Doss	
DESIGN AND DIGITAL MEDIA	
irector of Design and Digital	
lanager of Digital Media	
igital Media CoordinatorSavanna Wood raphic DesignerLaura Sliva	
CORPORATE PARTNERSHIPS	
ice President of Corporate Partnerships	
Senior Partnerships Director, Corporate PartnershipsMatt Rickoff	
Director, Corporate Partnerships	
Director, Corporate Partnerships	
ccount Executive, Corporate Partnerships	
2018 JACKSONVILLE JACHARS -	<u> </u>



### BIOGRAPHIES

### **OWNER SHAD KHAN**

## SHAD KHAN OWNER



**Shad Khan**, described in a Forbes magazine cover story in 2012 as the "New Face of the American Dream," saw his goal of owning an NFL team become reality on December 14, 2011, in a unanimous 32-0 vote by NFL owners in support of his purchase of the franchise. After closing on the purchase on January 4, 2012, Khan has been an active owner on NFL matters, a fan-friendly owner for the Jaguars and a tireless supporter for the continued advancement of the Jacksonville community, particularly its downtown.

A longtime leader and visionary in the automotive parts industry, Khan was familiar with Jacksonville long before purchasing the team. Jacksonville's port at one time was the United States' largest for automobile shipments, and Khan's fledgling business brought him to Jacksonville's Blount Island terminal to install his patented bumpers on the import vehicles.

Khan's passion for the National Football League also took root long before his entry into the league. His dream of one day owning an NFL team began while watching games with his fraternity brothers in the basement of the Beta Theta Pi house as a student at the University of Illinois. Through the success of his own business, his dream came true 40 years later.

In the globally hyper-competitive automotive parts industry, Flex-N-Gate was ranked in 2017 by *Automotive News* as the seventh-largest original equipment supplier in North America, 46th largest in Europe and the 33rd largest overall supplier in the world. Flex-N-Gate employs more than 23,000 people at 66 manufacturing facilities and nine product development and engineering facilities throughout Canada, the United States, Mexico, Argentina, Brazil and Spain. Flex-N-Gate's major product lines include complete bumper assemblies, mechanical assemblies, exterior plastic trim, aluminum and steel modular stamped body-in-white and chassis assemblies, and complex welded structural assemblies for the light vehicle market.

In March 2017, Flex-N-Gate Group further expanded its European presence by acquiring seven former Plastic Omnium businesses in Europe – four in France, one in Spain and two in Germany – thereby boosting the company's ability to serve European OEM customers with capabilities and technologies that will enhance Flex-N-Gate's existing international OEM relationships.

Today, Flex-N-Gate has a global footprint reaching from Canada to Argentina and from the United States into Europe and Asia. The company's clients include all of the major automotive manufacturers in North America, Japan and Europe. In 2007 Khan received the Minority Business Leadership Award from the National Minority Supplier Development Council and has continued to earn honors throughout the world for his example as a successful minority business owner, which extends to the NFL as in 2011 he became the first team owner of minority ethnicity in league history.

Khan was named in August 2016 as chairman of the NFL's influential Business Ventures Committee and joined the league's NFL Network Committee while maintaining his seat on two committees, Health and Safety as well as Finance. And his vision for international growth, both for his Jaguars and the NFL, has been celebrated throughout sports and business circles as he is the only team owner who made a long-term commitment to play one home game each season in the important London and UK markets. His initial four-year agreement to play one home game in each season from 2013 to 2016 was recently extended through 2020 with all games scheduled for Wembley Stadium, the national stadium of England.

In 2013, Khan complemented his sports club portfolio with his purchase of the London-based Fulham Football Club, which gained promotion earlier this year to the English Premier League. As chairman of Fulham, Khan is the only person in the world to own 100 percent of both an NFL club and an English Premier League team.

Then, in September 2016, Khan purchased full ownership of Four Seasons Hotel Toronto, regarded universally as one of the premier destinations in the luxury hotel segment anywhere in the world. The property, located in the fashionable Yorkville neighborhood, continues to be managed by Four Seasons Hotels and Resorts and deepens Khan's roots in Canada, where Flex-N-Gate operates 11 plants in Ontario.

Khan and his wife, Ann, are philanthropic leaders both in their newly adopted hometown of Jacksonville as well as in Illinois, where they met as students while attending the University of Illinois. Since early 2012, the Khans have focused their charitable giving in the Jacksonville community through the Jaguars Foundation.

Through the Foundation, they provided more than \$1.4 million in grants in 2012, \$1.6 million in 2013, \$1.7 million in 2014, \$2.1 million in 2015, \$2.5 million in 2016 and 3.1 million in 2017. These grants support children's and family programs, the NFL/Jaguars Play 60 youth fitness program, military and veterans, women's health issues, neighborhood revitalization and other NFL and team-related initiatives. The Foundation also donates more than 11,000 charitable tickets each season with an in-kind value of nearly \$500,000 annually.

In 2017, Khan and the Jaguars Foundation donated a total of 1,000 tickets for the team's playoff game vs. Buffalo. Khan donated 500 tickets to political and natural disaster refugees who are settled in Northeast Florida and an additional 500 tickets to displaced Puerto Ricans and their family members in communities throughout North and Central Florida.

Khan shares his passion for the American dream with his family, and he and his wife, Ann, have passed on their commitment to work and service to their two grown children, Tony and Shanna. Tony is the Jaguars' senior vice president for football technology and analytics.



Owner **Shad Khan** (right) and Executive VP of Football Operations **Tom Coughlin** (left) celebrate the team's playoff win over the Buffalo Bills. The victory marked the Jaguars first playoff win in Khan's tenure.

"It's a great feeling in many different ways. Not only in my tenure, but before that, we hadn't had much success. To be able to finally break through is a great sense of accomplishment ... I've had high expectations for six years. Expectations are the easy part. Delivering, that's the hard part. I think what's fun going forward is expectations, but then a high degree of confidence that we're going to deliver."

- Shad Khan on the 2017 season and his expectations going forward

"He knows he wants to win in this community and he's done that. He's been incredibly valuable to us on the league level [and] he's involved in a lot of different communities. There's not many things I don't want to speak to Shad about to get his perspective on. He's become an incredibly valuable owner in a short period of time."

- NFL Commissioner Roger Goodell on Shad Khan

"The Jaguars finished last season as AFC South Division champs and they were a win away from going to the Super Bowl. Fulham, of course, impressed with a promotion to the Premier League. When you look at the success and improvements of both of these two major sports franchises you realize the incredible talent and work ethic behind a man who came to the United States and turned himself into a billionaire living the American Dream."

- Forbes.com on Shad Khan

### MARK LAMPING

**PRESIDENT** 



Mark Lamping was named president of the Jacksonville Jaguars on February 13, 2012. Now in his 25th year as an executive in professional sports, Lamping became the Jaguars' first president since the end of the 1996 season. His career highlights include 13 years as a marketing executive with Anheuser-Busch, 14 seasons as president of Major League Baseball's St. Louis Cardinals and four years as CEO of New Meadowlands Stadium Company where he oversaw the construction and operation of MetLife Stadium. The New York Giants' 2012 Super Bowl victory enabled Lamping to become one of the few sports executives to have received both a Super Bowl ring and World Series Championship ring. Lamping earned his World Series ring as president of the St. Louis Cardinals following their 2006 championship season.

As president, Lamping oversees all business operations for the Jaguars in addition to managing other Shad Khan-driven initiatives including a master mixed use development planned for property adjacent to TIAA Bank Field. In 2013, Lamping was named as a non-executive board member of Fulham Football Club in London, Khan's English Premier League franchise, and he is involved with the expansion of the Riverside Stand at the team's stadium, Craven Cottage.

The Jaguars under Lamping's direction have completed a number of major fan-friendly enhancements to TIAA Bank Field including the installation of the world's largest video boards in 2014, the complete renovations of the US Assure Club, as well as the construction of the 5,500-seat Daily's Place amphitheater which opened in 2017. Again, this fall and continuing through the 2020 season, the Jaguars will play regular season home game each year at London's Wembley Stadium. Lamping also serves on the NFL Stadium Security and Fan Behavior Committee as well as the NFL Super Bowl & Major Events Advisory Committee.

Lamping previously served as president and CEO of the New Meadowlands Stadium Company, LLC beginning in 2008. The New Meadowlands Stadium Company was the joint venture formed between the New York Giants and the New York Jets to develop the \$1.6 billion stadium in East Rutherford, N.J. Lamping was responsible for managing the construction, sales, marketing and operation of MetLife Stadium, which opened in April 2010. MetLife Stadium is the only NFL stadium which is the home of two NFL teams. In addition to numerous awards, in both 2010 and 2011, Billboard magazine named MetLife Stadium as the highest grossing stadium in North America. Lamping also helped lead the successful bid to host the 2014 Super Bowl, which was the first Super Bowl played in an open-air stadium in a cold weather city.

Lamping was the president of the St. Louis Cardinals for 14 years, from September 1, 1994 until March 31, 2008. In addition to the club's 1996, 2000, 2001, 2002 and 2005 Central Division titles and 2004 National League Championship, the Cardinals earned their 10th World Championship in 2006. In 1999 and again in 2003, the Cardinals were honored by United Sports Fans of America as Major League Baseball's Fan Friendly Team for their superior efforts to make a day at the ballpark more affordable and enjoyable. In addition to managing the club's business and facility operations, Lamping led the Cardinals' new ballpark initiative, and on April 10, 2006, the Cardinals officially dedicated the new privately financed ballpark, Busch Stadium. The perfect ending to the inaugural season at new Busch Stadium was the Cardinals winning their 10th World Championship.

From 1989 to 1994 Lamping served as Anheuser-Busch's group director of sports marketing. In that position, he managed all domestic and international sports marketing activities for Anheuser-Busch's beer brands, including sponsorship agreements with the Olympics, FIFA World Cup and all major professional sports, including Major League Baseball, the National Football League, the National Hockey League and the National Basketball Association. Lamping also oversaw BudSports Productions, Anheuser-Busch's TV and radio sports production company.

Lamping joined Anheuser-Busch in 1981 in the company's Corporate Planning Executive Development Program. He then served in a variety of positions including district sales manager in Southern Illinois and Central Iowa, senior brand manager for new products and director of sales operations before being named group director of sports marketing in 1989.

Lamping currently serves on the boards of directors of the Jacksonville Chapter of the American Heart Association, Jacksonville Civic Council, Jacksonville Sports Council, JAXUSA Policy Council, Ronald McDonald House Charities of Jacksonville, Inc., and Special Olympics Florida Advisory Council. In 2015, Lamping was honored as Community Champion by the North Florida Chapter of the Multiple Sclerosis Society and received Community Connections' Florence N. Davis Award for Community Achievement. In addition, in 2017 Lamping was inducted into the First Coast Business

Hall of Fame and received the Living and Giving Award from the Juvenile Diabetes Research Foundation. While in St. Louis, Lamping was involved in a variety of charitable organizations, including board of directors, Habitat for Humanity and St. Louis Cardinals Community Fund; chairperson of the Make-A-Wish Foundation Golf Classic in 1997, 1998, and 1999; chairman of the St. Louis Archdiocese Catholic Charities 2000 and 2001 Christmas Appeal and he also served as a chairperson for Pope John Paul's 1999 visit to St. Louis.

In 1998, Lamping was honored as Man of the Year by the St. Louis chapter of Sudden Infant Death Syndrome Resources and received the James O'Flynn Award from St. Patrick's Center in recognition of his work to help the homeless in the St. Louis area. In addition, Lamping was the recipient of the Catholic Youth Council 2000 Community Achievement Award and the 2001 Marianist Youth Medal. Big Brothers and Big Sisters of St. Louis honored Lamping with its 2001 Legacy Award. In 2006 Lamping was presented the Gateway Leadership Award from the International Leadership Network. Lamping has been inducted into the Vianney High School Hall of Fame and was named 2000 Alumnus of the Year for outstanding achievement by Rockhurst University.

A St. Louis native, Lamping holds a Bachelor of Science degree in accounting from Rockhurst University in Kansas City, Mo. and a master's degree in business administration from Saint Louis University. Mark and his wife Cheryl have three children; Brian, Lauren, and Timothy.

### TOM COUGHLIN

EXECUTIVE VICE PRESIDENT OF FOOTBALL OPERATIONS



**Tom Coughlin** returned to the Jaguars in 2017, and in his first season back he directed the team's resurgence which resulted in its first division title since 1999. In becoming AFC South champions for the first time, the Jaguars finished 10-6 in the regular season for their first winning record since 2007, which was also their last playoff berth. The Jaguars' playoff wins against Buffalo and Pittsburgh put them in the AFC Championship game; their only previous AFC Championship game appearances were in 1996 and 1999, when Coughlin was their head coach.

Coughlin, who reports directly to Owner Shad Khan, was named executive vice president of football operations for the Jaguars on January 9, 2017. Now a veteran of 30 years in the NFL including 21 as a head coach, Coughlin ranks as the 12th-winningest coach in NFL history with an overall record of 182-157 (.537), including two Super Bowl championships.

Coughlin served as the inaugural head coach for the Jaguars for nine years (1994-2002). During that time, he accumulated a 68-60 regular season record and four playoff appearances, including two AFC championship games. Among many others, he tutored the four members of the Pride of the Jaguars – Tony Boselli, Mark Brunell, Fred Taylor and Jimmy Smith.

In 2016 Coughlin served as the NFL's senior advisor to football operations, a role he accepted after retiring from the New York Giants following the 2015 season.

The Waterloo, N.Y. native posted a 170-150 regular season record in 21 seasons as an NFL head coach, including nine years in Jacksonville and 12 with the New York Giants. Coughlin's 170 wins are the 12th-most in NFL history and his 12 wins in the playoffs rank seventh. Coughlin-led teams captured five division titles and nine playoff berths, and his overall postseason record was 12-7.

Coughlin led the Giants to two Super Bowl victories against the New England Patriots in Super Bowl XLII and Super Bowl XLVI, becoming the 13th coach in NFL history to claim multiple Super Bowl titles. He is also one of 20 head coaches with a perfect record in Super Bowl games.

Prior to joining the Giants, Coughlin coached the Jaguars for their first eight seasons after being named the franchise's first head coach on Feb. 21, 1994. The Jaguars' 72-64 overall record included a 4-4 mark in the playoffs during Coughlin's tenure.

Jacksonville quickly became the league's most successful expansion team as the first club to qualify for playoff appearances in four of its first five seasons. In 1996, the Jaguars got in the playoffs as a Wild Card and advanced to the AFC Championship game in just their second season as Coughlin was named NFL Coach of the Year by United Press International. The team won its first division title in 1998 and the following season Coughlin led the Jaguars to an NFL-best record of 14-2 and a second trip to the conference title game.

Prior to Jacksonville, Coughlin spent three seasons (1991-93) as head coach at Boston

College, where he was 21-13-1. In 1993, the Coughlin-led Eagles were ranked 12th in the USA Today/CNN coaches' poll and 13th by the Associated Press. He also coached Boston College's quarterbacks from 1981-83 including tutoring **Doug Flutie**, who would win the Heisman Trophy in 1984.

From 1988-90, Coughlin was the Giants wide receivers coach under **Bill Parcells**, and he was on the staff when the team won its second Super Bowl. He held the same position with the Green Bay Packers (1986-87) and the Philadelphia Eagles (1985-86).

Coughlin began his coaching career in 1968 as a graduate assistant at Syracuse, where he was a three-year letterman from 1965-67 under legendary head coach **Ben Schwartzwalder**. The former Orangeman competed in the same backfield as future College and Pro Football Hall of Famers **Larry Csonka** and **Floyd Little**. As a senior, Coughlin led Syracuse in both receptions and yards to help the Orange to an 8-2 record and the No. 12 national ranking. He later served as the school's quarterbacks and offensive backfield coach (1974-76) and offensive coordinator (1977-80).

In 1968 Coughlin graduated from Syracuse with a bachelor's degree in education, and in 1969 he received his master's in secondary education. In 2017 Coughlin was honored with the George Arents Award, which is Syracuse University's highest alumni honor, in addition to being recognized as one of 14 Atlantic Coast Conference Football Legends at the ACC Championship game in December.

Thomas Richard Coughlin was born on Aug. 31, 1946 in Waterloo, N.Y. He is the oldest of seven children. Coughlin and his wife, Judy, have two daughters, Keli and Kate; two sons-in-law named Chris; two sons, Brian and Tim; two daughters-in-law, Andrea and Susie; and 12 grandchildren: Emma Rose, Dylan, Shea, Cooper, Caroline, Marin, Wesley, Brennon, Clara, Walker, Ally and Hartley.

### E PA

### THE JAY FUND FOUNDATION

- Coughlin founded the Jay Fund Foundation in 1996, creating it in memory of Jay McGillis, a former Boston College student-athlete who played under Coughlin and tragically passed away in 1992 following a battle with leukemia.
- The mission and purpose of the Jay Fund is to help families tackle childhood cancer by providing comprehensive financial, emotional and practical support.
- Since 1996, the Jay Fund has helped more than 4,000 families and and given away over \$9 million in grants helping thousands of families in Northeast Florida and the New York/New Jersey Metropolitan Area.

### DAVID CALDWELL

GENERAL MANAGER



**David Caldwell** is in his sixth year as the general manager of the Jaguars after being named to the post on Jan. 8, 2013. A veteran of more than 20 years in the NFL, Caldwell spent five seasons (2008-12) with the Atlanta Falcons before joining the Jaguars. Previously with the Carolina Panthers and Indianapolis Colts, Caldwell was with teams that went to the playoffs in 13 of his first 17 NFL seasons in Carolina, Indianapolis and Atlanta. In 2017, the Jaguars made their first appearance in the postseason since the 2007 season and won the AFC South for the first time in franchise history. The team's trip to the AFC Championship was just the third in franchise history and the first since the 1999 season. Every player on the Jaguars roster was acquired during Caldwell's tenure with the team from 2013-18.

In the 2018 NFL Draft, the Jaguars selected DL **Taven Bryan** from the University of Florida with the first of seven draft picks. The team's 2018 free agency class, which was highlighted by the addition of 2017 first-team All-Pro guard **Andrew Norwell** from Carolina, also featured TE **Austin Seferian-Jenkins** from the New York Jets and WR **Donte Moncrief** from Indianapolis.

In 2017, Caldwell acquired a free agency class that was highlighted by the additions of Pro Bowl DE Calais Campbell from Arizona, CB A.J. Bouye from Houston and SS Barry Church from Dallas. Campbell set the franchise record with 14.5 sacks and was named a first-team All-Pro selection by the Associated Press, as well as the AFC Defensive Player of the Year at the annual NFL 101 Awards show. Bouye, who led the team and finished third in the NFL with six INTs, was named a second-team All-Pro selection and was named to his first career Pro Bowl. In total, the Jaguars had six players in the 2018 Pro Bowl, including Bouye, Campbell, DT Malik Jackson DE Yannick Ngakoue, CB Jalen Ramsey and OLB Telvin Smith.

In the 2017 NFL Draft, Caldwell directed the selection of seven players, including first-round RB **Leonard Fournette** from Louisiana State with the fourth overall pick, OL **Cam Robinson** from Alabama in the second round and DE **Dawuane Smoot** from Illinois in the third round. During his rookie campaign in 2017, Fournette rushed for

1,040 yards and nine TDs, while adding 302 receiving yards and one receiving TD during the regular season. In the postseason, Fournette rushed for 242 yards and four TDs, breaking the team's record for rushing TDs in the postseason.

In the 2016 NFL Draft, Caldwell chose seven players (six defensive), including first-round selection CB **Jalen Ramsey** from Florida State with the fifth overall pick, LB **Myles Jack** from UCLA in the second round and DE **Yannick Ngakoue** from Maryland in the third round. On Jan. 17, 2017, the Pro Football Writers of America announced that both Ramsey and Ngakoue were named to their All-Rookie Team for their 2016 performances. Ramsey became the first rookie in franchise history to register a pick-six and was also the first rookie to register an INT in back-to-back games. Ngakoue broke the team's rookie sack record with 8.0 in 2016, a mark that had stood for 20 seasons dating back to 1996 (**Tony Brackens** – 7.0). Ngakoue also became the fifth rookie in league history to register at least 8.0 sacks, 4 forced fumbles and at least one INT in a season. In 2017, Ramsey was named to his first Pro Bowl and was a first-team All-Pro selection after starting all 19 games and totaling 71 tackles, five INTs and 18 passes defensed, including the postseason. In 2017, Ngakoue was also named to his first Pro Bowl, and his 20.0 career sacks are the most by a Jaguars player through 32 career games in franchise history.

Caldwell's 2015 draft class, which was highlighted by third-overall pick DE **Dante Fowler Jr.**, who missed his rookie season with a knee injury, combined to appear in 62 games with 27 starts in 2015. Second-round RB **T.J. Yeldon** started all 12 games in which he appeared and third-round OL **A.J. Cann** filled in at RG for the injured **Brandon Linder** and started 13 of 14 games in 2015. Linder was signed to a five-year contract extension on July 25, 2017.

In the first round of the 2014 draft, Caldwell drafted QB Blake Bortles from Central Florida with the third overall selection, as well as WR Marqise Lee in the second round and OLB Telvin Smith in the fifth round. Bortles has started 61 of 62 games over the past four seasons, including all 16 games in 2015, 2016 and 2017. In 2017, OLB Telvin Smith was named an AP second-team All-Pro selection, and his 451 tackles are the most by a Jaguars player through four seasons in franchise history. Smith joins Carolina's Luke Kuechly and Baltimore's C.J. Mosley as the only three players to post at least 400 tackles, four forced fumbles, four fumble recoveries and five INTs since 2014.

Caldwell reshaped the roster in his first season with the Jaguars with 68 different players appearing on the active roster during the 2013 regular season, the thirdmost in the NFL, and 31 players finishing the season with the club that were not on the roster the previous season. Caldwell and his staff made 151 transactions from the preseason to the conclusion of the 2013 regular season during their opening campaign.

Caldwell served the 2012 season as the Falcons' director of player personnel where he was responsible for both college and pro scouting efforts under Falcons General Manager **Thomas Dimitroff**. Caldwell spent his first four seasons with the Falcons as the director of college scouting, overseeing Atlanta's area and regional scouts. His primary role was evaluating the hundreds of draft-eligible college players on an annual basis.

In Caldwell's five seasons in Atlanta, the Falcons advanced to the postseason four times and were the only NFC team to post five consecutive winning seasons. The Falcons had a 56-24 regular season record in Caldwell's tenure. Several of the players responsible for the Falcons' success were drafted during Caldwell's time including WR Harry Douglas (3rd round, 2008), DE Kroy Biermann (5th round, 2008), LB Sean Weatherspoon (1st round, 2010), WR Julio Jones (1st round, 2011) and RB Jacquizz Rogers (5th round, 2011). Eight rookies from the five draft classes started on opening day in 2012.

Prior to joining the Falcons, Caldwell spent 10 seasons (1998-2007) with the Indianapolis Colts under General Manager **Bill Polian**, helping to build a roster that claimed a victory in Super Bowl XLI and consisted of multiple Pro Bowl players drafted by the club. Caldwell was the western regional scout in his final two seasons with the Colts where he covered major college football conferences, including the Pac-10, Big 10 and Big 12. He joined the Colts in 1998 as an area scout and remained in that role for seven seasons, covering the Midwest and West Coast regions.

In September 2016, Caldwell and his wife, Joelle, chaired the 18th Annual Toast to the Animals, an event to raise money for the Jacksonville Humane Society that attracted more than 500 influential residents of the First Coast, including philanthropists, business leaders and professionals. Caldwell has served on the Board for the Jacksonville Humane Society for three consecutive years.

Caldwell graduated with a bachelor's degree in finance/business administration in 1996 from John Carroll University where he was a two-year letterman at outside linebacker and played from 1992-96. A native of Buffalo, N.Y., he and his wife have one son, David Michael II.

### DAN EDWARDS

SENIOR VICE PRESIDENT OF COMMUNICATIONS



**Dan Edwards** marks his 25th year with the Jaguars and his 35th season in the NFL in 2018. As the Jaguars' senior vice president of communications, he is responsible for the Jaguars' communications division which includes public relations, digital media content and broadcasting.

Edwards joined the Jaguars as executive director of communications in May 1994, bringing ten seasons of NFL experience with the Pittsburgh Steelers, the Miami Dolphins and the league office. He was promoted to vice president in 2003, when the Jaguars' community relations and internet content departments were added to his responsibilities, and to senior vice president in 2010. Edwards is one of six current Jaguars staff members who have been with the franchise since its first year in 1994.

Edwards began his NFL career as a public relations intern in the NFL office in New York after receiving a scholarship from NFL Charities. He spent the 1984 football season working in publicity for the Miami Dolphins, who played in Super Bowl XIX that year, before joining the Steelers.

During Edwards' nine years with the Steelers, the last seven as public relations director, the team's public relations staff received the Pete Rozelle Award from the Pro Football Writers of America. Edwards has worked with the NFL staff at 27 Super Bowls and one Pro Bowl.

Prior to entering the NFL, Edwards worked in professional baseball as an administrative assistant with the Eugene (Ore.) Emeralds, then a Class-A affiliate of the Cincinnati Reds. He played football and baseball for Montgomery College (Md.) before transferring to the University of Oregon.

Edwards received his undergraduate degree in business administration with a major in management from the University of Oregon, and a master's degree in sports administration/facility management from Ohio University. In 2004 he attended the NFL-Stanford Program for Managers at Stanford University, and for ten years he served as an adjunct professor in sport communication at the University of North Florida.

Edwards has served on the board of directors of Big Brothers Big Sisters of Northeast Florida and on the University of North Florida Sport Management Advisory Board. A member of the Leadership Jacksonville class of 2009, he and his wife Tricia have four children: sons Christian and Preston and daughters Danielle and Victoria. Christian works for the Indianapolis Colts and Preston works for the Carolina Panthers.

### **KELLY FLANAGAN**

SENIOR VICE PRESIDENT AND CHIEF FINANCIAL OFFICER



**Kelly Flanagan** was named the Jaguars' senior vice president, chief financial officer in Aug. of 2014 after joining the organization in 2012. A Jacksonville native, Ms. Flanagan is responsible for developing and leading the Jaguars' and related entities' financial and business planning and development strategies, including business analytics, corporate accounting and financial reporting and analysis. Her responsibilities include working closely with the leadership of London-based Fulham Football Club.

Flanagan has extensive experience in sports. Prior to joining the Jaguars, along with now Jaguars President **Mark Lamping**, she was a member of the executive team at the New Meadowlands Stadium, later MetLife Stadium, home to the New York Giants and New York Jets. Flanagan was involved during the construction and commissioning of the new stadium, ultimately being named controller and lead stadium finance representative to the venue's primary tenants and owners, the Giants and Jets.

Flanagan began her career as a member of the Entertainment & Media practice of

PricewaterhouseCoopers in New York City, where she consulted for both public and private sports and entertainment clients and obtained her C.P.A. license. She has been named a "Game Changer" by Sports Business Journal.

A graduate of Episcopal School of Jacksonville where she currently serves as a member of its Board of Trustees, Flanagan holds an M.S. in Sports Management from Columbia University in New York City and a bachelor's degree in accounting as well as an M.B.A. from the Ervin K. Haub School of Business at Saint Joseph's University in Philadelphia.

### CHAD JOHNSON

SENIOR VICE PRESIDENT OF SALES AND SERVICE AND CHIEF CONTENT OFFICER



Chad Johnson's role expanded in 2018 when he was named chief content officer, adding to his duties as senior vice president of sales and service. As chief content officer he is responsible for bringing together all company-wide content assets including events, production of shows and creative by serving as chairman of the content committee. He continues overseeing sales and revenues in all ticketing areas – including suites, premium seating, season tickets, and group and single game tickets – as well as the team's ticket service and operations departments and the fan experience group.

Johnson joined the Jaguars as vice president, sales in May of 2012, and was promoted to senior vice president, sales and service in February of 2013. His role expanded in 2017 with the addition of the new amphitheater as well as the adjacent flex field, known together as Daily's Place. Daily's Place provides a popular venue for a full year-round schedule of concerts and events, and Johnson's team is charged with all sales, programming and operations for those events. He also works closely with the sales team at Fulham Football Club.

Prior to joining the Jaguars, Johnson worked for the Miami Marlins as senior director, new ballpark sales. During his time with the Marlins he was responsible for the sales of premium seating, luxury suites and season tickets, and group ticket packages for the Marlins' new ballpark which opened in 2012.

Prior to joining the Marlins, Johnson served as senior vice president, sales and marketing for Sunrise Sports & Entertainment and the Florida Panthers Hockey Club. In that role he oversaw all ticket sales and service operations for all the entities associated with Sunrise Sports & Entertainment and the Florida Panthers, including suite sales and premium seating, as well as the club's marketing and broadcasting efforts.

Johnson joined Sunrise Sports & Entertainment in October of 2003 as vice president of sales & service, before being promoted in April of 2005. Prior to joining Sunrise Sports & Entertainment, Johnson spent five years with the Tampa Bay Lightning as director of sales.

Johnson, who is originally from Chicago, graduated from Augustana College in Rock Island, Ill. He made Jacksonville his home in July of 2012. Johnson and his wife MaryBeth live in Atlantic Beach with his daughter, Victoria.

### SCOTT MASSEY

SENIOR VICE PRESIDENT OF CORPORATE PARTNERSHIPS



**Scott Massey**, now in his seventh year with the Jaguars, is responsible for leading the organization's sponsorship sales team tasked with securing new corporate partners, as well as the service team that ensures existing partners receive significant value for their investment with the Jaguars. Massey joined the Jaguars in 2012 from the PGA TOUR.

In 2017 Massey's role expanded to include sponsorship sales efforts for the newlyopened Daily's Place. He negotiated the naming rights agreement with Daily's as well as founding partner sponsorships for the new venue, and his team also supports sales

efforts for the Jaguars annual game in London as well as Fulham Football Club in

Prior to the Jaguars, Massey spent nine years at the PGA TOUR as vice president of business development/title sponsor relations. Before moving into the title sponsor capacity, he managed several of the PGA TOUR's largest official marketing partnerships. Prior to joining the PGA TOUR, Massey previously held sales roles with several sports-related companies including International Management Group (IMG), golfweb.com and Quokka Sports.

Massey grew up in Boulder, Colo., and is a graduate of the University of Colorado where he earned his bachelor's degree in finance in 1987. He and his wife Nancy have two sons, Hanks and Davis.

### HUSSAIN NAQI SENIOR VICE PRESIDENT OF INTERNATIONAL DEVELOPMENT

Hussain Naqi, based in London, was named senior vice president of international development in October 2015. He oversees the Jaguars' brand development and sponsorship sales efforts in the United Kingdom, and is also responsible for driving synergies between the Jacksonville Jaguars and Fulham Football Club, which share common ownership under Owner Shad Khan.

Among the UK-based initiatives Naqi oversees are Union Jax, Jaguars Academy, Jaguars Coaching Academy, Jaguars Se7ens Cup, JagTag, Gridiron Grants, Reward Rows and University Scholarship.

Before moving to London, Naqi served in Jacksonville as senior vice president fan engagement, responsible for oversight of the Jaguars game day operations, in-stadium business operations, and non-NFL event business. In the 2014-15 NFL season, the Jaguars unveiled a \$63 million renovation to the stadium, featuring the spa pools on the north deck as well as the two largest video boards in the world. Naqi was responsible for the programming, activation and content development of these new game day elements, which resulted in a number-one overall fan experience ranking in the NFL, voted upon by season ticket members in the league's Voice of the Fan.

Naqi arrived in Jacksonville in 2013 following four years with the New Meadowlands Stadium Company in East Rutherford, N.J., where he served as vice president of business planning and general counsel at MetLife Stadium, the home of the New York Jets and New York Giants.

Naqi began his career in the sports industry in 1997 with the law firm of Covington and Burling in Washington, D.C., which led to a four-year stint with the National Football League, working in the league's Management Council. After leaving the NFL in 2002, Naqi was named assistant director of enforcement for the NCAA.

Naqi attended Cornell University, earning his bachelor's degree in Industrial and Labor Relations in 1997. In 2003, he returned to school to complete a joint Juris Doctor and Masters of Business Administration degree at Northwestern University. While at Northwestern's Kellogg School of Management, he developed a continuing education program for current and former NFL players to equip them with basic business skills during and after their playing careers.

Upon graduation, Naqi joined the Executive Development Program with Major League Baseball and the New York Mets, serving two years in that capacity. He is a member of the New York State Bar.

### **MEGHA PAREKH**

SENIOR VICE PRESIDENT AND CHIEF LEGAL OFFICER



**Megha Parekh** joined the Jaguars as vice president and general counsel on March 1, 2013. Now in her sixth year with the organization, she was named senior vice president and chief legal officer in 2016.

In her current role Ms. Parekh is responsible for oversight of all legal matters, including transactions, compliance, disputes, risk-management, government relations, and insurance, as well as people development and training, and information technology. Since joining the Jaguars, Ms. Parekh has worked on team-owner **Shad Khan's** acquisition of Fulham Football Club, the \$63 million public-private funded improvements to TIAA Bank Field in 2014, and the \$90 million project involving renovations to the US Assure Club in addition to construction and the 2017 opening of Daily's Place. Ms. Parekh also worked on the extension of TIAA Bank Field's naming rights and selection of a new food, beverage and merchandise provider for TIAA Bank Field.

Prior to joining the Jaguars, Ms. Parekh worked in the New York office of the law firm Proskauer, which is an international law firm known for its preeminent sports law group. During her time at Proskauer, she worked on public and private acquisitions and financings and securities offerings, including the acquisition of the Jacksonville Jaguars, the Houston Astros and the Cleveland Browns. While at Proskauer, Ms. Parekh also worked on a variety of matters including public and private company acquisitions and equity and debt financings.

Ms. Parekh was named in December 2012 and 2013 to Forbes Magazine's 30 Under 30 Sports List, which honored the country's top sports athletes and executives under the age of 30 who "represent the entrepreneurial, creative and intellectual best of their generation." More recently she has been selected for Sports Business Journal's 40 Under 40 list in 2018. Ms. Parekh has also been named a Woman of Influence (2014) and Ultimate Attorney (2016) since coming to Jacksonville.

Ms. Parekh joined Proskauer in 2009 after graduating magna cum laude from Harvard College and Harvard Law School. While in school she was a sports writer for The Harvard Crimson and served as an intern for baseball's Boston Red Sox. Ms. Parekh also serves on the board of the Florida Sports Foundation and works with Women in Sports and Events.

### PETER RACINE

SENIOR VICE PRESIDENT OF JAGUARS FOUNDATION AND COMMUNITY IMPACT



As senior vice president of Jaguars Foundation and Community Impact, **Peter Racine** oversees grant making, community outreach and other charitable initiatives on behalf of the Khan family and the team. The Foundation's mission is to support the community primarily through five major program areas: 1) children, youth and families, 2) military and veterans, 3) women's health and well-being, 4) youth football and the NFL Play 60 fitness and nutrition initiative, and 5) community and neighborhood revitalization.

Beginning his nonprofit career as a college volunteer at the Covenant House homeless and runaway youth shelter in New York City, Racine went on to help begin Covenant House shelters in Houston and Toronto, Canada. From 1987 to 1992, he and his spouse Kelly established and operated Covenant House's programs for street children in Honduras, where he served as executive director. Racine was featured on Dateline NBC for his work with young glue addicts and in Time Magazine for work on behalf of minors exploited by prostitution rings. Upon returning to the United States, Racine was hired as the first executive director of the Northeast Florida Exchange Club Center for the Prevention of Child Abuse, where he served until joining the Jaguars Foundation in September of 2000.

Racine has been a partner in various national and international initiatives, including the Community Partnership for Protecting Children in partnership with the Edna McConnell Clark Foundation; the Early Childhood Violence Prevention Project in partnership with the U. S. Centers for Disease Control and Prevention, University of Florida and Jacksonville Children's Commission; Outreach to Urban Street Children in partnership with the European Economic Community; the Sports Philanthropy Project in partnership with The Robert Wood Johnson Foundation; the JCCI JAX-2025 Community Visioning initiative; the Local Initiatives Support Corporation (LISC), Jacksonville's EPIC neighborhood revitalization initiative in partnership with The Community Foundation; the Jessie Ball duPont Fund and the City of Jacksonville's and the PROJECT 17 initiative to provide full-time athletic trainers in all 17 Duval County public high schools, in partnership with the NFL, Jacksonville Sports Medicine Program, Duval County Public Schools and other local partners.

In 2013, Racine won a Suncoast Regional EMMY® Award as executive co-producer of the "Jaguars Teen Talk...Game Plan for Success" television show, which was broadcast on all local independent stations, cable and network affiliates. In 2016, he was recognized at the Jacksonville Innovators in Education Awards ceremony for his work on behalf of Mr. Khan and the Jaguars Foundation in support of our military transitioning to civilian life with their educational needs, specifically through the aviation program at Jacksonville University, as well as other comprehensive support services.

Racine received his B.A. at Rutgers University in New Jersey, and his M.T.S. at Catholic Theological Union in Chicago. He and his spouse Kelly reside in Jacksonville.



**Larry Wilson** joined the Jaguars in January 2018 and is responsible for leading all facility operations for TIAA Bank Field and Daily's Place. His responsibilities include management of food and beverage operations, security, merchandise, private events sales for TIAA Bank Field as well as Daily's Place, and capital improvements execution.

Prior to joining the Jaguars, Wilson spent 23 years with SMG, the world's leading operator of venues including arenas, stadiums, convention centers and performing arts centers. Wilson began his career with SMG in 1993 at the Palm Springs Convention Center, and over 19 years he spent time in six cities as general manager.

In 2013, Wilson was promoted to regional vice president based in New Orleans, where he oversaw the operations for 22 facilities in 12 markets.

Wilson grew up in Memphis, Tenn., and graduated from the University of Memphis where he earned his bachelor's degree in sports management. He and his fiancé Amy live in Jacksonville Beach, and have two sons, Trace and Jack.



Daily's Place opened in May 2017 adjacent to TIAA Bank Field, the home of the Jacksonville Jaguars. A partnership between the Jaguars and the City of Jacksonville, the state-of-the-art facility's 5,500-seat amphitheater and indoor practice facility welcomed more than 200,000 attendees to events and concerts in 2017.

### **HEAD COACH DOUG MARRONE**

## DOUG MARRONE HEAD COACH

**Doug Marrone** was named the fifth head coach of the Jaguars on Jan. 9, 2017 after previously serving as the team's interim head coach for the final two games of the 2016 season. Marrone was originally hired as the team's assistant head coach-offense/offensive line coach on Jan. 20, 2015, following a two-year stint as the head coach for the Buffalo Bills (2013-14).

In his first full season as the team's head coach, Marrone finished the 2017 regular season with a 10-6 record, which was tied for the league's biggest win/loss improvement (+7) among first-year head coaches (tied with the Rams' **Sean McVay**). Marrone led the team to an AFC South division title, which was the team's first division title since winning the AFC Central in 1999. The Jaguars finished the 2017 season with the top-ranked rushing offense (141.4 yards per game) and the league's best pass defense (169.0 passing yards allowed per game) en route to their first playoff berth in a decade. Under Marrone's tutelage, the Jaguars hosted a playoff game for the first time in 18 years, defeating the Buffalo Bills, 10-3, in the AFC Wild Card. The team advanced to the AFC Championship for the first time since 1999 after defeating the Pittsburgh Steelers, 45-42, in the AFC Divisional round, ultimately falling to the New England Patriots, 20-24.

Marrone's 2017 squad featured six Pro Bowl selections (CB **A.J. Bouye**, DE **Calais Campbell**, DT **Malik Jackson**, DE **Yannick Ngakoue**, CB **Jalen Ramsey** and LB **Telvin Smith**), while Bouye (second-team), Campbell (first-team), Ramsey (first-team) and Smith (second-team) were all named to the AP All-Pro teams.

In 2016, Marrone's offensive line allowed 34 sacks, 17 fewer than the previous season (51) and 37 fewer than in 2014 (71). The Jaguars' 34 sacks allowed were the fewest sacks allowed by the team since it yielded 31 sacks in 2007. In 2017, the Jaguars set a franchise record with 24 sacks allowed.

In his first season with the Jaguars in 2015, Marrone helped the offensive line provide protection for QB **Blake Bortles**, who set single-season franchise records with 355 completions, 606 pass attempts, 4,428 yards and 35 touchdowns. In addition, Marrone's squad blocked for rookie RB **T.J. Yeldon**, who accounted for 740 rushing yards and 279 receiving yards in 2015, becoming the first Jaguars rookie to surpass 1,000 scrimmage yards since **Maurice Jones-Drew** (1,377) in 2006. Yeldon also placed third among AFC RBs in 2016 with 84.9 scrimmage yards per game.

Prior to joining the Jaguars, Marrone compiled a 15-17 mark as the head coach of the Bills, including a 9-7 mark in 2014, the team's most wins since 2004. He became only the third coach in Bills history to win 15 games in his first two seasons (Marv Levy, 19; Wade Phillips, 21). The Bills had six Pro Bowl selections during Marrone's two seasons.

The Bills had three different players with 60 receptions in 2014 for the first time in team history (**Fred Jackson**, 65; **Sammy Watkins**, 62; **Robert Woods**, 61) and the club produced six individual 100-yard receiving games. Watkins set team rookie records for receptions and receiving yards (982). The Bills ranked sixth in the NFL in 2014 with a plus-seven turnover differential.

In 2013, Marrone's offensive unit led the AFC and finished second in the NFL in rushing (144.2 avg.), while also leading the league with a 95.5 pct. red zone efficiency mark. Rookie quarterback **E.J. Manuel** started 10 games and set team rookie records for passing touchdowns (11) and completions (180).

Prior to joining the Bills, Marrone spent four seasons (2009-12) as the head coach of

JAX	COACHING	HISTORY		
Name (Years)	<u>W-L</u>	<u>W%</u>	Playoff W-L	<u>W%</u>
Doug Marrone* (2016-18)	11-7	.611	2-1	.667
Gus Bradley (2013-16)	14-47	.230	N/A	N/A
Mike Mularkey (2012)	2-14	.125	N/A	N/A
Mel Tucker^ (2011) Jack Del Rio (2003-11) Tom Coughlin (1995-2002)	2-14 2-3 68-71 68-60	400 .489 .531	N/A N/A 1-2 4-4	N/A .333 .500

<sup>\*</sup> Marrone was interim head coach for last two games in 2016

his alma mater, Syracuse, where he led the program to a 21-17 record in his final three seasons. He guided the Orange to an 8-5 mark in 2010 and 2012 and both seasons culminated with a New Era Pinstripe Bowl championship. The Orange set several school records in 2012, including total yards (5,681), passing yards (3,619) and first downs (300). Marrone earned the American Football Coaches Association (AFCA) Region 1 Coach of the Year honors in 2011 and was a finalist for the Liberty Mutual Coach of the Year Award.

Marrone spent seven seasons in the NFL (2002-08) before becoming a collegiate head coach. From 2006-08, Marrone served as the offensive coordinator for the New Orleans Saints. He directed an offense that led the NFL in total offense (391.5 avg. in 2006; 410.7 avg. in 2008) and passing yards per game (281.4 avg. in 2006; 311.1 in 2008) in two different seasons (2006-08). The Saints' offensive line held their opponents to the fewest sacks allowed in the NFL in 2006 (16) and tied for the fewest sacks in the NFL from 2006-08 with 52 despite leading the NFL with 1,868 passing attempts during that span. QB **Drew Brees** captured the NFL passing title in 2006 (4,418 yards) and 2008 (5,069) and became just the second passer in NFL history to eclipse 5,000 passing yards (**Dan Marino**, 1984).

Prior to Marrone's arrival in New Orleans, the franchise had never had a 4,000-yard passer or registered more than 5,700 yards of offense. Brees eclipsed 4,000 passing yards and the offense posted more than 5,700 yards in each of Marrone's three seasons with the Saints. The Saints established a team record with an NFL-best 6,264 yards of offense in 2006, 5,780 in 2007 (4th in the NFL) and led the NFL again in 2008 with 6,571 yards.

In Marrone's first season as an NFL offensive coordinator in 2006, LT **Jammal Brown** was voted to the All-Pro team and to the Pro Bowl in his first year at the position, while OG **Jahri Evans** was a unanimous All-Rookie selection. The Saints ranked fourth in the NFL in 2007 in total offense and set an NFL record for completions (440) and had franchise bests for passing first downs (222), attempts (652), touchdown passes (28) and completion percentage (67.5). In 2008, the Saints led the NFL in total offense while setting team records for points (463), total yards (6,571), net passing yards (4,977), touchdowns (57) and first downs (354).

Marrone was the offensive line coach of the New York Jets from 2002-05 and the team made two postseason appearances (2002, 2004) with him on the staff. In 2004, the Jets produced the NFL's third-best rushing offense (149.3 avg.) and **Curtis Martin** led the NFL with 1,697 rushing yards.

Before arriving in New York, Marrone served as tight ends/tackles coach at the University of Tennessee in 2001. He spent the 2000 season at the University of Georgia as offensive line coach after spending the previous five seasons (1995-99) at Georgia Tech where he was part of three consecutive bowl appearances. He was director of football operations for the Yellow Jackets in 1995 before coaching the tight ends in 1996 and offensive line from 1997-99.

Marrone began his coaching career in 1992 at Cortland (N.Y.) State as the school's tight ends coach before stints as the offensive line coach at U.S. Coast Guard Academy (1993) and Northeastern University in 1994. A native of Bronx, N.Y., Marrone was a sixth-round draft pick of the Los Angeles Raiders in 1986 and played two years in the NFL. He played with the Miami Dolphins in 1987 and with the Saints in 1989. He also had playing stints with Pittsburgh, Dallas and Minnesota before closing his career with the NFL Europe's London Monarchs from 1991-92. Marrone was a three-year letterman at Syracuse. He returned to Syracuse and graduated in 1991 with a degree in liberal arts.

Doug and his wife, Helen, have two daughters, Madeline and Annie, and a son, Mack.

	MARRONE'S COACHING (	MARRONE'S COACHING CAREER	
Year	School/Team	Position	
2017-18	Jacksonville Jaguars	Head Coach	
2015-16*	Jacksonville Jaguars	Asst. HC-Off./Off. Line Coach	
2013-14	Buffalo Bills	Head Coach	
2009-12	Syracuse	Head Coach	
2006-08	New Orleans Saints	Offensive Coordinator	
2002-05	New York Jets	Offensive Line Coach	
2001	Tennessee	Tight Ends/Tackles Coach	
2000	Georgia	Offensive Line Coach	
1997-99	Georgia Tech	Offensive Line Coach	
1996	Georgia Tech	Tight Ends Coach	
1995	Georgia Tech	Director of Football Operations	
1994	Northeastern	Offensive Line Coach	
1993	U.S. Naval Academy	Offensive Line Coach	
1992 SUNY Cortland		Tight Ends Coach	
* Marrone was interim head coach for last two games in 2016		st two games in 2016	

<sup>^</sup> Tucker was interim head coach for last five games in 2011

### **JOE DECAMILLIS**

SPECIAL TEAMS COORDINATOR



Joe DeCamillis is in his fourth season with the Jaguars (second season under Head Coach Doug Marrone) and in his 25th year coaching in the NFL.

In 2017, DeCamillis oversaw a midseason kicking change as K **Josh Lambo**, who was acquired by Jacksonville prior to the team's Week 7 matchup at Indianapolis, finished the season 19 of 20 on FGs (95 percent), including 12 of 12 at TIAA Bank Field. Lambo's 95 percent field goal percentage was the best mark in Jaguars single-season history among kickers with at least 10 FG attempts. P **Brad Nortman** landed a career-high 29 punts inside the 20, which was tied for the fifth-most in franchise history. DeCamillis' unit also converted on all three fake punt tries, one of which RB **Corey Grant** rushed 56 yards for a TD against the Los Angeles Chargers in Week 10. The special teams unit still found success despite being forced to use three different long snappers due to injury.

DeCamillis spent 2015-16 as the special teams coordinator for the Denver Broncos. In 2016, DeCamillis' unit ranked seventh in the NFL in both opponents' punt return average (6.8) and opponents' kickoff return average (20.2), while finishing 11th in the NFL in kick return average (22.9).

DeCamillis' units have accounted for 29 total kick return scores (18 PR, 11 KR) and 43 takeaways during his 24 seasons coaching special teams in the NFL.

Before returning to Denver, DeCamillis spent two seasons (2013-14) as Chicago's assistant head coach/special teams, instructing a unit that allowed a league-low 18.3 yards per kick return while generating two TD returns (1 PR, 1 KR) and three takeaways. In 2013, **WR Devin Hester** turned in one of the best seasons of his career under DeCamillis, posting his second-highest kickoff return average (27.6) and fourth-highest punt return average (14.2).

Prior to coaching with the Bears, DeCamillis served as special teams coordinator with Dallas from 2009-12. During that time, the Cowboys tied for the most punt return TDs (6) in the NFL, including a franchise-record three in 2010 by the rookie duo of **Dez Bryant** (two) and **Bryan McCann** (one).

As Jacksonville's special teams coach from 2007-08, DeCamillis' coverage unit ranked second in the NFL in average opponent field position after kickoffs (25.3-yard line) with 34 opponent returns being downed inside the 20-yard line.

DeCamillis had a 10-year run coaching special teams for the Atlanta Falcons (1997-2006)—the first seven years under Head Coach **Dan Reeves**, for whom he worked for in his first two NFL coaching roles with the Broncos and Giants.

He coached special teams for the Giants from 1993-96, as the club accounted for the fourth-most kick return scores (six) in the NFL during that period. RB **David Meggett** tied for second in the league with three punt return TDs during his final two years with the Giants (1993-94), ranking fourth in the NFL with his 11.3-yard punt return average in that two-year span.

An all-state quarterback and wrestler at Arvada (Colo.) High School, DeCamillis went on to become an All-American wrestler at the University of Wyoming. DeCamillis, who was born on June 29, 1965, is married to Dana, and the couple has two daughters, Caitlin and Ashley.

CH ST	DECAMILLIS' COACHING CAREER		
Year	School/Team	Position	
2017-	Jacksonville Jaguars	Special Teams Coordinator	
2015-16	Denver Broncos	Special Teams Coordinator	
2013-14	Chicago Bears	Asst. Head Coach/Special Teams	
2009-12	Dallas Cowboys	Special Teams Coordinator	
2007-08	Jacksonville Jaguars	Special Teams Coordinator	
1997-2006	Atlanta Falcons	Special Teams Coordinator	
1993-96	New York Giants	Special Teams Coordinator	
1991-92	Denver Broncos	Defensive Quality Control	
1990	Denver Broncos	Administrative Assistant	
1989	Denver Broncos	Assistant to GM & Head Coach	

### NATHANIEL HACKETT

### OFFENSIVE COORDINATOR



**Nathaniel Hackett** is in his second full season as Jacksonville's offensive coordinator, initially assuming the role during Week 9 of the 2016 season. He originally joined the Jaguars on Jan. 29, 2015 when he was hired as the team's quarterbacks coach. Hackett has served as offensive coordinator under Doug Marrone for a total of six seasons.

In 2017, the Jaguars offense relied heavily on the running game, as the team led the league in rushing (141.4 yards/game) for the first time in franchise history. RB **Leonard Fournette**, the fourth overall selection in the 2017 NFL Draft, was the team's lead back as he finished his rookie campaign with 268 carries (rookie franchise record) for 1,040 yards and nine rushing TDs. In addition to five 100-yard rushing games, Fournette also became only the second rookie running back in Jaguars history, and first since **Fred Taylor** in 1998, to eclipse 1,000 rushing yards. He also contributed through the air, hauling in 36 receptions for 302 yards and one TD. Overall in 2017, Fournette recorded 304 touches for 1,342 all-purpose yards and 10 TDs.

The 2013 Jaguars allowed a franchise single-season low 24 sacks, which was tied for the third-fewest in the league and was 10 fewer than the unit allowed in 2016. In QB **Blake Bortles'** first complete season in Hackett's system, the fourth-year QB threw for 3,687 yards on 315-of-523 passing and set a career high with a 60.2 completion percentage, while adding 21 TDs to 13 INTs. Bortles finished the season 30 of 53 passing in the red zone for 220 yards, 18 TDs, zero INTs and a QB rating of 106.1, which was the sixth-best red zone passer rating in the NFL (min. 50 pass attempts). In regular season and postseason games, Jacksonville was first in red zone scoring percentage (94.8). Overall, the Jaguars finished fifth in the NFL in points per game (26.1) under Hackett's tutelage.

Hackett took over as the offensive coordinator and play-caller in Week 9 of the 2016 season, and the Jaguars improved their rankings in a number of offensive categories under Hackett's direction, including time of possession (30th to 13th), goal-to-go efficiency (15th to fourth) and red zone efficiency (16th to fifth). The Jaguars rushing attack made impressive strides under Hackett's control, improving from 30th (72.6) to fifth (124.8), in rushing yards per game, 26th (3.79) to 13th (4.35) in yards per rush and from 32nd (38) to first (112) in rushes of four-plus yards.

The Jaguars offense was also much improved in 2016, giving up 34 sacks, which was 17 fewer than 2015 (51) and 37 fewer than in 2014, before Hackett and Marrone arrived in Jacksonville. The Jaguars finished the 2016 season with a 60.0 pct. in the red zone, the franchise's best mark in six seasons and the second-highest pct. since 2002.

In 2016, Bortles completed 368 of 625 passes (58.9 comp. pct.) for 3,905 yards, 23 TDs and 16 INTs, while totaling 359 rushing yards and three rushing TDs on 58 carries (6.2 rush avg.). Over the past two seasons, Bortles joined Packers QB **Aaron Rodgers** (2009-10) as the only players in NFL history to throw for 3,900-plus passing yards, 20-plus passing TDs and rush for at least 300 yards in back-to-back seasons.

Under Hackett's tutelage as the quarterbacks coach in 2015, Bortles set single-season franchise records in passing touchdowns (35), passing yards (4,428), completions (355), and attempts (606). He also broke franchise marks with 72 completions of 20-plus yards and passing TDs in 15 consecutive games (Weeks 1 – 16). Bortles became the youngest of only three NFL players to record 4,000 passing yards, 35 passing touchdowns and 300 rushing yards (310) in a single season, joining **Daunte Culpepper** (4,717-39-406) in 2004 and **Steve Young** (4,170-36-454) in 1998. In addition, Hackett helped Bortles join Dan Marino (48) in 1984 and **Matthew Stafford** (41) in 2011 as the only NFL QBs age 23-or-younger to throw for at least 35 touchdowns in a single season.

	HACKETT'S COACHING CAREER	
Year	School/Team	Position
2016-	Jacksonville Jaguars	Offensive Coordinator
2015-16	Jacksonville Jaguars	Quarterbacks Coach
2013-14	Buffalo Bills	Offensive Coordinator
2011-12	Syracuse	Offensive Coordinator/TEs
2010	Syracuse	QBs/Passing Game/TEs
2008-09	Buffalo Bills	Offensive Quality Control
2006-07	Tampa Bay Buccaneers	Offensive Quality Control
2003-05	Stanford	Coordinator's Assistant
2003	U.C. Davis	Asst. Linebackers Coach

Prior to joining the Jaguars, Hackett directed a Bills offense in 2014 that finished with an 86.0 passer rating, the highest for a Bills team since 2002. The Bills tallied 33 plays of 25-plus yards, the sixth-most in the NFL and the most for a Bills team since 2000. Bills QBs combined for only 13 interceptions, the third-fewest in franchise history, and rookie WR **Sammy Watkins** set team rookie records in 100-yard games (four), receiving yards (982) and receptions (65). QB **Kyle Orton** posted a career-best 64.2 completion percentage, the third-highest in franchise history, and an 87.8 passer rating (second-highest of his career).

In his first year as an NFL offensive coordinator in 2013, Hackett oversaw an offense that featured rookie QB **E.J. Manuel** and the running back duo of **Fred Jackson** and **C.J. Spiller**. The Bills ranked second in the NFL and first in the AFC with a 144.2-yard rushing average while ranking second in the AFC with 56 rushes of 10-plus yards. The Bills led the NFL with a 95.5 percent red zone scoring mark. Manuel started 10 games and set franchise rookie records for passing touchdowns (11) and completions (180). Rookie WR **Robert Woods** ranked fifth among all rookies with 40 receptions for 587 yards and three touchdowns.

Hackett joined the Bills after three years at Syracuse working under Marrone. Hackett served as offensive coordinator and quarterbacks/tight ends coach from 2011-12 after spending the 2010 season as quarterbacks/passing game/tight ends coach. Under his direction, the Orange set numerous records in 2012 including total offense (6,188 yards), yards per game (476.0), passing yards (3,757), touchdown passes (26), completions (295) and first downs (328). Syracuse featured a 3,000-yard passer, 1,000-yard rusher and 1,000-yard receiver in 2012 for the first time in school history while eclipsing 500-plus yards of offense in seven games. He tutored All-America QB **Ryan Nassib**, who finished his career with a school-record 9,190 passing yards, 791 completions and 1,312 attempts while ranking second with 70 touchdown passes.

Prior to joining Syracuse, Hackett served four seasons as an offensive quality control coach in the NFL. He spent two seasons each with Buffalo (2008-09) and Tampa Bay (2006-07). He began his coaching career at his alma mater, U.C. Davis, in 2003 where he served as assistant linebackers coach. He worked as an assistant to the offensive and defensive coordinators at Stanford from 2003-04. In Dec. of 2004, he accepted the position of linebackers coach at Western Michigan, but returned to Stanford after he was hired as the specialists coach and recruiting coordinator.

Hackett was a four-year letterman at U.C. Davis, where he played linebacker and served as the team's long snapper from 1999-2002. The Aggies reached the playoffs in each of his four seasons, finishing with a combined 41-9 record. He won the George Belenis Award in 1998 as the team's Most Outstanding Redshirt and the "Aggie Pride" Award in 2002 as a senior. Hackett, the son of former NCAA and NFL coach Paul Hackett, was born on December 19, 1979 in Fullerton, Calif. He is married to the former Megan Baumgartner and they have two sons, Harrison and London, and two daughters, Briar and Everly.

TOM MYSLINSKI

STRENGTH AND CONDITIONING COORDINATOR



**Tom Myslinski** is in his seventh season with the Jaguars after being named strength and conditioning coordinator on Jan. 27, 2012. Myslinski played nine seasons as an offensive lineman in the NFL, including one season as a guard on the Jaguars' 1995 inaugural team, and spent three seasons as the strength and conditioning coach for the Cleveland Browns.

Myslinski spent two seasons on the collegiate level, serving as the strength and conditioning coach for football at North Carolina in 2011 and Memphis in 2010. He was responsible for planning and designing the interior of a \$3 million, 13,000-square-foot weight room at Memphis. Myslinski was instrumental in maintaining a 92 and 88 percent start rate throughout his last two seasons.

A native of Rome, N.Y., Myslinski previously served three seasons (2007-09) with the Browns as the head strength and conditioning coach. He was the club's assistant

	MYSLINSKI'S COACHING CAREER	
Year	School/Team	Position
2012-	Jacksonville Jaguars	Strength & Conditioning Coord.
2011	North Carolina	Strength & Conditioning Coach
2010	Memphis	Strength & Conditioning Coach
2007-09	Cleveland Browns	Strength & Conditioning Coach
2005-06	Robert Morris	Strength & Conditioning Coach
2004	Cleveland Browns	Asst. Strength & Conditioning Coach

strength and conditioning coach in 2004 and also worked for the Browns on a parttime basis in 2003. He spent two seasons (2005-06) as head strength and conditioning coach at Robert Morris.

A fourth-round draft pick of Dallas in 1992, Myslinski played in 60 games with 25 starts including stints with Washington (1992), Buffalo (1993), Chicago (1993-94), Jacksonville (1995), Pittsburgh (1996-97, 2000-01), Indianapolis (1998) and Dallas (1999).

While playing in the NFL, Myslinski served as a volunteer assistant strength and conditioning coach at the University of Pittsburgh from 1998-2001, working primarily with offensive and defensive linemen. Prior to his stint at Pittsburgh, he spent 1996 as the volunteer strength and conditioning coach at the University of North Florida, where he assisted on all aspects of physical and mental development with the school's student-athletes. He also has served as a martial arts consultant to numerous collegiate athletic programs.

Myslinski developed and patented the "Tunch Punch Ladder" hand agility pad and has trained under offensive line guru **Tunch Ilkin**, who is the developer of the Tunch Punch system, which is used extensively by offensive line coaches throughout the NFL. He has co-authored peer-reviewed research articles on the workload monitoring cycle and the development of strength and power using heavy chains and bands in addition to weights.

Myslinski is a Registered Strength and Conditioning Coach by the National Strength and Conditioning Association (NSCA) and served as an adviser on the organization's Coaching Performance Committee and Human Performance Center. In addition, he was a member of the inter-association task force with the National Athletic Training Association (NATA) for preventing sudden death in collegiate conditioning sessions.

Myslinski earned all-conference honors at the University of Tennessee and earned eight varsity letters including four in football and four in track and field. He started at guard for back-to-back SEC championship teams (1989-90) and was also a member of the Volunteers' 1991 NCAA Champion track and field team. He earned a Bachelor of Science degree in kinesiology in 1992 and was a two-time Academic All-SEC member. He later earned his master's degree from the University of Pittsburgh in exercise physiology. Myslinski and his wife, Amy, have three children: Thomas, Emily and Michael.



**DEFENSIVE COORDINATOR** 



**Todd Wash** is in his third season as the team's defensive coordinator. Wash originally joined the team as the defensive line coach on Jan. 28, 2013 before being promoted to defensive coordinator entering the 2016 season.

In 2017, Wash oversaw one of the premier defenses in the NFL and was named Coordinator of the Year by *The Sporting News*. Jacksonville's defense finished the season ranked first in yards per play (4.61) and passing yards per game (169.9), second in points per game (16.8) and red zone TD percentage (39.3 percent) and fourth in third down percentage (33.6 percent). The unit finished the season with 33 takeaways, which set a franchise record. In addition, the team's 55 sacks were the second-most in franchise history only trailing the 1999 season (57).

The defense was led by six Pro Bowlers on all three levels of the defense with DE Calais Campbell, DL Malik Jackson, LB Telvin Smith, CB A.J. Bouye and CB Jalen Ramsey. Campbell and Ramsey were also both recognized as members of the AP All-Pro First Team.

E P	WASH'S COACHING CA	REER
Year	School/Team	Position
2016-	Jacksonville Jaguars	Defensive Coordinator
2013-15	Jacksonville Jaguars	Def. Line Coach/Run Game Coord.
2011-12	Seattle Seahawks	Defensive Line Coach
2008-10	Tampa Bay Buccaneers	Defensive Line Coach
2007	Tampa Bay Buccaneers	Defensive Quality Control
2005-06	North Dakota State	Defensive Line Coach
2004	Missouri Southern State	Defensive Coordinator/LBs
2002-03	North Dakota State	Defensive Line Coach
2000-01	Nebraska-Kearney	Defensive Coordinator
1997-99	Fort Lewis College	Head Coach/Def. Coordinator
1996	Fort Lewis College	Defensive Line Coach

The Jaguars defensive line emerged as one of the most productive pass rushing units in 2017 as the team finished with 55 sacks, second in the NFL, and had four players register at least eight sacks (Campbell – 14.5, Ngakoue – 12.0, Jackson – 8.0 and Fowler Jr. – 8.0). The teams' 55 sacks were the second most in franchise history trailing the 1999 season (57).

The Jaguars had the NFL's best passing defense in the regular season, holding opponents to a 68.5 passer rating and allowing just 169.9 net passing yards per game, both the fewest in the NFL. Bouye led the group with six INTs and 19 passes defensed, while Ramsey recorded four INTs and 17 passes defensed. Both starting safeties, **Barry Church** and **Tashaun Gipson**, recorded four INTs apiece, combined for 15 passes defensed and were third and fifth, respectively, on the team in tackles.

Smith led the team in tackles with 102 (76 solo) and also recorded 12 tackles for a loss, one sack, three INTs (one INT-TD), five passes defensed, one forced fumble and two fumble recoveries, one of which he returned for a score. Second-year LB **Myles Jack** finished second on the team in tackles with 90 (66 solo) and played his best football in the playoffs, finishing the 2018 postseason with 19 tackles (16 solo), one sack, one forced fumble, one fumble recovery, three passes defensed, two tackles for a loss and one INT. Myles Jack wasn't down.

Wash's defense displayed continued improvement throughout the 2016 season. His unit finished the year ranked sixth overall in yards per game allowed, including 215.3 yards passing allowed that was fifth in the NFL. In addition, the Jaguars' front seven limited opponents to 3.82 yards per carry, which was tied for sixth-best in the league. The Jaguars finished particularly strong, tallying the most passes defensed in franchise history during the months of December and January (32), and a franchise-best 13 passes defensed against Tennessee in Week 16. Jacksonville's defense also had 80 tackles for loss, fourth in the NFL, while Smith set a career high with 14 stops behind the line of scrimmage. On third downs, Wash's troops finished the season with an impressive 37.1 third down percentage, which ranked eighth in the NFL, including a dominant 7.7 (one for 13) percent against Denver in Week 13.

Wash also mentored two record-breaking rookies in Ramsey and Ngakoue. Ngakoue broke the single-season Jaguars rookie record when he posted 8.0 sacks. He joined LB Tamba Hali, LB Terrell Suggs, LB Julius Peppers and LB Charles Haley as the only rookies in NFL history to post 8.0 sacks, four forced fumbles and at least one INT. Ramsey also posted a standout rookie campaign under Wash, as the shutdown corner led all NFL rookies with 14 passes defensed. Ramsey joined CB Marcus Peters as the only rookie CBs over the last eight seasons to register 50 tackles, one pick-six and one forced fumble during their inaugural year. Ramsey, who held receivers to 50 or fewer receiving yards in coverage in 10 of 16 games, was tasked with following the opponents' number one wideout on six occasions.

In 2015, the team ranked 15th (106.8) in opponent rushing yards per game, an improvement from 27th (127.1) in 2014. The Jaguars also ranked fifth in opponent rushing average (3.68), up from 12th (4.07) in 2014. In addition, DL Jared Odrick led the team with 5.5 sacks, while DE Andre Branch and DT Roy Miller III had 4.0 sacks apiece. Jacksonville's defense tied for the NFL's fourth-most sack-fumbles (8.0) in 2015.

Wash has also tutored a productive pass rush. The Jaguars ranked sixth in the NFL with 45.0 sacks in 2014, the fourth-most in franchise history and most since 2005. Among the 45.0 sacks, 37.0 were credited to defensive linemen. The Jaguars forced five fumbles in Week 12 at Indianapolis, the most in single game franchise history. Sixth-year DT Sen'Derrick Marks had the best statistical season of his career, totaling 8.5 sacks, 15 tackles for loss and 16 QB hits. Veteran DE Chris Clemons registered eight sacks and second-year DE Ryan Davis notched a career-high 6.5 sacks. In Wash's first year with the Jaguars in 2013, the club improved its sack total from 20.0 in 2012 to 31.0 and totaled 19.0 sacks in the last seven games.

Wash coached the Seahawks defensive line from 2011-12 and helped the unit rank sixth in the NFL in yards per game (319.2), third in fewest points allowed (17.5), first in opponents passer rating (73.2) and fifth in takeaways (62) during that span. The Seahawks registered an 11-5 regular season record in 2012, the third-best mark in franchise history, and advanced to the divisional round of the playoffs. The Seahawks led the NFL by allowing a franchise-record low 15.3 points per game and ranked fourth in total defense (306.2 yards per game).

Wash entered the NFL coaching ranks with the Buccaneers, where he spent four seasons (2007-10), serving the last three as defensive line coach. Prior to joining the Buccaneers, Wash had two stints (2002-03, 2005-06) as an assistant coach at his alma mater, North Dakota State. While with the Bison, Wash coached the defensive line and coordinated the run defense. In between appointments at NDSU, he spent the 2004 season as defensive coordinator/linebackers coach at Missouri Southern State. Wash began his coaching career at Fort Lewis College in 1996 as defensive coordinator and was promoted to head coach/defensive coordinator for three seasons (1997-99). He worked as defensive coordinator at Nebraska-Kearney from 2000-01.

A two-time All-North Central Conference outside linebacker at North Dakota State, Wash played on two national championship teams with the Bison in 1988 and 1990. A preseason All-American and team captain in 1991, he had a tryout as an undrafted rookie with the Houston Oilers in 1992. He holds two degrees from NDSU, including a bachelor's degree in physical education (1994) and a master's in athletic administration (1996).

Wash, born July 19, 1968, and his wife, Darci, have two daughters, Alyssa and Jenae, and one son, Marcus. Darci was an All-America basketball player at NDSU and played on three national championship teams. She was inducted into the Bison Athletic Hall of Fame in 2012.



Mark Collins was hired as the team's linebackers coach on Jan. 26, 2017 and is in his second season with the club and ninth in the NFL.

In 2017, Collins' unit produced the team's top two tacklers, as LB **Telvin Smith** led the team in tackles with 102 (76 solo) and also recorded 12 tackles for a loss, one sack, three interceptions (one INT-TD), five passes defensed, one forced fumble and two fumble recoveries, one of which he returned for a score. Second-year LB **Myles Jack** finished second on the team in tackles with 90 (66 solo) and played his best football in the playoffs, finishing the postseason with 19 tackles (16 solo), one sack, one forced fumble, one fumble recovery, three passes defensed, two tackles for a loss and one INT. Myles Jack wasn't down.

As the Jets outside linebackers coach in 2016, Collins oversaw the development of rookie OLB **Jordan Jenkins** and the progression of fourth-year OLB **Sheldon Richardson**, who won Defensive Rookie of the Year honors in 2013 and earned a Pro Bowl appearance in 2014. In his first season, Jenkins totaled 40 tackles (22 solo), including 2.5 sacks, while Richardson led the team with 13 tackles for loss and finished the year with 62 total tackles (38 solo).

In his first year with the Jets in 2015, Collins oversaw a unit in which four different OLBs registered sacks, led by rookie third-round selection **Lorenzo Mauldin** (4.0). Mauldin registered all of his sacks after Week 8, finishing with the most by a Jets rookie since 2012. Richardson, in his third season, registered 5.0 sacks, his second consecutive season with at least 5.0 sacks. Veteran OLB **Calvin Pace** added 3.0 sacks, his eighth consecutive season totaling at least 3.0 sacks.

Prior to joining the Jets, Collins spent four seasons with the Atlanta Falcons from 2010-14, serving as a defensive assistant from 2010-13 and working with the outside linebackers in 2014. While serving as the defensive assistant (2010-13), Collins assisted with the defensive line and a run defense that registered a tackle for loss once every 10.2 rushing attempts.

Before entering the NFL coaching ranks, Collins spent 11 seasons at the collegiate level, with stops at Louisiana–Monroe, Georgia, Georgia Southern, Elon and Michigan after getting his start in coaching at his alma mater, East Tennessee State.

In 2009, Collins served as the safeties coach at the University of Louisiana-Monroe after a two-year stint at the University of Georgia. From 2007-08, Collins spent two seasons at the University of Georgia as a graduate assistant. During one season at Georgia, the Bulldogs finished the season as the No. 2-ranked team in the final Associated Press poll.

In 2006, Collins worked at Georgia Southern as the outside linebackers coach and tutored AFCA first-team All-American **John Mohring**, while also working with the special teams units for the Eagles. In 2005, Collins served as a defensive coordinator at Elon University, helping the Phoenix defense finish with the third-best total defense in the Southern Conference. From 2003-04, Collins worked at the University of

	COLLINS' COACHING CAREER	
Year	School/Team	Position
2017-	Jacksonville Jaguars	Linebackers Coach
2015-16	New York Jets	Outside Linebackers Coach
2014	Atlanta Falcons	Outside Linebackers Coach
2010-13	Atlanta Falcons	Defensive Assistant
2009	Louisiana-Monroe	Safeties Coach
2007-08	Georgia	Graduate Assistant
2006	Georgia Southern	Linebackers Coach
2005	Elon	Defensive Coordinator
2004	Michigan	Offensive Line Coach
2003	Michigan	Assistant Linebackers Coach
2002	East Tennessee State	OLBs/Special Teams Coordinator
2001	East Tennessee State	DL/Special Teams Coordinator
2000	East Tennessee State	Outside Linebackers Coach
1999	East Tennessee State	Assistant Defensive Backs

Michigan and helped the Wolverines win two consecutive Big Ten championships and make back-to-back Rose Bowl appearances. Collins served as the assistant linebackers coach in 2003 and coached the offensive line in 2004.

Following his playing career, Collins spent four seasons at his alma mater, East Tennessee State, serving as the assistant defensive backs coach (1999), outside linebackers coach (2000), defensive line coach/special teams coordinator (2001) and outside linebackers coach/special teams coordinator (2002).

Collins, a native of Sault Ste. Marie, Mich., is a 1998 graduate of East Tennessee State where he earned a bachelor's degree in finance. As a four-year starter at DE and OLB, Collins won the John Robert Bell Award, given to the player who displays intensity, loyalty and work ethic, and was the team's captain in 1997. Collins was also a National Football Foundation College Hall of Fame Scholar in 1995-96.

JOE DANNA
ASSISTANT SECONDARY COACH

**Joe Danna** was hired as the assistant secondary coach on January 23, 2017 and is in his second season assisting with the club's defensive backs. He is in his 11th season of coaching in the NFL.

In 2017, the Jaguars had the NFL's best passing defense, holding opponents to a 68.5 passer rating, the lowest mark in the NFL, and allowing just 169.9 net passing yards per game, the fewest in the NFL. CB **A.J. Bouye** led the group with six INTs and 19 passes defensed, while CB **Jalen Ramsey** recorded four INTs and 17 passes defensed sthey both earned their first career Pro Bowl berths. SS **Barry Church** and FS **Tashaun Gipson** recorded four INTs apiece, combined for 15 passes defensed and were third and fifth, respectively, on the team in tackles.

While Danna served as defensive backs coach with the Jets in 2016, CB Marcus Gilchrist and CB Marcus Williams tied for the team lead with two INTs apiece. The unit also saw six players finish with at least five passes defensed, including Williams (six), S Calvin Pryor (six), CB Buster Skrine (six), CB Darryl Roberts (six), CB Darrelle Revis (five) and CB Juston Burris (five).

In 2015, Danna joined the New York Jets as the defensive backs coach and helped Williams lead the team in INTs, picking off six passes despite playing in fewer than 27 percent of the defensive snaps. Pryor registered career highs in tackles (71) and passes defensed (six) during the 2015 season. Revis, who returned to the club in 2015, registered nine takeaways (five interceptions and four fumble recoveries), the most of any CB in the league and his most INTs since 2009. Danna's unit tripled its INT total from the previous season, as the defensive backs produced all 18 of the team's INTs in 2015 (fifth-most in the NFL), improving their 2014 total of six (tied for 30th).

In 2008, Danna secured his first coaching opportunity in the NFL with the Atlanta Falcons, where he served as a defensive assistant for two seasons (2008-09). Danna then spent the following two seasons (2010-11) with the Miami Dolphins as the assistant defensive backs coach before returning to Atlanta as the defensive backs coach for the 2012-14 seasons.

From 2006-07, Danna served stints at Georgia Southern (2006) and James Madison University (2007), serving as the defensive backs coach with both collegiate programs. After his playing career, Danna served as a graduate assistant for two seasons at his alma mater, Central Michigan. As a graduate assistant, Danna spent the 1999-2000 seasons as the assistant defensive backs coach while also assisting with recruiting,

	DANNA'S COACHING CAREER	
Year	School/Team	Position
2017-	Jacksonville Jaguars	Assistant Secondary Coach
2015-16	New York Jets	Defensive Backs Coach
2012-14	Atlanta Falcons	Defensive Backs Coach
2010-11	Miami Dolphins	Assistant Defensive Backs Coach
2008-09	Atlanta Falcons	Defensive Assistant
2007	James Madison	Defensive Backs Coach
2006	Georgia Southern	Defensive Backs Coach
2005	Central Michigan	Wide Receivers Coach
2003-04	Central Michigan	Safeties Coach
2002	Central Michigan	Wide Receivers Coach
2001	Georgia	Graduate Assistant
1999-2000	Central Michigan	Graduate Assistant

scouting, weight training, conditioning and video coordination. In 2001, Danna served as the graduate assistant at the University of Georgia, working with the Bulldogs' defense, before returning to Central Michigan from 2002-05, working in different capacities including wide receivers coach (2002, 2005) and safeties coach (2003-04).

As a player, Danna was a four-year letterman and two-year starter at WR for Central Michigan. Danna earned several accolades during his time as a player, including Scholar Athlete of the Year, Special Teams Player of the Year, the team's Leadership and Motivation Award and First-Team Mid-American Academic recognition.

Danna earned his bachelor's degree in elementary education and social studies with a language arts minor from Central Michigan. The Midland, Mich., native and his wife, Nicole, have two sons, Luke and Zack, and a daughter, Lindsey.



**John Donovan** is in his second season as an offensive assistant and third with the Jaguars after he was hired as the team's offensive quality control coach on March 21, 2016. Donovan joined the Jaguars staff with 19 years of collegiate coaching experience, including two as the offensive coordinator and tight ends coach at Penn State.

Donovan found success in 2017 as he assisted with the tight ends unit. Despite just three tight ends on the active roster throughout the season, the group was critical in helping the team lead the league in rushing (141.4 yards/game). Twelfth-year TE Marcedes Lewis led the way for the group, scoring five TDs, including three in the team's Week 3 win against Baltimore, the most since his Pro Bowl season in 2009. Lewis also recorded his first career TD in the postseason in the second quarter of the AFC Championship game at New England.

At Penn State, Donovan directed a 2014 offense that saw QB **Christian Hackenberg** and WR **DaeSean Hamilton** break the school's single-game and season records and TE **Mike Gesicki** selected to the BTN.com All-Freshman team. In 2015, Hackenberg became the school's all-time leading passer, while RB **Saquon Barkley** and WR **Chris Godwin** were one of only two tandems in the Big 10 with 1,000 yards rushing and receiving, respectively.

From 2011-13, Donovan was the offensive coordinator and running backs coach for three of the most productive offensive seasons in Vanderbilt's modern-era history. Under Donovan's direction, **Zac Stacy** ran for 1,193 yards in 2011 and 1,141 yards in 2012 to become the first Vanderbilt player with consecutive 1,000-yard seasons in program history. Stacy earned second team All-SEC honors and was drafted by the St. Louis Rams in 2013.

Donovan's offensive units earned three of the top four total yardage marks in school history dating back to 1945, gaining at least 4,400 yards each season, including a school-record 4,936 yards in 2012. The Commodores averaged 30.0 points per game in 2012, marking the first time in school history they averaged 30 or more points per game, and followed with another program record of 30.1 points per game in 2013.

Donovan also worked for **Ralph Friedgen** at the University of Maryland from 2001-10. He began his coaching career at Georgia Tech (1998-2000) and Villanova (1997).

From River Edge, N.J., Donovan graduated with a sociology degree from Johns Hopkins University. A DB, he grabbed 12 INTs during his career with the Blue Jays. He also earned a master's degree in economics from Georgia Tech. Donovan and his wife, Stacey, have one son, John Patrick, and two daughters, Cate and Shea.

	DONOVAN'S COACHING CAREER	
Year	School/Team	Position
2017-	Jacksonville Jaguars	Offensive Assistant
2016	Jacksonville Jaguars	Offensive Quality Control
2014-15	Penn State	Offensive Coordinator/TEs
2011-2013	Vanderbilt	Offensive Coordinator/RBs
2008-10	Maryland	Running Backs Coach
2006-07	Maryland	Quarterbacks Coach
2005	Maryland	Running Backs Coach
2001-04	Maryland	Recruiting Coordinator
1998-2000	Georgia Tech	Graduate Assistant
1997	Villanova	Asst. Secondary Coach

# PERRY FEWELL SECONDARY COACH

**Perry Fewell** was hired as the secondary coach of the Jacksonville Jaguars on Jan. 14, 2017 and is in his second season at the position. Fewell has 33 years of coaching experience, including 20 in the NFL, and has previously worked under then-Head Coach **Tom Coughlin** in Jacksonville as the team's defensive backs coach (1998-2002) and with the New York Giants as the team's defensive coordinator (2010-2014).

In 2017, the Jaguars had the NFL's best passing defense, holding opponents to a 68.5 passer rating, the lowest mark in the NFL, and allowing just 169.9 net passing yards per game, the fewest in the NFL. CB **A.J. Bouye** led the group with six INTs and 19 passes defensed, while CB **Jalen Ramsey** recorded four INTs and 17 passes defensed. SS **Barry Church** and FS **Tashaun Gipson** recorded four INTs apiece, combined for 15 passes defensed and were third and fifth, respectively, on the team in tackles. Ramsey and Bouye were both named to their first career Pro Bowl, and both were designated as starters. Ramsey was named a first-team All-Pro selection, while Bouye was selected to the second team.

Fewell spent the previous two seasons with the Washington Redskins as the team's defensive backs coach. In 2016, Fewell oversaw a unit that was tied for 12th in the league with 75 passes defensed, highlighted by former All-Pro CB **Josh Norman**, who registered 67 tackles (57 solo), three INTs and 19 passes defensed, which was tied for fifth best in the NFL. In his first season in 2015, Fewell skillfully guided a constantly changing unit that was besieged by injuries for most of the season.

Prior to the Redskins, Fewell spent the previous five seasons as the defensive coordinator of the New York Giants, a stint that included a 21-17 victory over the New England Patriots in Super Bowl XLVI. In Fewell's five seasons in New York from 2010-14, his unit amassed 160 takeaways, the second-most in the NFC and third-most in the NFL. During the team's Super Bowl campaign in 2011, the Giants were fourth in the NFL in both takeaways (35) and turnover differential (plus-14). In four postseason victories that year, the Giants allowed an average of 14.0 points per game, joining the 2000 Baltimore Ravens as the only teams since the turn of the century to allow 14 or fewer points per game in a postseason run requiring all four rounds.

From 2006-09, Fewell spent four seasons as the Buffalo Bills' defensive coordinator. He was the team's interim head coach for the final seven games of the 2009 season, earning three wins. In 2009, his guidance helped rookie S **Jairus Byrd** tie for the NFL lead with nine INTs in only 14 games and helped Byrd become the first Bills rookie to be selected to the Pro Bowl since RB **Greg Bell** in 1984.

Fewell coached defensive backs for the Chicago Bears in 2005 when the Bears led the NFC with 24 INTs and CB **Nathan Vasher** and S **Mike Brown** were both selected to the Pro Bowl. Fewell had previously served as secondary coach of the St. Louis Rams from 2003-04.

Fewell entered the NFL as the defensive backs coach under Coughlin for the Jaguars in 1998, a position he held through the 2002 season. Jacksonville's pass defense ranked third in the NFL during a 14-2 season in 1999.

Prior to entering the NFL, Fewell spent 13 years coaching at the collegiate level. Fewell spent three seasons at Vanderbilt where he coached the secondary from 1995-97 and was also the assistant head coach in his final season there. In 1992, he returned to Army for a second stint, where he spent three seasons as the defensive line coach. For four seasons at Kent State from 1988-91, Fewell spent his only time in his career coaching on the offensive side of the ball as he served as the wide receivers coach. Prior to Kent State, Fewell served as the defensive backs coach at the U.S. Military Academy in 1987. He began his coaching career as a graduate assistant at the University of North Carolina from 1985-86.

Fewell lettered as a DB at Lenoir-Rhyne (N.C.) from 1980-83 and was part of the university's 2011 Hall of Fame class. A native of Gastonia, N.C., he lettered on the football and track teams at South Point H.S. in Belmont, N.C., and was inducted into the Belmont Sports Hall of Fame in 2001. He also earned induction into the Gaston County, N.C. Hall of Fame in June 2012. Fewell and his wife, Kathleen, have two sons.

	FEWELL'S COACHI	NG CAREER
Year	School/Team	Position
2017-	Jacksonville Jaguars	Secondary Coach
2015-16	Washington Redskins	Defensive Backs Coach
2010-14	N.Y. Giants	Defensive Coordinator
2006-09	Buffalo Bills	Defensive Coordinator*
2005	Chicago Bears	Defensive Backs Coach
2003-04	St. Louis Rams	Secondary Coach
1998-2002	Jacksonville Jaquars	Defensive Backs Coach
1995-97	Vanderbilt	Secondary Coach
1992-94	U.S. Military Academy	Defensive Line Coach
1988-91	Kent State	Wide Receivers Coach
1987	U.S. Military Academy	Defensive Backs Coach
1985-86	North Carolina	Graduate Assistant
* Served as interim head coach for the final seven games of 2009		

PAT FLAHERTY

OFFENSIVE LINE COACH

Pat Flaherty was hired as the offensive line coach of the Jaguars on Jan. 14, 2017 and is in his second season with the club.

In 2017, Flaherty's unit allowed a franchise single-season low 24 sacks and blocked for a league-leading rushing attack that averaged 141.4 rushing yards per game. The offensive line led the way for rookie RB **Leonard Fournette** to rush for 1,040 yards and nine TDs on 268 carries as Fournette became only the second rookie running back in Jaguars history, and first since RB **Fred Taylor** in 1998, to eclipse 1,000 rushing yards. Overall, the Jaguars finished the year rushing for 2,262 yards and 18 TDs on 527 carries. Aided by the protection of the offensive line, QB **Blake Bortles** completed a career-high 60.2 percent of his passes and threw for 3,687 yards and 21 TDs.

Under Flaherty's mentorship in 2016, the 49ers posted 126.2 rushing yards per game, the fourth-highest mark in the NFL, while RB **Carlos Hyde** set a career high and ranked in the top 15 in rushing yards (988) in 2016.

Flaherty spent the previous 12 years (2004-15) in charge of the offensive line with the New York Giants. During his tenure in New York, the Giants offense ranked among the top 10 in the NFL in six of eight seasons and had at least two linemen selected to the Pro Bowl in three of those seasons. The Giants had a 1,000-yard rusher in seven of the 12 seasons in which Flaherty coached the offensive line, with RB **Tiki Barber** registering the three best rushing seasons in franchise history (2004-06). Behind Flaherty's offensive line, QB **Eli Manning** started 183 consecutive games and registered five seasons with at least 4,000 passing yards.

In 2015, the offensive line paved the way as the Giants averaged 372.0 yards per game, which ranked eighth in the NFL. New York totaled 5,952 net yards during the 2015 season, the third highest mark for a single season in franchise history. Behind an offensive line that allowed only 27 sacks, tied for the fourth-fewest in the league, Manning set the franchise record for single-season completions (387), while ranking second in team history in passing yards (4,432) and passing touchdowns (35). Flaherty oversaw the development of first-round pick T **Ereck Flowers**, who started all 15 games in which he appeared.

In 2014, Flaherty's offensive line helped New York gain an average of 367.2 yards per game, a 59.7 yards-per-game improvement over their 2013 average of 307.5. The Giants totaled 5,875 net yards in 2014, the fiffth highest total in franchise

	FLAHERTY'S COACHING CAREER	
Year	School/Team	Position
2017-	Jacksonville Jaguars	Offensive Line Coach
2016	San Francisco 49ers	Offensive Line Coach
2004-15	New York Giants	Offensive Line Coach
2001-03	Chicago Bears	Tight Ends Coach
2000	Washington Redskins	Tight Ends Coach
1999	Iowa	TEs/Special Teams Coach
1993-98	Wake Forest	OL/TEs/Special Teams
1992	East Carolina	Defensive Ends Coach
1984-91	Rutgers	Offensive Line Assistant
1982-83	Penn State	Offensive Line Assistant
1980-81	East Stroudsburg Univ.	Offensive Line Coach

history. With the line providing consistent protection, Eli Manning set the franchise record for completion percentage (63.1) and the then single-season team record for completions (379). Three of the seven Giants who started all 16 games in 2014 were offensive linemen; LT **Will Beatty**, C **J.D. Walton** and RG **John Jerry**. Flaherty guided the development of G **Weston Richburg**, a second-round draft choice, who started 15 games at left guard his rookie season.

In 2013, Flaherty had to constantly restructure the line due to injuries. The Giants used seven different starting offensive line combinations, the second-highest total in the NFL. T **Justin Pugh**, the team's first-round draft choice, started all 16 games at right tackle and became the first Giants rookie to start an entire 16-game season since DT **Barry Corfield** in 2006.

In 2012, the offensive line allowed an NFL-low 20 sacks as the Giants scored 429 points, the second-highest total in franchise history. With current Jaguar college scout G **Chris Snee** as well as C **David Baas** and G **Kevin Boothe** starting 16 games, the New York rushing attack averaged 4.5 yards per carry, which ranked seventh in the NFL. Snee was selected to his fourth Pro Bowl. He was also selected to the Pro Bowl in 2008, 2009 and 2010 under Flaherty's guidance.

The 2011 season was one of change for the offensive line as longtime stalwarts G Rich Seubert and C Shaun O'Hara retired in the offseason. Despite having to start five different offensive line units, Flaherty's group helped the Giants win Super Bowl XLVI and set franchise records with 6,161 total yards and 4,734 net passing yards. With the line allowing the seventh-fewest sacks (28) in the NFL, the Giants finished fifth in the league in passing yards.

In 2010, Snee and O'Hara were each selected to the Pro Bowl for the third consecutive year. With the line playing at a high level, the Giants ranked fifth in the NFL with an average of 380.3 yards per game. The team gained 6,085 total yards, the first 6,000-yard season in franchise history. The Giants were one of only two teams with a pair of running backs who rushed for 800 yards apiece in RB **Ahmad Bradshaw** (1,235 yards) and RB **Brandon Jacobs** (823). New York tied the Indianapolis Colts by allowing an NFL-low 16 sacks in 2010, the fewest sacks allowed by a Giants team since sacks became an official statistic in 1982. The Giants did not allow a sack in a franchise-record five consecutive games (Week 9– Week 13) and in seven games overall. The line notched these marks despite a rash of injuries that forced Flaherty to start six different offensive line combinations during the year. O'Hara, Snee, Seubert, Diehl and T **Kareem McKenzie** were mainstays on the line from 2006-10 and started 38 consecutive regular season games from 2007-09 as a group, then the longest such streak by five linemen since the 1970 NFL merger.

In 2009, O'Hara, Snee and Diehl were all selected to the Pro Bowl, the first time the Giants had three players from the same position group play in the game since 1962. Behind the steady offensive line, the Giants averaged 25.1 points per game, ranking eighth in the NFL.

Snee and O'Hara were selected to the NFC Pro Bowl team as the Giants rushed for NFL-best and franchise-record 2,518 yards with an average of 5.0 yards per carry in 2008. It was the first time since 1993 that the Giants led the NFL in rushing. Both Jacobs (1,089) and RB **Derrick Ward** (1,025) eclipsed the 1,000-yard mark, becoming just the fourth set of running back teammates to accomplish the feat in the same season in NFL history.

In 2007, the line was an important factor as the Giants won Super Bowl XLII and finished fourth in the NFL in rushing yardage (134.3 yards per game) and yards per carry (4.6).

In 2006, the Giants finished seventh in the NFL with an average of 134.8 rushing yards per game and ranked sixth with an average of 4.7 yards per carry. The offensive line allowed 25 sacks, which ranked tied for sixth in the NFL. Barber registered his third consecutive 1,000-yard season behind a Flaherty-coached offensive line with 1,662 yards, ranking fourth in the NFL and second in team history.

The Giants' average of 138.1 rushing yards per game in 2005 and ranked sixth in the league while Barber recorded a career-best and franchise-record 1,860 rushing yards. The offensive line allowed 28 sacks, tied for the seventh-fewest allowed in the NFL.

In 2004, the Giants averaged 119.0 rushing yards per game and 4.5 yards per carry, far superior to the 97.4 and 4.0 averages the Giants posted in 2003, the year before Flaherty arrived. Barber finished fifth in the NFL with 1,518 rushing yards.

Prior to joining the Giants, Flaherty was the Chicago Bears tight ends coach for three seasons (2001-03). In 2003, TE **Desmond Clark** registered 44 receptions which ranked ninth in the NFL among all tight ends.

In 2000, Flaherty began his NFL coaching career as he spent one season as the tight ends coach for the Washington Redskins. Under Flaherty's tutelage, TE **Stephen Alexander** registered a career-high 47 receptions for 510 yards and two TDs and was selected to the Pro Bowl.

Prior to joining the NFL, Flaherty spent 19 years coaching in the collegiate ranks. He began his collegiate coaching career as the offensive line coach at East Stroudsburg University, his alma mater, from 1980-81.

He and his wife, Lynne, have two children: Shawn and Colleen.



Marion Hobby was hired as the defensive line coach for the Jaguars on Jan. 18, 2017 and is in his second year overseeing the unit. Hobby served alongside then-offensive coordinator and current Jaguars Head Coach **Doug Marrone** in New Orleans, where Hobby was a defensive assistant from 2006-07.

Hobby's 2017 unit emerged as one of the most productive pass rushing units in the NFL as the team finished with 55 sacks, second most in the league, while four players registered at least eight sacks (DE Calais Campbell – 14.5; DE Yannick Ngakoue – 12.0; DT Malik Jackson – 8.0; and DE Dante Fowler Jr. – 8.0). The team's 55 sacks were second in franchise history trailing only the 1999 season (57). Campbell was selected to his third Pro Bowl and earned first-team All-Pro honors in addition to setting franchise records for sacks in a season and sacks in a game (4.0 in Week 1 at Houston). In addition, Campbell was named AFC Defensive Player of the Year by the NFL 101 Awards, and DL Malik Jackson and DE Yannick Ngakoue were both selected to their first career Pro Bowl.

Prior to coming to Jacksonville, Hobby spent six seasons as co-defensive coordinator/ defensive ends coach at Clemson University (2011-16) and was part of Head Coach **Dabo Swinney's** coaching staff that captured the 2016 College Football Playoff Championship.

In 2016, Hobby tutored DE **Christian Wilkins**, who earned first-team All-America honors from Football Writers and Phil Steele; second-team All-America honors from Walter Camp, USA Today, Sporting News and SB Nation; and third- team All-America honors from the Associated Press. Wilkins finished his senior season with 48 tackles (24 solo), including 13.0 tackles for loss and 3.5 sacks. He also tallied 10 pass breakups, five QB hits and two fumble recoveries, and was a finalist for the Nagurski Award, which is presented to the top defensive player in college football.

Clemson finished in the top 25 all of his six years as an assistant coach, including a No. 2 final ranking in 2015 after he helped the Tigers to the College Football Playoff National Championship. That year, Hobby coached first-team All-American **Shaq Lawson**, a finalist for several national awards. Lawson was responsible for 25.5 tackles for loss while adding 12.5 sacks. He also coached Honorable Mention All-ACC performer **Kevin Dodd**, who had 23.5 tackles for loss and 12 sacks. The duo finished 1-2 nationally in total tackles for loss.

His defensive ends helped the 2014 defense lead the nation in total defense (260.8) and tackles for loss (131), while ranking in the top five in many other statistical categories. He coached DE **Vic Beasley**, who was a first-team All-American and the ACC Defensive Player of the Year. Beasley set the school record with 33 career sacks. In 2013, Beasley, a first-team All-American and Hendricks Award finalist, had 23 tackles for loss and an ACC-high 13 sacks, helping the Tigers to lead the nation in tackles for loss (122). That year, Hobby was named a top-10 recruiter by Rivals.com.

In 2011, he coached second-team All-American and First-Team All-ACC DE **Andre Branch**, who led the ACC with 17 tackles for loss and 10.5 sacks. Branch was also a finalist for the Hendricks Award.

Prior to his second stint in Clemson, he served as the assistant head coach, defensive coordinator and defensive line coach at Duke from 2008-10. In 2008, Duke's defense held opponents to 23.4 points per game, best in 20 years, and held three opponents to less than 10, a program first since 1976.

Hobby's lone previous NFL experience came as an assistant coach with the Saints in 2006 and 2007. The 2006 Saints had a 10-6 record and won the NFC South. Under his guidance, DE **Will Smith** had 10.5 sacks and started in the Pro Bowl in 2006.

	HOBBY'S COACHING CAREER	
Year	School/Team	Position
2017-	Jacksonville Jaguars	Defensive Line Coach
2011-16	Clemson	Co-Defensive Coord./DEs
2008-10	Duke	Defensive Coord./Defensive Line
2006-07	New Orleans Saints	Defensive Ends Coach
2005	Clemson	Defensive Ends Coach
1999-2004	Mississippi	Defensive Line Coach
1998	Tennessee	Asst. Strength & Conditioning
1996-97	Louisiana-Lafayette	Strength & Conditioning/DT
1996	Tennessee-Martin	Strength & Conditioning

He initially served as the defensive line coach at Clemson in 2005, helping the Tigers to an 8-4 record and a top-25 AP finish. Clemson was 11th in the nation in scoring defense.

Prior to Clemson, Hobby worked for **David Cutcliffe** at Mississippi for six seasons (1999-04), during which the Rebels had a 44-29 record and four bowl wins.

Hobby earned his first coaching opportunity in 1995 with the defensive tackles at Tennessee-Martin. He served two seasons at Louisiana-Lafayette as strength & conditioning coach (1996) and defensive tackles coach (1997) before spending one year at Tennessee as assistant strength & conditioning coach.

A first-team All-SEC pick in 1989, Hobby was named to Tennessee's 100-year anniversary team as a player. He was a third-round draft pick (No. 74 overall) of the Vikings and later played three years (1990-92) with the Patriots.

### **SEAN KARPF**

STRENGTH AND CONDITIONING ASSOCIATE



**Sean Karpf** is in his first season as a strength and conditioning associate working under Head of Strength and Conditioning Coordinator **Tom Myslinksi**. Karpf was promoted to his current role after spending the previous two years as a strength and conditioning intern with the Jaquars.

Karpf first joined the Jaguars organization in 2014 and served in numerous departments, including technology, ticket operations and ticket sales. He has also worked closely with Head Athletic Trainer **Scott Trulock**.

Prior to working with the Jaguars, Karpf served in the United States Army from 2007-13, where he was a sergeant with the 82nd Airborne. He earned a Purple Heart for his service and has been heavily involved with the Wounded Warrior Project, a nonprofit organization that offers programs, services and events for veterans.

Karpf graduated with a degree in Kinesiology from Jacksonville University and is currently pursuing his masters at California University of Pennsylvania in performance enhancement and injury prevention. He graduated from Orange Park (Fla.) High School in 2003 and now resides in Jacksonville with his wife, Brandy and his children, Marissa and Zachary.

The state of the s	KARPF'S COACHING CAREER	
Year 2018 2017 2014-15	School/Team Jacksonville Jaguars Jacksonville Jaguars Jacksonville Jaguars	Position Strength & Conditioning Assoc. Strengh & Conditioning Intern Strength & Conditioning Intern

### JESS LANGVARDT

STRENGTH AND CONDITIONING ASSOCIATE



**Jess Langvardt** is in his sixth season on the Jaguars coaching staff as a strength and conditioning associate working under Strength and Conditioning Coordinator **Tom Myslinski**. Prior to joining the Jaguars, Langvardt spent the 2012 season with Tulane as an assistant strength and conditioning coach.

Langvardt previously served as head strength and conditioning coach at his alma mater, Sterling College, from Jan. to July 2012, and he spent the 2011 season as an intern with the Indianapolis Colts.

Prior to working with the Colts, Langvardt earned his master's degree from the University of Memphis where he coached from January 2009 to July 2011. His main responsibilities were assisting with football under three different football strength coaches, including Myslinski, while also working directly with softball and men's and

women's golf.

Langvardt was a four-year letterman in football and baseball at Sterling College and earned his bachelor's degree in exercise science, while also getting his teacher's certification. He played three years for the Wichita Wild Professional Indoor football team. He served as an assistant coach for four seasons (2005-08) at his alma mater following graduation.

Languardt and his wife, Jessie, reside in Jacksonville with their son, Ryker.

	LANGVARDT'S COACHING CAREER	
Year	School/Team	Position
2013-	Jacksonville Jaguars	Strength & Conditioning Assoc.
2012	Tulane	Asst. Strength & Conditioning Coach
2012	Sterling College	Strength & Conditioning Coach
2009-11	Memphis	Strength & Conditioning Coach

### MIKE MALLORY

ASSISTANT SPECIAL TEAMS COORDINATOR



Mike Mallory is in his sixth season as part of the Jaguars special teams coaching unit and second as the assistant special teams coordinator. He has 32 years of coaching experience, including 22 years at the collegiate level.

In 2017, Mallory assisted a unit that underwent a midseason kicking change as **Josh Lambo** was acquired and finished the season 19 of 20 on FGs (95 percent), including 12 of 12 at TIAA Bank Field. Lambo's 95 percent field goal percentage was the best mark in Jaguars single-season history among kickers with at least 10 FG attempts. P **Brad Nortman** landed a career-high 29 punts inside the 20, which was tied for the fifth-most in franchise history.

The 2015 special teams unit was ranked third in the NFL in the Dallas Morning News' annual special teams rankings. Dallas Morning News columnist **Rick Gosselin** uses a points system based on 22 categories to rank each of the 32 NFL teams' special teams units at the end of each season. Jacksonville finished with 295 points and was ranked third in 2015, trailing only Baltimore (231) and N.Y. Giants (271.5). The Jaguars jumped from 27th place in 2014 to third place in 2015 in Gosselin's rankings, the highest increase by any team in that span.

In 2015, Mallory's special teams unit led the NFL in yards per punt return (11.7), ranked second in opponent net punting average (36.4), ranked sixth in opponent gross punting average (43.9) and finished 10th in gross punting average (46.3). The club was also fifth in the AFC and 12th in the NFL with an 86.7 percent (26 of 30) made field goal percentage.

Mallory's unit also had an impressive season returning punts. Rookie WR **Rashad Greene**, who was named AFC Special Teams Player of the Week after returning a punt 73 yards for a touchdown in the Jaguars' 51-16 victory in Week 14 vs. Indianapolis, returned 18 punts for 301 yards (16.7 punt return average) in 2015. Greene's 73-yard punt return was the fourth-longest in Jaguars history and the first-ever punt return for TD by a Jaguars rookie. Greene's 16.7-yard punt return average led NFL players with at least 15 punt returns in 2015.

In 2015, Mallory also tutored first-year K Jason Myers, who converted 86.7 percent of

	MALLORY'S COACHI	MALLORY'S COACHING CAREER	
Year	School/Team	Position	
2017	Jacksonville Jaguars	Asst. Special Teams Coord.	
2013-16	Jacksonville Jaguars	Special Teams Coordinator	
2008-12	New Orleans Saints	Asst. Special Teams Coach	
2007	Louisville	Secondary Coach	
2006	Kansas	Linebackers Coach	
2004-05	Illinois	Defensive Coordinator/LBs	
2003	Illinois	Linebackers Coach	
2001-02	Illinois	Secondary Coach	
2000	Maryland	Linebackers Coach	
1996-99	Northern Illinois	Defensive Coordinator/DBs	
1993-95	Rhode Island	Defensive Coordinator/LBs	
1991-92	Eastern Illinois	Linebackers Coach	
1988-90	Kent State	Def. Line/LBs Coach	
1986-87	Indiana	Graduate Assistant	

his field goal attempts, the best career mark by a Jaguars kicker (min. 30 attempts). Myers capped the season making each of his final 13 FGAs, as well as 19 of his last 20 (95 percent) overall dating back to Week 5. In Week 2 vs. Miami, Myers connected on a career-long 58-yard FG, the second-longest in franchise history. Myers' 58-yarder tied with K **Kyle Bridgza** for the third-longest made FG by an NFL kicker in 2015. In addition, Myers made two game-winning FGs: in Week 10 at Baltimore, he nailed a 53-yarder with no time on the clock to give the Jaguars a 22-20 road victory and in Week 2 vs. Miami, he kicked a 28-yarder that gave Jacksonville a 23-20 advantage with 40 seconds remaining in the game.

In 2014, the Jaguars ranked 10th in opponents average starting field position after a kickoff (21.2 avg.) and 13th in average starting position after kickoff (21.9 avg.). P **Bryan Anger** ranked among NFL leaders in gross punting average (2nd, 47.4), punts of 50 yards (1st, 39) and punts of 60 yards (1st, 12). K **Josh Scobee** led the team with 83 points, his seventh consecutive season with 80 points, and was successful on 10 field goals of 40-plus yards and two onside kicks.

The Jaguars' special teams unit in 2013 ranked among the best in the NFL. The Jaguars improved from 20th in the NFL to 2nd in opponents average starting field position (19.6), 27th to 3rd in kickoff return average (25.9) and 27th to 9th in average starting field position after kickoff (22.5). The Jaguars led the NFL in highest percentage (85.4) of kickoff returns of 20-plus yards and allowed the fewest opponent kickoff returns of 20-plus yards (12). Scobee produced one of the best statistical seasons of his 12-year NFL career, leading the team with 91 points and connecting on 23 of 25 field goals (92.0). RB Jordan Todman finished with a 27.4-yard kickoff return average, the second-highest in franchise history for a season. The Jaguars blocked two kicks and forced one fumble on special teams.

Mallory previously spent five seasons (2008-12) with the New Orleans Saints, four as assistant special teams coach and one season as assistant secondary coach. From 2008-10 and in 2012, Mallory worked solely with the Saints special teams. He assisted in the development of K **Garrett Hartley** and P **Thomas Morstead**. Hartley had converted 84.5 percent of his field goals since entering the NFL in 2008. Morstead, a 2009 fifth-round draft pick, had a 47.1-yard career average on 64 punts with a 40.3 net. He ranked second in the NFL in 2012 with a career-best 50.1-yard average and 43.2-yard net average. Thomas Morstead and S **Chris Reis** played an important role in the team's Super Bowl XLIV victory with the successful execution of "Ambush" at the beginning of the second half with the surprise onside kick.

As assistant secondary coach in 2011, Mallory helped tutor a unit in which safeties Roman Harper (116) and Malcolm Jenkins (97) ranked among the team's leaders in tackles, while Harper's 7.5 sacks were a team-high and the second-highest total by an NFL defensive back since sacks were recognized as an official statistic in 1982. CB Jabari Greer posted a career-high 83 tackles and 23 passes defensed, while CB Patrick Robinson led the club with four interceptions in his second season.

Mallory began his coaching career at Indiana from 1986-87 and also had stints at Kent State (1988-90), Eastern Illinois (1991-92), Rhode Island (1993-95), Northern Illinois (1996-99) and Maryland (2000). He had a standout career as a linebacker at Michigan, twice earning All-Big Ten honors and was a two-year captain. He was a finalist for the 1985 Butkus Award, given to the nation's premier linebacker. During his collegiate career, he played in four bowl games and graduated with a bachelor's degree in sports administration.

A native of Bowling Green, Ohio, Mallory is from a distinguished football family. He is the son of the late **Bill Mallory**, who served as head coach at Indiana, Colorado, Northern Illinois and Miami University (Ohio). His brother, Doug, is currently the defensive backs coach for the Atlanta Falcons. His youngest brother, Curt, is currently the head coach at Indiana State.

Mallory and his wife, Kim, have a daughter, Kathryn, and a son, William.



**Keenan McCardell** was hired as the wide receivers coach on January 20, 2017 and is in his second season overseeing the group. A two-time Pro Bowl selection and two-time Super Bowl champion, McCardell spent six seasons (1996-2001) with the Jaguars totaling 499 receptions for 6,393 yards and 30 TDs. He ranks second in all three categories in team history.

Despite having five receivers placed on injured/reserve during the 2017 season, including WR **Allen Robinson**, McCardell's unit helped QB **Blake Bortles** achieve a career-high completion percentage (60.2). WR **Marqise Lee** led the group with 56

receptions for 702 yards and three TDs. McCardell oversaw the development of two rookies, **Keelan Cole** and **Dede Westbrook**. Cole, who went undrafted, registered 42 receptions for a team-high 748 yards, which was third among all rookie receivers in 2017. Cole set the franchise record for receiving yards by an undrafted rookie WR, while his 748 receiving yards were the eighth-most in NFL history by an undrafted rookie WR.

McCardell's previous stop before Jacksonville was coaching the wide receivers at the University of Maryland from 2014-15.

While at Maryland, McCardell oversaw the development of current Minnesota Vikings WR **Stefon Diggs**, who led Maryland with 62 receptions and ranked fourth in the Big Ten averaging 79.2 yards per game and recording four 100-yard receiving performances.

Prior to Maryland, McCardell spent two seasons (2010-11) with the Washington Redskins. In 2011, the Redskins receivers totaled 346 receptions, the second-highest total in franchise history at the time, and eclipsed the 4,000-yard plateau for the sixth time in franchise history (4,058). In 2010, McCardell presided over a receiving corps that helped the Redskins set a then-franchise record for completions in a season (349). McCardell's unit provided one of the league's most consistent big play threats, as the team led the league with nine completions of at least 50 yards.

McCardell played for five NFL franchises in his 17-year career, playing in 209 career games with 168 starts, and amassed 883 receptions for 11,373 yards and 63 TDs. His 883 receptions rank 13th in NFL history, while his 11,373 yards rank 23rd.

McCardell ranks second all-time in receptions (499) and receiving yards (6,393) in Jaguars history, including a career-best 94 receptions for 1,207 yards during the 2000 season. McCardell earned his first Pro Bowl selection in 1996 after totaling a teambest 85 receptions for 1,129 yards and three TDs.

McCardell entered the league in 1991 after being drafted by the Redskins in the 12th round of the NFL Draft out of Nevada – Las Vegas. He spent his rookie season on Injured Reserve for a club that would win Super Bowl XXVI.

Upon finishing his playing career, McCardell began coaching by completing a Bill Walsh Minority Fellowship with **Tom Coughlin** and the New York Giants during the team's 2009 training camp. He also coached the West's wide receivers in the 2010 East-West Shrine Game.

McCardell worked in broadcasting as a studio analyst for Comcast SportsNet for the Redskins' kickoff show in 2008 and served as a college football analyst for the Mountain West Network in 2009.

McCardell and his wife, Nicole, have four children: daughters Keandra, Nia and Nakeeya', and son Keenan II.

(E)	MCCARDELL'S COACHING CAREER	
Year	School/Team	Position
2017-	Jacksonville Jaguars	Wide Receivers Coach
2014-16	University of Maryland	Wide Receivers Coach
2010-11	Washington Redskins	Wide Receivers Coach



A 10-year NFL veteran as a player, **Ron Middleton** is in his sixth season with the Jaguars after being named tight ends/assistant special teams coach on February 7, 2013

Despite just three tight ends on the active roster throughout the 2017 season, Middleton's group was critical in helping the team lead the league in rushing (141.4 yards/game). Twelfth-year TE **Marcedes Lewis**, who was elected captain by his teammates, led the way for the group, scoring five TDs including three in the team's Week 3 win against Baltimore, the most since his Pro Bowl season in 2009. Lewis also recorded his first career TD in the postseason in the second quarter of the AFC Championship game at New England.

In 2016, Middleton's position group saw five different players appear in at least six games, including three players age 24 or younger (Alex Ellis – 23; Ben Koyack – 23; Neal Sterling – 24). Koyack led the group with 14 games played, while veteran TE

Marcedes Lewis started all 10 games in which he played.

In 2015, Middleton tutored a veteran group that included the addition of Pro Bowl TE **Julius Thomas**. Thomas finished third on the team in receptions (46), receiving yards (455) and receiving TDs (five) in his first season with the Jaguars, despite missing the first four games due to a thumb injury. Thomas caught a TD in four of his last seven contests in 2015.

Middleton was responsible for a tight ends unit in 2014 that was plagued early in the season by injuries to veterans Marcedes Lewis and **Clay Harbor**. Lewis missed eight games with an ankle injury and Harbor was inactive the first three weeks with a calf injury. Undrafted rookie **Nic Jacobs** stepped into the lineup and played in 13 games with four starts. Harbor finished with a career-best 26 receptions for 289 yards while Lewis added two scores.

In Middleton's first season with the Jaguars, three different players made starts at tight end in Lewis (11), Harbor (2) and **Allen Reisner** (2). Lewis led the club with four receiving TDs including a score in three straight games for the first time in his career.

Prior to Jacksonville, Middleton spent five years (2008-12) at Duke, serving as associate head coach and special teams coordinator, while also coaching the tight ends.

Under Middleton's guidance at Duke, K Ross Martin and P Will Monday received first-team Freshman All-America honors in 2012. Martin set a school single-season record with 106 points while Monday led the ACC with a 44.6-yard average. The tight end duo of Issac Blakeney and David Reeves, both playing for the first time in their careers, combined for 50 receptions for 412 yards and four touchdowns.

Duke TE **Cooper Helfet** twice earned honorable mention All-ACC honors in 2010 and 2011. In two seasons at Duke, Helfet caught 77 passes for 775 yards and six touchdowns. K **Will Snyderwine** was a first team All-America selection in 2010 after connecting on a single-season record 21 field goals.

In the three-year span from 2010-12, the Blue Devils recovered an ACC-best eight onside kicks while ranking among the top four in kickoff coverage all three seasons. In addition, Duke was second in the ACC in punt return average in 2012 and scored two touchdowns.

Prior to joining the Blue Devils, Middleton spent one season (2007) on the staff at Alabama where he coached the tight ends and the special teams units. Under Middleton's direction, Alabama K **Leigh Tiffin** totaled 111 points with a school singleseason record 25 field goals. In addition, CB **Javier Arenas** ranked among the SEC's top 10 leaders in both kickoff and punt return average while TE **Nick Walker** caught 23 passes for 204 yards and two touchdowns.

The Atmore, Ala. native served three seasons (2004-06) as an assistant coach with the Tampa Bay Buccaneers under Head Coach **Jon Gruden**. Middleton coached the tight ends and assisted with special teams and helped Tampa Bay to the 2005 NFC South Division championship. He was a member of the Buccaneers' training camp coaching staff in 2003 as a part of the NFL's Minority Coaching Fellowship Program, and was selected by Gruden in 2006 to attend the NFL's Coaches Career Development Symposium.

Middleton spent five seasons (1999-2003) on the coaching staff at Mississippi where he worked with the tight ends for three seasons and running backs for two campaigns along with serving as the special teams coordinator. The Rebels played in four bowl games during Middleton's tenure. K Jonathan Nichols, who set 15 school records, earned All-SEC honors and captured the Lou Groza Award as the nation's top placekicker in 2003. In 2003, Nichols connected on 24 of 28 field goals and hit all 45 of his PATs en route a school single-season record 117 points. In Middleton's final season, P Cody Ridgeway garnered second-team All-SEC accolades while the Rebels led the SEC in net punting, kickoff returns and field goals.

Middleton began his coaching career at Troy from 1997-98 where he worked with the tight ends, offensive tackles and assisted with special teams. He also spent time in private business, serving as vice president of American Communications.

Middleton's NFL playing career spanned 10 seasons with five different teams. After signing with Atlanta as an undrafted rookie, he spent two seasons (1986-87) with the Falcons before joining the Washington Redskins for the 1988 campaign. Following one season (1989) with the Cleveland Browns, Middleton returned to the Redskins for four seasons that included a win over Buffalo in Super Bowl XXVI. He finished his career

MIDDLETON'S COACHING CAREER Year School/Team **Position** 2013-Jacksonville Jaguars Tight Ends/Asst. Spec. Teams 2008-12 Assc. HC/Spec. Teams Coord./TEs Duke 2007 TEs/Special Teams Coach Alabama 2004-06 Tampa Bay Buccaneers TEs/Asst. Spec. Teams 2002-03 Mississippi RBs/Spec. Teams Coord. 1999-2001 Mississippi Tight Ends Coach 1997-1998 TEs/OT/Asst Spec. Teams

with the Los Angeles Rams (1994) and the San Diego Chargers (1995).

A four-year letterwinner at tight end for Auburn from 1982-85, Middleton helped the Tigers to a four-year ledger of 37-12 with four bowl games that produced three victories. In 1983, Auburn posted an 11-1 record, won the SEC title and defeated Michigan, 9-7, in the Sugar Bowl. Middleton earned a degree in pre-law/history from Auburn in 1988 and later received a master's degree in sports and fitness management from Troy in 1998.

Middleton is married (Kalita) with three children: Desman, Ron II and Zaria.



The Jacksonville Jaguars announced the hiring of Quarterbacks Coach **Scott Milanovich** on Jan. 27, 2017, and he is in his second season with the club.

In his first season overseeing the Jaguars quarterbacks, Milanovich guided fourthyear QB **Blake Bortles** to a career-high completion percentage (60.2 percent) as he threw for 3,687 yards on 315 of 523 passing with 21 TDs and an 84.7 QB rating. Bortles was 30 of 53 passing in the red zone for 220 yards, 18 TDs, 0 INTs and a QB rating of 106.1, which was the sixth-best red zone passer rating in the NFL (min. 50 pass attempts). In addition, Bortles threw for 594 passing yards in three playoff games while posting three TDs and zero turnovers.

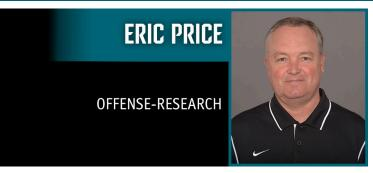
Milanovich spent the previous five seasons (2012-16) as the head coach for the Canadian Football League's (CFL) Toronto Argonauts and totaled a 43-47 overall record (.478), capturing Coach of the Year honors and a Grey Cup victory in 2012. Milanovich was named the 42nd head coach of the Argonauts on Dec. 1, 2011 and led his team to a league championship in his first season at the helm.

From 2007-11, Milanovich served in multiple capacities for the CFL's Montreal Alouettes. After being promoted to assistant head coach/offensive coordinator/quarterbacks coach in 2009, Milanovich spent three seasons (2009-11) in that capacity. In 2008, he was promoted to offensive coordinator/quarterbacks coach after spending the 2007 season overseeing the development of the Alouettes' quarterbacks. From 2004-06, Milanovich coached in NFL Europe with the Rhein Fire as the quarterbacks coach (2004) and offensive coordinator/quarterbacks coach (2005), and then with the Cologne Centurions as the offensive coordinator/quarterbacks coach in 2006. Milanovich began his coaching career in 2003 when he served as the quarterbacks coach for the Rhein Fire of NFL Europe. Later that year, he coached the quarterbacks for the CFL's Calgary Stampeders.

After going undrafted in the 1996 NFL Draft, Milanovich signed as a rookie with the Tampa Bay Buccaneers and spent four seasons (1996-99) with the organization. In 2000, after a brief stint with the Cleveland Browns, Milanovich signed with the Berlin Thunder of NFL Europe before returning to the U.S. to play for the XFL's Los Angeles Xtreme in 2001. In 2002, Milanovich played for the Arena Football League's Tampa Bay Storm before finishing his playing career with the CFL's Calgary Stampeders in 2003.

As a QB for the University of Maryland from 1992-95, Milanovich broke several school records, including passing yards (7,301), pass attempts (982), passing TDs (49) and pass completions (650). Born in Butler, Penn., Scott is married to Jaime, and the couple has two children, Macall and Maggie.

	MILANOVICH'S COACHING CAREER	
Year	School/Team	Position
2017-	Jacksonville Jaguars	Quarterbacks Coach
2012-16	Toronto Argonauts	Head Coach
2009-11	Montreal Alouettes	Asst. HC/OC/QBs
2008	Montreal Alouettes	Offensive Coordinator/QBs
2007	Montreal Alouettes	Quarterbacks Coach
2006	Cologne Centurions	Offensive Coordinator/QBs
2005	Rhein Fire	Offensive Coordinator/QBs
2004	Rhein Fire	Quarterbacks Coach
2003	Calgary Stampeders	Quarterbacks Coach



**Eric Price** was hired to oversee offense-research on January 30, 2017 and is in his second season with the team. Price assists with the wide receivers on a day-to-day basis in addition to research responsibilities. Prior to joining the Jaguars, Price spent four seasons as the offensive coordinator at Tulane.

Despite having five receivers being placed on injured/reserve during the 2017 season, including WR **Allen Robinson**, Price assisted with a unit that helped QB **Blake Bortles** achieve a career-high completion percentage. WR **Marqise Lee** led the group with 56 receptions for 702 yards and three TDs. Price oversaw the development of two rookies, **Keelan Cole** and **Dede Westbrook**. Cole, who went undrafted, registered 42 receptions for a team-high 748 yards, which was third among all rookie receivers in 2017. Cole set the franchise record for receiving yards by an undrafted rookie WR, while his 748 receiving yards were the eighth-most in NFL history by an undrafted rookie WR.

While at Tulane in 2015, Price orchestrated an offense that saw three quarterbacks take snaps, with the offense totaling 2,415 yards passing and 18 touchdowns with a running back by committee trio that had each running back rush for over 250 yards and account for nine touchdowns. In 2014, the Green Wave offense produced two 200-yard rushing performances, while three players combined to surpass the 100-yard rushing plateau on four occasions, including a 215-yard rushing effort by redshirt freshman RB **Sherman Badie** in his collegiate debut. In Price's offense, redshirt freshman and 2018 Jaguars sixth-round draft pick QB **Tanner Lee** set six school records for rookie quarterbacks. Price tutored the R+L Carriers New Orleans Bowl MVP RB **Orleans Darkwa**, who rushed for three touchdowns and 83 yards on 16 carries during Tulane's first bowl appearance since the 2002 season.

Prior to joining the Green Wave, Price spent two years as the offensive coordinator at Memphis, where he also coached the running backs and receivers. In 2010, Price guided WR **Marcus Rucker** to a career-best season when he made 41 receptions for 704 yards and eight touchdowns.

In 2008, Price was the wide receivers coach for the Kansas City Chiefs where he oversaw the development of WR **Dwayne Bowe**, who had 86 catches for 1,022 yards.

Prior to joining the Chiefs, Price spent four seasons as the offensive coordinator at the University of Texas El-Paso. The Miners thrived under Price in 2006 when the team's offense ranked fifth nationally in passing offense (312.8 ypg), 18th in passing efficiency (149.25), 38th in scoring offense (27.3 ppg) and 39th in total offense (370.4 ypg). QB **Jordan Palmer** threw for a school-record 3,595 yards, helping UTEP establish a school record with 3,754 yards through the air. Palmer finished his UTEP career as the school's passing and total offense record-holder. Price served as the wide receivers coach for his first three seasons (2004-06) with UTEP before transitioning to quarterbacks coach in 2007. Over Price's first three seasons at UTEP, the Miners scored 30-plus points in 22 games.

Price spent the 2003 season as offensive coordinator at Alabama after spending two seasons from 2001-02 as an offensive assistant for the New York Jets. He played a major role in the progression of QB **Chad Pennington**, who led the NFL in passing efficiency during the 2002 season.

Price spent 11 years from 1990-2000 in the collegiate ranks, serving many roles on the offensive side of the ball. His stops included Washington State (1998-2000), Northern Arizona (1996-97), Cal Poly-SLO (1994-95), Miami (Fla.) (1992-93), Hawaii (1991) and Weber State (1990).

A native of Ogden, Utah, Price prepped at Ogden High School where he was a standout receiver. He earned USA Today honorable mention All-America honors after reeling in 77 passes for more than 1,000 yards his senior year. He led the state in receiving en route to being tabbed an all-state, all-league and all-area selection.

Price and his wife, Jody, have a daughter, Emma, and a son, Andrew.

	PRICE'S COACHING	CAREER
Year	School/Team	Position
2017-	Jacksonville Jaguars	Offense-Research
2012-15	Tulane	Offensive Coordinator
2010-11	Memphis	Offensive Coordinator
2008	Kansas City Chiefs	Wide Receivers Coach
2004-07	Texas-El Paso	Offensive Coordinator
2003	Alabama	Offensive Coordinator
2001-02	New York Jets	Offensive Assistant
1998-00	Washington State	Quarterbacks Coach
1996-97	Northern Arizona	Wide Receivers Coach
1994-95	Cal Poly San Louis Obispo	Wide Receivers Coach
1992-93	Miami (Fla.)	Graduate Assistant
1991	Hawaii` ´	Graduate Assistant
1990	Weber State	Student Assistant

JASON REBROVICH	
ASSISTANT DEFENSIVE LINE COACH	

**Jason Rebrovich** was hired as the assistant defensive line coach on January 18, 2017 and is in his second season with the Jaguars in the position.

In 2017, the Jaguars defensive line emerged as one of the most productive pass rushing units in the NFL as the team finished with 55 sacks, the second most in the league, while four players registered at least 8.0 sacks (DE Calais Campbell – 14.5; DE Yannick Ngakoue – 12.0; DT Malik Jackson – 8.0; and DE Dante Fowler Jr. – 8.0). The team's 55 sacks were the second-most in franchise history, trailing only the 1999 season (57). Campbell was selected to his third Pro Bowl and earned first-team All-Pro honors in addition to setting franchise records for sacks in a season and sacks in a game (4.0 in Week 1 at Houston). In addition, Campbell was named AFC Defensive Player of the Year by the NFL 101 Awards, and Jackson and Ngakoue were both selected to their first career Pro Bowl in 2018.

Previously Rebrovich spent four seasons with the Buffalo Bills, serving in various roles on the defensive side. In 2016, the Bills defense finished fourth in the league in sacks per pass play with Rebrovich serving as the Bills defensive line coach. In 2015, Rebrovich oversaw the outside linebackers and helped mentor a defense that was third in the league in opposing quarterback completion percentage at 57.6 percent.

Prior to being tasked with overseeing the Bills outside linebackers, Rebrovich was the team's assistant defensive line coach in 2014 and Rebrovich's work with the Bills helped the team finish fourth in the NFL in total defense. The Bills defensive line played a large role in that success, leading the NFL with 54.0 sacks.

During his first season with the Bills in 2013 as a defensive quality control coach, Rebrovich helped coach a defense that established a franchise-record 57.0 sacks.

Prior to Buffalo, Rebrovich spent the 2011 and 2012 seasons at Syracuse as a defensive assistant under Head Coach **Doug Marrone**. From 2008-10, Rebrovich was the defensive coordinator at SUNY Cortland. Rebrovich worked with the defensive line and served as the head strength and condition coach at Ferris State University from 2005-07 and Concord University in 2004. Rebrovich began his coaching career at his alma mater of Cortland as the team's defensive line and strength coach for three seasons (2001-03).

A native of Clarence, N.Y., Rebrovich earned a bachelor's degree in sports management in 2000 from SUNY Cortland. He and his wife, Trisha, have two daughters, Reese and Madison.

	REBROVICH'S COACH	ING CAREER
Year	School/Team	Position
2017-	Jacksonville Jaguars	Assistant Defensive Line Coach
2016	Buffalo Bills	Defensive Line Coach
2015	Buffalo Bills	Outside Linebackers Coach
2014	Buffalo Bills	Assistant Defensive Line Coach
2013	Buffalo Bills	Defensive Quality Control
2011-12	Syracuse	Defensive Quality Control
2008-10	SUNY Cortland	Defensive Coordinator
2005-07	Ferris State	Defensive Line Coach
2004	Concord	Defensive Line Coach
2001-03	SUNY Cortland	Defensive Line Coach

### MIKE RUTENBERG

ASSISTANT LINEBACKERS COACH



Now in his sixth season with the club, **Mike Rutenberg** was named assistant linebackers coach for the Jaguars after serving two seasons as the team's defensive assistant and three seasons as the assistant defensive backs coach. In his current role, Rutenberg works with Linebackers Coach **Mark Collins**, as well as assisting Defensive Coordinator **Todd Wash**.

In 2017, LB **Telvin Smith** led the team in tackles with 102 (76 solo) and also recorded 12 tackles for a loss, one sack, three INTs (one INT-TD), five passes defensed, one forced fumble and two fumble recoveries, one of which he returned for a score. Among other accolades, Smith was named to the AP All-Pro second team and his first career Pro Bowl selection. Second-year LB **Myles Jack** finished second on the team in tackles with 90 (66 solo) and finished the 2017 postseason with 19 tackles (16 solo), one sack, one forced fumble, one fumble recovery, three passes defensed, two tackles for a loss and one INT. Myles Jack wasn't down.

Prior to joining the Jaguars in 2013, Rutenberg served as defensive backs coach at New Mexico State and added the responsibility of pass game coordinator. In 2011, he guided the group to nine interceptions and 32 passes defensed. Prior to joining the New Mexico State staff, Rutenberg spent three years (2006-08) at UCLA where he was the Bruins' defensive intern and graduate assistant.

Rutenberg served as the assistant to Washington Redskins Head Coach **Joe Gibbs** from 2004-05. He served as a player personnel intern and assistant in 2003 for the Redskins.

Rutenberg, born Oct. 29, 1981, received his bachelor's degree from Cornell in 2003. He and his wife, Stacey, reside in Jacksonville.

RUTENBERG'S COACHING	CAREER
School/Team	Position
Jacksonville Jaguars	Asst. Linebackers Coach
Jacksonville Jaguars	Defensive Assistant
New Mexico State	Defensive Backs Coach
UCLA	Defensive Graduate Asst.
Washington Redskins	Assistant to Head Coach
Washington Redskins	Player Personnel Intern
	Jacksonville Jaguars Jacksonville Jaguars New Mexico State UCLA

### **CEDRIC SCOTT**

ASSISTANT STRENGTH AND CONDITIONING COACH



**Cedric Scott** is in his sixth season on the Jaguars coaching staff as assistant strength and conditioning coach working under Strength and Conditioning Coordinator **Tom Myslinski.** 

Scott worked in 2012 at the University of North Carolina in the strength and conditioning department before joining the Jaguars. He previously served three years (2009-11) at his alma mater, the University of Southern Mississippi on the strength and conditioning staff, also spending his last two years as head strength and conditioning coach for men's basketball. Scott was a standout defensive end for Southern Mississippi, where he received his bachelor's degree in exercise physiology and his master's degree in sports administration. He earned All-America honors as a senior defensive end and was named the Conference USA Defensive Player of the Year in 2000.

Scott was a fourth-round draft pick for the New York Giants in 2001 and played several years in the NFL. He also spent time with the Scottish Claymores of the World League in 2004; and was part of the Canadian Football League's 2005 Grey Cup champion team with the Edmonton Eskimos. That same year, the defensive line broke the team record for the most sacks.

In 2015, Scott was inducted into the University of Southern Miss Sports Hall of Fame after a stellar four-year career that resulted in three Conference USA Championships (1996, 1997 and 1999) and career totals of 199 tackles, including 47.0 tackles for loss, and 28.0 sacks.

A native of Gulfport, Miss., Scott is married to the former Dorian Wallace. The couple has two sons, Cedric "CJ" Scott, Jr. and Cameron Anthony.

	SCOTT'S COACHING	G CAREER
<u>Year</u> 2012- 2009-11	School/Team Jacksonville Jaguars Southern Mississippi	Position Asst. Strength & Conditioning Coach Strength & Conditioning Coach

### TONY SPARANO JR.

ASSISTANT OFFENSIVE LINE COACH



**Tony Sparano Jr.** was hired as the assistant offensive line coach on Jan. 19, 2017. He previously spent two seasons as the tight ends coach for the Buffalo Bills and is in his eighth season as an NFL coach.

In 2017, Sparano helped coach a unit that allowed a franchise single-season-low 24 sacks and produced a league-leading 141.4 rushing yards per game.

In 2016, Sparano oversaw the Bills leading receiver, TE **Charles Clay**, as he produced 57 receptions for 552 yards and four touchdowns, which ranks as the third best season by a Bills tight end in team history. Sparano helped Clay transition seamlessly in 2015 as Clay joined the Bills from the Miami Dolphins and went on to make 51 receptions for 528 yards and three TDs in his Bills debut season. In addition to Clay providing the Bills aerial attack with a consistent target, Sparano's tight end group helped pave the way to the Bills having both the top rushing attack in the NFL in yards (2,432) and yards per carry (4.78) in 2015.

Prior to joining the Bills, Sparano spent three seasons with the New York Jets. In 2014, he served as an offensive assistant and from 2012-13 he served as an intern, working with the offense specifically in 2013.

Sparano spent the 2011 season with the Miami Dolphins as the offensive quality control coach. Before entering the NFL ranks, Sparano spent one year in the UFL with the Hartford Colonials as their assistant defensive line coach.

Sparano attended the University of Albany where he was a three-year letterman at defensive end. He is married to his wife, Rebecca, and has three kids, Tony Jr., Gabriella and Mia.

GE THE STATE OF TH	SPARANO JR.'S COACHING CAREER	
Year	School/Team	Position
2017-	Jacksonville Jaguars	Asst. Offensive Line Coach
2015-16	Buffalo Bills	Tight Ends Coach
2014	New York Jets	Offensive Assistant
2012-13	New York Jets	Intern
2011	Miami Dolphins	Offensive Quality Control Coach
2010	Hartford Colonials	Asst. Defensive Line Coach

### TYRONE WHEATLEY

RUNNING BACKS COACH



**Tyrone Wheatley** was hired as the running backs coach for the Jaguars on Jan. 16, 2017 and is in his second season with the team. Previously, he served two years in the same role at the University of Michigan. Wheatley served under Head Coach **Doug Marrone** at Syracuse University (2010-12) and with the Buffalo Bills (2013-14).

In 2017, the Jaguars led the league in rushing (141.4 yards/game) for the first time in franchise history. Under the tutelage of Wheatley, **Leonard Fournette**, the fourth overall selection in the 2017 NFL draft, was the team's lead back as he finished his rookie campaign with 268 carries (rookie franchise record) for 1,040 yards and nine rushing TDs. Fournette added five 100-yard rushing games and also contributed through the air hauling in 36 receptions for 302 yards and one TD. Overall, Fournette recorded 304 touches for 1,342 scrimmage yards and 10 TDs. Fournette was one of eight players in the NFL in 2017 with at least 1,000 scrimmage yards and 10 TDs and his 1,342 scrimmage yards are the third-most by a rookie in franchise history, trailing only **Fred Taylor** (1,644) and **Maurice Jones-Drew** (1,377). Fournette tallied four rushing TDs in the playoffs, setting a franchise postseason record.

In 2016 with Michigan, Wheatley led a running back group that featured four rushers with 400-plus yards and accounted for a combined 25 TDs: **De'Veon Smith** (846 yds., 10 TDs), **Chris Evans** (614, four), **Karan Higdon** (425, six) and **Ty Isaac** (417, five). Wheatley's group finished second in the Big Ten with 212.9 rushing yards per game, while Smith was named Big Ten co-Offensive Player of the Week after he tallied a season-high 23 rushes for a career-high 158 yards in Michigan's win against Indiana.

The 2015 Wolverine backs surpassed 2,000 rushing yards, gaining 2,057 yards on 203 carries (4.2 avg.) with 27 TDs. The offense produced 200-yard rushing efforts in five games during the year, led by 254-yard outputs against UNLV and BYU and nine different Wolverines scored rushing touchdowns, led by Smith (six) and FB **Sione Houma** (five). TB **Drake Johnson** contributed four rushing scores and three others reached the end zone twice on the ground. Houma carried the ball 43 times for 184 yards (4.3 avg.) and scored five touchdowns in 2015 after having never carried the ball prior to the year.

Wheatley guided the running backs for the Buffalo Bills from 2013-14 under Marrone. During his time with the Bills, he mentored pros including RBs **Fred Jackson** and **C.J. Spiller**. The Bills averaged 3.7 yards per rush in 2014, and 4.2 yards per rush in 2013.

Prior to coaching in the NFL, Wheatley spent five seasons in the collegiate ranks. From 2010-12, he coached running backs at Syracuse University. While with the Orange, he coached RB **Delone Carter** to a 1,000-yard season in 2010 and a second-team All-Big East selection. He also helped Syracuse win two Pinstripe Bowls during his tenure (2010, 2012).

Wheatley spent one year each at Eastern Michigan University (2009) and Ohio Northern University (2008) as the running backs coach. At EMU he also served as the program's recruiting coordinator.

Wheatley got his start in coaching at his high school alma mater, Dearborn Heights Robichaud, in 2007. He took a team that had gone 0-9 before his arrival and led them to a 9-2 record and appearance in the state playoffs. He also coached track and field.

Shortly after retiring from the NFL, Wheatley held two appointments as a Minority Coaching Fellow in the league, first with Tampa Bay (2006) and then with Pittsburgh Steelers (2008). While completing his degree at U-M in kinesiology, Wheatley served as a volunteer assistant with the Michigan track and field program (2005-06).

Wheatley played 10 NFL seasons after being selected 17th overall by the New York Giants in the 1995 draft. He played in New York through the 1998 season, and then joined the Oakland Raiders. Wheatley played with the Raiders from 1999-2004, and appeared in the 2003 Super Bowl. During his playing career he amassed 6,562 all-purpose yards as a running back and kick returner, and scored 47 touchdowns.

Wheatley had a distinguished career in the Michigan backfield from 1991-94, including three straight All-Big Ten selections (1992-94). As a sophomore in 1992 he won the Big Ten's Offensive Player of the Year award and capped that season with a 235-yard game in the Rose Bowl, earning him the game's MVP award. He rushed for 1,357 yards and 13 touchdowns while adding three receiving TDs and one on a kickoff.

He broke the 1,000-yard barrier in both his junior and senior seasons as well, totaling 1,129 and 1,144, respectively. Wheatley finished his Michigan career with 4,187 rushing yards, 510 receiving yards and 53 total touchdowns.

Wheatley also had a standout track and field career in the maize and blue, winning three letters (1993-95). He earned an All-America citation for his eighth-place finish in the 110-meter hurdles at the 1995 NCAA Championships. He won the Big Ten's Outdoor title in the 110-meter hurdles in 1994. Wheatley still owns top-five times in Michigan history in the 100-meter dash (5th) and 110-meter hurdles (4th).

A native of Inkster, Michigan, Wheatley earned his bachelor's degree in 2008 from Michigan. He and his wife Kimberly have five children: Tyrone, Jr., Terius, Tyrique, Tiana and Tamari. Tyrone Jr. is a senior tight end at Michigan, while redshirt freshman Terius competes at running back at Virginia Tech.

Wheatley was inducted into the Michigan Sports Hall of Fame in 2012.

	WHEATLEY'S COACHI	NG CAREER
Year	School/Team	Position
2017-	Jacksonville Jaguars	Running Backs Coach
2015-16	Michigan	Running Backs Coach
2013-14	Buffalo Bills	Running Backs Coach
2010-12	Syracuse	Running Backs Coach
2009	Eastern Michigan	Running Backs Coach
2008	Ohio Northern	Running Backs Coach

# TYLER WOLF DIRECTOR OF TEAM ADMINISTRATION

**Tyler Wolf** is in his sixth season with the Jaguars. Wolf is in his second season as the director of team administration after spending his first four seasons as the assistant to the head coach.

Wolf works directly with Head Coach **Doug Marrone** in organizing the day-to-day operations of the team. His responsibilities include overseeing player and staff communications with the head coach and managing the football calendar, which includes the offseason program, minicamp, training camp and in-season schedules.

Additionally, Wolf serves as the coaching staff's liaison on all matters relating to the athletic training, equipment, video and public relations departments, serving as the point of communication in administering every Jaguars practice and team function.

Wolf spent two seasons (2011-12) on the Tennessee Tech coaching staff, where he served as an administrative assistant for Head Coach **Watson Brown** and the Golden Eagles in 2011. In that role, he served as the point of contact for team logistics, meals and youth camps. In 2012, Wolf was promoted to special teams coordinator.

A native of Cookeville, Tenn., Wolf had a five-year career at the University of Tennessee where he began as a walk-on in 2006. He played three seasons under Phil Fulmer, one year under Lane Kiffin and his final season under Derek Dooley. Wolf earned a scholarship in 2010 and started on all four special teams units. He was on the roster for bowl games in four of his five seasons – the 2006 and 2007 Outback Bowls, the 2009 Chick Fil-A-Bowl, and the 2010 Music City Bowl. Wolf earned his bachelor's in 2010 and master's degree in sports management in 2011 from Tennessee and was a four-time Academic All-SEC selection.

	WOLF'S COACHING CAREER	
<u>Year</u> 2013- 2011-12	School/Team Jacksonville Jaguars Tennessee Tech	Position Director of Team Administration Administrative Assistant
2011-12	Tellilessee Tech	Auministrative Assistant



### **CHRIS POLIAN**

DIRECTOR OF PLAYER PERSONNEL



Chris Polian, a veteran with 23 years of NFL scouting experience, is in his sixth season with the Jaguars and fourth season as the director of player personnel after having joined the Jaguars in 2013 as director of pro personnel. Prior to arriving in Jacksonville, Polian spent the 2012 season with the Atlanta Falcons as executive scout and three seasons (2009-11) as vice president and general manager of the Indianapolis Colts. He first joined the Colts in 1998, where he served as director of pro scouting for three seasons (1998-2000). He held the title of assistant director of football operations from 2001-03, was promoted to assistant general manager/football operations in 2004 and spent five seasons (2005-09) as vice president of football operations.

From 1999-2009, the Colts earned a 128-48 regular season record, the best mark in the NFL by a margin of eight games, and playoff appearances in 10 of 11 seasons including seven division titles and a Super Bowl championship in 2006. The club became the only team to win 12-plus games in seven consecutive seasons. Prior to joining the Colts, Polian worked with the Carolina Panthers for four years (1994-97). He was an assistant in the player personnel department for the Sacramento Gold Miners in 1993.

The New York City native earned a bachelor's degree in communications from John Carroll University in 1993. His father, Bill, a 2016 Pro Football Hall of Fame Inductee, is a former general manager of the Bills (1986-1993), the Panthers (1994-97) and the Colts (1997-2009) and is currently an NFL analyst for ESPN. His brother, Brian, is the special teams coordinator at Notre Dame and brother Dennis is the associate athletic director, football, at the University of Arizona. He and his wife, Debbie, have three children, Jack (16), Caroline (14) and Kate (11).

### ANDY DENGLER

ASSISTANT DIRECTOR OF PLAYER PERSONNEL



**Andy Dengler** is in his 21st season with the Jaguars and his sixth as assistant director of player personnel after being promoted to the post on May 2, 2013. Dengler spent two seasons as director of college personnel prior to his elevation. Dengler is responsible for scouting the top collegiate players throughout the nation. He joined the Jaguars from the National Football Scouting Combine, where he was an area scout in the Northeast and mid-Atlantic regions the previous four years.

Previously Dengler served as an assistant head coach, offensive line coach and defensive backfield coach at St. Joseph's College (Ind.) from 1992-95. He was offensive coordinator, interim head coach and offensive line coach at Tiffin University 1990-92, as well as a graduate assistant at Bowling Green (1988-90).

Dengler graduated with a degree in history from Heidelberg College, and he received his master's in secondary education from Bowling Green. He was born Sept. 9, 1963 in Berea, Ohio.

### **CHRIS DRIGGERS**

DIRECTOR OF PRO PERSONNEL



**Chris Driggers** is in his 25th year with the Jaguars and his 21st year in scouting. He is one of six current staff members who joined the Jaguars in 1994.

Driggers is in his fourth season as the director of pro personnel after spending the previous six seasons as a pro scout. Prior to serving as a pro scout, Driggers spent nine seasons scouting the Southwest region of the country. He began his career with the Jaguars in football operations before moving to salary cap administrator, assisting in player contract proposals, salary cap administration and negotiating player contracts. He became a scouting assistant in 1998.

A native of Jacksonville, Driggers graduated from the University of Alabama with a degree in finance. He and his wife have three sons.

### **MARK ELLENZ**

DIRECTOR OF COLLEGE SCOUTING



Mark Ellenz is in his sixth season with the Jaguars. He was promoted to director of college scouting in January 2016 after joining the team as the eastern regional scout in 2013. Prior to joining the Jaguars, Ellenz spent 12 seasons with the Indianapolis Colts, including the last seven as an area scout. He joined the Colts in January 2001 and served five seasons as a scouting assistant. Before joining Indianapolis, he was an assistant defensive backs coach at the University of Wisconsin-La Crosse in 2000. He graduated from Wisconsin-La Crosse in 2001 with a master's degree in sports administration. Ellenz also earned a bachelor's degree in business administration from the University of St. Thomas in 1998, where he was a three-year letterman at strong safety. He spent the 1998-99 seasons as an assistant training camp coordinator with the New Orleans Saints. Ellenz and his wife, Sara, have two children, Isabel and Max.

### **DEJUAN POLK**

ASSISTANT DIRECTOR
OF PRO PERSONNEL



**DeJuan Polk** was hired by the Jaguars as the team's assistant director of pro personnel on March 1, 2016.

Polk is in his third season with the Jaguars after spending the previous 10 seasons with the Atlanta Falcons (2006-15), most recently as the pro personnel coordinator in 2015. Prior to his promotion to pro personnel coordinator, Polk spent three seasons (2012-14) as the director of pro scouting, where he oversaw all aspects of the pro scouting department, including preparation for free agency, advance scouting of upcoming opponents, management of the waiver wire and the evaluation of all players in the NFL and other professional leagues.

During the 2008 season, Polk served as a college scout for the Falcons, covering the Midwest region and conferences such as the Big Ten and Mid-American Conference. Polk began his tenure with the Falcons in 2006 as a pro personnel assistant, coordinating free agent workouts, maintaining the "short-list" and scouting future opponents.

In 2005, Polk served as the defensive tackles coach at South Carolina State following a four-year career (1999-2003) as a defensive tackle at Clemson University. Polk and his wife, Katrina, have one daughter, Tara.



**Greg Jones** was promoted to pro scout in May 2018. He was originally hired as a scouting associate on June 7, 2016 after previously serving as a coaching intern. In his current role, Jones has numerous duties, including preparation for free agency, advance scouting of upcoming opponents, management of the waiver wire and the evaluation of all players in the NFL and other professional leagues.

Jones, who played nine seasons for the Jaguars before completing his career with the Houston Texans, was originally a second-round selection (55th overall) by the Jaguars in the 2004 NFL Draft and played fullback, primarily blocking for RBs **Fred Taylor** and **Maurice Jones-Drew**. Jones appeared in 115 games with 67 starts during his nine-year career in Jacksonville, totaling 911 rushing yards and 10 TDs on 270 carries. Jones also added 437 career receiving yards and three receiving TDs on 68 catches during his tenure with the Jaguars.

Jones was a four-year standout at Florida State University before graduating with a major in sports management in Spring 2004. Jones totaled 23 career rushing touchdowns and 2,535 career rushing yards, the sixth-most rushing yards in school history.

Jones and his wife, Dana, currently live in Jacksonville with their kids Greg, Caden, Carter and Aston.

# PAUL ROELL ASSISTANT DIRECTOR OF COLLEGE SCOUTING

A veteran NFL scout of 28 years, **Paul Roell** is in his sixth season as the Jaguars assistant director of college scouting after previously serving as regional scout for the Minnesota Vikings for seven seasons (2006-12). Roell has been a part of six division champion teams in six of the last 12 seasons, including three AFC South titles with the Indianapolis Colts from 2003-05 and one AFC South title with the Jaguars in 2017. He spent 15 seasons (1991-2005) as a member of the Colts staff as an area scout. During his career with the Colts, he helped build a team that became one of the NFL's elite. The Colts advanced to the playoffs under three head coaches – **Ted Marchibroda**, **Jim Mora** and **Tony Dungy**. The Colts had a span of six playoff appearances in seven seasons and amassed a 48-16 regular season mark from 2002-05.



**Tim Mingey** has been with the Jaguars since the team's inception in 1994. He has the responsibility of scouting the Southeast. In February 2010, Mingey was presented the C.O. Brocato Scout of the Year Award from the Pro Football Hall of Fame.

Mingey is one of six current staff members who joined the franchise in 1994. Before joining the Jaguars, Mingey spent 11 years as a college assistant coach and then 10 years as a recruiting coordinator. His college coaching career began in 1973 as defensive coordinator/inside linebackers coach at St. Joseph's College (Ind.), where he had been a three-year varsity letterman as a defensive back. He was a graduate assistant at Western Michigan in 1974-75 before serving as defensive coordinator at Loyola Academy in 1976 and returning to Western Michigan as an assistant coach from 1977-81. In 1982, Mingey coached the secondary at East Carolina, and in 1983 he coached at Miami (Ohio) University as defensive coordinator/inside linebackers coach.

In 1984, Mingey was named the recruiting coordinator at the United States Military Academy. He served there until 1987, and then spent 1988-90 as recruiting coordinator at Tennessee. In 1991, Mingey returned for three more years at the U.S. Military Academy before joining the Jaguars.

Mingey received a bachelor of science degree in physical education from St. Joseph's College in 1972 and a master of arts in physical education in 1976 from Western Michigan. Mingey was born January 1, 1950 in Chicago.



Casey Belongia is in his fifth season with the Jaguars and his second as a college scout. In his current role, he is responsible for scouting the West Coast. He served as a scouting assistant for two years (2015-16) after working as an intern in the Jaguars personnel department following the 2014 regular season and through the 2015 NFL Draft. He began his career in Jacksonville as an intern with the Jaguars equipment staff for the 2014 season. Belongia served as an equipment assistant while in high school and college with the Green Bay Packers beginning in 2007 and spent seven seasons assisting the club's equipment staff. He graduated from St. Norbert College (De Pere, Wisconsin) in 2014.



**Jason DesJarlais** is in his 12th season with the Jaguars. In his role, he scouts the Midwest. He joined the Jaguars as the BLESTO scout for the Southeast area on May 18, 2007. Prior to joining the Jaguars, he was the special teams coordinator/defensive assistant at Yale University. While at Yale, he served as a scouting intern with the Jaguars in 2006.

DesJarlais worked as the special teams/recruiting coordinator and secondary coach at Jacksonville University (2005-06) and served as the defensive coordinator/recruiting coordinator at the University of San Diego from 2002-05, including a stint in 2003 as the interim head coach. From 2000-02, he worked as a defensive line and strength coach at Bates College. Prior to that, he coached the defensive line unit at both San Diego (1999-2000) and Humboldt State University (1997-99) as well as the University of Montana (Western) from 1996-97.

DesJarlais attended the University of Montana at Western, playing defensive end there from 1992-95 and twice earning All-America honors (1994-95). He was also named Defensive MVP of the 1996 National All-Star Game. On September 26, 2015 he was inducted to the University of Montana Western Hall of Fame and is a member of the 1994 Hall of Fame Football Team. DesJarlais graduated with a bachelor's degree in Education, in addition to a Master's in science (emphasis in Physiology) from Humboldt State University.

### JARROD HIGHBERGER

COLLEGE SCOUT



**Jarrod Highberger** is in his ninth season overall with the Jaguars and sixth season as a scout after being promoted from scouting assistant to college scout on May 6, 2013. He is responsible for scouting the Southwest.

Highberger joined the Jaguars in December 2010 as an administrative assistant in the player personnel department following a two-year coaching tenure at Robert Morris University in Pittsburgh, where he served as the quarterbacks coach under Head Coach **Joe Walton.** The Colonials were Northeast Conference champions in 2010.

A native of Blairsville, Pa., Highberger earned his bachelor's degree in business administration from Carnegie Mellon University in Pittsburgh, where he was a four-year starter at quarterback for the Tartans under Head Coach **Rich Lackner**. He obtained a master's degree from Robert Morris University in Instructional Leadership during his coaching tenure.

Highberger is married and resides in Pittsburgh.

### **JARED KIRKSEY**

**COLLEGE SCOUT** 



**Jared Kirksey** is in his 11th season in the NFL and his sixth season with the Jaguars. Kirksey was originally hired by Jacksonville in May, 2013 to serve as the BLESTO Scout for the Jaguars player personnel department and was promoted to college scout prior to the 2014 season. Kirksey serves as the Jaguars primary college scout in the Northeast, covering Connecticut, New Jersey, Maine, Delaware, New Hampshire, Maryland, Massachusetts, New York, Pennsylvania, Rhode Island and Vermont.

Prior to joining the Jaguars, Kirksey spent three seasons (2010-12) with the Tampa Bay Buccaneers and two years with the Houston Texans (2008-09), where he served as the college and pro scouting intern. During his time with the Texans, Kirksey was in charge of evaluating specialists (punters, kickers, long snappers) from all 32 teams around the league, among other duties. Kirksey also worked closely with Texans General Manager **Rick Smith** and Director of Personnel **Brian Gardner** in evaluating free agents and the status of the organization.

Kirksey played collegiately at the University of Central Florida. He was born on July 29, 1985 in Gainesville, Fla. His father, Larry, previously served as the wide receivers coach for Jaguars and the Texans.

### COLLEGE SCOUT



**Marty Miller** is in his 17th season with the Jaguars, joining the organization on February 21, 2002. He is in his 10th season as the West Coast regional scout. In addition to covering the West Coast, Miller has additional pro personnel responsibilities scouting select free agents on NFL rosters.

Previously, Miller worked the Northeast as a regional scout. In his initial season in Jacksonville, he worked as the team's scouting assistant. In that capacity, he assisted the pro scouting department evaluating players in NFL Europe, the CFL, the Arena League and doing advance scouting of NFL teams and their practice squads. Miller also served as coordinator of football administration for the Los Angeles Xtreme of the XFL, and he worked as a part-time staff assistant for the San Diego Chargers and the Kansas City Chiefs. He is the son of **Les Miller**, a longtime NFL personnel director.

Diagnosed with Young Onset of Parkinson's Disease in 2009, Miller hopes to use his platform as a representative of the NFL as a springboard to Parkinson's awareness and education. A graduate of Pacific Christian College, he and his wife, Kerinda, live in Boise, Idaho, with their daughter, Channing, and son, Gannon.

### ANTONIO ROBINSON

COLLEGE SCOUT



**Antonio Robinson** was hired by the Jaguars in May, 2013 and is in his sixth season in the NFL. He was promoted to college scout in June, 2016. He is responsible for scouting the Mid-Atlantic, covering Tennessee, Kentucky, Ohio, West Virginia, and North Carolina. Robinson provides reports on the top players in that area.

Robinson is a Tallahassee, Fla. native who has three years of coaching experience at the high school level. He served as the running backs coach at Leon High School, where he was responsible for conducting drills and helping develop game plans. Robinson graduated from Florida State University in the spring of 2013 with a Bachelor of Science degree in Sport Management. His brother, Anthony, is a regional scout for the Atlanta Falcons.

### **CHRIS SNEE**

**COLLEGE SCOUT** 



**Chris Snee**, two-time Super Bowl champion and four-time Pro Bowl selection, was hired as a college scout on June 14, 2017.

Snee evaluates collegiate offensive linemen, travels to visit collegiate prospects across the nation and provides reports to Jaguars Director of College Scouting Mark Ellenz. Snee also assists Offensive Line Coach Pat Flaherty and Assistant Offensive Line Coach Tony Sparano Jr. with the team's offensive line unit at minicamp and training camp practices, and as needed. Snee previously served as a consultant for the Jaguars at the 2017 NFL Combine in Indianapolis.

Snee started 141 career games during 10 seasons with the New York Giants (2004-13) after originally being selected in the second round of the 2004 NFL Draft. He was a first-team All-Pro in 2008, was selected to the Pro Bowl in 2008, 2009, 2010 and 2012, and was a two-time Super Bowl champion with the Giants, defeating the Patriots in Super Bowl XLII and Super Bowl XLVI.

Snee attended Boston College and was a second-team All-America selection at right guard. A native of Susquehanna County, Pa., Snee attended Montrose High School and was a two-time All-State selection, as well as a three-time All-Conference pick.

Snee and his wife, Kate, have four children: Dylan, Cooper, Walker and Hartley.

### **JOSEPH ANILE**

SCOUTING ASSOCIATE



Joseph Anile was promoted to scouting associate in May, 2018 after being hired in the summer of 2017 as a scouting assistant. He graduated from Colby College (Waterville, Maine) in 2017 with a bachelor's degree in economics and has significant experience working as an academic research assistant for its economics department where he published his economics honors thesis titled, "Is Zero A Bad Thing? Investigating Spillover Effects of Zero Interest Rates." A multi-sport award-winning athlete, Anile played quarterback for Colby's football team and defense for its lacrosse team. Anile also played tournament baseball and ice hockey, including the 2012 AAA Tier I U.S. National Championship team. Anile is the nephew of legendary college football coach and longtime NFL personnel director **Dom Anile**.

### **BRIAN SQUEGLIA**

SCOUTING ASSOCIATE



**Brian Squeglia** is in his second season with the Jaguars after being hired as a scouting associate during the Summer of 2017. Prior to joining the Jaguars, Squeglia served as the assistant director of player personnel at Louisiana State University and worked closely with Jacksonville's first round (fourth overall) draft selection, **Leonard Fournette**, during the 2016 season. Squeglia spent the 2014 and 2015 seasons working as a football recruiting specialist at Mississippi State University after a two-year stint (2012-13) at Jacksonville University, where he served as the assistant director of football operations and a defensive assistant coach. Squeglia earned his master's degree in leadership/organizational development in 2014 at Jacksonville University and graduated with a bachelor's degree in sports management from the University of North Florida in 2011. Squeglia is a native of Jacksonville. He and his wife, Amy, have one daughter, Leila.

### **LESLIE LADD**

COORDINATOR OF SCOUTING ADMINSTRATION



### DANA DESJARLAIS

ASSISTANT TO THE GENERAL MANAGER AND ADMINISTRATOR OF FOOTBALL OPERATIONS



### TONY KHAN

SENIOR VICE PRESIDENT OF FOOTBALL ADMINISTRATION AND TECHNOLOGY



Tony Khan was named senior vice president, football technology and analytics for the Jaguars in July of 2012 and is in his seventh season in that role.

Under Khan's guidance, the Jaguars created a football technology and analytics group in 2012. In addition to being a valued asset to the coaching and scouting departments, the analytics team also explores new technology and its applications within all areas of the Jaguars organization, including fan experience, player development and injury prevention, as well as game analysis and player evaluation.

Khan, who is an owner of Fulham Football Club, was named the Fulham's vice chairman and director of football operations on Feb. 23, 2017. In that role, Khan assumed his responsibilities following a period of advising the football operations at Fulham, particularly in the area of analytics and research. Over the past two years at Fulham, Khan played an integral role in the identification, recruitment and signing of the players while continuing to oversee the club's statistical research department, which he created in 2015 to analyze football player performance and develop proprietary football performance.

In Khan's first year of duty, Fulham qualified for the EFL Championship playoffs. This past season, with Khan also assuming the position of general manager, Fulham finished third in the 24-club standings with a performance that featured a 23-match unbeaten string. After dispatching Derby County in a two-match playoff, Khan's Fulham club advanced to a winner-take-all for English Premier League promotion match vs. Aston Villa at Wembley Stadium, where Fulham prevailed dramatically to win 1-0 and return to the Premier League for the 2018-19 season.

Khan also is the owner and chairman of TruMedia Networks, a Boston-based engineering firm specializing in sports analytics solutions for leagues, franchises, and media partners across the sports industry. Khan acquired TruMedia Networks in 2015, and under his ownership, the company has expanded its sports analytics engineering services, with clients including ESPN, the NFL, Zebra, and over 60 percent of all Major League Baseball clubs.

Earlier this year, Khan made a strategic investment into Activist, a new entertainment company that will protect and build all aspects of an artist's career while leveraging their authentic voice and related platform in an effort to affect positive change. Activist, steered by industry leaders **Bernie Cahill** and **Gregg Suess**, provides comprehensive management services for its clients including music management, talent and brand management, and film and TV development.

Khan graduated from the College of Business at the University of Illinois in 2007 with a bachelor of science degree in finance. Khan graduated from the University of Illinois Laboratory High School in 2001, where his graduating class had the highest ACT average of any class at any school in America. He was also an Illinois State Scholar and a National Merit semifinalist. The award for dedication to the basketball program at the University of Illinois Laboratory High School is known as the Tony Khan Award. Khan currently serves on the advisory board of the University of Illinois Laboratory High School.

Khan grew up in Champaign-Urbana, Ill., where he was born on Oct. 10, 1982. Khan is single and splits his time between Jacksonville and London.

"What has made him a good fit is that he has the judgment now of the quality versus money thing. How to value talent. In soccer, it is a wide open, Wild West kind of environment. What to pay for the players, how to blend the academy kids with the veterans and things like that. I think the talent and the money are the two things you have to get right and he has done a great job with (Fulham CEO) Alistair (Mackintosh) and the rest of the team over there."

- Shad Khan on what has made Tony Khan such a good fit for Fulham

### **JOHN IDZIK**

SPECIAL ASSISTANT TO THE GENERAL MANAGER



**John Idzik** is in his fourth season with the Jaguars and 26th in the NFL after joining the organization in March, 2015. In his role, he works closely with General Manager **David Caldwell** and his staff in pro and college player evaluations, pro advances, salary cap management, contract negotiations and football administration.

Prior to joining the Jaguars, Idzik was general manager of the New York Jets in 2013 and 2014 where he directed all aspects of football operations, including coaching, player personnel and football administration. Idzik came to the Jets after six seasons with Seattle (2007-12) as the vice president of football administration. With the Seahawks he evaluated pro and college prospects while also overseeing player contract negotiations, the team's salary cap and most of the other aspects of day-to-day football operations. In addition, he acted as the club's primary liaison to the NFL, representing the club at league meetings. He served in similar capacities as director of football administration for the Arizona Cardinals from 2004-06, as well as assistant general manager for Tampa Bay. In his 11 seasons with the Buccaneers, Idzik began as a pro personnel assistant in 1993 and was elevated to director of football administration in 1996 before assuming assistant general manager duties from 2001-03. The Buccaneers won Super Bowl XXXVII following the 2002 season.

During his career, Idzik has been a member of nine NFL playoff teams, five divisional champions, three conference championship participants and a Super Bowl champion. He has been involved in the resurgence of four franchises to a championship caliber in Tampa (Super Bowl XXXVII champions), Arizona (eventual NFC champions), Seattle (eventual Super Bowl XLVIII champions) and Jacksonville (AFC South champions).

His football career began in 1982 coaching at SUNY Buffalo as a wide receivers assistant. Idzik then spent the 1990 season in Scotland with the Aberdeen Oilers of the British American Football League where he was the offensive coordinator under his father and longtime NFL assistant coach, the late John J. Idzik. He went on to serve as a graduate assistant at Duke University from 1991-92 where he assisted the offensive line and running backs.

Idzik graduated magna cum laude and earned Phi Beta Kappa honors from Dartmouth College in 1982, completing a bachelor's degree in mathematics while also lettering at wide receiver for the Ivy League Champion Big Green. He later earned a master's degree in liberal studies from Duke in 1992. He and his wife, Carol, have two sons, Bryant and Bradley and one daughter, Holly.

### SKIP RICHARDSON

DIRECTOR OF TEAM SECURITY



A veteran of 21 years in law enforcement, **Skip Richardson** joined the Jaguars on July 21, 1995. He directs every phase of security for the team, as well as handling security matters involving the NFL office. He works closely with local, state and federal law enforcement agencies, and was a member of the NFL security task force that was established after Sept. 11, 2001. Richardson also worked with **Paul Tagliabue's** staff regarding security for Super Bowl XXXIX in Jacksonville.

Richardson was previously a police S.W.A.T. team supervisor for the Jacksonville Sheriff's Office and planned security for all special events held in Jacksonville, such as the annual Florida-Georgia game, Gator Bowl and Jazz Festival. Richardson retired as a supervisor from the Jacksonville Sheriff's Office in 1995.

He received a degree in criminology from Florida State University. A native of Jacksonville, Richardson is active in the Police Athletic League. Richardson has also been active in Big Brothers Big Sisters of Northeast Florida and the Jacksonville Symphony Guild. He is a member of the American Society for Industrial Security, National Association of Chiefs of Police, Stadium Managers Association and the Florida Association of Licensed Investigators.

### TIM WALSH

DIRECTOR OF FOOTBALL ADMINISTRATION



**Tim Walsh** was named the Jaguars' director of football administration in 2007. He is in his 22nd year with the Jaguars organization and works closely with EVP of Football Operations **Tom Coughlin**, General Manager **David Caldwell** and Head Coach **Doug Marrone**.

Walsh's responsibilities include managing the Jaguars salary cap, developing the Jaguars strategic planning, crafting contract proposals and parameters, negotiating player contracts and budgeting and coordinating the Jaguars compliance with the NFL's Collective Bargaining Agreement and NFL Player Personnel rules.

Walsh started his NFL career in 1996 with the NFL Management Council, for which he monitored the league-wide salary cap and analyzed NFL player contracts. Walsh graduated summa cum laude in accountancy from the University of Notre Dame and earned his master's degree in sport management from the University of Richmond. He is a member of the Leadership Jacksonville Class of 2012.

### MARCUS POLLARD

DIRECTOR OF PLAYER DEVELOPMENT AND YOUTH FOOTBALL



Marcus Pollard is in his sixth season as director of player development and youth football for the Jaguars after being named to the post on March 24, 2013. In his current role, Pollard coordinates all team life skills programming as well as the Jaguars rookie club and NFL Rookie Success Program. In addition, he works closely with players on continuing education, career internships, professional development, employee assistance and financial education.

Pollard played 14 seasons (1995-2008) in the NFL as a tight end and spent time with Indianapolis, Detroit, Seattle, New England and Atlanta. He earned a roster spot in 1995 with the Colts after a tryout during training camp and played in all but six games for the club over a nine-year span from 1996-2004. He went on to play in 192 games with 131 starts and recorded 349 receptions for 4,280 yards and 40 touchdowns.

A native of Lanett, Ala., Pollard played basketball at Bradley University for two years after transferring from Seward County Community College in Liberal, Kan. He did not play collegiate football.

Following his retirement, Pollard served as an assistant coach at Lanett High School, from 2008-12. He and his wife, Amani, were cast members of the reality television show The Amazing Race in 2011. The couple has two sons, Myles Ashton and Micah Jayden, and two daughters, Aja Amani and Ayris Mae.

### HAMZAH AHMAD

DIRECTOR OF FOOTBALL OPERATIONS



Hamzah Ahmad is in his third season as director of football operations after signing on with the Jaguars as the director of football logistics & facilities in Feb., 2013. He oversees team logistics, which includes home hotel operations, selecting away game hotels and coordinating the team travel for domestic games and London. He is also responsible for the football-specific areas of the facility at TIAA Bank Field.

Prior to joining the Jaguars, Ahmad spent eight seasons with the Atlanta Falcons (2005–12) in various roles, but most recently as the senior event marketing/travel advance coordinator. He began his career as a training camp intern with the Falcons and completed a total of three internships with Atlanta before being hired as a full-time staff member.

Ahmad is originally from Pakistan and moved to Jacksonville with his family when he was 12 years old. He attended high school locally at Nease High School and graduated with a Bachelor of Arts in Business Administration from the University of Florida in 2004. Ahmad and his wife, Brandi, have two sons, Jayden and Mayson.

### J.K. LACOSTE

MANAGER OF TEAM TRAVEL



### **BRANDON ROTH**

MANAGER OF FOOTBALL OPERATIONS



### **BRIAN KENSIL**

FOOTBALL OPERATIONS COORDINATOR



### JIMMY LUCK

HEAD EQUIPMENT MANAGER



Jimmy Luck is in his sixth season as the head equipment manager for the Jaguars after being named to the post on Jan. 28, 2013. In his current role, Luck is responsible for overseeing the distribution, safety and maintenance of player equipment, daily upkeep of the locker room and coordinating travel logistics for all Jaguars-related equipment on road trips. Prior to joining the club, Luck spent nine seasons (2004-12) as assistant equipment manager for the Atlanta Falcons.

Luck's tenure with the Falcons included time with the Georgia Force of the Arena Football League. Prior to joining the Falcons, Luck served as equipment manager in the college ranks for The Citadel in 2003. He began his career in professional football in 2002 when he served as the equipment manager for the AF2's Charleston Swamp Foxes.

A native of Atlanta, Luck spent three seasons (1996-98) as coordinator of baseball operations for the University of Miami (Fla.). He was a sales rep for Rawlings Sporting Goods, covering Tennessee from 1998 to 2000. Luck graduated from Georgia Tech with a degree in management.

### **GEOFF DELUCA**

ASSOCIATE EQUIPMENT MANAGER



### **GEORGE PELLICER**

ASSOCIATE EQUIPMENT MANAGER



### **KYLE STILLWELL**

ASSOCIATE EQUIPMENT MANAGER



### MIKE PERKINS

DIRECTOR OF FOOTBALL TECHNOLOGY AND FACILITIES



**Mike Perkins** is in his 25th season with the Jaguars. His primary role is overseeing the football technology department for football operations, but he has worn many hats since joining the Jaguars in 1994. The football technology department manages all IT needs for the football side of the organization.

After 18 years as the Jaguars' video director, Perkins was promoted in 2012 to his new role as director of football technology and facilities. Perkins' duties included the design and construction of the Jaguars' locker room upgrade at TIAA Bank Field, in addition to design, planning and implementation of office space and technology for the football facilities.

In 2013, he served as project manager for phase two of the construction, bringing a new training room, rehab room and coaches offices on-line. He also oversaw the design and construction of the new Jaguars football facilities. Another new initiative under Perkins' direction was the implementation of Microsoft Surfaces for use by all coaches, scouts and players to view practice and game video. His group is also incorporating a new scouting system with the Microsoft Surface implementation to increase efficiency.

Perkins' responsibilities continue to include the shooting, compiling and editing of all game and practice video for coaches' and scouting analysis, cataloging NFL and college game video and producing "cut-ups." He also manages all video equipment and design of the Jaguars' video department, including applying the team's state-of-the art XOS editing system, and researching new technologies as they come available.

One of six current staff members who joined the franchise in 1994, Perkins was hired by the Jaguars on May 12, 1994, after serving as a video coordinator for three years at Syracuse University. Prior to that, he served with the Tampa Bay Buccaneers as assistant video director from 1987-90. Perkins was born May 24, 1967, in Tuscaloosa, Ala. Perkins and his wife, Jennifer, and sons, Tyler and Barrett, live in Jacksonville.

### **MIKE STOEBER**

DIRECTOR OF FOOTBALL SYSTEMS



Mike Stoeber is in his seventh season with the Jaguars. His roles include overseeing the day to day management of the team's IT department, including hardware supervision, network administration, database management and integration of video and data for all NFL and college games. He also assists in all forms of data analysis for both the coaching and scouting departments.

Stoeber started in the field of football technology at the University of Florida in 1989. His first job was the conversion of the Gators from 16mm film to a computer-based tape editing system. While at Florida under Head Coach **Steve Spurrier**, he assisted in making the video department a leader in technology, including being one of the first teams to utilize a digital editing system. In addition to supervising the digital video equipment, he served as game analysis coordinator with the role of overseeing data collections and use for game planning and recruiting. During this time, the Gators won six SEC championships and the 1996 national championship. After 12 years in the video department at Florida, Stoeber was promoted to director of football operations. He served as business manager for the football team, assisting all aspects of the team including team travel, budgets, recruiting, football camps and compliance.

In 2005, Stoeber moved into the private sector, working with Sagio Technology and then XOS Technology after they merged. During the next six years, he served as a senior field support representative and director of product marketing. In field support, his role included visiting over 60 NFL and college coaching staffs and discussing game analysis and statistical analysis. Based on these observations, he wrote the book titled "Football Game Analysis" and presented it twice at the American Football

Coaches Association's annual meeting.

Stoeber was born August 22, 1968 in Davenport, Iowa. Stoeber and his wife, June, and daughter, Elizabeth, live in Middleburg, Fla. During his off time, he is very involved in the sport of baton twirling, as his wife owns her own twirling studio and serves as instructor for the University of Florida Gatorettes.

# CHRIS REIER MANAGER OF FOOTBALL TECHNOLOGY





**Zach Beistline** is in his seventh year with the Jaguars and third as a football database analyst. Beistline began as a football operations intern in 2012 before being hired as a football statistics analyst in Jan. 2013. In his current role, Beistline works closely with the coaching and scouting departments on research projects by providing statistical analysis.

Beistline graduated from the University of North Carolina in 2012 with a degree in Exercise and Sport Science.





The Jaguars hosted their first home playoff game in 18 years on Jan. 7, 2018 – a 10-3 victory vs. Buffalo in the AFC Wild Card game.

### **MEDICAL STAFF**

### SCOTT TRULOCK

HEAD ATHLETIC TRAINER



**Scott Trulock** was hired as the Jaguars head athletic trainer on February 10, 2014 and is in his fifth season with the organization. Trulock, who spent the previous seven seasons as the head athletic trainer for the University of North Carolina's football program, joined the Jaguars with 11 years of NFL experience.

Trulock began his career in the NFL as an assistant athletic trainer with the Philadelphia Eagles from 1996-98. Trulock then worked for the San Diego Chargers from 1999-2001 before joining the Tampa Bay Buccaneers as the director of rehabilitation from 2002-03. Trulock won a Super Bowl ring in 2002 when the Buccaneers defeated the Raiders in Super Bowl XXXVII. Trulock spent three seasons (2004-06) as an assistant athletic trainer with the Denver Broncos. During his tenure in the NFL, Trulock has been a member of the Professional Football Athletic Trainers' Society (PFATS). In the PFATS, Trulock has served as the director of research for the research and education foundation. In this role, Trulock was responsible for spearheading the surveillance of injury data in order to establish trends in injury patterns to NFL players.

Trulock, a native of Orlando, Fla., earned his undergraduate degree in sports medicine from Valdosta State in 1994, and his master's degree from the University of North Carolina at Chapel Hill in 1996. Scott and his wife, Jamie, have two daughters.

### A.J. NEIBEL

ATHLETIC PERFORMANCE SPECIALIST/ PHYSICAL THERAPY ASSISTANT



**A.J. Neibel** is in his second season with the Jaguars after joining the organization on February 22, 2017. In his current role, Neibel assists the medical staff as well as the strength and conditioning staff in transitioning players back into participation following injury. Neibel also manages performance data for the coaching staff.

Neibel spent the previous six seasons with the Atlanta Falcons, most recently serving as the athletic performance manager in 2016. From 2013-15, Neibel served as the head strength & conditioning coach, after spending the 2011-12 seasons as the assistant strength & conditioning coach. Additionally, Neibel worked for the Atlanta Falcons' Physical Therapy Center in Snellville, Ga., before joining the team's athletic performance staff.

Neibel joined the Falcons in 2011 after a two-year stint as a strength and conditioning consultant with the San Francisco Giants of Major Baseball League and their affiliate, the San Jose Giants. Prior to joining the San Francisco Giants, Neibel spent six seasons with the Oakland Raiders as the strength and conditioning/sports medicine associate.

Neibel is a USA weightlifting certified, level one, Olympic lifting coach, a certified strength and conditioning specialist with National Strength and Conditioning Association, and certified in Russian Kettle bell training.

Neibel, a native of Cupertino, Calif., graduated from Long Beach State University in 1996 with a degree in sports psychology before earning a degree in physical therapy from Cerritos College in 1998. Neibel first broke into the NFL when he started with the Oakland Raiders as a strength and conditioning intern in 2003.

### MINDY BLACK

DIRECTOR OF PERFORMANCE NUTRITION



**Mindy Black** was hired as the team's director of performance nutrition on June 15, 2016 and is in her third season with the organization. She is responsible for designing the team's meals and personal nutrition plans in order to optimize player performance, recovery and injury prevention.

Mindy is board-certified in sports dietetics. Her past experience includes serving as a sports nutritionist for the University of Florida Athletic Association and Jacksonville University. She also owned a private practice in Jacksonville, where she worked with many professional and elite athletes of various sports.

### ROBBY HOENSHEL

ASSOCIATE ATHLETIC TRAINER/ PHYSICAL THERAPIST



### **JUSTIN BLAND**

ASSOCIATE ATHLETIC TRAINER



### **ROD SCOTT**

ASSOCIATE ATHLETIC TRAINER




2018 JACKSONVILLE JAGUARS

### **MEDICAL STAFF**

### DR. KEVIN KAPLAN

HEAD TEAM PHYSICIAN AND ORTHOPAEDIC SURGEON



**Dr. Kevin Kaplan** is in his sixth season as the Jaguars' head team physician after serving as the Jaguars' associate orthopaedic surgeon from 2009-13. He is responsible for all orthopaedic matters dealing with injuries to the musculoskeletal system.

Dr. Kaplan is board certified in orthopaedic surgery with a specialty certification in sports medicine and maintains a private practice at the San Marco location of the Jacksonville Orthopaedic Institute. He completed his orthopaedic residency at the New York University Hospital for Joint Diseases and a fellowship at the Kerlan Jobe Orthopaedic Clinic in Los Angeles. During his fellowship, Dr. Kaplan served as an assistant team physician for the Los Angeles Lakers, Dodgers, Kings and Anaheim Ducks.

He is a member of the NFL Physician Society, the American Academy of Orthopaedic Surgeons, and the American Orthopaedic Society for Sports Medicine. Dr. Kaplan is also a team physician for the Jacksonville Sharks, Jacksonville University, University of North Florida and Atlantic Coast High School.

### DR. MICHAEL YORIO

PHYSICIAN, INTERNAL MEDICINE



**Dr. Michael Yorio** is in his fifth season as the team's internal medicine physician. He is responsible for all matters dealing with illnesses and non-orthopaedic injuries.

Dr. Yorio is board-certified in Internal Medicine and Sports Medicine. He sees patients at the San Marco office of Jacksonville Orthopedic Institute. Prior to arriving in Jacksonville, Dr. Yorio served as the director, player medical services for the U.S. Open Tennis Championships in Flushing Meadows, N.Y. He was also team physician for the New York Islanders of the National Hockey League and has served as team physician for the University of Maryland at College Park, Hofstra University and Molloy College.



DR. STEVEN CRENSHAW

Associate Orthopaedic
Surgeon



DR. NIGEL SPARKS

Associate Orthopaedic
Surgeon



Team
Dentist



DR. FRANCISCO RODRIGUEZ

Radiologist



DR. ANTHONY ISELBORN

Team
Chiropractor



Team
Chiropractor

### ED BLOCK COURAGE AWARD

The Ed Block Courage Award annually honors a player from each NFL team who exemplifies a commitment to the principles of sportsmanship and courage. The winners are selected for courageous effort, as well as individual performance. The award is unique in the sense that voting is conducted by each team's players.

<u>Year</u>	<u>Winner</u>
1995	DT Paul Frase
1996	TE Derek Brown
1997	CB Dave Thomas
1998	QB Mark Brunell
1999	RB James Stewart
2000	OL Tony Boselli
2001	WR Jimmy Smith
2002	RB Fred Taylor
2003	DE Tony Brackens
2004	QB David Garrard
2005	
2006	LB Jorge Cordova

<u>Year</u>	. <u>Winner</u>
2007	OL Richard Collier
2008	OL Brad Meester
2009	. FB Greg Jones
2010	. DE Aaron Kampman
2011	. WR Jarrett Dillard
2012	. DE John Chick
2013	. OL Will Rackley
2014	
	. WR Allen Robinson
2016	. DT Sen'Derrick Marks
2017	. CB Aaron Colvin



CB **Aaron Colvin** earned the Jaguars 2017 Ed Block Courage Award after bouncing back from an ankle injury with the help of the team's medical staff.



ALISA ABBOTT Executive Assistant to Owner and President



DAVID ALTMAN
Director of Premium
Sales and Entertainment



**BEN BAKER** Manager of Concert Ticketing



LAUREN BAKER Senior Account Manager, Partnership Activations



VICTORIA BETTS, Account Manager, Partnership Activations



**TIM BISHKO**Director of Ticket
Operations



KELLEN BLUMBERG Manager of Advanced Analytics



ANNE BOCCUZZI Vice President of Partnership Activations



DARNELL BRADY Manager of Social Media



CONNIE BRAUER Manager of Fan Experience



FORREST BREWTON
Inside Sales
Representative



ALEX BROOKS Manager of Public Relations



KYLE BUERKETT Stadium Projects and Player Development Coordinator



CHRIS BURDETT Senior Graphics Designer



SAM BURGASSER Inside Sales Representative



CARLOS CACERES
Production Manager



TARA CACERES Manager of Member Experience



Staff Accountant



MICHAEL CARNAHAN Program Coodinator, Jaguars Foundation



ADRIENNE CARTAGENA Manager of Media and Promotions



**JOHN CASCIO**Director of Design and Digital



**DANIEL CAUDY**Account Executive,
Corporate Partnerships



NICK CELEHAR Inside Sales Representative



**ERIC CHAVES**Account Manager,
Ticket Sales



CHRISTY CLEMENTS
Inside Sales
Representative



TARA COFFIN Receptionist



NICK CORTES VFX Artist



WILL CRENSHAW Group Sales Representative



VICTORIA CROY Manager of People Development



JASON DEAN Senior Manager of Technology and Events



DAVE DeCANDIS
Executive Producer



MICHAEL DEMARTINO Vice President of Corporate Partnerships



TAD DICKMAN Director of Public Relations



MICHAEL DILLON Analytics & Insights Associate



SIDNEY DOSS Grassroots Marketing Coordinator



SHAWN DUBROW Manager of Inside Sales



ANDY ESWORTHY
Public Relations
Assistant



ABBY FERUCK Inside Sales Representative



JEFF FINGLAND Manager of Champions Club and Stadium Tours



SEAN FLOOD Senior Director of Ticket Sales and Service



**JOE FORTUNATO** Manager of Radio



**STEVEN FOWLER**Software Development and Technical Support Analyst



**CHRIS GARGANI**Vice President of
Sales and Service



RONALD GILBERT Senior CRM Analyst



SHANNON GRAY
Database and Applications
Development Manager



ALEXIS GUENTER Group Sales Representative



SAVANNAH HALLEY Booking and Event Coordinator



ANTHONY HENDRICKS
Account Manager,
Ticket Sales



ALEX HERNDON Member Experience Specialist



TAYLOR HES Inside Sales Representative



MAX HOCHMAN Broadcast Media Coordinator



KELSEY HOLMGAARD Fan Experience Coordinator



AMANDA HOLT Director of Communications



JESSICA HOTZELT Member Experience Specialist



KRISTEN INMAN Director of Private Event Sales



CARY JOHNS Director of Payroll and Benefit Plans



JESSICA JONES Vice President of People Development and Administration



**NOAH JONES** Technical Support Analyst



PATRICK KAVANAGH
Director of
Broadcasting



MELISA KEENAN Director of Corporate Accounting



CHRIS KERFORD Events and Entertainment Coordinator



MEGAN KERR Account Manager, Partnership Activations



KEVIN KLAMMER Manager of Premium Sales



ROB KUCHERA Account Manager, Ticket Sales



BRYAN KUPFER Ticket Operations Specialist



**KEVIN LANAHAN**Manager of Office
Logistics



ARRI LANDSMAN-ROOS Director of Analytics



SEBASTIAN LARA Inside Sales Representative



ASHLEY LEWIS Accounts Payable Coordinator



VICTOR LI Advanced Analytics Developer



TERRI LOVEDAY
Payroll and Benefit
Plans Coordinator



CALLIE LUCAS Event Coordinator



BOBBY LYLE Manager of Facilities Security



BRENDA MALLORY Receptionist



JOSH MARGULIES
Director of Marketing



SARAH MATHIS Senior Manager of Fan Experience



KATE McCCOY Personal Assistant to Shad and Ann Khan



**KYLE McCULLOUGH**Account Manager,
Ticket Sales



SHANNON McGREGOR Database Marketing Coordinator



CODY McLEOD Account Manager, Ticket Sales



THERESA MICHAEL
Executive Assistant,
Corporate Partnership, Fan
Experience and Ticketing



CARL MIKLAS Director of Finance and Funding Development, Jaguars Foundation



JAKE MILANO Account Manager, Partnership Activations



**JEFF MIRANDA** Senior Manager of CRM Analytics



JONATHAN MORICI Ticket Operations Specialist



THURMAN MORRIS Account Manager, Ticket Sales



BRENDAN MORRISON Senior Events and Entertainment Coordinator



CARLY NEMBACH Inside Sales Representative



MURPHY O'BRIEN Group Sales Representative



JOHN OEHSER Senior Writer



CARLOS OLIVERA Manager of Digital Media



ALEXA OLNEY Group Sales Representative



MICHELLE PAINTER

Manager of

Premium Member

Experience



**AMIT PATEL**Financial Planning and
Analysis Coordinator



**EVAN PERAZA**Account Manager,
Partnership Activations



MICHAEL POTTS Network and Systems Administrator



RYAN PREP Director of Facility Operations



**DANIEL QUINTANILLA**Account Manager,
Ticket Sales



**JON REAVES**Account Executive,
Corporate Partnerships



RYAN REDMOND Group Sales Representative



SAMANTHA REED Member Experience Specialist



RUSSELL RENDON Director of Group and Inside Sales



MATT RICKOFF Senior Partnerships Director, Corporate Partnerships



ADRIEL ROCHA

Manager of
Community Relations



LARRY ROSEN Senior Executive Video Producer



KYLE ROWLEY
Senior Inside
Sales Representative



MILENA RUIZ Manager of Communications and Events, Jaguars Foundation



ALEX RUSSELL Member Experience Specialist



CASSIE SADOWITZ
General Counsel



LISA SAHI-KIRAL Manager of Nonprofit Partnerships and Executive Assistant, Jaguars Foundation



JACOB SCHMIDT Inside Sales Representative



CODY SCHRANK Marketing Coordinator



JACKIE SCIBELLI Event Manager



**JIM SCOTT** Senior Manager of Ticket Operations



BRAD SCULL IT/AV Support Technician



**BRIAN SEXTON** Senior Correspondent



**J.P. SHADRICK** Senior Reporter and Editor



ALEX SHEPARD Branded Entertainment Coordinator



MARK SIROTA Vice President of Finance



LAURA SLIVA Graphic Designer



**NIK SOBIC**Director of Concessions and Capital Projects



CHRISTY STECHMAN ZYNDA Director of Branded Entertainment



LAUREN STRACKBINE Associate General Counsel



**T.J. STREIT**Director, Corporate
Partnerships



BLAKE STUART Video Production Coordinator



ASHLYN SULLIVAN
Digital Reporter
and Host



**EVERETT SULLIVAN**Photography Director



CHRIS SUTTON
Director of Community Partnerships,
Jaguars Foundation



CODY TACKETT Member Experience Specialist



**T-NEISHA TATE**Director of Programs,
Jaguars Foundation



BRYAN THOMAS Producer/Editor



NATASHA THOMAS Senior Accountant



JENN TOY Senior Manager of Events and Entertainment



TRAVIS TRACER Member Experience Specialist



WILL TUTWILER
Director of Financial
Planning and Analysis



JUSTIN VONHAGEN Principal Software Architect



MICHAEL WEBB Vice President of Technology



ERIC WIERENGA Lead Entertainment & Events Designer



MIANNE WILLIAMS
Senior Manager of
Private Events and Sales



LORI WINDISCH Facilities Project Manager



**DAVID WOLF**Public Relations
Assistant



SAVANNA WOOD Digital Media Coordinator



MATTHEW WOODS Director, Corporate Partnerships



CHRIS YEITER Lead Technical Support Analyst



JUSTIN YOUNGHANS Director, Corporate Partnerships



# The debit card with DUUUVAL style

### **Exclusively at TIAA Bank**

Get your Jaguars Visa® Debit card when you open a Yield Pledge® Checking account.
Check out these benefits:



Yields in the top 5% of Competitive Accounts, always<sup>1</sup>



No TIAA Bank ATM fees<sup>2</sup>

ATM fee reimbursements<sup>2</sup>



### Open an account & claim your card at TIAABank.com/jagscard

- 1. We promise that the yield on your Yield Pledge® Checking Account will stay in the Top 5% of Competitive Accounts based on the Bankrate.com National Average survey data from the last week of each month. "Competitive Accounts" are similar accounts from the 10 largest banks and thrifts in 10 large U.S. banking markets. This includes data from the 5 largest banks and 5 largest thrifts in each market, except in markets without 5 banks and 5 thrifts. Each week Bankrate surveys these institutions and distributes its results on a paid subscription basis. Not all institutions report each week. We reserve the right to change our Yield Pledge calculation method as necessary to accommodate changes in Bankrate's survey methodology at any time.
- TIAA Bank does not charge ATM fees and will automatically reimburse you up to \$15 for the ATM fees paid at other U.S.
  ATMs each month, regardless of your TIAA Bank account balance. For TIAA Bank accounts that carry a minimum average
  daily balance of \$5,000, ATM fee reimbursement is unlimited. Reimbursement subject to termination for fraud or abuse
  and will not apply for the month in which your account is closed.



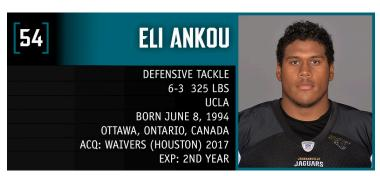


TIAA Bank® is a division of TIAA, FSB. ©2018 TIAA, FSB. 18EBF5563.01



# PLAYER BIOGRAPHIES

# **ELI ANKOU**



#### **TRANSACTIONS**

Originally signed by Houston as an undrafted rookie on 5/12/17 ... Waived by Houston on 9/2/17 ... Signed by Jacksonville on 9/3/17

#### PRO (Games played/started - 9/0)

Spent offseason program and training camp with Houston before being claimed off waivers by Jacksonville prior to the start of the 2017 season

- 2017 (w/ JAX 9/0)
  9/10 at HOU: Saw action at DT and recorded one solo tackle
  9/17 vs. TEN: Recorded two solo tackles
- 9/24 vs. BAL: Recorded two solo tackles
- 10/8 at PIT: Totaled four tackles (one solo)
- 10/22 at IND: Assisted on two tackles and recorded his first career half-sack
- 12/31 at TEN: Recorded two tackles (one solo), one sack and one tackle for a loss

### COLLEGE (at UCLA, 2012-16)

- Appeared in 38 games with 19 starts
   Totaled 91 tackles (49 solo), 1.5 sacks, eight tackles for a loss, three passes defensed and one fumble recovery in his college career

PERSONAL
• Attended Red Lion Christian Academy (Bear, Del.)

### **REGULAR SEASON CAREER STATISTICS**

SOL0 TFL YEAR **TEAM** GP/GS TKL **ASST** SACKS FF FR PD 2017 JAX NFL totals: 1 yr. 9/0 **9/0** 15 **15** 1.5 1.5 0 0 **0** Ŏ

2017 GAME-BY-GAME STATISTICS												
DATE	OPP	TKL	SOLO	ASST	ST	SACKS	FF	FR	PD	TFL		
09/10	at Houston	1	1	0	0	0.0	0	0	0	0		
09/17	vs. Tennessee	2	2	0	0	0.0	0	0	0	0		
	vs. Baltimore	2	2	0	0	0.0	0	0	0	0		
	at New York Jets	1	0	1	0	0.0	0	0	0	0		
	at Pittsburgh	4	1	3	0	0.0	0	0	0	0		
	vs. LA Rams	1	1	0	0	0.0	0	0	0	0		
10/22	at Indianapolis	2	0	2	0	0.5	0	0	0	0		
	BYE WEEK											
	vs. Cincinnati	0	0	0	0	0.0	0	0	0	0		
	vs. LA Chargers				nactiv							
	at Cleveland				nactiv							
	at Arizona				nactiv							
	vs. Indianapolis				nactiv							
	vs. Seattle				nactiv							
	vs. Houston				nactiv							
	at San Francisco			Ιı	nactiv	/e						
	at Tennessee	2	11	11	0	1.0	0	0	0	1		
2017 1	totals:	15	8	7	0	1.5	0	0	0	1		
04/07												
	vs. Buffalo				nactiv							
	at Pittsburgh				nactiv							
	at New England	_	_		<u>nactiv</u>		_	^	_			
rostse	ason totals	0	0	0	0	0.0	0	0	0	0		

# MICHAEL BENNETT

### 96 MICHAEL BENNETT **DEFENSIVE TACKLE** 6-2 287 LBS OHIO STATE BORN FEBRUARY 24, 1993 CENTERVILLE, OHIO ACQ: SIXTH ROUND OF 2015 DRAFT (180TH) EXP: 4TH YEAR



Originally drafted by Jacksonville in the sixth round (180th overall) of the 2015 NFL draft on 5/2/15 ... Placed on injured reserve on 9/2/16 ... Placed on injured reserve on 9/19/17

PRO (Games played/started - 14/0)

• Played in 13 games during his rookie season and has amassed 11 tackles (eight solo), one tackle for loss and 0.5 sacks

#### 2017 (w/ JAX - 1/0)

- 9/10 at HOU: Inactive
- 9/17 vs. TEN: Recorded one solo tackle and one pass defensed

### 2016 (w/ JAX - IR)

· Spent the season on injured reserve

#### 2015 (w/ JAX - 13/0)

Saw action in 13 games as part of the team's DL rotation ... Totaled 10 tackles (seven solo), including one tackle for loss and 0.5 sacks

- 9/13 vs. CAR: Recorded one tackle in NFL debut
- 10/11 at T.B.: Played at DT, recording two tackles (two solo), and was active on special teams
- 10/18 vs. HOU: Saw action at DT and on special teams, recording two tackles and was credited with his first career 0.5 sacks
- 12/13 vs. IND: Saw action at DT, making two tackles (two solo), and on special
- 12/20 vs. ATL: Saw action at DT, making one tackle (one solo) and his first career tackle for loss, and on special teams

### COLLEGE (at Ohio State, 2011-14)

- Played in 49 career games with 28 starts
- Recorded 110 career tackles and 31.5 TFLs
- His 18 career QB sacks is tied for eighth all-time at Ohio State

- Attended Centerville High SchoolFirst-team Division I All-Ohio performer
- Played in the U.S. Army All-American Bowl
- Two-time GWOC player of the year
- Also competed in track and field
- Son of Connie and Mike Bennett who each graduated from the U.S. Military Academy at West Point
- Twitter handle is @mike96bennett

स		REG	ULAR	SEASON	I CAREE	R ST	ATISTICS				
YEAR	TEAM	GP/GS	TKL	SOLO	ASST	ST	SACKS	FF	FR	PD	TFL
2015	JAX	13/0	10	7	3	0	0.5	0	0	0	1
2016	JAX	,				IR					
2017	JAX	1/0	1	1	0	0	0	0	0	1	0
NEL to	ntals• 2 vi	rs 14/0	11	8	3	0	0.5	0	0	1	1

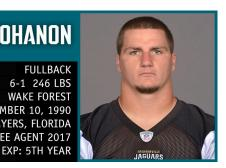
CE THE	CAREER HIGHS	
	GAME	<b>SEASON</b>
Tackles:	2 (three times, last: 12/13/15 vs. IND)	10 (2015)
Sacks:	0.5 (10/18/15 vs. HOU)	0.5 (2015)
Tackles for loss:	1 (12/20/15 vs. ATL)	1 (2015)

द्व		2017	GAME-I	BY-GAN	EST	ATISTICS	\$				
DATE	OPP	TKL	SOLO	ASST	ST	SACKS	FF	FR	PD	TFL	
09/10	at Houston			I	nacti	ve					
09/17	vs. Tennessee	1	1	0	0	0.0	0	0	1	0	
09/24	vs. Baltimore				IR						
10/01	at New York Jets				IR						
10/08	at Pittsburgh				IR						
10/15	vs. LA Rams				IR						
10/22	at Indianapolis				IR						
•	BYE WEEK										
11/05	vs. Cincinnati				IR						
11/12	vs. LA Chargers				IR						
11/19	at Cleveland				IR						
11/26	at Arizona				IR						
12/03	vs. Indianapolis				IR						
12/10	vs. Seattle				IR						
12/17	vs. Houston				IR						
12/24	at San Francisco				IR						
12/31	at Tennessee				IR						
	2017 totals:	1	1	0	0	0.0	0	0	1	0	

2015 GAME-BY-GAME STATISTICS											
DATE OPP	TKL	S0L0	ASST	ST	SACKS	FF	FR	PD	TFL		
09/13 vs. Carolina	1	0	1	0	0.0	0	0	0	0		
09/20 vs. Miami	0	0	0	0	0.0	0	0	0	0		
09/27 at New England	0	0	0	0	0.0	0	0	0	0		
10/04 at Indianapolis	0	0	0	0	0.0	0	0	0	0		
10/11 at Tampa Bay	2	2	0	0	0.0	0	0	0	0		
10/18 vs. Houston	2	0	2	0	0.5	0	0	0	0		
10/25 vs. Buffalo	0	0	0	0	0.0	0	0	0	0		
BYE WEEK											
11/08 at N.Y. Jets	1	1	0	0	0.0	0	0	0	0		
11/15 at Baltimore					inactive						
11/19 vs. Tennessee					inactive						
11/29 vs. San Diego					inactive						
12/06 at Tennessee	0	0	0	0	0.0	0	0	0	0		
12/13 vs. Indianapolis	2	2	0	0	0.0	0	0	0	0		
12/20 vs. Atlanta	1	1	0	0	0.0	0	0	0	1		
12/27 at New Orleans	1	1	0	0	0.0	0	0	0	0		
01/03 at Houston	0	0	0	0	0.0	0	0	0	0		
2015 totals:	10	7	3	0	0.5	0	0	0	1		

### TOMMY BOHANON

### TOMMY BOHANON 40 **FULLBACK** 6-1 246 LBS WAKE FOREST BORN SEPTEMBER 10, 1990 FORT MYERS, FLORIDA ACQ: FREE AGENT 2017



#### **TRANSACTIONS**

Originally drafted in the seventh round (215th overall) by the N.Y. Jets in 2013 ... Released on 9/3/16 ... Signed by Jacksonville on 4/17/17

PRO (Games played/started - 52/24, 3/1)

• Has played in 52 games with 24 starts over four seasons with the N.Y. Jets (2013-15) and Jacksonville

- 2017 (w/ JAX 16/10, 3/1)
   9/10 at HOU: Started at FB and recorded one rush for zero yards and one reception for one yard and one TD ... Helped pave the way for the team to rush for 155
  - 10/1 at NYJ: Started at FB and recorded two receptions for 14 yards
- 10/22 at IND: Recorded one reception for 14 yards
   11/12 vs. LAC: Saw action at FB and on special teams ... Filled in for LS Matt **Overton** as the team's long snapper on punts in the second half
- 12/17 vs. HOU: Started at FB and had two carries for two yards and two TDs
- 1/14 at PIT: Started at FB and recorded a 14-yard TD reception to put the team up two scores in the fourth quarter with four minutes remaining
- 1/21 at N.E.: Recorded one reception for 20 yards

2015 (w/ NYJ - 16/4)

- Played in all 16 games with four starts
- Tallied two rushes for two yards and four receptions for 56 yards (14.0 rec. avg.)
- Added eight special teams tackles

2014 (w/ NYJ - 4/2)

- Saw action in four games with two starts
- Totaled one rushing attempt for three yards and two receptions for 30 yards

2013 (w/ NYJ - 16/4)

- Played in all 16 games with eight starts during his rookie season
   Tallied 17 rushes for 62 yards and 11 receptions for 69 yards

COLLEGE (at Wake Forest, 2009-12)

- In four seasons as a Deamon Deacon, started 22 of 49 games and rushed for 160 yards on 50 carries with three TDs
- Also caught 51 passes for 405 yards (7.9 rec. avg.) and seven TDs
- As a senior, started all 12 games and caught 23 passes for 208 yards (9.0 rec. avg.) with five TDs

**PERSONAL** 

- Three-time All-District, All-Conference and All-Area performer accumulated more than 1,500 yards and 18 TDs during his career at North Fort Myers (Fla.) High School
   Named team MVP as a senior, after rushing 50 times for 193 yards and four TDs
- · Also lettered in track and baseball
- Played in college with Jaguars Special Assistant to the General Manager John Idzik's son, Brad Idzik

		RE	GULA	R SEAS	SON C	ARE	ER ST	ATISTI	l IS			
V.	7779				HING					RECEIV	/ING	
YEAR	TEAM	GP/GS	NO	YDS	AVG	LG	TD	NO	YDS	AVG	LG	TD
2013	NYJ	16/8	17	62	3.6	8	0	11	69	6.3	21	0
2014	NYJ	4/2	1	3	3.0	3	0	2	30	15.0	16	0
2015	NYJ	16/4	2	2	2.0	2	0	4	56	14.0	23	0
2017	JAX	16/10	5	5	1.0	3	2	6	43	7.2	14	1
NFL to	tals: 4 yr	s. 52/24	25	72	2.9	8	2	23	198	8.6	23	1

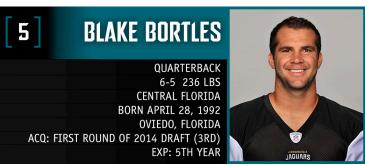
POSTSEASON CAREER STATISTICS												
				RUS	SHING					RECEIV	VING	
YEAR	TEAM	GP/GS	NO	YDS	AVG	LG	TD	NO	YDS	AVG	LG	TD
2017	JAX	3/1	0	0	0.0	-	0	2	34	17.0	20	1
NFL to	tals: 4 yrs	. 3/1	0	0	0.0	-	0	2	34	17.0	20	1

2017 GAME-BY-GAME STATISTICS											
			F	RUSHI	NG			REC	EIVIN	G	
DATE	GAME	NO	YDS	AVG	LG	TD	NO	YDS	AVG	LG	TD
09/10	at Houston	1	0	0.0	0	0	1	1	1.0	1	1
09/17	vs. Tennessee	0	0	0.0	-	0	0	0	0.0	-	0
09/24	vs. Baltimore	0	0	0.0	-	0	1	8	8.0	8	0
10/01	at New York Jets	0	0	0.0	-	0	2	14	7.0	13	0
10/08	at Pittsburgh	0	0	0.0	-	0	0	0	0.0	-	0
10/15	vs. LA Rams	0	0	0.0	-	0	0	0	0.0	-	0
10/22	at Indianapolis BYE WEEK	1	0	0.0	0	0	1	14	14.0	14	0
11/05		0	0	0.0	_	0	1	6	6.0	6	0
11/12		0	0	0.0	_	0	0	0	0.0	-	0
11/12		1	3	3.0	3	0	0	0	0.0	-	0
11/26		Ō	0	0.0	-	0	0	0	0.0		0
12/03		0	0	0.0	_	0	0	0	0.0	_	0
12/10	vs. Seattle	Ö	0	0.0	_	Ö	0	Ô	0.0	_	0
12/17		2	2	1.0	1	2	0	0	0.0	_	0
12/24		ō	0	0.0	_	0	0	Ô	0.0	_	Õ
12/31		Ö	Ö	0.0	_	Ö	Ö	Õ	0.0	_	Ö
2017 1		5	5	1.0	3	2	6	43	7.2	14	1
04 /07	D (C )	•						•			•
01/07	vs. Buffalo	0	0	0.0	-	0	0	0	0.0	-	0
01/14		0	0	0.0	-	0	1	14	14.0	14	1
	at New England	0_	0	0.0	-	0	1	20	20.0	20	0
Postse	ason totals	0	0	0.0	-	0	2	34	17.0	20	1

Additional Statistics: two special teams tackles

#### TOMMY BOHANON FOUNDATION

- The Tommy Bohanon Foundation, founded in 2017, is dedicated to supporting young athletes in reaching their highest potential on and off the playing field.
- Bohanon's foundation hosts a free youth football camp and provides a college scholarship for a deserving high school athlete in Lee County in Fort Myers, Fla.
- In May 2018, Bohanon was awarded the Pop Warner Humanitarian Award, given to individuals who set a positive example for today's youth by accomplishing both outstanding athletic achievements and philanthropic initiatives.



### **TRANSACTIONS**

Originally drafted by Jacksonville in the first round (3rd overall) of the 2014 draft

- PRO (Games played/started 62/61, 3/3)
   Ranks third in career passing yards (14,928), pass attempts (2,229) and pass completions (1,318) and second in passing touchdowns (90) in franchise history
- The first player in franchise history to have multiple games with four-plus passing TDs (four games)
- His 14,928 career passing yards are the fourth-most by a player through their first four NFL seasons

2017 (w/ JAX - 16/16, 3/3)

Completed 315 of 523 passes (60.2 comp. pct.) for 3,687 yards, 21 TDs and 13 INTs for a 84.7 QB rating ... Marked his third consecutive season with more than 3,500 passing yards and 20 TDs ... Completed 30 of 53 passes in the red zone for 220 yards, 18 TDs, 0 INTs and a QB rating of 106.1, which was the sixth-best red zone passer rating in the NFL (min. 50 pass attempts) ... Finished the postseason completing 49 of 85 passes for 549 yards, 3 TDs and 0 INTs and posted a franchise-best 91.0 passer rating in the postseason

- 9/10 at HOU: Started at QB and threw for 125 yards on 11-21 passing with one TD ... Completed his third consecutive contest with at least one TD and zero INTs dating back to Week 16 of the 2016 season ... Rushed three times for 13 yards
- 9/17 vs. TEN: Completed 20-of-34 passes (58.8 comp. pct.) for 223 yards, one TD and two interceptions and added four rushes for 29 yards
- 9/24 vs. BAL: Completed 20-of-31 passes for 244 yards, four TDs and rushed for 18 yards on three carries
- 10/1 at NYJ: Completed 15-of-35 passes for 140 yards, one TD, one INT and rushed for 38 yards on four carries
- 10/8 at PIT: Completed 8-of-14 passes for 95 yards and one INT
   10/15 vs LAR: Completed 23-of-35 passes for 241 yards, one TD and one INT
- 10/22 at IND: Completed 18-of-26 passes (69.2 comp pct.) for 330 yards and one TD ... Threw for a career high 282 yards in the first half ... Finished game with 124.7 QB rating
- 11/5 vs. CIN: Completed 24-of-38 passes (63.2 comp pct.) for 259 yards and one TD and rushed for 20 yards on five carries

  • 11/12 vs. LAC: Completed 29-of-51 passes for 273 yards, one TD, two INTs and
- rushed for 34 yards on five carries ... Led an 11-play, 84 yard drive (all passes) that concluded with a WR **Marqise Lee** TD to tie the game in the third quarter 11/19 at CLE: Completed 17-of-30 passes for 154 yards, one TD and rushed for
- four yards on four carries
- 11/26 at ARI: Completed 19-of-33 passes for 160 yards, one INT and rushed for a team-high 62 yards on six carries with a career-high two rushing TDs
- 12/3 vs. IND: Completed 26-of-35 passes (74.3 comp pct.) for 309 yards, two TDs and rushed three times for 27 yards.
  • 12/10 vs. SEA: Completed 18-of-27 passes (66.7 comp. pct.) for 268 yards, two
- TDs and a QB rating of 123.7
   12/17 vs. HOU: Completed 21-of-29 passes (72.4 comp. pct) for 326 yards,
- three TDs and a career-high 143.8 QB rating
- 12/24 at S.F.: Completed 30-of-52 passes (64.0 comp pct) for a career-high 382 yards, two TDs, three INTs and rushed for 31 yards on five attempts
  • 12/31 at TEN: Completed 15-of-34 passes for 158 yards and two INTs
- 1/7 vs. BUF: Completed 12-of-23 passes for 87 yards, one TD and rushed for a career-high 88 yards on 10 carries
  • 1/14 at PIT: Completed 14-of-26 passes for 214 yards, one TD and a QB rating
- 1/21 at N.E.: Completed 23-of-36 passes (63.9 comp. pct.) for a single-game postseason franchise record 293 yards and one TD for a QB rating of 98.5

2016 (w/ JAX - 16/16)

Completed 368 of 625 passes, both being single-season franchise records, for 3,905 yards, 23 TDs and 16 INTs for a 78.8 passer rating ... Marked his second consecutive season with more than 3,500 passing yards and 20 TDs, the first player in franchise history to achieve this feat ... Threw his 1,000th career completion against Indianapolis in Week 17 to become the sixth-fastest player in NFL history ... Was one of two players (ATL's Matt Ryan) in the league responsible for a TD (passing/rushing/ receiving) in every game

• 9/11 vs. G.B.: Completed 24-of-39 passes (61.5 comp. pct.) for 320 yards, one TD and one INT for an 85.4 passer rating ... His 187 first-half passing yards were most for his career ... His 320 yards are the most by a Jaguars QB on kickoff weekend in franchise history

2018 JACKSONVILLE JAGUARS

- 9/18 at S.D.: Completed 31-of-50 passes (62.0 comp. pct.) for 329 yards, two TDs and two INTs for a 77.8 passer rating
- \*\*Oy25 vs. BAL: Completed 24-of-38 passes (63.2 comp. pct.) for 194 yards, two TDs and three INTs for a 60.6 passer rating ... Eclipsed 50 career passing TDs in his 33rd career game, becoming the fastest Jaguars QB to 50 career passing TDs,
- surpassing the previous mark set by Mark Brunell (41 games)
   10/2 vs. IND: Completed 19-of-33 passes (57.6 comp. pct.) for 207 yards and two TDs ... Posted a season-best 96.4 passer rating ... Rushed seven times for 36 yards
- and his third career rushing TD
   10/16 at CHI: Completed 20 of 33 passes (60.6 comp. pct.) for 271 yards, one TD and one INT for an 84.3 passer rating ... Trailing 16-10 with 3:18 remaining in the fourth quarter, Bortles engineered a four-play, 78-yard drive that culminated in a 51-yard TD pass to WR **Arrelious Benn** with 2:58 remaining ... The victory marked Bortles' fifth come-from-behind fourth-quarter victory
- 10/23 vs. OAK: Accounted for 279 yards of offense, completing 23 of 42 passes (53.5 comp. pct.) for 246 yards, one TD and two INTs for a 58.9 passer rating, as well as rushing for 33 yards on five carries
- 10/27 at TEN: Completed 33-for-54 passes (61.1 comp. pct.) for 337 yards and three TDs for a 97.5 passer rating
- 11/6 at K.C.: Completed 22-for-41 passes (53.7 comp. pct.) for 252 yards, two TDs and one INT
- 11/13 vs. HOU: Completed 32-of-49 passes (65.3 comp. pct.) for 265 yards, two TDs and one INT for an 84.1 passer rating
- 11/20 at DET: Completed 22-of-35 passes (62.9 comp. pct.) for 202 yards, two TDs and two INTs
- 11/27 at BUF: Completed 13-of-26 passes (50.0 comp. pct.) for 126 yards and two TDs ... Ran for a career-high, team-high 81 yards
- 12/4 vs. DEN: Completed 19-of-42 passes (45.2 comp. pct.) for 181 yards and two INTs ... Rushed two times for 29 yards, including a 22-yard TD run
   12/11 vs. MIN: Completed 23-of-37 passes (62.2 comp. pct.) for 257 yards and one TD for a 91.8 passer rating ... Rushed three times for 13 yards
   12/18 at HOU: Completed 12-of-28 passes for 92 yards and one INT ... Rushed
- two times for one  ${\sf TD}$
- 12/24 vs. TEN: Completed 26-of-38 passes for 325 yards and one TD ... His 103.5 passer rating was a season-high and his best mark since he posted a 124.5 passer rating at New Orleans on Dec. 27, 2015 ... Also had a receiving TD on a throw-back pass from WR Marqise Lee, becoming the first player in NFL history to
- record 300-plus passing yards and at least one receiving TD
   1/1 at IND: Completed 25-of-39 passes for 301 yards, one touchdown and posted a 96.2 passer rating ... Threw for 300+ yards in back-to-back games for the second time this season and for the fourth time in his career

2015 (w/ JAX - 16/16)

Completed 355 of 606 passes (58.6 comp. pct.) for 4,428, 35 TDs and 18 INTs for an 88.2 passer rating ... Set single-season franchise records for yards, completions, attempts and touchdowns ... Threw a TD in 15 straight games from 9/13/15 to 12/27/15, the longest streak in franchise history ... Threw for the NFL's second-most passing TDs (35) in 2015, behind only New England's **Tom Brady** ... Joins **Dan Marino** (1984) as the only first- or second-year QBs in NFL history to throw for 4,400-plus yards and 35-plus TDs in a single season ... Became the youngest QB in NFL history to throw for 4,000-plus yards and 35-plus TDs and rush for 300-plus yards in a season. ... The only other players in NFL history to achieve the feat are Daunte Culpepper (2004) and Steve Young (1998) ... Finished the season with 72 completions of 20plus yards, the most in the NFL and the most in a season in Jaquars history (the previous record for completions of 20-plus yards by a Jaguars QB was 44, set by **Mark Brunell** in 1997 and 2001 and **David Garrard** in 2004) ... Threw for 300-plus yards on six occasions in 2015, tied for the most 300-yard passing games by a Jaguars QB in a single season ... Youngest QB in NFL history to throw for at least 25 TDs and rush for at least one TD in a single season

- 9/13 vs. CAR: Became the second QB in franchise history to start on opening day before turning 24 years old ... Completed 22-of-40 for 183 yards and 1 TD, while also rushing four times for 26 yards (6.5 rush avg.) ... Surpassed 3,000 career passing yards on a 6-yard TD completion to **Rashad Greene** in the second quarter ... His 22 completions are tied for the seventh-most in a season opener in franchise history
- 9/20 vs. MIA: Completed 18-of-33 for 273 yards and two TDs ... Captained his second career fourth-quarter game-winning drive, marching the Jaguars 66 yards on nine plays to set up K **Jason Myers'** game-winning 28-yard FG with :40
- 10/4 at IND: Completed 28-of-50 passes (56.0 comp. pct.) for 298 yards and one TD for an 80.2 passer rating ... The 50 pass attempts by Bortles were the most of his career and the fifth-most in franchise history ... Joins Byron Leftwich (54), Mark Brunell (52, 50) and Chad Henne (51, 51) as the only players in Jaguars history to register 50-plus pass attempts in a single game
- 10/11 at T.B.: Completed 23-of-33 passes (69.7 comp. pct.) for 303 yards, four TDs and one INT ... First time in Bortles' 19-game career that he threw three or more touchdowns ... Bortles joins Mark Brunell (11/29/98), David Gar rard (10/31/10), Quinn Gray (12/30/07) and Chad Henne (11/18/12) as the only Jaguars quarterbacks to throw for four touchdowns in a single game
- 10/18 vs. HOU: Completed 30-of-53 passes for 331 yards, three TDs and three INTs ... His 53 pass attempts were the second-most in franchise history and most since Byron Leftwich recorded 54 on 10/10/04 at San Diego ... Has thrown for 300+ yards in back-to-back games for the first time in his career
- 10/25 vs. BUF: Completed 13-of-29 passes for 182 yards, 2 TDs and one INT ... Threw a 31-yard game-winning touchdown pass to WR Allen Hurns with 2:25

remaining in the fourth quarter

- 11/8 at NYJ: Completed 24 of 40 passes for a career-high 381 yards, two TDs and two INTs ... 381 passing yards were fourth-most in franchise history ... Joins Mark Brunell as the only QBs in franchise history to throw for 375-plus yards in a single game ... Has thrown for two-plus touchdowns in four consecutive games, tying the franchise record for most consecutive games with two-plus passing TDs (Chad Henne in 2013 and David Garrard in 2007)
- 11/19 vs. TEN: Completed 21 of 30 passes for 242 yards, one TD and one INT for a 91.2 passer rating ... His fourth-quarter TD pass to **Julius Thomas** was his 20th of the season, placing him with **David Garrard** (23 in 2010) and **Mark** Brunell (20 in 1998 and 2000) as the only QBs in Jaguars history to throw for 20plus TD passes in a season
- 11/29 vs. S.D.: Completed 30-of-49 passes for 329 yards, two TDs and one INT ... The fourth game with at least 300 passing yards and two passing TDs in 2015, the most such games ever in Jaguars single-season history

  12/6 at TEN: Completed 24-of-36 passes for 322 yards and a career-high five
- TIS ... Became the youngest player in NFL history to throw for 320-plus yards, five-plus TDs and zero INTs in a single game ... His five TDs is the most by a Jaguars QB in a single game ... Joins **Dan Marino** (22, 1984) and **Matthew Stafford** (23, 2011) as the only QBs age 23-or-younger in NFL history to throw for 27 or more TDs through the first 12 games of the season ... Tallied a career-high 134.5 passer rating
- 12/13 vs. IND: Completed 16 of 30 passes (58.3 completion pct.) for 250 yards and three TDs for a 114.6 passer rating ... Joins Dan Marino (36, 1984) and Kurt Warner (34, 1999) as the only first- or second-year QBs to throw for 30-plus passing TDs through 13 games in a season ... Bortles (23) and Marino (22) are the only players age 23-or-younger to throw for 30-plus TDs through 13 games in a season ... Bortles' fourth career game with a passer rating of 100-plus and his fourth career game with three-plus passing TDs ... Has become the first player in Jaguars history to throw for three-plus TDs and zero INTs in back-to-back games
- 12/27 at N.O.: Completed 27-of-35 passes (77.1 comp. percentage) for 368 yards, four TDs and two INTs for a passer rating of 124.5, his third highest of the season ... Bortles' 77.1 comp. percentage was the second-highest in his NFL career ... In the second half, completed 18-of-21 passes (85.7 comp. percentage) for 288 yards, three TDs and zero INTs for a perfect 158.3 passer rating

Set franchise single-season records for a rookie with 2,908 passing yards and 280 completions while throwing for 11 TDs ... Led all NFL QBs with a 7.48 average per rush, rushing 56 times for 419 yards ... Marked the highest single-season rushing average by a QB in team history and his 419 rushing yards were second-most in team history (480, Mark Brunell, 1995) ... Finished with 37 completions of 20-plus yards ... Became 16th QB in Jaguars history to start a game and was one of seven rookie QBs to make their NFL debut in 2014 ... Took over as the team's starting QB in Week 4 and started the final 13 games ... Was 280 of 475 passing for 2,908 yards with 11 TDs/17 INTs and 69.5 rating ... Had 21 completions of 25-plus yards ... Rushed for 419 yards on 56 carries (7.48 avg.), the highest average by a NFL QB and second-most rushing yards by a Jaguars QB in a season

• 9/7 at PHI: Dressed but did not play in season-opener

- 9/7 at PHI: Dressed but did not play in season-opener
   9/14 at WAS: Dressed but did not play
   9/21 vs. IND: Made his NFL debut after he was inserted into the lineup to start the second half and finished 14 of 24 passing for 223 yards with two TDs/two INTs for an 82.5 passer rating ... Had four completions of 20-plus yards including a 63-yard TD pass to Allen Hurns ... Also had 30 rushing yards including 20-yard rush ... Engineered the offense to 289 yards in the second half after the club managed only 55 yards in the first half
   9/28 at SD: Made first career start and totaled 29 of 37 passing for 254 yards
- 9/28 at SD: Made first career start and totaled 29 of 37 passing for 254 yards with one TD and two INTs for an 81.7 passer rating ... Completed 78.4 percent of his passes, the highest in NFL history for a rookie quarterback in his first career start with a minimum 30 attempts ... Hooked up with TE **Nic Jacobs** for a two-yard score in the second quarter ... Had five carries for 24 yards ... His 29 completions set single-game franchise record by a rookie and his completions, attempts and yards were most by a Jaguars rookie QB in first career start

  10/5 vs. PIT: Started at QB for first time at home and was 22 of 36 passing for

- 191 yards with two INTs for a 52.0 rating
   10/12 at TEN: Threw for 336 yards and one TD on 32 of 46 passing (69.6 pct.), tying Byron Leftwich (10/5/03 vs. San Diego) for most passing yards by a rookie in team history ... His 46 attempts and 32 completions were the most in franchise history by a rookie ... Had a 59-yard completion to TE **Clay Harbor** and hooked up with Harbor for a 20-yard TD pass in the fourth quarter ... Marked first AFC South start ... Led team in rushing with five carries for 38 yards
- 10/19 vs. CLE: Was 17 of 31 passing for 159 yards with one TD and 3 INTs ... Had 31-yard TD pass to WR Allen Robinson in the second quarter ... Added five carries for 37 yards with a long of 18 yards. Had four completions of 20-plus yards
  • 10/26 vs. MIA: Threw for 221 yards and one TD on 18 of 34 passing ... Had two INTs, both returned for scores ... Hooked up with Allen Robinson for a 48-yard TD in the fourth quarter
- 11/2 at CIN: Posted a career-best 96.4 rating on 22 of 33 passing (66.7 pct.) with two TDs and one INT ... Had TD passes to Allen Hurns of 40 and 18 yards
  11/9 vs. DAL: Completed 22 of 37 passes for 290 yards with one INT for a 73.0 rating ... Had four completions of 20-plus yards including a 53-yard pass to WR

• 11/23 at IND: Threw for 146 yards on 15 of 27 passing

- 11/30 vs. NYG: Completed 21 of 35 passes for 194 yards with one TD for an 84.7 rating ... Had first career fourth-quarter comeback win, leading team on a 11-play, 70-yard drive that culminated with a **Josh Scobee** FG ... Had a 30-yard TD pass to **Marqise Lee** in the third quarter and finished with four completions of 20-plus yards ... Added a career-high 68 rushing yards on five carries including a 29-yard rush ... Became only the third starting rookie quarterback to lead his team to a comeback win of 21 or more points since at least 1970

  • 12/7 vs. HOU: Was 20 of 39 passing for 205 yards with one TD for a 64.6 rat
- ing ... Had a four-yard TD pass to **Allen Hurns** in the first quarter, his first

• 12/14 at BAL: Had three completions of 20-plus yards
• 12/14 at BAL: Had three completions of 20-plus yards and finished 21 of 37 passing for 210 yards with one INT for a 61.8 rating
• 12/18 vs. TEN: Earned first career division win, throwing for 115 yards and

one TD ... Had a 34-yard completion to Marqise Lee in the third quarter ... Had five carries for 50 yards with runs of 19, 15 and 13 yards
• 12/28 at HOU: Threw for 117 yards in season-finale on 14 of 33 passing and

led team with 61 yards on three carries (20.3 avg.) ... Had a 34-yard rush in the fourth quarter, his longest rush of his career ... Set single-season franchise-record for passing yards by a rookie with 2,908

#### COLLEGE (at Central Florida, 2011-13)

- Played in 37 games with 30 starts
   Declared for the NFL Draft following his junior season

• Compiled a 22-5 record as a starter

Career totals included 585 of 891 passing for 7,598 yards with 56 TDs/19 INT

Ranked fourth in school history for passing yards and TDs

- As a junior, finished 259 of 382 passing (67.8 pct.) for 3,581 yards with 25 TDs/9 INTs and led team to a 12-1 mark and a Fiesta Bowl win
- Named MVP of the Fiesta Bowl with a win over Baylor, throwing for 301 yards and three TDs
- Majored in Interpersonal/Organizational Communication and minored in Sports and Fitness

#### **PERSONAL**

- Attended Oviedo High School where he finished his career by setting Seminole County records with 5,576 yards and 53 TDs

  • Captured MVP award at the Central Florida All-Star game following senior year

Also lettered in baseball

- His brother, Colby, was drafted by the Detroit Tigers in the 22nd round of the 2017 MLB Draft
- Son of Suzy and Rob Bortles
- Twitter handle is @BBortles5

### THE BLAKE BORTLES FOUNDATION

- The Blake Bortles Foundation, established in 2016, gives back to the Jacksonville and Oviedo communties, supporting two specific areas of need: children and adults with intelluctual and developmental disablities and first
- Bortles hosts an annual free youth football camp in both Jacksonville and Oviedo for campers, boys and girls aged 5-16.
- The fifth-year quarterback also supports and partners with the Arc Jacksonville reguarly, an organization that supports people with intellectua<mark>l and developmental disabilities. As a junior in high sc</mark>hool, Blake befriended CJ Williams, a freshman in high school who loved football – and has autism. CJ's friendship changed Blake's life in many ways and inspired Blake to spend time and resources on people with intellecual and developmental disabilities.
- To show appreciation for their efforts to keep the community safe, Bortles hosted lunches for first responders in Jacksonville and Oviedo during the offseason.

E	REGULAR SEASON CAREER STATISTICS											
	PASSING											
YEAR	TEAM	P/S	COMP	ATT	PCT	YDS	AVG	TD	INT	SK	RTG	
2014	JAX	14/13	280	475	58.9	2,908	6.1	11	17	55	69.5	
2015	JAX	16/16	355	606	58.6	4,428#	7.3	35#	18	51	88.2	
2016	JAX	16/16	368#	625#	58.9	3,905	6.2	23	16	34	78.8	
2017	JAX	16/16	315	523	60.2	3,687	7.0	21	13	24	84.7	
NFL to	NFL totals: 4 yrs. 62/61 1,318 2,229 59.1 14,928 6.7 90 64 164 80.8											

# single-franchise record

				F	RUSHIN	(G
YEAR	TEAM	W-L*	ATT	YDS	AVG	TD
2014	JAX	3-10	56	419	7.5	0
2015	JAX	5-11	52	310	6.0	2
2016	JAX	3-13	58	359	6.2	3
2017	JAX	10-6	57	322	5.6	2
NFL to	itals: 4 yrs.	21-40	223	1,410	6.3	7

\* games started

The second	POSTSEASON CAREER STATISTICS											
	PASSING											
YEAR	TEAM	P/S	COMP	ATT	PCT	YDS	AVG	TD	INT	SK	RTG	
2017	JAX	3/3	49	85	57.6	594	7.0	3	0	5	91.0	
NFL to	tals: 4 vrs.	3/3	49	85	57.6	594	7.0	3	0	5	91.0	

					RUSHIN	<b>16</b>
YEAR	TEAM	W-L*	ATT	YDS	AVG	TD
2017	JAX	2-1	17	121	7.1	0
NFL to	tals: 4 vrs.	2-1	17	121	7.1	0

<sup>\*</sup> games started

	CAREER HIGHS	
	GAME	<u>SEASON</u>
Passing completions:	33 (10/27/16 at TEN)	368 (2016)
Passing attempts:	54 (10/27/16 at TEN)	625 (2016)
Passing percentage:	78.4 (9/28/14 at S.D.)	60.2 (2017)
Passing yards:	382 (12/24/17 at S.F.)	4,428 (2015)
Passing touchdowns:	5 (12/6/15 at TEN)	35 (2015)
Passer rating:	143.8 (12/17/17 vs. HOU)	88.2 (2015)
Rushing attempts:	7 (12/10/17 vs. SEA)	58 (2016)
Rushing yards:	81 (11/27/16 at BUF)	419 (2014)
Rushing touchdowns:	2 (11/26/17 at ARI)	3 (2016)

2017 GAME-BY-GAME STATISTICS											
					PASS	NG					
DATE	OPP	P/S	COMP	ATT	PCT	YDS	AVG	TD	INT	SK	RTG
09/10	at HOU	1/1	11	21	52.4	125	6.0	1	0	0	86.4
09/17	vs. TEN	1/1	20	34	58.8	223	6.6	1	2	2	63.7
09/24	vs. BAL	1/1	20	31	64.5	244	7.9	4	0	0	128.2
10/01	at NYJ	1/1	15	35	42.9	140	4.0	1	1	1	52.1
10/08	at PIT	1/1	8	14	57.1	95	6.8	0	1	2	48.0
10/15	vs. LAR	1/1	23	35	65.7	241	6.9	1	1	5	83.2
10/22	at IND	1/1	18	26	69.2	330	12.7	1	0	1	124.7
,	BYE WEE										
11/05	vs. CIN	1/1	24	38	63.1	259	6.6	1	0	0	91.9
11/12	vs. LAC	1/1	28	51	54.9	278	5.4	1	2	3	60.3
11/19	at CLE	1/1	17	30	56.7	154	5.1	1	0	2	81.8
11/26	at AZ	1/1	19	33	57.6	160	4.8	0	1	3	57.6
12/03	vs. IND	1/1	26	35	74.3	309	9.4	2	0	1	119.8
12/10	vs. SEA	1/1	18	27	66.7	268	9.9	2	0	0	123.7
12/17	vs. HOU	1/1	21	29	72.4	326	11.2	3	0	1	143.8
12/24	at SF	1/1	32	50	64.0	382	7.6	2	3 2	1	75.6
12/31	at TEN	1/1	15	34	44.1	158	4.6	0		2	33.7
2017 1	totals:	16/16	315	523	60.2	3,687	7.0	21	13	24	84.7
01/07	ve DIIE	1 /1	10	22	E2 2	07	2.0	1	0	2	75.0
01/07	vs. BUF at PIT	1/1	12	23	52.2	87 21.6	3.8	1	0	2	75.8
01/14		1/1 1/1	14	26 36	53.8	214	8.2				94.1
01/21 <b>Postsea</b>	at NE son totals:		23 <b>49</b>	<b>85</b>	63.9 <b>57.6</b>	293 <b>594</b>	8.1 <b>7.0</b>	<u>1</u>	0 <b>0</b>	3 <b>5</b>	98.5 <b>91.0</b>

				RUSHING							
DATE	OPP	W/L	ATT	YDS	AVG	LG	TD				
09/10	at HOU	Ŵ	3	13	4.3	15	0				
09/17	vs. TEN	L	4	29	7.3	11	0				
09/24	vs. BAL	W	3	18	6.0	9	0				
10/01	at NYJ	L	4	38	9.5	27	0				
10/08	at PIT	W	1	9	9.0	9	0				
10/15	vs. LAR	L	2	19	9.5	17	0				
10/22	at IND	W	4	11	2.8	5	0				
	BYE WEE	K									
11/05	vs. CIN	W	5	20	4.0	7	0				
11/12	vs. LAC	W	5	34	6.8	14	0				
11/19	at CLE	W	4	4	1.0	3	0				
11/26	at AZ	L	6	62	10.3	28	2				
12/03	vs. IND	W	3	27	9.0	20	0				
12/10	vs. SEA	W	7	-2	-0.3	2	0				
12/17	vs. HOU	W	0	0	0.0	-	0				
12/24	at SF	L	5	31	6.2	11	0				
12/31	at TEN	L	1	9	9.0	9	<u>0</u>				
2017 t	otals:	10-6	57	322	5.6	28	2				
01/07	vs. BUF	1-0	10	88	8.8	20	0				
01/07	at PIT	1-0	5	35	7.0	16	0				
01/14	at NE	0-1	2	-2	-2.0	-1	0				
	son totals:	2-1	17	121	7.1	20	Ö				

F	2016 GAME-BY-GAME STATISTICS										
					PASSI	NG					
DATE	OPP	P/S	COMP	ATT	PCT	YDS	AVG	TD	INT	SK	RTG
09/11	vs. G.B.	1/1	24	39	61.5	320	8.2	1	1	3	85.4
09/18	at S.D.	1/1	31	50	62.0	329	6.6	2	2	2	77.8
09/25	vs. BAL	1/1	24	38	63.2	194	5.1	2	3	4	60.6
10/02	vs. IND	1/1	19	33	57.6	207	6.3	2	0	3	96.4
	BYE WE										
10/16	at CHI	1/1	20	33	60.6	271	8.2	1	1	2	84.3
10/23	vs. OAK	1/1	23	43	53.5	246	5.7	1	2	1	58.9
10/27	at TEN	1/1	33	54	61.1	337	6.2	3	0	2	97.5
11/06	at K.C.	1/1	22	41	53.7	252	6.1	2	1	2	78.5
11/13	vs. HOU		32	49	65.3	265	5.4	2	1	2	84.1
11/20	at DET	1/1	22	35	62.9	202	5.8	2	2	0	73.8
11/27	at BUF	1/1	13	26	50.0	126	4.9	2	0	2	89.6
12/04	vs. DEN	1/1	19	42	45.2	181	4.3	0	2	1	37.9
12/11	vs. MIN	1/1	23	37	62.2	257	6.9	1	0	4	91.8
12/18	at HOU	1/1	12	28	42.9	92	3.3	0	1	2	36.6
12/24	vs. TEN	1/1	26	38	68.4	325	8.6	1	0	2	103.5
01/01	at IND	1/1	25	39	64.1	301	7.7	1	0	2	96.2
2016 t	otals:	16/16	368	625	58.9	3,905	6.2	23	16	34	78.8

Additional statistics: one reception	for 20 va	ards and one	TD on 12	/24/	/16 v	s. TEN.
--------------------------------------	-----------	--------------	----------	------	-------	---------

					RUSHII	NG	
DATE	OPP	W/L	ATT	YDS	AVG	LG	TD
09/11	vs. G.B.	Ĺ	2	2	1.0	3	0
09/18	at S.D.	L	3	34	11.3	24	0
09/25		L	3	17	5.7	9	0
10/02	vs. IND	W	7	36	5.1	9	1
	BYE WEE	K					
10/16	at CHI	W	3	1	0.3	3	0
10/23	vs. OAK	L	5	33	6.6	17	0
10/27		L	4	22	5.5	12	0
11/06	at K.C.	L	6	54	9.0	26	0
11/13	vs. HOU	L	3	11	3.7	11	0
11/20		L	1	3	3.0	3	0
11/27	at BUF	L	8	81	10.1	27	0
12/04	vs. DEN	L	2	29	14.5	22	1
12/11	vs. MIN	L	3	13	4.3	6	0
12/18	at HOU	L	2	-5	-2.5	1	1
12/24	vs. TEN	W	3	7	2.3	7	0
01/01	at IND	L	3	21	7.0	16	<u>0</u>
2016 t	otals:	3-13	58	359	6.2	27	3

E	2015 GAME-BY-GAME STATISTICS										
					PASS	ING					
DATE	OPP	P/S	COMP	ATT	PCT	YDS	AVG	TD	INT	SK	RTG
09/13	vs. CAR	1/1	22	40	55.0	183	4.6	1	2	5	54.5
09/20	vs. MIA	1/1	18	33	54.5	273	8.3	2	0	0	102.2
09/27	at N.E.	1/1	17	33	51.5	242	7.3	2	1	2	83.1
10/04	at IND	1/1	28	50	56.0	298	6.0	1	0	1	80.2
10/11	at T.B.	1/1	23	33	69.7	303	9.2	4	1	6	125.4
10/18	vs. HOU		30	53	56.6	331	6.2	3	3	3	70.6
10/25	vs. BUF	1/1	13	29	44.8	182	6.3	2	1	2	74.2
	BYE WE										
11/08	at NYJ	1/1	24	40	60.0	381	9.5	2	2	6	87.6
11/15	at BAL	1/1	22	45	48.9	188	4.2	2	1	3	65.8
11/19	vs. TEN	1/1	21	30	70.0	242	8.1	1	1	4	91.2
11/29	vs. S.D.	1/1	30	49	61.2	329	6.7	2	1	2	86.2
12/06	at TEN	1/1	24	36	66.7	322	8.9	5*	0	2	134.5
12/13	vs. IND	1/1	16	30	53.3	250	8.3	3	0	3	114.6
12/20	vs. ATL	1/1	23	38	60.5	297	7.8	1	1	2	82.9
12/27	at N.O.	1/1	27	35	77.1	368	10.5	4	2	2	124.5
01/03	at HOU	1/1	17	32	53.1	239	7.5	0	2	8	51.4
2015 1	otals:	16/16	355#	606#	58.6	4,428#	7.3	35#	18	51	88.2


<sup>\*</sup> single-game franchise record # single-season franchise record

					RUSHIN	G	
DATE	OPP	W/L	ATT	YDS	AVG	LG	TD
09/13	vs. CAR	Ĺ	4	26	6.5	12	0
09/20	vs. MIA	W	2	27	13.5	28	0
09/27	at N.E.	L	3	7	2.3	3	0
10/04	at IND	L	4	31	7.8	14	0
10/11	at T.B.	L	1	21	21.0	21	0
10/18	vs. HOU	L	4	37	9.3	12	0
10/25	vs. BUF	W	5	-3	-0.6	1	0
	BYE WEE	K					
11/08	at NYJ	L	4	32	8.0	11	0
11/15	at BAL	W	2	25	12.5	14	0
11/19	vs. TEN	W	2	9	4.5	13	0
11/29	vs. S.D.	L	6	33	5.5	10	0
12/06	at TEN	L	2	-1	-0.5	0	0
12/13	vs. IND	W	4	17	4.3	15	1
12/20	vs. ATL	L	6	44	7.3	13	1
12/27	at N.O.	L	3	5	1.7	5	0
01/03	at HOU	L	0	0	0.0	-	<u>0</u>
2015 1	totals:	5-11	52	310	6.0	28	2

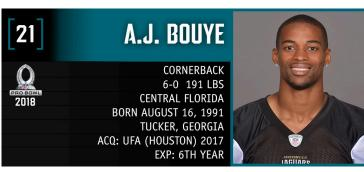
	2014 GAME-BY-GAME STATISTICS										
					PASSI	NG					
DATE	OPP	P/S	COMP	ATT	PCT	YDS	AVG	TD	INT	SK	RTG
09/07	at PHI	0/0				DNP					
09/14	at WAS	0/0				DNP					
09/21	vs. IND	1/0	14	24	58.3	223	9.3	2	2	1	82.5
09/28	at S.D.	1/1	29	37	78.4	254	6.9	1	2	3	81.8
10/05	vs. PIT	1/1	22	36	61.1	191	5.3	0	2	1	52.0
10/12	at TEN	1/1	32	46	69.6	336	7.3	1	1	6	88.6
10/19	vs. CLE	1/1	17	31	54.8	159	5.1	1	3	2	40.3
10/26	vs. MIA	1/1	18	34	52.9	221	6.5	1	2	4	58.6
11/02	at CIN	1/1	22	33	66.8	247	7.5	2	1	1	96.4
11/09	vs. DAL	1/1	22	37	59.5	290	7.8	0	1	4	73.0
,	BYE WEI	EK ´									
11/23	at IND	1/1	15	27	55.6	146	5.4	0	1	4	55.5
11/30	vs. NYG	1/1	21	35	60.0	194	5.5	1	0	7	84.7
12/07	vs. HOU	1/1	20	39	51.3	205	5.3	1	1	4	64.6
12/14	at BAL	1/1	21	37	56.8	210	5.7	0	1	8	61.8
12/18	vs. TEN	1/1	13	26	50.0	115	4.4	1	0	4	75.0
12/28	at HOU	1/1	14	33	42.4	117	3.5	0	0	5	52.2
2015 t	otals:	14/13	280	475	58.9	2,908	6.1	11	17	55	69.5

					RUSHIN	G		
DATE	OPP	W/L*	ATT	YDS	AVG	LG	TD	
09/07	at PHI	•		DNP				
09/14	at WAS			DNP				
09/21	vs. IND		2	30	15.0	20	0	
09/28	at S.D.	L	5	24	4.8	8	0	
10/05	vs. PIT	L	4	14	3.5	11	0	
10/12	at TEN	L	5	38	7.6	11	0	
10/19	vs. CLE	W	5	37	7.4	18	0	
10/26	vs. MIA	L	6	48	8.0	32	0	
11/02	at CIN	L	4	10	2.5	5	0	
11/09	vs. DAL	L	3	3	1.0	1	0	
	BYE WEE	K						
11/23	at IND	L	5	24	4.8	20	0	
11/30	vs. NYG	W	5	68	13.6	29	0	
12/07	vs. HOU	L	3	10	3.3	7	0	
12/14	at BAL	L	1	2	2.0	2	0	
12/18	vs. TEN	W	5	50	10.0	19	0	
12/28	at HOU	L	3	61	20.3	34	<u>0</u>	
2015 totals: 3-10* 56 419 7.5 34								

<sup>\*</sup> games started



### A.J. BOUYE



### TRANSACTIONS

Originally signed by Houston as an undrafted rookie on 5/10/13 ... Re-signed by Houston as a restricted free agent on 3/28/16 ... Signed by Jacksonville as an unrestricted free agent on 3/10/17

PRO (Games played/started - 66/35, 6/5)

- Career totals include 186 tackles (162 solo), 49 passes defensed, 12 INTs, 1.0 sack, one forced fumble and one fumble recovery
- Earned first career Pro Bowl nod and second-team Associated Press All-Pro honors in the 2017 season

2017 (w/ JAX - 16/16, 3/3) Tied for third in the NFL with six INTs ... Part of a secondary that was ranked the number one passing defense in the NFL
• 9/10 at HOU: Started at RCB and was tied for second on the team with six

- tackles (five solo) and also recorded one pass defensed
   9/17 vs. TEN: Started at RCB and was tied for second on the team with six solo
- tackles and one pass defensed
- 9/24 vs. BAL: Started at RCB and recorded one INT and one pass defensed • 10/1 at NYJ: Started at RCB and recorded two solo tackles, one INT and two
- passes defensed ... Recorded an INT in back-to-back games for the first time in his career
- 10/8 at PIT: Started at RCB and recorded three solo tackles and one pass defensed • 10/15 vs LAR: Started at RCB and recorded four solo tackles and one pass defensed
- 10/22 at IND: Started at RCB and recorded five solo tackles and two passes defensed
- 11/5 vs. CIN: Started at RCB ... Held CIN QB Andy Dalton to a season-low 163
- yards passing
   11/12 vs. LAC: Started at RCB and recorded four tackles (three solo), one pass defensed and an INT in overtime that set up K Josh Lambo's game-winning FG
- 11/19 at CLE: Started at RCB and recorded two solo tackles, one pass defensed and one INT, which set a new career-high interception mark
- 11/26 at ARI: Started at RCB and recorded four solo tackles and one pass
- 12/3 vs. IND: Started at RCB and recorded a season-high seven solo tackles
- 12/10 vs. SEA: Started at RCB and recorded two solo tackles, a career-high two INTs and three passes defensed
- 12/17 vs. HOU: Started at RCB and recorded four solo tackles while limiting T.J. Yates to 128 yards passing
- 12/24 at S.F.: Started at RCB and recorded three solo tackles and one pass
- 12/31 at TEN: Started at RCB and recorded four tackles (three solo)
- 1/7 vs. BUF: Started at RCB and recorded five tackles (four solo), one tackle for a loss and one pass defensed
- 1/14 at PIT: Started at RCB and recorded five tackles (four solo)
- 1/21 at N.E.: Started at RCB and recorded six solo tackles

2016 (w/ HOU, 15/11, 2/2) Led the team and tied for ninth in the NFL with 16 passes defensed ... Set career highs with 11 starts, 62 tackles, 16 passes defensed, two tackles for loss and one QB hit ... Tied with ATL DB **Robert Alford** for the most passes defensed in the postseason (six)

- 9/11 vs. CHI: Recorded first career sack on CHI QB Jay Cutler, the first sack
- by a Houston CB since **Demarcus Faggins** vs. Buffalo on 11/19/06

   **9/18 vs. K.C.:** Finished with four tackles (three solo) and tied for the team lead with two passes defensed
- 10/2 vs. TEN: Tied a single-game career high with three passes defensed and contributed with two tackles on defense and one on special teams
- 10/24 at DEN: Led the team and set a single-game career high with 11 tackles
- (nine solo), while adding two passes defensed
   11/21 at OAK: Recorded his first INT of the season and sixth of his career when he picked off OAK QB Derek Carr on the opening play of the second half
- 11/27 vs. S.D.: Tied for second on the team with seven tackles (five solo), his second-highest single-game total of the year, and added a pass defensed
- 12/24 vs. CIN: Led the team with nine solo tackles and matched a career high with three passes defensed
- 1/7 vs. OAK: Set a franchise postseason record with four passes defensed and added his first career playoff INT in AFC wild-card round

• 1/14 at N.E.: Became the first player in Texans history with an INT in back-to-back postseason games when he intercepted N.E. QB Tom Brady

- 2015 (w/ HOU 15/2, 1/0)
   10/8 vs. IND: Made his first start of the season and seventh of his career
- 10/18 at JAX: Finished second on the team with a season-high seven solo
- tackles, in addition to two passes defensed and one INT
   12/20 at IND: Intercepted IND QB Matt Hasselbeck in the fourth quarter to clinch the Houston victory

2014 (w/ HOU - 14/6)

Finished tied for the team lead with three INTs ... Ranked sixth in the NFL with 120 INT return yards

- 9/14 at OAK: Led the team with eight tackles
- 9/21 at NYG: Started his first career game and made three tackles
- 10/9 vs. IND: Made three tackles and two special teams tackles, in addition to two passes defensed
- 11/2 vs. PHI: Returned his first career INT 51 yards for a TD in the fourth quarter ... Finished the game with six tackles, one pass defensed and one special
- 11/16 at CLE: Started and led the team with nine tackles, had a special teams tackle and one pass defensed
- 11/30 vs. TEN: Recorded his second INT of the season at the Houston 3-yard line in the fourth quarter and returned it to the Tennessee 30
- 12/14 at IND: Posted his first career forced fumble and fumble recovery and made three tackles
- 12/21 vs. BAL: Intercepted BAL QB Joe Flacco and added three tackles and a then-career best three passes defensed

2013 (w/ HOU - 6/0)
Played in six games and recorded two special teams tackles before being placed on the Reserve/Injured List with a hamstring injury on Oct. 16

- COLLEGE (at Central Florida, 2009-12)
   Started 21 of 43 career games at CB, compiling 110 tackles (78 solo), six INTs, 1.0
- sack, two fumble recoveries and one forced fumble

  Returned from injury to start all 14 games as a senior, finishing with 53 tackles, three INTs, two fumble recoveries and one forced fumble en route to All-Conference USA second team honors
- Started seven games as a junior, recording 21 tackles (19 solo) and two INTs before missing the final five games of the season due to injury

- Helped lead Tucker (Georgia) High School to a 14-1 record and a state championship during his senior season
- Named first-team all-county after recording 35 tackles as a senior with six INTs while also scoring three TDs on offense and twice on returns
- Recorded 40 tackles and one INT as a junior
- Was a member of the school's merit roll and R.O.T.C.

### A.J. BOUYE'S COMMUNITY IMPACT

- CB **A.J. Bouye**, who lost his mother to breast and brain cancer when he was 15 months old, has dedicated time and resources to cancer research.
- Bouye is a member of the American Cancer Society's Athlete Council and supported the NFL's Crucial Catch campaign by pledging \$100 for every interception that he and his teammates made from Oct. 8-29 during the 2017
- Bouye participated in the NFL's "My Cause, My Cleats" campaign last season by wearing custom American Cancer Society cleats. Additionally, Bouye surprised a fan who was battling cancer and his son with Super Bowl LII tickets as well as their hotel and airport costs.
- The sixth-year CB hosted cancer survivors and their familes at American Cancer Society's Crucial Catch Survivor Celebration at Velocity Air Sports in October 2017.
- In December, Bouve partnered with the Boys & Girls Clubs of Northeast Florida for his "Shop with a Jock" event and provided 50 kids in the Jacksonville area with holiday gifts.

# A.J. BOUYE

स		REGI	JLAR S	EASON	CAREER	RSTATIST	ICS			
YEAR	TEAM	GP/GS	TKL	S0L0	ASST	SACKS	FF	FR	PD	INT
2013	HOU	6/0	0	0	0	0.0	0	0	0	0
2014	HOU	14/6	54	47	7	0.0	1	1	10	3
2015	HOU	15/2	14	14	0	0.0	0	0	6	2
2016	HOU	15/11	62	48	14	1.0	0	0	16	1
2017	JAX	16/16	56	53	3	0.0	0	0	18	6
NFL to	als: 4 yrs	. 66/35	186	162	24	1.0	1	1	49	12

Additional statistics: special teams tackles (9); 2013 - 2, 2014 - 5, 2015 - 2

POSTSEASON CAREER STATISTICS										
YEAR	TEAM	GP/GS	TKL	S0L0	ASST	SACKS	FF	FR	PD	INT
2015	HOU	1/0	1	1	0	0.0	0	0	0	0
2016	HOU	2/2	7	5	2	0.0	1	0	6	2
2017	JAX	3/3	16	14	2	0.0	0	0	1	0
NFL to	tals: 4 yr	s. 6/5	24	20	4	0.0	1	0	7	2

	CAREER HIGHS	
	GAME	<u>SEASON</u>
Tackles:	11 (10/24/16 at DEN)	62 (2016)
Interceptions:	2 (12/10/17 vs. SEA)	6 (2017)
Forced fumbles:	1 (12/14/14 at IND)	1 (2014)
Fumble recoveries:	1 (12/14/14 at IND)	1 (2014)
Passes defensed:	4 (12/10/17 vs. SEA)	18 (2017)

<b>4</b>		2017	GAME-	BY-GAN	AE ST	TATISTICS				
DATE	OPP	TKL	SOLO	ASST	ST	SACKS	FF	FR	PD	INT
09/10	at Houston	6	5	1	0	0.0	0	0	2	0
09/17	vs. Tennessee	6	6	0	0	0.0	0	0	1	0
09/24	vs. Baltimore	0	0	0	0	0.0	0	0	1	1
10/01	at New York Jets	2	2	0	0	0.0	0	0	2	1
10/08	at Pittsburgh	3	3	0	0	0.0	0	0	1	0
10/15		4	4	0	0	0.0	0	0	1	0
10/22	at Indianapolis BYE WEEK	5	5	0	0	0.0	0	0	2	0
11/05	vs. Cincinnati	0	0	0	0	0.0	0	0	0	0
11/12	vs. LA Chargers	4	3	1	0	0.0	0	0	1	1
11/19	at Cleveland	2	2	0	0	0.0	0	0	1	1
11/26	at Arizona	4	4	0	0	0.0	0	0	1	0
	vs. Indianapolis	7	7	0	0	0.0	0	0	0	0
12/10	vs. Seattle	2	2	0	0	0.0	0	0	4	2
12/17	vs. Houston	4	4	0	0	0.0	0	0	0	0
12/24	at San Francisco	3	3	0	0	0.0	0	0	1	0
12/31	at Tennessee	4	3	1	0	0.0	0	0	0	0
2017 1	totals:	56	53	3	0	0.0	0	0	18	6
01/07		5	4	1	0	0.0	0	0	1	0
01/14		5	4	1	0	0.0	0	0	0	0
01/21		6	6	0	0	0.0	0	0	0	0
Postse	ason totals:	16	14	2	0	0.0	0	0	1	0

2016 GAME-BY-GAME STATISTICS										
<b>E</b>		ZUID	AMERA	-GAME	SIAH	21112				
DATE	OPP	TKL	S0L0	ASST	ST	SACKS	FF	FR	PD	INT
09/11	vs. Chicago	3	3	0	0	1.0	0	0	1	0
09/18	vs. Kansas City	4	3	1	0	0.0	0	0	2	0
09/22	at New England	1	1	0	0	0.0	0	0	0	0
10/02	vs. Tennessee	2	1	1	0	0.0	0	0	3	0
	at Minnesota		2	0	0	0.0	0	0	0	0
10/16	vs. Indianapolis	4	3	1	0	0.0	0	0	0	0
10/24	at Denver	11	9	2	0	0.0	0	0	2	0
10/30	vs. Detroit	5	5	0	0	0.0	0	0	1	0
	BYE WEEK									
11/13	at Jacksonville			I	nactiv	⁄e				
11/21	at Oakland	2	1	1	0	0.0	0	0	1	1
	vs. San Diego	7	5	2	0	0.0	0	0	1	0
	at Green Bay	4	3 1	1	0	0.0	0	0	0	0
	at Indianapolis	3	1	2	0	0.0	0	0	1	0
12/18	vs. Jacksonville	2	1	1	0	0.0	0	0	0	0
12/24	vs. Cincinnati	9	9	0	0	0.0	0	0	3	0
01/01	at Tennessee	3	2	1	0	0.0	0	0	1	0 1
2016 1	totals:	62	48	14	0	1.0	0	0	16	1
01/07	vs. Oakland	2	0	2	0	0.0	0	0	4	1
	at New England	5	5	0	0	0.0	1	0	2	<u>1</u>
Postse	ason totals:	7	5	2	0	0.0	1	0	6	2


2015 GAME-BY-GAME STATISTICS										
DATE	OPP	TKL	S0L0	ASST	ST	SACKS	FF	FR	PD	INT
09/13	vs. Kansas City	1	1	0	0	0.0	0	0	0	0
	at Carolina	0	0	0	0	0.0	0	0	0	0
	vs. Tampa Bay	0	0	0	0	0.0	0	0	0	0
	at Atlanta	1	1	0	0	0.0	0	0	0	0
	vs. Indianapolis	1	1	0	0	0.0	0	0	0	0
10/18	at Jacksonville	7	7	0	0	0.0	0	0	2	1
	at Miami	1	1	0	0	0.0	0	0	0	0
11/01	vs. Tennessee	0	0	0	0	0.0	0	0	0	0
	BYE WEEK									
	at Cincinnati	0	0	0	0	0.0	0	0	0	0
	vs. New York Jets	0	0	0	0	0.0	0	0	1	0
	vs. New Orleans					ina				
	at Buffalo	0	0	0	0	0.0	0	0	1	0
	vs. New England	0	0	0	0	0.0	0	0	0	0
	at Indianapolis	0	0	0	0	0.0	0	0	2	1
	at Tennessee	2	2	0	0	0.0	0	0	0	0
01/03	vs. Jacksonville	1	1	0	0	0.0	0	0	1	0 <b>2</b>
2015 1	totals:	14	14	0	0	0.0	0	0	6	2
01/09	vs. Kansas City	1	1	0	0	0.0	0	0	0	0
	ason totals:	1	1	0	0	0.0	0	0	0	0

2014 GAME-BY-GAME STATISTICS										
DATE	OPP	TKL	S0L0	ASST	ST	SACKS	FF	FR	PD	INT
09/07	vs. Washington	3	3	0	0	0.0	0	0	1	0
09/14	at Oakland	8	7	1	0	0.0	0	0	0	0
09/21	at N.Y. Giants	3	1	2	0	0.0	0	0	0	0
09/28	vs. Buffalo					ina				
10/05						ina				
10/09		3	2	1	0	0.0	0	0	2	0
10/20		1	0	0	0	0.0	0	0	0	0
10/26		2	1	1	0	0.0	0	0	0	0
11/02		6	5	1	0	0.0	0	0	1	1
	BYE WEEK									
11/16	at Cleveland	9	8	1	0	0.0	0	0	1	0
11/23		4	4	0	0	0.0	0	0	0	0
11/30		3	3	0	0	0.0	0	0	1	1
12/07		3	3	0	0	0.0	0	0	0	0
12/14		3	3	0	0	0.0	1	1	0	0
12/21	vs. Baltimore	3	3	0	0	0.0	0	0	3	1
	vs. Jacksonville	3	3	0	0	0.0	0	0	1	<u>0</u> <b>3</b>
2014 1	totals:	54	47	7	0	0.0	1	1	10	3

स		2013 G	AME-BY	-GAME	STAT	ISTICS				
DATE	OPP	TKL	S0L0	ASST	ST	SACKS	FF	FR	PD	INT
09/09	at San Diego	0	0	0	0	0.0	0	0	0	0
	vs. Tennessee	0	0	0	0	0.0	0	0	0	0
	at Baltimore	0	0	0	0	0.0	0	0	0	0
	vs. Seattle	0	0	0	0	0.0	0	0	0	0
	at San Francisco	0	0	0	0	0.0	0	0	0	0
	vs. St. Louis	0	0	0	0	0.0	0	0	0	0
	at K.C.					IR				
	BYE WEEK									
	vs. Indianapolis					IR				
	at Arizona					IR				
	vs. Oakland					IR				
	vs. Jacksonville					IR				
	vs. New England					IR				
	at Jacksonville					IR				
	at Indianapolis					IR				
	vs. Denver					IR				
	at Tennessee	•	•	•	_	IR	_	_	_	_
2013 1	iotals:	0	0	0	0	0.0	0	0	0	0

# **BLAIR BROWN**





### TRANSACTIONS

Drafted by Jacksonville in the fifth round (148th overall) in the 2017 draft

PRO (Games played/started - 13/2, 3/0)

Saw action in 13 games, including two starts, at WLB and special teams during his rookie season

2017 (w/ JAX - 13/2, 3/0)

- 9/24 vs. BAL: Made his NFL debut and recorded one solo tackle
- 11/26 at ARI: Recorded three tackles (two solo) after replacing Telvin Smith (concussion) at WLB in the second half and had one solo special teams tackle
- 12/3 vs. IND: Earned his first career start WLB in place of Telvin Smith (concussion) and recorded three tackles (two solo) and 0.5 sack
- 12/10 vs. SEA: Started at WLB in place of Telvin Smith (concussion) and recorded one solo tackle
- 12/17 vs. HOU: Saw action at LB and on special teams and recorded two tackles (one solo)
- 12/24 at S.F.: Recorded one solo special teams tackle ... Left the game in the second quarter and did not return due to a concussion
- 1/7 vs. BUF: Recorded three tackles (two solo) and assisted on two special teams tackles

#### COLLEGE (at Ohio, 2012-16)

- Finished his career with 265 tackles (146 solo), 24.5 tackles for a loss and 5.5 sacks
   Was named first-team All-Mid-American Conference after leading the team with 128
- PERSONAL
- Son of Valencia and Edward Brown
- Attended Rancho Verde High School (Moreno Valley, Calif.)
- Received All-League honors
- Helped guide team to a perfect 14-0 record during his senior year
- Helped guide team to a perfect 14-0 record during his senior year
- Him and his wife, Jacinda, have a son, Ezekiel

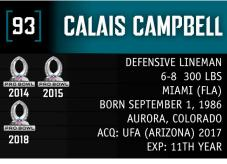
REGULAR SEASON CAREER STATISTICS										
YEAR	TEAM	GP/GS	TKL	SOLO	ASST	SACKS	FF	FR	PD	INT
2017	JAX	13/2	10	7	3	0.5	0	0	0	0
NFL to	tals: 1 yr.	13/2	10	7	3	0.5	0	0	0	0


Additional statistics: five special team tackles

		PC	ISTSE	ASON C	AREER S	TATISTIC	S			
YEAR	TEAM	GP/GS	TKL	S0L0	ASST	SACKS	FF	FR	PD	INT
2017	JAX	3/0	3	2	1	0.0	0	0	0	0
NFL to	tals: 1 yr.	3/0	3	2	1	0.0	0	0	0	0

स्ब		2017	GAME-	BY-GAN	AE STAT	ISTICS				
DATE	OPP	TKL	S0L0	ASST	ST	SACKS	FF	FR	PD	TFL
09/10	at Houston				Inactiv	е				
09/17	vs. Tennessee				Inactiv	e				
09/24	vs. Baltimore	1	1	0	0	0.0	0	0	0	0
	at New York Jets	0	0	0	0	0.0	0	0	0	0
	at Pittsburgh	0	0	0	0	0.0	0	0	0	0
10/15	vs. LA Rams	0	0	0	1	0.0	0	0	0	0
10/22	at Indianapolis BYE WEEK	0	0	0	0	0.0	0	0	0	0
11/05	vs. Cincinnati	0	0	0	1	0.0	0	0	0	0
	vs. LA Chargers	0	0	0	0	0.0	0	0	0	0
11/19	at Clevelanď				Inactiv	e				
11/26	at Arizona	3	2	1	1	0.0	0	0	0	0
12/03	vs. Indianapolis	3	2	1	0	0.5	0	0	0	0
12/10	vs. Seattle	1	1	0	0	0.0	0	0	0	0
12/17	vs. Houston	2	1	1	0	0.0	0	0	0	0
12/24	at San Francisco	0	0	0	2	0.0	0	0	0	0
	at Tennessee	0	0	0	0	0.0	0	0	0	0
2017 1	totals:	10	7	3	5	0.5	0	0	0	0
01/07	vs. Buffalo	3	2	1	2	0.0	0	0	0	0
	at Pittsburgh	Õ	ō	Ō	1	0.0	Õ	Ö	Ö	Ö
	at New England	0	0	0	0	0.0	Ō	Ō	Ō	
	ason totals:	3	2	1	3	0.0	Ŏ	Ö	Ö	<u>0</u>

### CALAIS CAMPBELL





#### **TRANSACTIONS**

Originally drafted by Arizona in the second round (50th overall) in the 2008 NFL Draft ... Signed as an unrestricted free agent by Jacksonville on 3/10/17

- PRO (Games played/started 154/136, 12/7)
  Three-time Pro Bowl selection (2014, 2015, 2018)
  Since he was drafted in 2008, his 121 tackles for loss are the most in the NFL among active players
- Has registered nine consecutive seasons with at least 5.0 sacks, tied for the longest streak in the NFL among defensive linemen with SEA's Cliff Avril and CAR's Julius Peppers
- Recorded at least 6.0 sacks in seven of the last eight seasons (2009-17)
- One of four defensive linemen to register at least 30 passes defensed since 2011
- His 136 career starts are second-most among all active defensive linemen, trailing only CIN's Domata Peko (170)
- Earned Associated Press first-team All-Pro honors as a DE and second-team All-Pro honors as a DT in 2017
- Named the 2017 Defensive Player of the Year by the PFWA and Sporting News
- Named the 2017 AFC Denfensive Player of the Year by the NFL 101 Awards

#### 2017 (w/ JAX - 16/16, 3/3)

Campbell's 14.5 sacks were second in the NFL and broke Tony Brackens' team record of 12.0 sacks in 1999 for sacks in a single season

- 9/10 at HOU: Started at DE and tied for second on the team with six tackles (four solo), two tackles for a loss and set a Jaguars franchise record for most sacks in a single game with four, which also was a career-high ... Campbell's 3.5 sacks in the first half were the most sacks by a single player in a half since 2015 (Khalil Mack, Week 14, 2015, 5.0; Cameron Wake, Week 6, 2015, 4.0)
- 9/17 vs. TEN: Started at DE and recorded four solo tackles
- 9/24 vs. BAL: Started at DE and totaled three tackles (two solo), one forced fumble and a half of a sack
- 10/1 at NYJ: Started at DE and recorded six tackles (three solo), one tackle for a loss and one sack
- 10/8 at PIT: Started at DE and recorded four tackles (one solo) and half of a sack • 10/15 vs LAR: Started at DE and recorded five tackles (four solo), two sacks,
- two tackles for a loss and one pass defensed • 10/22 at IND: Started at DE and recorded four tackles (two solo), two sacks, one tackle for a loss and one forced fumble ... Fourth consecutive game recording
- 11/5 vs. CIN: Started at DE and recorded two solo tackles, one sack and two tackles for a loss
- 11/12 vs. LAC: Started at DE and recorded three tackles (two solo)

at least one sack ... Set a career high with his 10th sack on the season

- 11/19 at CLE: Started at DE and recorded two tackles (one solo), 0.5 sack and a forced fumble
- 11/26 at ARI: Started at DE and recorded three solo tackles, one tackle for a loss and a fumble recovery, which he returned 10 yards for a TD, the second of his career
- 12/3 vs. IND: Started at DE and recorded four solo tackles, one sack and one tackle for a loss ... Broke **Tony Brackens'** franchise record of 12 sacks (1999) in a single season as he reached 12.5 sacks this season
- 12/17 vs. HOU: Started at DE and led the team with five solo tackles and recorded two sacks, two tackles for a loss and one pass defensed
- 12/24 at S.F.: Started at DE and recorded eight tackles (five solo) and two passes defensed
- 12/31 at TEN: Started at DE and recorded seven tackles (four solo) and two tackles for a loss
- 1/7 vs. BUF: Started at DE and recorded six tackles (three solo) and four quarterback hits
- 1/21 at N.E.: Started at DE and recorded three tackles (two solo)

Started 16 games for the second consecutive season and fourth time in his career  $\dots$ Recorded 53 tackles (34 solo), 8.0 sacks, one INT, two forced fumbles and 12 tackles for a loss ... His 8.0 sacks tied for the second-highest total in his career and his highest total since 2013 (9.0)

- 10/06 at SF: Recorded four tackles (three solo), 2.0 sacks, one INT and two tackles for a loss
- 10/30 at CAR: Totaled a season-high nine tackles and two QB hits
- 1/1 at L.A.: Registered three tackles, 1.5 sacks and a tackle for a loss

2015 (w/ ARI, 16/16, 2/2)
Started 16 games for the third time in his career and led the defensive line with 61 tackles ... Tied for the team lead with 16 tackles for loss ... Chosen as a defensive captain for the second consecutive season ... Named to his second consecutive Pro

- 10/4 vs STL: Tied his career high with a team-leading 11 tackles (10 solo)
- 12/27 vs. GB: Recorded six tackles (five solo), a season high 2.5 sacks and three tackles for a loss

2014 (w/ ARI, 14/14, 1/1)

Chosen as a defensive captain for the first time in his career ... Led the defensive line with 58 tackles, was second on the team with 7.0 sacks and led the team with 16 tackles for a loss ... Earned his first Pro Bowl selection

- 9/14 at NYG: Set season high with 10 solo tackles and recorded 1.0 sack and three tackles for a loss
- 10/5 at DEN: Registered two solo tackles, one INT and one tackle for a
- 11/23 at SEA: Set a career high registering 3.0 sacks

2013 (w/ ARI, 16/16)

Started all 16 games and led the defensive line with 58 tackles ... Set a career high with 9.0 sacks, which was second highest on the team ... Tied for the team lead with 14 tackles for a loss ... Named a Pro Bowl alternate

- 10/6 vs. CAR: Recorded four solo tackles, a forced fumble and 2.0 sacks
- 10/17 vs. SEA: Totaled a season-high eight tackles (seven solo), a fumble recovery and one tackle for a loss
- 12/22 at SEA: Registered four tackles (three solo), 2.0 sacks and two tackles for a loss

2012 (w/ ARI, 13/12)
Played in 13 with 12 starts ... Led the defensive line with 63 tackles and finished second on the team with 6.5 sacks

- 9/16 at NE: Recorded a season-high 10 tackles, 2.0 sacks and two tackles for a loss
- 10/29 vs. SF: Finished with six solo tackles, 1.0 sack and two tackles for a loss

2011 (w/ ARI, 16/16)

Started all 16 games for the first time and posted a career-high 72 tackles and team leading 8.0 sacks

- 9/25 at SEA: Recorded 10 tackles (five solo), 2.5 sacks and two tackles for a loss
- 11/6 vs. STL: Registered six solo tackles, 2.0 sacks and three tackles for a loss
- 11/13 at PHI: Recorded his first career interception, picking off a QB Michael Vick pass

2010 (w/ ARI, 15/15)

Totaled 60 tackles and led the team with 6.0 sacks

• 12/19 at CAR: Recorded a season-high 11 tackles (nine solo), 1.0 sack and four tackles for a loss

2009 (w/ ARI, 16/15, 2/1)

Saw action in all 16 games and started 15 ... Recorded 48 tackles, 7.0 sacks and also blocked two field goals

- 9/20 at JAX: Credited with his first career sack with 0.5 sack of QB David Garrard
- 10/18 at SEA: Registered three tackles, 1.5 sacks and had two tackles for a
- 11/22 at STL: Recorded two solo tackles and a forced fumble

2008 (w/ ARI, 16/0, 4/0)

Played in all 16 games and all four postseason games, including Super Bowl XLIII, in his rookie season and was a key contributor on special teams, totaling seven special teams tackles

• 9/7 at SF: Recorded first career tackle

### COLLEGE (at Miami (Fla.), 2005-07)

- Played in 36 career games, starting 25
  Career totals include 158 tackles, 19.5 sacks and 39 tackles for a loss
- Two-time All-ACC selection

- Attended South (Aurora, Colo.) High School and was a two-time All-State selection
- As a senior, recorded 19.0 sacks, 188 tackles and two interceptions
- Garnered All-State accolades in basketball in his junior year
- Recipient of the 2015 Pop Warner Humanitarian Award, given to an individual who portrays both outstanding athletic achievement and high humanitarian principles while serving as an inspiration to the youth of today
- Twitter handle is @Campbell93

# CALAIS CAMPBELL

THE STATE OF THE S	REGULAR SEASON CAREER STATISTICS										
YEAR	TEAM	GP/GS	TKL	SOLO	ASST	SACKS	FF	FR	PD	TFL	INT
2008	ARI	16/0	21	17	4	0.0	1	0	1	2	0
2009	ARI	16/15	46	35	11	7.0	1	0	5	8	0
2010	ARI	15/15	60	46	14	6.0	0	1	2	13	0
2011	ARI	16/16	72	53	19	8.0	2	1	10	13	1
2012	ARI	13/12	63	50	13	6.5	0	0	6	13	0
2013	ARI	16/16	58	45	13	9.0	1	2	6	14	0
2014	ARI	14/14	58	48	10	7.0	1	0	3	16	1
2015	ARI	16/16	61	46	15	5.0	0	1	3	16	0
2016	ARI	16/16	53	34	19	8.0	2	3	6	12	1
2017	JAX	16/16	67	47	20	14.5	3	1	3	14	0
NFL to	tals: 10	yrs. 154/136	559	421	138	71.0	11	9	45	121	3

POSTSEASON CAREER STATISTICS											
YEAR	TEAM	GP/GS	TKL	SOLO	ASST	SACKS	FF	FR	PD	TFL	INT
2008	ARI	4/0	4	3	1	0.0	0	0	1	0	0
2009	ARI	2/1	5	5	0	0.0	0	0	0	0	0
2014	ARI	1/1	4	0	4	0.0	0	0	0	0	0
2015	ARI	2/2	5	1	4	0.0	0	0	1	0	0
2017	JAX	3/3	11	7	4	0.0	0	0	0	0	0
NFL to	tals: 10 yrs.	12/7	29	16	13	0.0	0	0	2	0	0

E STATE OF THE STA	CAREER HIGHS	
	GAME	SEASON
Tackles:	11 (two times; last 10/4/15 vs. STL)	72 (2011)
Sacks:	4.0 (9/10/17 at HOU)	14.5 (2017)
Forced fumbles:	1 (eleven times; last: 11/19/17 vs. CLE)	3 (2017)
Fumble recoveries:	1 (nine times; last: 11/26/17 at ARI)	3 (2016)
Interceptions:	1 (three times; last: 10/6/16 at S.F.)	1 (2011, '14, '16)

	42 Y	0015.0	AME DV		OTATIOT	100				
œ		2017 G	AME-RA	-GAME	STATIST					
DATE	OPP	TKL	SOLO	ASST	SACKS	FF	FR	PD	TFL	INT
09/10	at Houston	6	4	2	4.0	0	0	0	2	0
09/17	vs. Tennessee	4	4	0	0.0	0	0	0	0	0
09/24		3	2	1	0.5	1	0	0	0	0
10/01	at New York Jets	6	3	3	1.0	0	0	0	1	0
	at Pittsburgh	4	1	3	0.5	0	0	0	0	0
10/15	vs. LA Rams	5	4	1	2.0	0	0	1	2	0
10/22	at Indianapolis	4	2	2	2.0	1	0	0	1	0
	BYE WEEK									
11/05	vs. Cincinnati	2	2	0	1.0	0	0	0	2	0
	vs. LA Chargers	3	2	1	0.0	0	0	0	0	0
	at Cleveland	2	1	1	0.5	1	0	0	0	0
11/26	at Arizona	3	3	0	0.0	0	1	0	1	0
12/03	vs. Indianapolis	4	4	0	1.0	0	0	0	1	0
12/10	vs. Seattle	1	1	0	0.0	0	0	0	0	0
12/17	vs. Houston	5	5	0	2.0	0	0	1	2	0
12/24	at San Francisco	8	5	3	0.0	0	0	1	0	0
12/31	at Tennessee	7	4	3	0.0	0	0	0	2	<u>0</u>
2017 1	totals:	67	47	20	14.5	3	1	3	14	0
01/07	vs. Buffalo	6	3	3	0.0	0	0	0	0	0
01/14		2	2	0	0.0	Ö	Ö	0	0	Ö
01/21		3	2	1	0.0	Ö	Ö	Ö	0	
	ason totals	11	7	4	0.0	Ŏ	Ö	Ö	Ō	<u>0</u>

2016 GAME-BY-GAME STATISTICS											
DATE OPP	TKL	SOLO	ASST	SACKS	FF	FR	PD	TFL	INT		
09/11 vs. New England	3	2	1	0.0	0	1	0	0	0		
09/18 vs. Tampa Bay	3	2	1	0.0	0	0	1	0	0		
09/25 at Buffalo	4	4	0	0.0	0	0	1	1	0		
10/02 vs. Los Angeles	1	1	0	0.0	0	0	0	1	0		
10/06 at San Francisco	4	3	1	2.0	0	0	1	2	1		
10/17 vs. N.Y. Jets	1	1	0	0.0	0	0	0	1	0		
10/23 vs. Seattle	2	2	0	0.0	0	0	0	1	0		
10/30 at Carolina BYE WEEK	9	1	8	0.0	0	0	0	0	0		
11/13 vs. San Francisco	3	2	1	1.0	0	0	0	1	0		
11/20 at Minnesota	3	1	2	0.0	0	0	2	0	0		
11/27 at Atlanta	3	3	0	0.0	0	0	0	1	0		
12/04 vs. Washington	3	3	0	1.0	1	0	1	0	0		
12/11 at Miami	3	3	0	0.0	1	0	0	0	0		
12/18 vs. New Orleans	4	4	0	2.0	0	1	0	2	0		
12/24 at Seattle	4	1	3	0.5	0	1	0	1	0		
01/01 at Los Angeles	3	1	2	1.5	0	0	0	1	0_		
2016 totals:	53	34	19	8.0	2	3	6	12	1		

<b>Q</b> 4		2015 0	SAME-B	Y-GAMI	STATIST	ics				
DATE	OPP	TKL	SOLO	ASST	SACKS	FF	FR	PD	TFL	INT
09/13	vs. New Orleans	6	5	1	0.0	0	0	0	1	0
09/20	at Chicago	6	4	2	0.0	0	0	1	0	0
09/27		2	1	1	0.0	0	0	0	0	0
10/04		11	10	1	0.5	0	0	0	3	0
10/11		2	2	0	0.0	0	0	0	1	0
10/18		5	2 3 5 2	2	1.0	0	0	0	1	0
10/26	vs. Baltimore	5	5	0	0.0	0	0	0	3	0
11/01	at Cleveland BYE WEEK	3	2	1	0.0	0	0	0	0	0
11/15		3	0	3	0.0	0	0	0	0	0
11/22		3	1	2	0.0	0	0	0	0	0
11/29		3	2	1	0.0	0	0	0	1	0
12/06	at St. Louis	0	0	0	0.0	0	0	0	0	0
	vs. Minnesota	4	4	0	1.0	0	1	0	3	0
	vs. Green Bay	6	5	1	2.5	0	0	0	3	0
	vs. Seattle	2	2	0	0.0	0	0	0	0	<u> </u>
2015	totals:	61	46	15	5.0	0	1	3	16	0
01/16	vs. Green Bay	2	0	2	0.0	0	0	1	0	0
	at Carolina 🧻	3	1	2	0.0	0	0	0	0	0_
	ason totals:	5	1	4	0.0	0	0	1	0	0

7:12	2014 GAME-BY-GAME STATISTICS											
	777							_				
DATE	OPP	TKL	SOLO	ASST	SACKS	FF	FR	PD	TFL	INT		
09/08	vs. San Diego	0	0	0	0.0	0	0	0	0	0		
09/14		10	10	0	1.0	0	0	0	3	0		
09/21	vs. San Francisco BYE WEEK	4	4	0	0.0	0	0	0	1	0		
10/05	at Denver	2	2	0	0.0	0	0	1	1	1		
10/12	vs. Washington				ina							
10/19					ina							
10/26		2	1	1	0.0	0	0	0	0	0		
11/02	at Dallas	4	2	2	0.0	0	0	0	1	0		
11/09	vs. St. Louis	6	2 5	1	2.0	Ō	Ō	Ō	4	Ö		
11/16		4	3	1	0.0	1	Ō	Ō	Ó	Ö		
11/23		6		2	3.0	0	0	0	3	0		
	at Atlanta	4	4 3	1	0.0	Ō	Ō	Ō	Ō	Ö		
	vs. Kansas City	6	5	1	1.0	0	0	1	1	0		
	at St. Louis	5	4	1	0.0	0	0	0	0	0		
12/21		0	Ó	0	0.0	Ō	Ō	Ō	Ö	Ö		
	at SanFrancisco	5	5	Ō	0.0	Ō	Ō	1	2			
2014 1		58	48	10	7.0	1	0	3	16	0 <b>1</b>		
		50	.0			-	•	•		-		
01/03	at Carolina	4	0	4	0.0	0	0	0	0	0		
Postse	ason totals:	4	0	4	0.0	0	0	0	0	0		

Ġ.		2013 E	AME-B	Y-GAMI	STATIST	ics				
DATE	OPP	TKL	SOLO	ASST	SACKS	FF	FR	PD	TFL	INT
09/08	at St. Louis	3	3	0	0.0	0	0	0	1	0
09/15	vs. Detroit	2	2	0	1.0	0	1	0	1	0
09/22	at New Orleans	3	2	1	0.0	0	0	0	0	0
09/29		2	2	0	0.0	0	0	0	1	0
10/06		4	4	0	2.0	1	0	0	2	0
10/13			3	0	0.0	1	0	0	2	0
10/17		8	7	1	0.0	0	1	0	1	0
10/27	vs. Atlanta	5	5	0	1.0	0	1	0	1	0
	BYE WEEK									
11/10	vs. Houston	4	0	4	0.0	0	0	1	0	0
11/17		2	2	0	1.0	0	0	1	1	0
	vs. Indianapolis	4	2	2	0.5	0	0	0	0	0
12/01		3	2	1	0.5	0	0	1	0	0
12/08		3	2	1	0.0	0	0	1	0	0
12/15	at Tennessee	3	2	1	0.0	0	0	0	1	0
12/22	at Seattle	4	3	1	2.0	0	0	0	2	0
12/29	vs. San Francisco		4	1	1.0	0	0	0	1	0_
2013	totals:	58	45	13	9.0	1	2	6	14	0

### E P

### **CRC FOUNDATION**

- The CRC Foundation, named after Campbell's late father, is committed to the enhancement of the local community through the teaching of critical life skills to young people.
- Campbell and his family dedicate their time and resources to children and adolescents through programs and events, including a Christmas shopping spree for kids, an afterschool program and a college scholarship.
- Campbell was the Cardinals' Walter Payton NFL Man of the Year award nominee twice (2011 and 2014). FOUNDATION

# CALAIS CAMPBELL

ÇĘĪ		2012 E	AME-B	Y-GAMI	STATIST	ics				
DATE	OPP	TKL	S0L0	ASST	SACKS	FF	FR	PD	TFL	INT
09/09		1	1	0	0.0	0	0	1	0	0
	at New England	10	7	3	2.0	0	0	0	2	0
	at Philadelphia	0	0	0	0.0	0	0	1	0	0
	vs. Miami	5	4	1	0.0	0	0	1	1	0
	at St. Louis	0	0	0	0.0	0	0	1	0	0
10/14	vs. Buffalo	5	5	0	0.0	0	0	0	2	0
10/21	at Minnesota	2	1	1	0.0	0	0	0	0	0
	vs. San Francisco		6	0	1.0	0	0	0	2	0
11/04	at Green Bay	8	5	3	0.5	0	0	0	0	0
	BYE WEEK									
11/18	at Atlanta				ina					
	vs. St. Louis				ina					
12/02	at New York Jets				ina					
12/09	at Seattle	8	5	3	0.0	0	0	0	0	0
12/16	vs. Detroit	8	7	1	1.0	0	0	1	4	0
12.23	vs. Chicago	8	7	1	1.0	0	0	1	1	0
12/30	at San Francisco	2	2	0	1.0	0	0	0	1	0_
2012	totals:	63	50	13	6.5	0	0	6	13	0

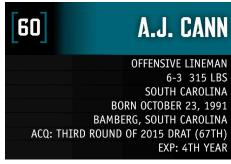
2011 GAME-BY-GAME STATISTICS												
DATE	OPP	TKL	S0L0	ASST	SACKS	FF	FR	PD	TFL	INT		
09/11	vs. Carolina	4	3	1	0.0	0	0	1	1	0		
09/18	at Washington	4	1	3	0.0	0	0	1	0	0		
09/25	at Seattle	10	5	5	2.5	0	0	0	2	0		
	vs. New York Giants	6	6	0	0.0	1	0	0	1	0		
10/09	at Minnesota	5	4	1	0.0	0	0	0	1	0		
	BYE WEEK											
	vs. Pittsburgh	2	2	0	0.0	0	0	0	1	0		
10/30	at Baltimore	7	5	2	0.5	0	0	0	0	0		
11/06	vs. St. Louis	6	6	0	2.0	0	0	0	3	0		
	at Philadelphia	2	2	0	0.0	0	0	2	0	1		
11/20	at San Francisco	4	4	0	0.0	0	0	1	0	0		
11/27	at St. Louis	5	5	0	0.0	0	0	0	1	0		
12/04	vs. Dallas	3	2	1	1.0	0	0	1	1	0		
12/11	vs. San Francisco	2	2	0	1.0	0	0	2	1	0		
12/18	vs. Cleveland	4	1	3	0.0	0	1	0	0	0		
12/24	at Cincinnati	7	4	3	1.0	1	0	2	1	0		
01/01	vs. Seattle	1	1	0	0.0	0	0	0	0	0		
2011	011 totals 72 53 19 8.0 2 1 10 13 1											

œ.		2010 E	AME-B	Y-GAMI	STATIST	ICS				
DATE	OPP	TKL	S0L0	ASST	SACKS	FF	FR	PD	TFL	INT
09/12	at St. Louis	2	2	0	1.0	0	0	1	1	0
09/19		5	5	0	0.0	0	0	0	0	0
09/26		5	4	1	0.0	0	0	0	0	0
	at San Diego	4	3	1	0.0	0	0	0	1	0
10/10		3	3	0	0.0	0	0	0	0	0
	BYE WEEK									
10/24		4	4	0	1.0	0	0	0	1	0
	vs. Tampa Bay	6	3	3	0.0	0	0	0	0	0
	at Minnesota	2	0	2	0.0	0	0	0	0	0
	vs. Seattle	6	3	3	1.0	0	0	0	2	0
11/21		2	2	0	0.0	0	0	0	0	0
	vs. San Francisco	)			ina					
	vs. St. Louis	2	1	1	1.0	0	0	1	1	0
12/12		2	2	0	0.0	0	1	0	1	0
12/19		11	9	2	1.0	0	0	0	4	0
	vs. Dallas	2	2	0	1.0	0	0	0	1	0
01/02	at San Francisco	4	3	11	0.0	0	0	0	0	0
2010 1	totals:	60	46	14	6.0	0	1	2	13	0

स्व	2009 GAME-BY-GAME STATISTICS											
DATE	OPP	TKL	SOLO	ASST	SACKS	FF	FR	PD	TFL	INT		
09/13	vs. San Francisco	5	5	0	0.0	0	0	1		1		
09/20	at Jacksonville	1	0	1	0.5	0	0	1	0	0		
09/27	vs. Indianapolis	4	3	1	0.0	0	0	0	0	0		
10/04	BYE WEEK											
10/11	vs. Houston	1	1	0	0.0	0	0	0	0	0		
10/18	at Seattle	3	2	1	1.5	0	0	0	2	0		
	at New York Giants	2	1	1	1.0	0	0	2	1	0		
	vs. Carolina	7	6	1	0.0	0	0	0	0	0		
	at Chicago	3	2	1	0.5	0	0	0	0	0		
	vs. Seattle	1	0	1	0.0	0	0	0	0	0		
11/22		2	2	0	0.0	1	0	0	0	0		
	at Tennessee	4	2 2 3	2	0.5	0	0	1	1	0		
	vs. Minnesota	4		1	1.0	0	0	0	1	0		
	at San Francisco	5	4	1	1.0	0	0	0	1	0		
	at Detroit	1	1	0	0.0	0	0	0	0	0		
	vs. St. Louis	1	1	0	1.0	0	0	0	1	0		
	vs. Green Bay	2	2	0	0.0	0	0	0	0	0_		
2009 1	totals:	48	37	11	7.0	1	0	5	8	0		
			_	_		_	_		_	_		
	vs. Green Bay	2	2	0	0.0	0	0	0	0	0		
	at New Orleans	3	3	0	0.0	0	0	0	0	0_		
Postse	ason totals:	5	5	0	0.0	0	0	0	0	0		

<b>G</b> = 1	20	108 (	BAME-B	Y-GAMI	E STATIS1					
DATE	OPP	TKL	SOLO	ASST	SACKS	FF	FR	PD	TFL	INT
09/07	at San Francisco	1	0	1	0.0	0	0	0	0	0
09/14	vs. Miami	3	3	0	0.0	0	0	0	0	0
09/21	at Washington	2	1	1	0.0	0	0	0	0	0
09/28	at New York Jets	0	0	0	0.0	0	0	0	0	0
10/05	vs. Buffalo	1	1	0	0.0	0	0	0	0	0
10/12	vs. Dallas	2	2	0	0.0	1	0	0	0	0
10/19	BYE WEEK									
10/26	at Carolina	2	1	1	0.0	0	0	0	0	0
11/02	at St. Louis	1	1	0	0.0	0	0	0	0	0
11/10	vs. San Francisco	0	0	0	0.0	0	0	0	0	0
11/16		0	0	0	0.0	0	0	0	0	0
11/23	vs. New York Giants	0	0	0	0.0	0	0	0	0	0
11/27		1	0	1	0.0	0	0	0	0	0
	vs. St. Louis	1	1	0	0.0	0	0	0	0	0
12/14	vs. Minnesota	3	3	0	0.0	0	0	0	0	0
	at New England	3	3	0	0.0	0	0	0	1	0
12/28	vs. Seattle	1	1	0	0.0	0	0	1	1	0
2008	totals:	28	23	5	0.0	1	0	1	2	0
			_			_	_		_	_
01/03	vs. Atlanta	1	0	1	0.0	0	0	0	0	0
01/10		1	1	0	0.0	0	0	1	0	0
	vs. Philadelphia	1	1	0	0.0	0	0	0	0	0
	vs. Pittsburgh	1	1	0	0.0	0	0	0	0	0_
Postse	ason totals:	4	3	1	0.0	0	0	1	0	0

### A.J. CANN





#### TRANSACTIONS

Originally drafted by Jacksonville in third round (67th overall) in 2015 draft

- PRO (Games played/started 46/44, 3/3)

  Third-year OL emerged as a starter in Week 4 of the 2015 season
- Highest drafted player by the Jaguars from the University of South Carolina

#### 2017 (w/ JAX - 15/15, 3/3)

Part of an offensive line that helped the team lead the league in rushing for the first time in franchise history and allow a franchise low 24 sacks

- 9/10 at HOU: Started at RG and helped pave the way for the team to rush for 155 yards ... Did not allow a sack
- 9/24 vs. BAL: Started at RG and helped the team rush for 166 yards and did not allow a sack
- 10/1 at NYJ: Started at RG ... Briefly left the game with a finger injury, but returned to help the team rush for 175 yards
- 10/8 at PIT: Started at RG and helped the team rush for 231 yards
- 10/15 vs LAR: Started at RG and helped the team rush for 169 yards
  10/22 at IND: Started at RG and helped the team rush for 188 yards
  11/12 vs. LAC: Started at RG and helped the team rush for 135 yards

- 11/19 at CLE: Started at RG and helped the team rush for 139 yards 12/10 vs. SEA: Started at RG and helped the team rush for 156 yards and did not allow a sack
  • 12/17 vs. HOU: Started at RG and helped the team rush for 138 yards
- 12/24 at S.F.: Started at RG
- 1/14 at PIT: Started at RG and helped the team rush for 164 yards and did not allow a sack

### 2016 (w/ JAX - 16/16)

Part of a unit that surrendered 34 sacks, its fewest amount since 2007

- 9/11 at G.B.: Started the team's season opener at RG
- 9/18 at S.D.: Started at RG
- 9/25 vs. BAL: Started at RG
- 10/2 vs. IND: Started at RG and helped the team rush for 136 yards
- 10/16 at CHI: Started at RG
- 10/23 vs. OAK: Started at RG
- 10/27 at TEN: Started at RG
- 11/6 at K.C.: Started at RG, helping the team rush for a season-high 205 yards
- 11/13 vs. HOU: Started at RG
- 11/20 at DET: Started at RG in his 25th career game
- 11/27 at BUF: Started at RG
- 12/4 vs. DEN: Started at RG and helped the team rush for 154 yards
- 12/11 vs. MIN: Started at RG
- 12/18 at HOU: Started at RG
- 12/24 vs. TEN: Started at RG
- 1/1 at IND: Started at RG, helping the team rush for 182 yards

### 2015 (w/ JAX - 15/13)

Rookie offensive lineman started 13 games at RG

- 10/4 at IND: Made his first career start at RG, helping fellow rookie RB T.J. Yeldon rush for 100+ yards
- 10/25 vs. BUF: Started at RG, helping RB T.J. Yeldon rush for a season-high vards
- 12/13 vs. IND: Started at RG, helping the Jaguars rush for a season-high 154

### COLLEGE (at South Carolina, 2010-15)

- Four-year starter, starting in 51 games, the second-most in school history (T.J. Johnson, 53)
- Three-time member of the SEC Fall Academic Honor Roll
- In 2014, named first-team All-America by Sporting News, ESPN.com and CBSSportsline.com, was a second-team All-American by Walter Camp, Associated Press and Sports Illustrated, and a third-team selection by College Sports Madness
  • Earned first team All-SEC honors by the coaches and ESPN.com and was a
- second-team pick by the AP
- In 2013, voted a permanent team captain as a junior
- Majored in African American studies


- Played on both sides of the ball for Head Coach Kevin Crosby at Bamberg-Ehrhardt (S.C.) High School
- Graded out at 96 percent with 60 knockdown blocks as an offensive tackle
- Did not give up a sack
- Given name is Aaron
- Twitter handle is @AJCann50

### DON CAREY

22

### DON CAREY

**SAFETY** 5-11 202 LBS NORFOLK STATE BORN FEBRUARY 14, 1987 GRAND RAPIDS, MICHIGAN ACQ: UFA (DETROIT) 2018 EXP: 10TH YEAR



TRANSACTIONS

Originally drafted by Cleveland in the sixth round (177th overall) of the 2009 NFL Draft Waived on 8/6/09 ... Signed by Jacksonville on 8/8/09 ... Waived on 9/3/11 ... Signed by Detroit on 10/25/11 ... Signed as an unrestricted free agent by Jacksonville on 3/15/18

PRO (Games played/started - 99/22)

Career totals include: 120 tackles (87 solo), three INTs, eight passes defensed, 11 tackles for a loss, three forced fumbles and two fumble recoveries

2017 (w/ DET - 13/0)

Appeared in 13 games and totaled nine special teams tackles and one forced fumble

2016 (w/ DET- 14/0, 1/0)

Saw action in 14 games, registering three tackles (two solo), 11 special teams tackles and one forced fumble

• 1/1 vs. G.B.: Recorded three tackles (two solo)

2015 (w/ DET - 16/0)

Played in all 16 games and recorded five tackles (three solo) and a career-high 16 special teams tackles

- 11/1 vs. K.C.: Recorded four special teams tackles
   12/3 vs. G.B.: Recorded three tackles (two solo)

2014 (w/ DET - 13/3, 1/0)
Appeared in 13 games with three starts and totaled seven tackles (six solo), one

- tackle for a loss, one fumble recovery and five special teams tackles
   11/16 at ARI: Recorded two special teams tackles
  - 12/28 at DEN: Registered three tackles (two solo)

2013 (w/ DET - 14/3)

Saw action in 14 games with three starts and recorded 19 tackles (16 solo), five tackles for a loss, one pass defensed and 11 special teams tackles

- 11/17 at PIT: Started at S and recorded nine tackles (seven solo) and two tackles for a loss
- 12/16 vs. BAL: Started at S and recorded four tackles (three solo) and two tackles for a loss

2012 (w/ DET - 9/6)

Played in nine game with six starts and totaled 27 tackles (19 solo), two tackles for a loss, two INTs, five passes defensed and 12 special teams tackles

- 12/2 vs. IND: Started at S and recorded seven tackles (three solo), two INTs and three passes defensed
- 12/16 at ARI: Started at S and recorded six tackles (five solo), two tackles for a loss and two special teams tackles

2011 (w/ DET - 5/0, 1/0)

Appeared in five games and totaled eight tackles (five solo) and three special teams tackles

- 12/11 vs. MIN: Recorded five tackles (two solo), one pass defensed and one special teams tackle
- 12/18 at OAK: Recorded three solo tackles and one special teams tackle

2010 (w/ JAX - 15/10)
In his first full season, he appeared in 15 games, starting 10 and registered a careerhigh 51 tackles (36 solo), three tackles for a loss, one INT, one pass defensed and four special teams tackles

- 12/12 vs. OAK: Recorded six solo tackles, one INT, one pass defensed and one tackle for a loss
- 12/19 at IND: Registered seven tackles (five solo)
- 1/2 at HOU: Recorded eight tackles (seven solo) and one tackle for a loss

2009 (w/ JAX - IR)

Spent the entire 2009 season on injured/reserve

#### COLLEGE (at Norfolk State, 2005-08)

- Appeared in 45 games, posting 179 tackles (113 solo), 10 INTs and 35 passes
- Two-time member of the All-MEAC Second Team in both 2007 and 2008.

#### **PERSONAL**

 Attended Booker T. Washington High School (Norfolk, Va.) and earned second-team All-Eastern District honors as a senior

Became a published author in 2017, penning, "It's Not Because I Am Better Than You," an inspirational tale of how talent alone does not always lead to success in life

œ.		REGUL	AR SEA	SON C	AREER	STATIST	CS				
<b>YEAR</b> 2009	TEAM JAX	GP/GS	TKL	SOL0	ASST IR	SACKS	ST	FF	FR	PD	INT
2010	JAX	15/10	51	36	15	0.0	4	0	0	1	1
2011	DET	5/0	8	5	3	0.0	3	0	0	1	0
2012	DET	9/6	27	19	8	0.0	12	0	0	5	2
2013	DET	14/3	19	16	3	0.0	11	0	0	1	0
2014	DET	13/3	7	6	1	0.0	5	0	1	0	0
2015	DET	16/0	5	3	2	0.0	16	0	0	0	0
2016	DET	14/0	3	2	1	0.0	11	0	0	0	0
2017	DET	13/0	0	0	0	0.0	9	1	0	0	0
NFL tot	als: 9 yrs.	99/22	120	87	33	0.0	71	1	1	8	3

POSTSEASON CAREER STATISTICS										
YEAR	TEAM	GP/GS	TKL	S0L0	ASST	SACKS	FF	FR	PD	INT
2011	DET	1/0	0	0	0	0.0	0	0	0	0
2014	DET	1/0	2	2	0	0.0	0	0	0	0
2016	DET	1/0	3	0	3	0.0	0	0	0	0
NFL tot	als: 9 vrs.	3/0	5	2	3	0.0	0	0	1	1

	CAREER HIGHS	
	GAME	SEASON
Tackles:	9 (11/17/15 at PIT)	51 (2010)
Interceptions:	2 (12/2/15 vs. IND)	2 (2012)
Passes defensed:	3 (12/2/12 vs. IND)	5 (2012)
Forced fumbles:	1 (12/3/17 at BAL)	1(2017)
Fumble recoveries:	1 (9/21/14 vs. G.B.)	1 (2014)

### THE DON CAREY REECH FOUNDATION

- The REECH Foundation was founded by Don & Lakeisha Carey to impact inner-city youth by expanding their horizons to new opportunities they may not have known existed.
- Carey, who earned a masters degree in building construction technology from Norfolk State University cites the STEAM sector (science, technology, engineering, art and math) as one of his main areas of focus in impacting children.
- The Reech foundation hosts a free "STEAM Day" youth football camp where campers aged 6-17 participate in football drills and learn about future job possibilities in the STEAM field.
- Carey, the Detroit Lions 2015 Walter Payton Man of the Year Award nominee, is also very passionate about child literacy and co-founded the STEAM Youth Literacy program in Detroit, which included monthly book distributions and visits from Carey and his teammates to four different schools each month.

# **DON CAREY**

		2017 G	AME-BY	-GAME	STAT	ISTICS				
DATE	OPP	TKL	SOLO	ASST	ST	SACKS	FF	FR	PD	INT
09/10	vs. Arizona	0	0	0	0	0.0	0	0	0	0
09/18	at N.Y. Giants	0	0	0	0	0.0	0	0	0	0
09/24	vs. Atlanta	0	0	0	0	0.0	0	0	0	0
10/01		0	0	0	0	0.0	0	0	0	0
10/08	vs. Carolina	0	0	0	3	0.0	0	0	0	0
10/15		0	0	0	1	0.0	0	0	0	0
	BYE WEEK									
	vs. Pittsburgh	0	0	0	0	0.0	0	0	0	0
	at Green Bay	0	0	0	0	0.0	0	0	0	0
	vs. Cleveland	0	0	0	0	0.0	0	0	0	0
	at Chicago	0	0	0	1	0.0	0	0	0	0
11/23	vs. Minnesota	0	0	0	0	0.0	0	0	0	0
12/03	at Baltimore	0	0	0	1	0.0	1	0	0	0
	at Tampa Bay	0	0	0	0	0.0	0	0	0	0
12/16	vs. Chicago	0	0	0	2	0.0	0	0	0	0
12/24	at Cincinnati	0	0	0	1	0.0	0	0	0	0
12/31	vs. Green Bay	0	0	0	0	0.0	0	0	0	0
2017	totals:	0	0	0	9	0.0	1	0	0	0

स		2016 G	AME-BY	-GAME	STATI	STICS				
DATE	OPP	TKL	SOLO	ASST	ST	SACKS	FF	FR	PD	INT
09/11		0	0	0	1	0.0	0	0	0	0
	vs. Tennessee	0	0	0	1	0.0	1	0	0	0
09/25		0	0	0	0	0.0	0	0	0	0
10/02		0	0	0	2	0.0	0	0	0	0
	vs. Philadelphia	0	0	0	1	0.0	0	0	0	0
	vs. L.A. Rams	0	0	0	0	0.0	0	0	0	0
	vs. Washington	0	0	0	0	0.0	0	0	0	0
	at Houston	0	0	0	1	0.0	0	0	0	0
11/06	at Minnesota BYE WEEK	0	0	0	1	0.0	0	0	0	0
11/20		0	0	0	1	0.0	0	0	0	0
12/04	vs. Minnesota at New Orleans				Inactive Inactive					
	vs. Chicago	0	0	0	1	0.0	0	0	0	0
	at N.Y. Giants	0	0	0	1	0.0	0	0	0	0
	at Dallas	0	0	0	1	0.0	0	0	0	0
	vs. Green Bay	3	2	1	1	0.0	0	0	0	<u>0</u>
2016	totals:	3	2	1	11	0.0	1	0	0	0
01/07	at Seattle	3	0	3	0	0.0	0	0	0	0
	ason totals:	3	0	3	0	0.0	0	0	0	0

E		2015 G	AME-BY	-GAME	STAT	STICS				
DATE	OPP	TKL	SOLO	ASST	ST	SACKS	FF	FR	PD	INT
09/13	at San Diego	0	0	0	1	0.0	0	0	0	0
09/20	at Minnesota	0	0	0	0	0.0	0	0	0	0
09/27	vs. Denver	0	0	0	0	0.0	0	0	0	0
10/05		0	0	0	2	0.0	0	1	0	0
10/11		1	0	1	1	0.0	0	0	0	0
10/18		0	0	0	1	0.0	0	0	0	0
	vs. Minnesota	0	0	0	1	0.0	0	0	0	0
11/01	at Kansas City BYE WEEK	0	0	0	4	0.0	0	0	0	0
11/15		0	0	0	0	0.0	0	0	0	0
11/22	vs. Oakland	0	0	0	1	0.0	0	0	0	0
	vs. Philadelphia	1	1	0	0	0.0	0	0	0	0
12/03		3	2	1	1	0.0	0	0	0	0
12/13		0	0	0	0	0.0	0	0	0	0
12/21	at New Orleans	0	0	0	1	0.0	0	0	0	0
12/27	vs. San Francisco	0	0	0	1	0.0	0	0	0	0
	at Chicago	0	0	0	2	0.0	0	0	0	0
2015 1	totals:	5	3	2	16	0.0	0	1	0	0

स		2014 G	AME-BY	-GAME	STAT	ISTICS				
DATE	OPP	TKL	SOLO	ASST	ST	SACKS	FF	FR	PD	INT
09/07	vs. N.Y. Giants				nactiv					
09/14					nactiv					
09/21		0	0	0 _	0	0.0	0	1	0	0
09/28				I	nactiv					
10/05		0	0	0	0	0.0	0	0	0	0
	at Minnesota	0	0	0	1	0.0	0	0	0	0
	vs. New Orleans	1	1	0	0	0.0	0	0	0	0
10/26	at Atlanta	0	0	0	1	0.0	0	0	0	0
	BYE WEEK									
11/09		1	1	0	0	0.0	0	0	0	0
11/16		0	0	0	2	0.0	0	0	0	0
	at New England	0	0	0	1	0.0	0	0	0	0
	vs. Chicago	0	0	0	0	0.0	0	0	0	0
12/07	vs. Tampa Bay	0	0	0	0	0.0	0	0	0	0
	vs. Minnesota	0	0	0	0	0.0	0	0	0	0
	at Chicago	3	2	1	0	0.0	0	0	0	0
	at Green Bay	2	2	0	0	0.0	0	0	0	<u>0</u>
2014 1	totals:	7	6	1	5	0.0	0	1	0	0
01/04	at Dallas	2	2	0	0	0.0	0	0	0	0
	ason totals:	2	2	0	0	0.0	0	0	0	0

		2013 G	AMF-RY	-GAME	STATS	STICS				
DATE								- FD	20	TAIT
DATE	OPP	TKL	SOL0	ASST	ST	SACKS	FF	FR	PD	INT
09/08	vs. Minnesota	0	0	0	1	0.0	0	0	0	0
09/15	at Arizona	0	0	0	0	0.0	0	0	0	0
09/22		0	0	0	0	0.0	0	0	0	0
09/29		0	0	0	1	0.0	0	0	0	0
10/06		0	0	0	2	0.0	0	0	0	0
10/13	at Clevelanď	0	0	0	2	0.0	0	0	0	0
10/20	vs. Cincinnati	0	0	0	0	0.0	0	0	0	0
10/27	vs. Dallas	0	0	0	1	0.0	0	0	0	0
	BYE WEEK									
11/10	at Chicago	2	2	0	0	0.0	0	0	0	0
11/17	at Pittsburgh	9	7	2	0	0.0	0	0	0	0
11/24	vs. Tampa Bay	1	1	0	2	0.0	1	0	1	0
11/28		0	0	0	0	0.0	0	0	0	0
12/08	at Philadelphia	0	0	0	0	0.0	0	0	0	0
12/16		4	3	1	0	0.0	0	0	0	0
12/22	vs. N.Y. Giants	3	3	0	1	0.0	0	0	0	0
12/29	at Minnesota	0	0	0	1	0.0	0	0	0	0
2013 1	totals:	19	16	3	11	0.0	1	0	1	<u>0</u>

द्व		2012 G	AME-BY	-GAME	SHAT	STICS				
DATE	OPP	TKL	SOLO	ASST	ST	SACKS	FF	FR	PD	INT
09/09	vs. St. Louis									
	at San Francisco									
	vs. Tennessee									
09/30										
	BYE WEEK									
10/14										
10/22										
	vs. Seattle									
	at Jacksonville	0	0	0	2	0.0	0	0	0	0
	at Minnesota	0	0	0	2	0.0	0	0	0	0
	vs. Green Bay	1	1	0	0	0.0	0	0	0	0
	vs. Houston	0	0	0	1	0.0	0	0	0	0
	vs. Indianapolis	7	3	4	0	0.0	0	0	3	2
	at Green Bay	5	4	1	1	0.0	0	0	0	0
	at Arizona	6	5	1	2	0.0	0	0	0	0
12/22		3	2	1	2	0.0	0	0	2	0
	vs. Chicago	5	4	1	2	0.0	0	0	0_	<u>0</u>
2012 1	totals:	27	19	8	12	0.0	0	0	5	2

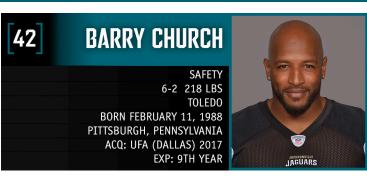
# **DON CAREY**

	2	011 G/	AME-BY	-GAME :	HATE	STICS				
DATE	OPP	TKL	SOLO	ASST	ST	SACKS	FF	FR	PD	INT
09/11	at Tampa Bay									
	vs. Kansas City									
09/25	at Minnesota									
10/02	at Dallas									
10/10	vs. Chicago									
	vs. San Francisco									
	vs. Atlanta									
10/30	at Denver			ΙI	nactiv	re				
	BYE WEEK									
	at Chicago			Ιı	าactiv	e				
	vs. Carolina	0	0	0	0	0.0	0	0	0	0
	vs. Green Bay	0	0	0	0	0.0	0	0	0	0
	at New Orleans	0	0	0	1	0.0	0	0	0	0
	vs. Minnesota	5 3	2	3	1	0.0	0	0	0	0
	at Oakland		3	0	1	0.0	0	0	0	0
	vs. San Diego	0	0	0	0	0.0	0	0	0	0
	at Green Bay	0	0	0	0	0.0	0	0	0	<u>0</u>
2011 1	totals:	8	5	3	3	0.0	0	0	0	0
01 /07	at Nam Orlanda	^	0	0	1	0.0	0	0	^	0
	at New Orleans	0	0	0	1	0.0	0	0	0	<u>0</u>
rostse	ason totals:	0	U	0	1	0.0	U	U	0	U

0.5		2010 G	AME-BY	-GAME	STATI	STICS				
DATE	OPP	TKL	SOLO	ASST	ST	SACKS	FF	FR	PD	INT
09/12	vs. Denver			I	nactiv	re				
09/19	at San Diego	0	0	0	0	0.0	0	0	0	0
	vs. Philadelphia	0	0	0	1	0.0	0	0	0	0
10/03	vs. Indianapolis	0	0	0	1	0.0	0	0	0	0
	at Buffalo	3	3	0	0	0.0	0	0	0	0
	vs. Tennessee	2	1	1	2	0.0	0	0	0	0
10/24	at Kansas City	4	1	3	0	0.0	0	0	0	0
	at Dallas	4	3	1	0	0.0	0	0	0	0
,	BYE WEEK									
11/14	vs. Houston1	1	0	0	0.0	0	0	0	0	
	vs. Cleveland	2	1	1	0	0.0	0	0	0	0
11/28	at N.Y. Giants	5	3	2	0	0.0	0	0	0	0
12/05	at Tennessee	3	1	2	0	0.0	0	0	0	0
12/12	vs. Oakland	6	6	0	0	0.0	0	0	1	1
12/19	at Indianapolis	7	5	2	0	0.0	0	0	0	0
	vs. Washington	6	4	2	0	0.0	0	0	0	0
01/02	at Houston	8	7	1	0	0.0	0	0	0	0
2010 1	totals:	51	36	15	4	0.0	0	0	1	0 1

E		2009 G	AME-BY	-GAME	STAT	ISTICS				
DATE		TKL	SOLO	ASST	ST	SACKS	FF	FR	PD	INT
	at Indianapolis				IR					
	vs. Arizona				IR					
	at Houston				IR					
	vs. Tennesseee				IR					
	at Seattle				IR					
10/18	vs. St. Louis				IR					
	BYE WEEK									
11/01	at Tennessee				IR					
	vs. Kansas City				IR					
	at N.Y. Jets				IR					
	vs. Buffalo				IR					
	at San Francisco				IR					
	vs. Houston				IR					
	vs. Miami				IR					
	vs. Indianapolis				IR					
	at New England				IR					
01/03	at Cleveland				IR					
2009 1	totals:									

# BARRY CHURCH



#### **TRANSACTIONS**

Originally signed with Dallas as an undrafted rookie on 4/30/10 ... Signed a four-year contract extension with the club on 10/26/12 ... Signed as an unrestricted free agent by Jacksonville on 3/10/17

### PRO (Games played/started - 106/79, 6/6)

- Elected as a team captain for the Cowboys in 2014 and 2016 Career totals include 534 tackles, 24 PDs, nine INTs and 1.5 sack in 106 career games (79 starts)

#### 2017 (w/ JAX - 16/16, 3/3)

- Part of a secondary that was ranked the number one passing defense in the NFL 9/10 at HOU: Started at SS and was tied for second on the team with six tackles (three solo) ... Registered his sixth consecutive game with at least five
  - 9/17 vs. TEN: Started at SS and was tied for second on the team with six solo tackles ... Registered his seventh consecutive game with at least five tackles
  - 10/1 at NYJ: Started at SS and recorded six tackles (five solo), one tackle for a loss and his first career sack
  - 10/8 at PIT: Started at SS and recorded four tackles (two solo), one pass defensed and one INT, which he returned 51 yards for a TD
  - 11/5 vs. CIN: Led the team with five tackles (three solo) and helped limit CIN QB **Andy Dalton** to a season-low 163 passing yards
  - 11/12 vs. LAC: Started at SS and recorded three solo tackles and one pass defensed
  - 11/26 at ARI: Started at SS and had a team-high nine tackles (eight solo), one pass defensed and one INT
  - 12/17 vs. HOU: Started at SS and recorded three tackles (two solo), one INT and one pass defensed
  - 12/24 at S.F.: Started at SS and recorded five tackles (four solo), one INT and two passes defensed ... Posted INTs in back-to-back games for the first time in his
  - 12/31 at TEN: Started at SS and recorded six tackles (five solo), 0.5 sack and one tackle for a loss
  - 1/7 vs. BUF: Started at SS and recorded five tackles (four solo) and one tackle for a loss
  - 1/14 at PIT: Started at SS and recorded seven tackles (five solo)
  - 1/21 at N.E.: Started at SS and recorded one solo tackle and one tackle for a loss

#### 2016 (w/ DAL, 12/12, 1/1)

Started 12 games, but missed four games due to a fractured forearm ... Led the team with two INTs

- 9/18 at WAS: Recorded five tackles, one pass defensed and his fourth career INT
- 12/26 vs. DET: Registered a season-high 12 tackles (seven solo)
- 1/15 vs. G.B.: Notched four tackles and 1.0 sack in third postseason appearance

#### 2015 (w/ DAL, 15/15)

Started 15 games, finishing the season on IR with a broken arm ... Finished second on the team with 113 tackles

- 11/15 at T.B.: Recorded a season-high 11 tackles (nine solo) to finish second on the team
- 12/19 vs. NYJ: Made his 50th career start and had seven tackles (four solo)

2014 (w/ DAL, 16/16, 2/2)
Elected by his teammates as one of the defensive captains for the season ... Started all 16 games for the second consecutive season ... Led the team in tackles (105) for the second straight year

- 9/14 at TEN: Registered his second career INT and had six tackles (five solo) and one pass defensed
- 11/23 at NYG: Recorded seven solo tackles, including one for a loss, one pass defensed, and returned an INT 45 yards
- 11/27 vs. PHI: Had a season-high 11 tackles (nine solo) and one pass defensed

#### 2013 (w/ DAL, 16/16)

Started all 16 games played for the first time in his career ... Finished with the team-best and career-high 133 tackles (105 solo)

9/8 vs. NYG: Recorded eight tackles (seven solo), his first NFL forced fumble and a fumble recovery, which he returned 27 yards for a TD

- 11/10 at N.O.: Posted a season-high and team best 14 tackles (nine solo)
- 11/27 vs. OAK: Registered eight tackles (six solo) to surpass the 100-tackle mark for the season, the first time in his career

2012 (w/ DAL, 3/3)
Earned the starting SS position in training camp, but was placed on IR after three games with an Achilles tendon injury

### 2011 (w/ DAL, 13/1)

Played in 13 games finishing the season on IR due to a shoulder injury

- 9/18 at WAS: Recorded four tackles (three solo), including two for a loss
- 12/11 vs. NYG: Earned his first NFL start and registered two tackles before leaving the game with a shoulder injury

### 2010 (w/ DAL, 15/0)

Was one of four rookie free agents to make the active roster and played in 15 games seeing time mainly on special teams
• 9/19 vs. CHI: Made his NFL debut on special teams
• 10/31 vs. JAX: Registered four tackles (three solo) as a reserve safety

### COLLEGE (at Toledo, 2006-09)

- Career totals include 354 tackles, 26 for a loss, nine INTs, 18 passes defensed, six forced fumbles and three blocked kicks
- As a senior, was named first-team All-MAC for the fourth time, becoming the first Rocket and the third MAC player to ever achieve that distinction
- Was one-of-12 semifinalists for the Jim Thorpe Award (top defensive back) and selected to play in the East-West Shrine Game

- Attended Penn Hills (Pittsburgh, Pa.) High School and named to the Pittsburgh Tribune-Review's "Terrific 25" team and second-team all-state Class AAAA at safety as a senior
- As a senior, had 80 tackles, 9.0 sacks and four INTs, as well as 30 catches for 670 yards and four offensive TDs
- He and his wife, Marcia, were married in June 2015
- Twitter handle is @BarryChurch42

Q.		REC	GULAR	SEASO	N CARI	ER STAT	ISTIC	S			
YEAR	TEAM	GP/GS	TKL	S0L0	ASST	SACKS	FF	FR	PD	INT	TD
2010	DAL	15/0	13	10	3	0.0	1	0	0	0	0
2011	DAL	13/1	20	16	4	0.0	0	0	0	0	0
2012	DAL	3/3	5	3	2	0.0	0	1	0	0	0
2013	DAL	16/16	133	105	28	0.0	3	1	6	1	1
2014	DAL	16/16	93	73	20	0.0	1	1	6	2	0
2015	DAL	15/15	113	75	38	0.0	1	0	0	0	0
2016	DAL	12/12	85	61	24	0.0	1	0	4	2	0
2017	JAX	16/16	72	56	16	1.5	0	0	8	4	<u>1</u>
NFL to	tals: 7 v	rs.106/79	534	399	135	1.5	7	3	24	9	2

		PO	STSE	SON C	AREER S	TATISTIC	S			
YEAR	TEAM	GP/GS	TKL	S0L0	ASST	SACKS	FF	FR	PD	INT
2014	DAL	2/2	12	10	2	0.0	1	0	0	0
2016	DAL	1/1	4	2	2	1.0	0	0	0	0
2017	JAX	3/3	13	10	3	0.0	0	0	0	0
Postse	Postseason totals: 6/6 29 22 7 1.0 1 0 0 0									

	CAREER HIGHS	
	<u>GAME</u>	SEASON
Tackles:	14 (11/10/13 at NO)	133 (2013)
Interceptions:	1 (nine times, last: 12/24/17 at S.F.)	4 (2017)
Forced fumbles:	1 (seven times, last: 10/16/16 at GB)	3 (2012)
Fumble recoveries:	1 (three times, last: 11/9/14 at JAX)	1 (2012-14)
Passes defensed:	3 (9/22/13 vs. STL)	8 (2017)

### BARRY CHURCH'S COMMUNITY IMPACT

- S Barry Church has partnered with Fuel Up to Play 60, a program founded by the National Dairy Council and the NFL.
- In 2017, Church visited Hyde Park Elementary to reveal his FUTP60 cleats and help present the school with their Hometown Grant which went towards new sneakers and cafeteria equipment.
- In June 2018, Church teamed with FUTP60 and visited a local dairy farm to learn more about the milking process.

# **BARRY CHURCH**

Z		2017 G	AME-BY	-GAME	STAT	ISTICS				
DATE	OPP	TKL	SOLO	ASST	ST	SACKS	FF	FR	PD	INT
09/10	at Houston	6	3	3	0	0.0	0	0	0	0
09/17		6	6	0	0	0.0	0	0	0	0
09/24		2	2 5	0	0	0.0	0	0	0	0
10/01	at New York Jets	6		1	0	1.0	0	0	0	0
10/08		4	2	2	0	0.0	0	0	1	1
10/15		3		1	0	0.0	0	0	1	0
10/22	at Indianapolis BYE WEEK	7	6	1	0	0.0	0	0	1	0
11/05	vs. Cincinnati	5	3	2	0	0.0	0	0	0	0
11/12	vs. LA Chargers	3	3	0	0	0.0	0	0	1	0
11/19	at Cleveland	3	2	1	0	0.0	0	0	0	0
11/26	at Arizona	9	8	1	0	0.0	0	0	1	1
12/03	vs. Indianapolis	2	1	1	0	0.0	0	0	0	0
12/10	vs. Seattle	2	2	0	1	0.0	0	0	0	0
12/17	vs. Houston	3	2	1	0	0.0	0	0	1	1
12/24	at San Francisco	5	4	1	0	0.0	0	0	2	1
	at Tennessee	6	5	1	0	0.5	0	0	0	0
2017	totals:	72	56	16	1	1.5	0	0	8	4
01/07		5	4	1	0	0.0	0	0	0	0
	at Pittsburgh	7	5	2	0	0.0	0	0	0	0
	at New England	1	1	0	0	0.0	0	0	0	<u>0</u>
Postse	ason totals:	13	10	3	0	0.0	0	0	0	0

स	2016 GAME-BY-GAME STATISTICS										
DATE	OPP	TKL	S0L0	ASST	ST	SACKS	FF	FR	PD	INT	
09/11	vs. New York Giants	7	4	3	0	0.0	0	0	0	0	
09/18	at Washington	5	3	2	0	0.0	0	0	1	1	
09/25		9	6	3	0	0.0	0	0	1	0	
10/02		8	8	0	0	0.0	0	0	0	0	
10/09		8	7	1	0	0.0	0	0	0	0	
10/16		5	4	1	0	0.0	1	0	1	1	
10/23											
10/30		3	2	1	0	0.0	0	0	0	0	
11/06					ina						
11/13					ina						
11/20					ina						
	vs. Washington				ina						
12/01		9	7	2	0	0.0	0	0	0	0	
12/11		8	4	4	0	0.0	0	0	1	0	
	vs. Tampa Bay	6	5	1	0	0.0	0	0	0	0	
	vs. Detroit	12	7	5	0	0.0	0	0	0	0	
	at Philadelphia	5	4	11	0	0.0	0	0	0	<u>0</u>	
2016 t	totals:	85	61	24	0	0.0	1	0	4	2	
1/15 v	s. Green Bay	4	2	2	0	1.0	0	0	0	0	
	ason totals:	4	2	2	0	1.0	0	0	0	0	

स	20	)15 G	AME-BY	-GAME	STAT	STICS				
DATE	OPP	TKL	SOLO	ASST	ST	SACKS	FF	FR	PD	INT
09/13	vs. New York Giants	8	4	4	0	0.0	0	0	0	0
09/20	at Philadelphia	6	4	2	0	0.0	0	0	0	0
09/27		6	4	2	0	0.0	0	0	0	0
10/04		8	6	2	1	0.0	0	0	0	0
10/11		8	5	3	0	0.0	0	0	0	0
10/18										
	at New York Giants	6	4	2	1	0.0	0	0	0	0
11/01		9	5	4	1	0.0	0	0	0	0
11/08		8	4	4	0	0.0	0	0	0	0
11/15		11	9	2	0	0.0	0	0	0	0
11/22		4	3	1	0	0.0	0	0	0	0
11/26		4	2	2	0	0.0	0	0	0	0
12/07		10	7	3	0	0.0	0	0	0	0
12/13		11	9	2	0	0.0	0	0	0	0
12/19		7	4	3	0	0.0	0	0	0	0
12/27		7	5	2	0	0.0	1	0	0	0
01/03	vs. Washington				IR					
2015 1	totals:	113	75	38	3	0.0	1	0	0	0

स	20	114 G	AME-BY	-GAME	STATI	STICS				
DATE	OPP	TKL	SOLO	ASST	ST	SACKS	FF	FR	PD	INT
09/07	vs. San Francisco	5	2	3	0	0.0	0	0	1	0
09/14		6	5	1	0	0.0	0	0	1	1
09/21		5	4	1	0	0.0	0	0	0	0
09/28	vs. New Orleans	6	5	1	0	0.0	0	0	0	0
10/05	vs. Houston	6	6	0	0	0.0	0	0	0	0
10/12	at Seattle	5	2	3	0	0.0	0	0	1	0
10/19	vs. New York Giants	8	6	2	0	0.0	1	0	0	0
10/27	vs. Washington	6	5	1	0	0.0	0	0	0	0
11/02	vs. Arizona	5	4	1	0	0.0	0	0	0	0
11/09	at Jacksonville	2	2	0	0	0.0	0	1	0	0
11/16	BYE WEEK									
11/23	at New York Giants	7	7	0	1	0.0	0	0	1	1
11/27	vs. Philadelphia	11	9	2	0	0.0	0	0	1	0
	at Chicago .	4	4	0	1	0.0	0	0	1	0
12/14	at Philaďelphia	6	6	0	2	0.0	0	0	0	0
12/21	vs. Indianapolis	3	1	2	0	0.0	0	0	0	0
12/28	vs. Washington	8	5	3	0	0.0	0	0	0	<u>0</u>
2014 1		93	73	20	4	0.0	1	1	6	2
04 /0 /	D	,			•	0.0			•	•
	vs. Detroit	4	3	1	0	0.0	1	0	0	0
	at Green Bay	8	/	1	0	0.0	0	0	0	<u>0</u>
Postse	ason totals:	12	10	2	0	0.0	1	0	0	U

Æ	21	)13 G	AME-BY	-GAME	STAT	ISTICS				
DATE	OPP	TKL	S0L0	ASST	ST	SACKS	FF	FR	PD	INT
09/08		8	7	1	0	0.0	1	1	0	0
09/15		7	7	0	0	0.0	0	0	0	0
09/22		3	3	0	0	0.0	0	0	3	0
09/29		9	8	1	0	0.0	0	0	0	0
10/06		11	10	1	0	0.0	1	0	1	0
10/13		9	8	1	0	0.0	0	0	1	0
10/20		5	4	1	0	0.0	0	0	1	1
10/27		9	7	2	0	0.0	1	0	0	0
11/03		5	4	1	0	0.0	0	0	0	0
11/10		14	9	5	0	0.0	0	0	0	0
11/17										
11/24		13	8	5	0	0.0	0	0	0	0
11/28		8	6	2	0	0.0	0	0	0	0
12/09		7	6	1	1	0.0	0	0	0	0
12/15		11	8	3	0	0.0	0	0	0	0
12/22		7	4	3	0	0.0	0	0	0	0
	vs. Philadelphia	7	6	1	1	0.0	0	0	0	0 <b>1</b>
	totals:	133	105	28	2	0.0	3	1	6	1

2012 GAME-BY-GAME STATISTICS											
DATE	OPP	TKL	S0L0	ASST	ST	SACKS	FF	FR	PD	INT	
09/05	at New York Giants	1	0	1	1	0.0	0	1	0	0	
09/16	at Seattle	1	0	1	0	0.0	0	0	0	0	
09/23	vs. Tampa Bay	3	3	0	0	0.0	0	0	0	0	
10/01	vs. Chicago				IR						
10/08	BYE WEEK										
10/14	at Baltimore				IR						
10/21	at Carolina				IR						
10/28	vs. New York Giants				IR						
11/04	at Atlanta				IR						
11/11	at Philadelphia				IR						
11/18	vs. Cleveland				IR						
11/22	vs. Washington				IR						
12/02	vs. Philadelphia				IR						
12/09	at Cincinnati				IR						
12/16	vs. Pittsburgh				IR						
	vs. New Orleans				IR						
12/30	at Washington				IR						
2012 t		5	3	2	1	0.0	0	1	0	0	

# **BARRY CHURCH**

स	2011 GAME-BY-GAME STATISTICS											
DATE	OPP	TKL	SOLO	ASST	ST	SACKS	FF	FR	PD	INT		
09/11	at New York Jets	2	2	0	1	0.0	0	0	0	0		
09/18	at San Francisco	0	0	0	0	0.0	0	0	0	0		
09/26	vs. Washington	0	0	0	1	0.0	0	0	0	0		
10/02	vs. Detroit	5	4	1	1	0.0	0	0	0	0		
10/09	BYE WEEK											
	at New England	1	0	1	1	0.0	0	0	0	0		
10/23	vs. St. Louis	0	0	0	0	0.0	0	0	0	0		
10/30	at Philadelphia	0	0	0	0	0.0	0	0	0	0		
11/06	vs. Seattle	2	2	0	0	0.0	0	0	0	0		
11/13	vs. Buffalo	4	3	1	0	0.0	0	0	0	0		
11/20	at Washington	4	3	1	0	0.0	0	0	0	0		
11/24	vs. Miami	0	0	0	0	0.0	0	0	0	0		
12/04	at Arizona	0	0	0	1	0.0	0	0	0	0		
12/11	vs. New York Giants	2	2	0	0	0.0	0	0	0	0		
12/17	at Tampa Bay				IR							
12/24	vs. Philadelphia				IR							
01/01					IR							
2011 1	2011 totals: 20 16 4 5 0.0 0 0 0											

	20	110 G	AME-BY	-GAME	STAT	stics				
DATE	OPP	TKL	SOLO	ASST	ST	SACKS	FF	FR	PD	INT
09/12	at Washington				ina					
09/19	vs. Chicago	0	0	0	0	0.0	0	0	0	0
09/26	at Houston	1	1	0	0	0.0	0	0	0	0
10/03	BYE WEEK									
	vs. Tennessee	0	0	0	0	0.0	0	0	0	0
	at Minnesota	0	0	0	1	0.0	0	0	0	0
	vs. New York Giants	0	0	0	0	0.0	0	0	0	0
	vs. Jacksonville	4	3	1	0	0.0	0	0	0	0
	at Green Bay	3	2	1	1	0.0	1	0	0	0
11/14	at New York Giants	2	1	1	1	0.0	0	0	0	0
	vs. Detroit	1	1	0	0	0.0	0	0	0	0
	vs. New Orleans	0	0	0	0	0.0	0	0	0	0
12/05	at Indianapolis	0	0	0	0	0.0	0	0	0	0
	vs. Philadelphia	0	0	0	0	0.0	0	0	0	0
12/19	vs. Washington	2	2	0	1	0.0	0	0	0	0
12/25	at Arizona	0	0	0	1	0.0	0	0	0	0
01/02	at Philadelphia	0	0	0	0	0.0	0	0	0	0
2010 1		13	10	3	5	0.0	1	0	0	0

### KEELAN COLE

84

### **KEELAN COLE**

WIDE RECEIVER 6-1 194 LBS KENTUCKY WESLEYAN BORN APRIL 20, 1993 LOUISVILLE, KENTUCKY ACQ: ROOKIE FREE AGENT 2017 **EXP: 2ND YEAR** 



TRANSACTIONS

Originally signed by Jacksonville as an undrafted rookie on 5/10/17

PRO (Games played/started - 16/6, 3/0)

Second-year WR emerged during 2017 training camp and impressed during his rookie season

2017 (w/ JAX - 16/6, 3/0)

Cole's 748 receiving yards were the most by an undrafted rookie in franchise history, surpassing WR Allen Hurns' 677 receiving yards in 2014 and second most by a rookie in team history (trailing **Justin Blackmon's** 865 yards in 2012) ... His 748 receiving yards were eighth-most by an undrafted rookie WR in NFL history ... Registered 186 receiving yards in Week 15 vs. Houston and 108 receiving yards in Week 16 at San Francisco, becoming the first rookie to post 100-plus receiving yards in consecutive games in franchise history ... His 748 receiving yards were the third most among rookie wide receivers (trailing PIT **JuJu Smith-Schuster** & LAR **Cooper Kupp**) ... His 17.8 yards per reception tied Cecil Shorts III (2012) for highest rate in a single season in franchise history

- 9/10 at HOU: Saw action at WR and on special teams in NFL debut
- 9/17 vs. TEN: Recorded his first career reception and finished the game with two receptions for 13 yards
- 9/24 vs. BAL: Made his first career NFL start at WR and recorded one reception for 13 yards
- 10/22 at IND: Started at WR and recorded two receptions for 64 yards, including a long reception of 52
- 11/5 vs. CIN: Recorded three receptions for 47 yards, including a long reception
- of 37 yards
   11/12 vs. LAC: Recorded three receptions for 61 yards, including a long reception of 36 yards
  • 11/26 at ARI: Started at WR and recorded two receptions for 30 yards
- 12/3 vs. IND: Started at WR and recorded three receptions for 49 yards (16.3 avg.) and his first career TD
- 12/10 vs. SEA: Recorded three receptions and a season and team-high 99 yards receiving, including a 75-yard TD reception
  • 12/17 vs. HOU: Led the team and recorded career-highs with seven receptions
- for 186 yards and one TD, including a game-long 73-yard reception, which set up Tommy Bohanon's TD in the third quarter ... First 100-yard receiving game of his career
- 12/24 at S.F.: Started at WR and recorded six receptions for a game-high 108 yards
- 12/31 at TEN: Started at WR and recorded four receptions for 33 yards
- 1/14 at PIT: Recorded one reception for 45 yards to the PIT 3-yard line, setting up RB Leonard Fournette 3-yard TD run on the ensuing play
- 1/21 at N.E.: Recorded two receptions for 37 yards, including a long reception

COLLEGE (at Kentucky Weskeyan, 2013-16)

- Named to the D2football.com All-American First Team, Associated Press Little All-American First Team and the Don Hansen All-American First Team
- Led the nation in kickoffs returned for a TD (two) and ranked second in all-purpose yards (198.1 yards per game) as a senior
- Named Great Midwest Athletic Conference Offensive and Special Teams Player of the Year in 2016
- Led the NCAA in receiving yards (1,577), receiving yards per game (141.5) and receiving TDs (21) as a sophomore in 2014

**PERSONAL** 

• Coached by Tyrann Scroggins at Central (Ky.) High School, where he was a four-year letterwinner and two-year starter at DB, WR and QB

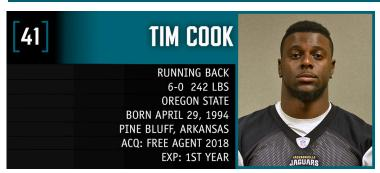
REGULAR SEASON CAREER STATISTICS								
YEAR	TEAM	GP/GS	RECs	YDS	AVG.	LG	TD	
2017	JAX	16/6	42	748	17.8	75t	3	
NFL tot	tals: 1 yr.	16/6	42	748	17.8	75t	3	

POSTSEASON CAREER STATISTICS								
YEAR	TEAM	GP/GS	RECs	YDS	AVG.	LG	TD	
2017	JAX	3/0	3	82	27.3	45	0	
NFL tot	als: 1 yr.	3/0	3	82	27.3	45	0	

	<u> </u>				_	
	201′	7 GAME-	BY-GAMI	<b>STATISTIC</b>	S	
DATE	OPP	RECs	YDS	AVG.	LG	TD
09/10	at Houston	0	0	0.0	-	0
09/17	vs. Tennessee	2	13	6.5	11	0
09/24	vs. Baltimore	1	13	13.0	13	0
10/01	at New York Jets	1	10	10.0	10	0
10/08	at Pittsburgh	1	4	4.0	4	0
10/15	vs. LA Rams	1	7	7.0	7	0
10/22	at Indianapolis	2	64	32.0	52	0
	BYE WEEK					
11/05	vs. Cincinnati	3	47	15.7	37	0
11/12	vs. LA Chargers	3 3 2 3 3	61	20.6	36	0
11/19	at Cleveland	3	24	8.0	11	0
11/26	at Arizona	2	30	15.0	24	0
12/03	vs. Indianapolis	3	49	16.3	32	1
12/10	vs. Seattle	3	99	33.0	75t	1
12/17	vs. Houston	-	186	26.6	73	1
12/24	at San Francisco	6	108	18.8	32	0
<u>12/31</u>	at Tennessee	4	33	8.3	15	0
2017 to	tals:	42	748	17.8	75t	3
01/07	vs. Buffalo	0	0	0.0	-	0
01/14	at Pittsburgh	1	45	45.0	45	0
01/21	at New England	2	37	18.5	26	0
Postseas	son totals:	3	82	27.3	45	0

Additional Statistics: one special teams tackle

# TIM COOK



Originally signed with Jacksonville as an undrafted rookie on 5/12/17 ... Waived on 9/2/17 ... Signed to the practice squad by Jacksonville on 9/3/17

#### PRO (Games played/started - 0/0)

Spent the 2017 season on the practice squad injured/reserve list

2017 (w/ JAX - ps IR)
Spent training camp with the team and signed to the practice squad but was placed on the practice squad injured/reserve list on 9/26/17

- COLLEGE (at Oregon State, 2016)
   Rushed 30 times for 137 yards and one TD in 10 games during his senior season in
- Started his career at Butler County Community College in 2012 and joined Eastern Arizona Community College in 2014, when he rushed for 639 yards and seven TDs

- Attended White Hall High School (White Hall, Ark.) and set records for tackles in
- Named the Southeast Arkansas Defensive Player of the Year

# **MONTAY CROCKETT**

### 16 MONTAY CROCKETT WIDE RECEIVER 6-0 184 LBS **GEORGIA SOUTHERN** BORN DECEMBER 11, 1993

ROCK HILL, SOUTH CAROLINA ACQ: FREE AGENT 2018 **EXP: 1ST YEAR** 



#### TRANSACTIONS

Originally signed with Green Bay as an undrafted rookie on 5/5/17 ... Waived on 9/2/17 ... Signed to the practice squad by Jacksonville on 10/30/17 ... Promoted to the active roster on 12/26/17 ... Waived on 1/31/18 ... Aquired via waivers by Houston on 2/5/18 ... Waived on 5/14/18 ... Signed by Jacksonville on 6/6/18

PRO (Games played/started - 0/0)

Spent the 2017 offseason with Green Bay and spent Weeks 8-16 on Jacksonville's practice squad before being activated to the 53-man roster prior to Week 17

2017 (w/ JAX - 0/0)
Spent Weeks 8-16 on Jacksonville's practice squad before being activated to the 53-man roster prior to Week 17

- 12/31 at TEN: Inactive
- 1/7 vs. BUF: Inactive

COLLEGE (at Georgia Southern, 2013-16)

- Appeared in 47 career games (18 starts) and totaled 32 receptions for 535 yards and three TDs and rushed 15 times for 144 yards and two TDs
- Returned 30 kickoffs for 638 yards (21.3 avg.) and returned 12 punts for 125 yards in his career

#### **PERSONAL**

- Attended South Point (Rock Hill, S.C) High School and led the Stallions to a 3A state championship in 2008 and 2011
- All-State selection by the Charlotte Observer in 2011 after serving as a team captain during his senior season
- Selected All-Area three times and All-Region twice

# MARCELL DAREUS





#### TRANSACTIONS

Originally drafted by Buffalo in the first round (third overall) in the 2011 draft ... Traded to Jacksonville for a 2018 sixth-round draft pick on 10/28/17

### PRO (Games played/started - 100/86, 3/1)

- Earned All-Pro honors in 2014
- Selected to the Pro Bowl in 2014 and 2015

2017 (w/ JAX - 9/0)

Appeared in nine games and totaled 21 tackles (19 solo), one sack and one tackle for a loss ... Recorded 10 tackles (eight solo), two sacks and four tackles for a loss in the postseason

- 11/5 vs. CIN: Made his Jaguars debut and recorded three solo tackles
- 11/12 vs. LAC: Recorded four tackles (three solo)
- 12/31 at TEN: Started at NT and recorded four solo tackles, one sack and one tackle for a loss
- 1/7 vs. BUF: Started at NT and recorded four tackles (three solo) and one tackle for a loss
- 1/14 at PIT: Recorded one solo tackle, his first career postseason sack and one tackle for a loss
- 1/21 at N.E.: Recorded five tackles (four solo), two tackles for a loss and one sack

2017 (w/ BUF - 5/3)

Appeared in five games with Buffalo prior to his trade to Jacksonville and totaled eight tackles (four solo), one sack and two tackles for a loss

2016 (w/ BUF - 8/7)

Appeared in eight games with seven starts and recorded 39 tackles (24 solo), five tackles for a loss, 3.5 sacks and one pass defensed

<u> 2015 (w/ BUF - 15/15)</u>

Started all 15 games he appeared in and totaled 51 tackles (38 solo), nine tackles for a loss and two sacks

2014 (w/ BUF - 15/15)

Started all 15 games he appeared in under current Jaguars Head Coach Doug Marrone and totaled 49 tackles (36 solo), 12 tackles for a loss, a career high 10 sacks, one pass defensed and one forced fumble

Appeared in all 16 games under current Jaguars Head Coach Doug Marrone, starting 14 and recorded a career high 71 tackles (46 solo), eight tackles for a loss, 7.5 sacks, three passes defensed and one forced fumble

2012 (w/ BUF - 16/16)

Started in all 16 games and recorded 39 tackles (26 solo), five tackles for a loss, 5.5 sacks, six passes defensed and one fumble recovery

2011 (w/ BUF - 16/15)
Appeared in all 16 games, starting 15 and totaled 43 tackles (32 solo), nine tackles for a loss, 5.5 sacks, two passes defensed and one fumble recovery

COLLEGE (at Alabama, 2008-10)

- Appeared in 33 career games, totaling 39 tackles (27 solo), 20 tackles for loss and 11 sacks
- Won the BCS National Championship in 2010 and was named the game's defensive

### **PERSONAL**

- Totaled 117 tackles and 20 sacks as a senior, and also returned a fumble for a
- Attended Huffman (Ala.) High School
- ASWA All-State honorable mention, listed on the Atlanta Journal-Constitution's Super Southern 100 and the Mobile Press-Register Elite 18.

15.4.		REGI	IAR S	FASON	CARE	ER STATI	STIC	2			
<b>V</b> E	127	IN-CO.	HAIN	144(-1-11	G/AIII	-IX O IAII	0110				
YEAR	TEAM	GP/GS	TKL	SOL0	ASST	SACKS	FF	FR	PD	TFL	INT
2011	BUF	16/15	43	32	11	5.5	0	1	2	9	0
2012	BUF	16/16	39	26	13	5.5	0	1	6	5	0
2013	BUF	16/14	71	46	25	7.5	1	0	3	8	0
2014	BUF	15/15	49	36	13	10.0	1	0	1	12	0
2015	BUF	15/15	51	38	13	2.0	0	0	0	5	0
2016	BUF	8/7	39	24	15	3.5	0	0	1	5	0
2017	BUF	5/3	8	4	4	1.0	0	0	0	2	0
2017	JAX	9/0	21	19	2	1.0	0	0	0	1	0
NFL to	tals: 7 yrs.	100/86	321	224	96	36.0	2	2	13	47	0

Q.	POSTSEASON CAREER STATISTICS										
YEAR	TEAM	GP/GS	TKL	S0L0	ASST	SACKS	FF	FR	PD	TFL	INT
2017	JAX	3/1	10	8	2	2.0	0	0	0	4	0
NFL to	tals: 7 yrs.	3/1	10	8	2	2.0	0	0	0	4	0

E S	CAREER HIGHS	
	<u>GAME</u>	<u>SEASON</u>
Tackles:	8 (two times; last: 11/12/16 vs. JAX)	71 (2013)
Sacks:	3.0 (two times; last: 11/9/14 vs. KC)	10.0 (2014)
Forced fumbles:	1 (two times; last: 10/5/14 at DET)	1 (2013 & 2014)
Fumble recoveries:	1 (two times; last: 10/7/14 at S.F.)	1 (2011 & 2012)

2017 GAME-BY-GAME STATISTICS										
DATE	OPP	TKL	SOLO	ASST	SACKS	FF	FR	PD	TFL	INT
W/BUI	•									
09/10	vs. New York Jets	0	0	0	0.0	0	0	0	0	0
09/17	at Carolina	1	0	1	0.0	0	0	0	0	0
09/24	vs. Denver	0	0	0	0.0	0	0	0	0	0
10/01	at Atlanta	0	0	0	0.0	0	0	0	0	0
10/08	at Cincinnati BYE WEEK	2	1	1	1.0	0	0	0	1	0
10/22	vs. Tampa Bay	5	3	2	0.0	0	0	0	1	0
W/JAX										
	BYE WEEK									
11/05	vs. Cincinnati	3	3 3	0	0.0	0	0	0	0	0
11/12		4		1	0.0	0	0	0	0	0
11/19		1	1	0	0.0	0	0	0	0	0
11/26		0	0	0	0.0	0	0	0	0	0
12/03		3	3	0	0.0	0	0	0	0	0
	vs. Seattle	3	2	1	0.0	0	0	0	0	0
12/17		2	2	0	0.0	0	0	0	0	0
12/24		1	1	0	0.0	0	0	0	0	0
	at Tennessee	3	3	0	1.0	0	0	0	1	0
2017 1	totals:	28	22	6	2.0	0	0	0	3	0
01/07	vs. Buffalo	4	3	1	0.0	0	0	0	1	0
01/14		1	1	0	1.0	0	0	0	1	0
01/21	at New England	5	4	1	1.0	0	0	0	2	0
Postse	ason totals:	10	8	2	2.0	0	0	0	4	0

### MARCELL DAREUS AND HOPE FOR HAITI

- Marcell Dareus has partnered with Hope for Haiti and visited his late father's homeland of Haiti the past two offseasons.
- Dareus made a sizable monetary contribution to the organization and when he returned in June 2018, witnessed the unveiling of the Marcell Dareus School Wing at the Christ-Roi Primary School of Cammy.

# MARCELL DAREUS

4	2	016 E	AME-B	Y-GAMI	STATIST	ICS				
DATE	OPP	TKL	S0L0	ASST	SACKS	FF	FR	PD	TFL	INT
09/11	at Baltimore									
09/15	vs. N.Y. Jets									
09/25	vs. Arizona									
	at New England									
	at L.A. Rams				Inactive					
	vs. San Francisco				Inactive					
					Inactive					
	at New England	4	4	0	1.0	0	0	0	2	0
11/07	at Seattle				Inactive					
	BYE WEEK									
11/20	at Cincinnati	4	2	2	0.5	0	0	1	0	0
11/27	vs. Jacksonville	8	5	3	2.0	0	0	0	3	0
	at Oakland	4	2	2	0.0	0	0	0	0	0
	vs. Pittsburgh	7	5	2	0.0	0	0	0	0	0
12/18	vs. Cleveland	1	0	1	0.0	0	0	0	0	0
12/24	vs. Miami	7	4	3	0.0	0	0	0	0	0
	at N.Y. Jets	4	2	2	0.0	0	0	0	0	<u>0</u>
2016	totals:	39	25	14	3.5	0	0	1	5	0

<b>E</b>		2013 E	AME-B	Y-GAM	E STATIST	ICS				
DATE	OPP	TKL	SOLO	ASST	SACKS	FF	FR	PD	TFL	INT
09/08	vs. New England	5	4	1	0.5	0	0	1	0	0
	vs. Carolina	4	0	4	0.5	0	0	0	0	0
09/22		2	2	0	0.0	0	0	0	0	0
09/29		7	5	2	2.0	0	0	0	2	0
	at Cleveland	5	1	4	0.0	0	0	0	0	0
	vs. Cincinnati	4	4	0	1.0	0	0	0	1	0
10/20		6	4	2	0.0	0	0	0	0	0
10/27		4	4	0	0.0	0	0	0	0	0
	vs. Kansas City	5	4	1	0.0	0	0	0	0	0
	at Pittsburgh	4	3	1	1.0	1	0	0	1	0
11/17	vs. N.Y. Jets BYE WEEK	3	2	1	0.0	0	0	1	0	0
12/01	vs. Atlanta	8	4	4	1.0	0	0	1	2	0
12/08	at Tampa Bay	4	3	1	1.0	0	0	0	2	0
12/15	at Jacksonville	3	2	1	0.5	0	0	0	0	0
12/22		3	3	0	0.0	0	0	0	0	0
	at New England4		11	3	0.0	0	0	0	0	0
2013 1	totals:	71	46	25	7.5	1	0	3	8	0

स्व		2015 E	GAME-B	Y-GAMI	E STATIST	ics				
DATE	OPP	TKL	S0L0	ASST	SACKS	FF	FR	PD	TFL	INT
09/13	vs. Indianapolis									
09/20	vs. New England	1	1	0	0.0	0	0	0	0	0
09/27	at Miami	4	4	0	1.0	0	0	0	1	0
10/04		4	4	0	0.0	0	0	0	0	0
10/11	at Tennessee	5	2	3	0.0	0	0	0	0	0
	vs. Cincinnati	4	3	1	0.0	0	0	0	1	0
10/25		4	3	1	0.0	0	0	0	0	0
	BYE WEEK									
11/08	vs. Miami	1	0	1	0.0	0	0	0	0	0
11/12		3	2	1	1.0	0	0	0	1	0
11/23		2	1	1	0.0	0	0	0	1	0
11/29		6	6	0	0.0	0	0	0	1	0
12/06		4	3	1	0.0	0	0	0	0	0
12/13		5	3	2	0.0	0	0	0	0	0
12/20		3	1	2	0.0	0	0	0	0	0
12/27	vs. Dallas	2	2	0	0.0	0	0	0	0	0
01/03	vs. N.Y. Jets	3	3	0	0.0	0	0	0	0	0
2015	totals:	51	38	13	2.0	0	0	0	5	0

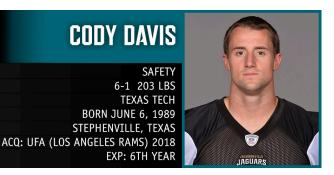
द्व	<b>S</b>	2012 E	AME-B	Y-GAMI	E STATIST	ICS				
DATE	OPP	TKL	S0L0	ASST	SACKS	FF	FR	PD	TFL	INT
09/09	at N.Y. Jets	1	1	0	0.0	0	0	0	0	0
09/16	vs. Kansas City	2	2	0	1.0	0	0	0	2	0
09/23	at Cleveland	1	0	1	0.5	0	0	0	0	0
09/30		3	0	3	0.5	0	0	1	0	0
10/07	at San Francisco	2	2	0	0.0	0	1	0	0	0
10/14		3	1	2	0.0	0	0	0	0	0
10/21		1	1	0	0.0	0	0	0	0	0
	BYE WEEK									
11/04		3	1	2	0.0	0	0	0	0	0
11/11		5	4	1	0.5	0	0	2	0	0
11/15		4	2	2	0.0	0	0	1	0	0
11/25		5	5	0	1.0	0	0	0	1	0
	vs. Jacksonville				Inactive	,				
12/09		2	1	1	0.0	0	0	0	0	0
12/16		2	2	0	0.0	0	0	0	0	0
12.23		4	4	0	2.0	0	0	0	2	0
	vs. N.Y. Jets	1	0	1	0.0	0	0	1	0	0
2012 1	totals:	39	26	13	5.5	0	1	6	5	0

स		2014 B	AME-B	Y-GAMI	STATIST	ics				
DATE	OPP	TKL	S0L0	ASST	SACKS	FF	FR	PD	TFL	INT
09/07	at Chicago	3	2	1	0.0	0	0	0	0	0
09/14		2	2	0	0.0	0	0	1	1	0
09/21	vs. San Diego	5	3	2	1.0	0	0	0	1	0
9/28	at Houston	4	4	0	1.0	0	0	0	3	0
10/05		5	5	0	3.0	1	0	0	2	0
10/12		3	2	1	0.0	0	0	0	0	0
10/19		4	3	1	2.0	0	0	0	2	0
10/26		1	1	0	0.0	0	0	0	0	0
	BYE WEEK									
11/09		4	3	1	3.0	0	0	0	3	0
	vs. Miami	2	1	1	0.0	0	0	0	0	0
	vs. N.Y. Jets	1	0	1	0.0	0	0	0	0	0
11/30		4	2	2	0.0	0	0	0	0	0
12/07		3	3	0	0.0	0	0	0	0	0
	vs. Green Bay	4	3	1	0.0	0	0	0	0	0
12/21		1	1	0	0.0	0	0	0	0	0
	at New England				Inactive					
2014	totals:	49	36	13	10.0	1	0	1	12	0

2		2011 G	AME-BY	Y-GAME	STATIST	ICS				
DATE (	OPP	TKL	S0L0	ASST	SACKS	FF	FR	PD	TFL	INT
	at Kansas City	2	2	0	0.0	0	0	0	0	0
09/18 \	vs. Oakland	4	4	0	0.0	0	0	0	0	0
	vs. New England	1	0	1	0.0	0	0	1	0	0
	at Cincinnati	4	2	2	1.0	0	0	0	1	0
	vs. Philadelphia				Inactive	<u>,</u>				
	at N.Y. Giants	4	3	1	0.0	0	0	0	1	0
	BYE WEEK									
	vs. Washington	4	2	2	2.5	0	0	0	2	0
	vs. N.Y. Jets	5	4	1	0.0	0	1	1	0	0
	at Dallas	2	2	0	0.0	0	0	0	0	0
	at Miami	2	2	0	0.0	0	0	0	1	0
	at N.Y. Jets	1	1	0	0.0	0	0	0	0	0
	vs. Tennessee	1	0	1	0.0	0	0	0	0	0
	at San Diego	5	3	2	1.0	0	0	0	2	0
	vs. Miami	3	3	0	1.0	0	0	0	1	0
	vs. Denver	4	3	1	0.0	0	0	0	1	0
	at New England	1	1	0	0.0	0	0	0	0	0
2011 to	tals	43	32	11	5.5	0	1	2	9	0

# **CODY DAVIS**

35 **CODY DAVIS** 6-1 203 LBS **TEXAS TECH BORN JUNE 6, 1989** STEPHENVILLE, TEXAS



Originally signed by St. Louis as an undrafted rookie on 4/29/13 ... Signed as an unrestricted free agent by Jacksonville on 3/15/18

PRO (Games played/started - 65/5)

Career totals include: 31 tackles (20 solo), two INTs, seven passes defensed, one fumble recovery and 29 special teams tackles

2017 (w/ LAR - 7/3)
Appeared in seven games with two starts and recorded 19 tackles (12 solo), one INT and four passes defensed

• 10/8 vs. SEA: Recorded five tackles (four solo), one INT and three passes defensed

2016 (w/ LAR- 15/3)
Saw action in 15 games with three starts

2015 (w/ STL - 16/0) Saw action in all 16 games and recorded 10 special teams tackles

2014 (w/ STL - 15/0)
Saw action in 15 games and totaled two solo tackles and seven special teams tackles

2013 (w/ STL - 12/0)

Saw action in 12 games and recorded five special teams tackles

COLLEGE (at Texas Tech, 2009-12)

- Finished his collegiate career ranked eighth in school history with 362 tackles
   Named a Capital One Academic All-America first-team selection and an All-Big 12
- second-team member after he led the Raiders with 101 tackles during his senior year

• Attended Stephenville (Texas) High School, where he started in the defensive backfield for three years

A		REGU	LAR S	EASON	CAREER	STATIST	CS			
YEAR	TEAM	GP/GS	TKL	SOLO	ASST	SACKS	FF	FR	PD	INT
2013	STL	12/0	0	0	0	0.0	0	0	0	0
2014	STL	15/0	2	2	0	0.0	0	1	0	0
2015	STL	16/0	0	0	0	0.0	0	0	0	0
2016	LAR	15/3	10	6	4	0.0	0	0	3	1
2017	LAR	7/2	19	12	7	0.0	0	0	4	<u>1</u>
Career t	otals: 5 yrs.	65/5	31	20	11	0.0	0	1	7	2

Additional statistics: five special teams tackles in 2013; seven in 2014; 10 in 2015; four in 2016; three in 2017

	CAREER HIGHS	
Tackles: Passes defensed:	<b>GAME</b> 5 (10/8/17 vs. SEA) 3 (10/8/17 vs. SEA)	<u>SEASON</u> 19 (2017) 4 (2017)

2017 GAME-BY-GAME STATISTICS									
DATE	OPP.	TKL	S0L0	ASST	INT	SACKS	FF	FR	PD
09/10	vs. Indianapolis	0	0	0	0	0.0	0	0	0
09/17	vs. Washington	3	2 3	1	0	0.0	0	0	0 0
09/21	at San Francisco	4	3	1	0	0.0	0	0	0
10/01	at Dallas	2	1	1	0	0.0	0	0	0 3 0
10/08	vs. Seattle	5	4	1	1	0.0	0	0	3
10/15	at Jacksonville	2	0	2	0	0.0	0	0	0
10/22	vs. Arizona				inactive	<u>غ</u>			
	BYE WEEK								
11/05	at New York				IR				
11/12	vs. Houston				IR				
11/19	at Minnesota				IR				
11/26	vs. New Orleans				IR				
12/02	at Arizona				IR				
12/10	vs. Philadelphia				IR				
12/17	at Seattle				IR				
	at Tennessee				IR				
12/31	vs. San Francisco	3	2	11	0	0.0	0	0	<u>1</u>
2017 totals:		19	12	7	1	0.0	0	0	4
01/06	us Atlanta	0	0	0	0	0.0	0	0	0
01/06	vs. Atlanta	0 	0 	0 	0 	0.0	0 	<u>0</u>	<u>0</u>
Postseason totals:		U	U	U	U	0.0	U	U	U

Additional statistics: three special teams tackles

2016 GAME-BY-GAME STATISTICS									
DATE	OPP.	TKL	S0L0	ASST	INT	SACKS	FF	FR	PD
09/12	at San Francisco	0	0	0	0	0.0	0	0	0
09/18	vs. Seattle	1	1	0	0	0.0	0	0	0
09/25	at Tampa Bay	1	1	0	0	0.0	0	0	0
10/02	at Arizona	1	1	0	0	0.0	0	0	1
	vs. Buffalo	0	0	0	0	0.0	0	0	0
10/16	at Detroit	0	0	0	0	0.0	0	0	0
10/23	vs. N.Y. Giants	0	0	0	0	0.0	0	0	0
	BYE WEEK								
11/06	vs. Carolina	0	0	0	0	0.0	0	0	0
11/13	at N.Y. Jets	0	0	0	0	0.0	0	0	0
	vs. Miami	0	0	0	0	0.0	0	0	0
	at New Orleans	1	1	0	0	0.0	0	0	0
	at New England	0	0	0	0	0.0	0	0	0
12/11	vs. Atlanta	0	0	0	0	0.0	0	0	0
12/15	at Seattle	4	0	4	1	0.0	0	0	1
	vs. San Francisco	2	2	0	0	0.0	0	0	1
01/01	vs. Arizona	0	0	0	0	0.0	0	0	0
2016 totals:		10	6	4	1	0.0	0	0	3

Additional statistics: four special teams tackles

# **CODY DAVIS**

2015 GAME-BY-GAME STATISTICS									
DATE	OPP.	TKL	S0L0	ASST	INT	SACKS	FF	FR	PD
09/13	vs. Seattle	0	0	0	0	0.0	0	0	0
	at Washington	0	0	0	0	0.0	0	0	0
	vs. Pittsburgh	0	0	0	0	0.0	0	0	0
10/04	at Arizona	0	0	0	0	0.0	0	0	0
10/11	at Green Bay	0	0	0	0	0.0	0	0	0
BYE WEEK									
10/25	vs. Cleveland	0	0	0	0	0.0	0	0	0
11/01	vs. San Francisco	0	0	0	0	0.0	0	0	0
	at Minnesota	0	0	0	0	0.0	0	0	0
	vs. Chicago	0	0	0	0	0.0	0	0	0
11/22	at Baltimore	0	0	0	0	0.0	0	0	0
11/29		0	0	0	0	0.0	0	0	0
	vs. Arizona	0	0	0	0	0.0	0	0	0
12/13	vs. Detroit	0	0	0	0	0.0	0	0	0
12/17	vs. Tampa Bay	0	0	0	0	0.0	0	0	0
12/27	at Seattle	0	0	0	0	0.0	0	0	0
01/03		0	0	0	0	0.0	0	0	0
2015 totals:		0	0	0	0	0.0	0	0	0

Additional statistics: 10 special teams tackles

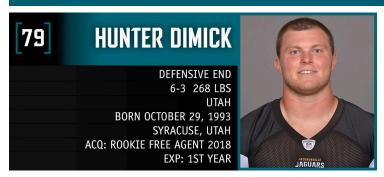
2014 GAME-BY-GAME STATISTICS									
DATE	OPP.	TKL	SOLO	ASST	INT	SACKS	FF	FR	PD
09/07	vs. Minnesota	1	1	0	0	0.0	0	0	0
09/14	at Tampa Bay	0	0	0	0	0.0	0	0	0
09/21	vs. Dallas	0	0	0	0	0.0	0	1	0
	BYE WEEK								
10/05	vs. Philadelphia	0	0	0	0	0.0	0	0	0
10/13		0	0	0	0	0.0	0	0	0
10/19		0	0	0	0	0.0	0	0	0
10/26		1	1	0	0	0.0	0	0	0
11/02	at San Francisco	0	0	0	0	0.0	0	0	0
	at Arizona	0	0	0	0	0.0	0	0	0
11/16	vs. Denver	0	0	0	0	0.0	0	0	0
11/23	at San Diego	0	0	0	0	0.0	0	0	0
11/30	vs. Oakland	0	0	0	0	0.0	0	0	0
12/07	at Washington	0	0	0	0	0.0	0	0	0
12/11		0	0	0	0	0.0	0	0	0
12/21		0	0	0	0	0.0	0	0	0
12/28		0	0	0	0	0.0	0	0	0
2014 totals:		2	2	0	0	0.0	0	1	0

 $\begin{tabular}{ll} \textbf{Additional statistics:} seven special teams tackles \\ \end{tabular}$ 

2013 GAME-BY-GAME STATISTICS										
DATE	OPP.	TKL	SOLO	ASST	INT	SACKS	FF	FR	PD	
09/08	vs. Arizona				inactive	<u> </u>				
09/15	at Atlanta				inactive	<u> </u>				
09/22	at Dallas				inactive	j				
09/26		inactive								
	vs. Jacksonville	0	0	0	0	0.0	0	0	0	
10/13	at Houston	0	0	0	0	0.0	0	0	0	
10/20	at Carolina	0	0	0	0	0.0	0	0	0	
10/28	vs. Seattle	0	0	0	0	0.0	0	0	0	
11/03	vs. Tennessee	0	0	0	0	0.0	0	0	0	
	/E WEEK									
11/24	vs. Chicago	0	0	0	0	0.0	0	0	0	
12/01	at San Francisco	0	0	0	0	0.0	0	0	0	
12/08	at Arizona	0	0	0	0	0.0	0	0	0	
12/15	vs. New Orleans	0	0	0	0	0.0	0	0	0	
12/22	vs. Tampa Bay	0	0	0	0	0.0	0	0	0	
12/29	at Seattle	0	0	0	0	0.0	0	0	0	
2013 totals:		0	0	0	0	0.0	0	0	0	

Additional statistics: five special teams tackles

# **HUNTER DIMICK**



Originally signed by Jacksonville as an undrafted rookie on 5/12/17 ... Waived by Jacksonville on 9/2/17 ... Signed to the practice squad by Jacksonville on 9/3/17

### PRO (Games played/started - ps)

Spent the 2017 season on the team's practice squad

- COLLEGE (at Utah, 2013-16)
   Earned All-America and All-Pac-12 honors as a senior
- · Played in 43 games and 33 starts amd finished his career as Utah's career recordholder for sacks (29.5)
- As a senior, earned second-team all-American honors by Walter Camp and the Football Writers Association of America

• Two-time first-team all-state, all-area and all-region at Syracuse (Utah) High School, where he also set the school's single-season sack (14) and career (36) records

# **ANDREW EAST**



#### **TRANSACTIONS**

Originally signed as an undrafted rookie by Kansas City on 5/11/15 ... Waived on on 4/5/16 ... Signed by Seattle on 1/4/16 ... Waived on 3/24/16 ... Signed by Oakland on 4/5/16 ... Waived on 8/29/16 ... Signed by the Los Angeles Rams on 3/14/17 ... Waived on 5/3/17 ... Signed by Oakland on 7/28/17 ... Waived on 9/2/17 ... Signed by Oakland on 1/19/18 ... Waived on 4/9/18 ... Signed by Jacksonville on 6/14/18

PRO (Games played/started - 0/0)

Has spent time with Kansas City, Seattle, Oakland, the Los Angeles Rams and Jack-

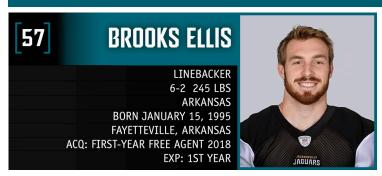
### **COLLEGE (at Vanderbilt, 2010-14)**• Appeared in 51 career games

- Named finalist for the Wuerffel Trophy that honors superior combination of athletics, academics and commercial service
- Named to the 11-member Allstate-American Football Coaches Association (AFCA) national FBS Good Works Team

- Attended North Central High School (Indianapolis, Ind.)
- Three-year starter on defense and as the team's long snapper
   Recorded 64 tackles and seven sacks in his senior season
   Has participated in competitive cycling racing

- Married to former U.S. gymnast and 2008 Olympic gold medalist, Shawn Johnson

## **BROOKS ELLIS**



Originally signed by New England as an undrafted rookie on 5/5/17 ... Waived by New England on 9/2/17 ... Signed to the practice squad by Jacksonville on 11/21/17

**PRO** (Games played/started - ps)
Spent the final nine weeks of the 2017 season on the team's practice squad

- COLLEGE (at Arkansas, 2013-16)
   Appeared in 49 games with 41 starts and serving as a team captain during his final two seasons
- Totaled 290 tackles, 3.5 sacks, four INTs and 13 passes in his collegeiate career
   Only student-athlete from the SEC to be selected to the Academic All-America first team in 2016.

## **PERSONAL**

- Helped lead Fayetteville High School to back-to-back 7A state championships in his last two years and was named the state's Defensive Player of the Year in each
- Named to the all-state team as a senior despite missing the first two games after he registered 114 tackles, 4.0 sacks, four forced fumbles, two pass breakups and one fumble recovery en route to the state title

## LEONARD FOURNETTE

## 27 LEONARD FOURNETTE **RUNNING BACK** 6-0 228 LBS LOUISIANA STATE BORN JANUARY 18, 1995 NEW ORLEANS, LOUISIANA

ACQ: FIRST ROUND OF 2017 DRAFT (4TH)



### **TRANSACTIONS**

Drafted by Jacksonville in the first round (fourth overall) in the 2017 draft

PRO (Games played/started - 13/13, 3/3)

• Became the first player in Jaguars history to rush for at least 100 yards in his NFL debut (9/10/17 at HOU) and also became the eighth player in NFL history to register at least 100 rushing yards, one-plus rushing TD and three-plus receptions in their

EXP: 2ND YEAR

- First player in franchise history to score a scrimmage TD in each of his first six career games
- At 22 years and 263 days old, Fournette is the youngest player in NFL history with a rushing TD of at least 90 yards (10/8 at PIT)
- Joins New England's Robert Edwards (1998) as the only rookies in NFL history to
- score a TD in each of their team's first six games of the season. Rushed 130 times for 596 yards, including six rushing TDs, in his first six games,
- which marks the most rushing yards by a Jaguars rookie through six career games

   Became the fifth player in NFL history to rush for at least 550 yards and six rushing TDs through six career games.
- Rushed for four touchdowns in the postseason, which is a franchise record.

2017 (w/ JAX - 13/13, 2/2)

2017 (W/ JAX - 13/13, 2/2)

Joined Fred Taylor (1,223) as the only rookies to record 1,000 yards rushing in franchise history ... Joined Fred Taylor (1,644), Maurice Jones-Drew (1,377) and T.J. Yeldon (1,019) as the only Jaguars rookie RBs to surpass 1,000 scrimmage yards ... His 1,040 rushing yards were second-by a rookie in franchise history, and his 268 rushing attempts were a franchise record ... His seven games with 100-plus scrimmage yards are tied for the most in a season by a Jaguars rookie (Fred Taylor – seven in 1998) and his 1,342 scrimmage yards were the third-most in franchise history by a rookie ... His nine rushing TDs were the third most in a season by a Jaguars rookie (Fred Taylor - 14 in 1998 and Maurice Jones-Drew - 12 in 2006) ... Became the third (Fred Taylor - 14 in 1998 and Maurice Jones-Drew - 12 in 2006) ... Became the third rookie in NFL history to rush for three TDs in a postseason game (1/14 at PIT) ... Became just the fifth rookie in the last 10 seasons to rush for at least 100 yards (109 at PIT) in a postseason game and the first rookie to do so in Jaguars history

- 9/10 at HOU: Started at RB and made his NFL debut ... Rushed 26 times for 100 yards and one TD and tied for the team lead with three receptions for 24 yards ... Became the first player in Jaguars history to rush for at least 100 yards
- 9/17 vs. TEN: Rushed 14 times for 40 yards and one TD, while adding two receptions for 21 yards
- 9/24 vs. BAL: Rushed 17 times for 59 yards and one TD and recorded three receptions for 21 yards
- 10/1 at NYJ: Totaled 145 yards from scrimmage with a team-high 86 yards rushing on 24 carries and led the team with 59 yards receiving on four receptions, including his first career TD reception
   10/8 at PIT: Rushed 28 times for 181 yards and two TDs, including a long TD run of 90 yards, which is the longest regular-season rush in franchise history ...
- Also recorded one reception for three yards
   10/15 vs LAR: Rushed 21 times for 130 yards with one TD, including a long TD run of 75 yards ... Also recorded two receptions for eight yards • 10/22 at IND: Inactive (ankle)
- 11/5 vs. CIN: Inactive
- 11/12 vs. LAC: Rushed 17 times for 33 yards and caught two receptions for 13 yards
- 11/19 at CLE: Rushed 28 times for 111 yards and caught two receptions for 7 yards ... Joins Fred Taylor as the only rookies in franchise history to rush for at least 100 yards in four or more games during their rookie season
- 11/26 at ARI: Started at RB and rushed 12 times for 25 yards and caught three passes for 17 yards
- 12/3 vs. IND: Rushed 20 times for 57 yards and one TD and also caught three passes for 22 yards
- 12/10 vs. SEA: Rushed 24 times for 101 yards, one TD and caught four passes for 18 yards
- 12/17 vs. HOU: Inactive (quad)
- 12/24 at S.F.: Rushed 18 times for 48 yards with one TD and caught three passes for 22 yards
- 12/31 at TEN: Rushed for 69 yards on 19 carries and recorded a career-high and team-leading 67 yards receiving on four receptions for a total of 136 scrimmage
- 1/7 vs. BUF: Rushed 21 times for 57 yards and caught three passes for 21 yards
   1/14 at PIT: Rushed 25 times for 109 yards and three TDs and recorded two receptions for 10 yards ... Became the third rookie in the Super Bowl era to have

a 100-yard rushing game against the same team in both the regular season & postseason ... Became the third rookie in NFL history to post three rushing TDs in a single postseason game and set the franchsise record for the most TDs in a single

• 1/21 at N.E.: Rushed 24 times for 76 yards, one TD and caught two passes for 13

## COLLEGE (at LSU, 2014-16)

- Set or tied 23 school records during his career (eight single-season, five single-game, seven bowl and three career)
- Finished career ranked fourth in LSU history with 3,830 rushing yards in only 32
- Ranks second in school history in all-purpose yards per game (155.7), third in overall TDs (42), fourth in rushing TDs (40) and all-purpose yards (4,981) and seventh in scoring (252)

  • Holds LSU career records for yards per play (6.2), rushing yards per game (119.7), 200-yard rushing games (five) and consecutive 100-yard rushing games (nine)

  • Fastest player in LSU history to reach 2,000 and 3,000 yards in each of his first two seasons.

- Only player in school history to rush for 1,000 yards in each of his first two seasons

#### HIGH SCHOOL

- A four-year starting running back at St. Augustine (La.) High School
- Listed as the No. 1 overall prospect by ESPN.com and Scout.com
- Awarded the 2013 and 2014 Louisiana Gatorade Player of the Year awards, the first player in the state to win it twice
- Finished his high school career with 7,619 rushing yards and 88 rushing TDs

- · Parents are Leonard and Lory Fournette
- Brother, Lanard, is a member of the LSU football team
- · Has a daughter, Lyric, and one son, Leonard IV

Q.	REGULAR SEASON CAREER STATISTICS												
RUSHING RECEIVING													
YEAR	TEAM	GP/	'GS	NO	YDS	AVG	LG	TD	NO	YDS	AVG	LG	TD
2017	JAX	13/	13	268	1,040	3.9	90t	9	36	302	8.4	28	1
Career	Career totals: 1 yr. 13/13 268 1,040 3.9 90t 9 36 302 8.4 28 1												

POSTSEASON CAREER STATISTICS													
		RUSHING							RECEIVING				
YEAR	TEAM	GP/	GS	NO	YDS	AVG	LG	TD	NO	YDS	AVG	LG	TD
2017	JAX	3/3	3	70	242	3.5	18t	4	7	44	6.3	12	0
Career	Career totals: 1 vr.			70	242	3.5	18t	4	7	44	6.3	12	0

2017 GAME-BY-GAME STATISTICS											
			RU	SHIN	G			RECE	IVING		
DATE	GAME	NO	YDS	AVG	LG	TD	N0	YDS	AVG	LG	TD
09/10	at Houston	26	100	3.8	17	1	3	24	8.0	12	0
09/17		14	40	2.9	7	1	2	21	10.5	11	0
09/24		17	59	3.5	15	1	3	21	7.0	10	0
10/01	at New York Jets		86	3.6	11	0	4	59	14.8	28	1
10/08		28	181	6.5	90t	2	1	3	3.0	3	0
10/15		21	130	6.2	75t	1	2	8	4.0	6	0
10/22	BYE WEEK				In	active					
11/05	vs. Cincinnati				In	active					
	vs. LA Chargers	17	33	1.9	8	0	2	13	6.5	8	0
11/19		28	111	4.0	29	0	2	7	3.5	9	0
11/26		12	25	2.1	8	0		17	5.7	17	0
	vs. Indianapolis	20	57	2.9	24	1	3	22	7.3	11	0
	vs. Seattle	24	101	4.2	15	1	4	18	4.5	15	0
12/17						active					
	at San Francisco	18	48	2.7	7	1	3	22	7.3	8	0
12/31		19	69	3.6	9	0	4	67	16.8	23	0 1
2017 1	totals:	268	1,040	3.9	90t	9	36	302	8.4	28	1
01/07	vs. Buffalo	21	57	2.7	16	0	3	21	7.0	12	0
	at Pittsburgh	25	109	4.4	18t	3	2	10	5.0	10	Ö
	at New England	24	76	3.2	14	1	2	13	6.5	8	
	1/21 at New England 24 76 3.2 14 1 2 13 6.5 8 0 ostseason totals: 70 242 3.5 18t 4 7 44 6.3 12 0										

### LEONARD FOURNETTE'S COMMUNITY IMPACT

- RB Leonard Fournette returned to his hometown of New Orleans and hosted a free youth football camp following his rookie campaign.
- A day prior to his camp, Fournette took kids from the West Bank Boys and Girls Club of Southeast Louisiana on a shopping spree at Academy Sports + Outdoors.
- Fournette also donated to JJ Watt's Houston's Flood Relief Fund and spent time loading supplies for victims of Hurricane Harvey.

## DANTE FOWLER JR.

## DANTE FOWLER JR. **DEFENSIVE END**

6-3 255 LBS **FLORIDA** BORN AUGUST 3, 1994 ST. PETERSBURG, FLORIDA ACQ: FIRST ROUND OF 2015 DRAFT (3RD) EXP: 4TH YEAR



#### TRANSACTIONS

Originally drafted by Jacksonville in the first round (third overall) of the 2015 draft ... Placed on injured reserve on 8/29/15

- PRO (Games played/started 32/1, 3/0)
   First defensive player selected in the 2015 NFL Draft
- Second-highest defensive player drafted in Jaguars history (LB Kevin Hardy was selected 2nd overall in 1996)
- Joined RB Fred Taylor (9th, 1998), S Reggie Nelson (21st, 2007) and DE Derrick Harvey (8th, 2008) as the only players in franchise history to be drafted out of the University of Florida in the first round
- Joins Harvey as the only DEs selected in the first round in franchise history
- Has registered 12.0 career sacks, the third most in Jaguars history through 32 career

#### 2017 (w/ JAX - 16/0, 3/0)

- 9/10 at HOU: Saw action at DE and recorded three solo tackles, one tackle for a loss, one sack, one forced fumble and returned one fumble 53 yards for a score
- 9/17 vs. TEN: Saw action at DE
- 9/24 vs. BAL: Recorded two solo tackles, one sack and one tackle for a loss
- 10/1 at NYJ: Recorded three solo tackles, one sack, one tackle for a loss and one forced fumble
- 10/8 at PIT: Recorded one solo tackle, one sack and one tackle for a loss
- 10/15 vs LAR: Saw action at DE
- 10/22 at IND: Recorded four tackles (three solo), 1.5 sacks and one tackle for a loss
- 11/5 vs. CIN: Saw action at DE and helped limit CIN to 29 yards rushing
- 11/12 vs. LAC: Saw action at DE
- 11/19 at CLE: Recorded one solo tackle, one sack, one tackle for a loss and one fumble recovery
- 11/26 at ARI: Recorded two solo tackles
- 12/3 vs. IND: Saw action at DE 12/10 vs. SEA: Saw action at DE and recorded one quarterback hit
- 12/17 vs. HOU: Recorded two solo tackles, one sack and one tackle for a loss
- 12/24 at S.F.: Recorded one solo tackle
- 12/31 at TEN: Assisted on two tackles and recorded 0.5 sack
- 1/7 vs. BUF: Recorded one solo tackle
- 1/14 at PIT: Recorded one solo tackle and one pass defensed
- 1/21 at N.E.: Recorded three solo tackles, 2.0 sacks, and two tackles for a loss ... Joins Clyde Simmons and Gary Walker as the only Jaguars to register 2.0-plus sacks in a postseason contest

#### 2016 (w/ JAX - 16/1)

- Made his NFL debut in the team's season opener
- 9/11 vs. G.B.: Started at LEO and made three tackles (two solo) and one tackle for
- 9/18 at S.D.: Recorded a career-high six tackles (five solo), including 2.0 sacks
- 9/25 vs. BAL: Saw action at LEO and made one solo tackle and recorded his first career pass defensed
- 10/2 vs. IND: Saw action at LEO and made two solo tackles ... Posted two QB hurries, one of which resulted in Yannick Ngakoue's first-quarter INT after he tipped QB Andrew Luck's attempt
- 10/16 at CHI: Saw action at LEO and made one solo tackle
- 10/23 vs. OAK: Tallied two solo tackles at LEO
- 10/27 at TEN: Saw action at LEO and totaled two tackles
- 11/6 at K.C.: Saw action at LEO, making four tackles (one solo) and was credited with 0.5 sack
- 11/13 vs. HOU: Saw action at LEO and made one solo tackle
- 11/20 at DET: Saw action at LEO and made one solo tackle for loss
- 11/27 at BUF: Saw action at LEO and made one tackle
- 12/4 vs. DEN: Saw action at LEO and made four solo tackles, including one tackle for loss
- 12/11 vs. MIN: Saw action at LEO and made one solo tackle
- 12/18 at HOU: Saw action at LEO before exiting the game with a hip pointer
- 12/24 vs. TEN: Tallied two solo tackles, along with 1.0 sack, two passes defensed and three QB hits
- 1/1 at IND: Saw action at LEO and assisted on one tackle, recorded 0.5 sack, one pass defensed and two QB hits

#### 2015 (w/ JAX - IR)

• Suffered a torn ACL on May 18, 2015 in Jaquars rookie mini-camp and was placed on IR on August 29, 2015

- COLLEGE (at Florida, 2012-14)

   Declared for the NFL Draft following his junior season
- Played in 37 games with 25 starts
- Career totals included 140 tackles (73 solo), 34 tackles for loss, 14.5 sacks, five forced fumbles, two fumble recoveries and two passes defensed

  Started the final 24 games of his career
- Served as a team captain his junior season and two games as a sophomore

- Attended Lakewood Senior (St. Petersburg, Fla.) High School, where he played for Head Coach Cory Moore
- A five-star prospect ranked as the No. 3 weakside defensive side and No. 28 recruit overall by Rivals.com
- Ranked in the Rivals100 national list (No. 28), as well as the ESPN 150 national list (No. 71)
- Named an Honorable Mention All-American by Sports Illustrated
- Also competed as a shot putter, recording a top-throw of 14.32 meters
- Son of Lanora and Dante Fowler Sr.
- Has one son, Dante Fowler III, who is three years old
- Has two younger brothers, Donterio and Cam'Ron
- Twitter handle is @DanteFowler

REGULAR SEASON CAREER STATISTICS											
<b>YEAR</b> 2015	TEAM Jax	GP/GS	TKL	S0L0	ASST	ST	SACKS	FF	FR	PD	TFL
2015	JAX	16/1	32	23	9	0	4.0	0	0	5	6
2017 NFL to	JAX otals: 3 yrs	16/0 <b>32/1</b>	21 <b>53</b>	18 <b>41</b>	3 12	<u>0</u>	8.0 <b>12.0</b>	2 <b>2</b>	2 <b>2</b>	<u>0</u> 5	

E	POSTSEASON CAREER STATISTICS											
YEAR	TEAM	GP/GS	TKL	S0L0	ASST	ST	SACKS	FF	FR	PD	TFL	
2017	JAX	3/0	5	5	0	0	2.0	0	0	1	2	
NFL to	tals: 3 yrs.	. 3/0	5	5	0	0	2.0	0	0	1	2	

	CAREER HIGHS	
	GAME	SEASON
Tackles:	6 (9/18/16 at SD)	32 (2016)
Sacks:	2.0 (9/18/16 at SD)	8.0 (2017)
Forced fumbles:	1 (twice; last: 10/1/17 at NYJ)	2 (2017)
Fumble recoveries:	1 (twice; last: 11/19/17 at CLE)	2 (2017)


स्य	2	017 G/	/WE-BA-	GAME S	TATIS	TICS				
DATE	OPP	TKL	S0L0	ASST	ST	SACKS	FF	FR	PD	TFL
09/10	at Houston	3	3	0	0	1.0	1	1	0	1
09/17	vs. Tennessee	0	0	0	0	0.0	0	0	0	0
09/24	vs. Baltimore	2	2	0	0	1.0	0	0	0	1
10/01	at New York Jets	3		0	0	1.0	1	0	0	1
10/08	at Pittsburgh	1	1	0	0	1.0	0	0	0	1
10/15	vs. LA Rams	0	0	0	0	0.0	0	0	0	0
10/22	at Indianapolis	4	3	1	0	1.5	0	0	0	1
	BYE WEEK									
11/05	vs. Cincinnati	0	0	0	0	0.0	0	0	0	0
	vs. LA Chargers	0	0	0	0	0.0	0	0	0	0
11/19	at Cleveland	1	1	0	0	1.0	0	1	0	1
11/26	at Arizona	2	2	0	0	0.0	0	0	0	0
12/03	vs. Indianapolis	0	0	0	0	0.0	0	0	0	0
	vs. Seattle	0	0	0	0	0.0	0	0	0	0
	vs. Houston	2	2	0	0	1.0	0	0	0	1
	at San Francisco	1	1	0	0	0.0	0	0	0	0
12/31	at Tennessee	2	0	2	0	0.5	0	0	0	<u>0</u>
2017 t	otals:	21	18	3	0	8.0	2	2	0	7
01/07	vs. Buffalo	1	1	0	0	0.0	0	0	0	0
	at Pittsburgh	1	1	0	0		0	0	1	0
01/14 01/21	at New England		3	0	0	0.0 2.0	0	0	0	
	ason totals:	<u>3</u> 5	<u>5</u>	0	0	2.0	0	0	1	_2 <b>2</b>
rusise	asvii lUlalS:	5	5	U	U	2.0	U	U	1	~

# DANTE FOWLER JR.

स	2	016 G	AME-BY	-GAME	STAT	STICS				
DATE	OPP	TKL	SOLO	ASST	ST	SACKS	FF	FR	PD	TFL
09/11	vs. Green Bay	3	2	1	0	0.0	0	0	0	1
09/18	at San Diego	6	5	1	0	2.0	0	0	0	2
09/25	vs. Baltimore	1	1	0	0	0.0	0	0	1	0
10/02	vs. Indianapolis	2	2	0	0	0.0	0	0	1	0
	BYE WEEK									
10/16	at Chicago	1	1	0	0	0.0	0	0	0	0
10/23	vs. Oakland	2	2	0	0	0.0	0	0	0	0
10/27	at Tennessee	2	0	2	0	0.0	0	0	0	0
11/06	at Kansas City	4	1	3	0	0.5	0	0	0	0
11/13	vs. Houston	1	1	0	0	0.0	0	0	0	0
11/20	at Detroit	1	1	0	0	0.0	0	0	0	1
11/27	at Buffalo	1	0	1	0	0.0	0	0	0	0
12/04	vs. Denver	4	4	0	0	0.0	0	0	0	1
12/11	vs. Minnesota	1	1	0	0	0.0	0	0	0	0
12/18	at Houston	0	0	0	0	0.0	0	0	0	0
12/24	vs. Tennessee	2	2	0	0	1.0	0	0	2	1
01/01	at Indianapolis	1	0	1	0	0.5	0	0	1	0
2016 t	otals:	32	23	9	0	4.0	0	0	5	6

## TASHAUN GIPSON





#### **TRANSACTIONS**

Originally signed by Cleveland as an undrafted rookie on 5/9/12 ... Signed as an unrestricted free agent by Jacksonville on 3/10/16

- PRO (Games played/started 82/74, 3/3)
   Earned first career Pro Bowl selection in 2014 after finishing second in NFL with six interceptions
- One of 10 players to register 15 or more INTs since 2012, joining CB Richard Sherman, DB Glover Quin, CB Patrick Peterson, S Reggie Nelson, CB Aqib Talib, CB Brent Grimes, CB Earl Thomas, CB Casey Hayward and CB Trumaine Johnson
- Ranks tied for third in the NFL among safeties with 19 interceptions

2017 (w/ JAX - 16/16, 3/3)

- Part of a secondary the was ranked the number one passing defense in the NFL
- 9/10 at HOU: Started at FS and finished tied for second on the team with six tackles (four solo), two passes defensed and one interception, which he returned 67 yards
  • 9/17 vs. TEN: Started at FS and recorded two tackles (one solo)
- 9/24 vs. BAL: Started at FS and recorded three solo tackles
- 10/1 at NYJ: Started at FS and recorded seven solo tackles and one pass
- 10/8 at PIT: Started at FS and recorded six tackles (five solo), two passes defensed and two INTs, which ties a career high
- 10/15 vs LAR: Started at FS and recorded three tackles (two solo) and one tackle for a loss
- 10/22 at IND: Started at FS and recorded four tackles (three solo)
- 11/5 vs. CIN: Started at FS and recorded three solo tackles
- 11/12 vs. LAC: Started at FS and recorded five solo tackles and one fumble recovery, which was the first fumble recovery of his career
- 11/19 at CLE: Started at FS and recorded four tackles (three solo) and one tackle for a loss
- 11/26 at ARI: Started at FS and recorded two solo tackles and one pass defensed
- 12/3 vs. IND: Started at FS and recorded four tackles (two solo), one INT and one pass defensed
- 12/10 vs. SEA: Started at FS and recorded two solo tackles
- 12/17 vs. HOU: Started at FS and recorded three solo tackles
  12/24 at S.F.: Started at FS and recorded five tackles (four solo)
- 12/31 at TEN: Started at FS and recorded five tackles (four solo) and two tackles for a loss
- 1/7 vs. BUF: Started at FS and recorded five solo tackles
- 1/14 at PIT: Started at FS and assisted on one tackle ... Left the game with a foot injury and did not return
  • 1/21 at N.E.: Started at FS and recorded one solo tackle

2016 (w/ JAX - 16/16) Made his Jaguars debut during the team's season opener

- 9/11 vs. G.B.: Started at FS and made three solo tackles
- 9/18 at S.D.: Started at FS and made three solo tackles
- 9/25 vs. BAL: Registered his first INT with the Jaguars during the fourth quarter Also recorded three solo tackles
- 10/2 vs. IND: Started at FS and made one solo tackle
- 10/16 at CHI: Started at FS and made three solo tackles
- 10/23 vs. OAK: Started at FS and made two solo tackles
- 10/27 at TEN: Started at FS and made three tackles (two solo)
- 11/6 at K.C.: Started at FS
- 11/13 vs. HOU: Started at FS and tallied two solo tackles
- 11/20 at DET: Started at FS and made one solo tackle
  11/27 at BUF: Started at FS and made two solo tackles
- 12/4 vs. DEN: Started at FS and made two tackles (one solo)
- 12/11 vs. MIN: Started at FS and made a season-high four solo tackles
- 12/18 at HOU: Started at FS and and made four tackles (three solo) • 12/24 vs. TEN: Started at FS and made two solo tackles and one pass defensed
- 1/1 at IND: Started at FS and recorded a season-high six tackles (two solo)

2015 (w/ CLE - 13/13, 0/0)
Started 13 games, marking the third consecutive season in which he made 10-plus starts for the Browns ... Finished with 60 tackles (42 solo), two interceptions and two passes defensed ... Tackle total was his highest since registering 105 stops in 2013 ... Has recorded an interception in all four NFL seasons, including two-plus interceptions in three straight years

- 9/13 at NYJ: Totaled five tackles (three solo) and his first interception of the season, which came against Jets QB Ryan Fitzpatrick in the second quarter
   9/20 vs. TEN: Had eight tackles (five solo), his second-highest total in 2015
- 11/1 vs. ARI: Produced one solo (tackle) and intercepted Cardinals QB Carson Palmer in the third quarter
- 12/20 at SEA: Tallied a season-high nine tackles (five solo)

2014 (w/ CLE - 11/11, 0/0)

Selected to first Pro Bowl ... Started all 11 games at free safety and added 52 tackles, eight passes defensed, six interceptions, one forced fumble and one interceptionreturn TD ... Finished second in the NFL with career-high six interceptions, despite missing final five games ... Interception total led the team and were the most by a Browns player since 2010 ... Became the first player to lead the Browns in interceptions in consecutive years since **Earl Little** from 2002-03 ... Helped Cleveland finish first in

- the NFL in opponent passer rating (74.1) and passes defensed (99)

   9/14 vs. N.O.: During 26-24 victory, registered eight tackles and one interception, returning it for a career-long 62-yard TD
- 10/19 at JAX: Earned second career multiple-interception game, picking off Jaquars QB Blake Bortles twice
- 10/26 vs. OAK: After Raiders shifted out of initial FG formation picked off Raiders QB Matt Schaub and returned it 35 yards
- 11/2 vs. T.B.: Picked off Buccaneers QB Mike Glennon in end zone to thwart Tampa Bay scoring threat
- 11/6 at CIN: In 24-3 primetime win, recorded three tackles, one pass defensed and one forced fumble ... Member of Browns defense that limited Bengals to 79 net passing yards, second fewest by an NFL team in 2014
  11/23 at ATL: Sustained knee injury in fourth quarter and was placed on injured
- reserve on 12/20

2013 (w/ CLE - 16/15, 0/0)
Started 15 of 16 games at free safety ... Totaled 105 tackles, five interceptions, his first career interception-return TD and 14 passes defensed

• 9/8 vs. MIA: Intercepted Dolphins QB Ryan Tannehill and returned it 29 yards

- 10/13 vs. DET: Intercepted Lions QB Matthew Stafford in end zone, returning it 35 yards ... Added eight tackles
- 10/20 at G.B.: Amassed a career-high 11 tackles and added one pass defensed
- 12/15 vs. CHI: Registered first multiple-interception game (two) and first interception-return TD ... In second quarter, grabbed his second interception of the game, returning it 44 yards

2012 (w/ CLE - 10/3, 0/0)

Appeared in 10 contests, with three starts ... Registered 29 tackles, one interception and one pass defensed ... Also accounted for four stops on special teams

• 12/9 vs. K.C.: Recorded his first career interception

- COLLEGE (at Wyoming, 2008-11)
   Four-year starter at the University of Wyoming and started all 50 career games
- Notched nine career interceptions, which ranked tied for fourth in school history
- As a senior, recorded 95 tackles and three interceptions
- Played 38 games at Wyoming in the same defensive backfield as his brother, Marcell, one of the primary reasons he chose to attend the school
- Graduated with a degree in communications after finishing his course work during the offseason in 2015

#### **PERSONAL**

- First name is pronounced tuh-SHAWN
- Has a son, Tashaun Jr., and daughter, Nala
- His father and all three brothers played Division I football, including his brother, Marcell, who was originally signed by the Minnesota Vikings as an undrafted free agent in 2011 ... His father played football at Arizona State
   One of six children
- Attended Kimball High School in Dallas, Texas
- Received all-state honorable mention laurels ... Named the 4A District 14 Dallas City League MVP and earned first-team all-district honors both as a cornerback and as a returner during his senior season
  • Also lettered in basketball and track
- Aspires to start an Alzheimer's awareness charity, as the disease has affected his family ... Works to help youth and provide them gifts during the holiday season
- Twitter handle is @Gipson\_duos24

# TASHAUN GIPSON

REGULAR SEASON CAREER STATISTICS												
YEAR	TEAM	GP/GS	TKL	S0L0	ASST	INT	SACKS	FF	FR	PD		
2012	CLE	10/3	29	23	6	1	0.0	0	0	1		
2013	CLE	16/15	105	82	23	5	0.0	0	0	14		
2014	CLE	11/11	52	28	24	6	0.0	1	0	8		
2015	CLE	13/13	60	42	18	2	0.0	0	0	2		
2016	JAX	16/16	41	34	7	1	0.0	0	0	2		
2017	JAX	16/16	64	53	11	4	0.0	0	1	7		
NFL to	tals: 6 yrs.	82/74	347	259	88	19	0.0	1	1	34		

	POSTSEASON CAREER STATISTICS													
YEAR TEAM	GP/GS	TKL	SOLO	ASST	INT	SACKS	FF	FR	PD					
2017 JAX	3/3	7	6	1	0	0.0	0	0	0					
NFL totals: 6 yrs.	3/3	7	6	1	0	0.0	0	0	0					

	CAREER HIGHS	
	<u>GAME</u>	<u>SEASON</u>
Tackles:	11 (10/20/13 at G.B.)	95 (2013)
Interceptions:	2 (three times, last: 10/8/17 at PIT)	6 (2014)
Forced fumbles:	1 (11/6/14 at CIN)	1 (2014)
Passes defensed:	4 (9/29/13 vs. CIN)	14 (2013)
Fumble recoveries:	1 (11/12/17 vs. LAC)	1 (2017)

स्	2	017 G	AME-BY-	GAME S	TATIST	ICS			
DATE	OPP.	TKL	S0L0	ASST	INT	SACKS	FF	FR	PD
09/10	at Houston	6	4	2	1	0.0	0	0	2
09/17	vs. Tennessee	2	1	1	0	0.0	0	0	0
09/24	vs. Baltimore	3	3	0	0	0.0	0	0	0
10/01		7	7	0	0	0.0	0	0	1
10/08	at Pittsburgh	6	5	1	2	0.0	0	0	2
10/15	vs. LA Rams	3	2	1	0	0.0	0	0	0
10/22	at Indianapolis BYE WEEK	4	3	1	0	0.0	0	0	0
11/05	vs. Cincinnati	3	3	0	0	0.0	0	0	0
11/12	vs. LA Chargers	5	5	0	0	0.0	0	1	0
11/19	at Cleveland	4	3	1	0	0.0	0	0	0
11/26	at Arizona	2	2	0	0	0.0	0	0	1
12/03	vs. Indianapolis	4	2	2	1	0.0	0	0	1
12/10	vs. Seattle	2	2	0	0	0.0	0	0	0
	vs. Houston	3	3	0	0	0.0	0	0	0
12/24	at San Francisco	5	4	1	0	0.0	0	0	0
12/31	at Tennessee	5	4	1	0	0.0	0	0	0
2017 t	otals:	64	53	11	4	0.0	0	1	7
01/07	vs. Buffalo	5	5	0	0	0.0	0	0	0
01/14	at Pittsburgh	1	0	1	0	0.0	0	0	0
01/21		1	1	0	0	0.0	0	0	0
Postse	ason totals:	7	6	1	0	0.0	0	0	<u>0</u>

E	2	016 G	AME-BY-	GAME S	TATIST	CS			
DATE	OPP.	TKL	S0L0	ASST	INT	SACKS	FF	FR	PD
09/11	vs. Green Bay	3	3	0	0	0.0	0	0	0
09/18	at San Diego	3	3	0	0	0.0	0	0	0
09/25	vs. Baltimore	3	3	0	1	0.0	0	0	1
10/02	vs. Indianapolis	1	1	0	0	0.0	0	0	0
,	BYE WEEK .								
10/16	at Chicago	3	3	0	0	0.0	0	0	0
10/23	vs. Oakland	2	2	0	0	0.0	0	0	0
10/27	at Tennessee	3	2	1	0	0.0	0	0	0
11/06	at Kansas City	0	0	0	0	0.0	0	0	0
11/13	vs. Houston	2	2	0	0	0.0	0	0	0
11/20	at Detroit	1	1	0	0	0.0	0	0	0
11/27	at Buffalo	2	2	0	0	0.0	0	0	0
12/04	vs. Denver	2	1	1	0	0.0	0	0	0
12/11	vs. Minnesota	4	4	0	0	0.0	0	0	0
12/18	at Houston	4	3	1	0	0.0	0	0	0
12/24	vs. Tennessee	2	2	0	0	0.0	0	0	1
01/01	at Indianapolis	6	2	4	0	0.0	0	0	0
2016 to		41	34	7	1	0.0	0	0	2


E		2015 G	AME-BY	-GAME S	STATIS	TICS			
DATE	OPP.	TKL	S0L0	ASST	INT	SACKS	FF	FR	PD
09/13	at N.Y. Jets	5	2	3	1	0.0	0	0	1
09/20	vs. Tennessee	8	5	3 3	0	0.0	0	0	0
09/27	vs. Oakland	6	3	3	0	0.0	0	0	0
10/04	at San Diego	4	3	1	0	0.0	0	0	0
10/11	at Baltimore				ir	na			
10/18	vs. Denver					na			
10/25	at St. Louis				ir	na			
11/01	vs. Arizona	1	1	0	1	0.0	0	0	1
11/05	at Cincinnati	4	3	1	0	0.0	0	0	0
11/15	at Pittsburgh	4	3	1	0	0.0	0	0	0
	BYE WEEK								
11/30	vs. Baltimore	6	6	0	0	0.0	0	0	0
12/06	vs. Cincinnati	6	4	2	0	0.0	0	0	0
12/13	vs. San Francisco		1	0	0	0.0	0	0	0
12/20		9	5	4	0	0.0	0	0	0
12/27		3	3	0	0	0.0	0	0	0
01/03	vs. Pittsburgh	3	3	0	0	0.0	0	0	<u>0</u>
2015 t	otals:	60	42	18	2	0.0	0	2	2

3	<b>3</b>	2014 G	AME-BY	-GAME S	STATIS	TICS			
DATE	OPP.	TKL	SOLO	ASST	INT	SACKS	FF	FR	PD
09/07	at Pittsburgh	2	2	0	0	0.0	0	0	0
09/14	vs. New Orleans	8	3	5	1	0.0	0	0	1
09/21	vs. Baltimore	5	3	2	1	0.0	0	0	1
40/0=	BYE WEEK		_		_		_	_	
10/05	at Tennessee	4	3	1	0	0.0	0	0	1
10/12	vs. Pittsburgh	9	4	5	0	0.0	0	0	0
	at Jacksonville	4	3	1	2	0.0	0	0	2
10/26	vs. Oakland	2	2	0	1	0.0	0	0	1
11/02	vs. Tampa Bay	5	3	2	1	0.0	0	0	1
11/06	at Cincinnati	3	1	2	0	0.0	0	0	1
11/16	vs. Houston	7	2	5	0	0.0	0	0	0
11/23	at Atlanta	3	2	1	0	0.0	0	0	0
11/30	at Buffalo				i	na			
	vs. Indianapolis				i	na			
12/14	vs. Cincinnati				i	na			
12/21	at Carolina					IR			
12/28	at Baltimore					IR			
2014 t	otals:	52	28	25	6	0.0	1	0	8

इंग		2013 G	AME-BY	-GAME	STATIS	TICS			
DATE	OPP.	TKL	S0L0	ASST	INT	SACKS	FF	FR	PD
09/08	vs. Miami	5	3	2	1	0.0	0	0	1
09/15	at Baltimore	8	6	2	0	0.0	0	0	0
	at Minnesota	6	4	2	0	0.0	0	0	2
	vs. Cincinnati	7	5	2	0	0.0	0	0	4
10/03	vs. Buffalo	6	6	0	0	0.0	0	0	1
	vs. Detroit	8	7	1	1	0.0	0	0	1
	at Green Bay	11	8	3	0	0.0	0	0	1
10/27	at Kansas City	10	9	1	0	0.0	0	0	0
	vs. Baltimore	1	1	0	0	0.0	0	0	1
11/17	at Cincinnati	5	5	0	0	0.0	0	0	0
	vs. Pittsburgh	4	3	1	0	0.0	0	0	0
12/01	vs. Jacksonville	6	4	2	0	0.0	0	0	0
12/08	at New England	7	4	3	0	0.0	0	0	0
12/15	vs. Chicago	8	8	0	2	0.0	0	0	2
12/22	at N.Y. Jets	7	6	1	0	0.0	0	0	0
12/29	at Pittsburgh	6	3	3	1	0.0	0	0	1
2013 t	otals:	105	82	23	5	0.0	0	0	14

# TASHAUN GIPSON

æ		2012 G	AME-BY	-GAME S	STATIS	TICS			
DATE	OPP.	TKL	S0L0	ASST	INT	SACKS	FF	FR	PD
09/09	vs. Philadelphia	0	0	0	0	0.0	0	0	0
09/16	at Cincinnati	0	0	0	0	0.0	0	0	0
09/23	vs. Buffalo	4	3	1	0	0.0	0	0	0
09/27	at Baltimore	2	1	1	0	0.0	0	0	0
	at N.Y. Giants				ii	na			
	vs. Cincinnati					na			
10/21	at Indianapolis				ii	na			
10/28	vs. San Diego				ii	na			
11/04					ii	na			
	BYE WEEK								
11/18	at Dallas	2	1	1	0	0.0	0	0	0
11/25	vs. Pittsburgh	2	2	0	0	0.0	0	0	0
	at Oakland	8	7	1	0	0.0	0	0	0
	vs. Kansas City	2	1	1	1	0.0	0	0	1
12/16	vs. Washington	3	3	0	0	0.0	0	0	0
12/23	at Denver				in	a			
12/30	at Pittsburgh	6	5	1	0	0.0	0	0	0
2012 t	otals:	29	23	6	1	0.0	0	0	1



2018 JACKSONVILLE JAGUARS

## COREY GRANT

2017

JAX

Career totals: 3 yrs.

30

## **COREY GRANT**

**RUNNING BACK** 5-11 203 LBS **AUBURN** BORN DECEMBER 19, 1991 OPELIKA, ALABAMA ACQ: ROOKIE FREE AGENT 2015 EXP: 4TH YEAR



TRANSACTIONS

Originally signed by Jacksonville as an undrafted rookie rookie on 5/8/15 ... Placed on injured reserve on 10/20/15

PRO (Games played/started - 33/1, 3/0)

- Fourth-year RB and kick returner
- Career totals include 414 rushing yards, 89 receiving yards and 961 kick return yards.

2017 (w/ JAX - 16/0, 3/0)

- 9/17 vs. TEN: Rushed one time for 13 yards and returned three kickoffs for 74 yards (24.7 avg.)
- 9/24 vs. BAL: Rushed six times for a team-high 75 yards, including a 58-yard fake punt and also registered one reception for 18 yards
- 10/22 at IND: Rushed six times for eight yards and caught one pass for 28 yards • 11/5 vs. CIN: Rushed four times for 18 yards and returned one kickoff for 18 yards
- 11/12 vs. LAC: Rushed once on a fake punt that he took 56 yards for a TD and returned two kickoffs for 51 yards
- 11/26 at ARI: Returned one kickoff for career-long 68 yards, which set up the game-tying TD
- 12/3 vs. IND: Returned two kickoffs for 46 yards, with a long return of 31 yards 12/10 vs. SEA: Returned two kickoffs for 37 yards
- 12/17 vs. HOU: Rushed 10 times for a team-high 69 yards and one TD ... Returned two kickoffs for 44 yards
  • 12/24 at S.F.: Returned two kickoffs for 46 yards
- 1/21 at N.E.: Caught three passes for 59 yards, rushed once for two yards and recorded two special teams tackles

- 2016 (w/ JAX 11/1)
   9/11 vs. G.B.: Posted two kick returns for 51 yards (25.5 avg.), including a long
  - 9/18 at S.D.: Posted his first career touchdown, a 15-yard reception in the fourth quarter ... Returned three kicks for 67 yards (22.3 avg.)
  - 9/25 vs. BAL: Returned three kicks for 58 yards (19.3 avg.)
  - 10/2 vs. IND: Posted four kick returns for 80 yards (20.0 avg.), including a long
  - 12/11 vs. MIN: Rushed four times for 13 yards (3.3 avg.)
  - 12/24 vs. TEN: Saw action after RBs T.J. Yeldon and Chris Ivory exited the game with injuries ... Tallied nine rushes for 27 yards (3.0 rush avg.) ... Added one reception for five yards
  - 1/1 at IND: Started at RB and ran for a career-best 122 yards on 18 carries, including a career-long touchdown run of 57 yards ... Also added two receptions for 15 yards

2015 (w/ JAX - 6/0)

Undrafted RB who had six carries for two yards and two receptions for 13 yards during his rookie campaign ... Returned eight kicks for 220 yards (27.5 avg.) ... Season cut short due to a hip injury that placed him on IR

• 9/13 vs. CAR: Recorded one kickoff return for 40 yards in NFL debut ... Also

- 9/20 vs. MIA: Had two kickoff returns for 46 yards (23.0 avg.)
- 9/27 at N.E.: Rushed twice for six yards (3.0 avg.) and returned two kicks for 41 yards (20.5 avg.), with a long of 24

  • 10/11 at T.B.: Returned three kicks for 93 yards (31.0 avg.), and long of 42

COLLEGE (at Alabama, 2010; at Auburn, 2011-14)

- Finished his career with 1,040 rushing yards, becoming the 41st 1,000-yard career rusher in school history
- Scored 11 career TDs
- Ranks seventh in school history with a 24.48-yard kick return avg.
- After transferring to Auburn, sat out the 2011 season to satisfy NCAA rules
- Redshirted as a freshman at Alabama before deciding to transfer to Auburn

- Majored in physical activity and health education with a minor in sports coaching
- Attended Opelika High School in Opelika, Ala. where he played for Head Coach Brian Blackmon
- Rated a four-star prospect by Rivals.com and Scout.com
- Also starred on the school's track team and was a two-time Alabama 6A State 100-meter champion and winner of the 2009 200-meter championship
- Son of Deborah and Ike Grant
- Twitter handle is @CoreyGranttt

स		REGUL	AR S	EASO	N CAI	REER	STAT	ISTICS				
				RUSH	ING			F	RECEIV	/ING		
YEAR	TEAM	GP/GS	N0	YDS	AVG	LG	TD	NO	YDS	AVG	LG	TD
2015	JAX	6/0	6	2	0.3	11	0	2	13	6.5	8	0
2016	JAX	11/1	32	164	5.1	57t	1	4	35	8.8	15t	1
2017	JAX	16/0	30	248	8.3	58	2	3	41	13.7	28	0
Career	totals: 3 yrs.	. 33/1	68	414	6.1	58	3	9	89	9.9	28	1

				KICK RETURI	NS	
YEAR	TEAM	NO.	YDS	AVG.	LG	TD
2015	JAX	8	220	27.5	42	0
2016	JAX	13	268	20.7	32	0
2017	JAX	19	473	24.9	68	0
Career	totals: 3 yrs.	40	961	24.0	68	0

æ			POS	TSEA	SON	CARE	ER S	TATIS	TICS					
					RUSH	ING				R	ECEI\	/ING		
YEAR	TEAM	GP	/GS	N0	YDS	AVG	LG	TD		NO	YDS	AVG	LG	TD
2017	JAX	3	/0	2	5	2.5	3	0		3	59	19.7	24	0
Career	totals: 3 yrs.	3	/0	2	5	2.5	3	0		3	59	19.7	24	0
							KICK	RETU	JRNS					
YFAR	TFAM		N	Λ.	γ	/DS	Α	VG.		- 10	G		TD	

85

21.3

25 **25** 

	CAREER HIGHS	
	GAME	SEASON
Rushes:	18 (1/1/17 at IND)	32 (2016)
Rushing yards:	122 (1/1/17 at IND)	248 (2017)
Longest rush:	58 (9/24/17 vs. BAL)	58 (2017)
Rushing TDs	1 (three times, last: 12/17/17 vs. HOU)	2(2017)
Receptions:	2 (1/1/17 at IND)	4 (2016)
Receiving yards:	28 (10/22/17 at IND)	41 (2017)
Receiving TDs:	1 (9/18/16 at S.D.)	1 (2016)
Longest reception:	28 (10/22/17 at IND)	28 (2017)
Kickoff returns:	3 (three times, last: 12/31/17 at TEN)	19 (2017)
Kickoff return yds.:	93 (10/11/15 at T.B.)	473 (2017)
Longest kick return:	68 (11/26/17 at ARI)	68 (2017)

# **COREY GRANT**

7.10	351	201	7 CA	VE DV	/ CA	VIE G	TATIO	ri e	B			
Œ		ZUI	7 GA	M 76	-GA	VIE	STATIS	IIL	2			
			R	RUSHI	NG				REC	EIVING		
DATE	GAME	NO	YDS	AVG	LG	TD	N	10	YDS	AVG	LG	TD
09/10	at Houston	0	0	0.0	-	0		0	0	0.0	-	0
09/17		1	13	13.0	13	0		0	0	0.0	-	0
09/24		6	75	12.5	58	0		1	18	18.0	18	0
10/01			9	4.5	5	0		1	-5	-5.0	-5	0
10/08		0	0	0.0	-	0		0	0	0.0	-	0
10/15		0	0	0.0	-	0		0	0	0.0	-	0
10/22	at Indianapolis BYE WEEK	6	8	1.3	7	0		1	28	28.0	28	0
11/05		4	18	4.5	11	0		0	0	0.0		0
11/12		1	56	56.0	56t	1		0	0	0.0	_	0
11/12		0	0	0.0	-	0		0	0	0.0	-	0
11/19	at Arizona	0	0	0.0	-	0		0	0	0.0	_	0
12/03		0	0	0.0	_	0		0	0	0.0	-	0
	vs. Seattle	0	0	0.0	_	0		0	0	0.0	-	0
12/17		10	69	6.9	20	1		0	0	0.0	_	0
12/24	at San Francisco	0	0	0.9	-	0		0	0	0.0	_	0
12/24	at Tennessee	0	0	0	_	0		0	0	0.0	-	0
2017 1		30	248	8.3	58	2		3	41	13.7	28	ŏ
2017	iotats.	50	40	0.5	50	-		,	71	13.7	20	3
01/07	vs. Buffalo	1	3	3.0	3	0		0	0	0.0	-	0
01/14	at Pittsburgh	0	0	0.0	-	0		0	0	0.0	-	0
01/21	at New England	1	2	2.0	2	0		3	59	19.7	24	0
Postse	ason totals:	2	5	2.5	3	0		3	59	19.7	24	0

			KIC	K RETUR	RNS	
DATE	GAME	NO.	YDS	AVG.	LG	TD
09/10	at Houston	0	0	0.0	-	0
09/17		3	74	24.7	28	0
09/24	vs. Baltimore	1	20	20.0	20	0
10/01		0	0	0.0	-	0
10/08	at Pittsburgh	0	0	0.0	-	0
	vs. LA Rams	0	0	0.0	-	0
10/22	at Indianapolis	0	0	0.0	-	0
	BYE WEEK					
	vs. Cincinatti	1	29	29.0	29	0
	vs. LA Chargers	2	51	25.5	28	0
11/19	at Cleveland	0	0	0.0	-	0
11/26	at Arizona	1	68	68.0	68	0
	vs. Indianapolis	2	46	23.0	31	0
12/10	vs. Seattle	2	37	18.5	16	0
12/17	vs. Houston	2	44	22.0	22	0
12/24	at San Francisco	2	46	23.0	26	0
	at Tennessee	3	58	19.3		0
2017 t	otals:	19	473	24.9	68	0
	vs. Buffalo	0	0	0.0	-	0
	at Pittsburgh	2	44	22.0	23	0
	at New England	2	41	20.5	25	0
Postse	ason totals:	4	85	21.3	25	0

Additional Statistics: two special teams tackles

THE PERSON NAMED IN		201	6 GAI	NE-B\	/-GAN	/E	STAT	STI	CS				
			R	USHI	NG				RE	CEIVI	NG		
DATE	GAME	NO	YDS	AVG	LG	TD		NO	YDS	AVG	LG	TD	
09/11	vs. Green Bay	0	0	0.0	0	0		0	0	0.0	-	0	
09/18	at San Diego	0	0	0.0	0	0		1	15	15.0	15t	1	
09/25	vs. Baltimore	0	0	0.0	0	0		0	0	0.0	-	0	
10/02		0	0	0.0	0	0		0	0	0.0	_	0	
,	BYE WEEK												
10/16	at Chicago						ina						
	vs. Oakland						ina						
10/27	at Tennessee						ina						
11/06	at Kansas City						ina						
11/13	vs. Houston						ina						
11/20	at Detroit	0	0	0.0	0	0		0	0	0.0	-	0	
11/27	at Buffalo	0	0	0.0	0	0		0	0	0.0	-	0	
12/04	vs. Denver	1	2	2.0	2	0		0	0	0.0	_	0	
12/11	vs. Minnesota	4	13	3.3	9	0		0	0	0.0	-	0	
12/18		0	0	0	0	0		0	0	0.0	-	0	
12/24	vs. Tennessee	9	27	3.0	8	0		1	5	5.0	5	0	
01/01	at Indianapolis	18	122	6.8	57t	1		2	15	7.5	13	0	
2016 t		32	164	5.1	57t	1		4	35	8.8	15t	1	

				KICK RETURNS						
	DATE	GAME	NO.	YDS	AVG.	LG	TD			
	09/11	vs. Green Bay	2	51	25.5	32	0			
	09/18	at San Diego	3	67	22.3	24	0			
	09/25	vs. Baltimore	3	58	19.3	25	0			
	10/02	vs. Indianapolis BYE WEEK	4	80	20.0	28	0			
	10/16	at Chicago			ina					
	10/23	vs. Oakland			ina					
10/27 at Tennessee					ina					
	11/06	at Kansas City			ina					
	11/13	vs. Houston			ina					
	11/20	at Detroit	0	0	0.0	-	0			
	11/27	at Buffalo	1	12	13.0	13	0			
	12/04	vs. Denver	0	0	0.0	-	0			
	12/11	vs. Minnesota	0	0	0.0	-	0			
	12/18	at Houston	0	0	0.0	-	0			
	12/24	vs. Tennessee	0	0	0.0	-	0			
	01/01	at Indianapolis	0	0	0.0	-	0			
	2016 to	otals:	13	268	20.7	32	0			

# **COREY GRANT**

	2015 GAME-BY-GAME STATISTICS											
			RUS	HING			RECEIVING					
DATE	GAME	N0	YDS	AVG	LG	TD	NO YDS AVG LG TD					
09/13	vs. Carolina	0	0	0.0	-	0	1 5 5.0 5 0					
09/20	vs. Miami	1	1	1.0	1	0	0 0 0.0 - 0					
09/27		2	6	3.0	4	0	1 8 8.0 8 0					
10/04	at Indianapolis	0	0	0.0	-	0	0 0 0.0 - 0					
10/11		2	-6	-3.0	11	0	0 0 0.0 - 0					
10/18		1	1	1.0	1	0	0 0 0.0 - 0					
10/25	vs. Buffalo BYE WEEK					IR						
11/08	at N.Y. Jets					IR						
11/15						ĪR						
11/19						IR						
11/29						ĪR						
12/06						ĪR						
12/13						IR						
12/20	vs. Atlanta					IR						
12/27	at New Orleans					IR						
01/03	at Houston					IR						
2015 t		6	2	0.3	11	0	2 13 6.5 8 0					

				KICK F	RETURN	S
DATE	GAME	NO.	YDS	AVG.	LG	TD
09/13	vs. Carolina	1	40	40.0	40	0
09/20	vs. Miami	2	46	23.0	24	0
09/27	at New England	2	41	20.5	24	0
10/04	at Indianapolis	0	0	0.0	-	0
10/11	at Tampa Bay	3	93	31.0	42	0
10/18	vs. Houston	0	0	0.0	-	0
10/25	vs. Buffalo			IR		
	BYE WEEK					
11/08	at N.Y. Jets			IR		
11/15	at Baltimore			IR		
11/19	vs. Tennessee			IR		
11/29	vs. San Diego			IR		
12/06	at Tennessee			IR		
12/13	vs. Indianapolis			IR		
12/20	vs. Atlanta			IR		
12/27	at New Orleans			IR		
01/03	at Houston			IR		
2015 to	otals:	8	220	27.5	42	0

## RASHAD GREENE SR.

## RASHAD GREENE SR. WIDE RECEIVER 5-11 186 LBS

FLORIDA STATE BORN SEPTEMBER 23, 1992 ALBANY, GEORGIA ACQ: FIFTH ROUND OF 2015 DRAFT (139TH)



TRANSACTIONS

Originally drafted by Jacksonville in the fifth round (139th overall) of the 2015 draft ... Placed on reserve/injured-designated to return ... Activated to 53-man roster on 11/18/15 ... Placed on injured reserve on 12/3/16 ... Placed on injured/reserve on

EXP: 4TH YEAR

PRO (Games played/started - 17/0)
Third-year WR has also seen action as the team's punt returner

Spent the 2017 season on injured/reserve list

2016 (w/ JAX - 8/0)

- 9/11 vs. G.B.: Had one catch for nine yards and one punt return for 14 yards • 9/18 at S.D.: Recorded one reception for seven yards and two punt returns for
- 9/25 vs. BAL: Returned five punts for 51 yards (10.2 avg.), with a season-long
- 42-yard return
- 10/2 vs. IND: Had one reception for eight yards and two punt returns for 12 yards • 10/23 vs. OAK: Had two receptions for eight yards and five punt returns for 20
- 11/13 vs. HOU: Returned two punts for 11 yards
- 11/20 at DET: Returned two punts for three yards
- 11/27 at BUF: Returned two punts for 10 yards

2015 (w/ JAX - 9/0)
Appeared in nine games during rookie season and recorded 19 receptions for 93 yards (4.9 avg.) and two TDs ... Registered 18 punt returns for 301 yards (16.7 avg.) and one TD ... His 16.7 average set a single season punt return average record (min. 15 attempts)

- 9/13 vs. CAR: Made his NFL debut and had a team-high seven receptions for 28 yards (4.0 avg.) and recorded first NFL TD on a 6-yard reception in the second
- 11/19 vs. TEN: Returned from IR-designated return list and had one reception for two yards (2.0 rec. avg.) ... Returned two punts for 76 yards (38.0 avg.), including a 63-yard return (sixth-longest in franchise history) in the fourth quarter to set up the team's game-winning touchdown
  • 12/6 at TEN: Had two receptions for 15 yards (7.5 rec. avg.) and his second
- career TD ... Posted one punt return for 14 yards
- 12/13 vs. IND: Recorded one reception for 18 yards ... Returned two punts, including a 73-yard runback for a touchdown in the third quarter, the fourth-longest punt return in franchise history and the first punt returned for a TD since 2010 (Mike Thomas, 12/18/10 at Indianapolis)

### COLLEGE (at Florida State, 2011-14)

- Four-year letterman who made 43 career starts
   Two-time first-team All-ACC Selection as a junior and senior
- Holds school record for career receptions (270), career receiving yards (3,830) and consecutive games with a reception (43)
- His 3,830 career receiving yards are the most in ACC history
- Recorded 29 career receiving TDs

- Attended national powerhouse St. Thomas Aquinas (Fort Lauderdale, Fla.) High School where he played for Head Coach George Smith
- Ranked as a four-star WR and the No. 10 WR by Scout.com, No. 20 by 247Sports and No. 29 by Rivals.com
- Totaled 43 receptions for 943 yards (21.9 yards per catch) with 13 TDs as a senior • Caught six passes for 148 yards and two TDs in the 2010 Class 5A State title game
- -- including a title-clinching 74-yard pass in the fourth quarter as St. Thomas Aquinas defeated Tampa Plant, 29-7, and finished with a No. 3 national ranking
- Also starred as a standout on the team's track & field team
- Twitter handle is @RG80\_

		REGULAR	SEASON	CAREE	R STATIS	TICS							
<b>Y</b> -	RECEIVING												
YEAR	TEAM	GP/GS	RECs	YDS	AVG.	LG	TD						
2015	JAX	9/0	19	93	4.9	18	2						
2016	JAX	8/0	5	32	6.4	9	0						
2017	JAX	,		IR									
NFL totals: 2 yrs.		17/0	24	125	5.2	18	2						
	PUNT RETURNS												
					-								
YEAR	TEAM	GP/GS	NO	FC	YDS	AVG.	LG	TD					
2015	JAX	9/0	18	8	301	16.7	73t	1					
2016	JAX	8/0	21	3	131	6.3	42	0					
2017	JAX	٥, ٥		ĪR	101	0.5		·					
NFL totals: 2 yrs.		17/0	39	13	432	11.0	73t	1					
	<b>.</b>	/-						_					

	CAREER HIGHS	
	GAME	<u>SEASON</u>
Receptions:	7 (9/13/15 vs. CAR)	19 (2015)
Receiving yards:	28 (9/13/15 vs. CAR)	93 (2015)
Receiving touchdowns:	1 (two times, last: 12/6/15 at TEN)	2 (2015)
Longest reception:	18 (12/13/15 vs. IND)	18 (2015)
Punt returns:	5 (9/25/16 vs. BAL)	18 (2015)
Punt return yards:	76 (11/19/15 vs. TEN)	301 (2015)
Punt return touchdowns:	1 (12/13/15 vs. IND)	1 (2015)
Longest punt return:	73t (12/13/15 vs. IND)	73t (2015)

ই	2016 GAME-BY-GAME STATISTICS RECEIVING										
DATE	OPP	RECs	YDS	AVG.	LG	TD					
09/11	vs. Green Bay	1	9	9.0	9	0					
09/18	at San Diego	1	7	7.0	7	0					
09/25	vs. Baltimore	0	0	0.0	0	0					
10/02	vs. Indianapolis BYE WEEK	1	8	8.0	8	0					
10/16	at Chicago			ina							
10/23	vs. Oakland	2	8	4.0	5	0					
10/27 11/06	at Tennessee at Kansas City			ina ina							
11/13	vs. Houston	0	0	0.0	0	0					
11/20	at Detroit	0	0	0.0	0	0					
11/27 12/04 12/11 12/18	at Buffalo vs. Denver vs. Minnesota at Houston	0	0	0.0 IR IR IR	0	0					
12/24 01/01	vs. Tennessee at Indianapolis			IR IR							
2016 to	tals:	5	32	6.4	9	0					

	PUNT RETURN												
DATE	OPP	NO.	YDS	AVG.	LG	TD							
09/11	vs. Green Bay	1	14	14.0	14	0							
09/18	at San Diego	2	9	4.5	8	0							
09/25	vs. Baltimore	5	51	10.2	42	0							
10/02	vs. Indianapolis BYE WEEK	2	12	6.0	12	0							
10/16	at Chicago			ina									
10/23	vs. Oakland	5	20	4.0	8	0							
10/27	at Tennessee			ina									
11/06	at Kansas City			ina									
11/13	vs. Houston	2	11	5.5	12	0							
11/20	at Detroit	2	3	1.5	3	0							
11/27	at Buffalo	2	10	5.0	10	0							
12/04	vs. Denver			IR									
12/11	vs. Minnesota			IR									
12/18	at Houston			IR									
12/24	vs. Tennessee			IR									
01/01	at Indianapolis			IR									
2016 to		21	131	6.3	42	0							

# RASHAD GREENE SR.

÷.	20	115 GAME-I	BY-GAME S	STATISTICS								
	,	RE	CEIVING									
DATE	OPP	RECs	YDS	AVG.	LG	TD						
09/13	vs. Carolina	7	28	4.0	6	1						
09/20	vs. Miami	2	7	3.5	7	0						
09/27	at New England											
10/04	at Indianapolis											
10/11 10/18	at Tampa Bay vs. Houston											
10/18	vs. Buffalo											
10/23	BYE WEEK											
11/08	at N.Y. Jets											
11/15	at Baltimore											
11/19	vs. Tennessee	1	2	2.0	2	0						
11/29	vs. San Diego	3	17	5.7	8	0						
12/06	at Tennessee	2	15	7.5	13	1						
12/13 12/20	vs. Indianapolis vs. Atlanta	1 1	18 -1	18.0 -1.0	18 -1	0						
12/27	at New Orleans	1	2	2.0	2	0						
01/03	at Houston	1	5	5.0	5	Ö						
2015 t	otals:	19	93	4.9	18	2						
		PUN	IT RETURN									
DATE	OPP	NO.	YDS	AVG.	LG	TD						
09/13	vs. Carolina	<u>NU.</u>	9	9.0	9	<u> </u>						
09/20	vs. Miami	2	30	15.0	24	0						
09/27	at New England											
10/04	at Indianapolis											
10/11	at Tampa Bay											
10/18	vs. Houston											
10/25	vs. Buffalo BYE WEEK											
11/08	at N.Y. Jets											
11/15	at Baltimore											
11/19	vs. Tennessee	2	76	38.0	63	0						
11/29	vs. San Diego	3	28	9.3	15	0						
12/06	at Tennessee	1	14	14.0	14	0						
12/13	vs. Indianapolis	2	73	36.5	73t	1						
12/13						_						
12/20	vs. Atlanta	2	17	8.5	17	0						
12/20 12/27	vs. Atlanta at New Orleans	2 1	4	4.0	4	0						
12/20	vs. Atlanta at New Orleans at Houston	2										

## DAVID GRINNAGE



 $\frac{\textbf{TRANSACTIONS}}{\textbf{Originally signed by Green Bay as an undrafted rookie on 5/6/16 ... Waived/injured by Green Bay on 5/9/17 ... Signed with Jacksonville on 8/14/17 ... Waived on 9/2/17 ... Signed to the practice squad by Jacksonville on 9/3/17 ...$ 

### PRO (Games played/started - ps)

Spent the 2017 season on the team's practice squad

### COLLEGE (at North Carolina State, 2012-15)

- Three-year lettermanCaught 67 career passes for 798 yards and nine TDs

- Attended Neward High School (Del.)
- First-team all-state as a tight end and all-conference as a TE and DE and was also a Blue/Gold all-star selection

## **DJ HAYDEN**



**TRANSACTIONS** 

Originally drafted by Oakland in the first round (12th overall) of the 2013 NFL Draft ... Signed by Detroit on 2/10/17 ... Signed by Jacksonville on 3/14/18

PRO (Games played/started - 61/26)

Career totals include 220 tackles (195 solo), 1.5 sacks, seven tackles for a loss, three INTs, 35 passes defensed, three forced fumbles and two fumble recoveries

2017 (w/ DET - 16/1)
Appeared in 16 games with one start totaling 42 tackles (35 solo), nine passes defensed, one tackle for a loss and half a sack

- 10/15 at N.O.: Totaled six tackles (four solo) and one pass defensed
- 12/15 vs. CHI: Recorded five solo tackles and one pass defensed

2016 (w/ OAK- 11/2)

Saw action in 11 games with two starts and recorded 37 tackles (32 solo), two tackles for a loss, six passes defensed and one forced fumble ... Spent the final five weeks of the season on injured/reserve

- 10/2 at BAL: Recorded six tackles (four solo) and one pass defensed
- 10/30 at T.B.: Totaled four solo tackles and two passes defensed

2015 (w/ OAK - 16/13)
Played in all 16 games, starting 13 and recorded a career-high 70 tackles (64 solo), one sack, one INT, seven passes defensed and one forced fumble
• 9/20 vs. BAL: Recorded six tackles (four solo) and two passes defensed

- 10/25 at S.D.: Tallied ten solo tackles, one INT, one pass defensed and one
- forced fumble
- 11/8 at PIT: Recorded a career-high 13 tackles (11 solo)
- 12/24 vs. S.D.: Totaled five solo tackles and two passes defensed

2014 (w/ OAK - 10/8)

Began the season on the physically unable to perform list (foot), but returned in Week 8 and appeared in 10 games with eight starts totaling 45 tackles (37 solo), one INT, and 16 passes defensed ... Had five games with 2+ passes defensed

- 11/2 at SEA: Recorded six tackles (three solo) and a career-high four passes defensed
- 11/9 vs. DEN: Recorded two solo tackles, one INT and two passes defensed
- 11/16 at S.D.: Totaled seven tackles (six solo) and one pass defensed
- 12/28 at DEN: Registered six tackles (five solo) and three passes defensed

2013 (w/ OAK - 8/2)

Saw action in Weeks 1-9, before missing two games with a groin injury and eventually spending the last six weeks of the season on injured/reserve ... In eight games with two starts, totaled 29 tackles (23 solo), one INT, two passes defensed and one forced

• 9/15 vs. JAX: Recorded six tackles (five solo) and one pass defensed

- COLLEGE (at Houston, 2011-12; Navarro College, 2009-10)

   Played two seasons at the University of Houston after spending time at Navarro Junior College (Corsicana, Texas)
- Played in 22 games with 21 starts at Houston and recorded 127 tackles (90 solo), six INTs, one sack, 11 tackles for loss, six forced fumbles, three fumble recoveries and 19 passes defensed
- Earned First Team All-Conference USA in 2012
- Earned Second Team All-Conference USA in 2011 and also was named Conference USA Defensive Newcomer of the Year

Attended Fort Bend Elkins High School (Missouri City, Texas)

(4)		REGUL	AR SEA	SON C	AREER	STATISTIC	S:			
YEAR	TEAM	GP/GS	TKL	S0L0	ASST	SACKS	FF	FR	PD	INT
2013	OAK	8/2	24	22	2	0.0	1	0	2	1
2014	OAK	10/8	47	42	5	0.0	0	0	10	1
2015	OAK	16/13	70	64	6	1.0	1	0	8	1
2016	OAK	11/2	37	32	5	0.0	1	0	6	0
2017	DET	16/1	42	35	7	0.5	0	2	9	0
NFL tot	als: 5 yrs.	61/26	220	195	25	1.5	3	2	35	3

CE THE STATE OF TH	CAKEEK HIGHS	
	GAME	<u>SEASON</u>
Tackles:	13 (11/8/15 at PIT)	70 (2015)
Sacks:	1.0 (11/1/15 vs. NYJ)	1.0 (2015)
Passes defensed:	4 (11/2/14 at SEA)	10 (2014)
Forced fumbles:	1 (three times; last: 9/11/16 vs. N.O.)	1 (2013, '15, '16)
Fumble recoveries:	1 (twice, last: 12/10/17 vs. T.B.)	2 (2017)

स	2017 GAME-BY-GAME STATISTICS												
DATE	OPP.	TKL	S0L0	ASST	INT	SACKS	FF	FR	PD				
09/10	vs. Arizona	3	3	0	0	0.0	0	0	0				
09/18	at N.Y. Giants	0	0	0	0	0.0	0	0	1				
09/24	at Atlanta	5	3	2	0	0.0	0	0	0				
10/01	at Minnesota	2	2	0	0	0.0	0	0	0				
10/08	vs. Carolina	2	2	0	0	0.0	0	0	1				
10/15	at New Orleans	6	4	2	0	0.0	0	0	1				
	BYE WEEK												
10/29	vs. Pittsburgh	0	0	0	0	0.0	0	0	0				
11/06	at Green Bay	3	3	0	0	0.0	0	0	1				
11/12	vs. Cleveland	2	1	1	0	0.0	0	0	1				
11/19	at Chicago	1	0	1	0	0.0	0	1	0				
11/26	vs. Minnesota	6	6	0	0	0.0	0	0	0				
12/03	at Baltimore	1	1	0	0	0.0	0	0	1				
12/10	at Tampa Bay	2	1	1	0	0.5	0	1	0				
12/16	vs. Chicago	5	5	0	0	0.0	0	0	1				
12/24	at Cincinnati	1	1	0	0	0.0	0	0	1				
12/31	vs. Green Bay	3	3	0	0	0.0	0	0	1				
2017 t	otals:	42	35	7	0	0.5	0	2	9				

स	2016 GAME-BY-GAME STATISTICS											
DATE	OPP.	TKL	S0L0	ASST	INT	SACKS	FF	FR	PD			
09/12	at New Orleans	5	4	1	0	0.0	1	0	0			
09/18	vs. Atlanta	2	2	0	0	0.0	0	0	0			
09/25	at Tennessee	4	3	1	0	0.0	0	0	0			
10/02	at Baltimore	6	4	2	0	0.0	0	0	1			
10/09	vs. San Diego	2	1	1	0	0.0	0	0	0			
10/16	vs. Kansas City	1	1	0	0	0.0	0	0	0			
10/23	at Jacksonville	5	5	0	0	0.0	0	0	0			
10/30	at Tampa Bay	4	4	0	0	0.0	0	0	2			
11/06	vs. Denver BYE WEEK	2	2	0	0	0.0	0	0	1			
11/21	vs. Houston	4	4	0	0	0.0	0	0	1			
11/27	vs. Carolina	2	2	0	0	0.0	0	0	1			
	vs. Buffalo				IR							
	at Kansas City				IR							
12/18	at San Diego				IR							
12/24	vs. Indianapolis				IR							
01/01	at Denver				IR							
2016 t	otals:	37	32	5	0	0.0	1	0	6			

# DJ HAYDEN

		2015 G	AME-BY	-GAME S	STATIS	TICS			
DATE	OPP.	TKL	SOLO	ASST	INT	SACKS	FF	FR	PD
09/13	vs. Cincinnati	4	3	1	0	0.0	0	0	0
09/20	vs. Baltimore	6	4	2	0	0.0	0	0	2
09/27	at Cleveland	4	3	1	0	0.0	0	0	1
10/04	at Chicago	4	4	0	0	0.0	0	0	0
10/11	vs. Denver	5	5	0	0	0.0	0	0	0
. B\	/E WEEK								
10/25	at San Diego	10	10	0	1	0.0	1	0	1
11/01		3	3	0	0	1.0	0	0	1
11/08	at Pittsburgh	13	11	2	0	0.0	0	0	0
11/15	vs. Minnesota	3	3	0	0	0.0	0	0	0
11/22	at Detroit	4	4	0	0	0.0	0	0	0
11/29	at Tennessee	0	0	0	0	0.0	0	0	0
12/06	vs. Kansas City	2	2	0	0	0.0	0	0	0
12/13	at Denver	2 3	3	0	0	0.0	0	0	0
	vs. Green Bay	3	3	0	0	0.0	0	0	0
12/27	vs. San Diego	5	5	0	0	0.0	0	0	2
01/03	at Kansas City	1	1	0	0	0.0	0	0	0
2015 t	otals:	70	64	6	1	1.0	1	0	7

	2	014 G	AME-BY	-GAME S	STATIS	TICS			
DATE	OPP.	TKL	SOLO	ASST	INT	SACKS	FF	FR	PD
09/07	at N.Y. Jets		Р	UP (Foot	:)				
09/14	vs. Houston		Р	UP (Foot	<u>:</u> )				
09/21	at New England		Р	UP (Foot	:)				
9/28	vs. Miami		P	UP (Foot	:)				
·	BYE WEEK			,	•				
10/12	vs. San Diego		Р	UP (Foot	:)				
10/19	vs. Arizona		Р	UP (Foot	:)				
10/26	at Cleveland	0	0	Ò	0	0.0	0	0	0
11/02	at Seattle	7	5	2	0	0.0	0	0	2
11/09	vs. Denver	3	3	0	1	0.0	0	0	3
11/16	at San Diego	6	6	0	0	0.0	0	0	0
11/20	vs. Kansas City	3	3	0	0	0.0	0	0	1
11/30	at St. Louis	6	5	1	0	0.0	0	0	0
12/07	vs. San Francisco	5	5	0	0	0.0	0	0	0
12/14	at Kansas City	4	4	0	0	0.0	0	0	0
12/21	vs. Buffalo	6	6	0	0	0.0	0	0	1
12/28	at Denver	7	4	3	0	0.0	0	0	3
2014 t	otals:	47	41	6	1	0.0	0	0	10

Additional statistics: seven special teams tackles

H	2013 GAME-BY-GAME STATISTICS											
DATE	OPP.	TKL	SOLO	ASST	INT	SACKS	FF	FR	PD			
09/08		3	3	0	0	0.0	0	0	0			
09/15	vs. Jacksonville	5	5	0	0	0.0	0	0	1			
09/23	at Denver	2	2	0	0	0.0	0	0	0			
09/29	vs. Washington	0	0	0	0	0.0	0	0	0			
10/06	vs. San Diego	6	4	2	1	0.0	0	0	1			
	at Kansas City	2	2	0	0	0.0	1	0	0			
	YE WEEK											
	vs. Pittsburgh	5	5	0	0	0.0	0	0	0			
11/03	vs. Philadelphia	1	1	0	0	0.0	0	0	0			
11/10	at N.Y. Giants				Inactive							
	at Houston				Inactive							
11/24	vs. Tennessee				IR							
11/28	at Dallas				IR							
12/08	at N.Y. Jets				IR							
12/15	vs. Kansas City				IR							
12/22	at San Diego				IR							
<u>12/29</u>	vs. Denver				IR							
2013 t	otals:	24	22	2	1	0.0	1	0	2			

## **MYLES JACK**

**MYLES JACK** LINEBACKER 6-1 244 LBS BORN SEPTEMBER 3, 1995 SCOTTSDALE, ARIZONA ACQ: SECOND ROUND OF 2016 DRAFT (36TH) EXP: 3RD YEAR



Originally drafted by Jacksonville in the second round (36th overall) of the 2016 draft on choice obtained from Baltimore for Jaguars' second (38th overall)- and fifth (146th overall)-round choices

### PRO (Games played/started - 32/26, 3/3)

- Made his NFL and Jaguars debut in the team's season opener in 2016
- Career totals include 112 tackles, 2.5 sacks and five PDs

2017 (w/ JAX - 16/16, 3/3)
Regularly started at SLB, but played all three LB positions throughout the course of the vear

- 9/10 at HOU: Started at SLB and led the team with 14 tackles (eight solo) and also had one tackle for a loss
- 9/17 vs. TEN: Tied for second on the team with six tackles (five solo) and also recorded one sack, one tackle for a loss and a quarterback hit
- 10/1 at NYJ: Second on the team with nine tackles (eight solo) and also recorded one tackle for a loss and one fumble recovery, which he returned 81 yards for his first career touchdown
- 10/8 at PIT: Started at SLB and recorded nine tackles (five solo)
- 10/15 vs LAR: Started at SLB and recorded six tackles (five solo) and one tackle
- 10/22 at IND: Finished second on the team with eight tackles (four solo) and also recorded one sack and one pass defensed
- 11/12 vs. LAC: Tied for the team-lead in tackles with nine tackles (eight solo) and recorded one tackle for a loss
- 12/10 vs. SEA: Started at SLB and recorded six tackles (five solo)
- 1/7 vs. BUF: Started at SLB and recorded six tackles (five solo), one sack, one tackle for a loss and two passes defensed
- 1/14 at PIT: Started at SLB and recorded six tackles (five solo), one tackle for a loss, one INT and one pass defensed
- 1/21 at N.E.: Started at SLB and recorded seven tackles (six solo) and one forced fumble, which he also recovered

#### 2016 (w/ JAX - 16/10)

Played in all 16 games starting at OTTO in 10 his rookie ... Totaled 22 tackles (16 solo) to rank tied for 12th on the team in tackles

- 9/11 vs. G.B.: Played in 12 snaps on special teams in NFL and team debut
- 9/18 at S.D.: Saw action at LB, making two solo tackles, and on special teams
- 10/2 vs. IND: Earned his first career start at OTTO and made four tackles (three solo) and one pass defensed

- COLLEGE (at UCLA, 2013-15)
   Saw action on both sides of the ball in 29 career games and totaled 178 tackles (116 solo), 15 tackles for a loss, 23 passes defensed and two fumble recoveries defensively,
- while rushing 68 times for 387 yards and 11 TDs
   Started all 13 games at LB in 2014 and was second on the team with 88 tackles, eight for loss and seven passes defended, while rushing 28 times for 113 yards and three TDs
- Second-team All-Pac 12 in 2014
   Named both Offensive and Defensive Freshman of the Year in the Pac-12 by the coaches after posting 75 tackles, 11 passes defensed and two INTs, while rushing for 267 yards and seven TDs on 38 attempts
- Finalist for the Paul Hornung Award as the nation's most versatile player in 2013

- A four-star recruit from Bellevue (Wash.) High School, according to both scout.com and rivals.com
- Ranked as the nation's No. 4 OLB and No. 1 in the west
- Also played running back in high school for an offense that averaged more than 46 points per game his senior season
- Selected to play in the U.S. Army All-American game, where he posted five tackles
- Earned letters in track (three) and basketball (one)
- Son of H. David Jack and La Sonjia (Fisher) Jack
- Has one brother, Jahlen
- Twitter handle is @MylesJack

		REG	ULAR	SEASO	IN CAI	REER ST	ATIS					
YEAR	TEAM	GP/GS	TKL	SOLO	ASST	SACKS	FF	FR	PD	TFL	INT	
2016	JAX	16/10	22	16	6	0.5	0	0	2	1	0	
2017	JAX	16/16	90	66	24	2.0	0	1	3	5	0	
NFL to	otals: 2 yr.	32/26	112	82	30	2.5	0	1	5	6	0	

POSTSEASON CAREER STATISTICS  YEAR TEAM GP/GS TKL SOLO ASST SACKS FF FR PD TFL INT												
YEAR	TEAM	GP/GS	TKL	S0L0	ASST	SACKS	FF	FR	PD	TFL	INT	
2017	JAX	3/3	19	16	3	1.0	1	1	3	2	1	
NFL to	tals: 2 yr.	3/3	19	16	3	1.0	1	1	3	2	1	

CE THE	CAKEEK HIGHS	
	GAME	<u>SEASON</u>
Tackles:	14 (9/11/17 at HOU)	90 (2017)
Sacks:	1.0 (9/17/17 vs. TEN)	2.0 (2017)
Fumble recoveries:	1 (10/1/17 at NYJ)	1 (2017)
Passes defensed:	1 (five times, last: 12/17/17 vs. HOU)	3 (2017)

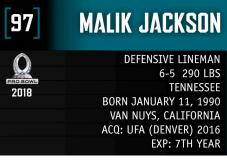
1		2017	GAME	-BY-GA	ME S	ITEITATE	S				
DATE	OPP	TKL	SOLO	ASST	ST	SACKS	FF	FR	PD	TFL	INT
09/10	at Houston	14	8	6	0	0.0	0	0	0	1	0
09/17	vs. Tennessee	6	5	1	0	1.0	0	0	0	1	0
09/24	vs. Baltimore	4	4	0	0	0.0	0	0	0	0	0
10/01	at New York Jets		8	1	0	0.0	0	1	0	1	0
10/08	at Pittsburgh	9	5	4	0	0.0	0	0	0	0	0
10/15	vs. LA Rams	6	5	1	0	0.0	0	0	0	1	0
10/22	at Indianapolis	8	4	4	0	1.0	0	0	1	0	0
	BYE WEEK										
11/05	vs. Cincinnati	1	1	0	0	0.0	0	0	0	0	0
11/12	vs. LA Chargers	9	8	1	0	0.0	0	0	0	1	0
11/19	at Cleveland	2	1	1	0	0.0	0	0	1	0	0
	at Arizona	3 5	3	0	0	0.0	0	0	0	0	0
12/03	vs. Indianapolis		3	2	0	0.0	0	0	0	0	0
	vs. Seattle	6	5	1	0	0.0	0	0	0	0	0
	vs. Houston	2	1	1	0	0.0	0	0	1	0	0
12/24	at San Francisco	3	3	0	0	0.0	0	0	0	0	0
12/31	at Tennessee	3	2	1	0	0.0	0	0	0	0	<u>0</u>
2017 t	otals:	90	66	24	0	2.0	0	1	3	5	0
04 /07	D (C )	_	-		_	4.0	•		•		•
01/07	vs. Buffalo	6	5	1	0	1.0	0	0	3	1	0
01/14	at Pittsburgh	6	5	1	0	0.0	0	0	0	1	1
01/21	at New England	7	6	1	0	0.0	_1_	_1_	0	0	0 <b>1</b>
Postse	ason totals:	19	16	3	0	1.0	1	1	3	2	1

E.		2016 G	AME-BY	/-GAME	STAT	ISTICS				
DATE	OPP	TKL	S0L0	ASST	ST	SACKS	FF	FR	PD	TFL
09/11	vs. Green Bay	0	0	0	0	0.0	0	0	0	0
	at San Diego	2	2	0	0	0.0	0	0	0	0
09/25	vs. Baltimore	0	0	0	0	0.0	0	0	0	0
10/02	vs. Indianapolis	4	3	1	0	0.0	0	0	1	0
	BYE WEEK									
10/16	at Chicago	1	1	0	0	0.0	0	0	0	0
10/23	vs. Oakland	1	1	0	0	0.0	0	0	0	0
10/27	at Tennessee	0	0	0	0	0.0	0	0	0	0
	at Kansas City	1	1	0	0	0.0	0	0	0	0
	vs. Houston	2	2	0	0	0.0	0	0	0	0
	at Detroit	3	2	1	0	0.0	0	0	0	1
11/27	at Buffalo	5	2	3	0	0.5	0	0	0	0
12/04	vs. Denver	1	1	0	0	0.0	0	0	0	0
	vs. Minnesota	1	0	1	0	0.0	0	0	0	0
	at Houston	1	1	0	0	0.0	0	0	0	0
12/24	vs. Tennessee	0	0	0	0	0.0	0	0	0	0
01/01	at Indianapolis	0	0	0	0	0.0	0	0	1	0
2016 t	otals:	22	16	6	0	0.5	0	0	2	1

## **MYLES JACK COMMUNITY IMPACT**

- Jack loves animals and has visited the Jacksonville Humane Society on multiple occasions. He also wore cleats to support animal rights during the NFL's "My Cleats, My Cause" campaign.
- In May 2018, Jack visited Mexico with teammate **Tommy Bohanon** to promote youth health and fitness alongisde NFL Play 60. In June 2018, the third-year linebacker hosted a youth football camp in Dacula,

## MALIK JACKSON





Originally selected by Denver in the fifth round (137th overall) of the 2012 NFL Draft ... Signed by Jacksonville as an unrestricted free agent on 3/10/16

- PRO (Games played/started 94/56, 11/10)
   Sixth-year DL oined the Jaguars after spending four years in Denver
- Earned first career Pro Bowl nod in 2017
- Has recorded 29 tackles (22 solo), three passes defensed, two forced fumbles, two sacks and one fumble recovery in 11 playoff games
- Walter Payton Man of the Year and Salute to Service nominee for the team in 2017

## 2017 (w/ JAX - 16/16, 3/3)

- 9/10 at HOU: Started at DT and recorded three solo tackles, one sack, one tackle for a loss and one pass defensed
- 9/24 vs. BAL: Started at DT and recorded two tackles (one solo) and a half of a
- 10/15 vs LAR: Started at DT and recorded three solo tackles
- 10/22 at IND: Started at DT and recorded three tackles (two solo), 1.5 sacks and one forced fumble
- 11/5 vs. CIN: Started at DT and recorded two solo tackles, one sack and one tackle for a loss
- 11/12 vs. LAC: Started at DT and recorded four tackles (three solo), one tackle for a loss and one forced fumble
- 11/19 at CLE: Started at DT and recorded two solo tackles, one sack and two tackles for a loss
- 12/3 vs. IND: Started at DT and recorded two tackles (one solo), one sack, one tackle for a loss and one pass defensed
- 12/10 vs. SEA: Started at DT and recorded three tackles, one sack, his career-high seventh of the season, and two tackles for a loss
- 12/17 vs. HOU: Started at DT and recorded one solo tackle, one sack and a forced fumble
- 12/24 at S.F.: Started at DT and recorded three solo tackles, one tackle for a loss and one pass defensed
- 12/31 at TEN: Started at DT and recorded five tackles (four solo)
- 1/7 vs. BUF: Started at DT and recorded one solo tackle, one sack, one tackle for a loss and one pass defensed
- 1/14 at PIT: Started at DT and recorded six tackles (four solo) and one tackle for a loss
- 1/21 at N.E.: Started at DT and recorded one solo tackle and one tackle for a loss

2016 (w/ JAX - 16/16)
Started all 16 games at DT ... Led the team in passes defensed (19) and ranked the fifth-most in the NFL among defensive linemen ... Totaled the second-most tackles for loss (11) and sacks (6.5)

- 9/11 vs. G.B.: Started at DT in his Jaguars debut
- 9/18 at S.D.: Started at DT and made two tackles (one solo), including one tackle for loss
- 9/25 vs. BAL: Registered his first sack of the season and first sack as a Jaguar • 10/2 vs. IND: Posted a season-high five solo tackles, including one tackle for
- 10/16 at CHI: Started at DT and made three tackles, including one tackle for loss
   11/6 at K.C.: Started at DT, making one tackle and was credited with 0.5 sack
   11/13 vs. HOU: Started at DT and made four solo tackles

- 11/20 at DET: Started at DT and tallied two tackles (one solo) and one sack
- 11/27 at BUF: Started at DT and made five tackles (four solo), including 2.0 sacks • 12/11 vs. MIN: Started at DT and made one solo tackle and one fumble recovery
- 12/18 at HOU: Started at DT and recorded three tackles (one solo), one tackle for a loss and one pass defensed
- 12/24 vs. TEN: Tallied one tackle for loss and one pass defensed
- 1/1 at IND: Started at DT and tallied two solo tackles, tied a career-high with 2.0 sacks and also registered two tackles for a loss

2015 (w/ DEN - 16/16, 3/3)
Started all 16 games for the first time in his career, finishing with a career-high 45 tackles (34 solo), 5.0 sacks and a career-best seven passes defensed ... Started all three of Denver's postseason contests and tallied nine tackles (eight solo) and a fumble recovery for a TD in Super Bowl 50

- 9/17 vs. K.C.: Finished with three tackles, one sack and one pass defensed that led to CB Chris Harris Jr.'s interception at the Broncos' 10-yard line
- 9/27 at DET: Posted three tackles, one fumble recovery and 0.5 sacks
- 10/11 at OAK: Registered six tackles (five solo) and one sack
- 10/18 at CLE: Posted four tackles (three solo), two tackles for loss and one sack
- 12/20 at PIT: Tallied five tackles (four solo) and 1.5 sacks
- 2/7 vs. CAR (Super Bowl 50): Recorded five tackles (five solo) and recovered a fumble in the end zone, marking the seventh fumble recovery for a touchdown in Super Bowl history

### 2014 (w/ DEN - 16/3, 1/1)

Played all 16 games for the second consecutive season and totaled 42 tackles (33 solo), four passes defensed, three sacks and one forced fumble ... Was part of a rushing defense that allowed just 79.8 rushing yards per game, the lowest singleseason figure in team history and the NFL's second-best mark in 2014

- 9/7 vs. IND: Posted two tackles (one solo) and 0.5 sacks in season opener
- 10/5 vs. ARI: Had two tackles (one solo) and 0.5 sacks
   12/7 vs. BUF: Tallied a season-high six tackles (six solo) and one sack
- 1/11 vs. IND: Posted four tackles (one solo) in AFC Divisional Playoff Game

### 2013 (w/ DEN - 16/5, 3/3)

Played all 16 regular season games (five starts) and led Denver's defensive line with 42 tackles ... Ranked second on the team with six sacks and led the team with 11 tackles for loss ... Added four passes defensed and one forced fumble ... Started in all three postseason games for the Broncos and made eight tackles (seven solo), one sack and two passes defensed

- 9/23 vs. OAK: Recorded his first career sack, splitting it with LB Wesley Woodyard • 10/13 vs. JAX: Posted a season-high seven tackles (five solo), two sacks and
- one pass defensed
- 12/1 at K.C.: Made his first NFL start ... Forced his first career fumble while
- adding two solo tackles
   1/12 vs. S.D.: Made his first postseason start and registered three tackles and one sack in team's AFC Divisional Playoff Game

### <u> 2012 (w/ DEN - 14/0, 1/0)</u>

Played 14 games as a rookie and totaled five tackles (three solo)

### COLLEGE (at Southern California, 2008-09; at Tennessee, 2010-11)

- Played 46 games (24 starts) at Southern California and Tennessee and made 136 tackles (67 solo), 13 sacks, four forced fumbles and one fumble recovery
- Earned first-team All-SEC as a senior and second-team all-conference as a junior As a senior, led the Volunteers in tackles for loss (11) and sacks (2.5)
- Saw action in 21 games as a reserve defensive lineman at USC and recorded 22 tackles (15 solo), 5.5 sacks and two forced fumbles

- Made 103 tackles and 14.5 sacks at Birmingham High School in Van Nuys, Calif.
- Helped lead Birmingham to the 2006 Los Angeles City title with 10.5 sacks as a
- Twin brother, Marquis, was all-conference DE for Texas Southern University from 2010-11
- Twitter handle is @TheMalikJackson

E		REGUL!	AR SEAS	SON CAR	EER ST	ATISTICS			
YEAR	TEAM	GP/GS	TKL	S0L0	ASST	SACKS	FF	FR	PD
2012	DEN	14/0	5	3	2	0.0	0	0	0
2013	DEN	16/5	42	30	12	6.0	1	0	4
2014	DEN	16/3	42	33	9	3.0	1	0	4
2015	DEN	16/16	45	34	11	5.0	0	2	7
2016	JAX	16/16	33	28	5	6.5	0	1	3
2017	JAX	16/16	40	31	9	8.0	4	0	3
NFL to	tals: 6 yrs.	94/56	207	159	48	28.5	6	3	20
		PNS1	ISFASO	N CAREE	R STAT	STICS			
स्य	177	1 00	ULAUU	N UAINEL	K OIAI				
YEAR	TEAM	GP/GS	TKL	S0L0	ASST	SACKS	FF	FR	PD
2012	DEN	1/0	0	0	0	0.0	0	0	0
2013	DEN	3/3	8	7	1	1.0	0	0	2
2014	DEN	1/1	4	1	3	0.0	0	0	0
2015	DEN	3/3	9	8	1	0.0	0	1	0
2017	JAX	3/3	8	6	2	1.0	0	0	1
NEL to	tale / vre	11/10	20	22	7	2.0	0	1	3

## MALIK JACKSON



H	20	17 GA	ME-BY-0	SAME ST	ATISTICS				
DATE	OPP	TKL	S0L0	ASST	SACKS	FF	FR	PD	TFL
09/10	at Houston	3	3	0	1.0	0	0	1	1
09/17		2	2	0	0.0	0	0	0	0
09/24	vs. Baltimore	2	1	1	0.5	0	0	0	0
10/01	at New York Jets	1	1	0	0.0	0	0	0	1
	at Pittsburgh	0	0	0	0.0	0	0	0	0
10/15	vs. LA Rams	3	3	0	0.0	0	0	0	0
10/22	at Indianapolis BYE WEEK	3	2	1	1.5	1	0	0	0
11/05	vs. Cincinnati	2	2	0	1.0	0	0	0	1
11/12	vs. LA Chargers	4	3	1	0.0	1	0	0	1
	at Cleveland	3	3 3 2	0	1.0	1	0	0	2
	at Arizona	2	2	0	0.0	0	0	0	0
12/03	vs. Indianapolis	2	1	1	1.0	0	0	1	1
	vs. Seattle	2	2	1	1.0	0	0	0	2
12/17	vs. Houston	1	1	0	1.0	1	0	0	0
12/24	at San Francisco	3	3	0	0.0	0	0	1	1
12/31	at Tennessee	6	2	4	0.0	0	0	0	0
2017	totals:	40	31	9	8.0	4	0	3	10
	vs. Buffalo	1	1	0	1.0	0	0	1	1
	at Pittsburgh	6	4	2	0.0	0	0	0	1
01/21	at New England	1	1	0	0.0	0	0	0	<u>1</u>
Postse	ason totals:	8	6	2	1.0	0	0	1	3

## MALIK'S GIFTS FOUNDATION

- Malik's Gifts Foundation serves at-risk youth and provides support to military families, animal rescue missions and emergency assistance to families in need.
- In June 2018, Jackson, along with more than a dozen of teammates, hosted a football camp for local kids from the First Coast military community.
- In addition to his involvement with the military community, Jackson has a
  passion for animals. The Pro Bowl defensive tackle paid an adoption fee for
  181 pets in May 2017.
- Jackson was the team's 2017 Walter Payton Man of the Year nominee, the Jaguars 2017 Community Leadership Award winner and was nominated for the league's annual Salute to Service Award.
- Jackson attended the Stars and Strikes bowling event at Naval Station
  Mayport alongside more than 200 active duty members. He also
  hosted Gold Stars Wives Day, which honored 50 widows of service members
  who died while serving their country.
- The Van Nuys, Calif. native also hosted "Movie Night with Malik," a private screening for more than 150 military familes facing injury, loss and deployment.

THE PERSON NAMED IN	2016 GAME-BY-GAME STATISTICS											
DATE	OPP	TKL	S0L0	ASST	SACKS	FF	FR	PD	TFL			
09/11	vs. Green Bay	0	0	0	0.0	0	0	0	0			
09/18	at San Diego	2	1	1	0.0	0	0	0	1			
09/25	vs. Baltimore	2	2	0	1.0	0	0	0	1			
10/02		5	5	0	0.0	0	0	1	1			
10/16	BYE WEEK	_	•	•		•		•				
10/16	at Chicago	3	3	0	0.0	0	0	0	1			
10/23	vs. Oakland	0	0	0	0.0	0	0	0	0			
10/27	at Tennessee	0	0	0	0.0	0	0	0	0			
11/06		1	0	1	0.5	0	0	0	0			
11/13	vs. Houston	4	4	0	0.0	0	0	0	0			
11/20	at Detroit	2	1	1	1.0	0	0	0	1			
11/27	at Buffalo	5	4	1	2.0	0	0	0	2			
12/04	vs. Denver	2	2	0	0.0	0	0	0	0			
12/11	vs. Minnesota	1	1	0	0.0	0	1	0	0			
12/18	at Houston	3	2	1	0.0	0	0	1	1			
12/24	vs. Tennessee	1	1	0	0.0	0	0	1	1			
	at Indianapolis	2	2	0	2.0	0	0	0	2			
2016 t		33	28	5	6.5	0	1	3	11			

	200							
		2015	GAME-BY-	GAME S	TATISTICS			
DATE	OPP.	TKL	SOLO	ASST	SACKS	FF	FR	PD
		3	0			<u>FF</u> 0		
09/13			-	3	0.0	-	-	0
09/17		3	0	3	1.0	0	0	0
09/27	at Detroit	2	1	1	0.5	0	1	0
10/04	vs. Minnesota	2	1	1	0.0	0	0	0
10/11		6	5	1	1.0	0	0	0
10/18	at Cleveland	4	3	1	1.0	0	0	0
11/01	vs. Green Bay	2	1	1	0.0	0	0	1
11/08	at Indianapolis	5	3	2	0.0	0	0	2
11/15	vs. Kansas City	3	3	0	0.0	0	0	0
11/22		0	0	0	0.0	0	1	0
11/29		1	0	1	0.0	0	0	0
12/06	at San Diego	2	2	0	0.0	0	0	2
12/13	vs. Oaklanď	2	2	0	0.0	0	0	2
12/20	at Pittsburgh	5	3	2	1.5	0	0	0
12/28	vs. Cincinnati	3	2	1	0.0	0	0	0
	vs. San Diego	2	2	0	0.0	0	0	<u>0</u>
2015 t		45	34	11	5.0	0	2	7
01/17	vs. Pittsburgh	2	1	1	0.0	0	0	0
	vs. New England	2	2	0	0.0	0	0	0
	vs. Carolina	5	5	0	0.0	0	1	0
	Postseason totals:		8	1	0.0	0	1	0

स								
DATE	OPP.	TKL	S0L0	ASST	SACKS	FF	FR	PD
09/07	vs. Indianapolis	2	1	1	0.5	0	0	0
	vs. Kansas City	1	1	0	0.0	0	0	0
09/21	at Seattle BYE WEEK	5	0	5	0.0	0	0	0
	vs. Arizona	2	1	1	0.5	0	0	0
	at N.Y. Jets	4	3	1	0.0	0	0	0
10/19	vs. San Francisco	1	1	0	1.0	0	0	0
10/23	vs. San Diego	1	1	0	1.0	0	0	0
	at New England	2	1	1	0.0	0	0	0
	at Oakland	1	1	0	0.0	1	0	0
	at St. Louis	5	5	0	0.0	0	0	0
11/23	vs. Miami	3	3	0	0.0	0	0	0
	at Kansas City	0	0	0	0.0	0	0	0
	vs. Buffalo	6	6	0	1.0	0	0	0
	at San Diego	2	2	0	0.0	0	0	2
	at Cincinnati	5	5	0	0.0	0	0	0
	vs. Oakland	2	2	0	0.0	0	0	<u>2</u>
2014 T	otals:	42	33	9	3.0	1	0	4
01/11	vs. Indianapolis	4	1	3	0.0	0	0	0
	ason totals:	4	1	3	0.0	0	0	0

# MALIK JACKSON

		2013 (	GAME-BY-	GAME ST	TATISTICS			
DATE	OPP.	TKL	SOLO	ASST	SACKS	FF	FR	PD
09/05	vs. Baltimore	1	0	1	0.0	0	0	0
09/15	at N.Y. Giants	2	2	0	0.0	0	0	0
09/23	vs. Oakland	1	0	1	0.5	0	0	0
09/29	vs. Philadelphia	0	0	0	0.0	0	0	0
10/06	at Dallas	2	1	1	1.0	0	0	0
10/13	vs. Jacksonville	7	5	2	2.0	0	0	1
10/20	at Indianapolis	3	1	2	0.0	0	0	1
10/27	vs. Washington	1	1	0	0.0	0	0	0
11/10	at San Diego	3	1	2	0.5	0	0	2
11/17	vs. Kansas City	3	1	2	0.0	0	0	2
11/24	at New England	1	1	0	0.0	0	0	0
12/01	at Kansas City	2	2	0	0.0	1	0	0
12/08	vs. Tennessee	4	4	0	1.0	0	0	0
12/12	vs. San Diego	3	3	0	0.0	0	0	0
	at Houston	5	4	1	0.0	0	0	0
12/29	at Oakland	4	4	0	1.0	0	0	0
2013 Totals:		42	30	12	6.0	1	0	4
01/12	vs. San Diego	3	3	0	1.0	0	0	0
01/19		-	0	0	0.0	Ö	0	1
	vs. Seattle	5	4	1	0.0	0	0	1
	ason totals:	8	7	1	1.0	ŏ	ŏ	2

2012 GAME-BY-GAME STATISTICS													
DATE	OPP.	TKL	S0L0	ASST	SACKS	FF	FR	PD					
09/09	vs. Pittsburgh				ina								
09/17	at Atlanta	0	0	0	0.0	0	0	0					
09/23		1	1	0	0.0	0	0	0					
09/30	vs. Oakland	0	0	0	0.0	0	0	0					
10/07	at New England	1	1	0	0.0	0	0	0					
10/15	at San Diego				DNP								
	BYE WEEK												
10/28	vs. San Diego	0	0	0	0.0	0	0	0					
11/04	at Cincinnati	0	0	0	0.0	0	0	0					
11/11	at Carolina	1	1	0	0.0	0	0	0					
11/18	vs. San Diego	0	0	0	0.0	0	0	0					
11/25	at Kansas City	0	0	0	0.0	0	0	0					
12/02	vs. Tampa Bay	0	0	0	0.0	0	0	0					
12/06	at Oakland	0	0	0	0.0	0	0	0					
12/16	at Baltimore	0	0	0	0.0	0	0	0					
12/23	vs. Cleveland	1	0	1	0.0	0	0	0					
	vs. Kansas City	1	11	0	0.0	0	0	0 <b>4</b>					
2012 T	otals:	42	30	12	6.0	1	0	4					
	vs. Baltimore	1	0	1	0.0	0	0	0					
Postse	ason totals:	1	0	1	0.0	0	0	0					

## **ABRY JONES**

95 **ABRY JONES** DEFENSIVE TACKLE 6-4 318 LBS **GEORGIA** BORN SEPTEMBER 8, 1991 WARNER ROBINS, GEORGIA ACQ: ROOKIE FREE AGENT 2013 EXP: 6TH YEAR



### TRANSACTIONS

Originally signed by Jacksonville as an undrafted rookie on 4/27/13 ... Placed on injured reserve on 1/1/16

### PRO (Games played/started - 69/26, 3/2)

- Earned roster spot as an undrafted rookie in 2013
- Signed a four-year contract extension in 2017

- 2017 (w/ JAX 15/15, 3/2)
   9/10 at HOU: Started at NT and assisted on two tackles and recorded a half sack, two quarterback hits and recovered one fumble
  - 10/1 at NYJ: Started at NT and recorded three tackles (two solo)
  - 10/8 at PIT: Started at NT and recorded five tackles (two solo), half of a sack and a career-high three passes defensed ... Tipped ball that was intercepted by LB Telvin Smith and returned for a TD
  - 10/15 vs LAR: Started at NT and recorded three solo tackles
- 11/12 vs. LAC: Started at NT and recorded four tackles (three solo) and one
- 12/3 vs. IND: Started at NT and recorded three solo tackles, one pass defensed and one forced fumble
- 12/24 at S.F.: Started at NT and recorded two solo tackles and one tackle for a
- 1/7 vs. BUF: Recorded three solo tackles and one tackle for a loss
- 1/14 at PIT: Started at NT and recorded two tackles (one solo) and one pass defensed
- 1/21 at N.E.: Started at NT and recorded three solo tackles

2016 (w/ JAX - 15/9) Started nine of 15 games played ... Totaled 32 tackles (26 solo), including four for a loss, and one PD

- 9/11 vs. G.B.: Played five snaps at DT and 17 on special teams
   10/2 vs. IND: Saw action at DT and made two tackles (one solo) • 10/16 at CHI: Saw action at DT, making two solo tackles, including one tackle for
- 10/23 vs. OAK: Totaled three solo tackles, including one tackle for a loss
- 10/27 at TEN: Started at DT and had three tackles (two solo)
  11/6 at K.C.: Started at DT and made two solo tackles
  11/13 vs. HOU: Started at DT and made two solo tackles

- 11/20 at DET: Started at DT and made five tackles (four solo), including one tackle for loss and one pass defensed
- 12/18 at HOU: Started at DT and recorded three tackles (two solo) and had one tackle for a loss
- 12/24 vs. TEN: Started at DT and made three tackles (two solo)
- 1/1 at IND: Started at DT and made three solo tackles

Played in 15 games before being placed on the team's injured reserve list for the final regular season game ... Totaled 16 tackles (seven solo), 2.0 sacks, one forced fumble and one fumble recovery

- 10/4 at IND: Saw action at DT and special teams, and recorded his first career
- 10/11 at T.B.: Made five tackles (three solo), including two tackles for loss and recorded one pass defensed
- 10/25 vs. BUF: Made one tackle (one solo), including one sack
- 11/15 at BAL: Made four tackles (one solo), including a sack-fumble that was recovered by DT Tyson Alualu

2014 (w/ JAX - 16/2)

Played in all 16 games for the first time in his career and registered a career-best 39 tackles (23 solo), three sacks, four tackles for loss, three quarterback hits and one forced fumble

- 10/5 vs. PIT: Registered a career-high two sacks including a sack/forced fumble of QB **Ben Roethlisberger** early in the fourth quarter ... Also sacked Roethlisberger in the second quarter ... Added one QB pressure and one tackle for loss
  • 10/19 vs. CLE: Made three solo tackles, one QB hit and one tackle for loss ...
- 12/7 vs. HOU: Saw action at DT and matched his season-high with four tackles (three solo)
- •12/18 vs. TEN: Made first career start and totaled a career-high five tackles (three solo) along with one sack ... Sacked QB Charlie Whitehurst for a three-yard loss on the opening possession

•12/28 at HOU: Started for the second consecutive game and totaled three tackles

2013 (w/ JAX - 8/0)

Played in eight games as a rookie after earning a roster spot as an undrafted free agent ... Totaled nine tackles, 0.5 sacks and one QB hit

- 10/6 at STL: Made NFL debut on and saw action on defense
- 10/20 vs. SD: Made first career tackle
- 12/22 vs. TEN: Saw extensive action in DL rotation and posted a career-high four tackles (three solo), one QB hit and split a sack with LB Paul Posluszny in the first
- 12/29 at IND: Totaled two solo tackles in season-finale

COLLEGE (at Georgia, 2009-12)

- Three-year letterman and appeared in 46 games, making 26 starts at DE and DT
- Career totals include 107 tackles (52 solo), 35 QB pressures, 13.5 tackles for a loss,
- 5.0 sacks and two forced fumbles • Received the David Jacobs Award as a player who, by example, portrays courage, spirit, character and determination
- Majored in communication studies

## **PERSONAL**

- Attended Northside (Ga.) High School
- USA Today All-USA second-team selection
- Twitter handle is @JUSTAB3

स	S.	REGULAR SEASON CAREER STATISTICS											
YEAR	TEAM	GP/GS	TKL	SOLO	ASST	SACKS	FF	FR	PD	TFL			
2013 2014	JAX JAX	8/0 16/2	9 39	8 23	1 16	0.5 3.0	0 1	0	0 1	0 3			
2015	JAX	15/0	16	7	9	2.0	1	1	2	3			
2016	JAX	15/9	32	26	6	0.0	0	0	1	4			
2017 7NEL +	JAX otals: 5 v	15/15 rs 60/26	31 <b>127</b>	24 <b>88</b>	<u>7</u>	1.0 <b>6.5</b>	<u>1</u>	1 2	6 <b>10</b>	<u>1</u>			

स		POSTSEASON CAREER STATISTICS									
YEAR	TEAM	GP/GS	TKL	SOLO	ASST	SACKS	FF	FR	PD	TFL	
2017	JAX	3/2	7	6	1	0.0	0	0	1	1	
NFL to	tals: 5 yrs.	3/2	7	6	1	0.0	0	0	1	1	

	CAREER HIGHS	
	GAME	<u>SEASON</u>
Tackles:	5 (four times, last: 10/8/17 at PIT)	39 (2014)
Sacks:	2.0 (10/5/14 vs. PIT)	3.0 (2014)
Forced fumbles:	1 (twice, last: 11/15/15 at BAL)	1 (2014 & 2015)
Fumble recoveries:	1 (twice, last: 9/10/17 at HOU)	1 (2014)
Passes defensed:	3 (10/8/17 at PIT)	6 (2017)

2017 GAME-BY-GAME STATISTICS												
DATE	OPP	TKL	SOLO	ASST	ST	SACKS	FF	FR	PD	TFL		
09/10	at Houston	2	0	2	0	0.5	0	1	0	0		
09/17	vs. Tennessee	0	0	0	0	0.0	0	0	0	0		
09/24	vs. Baltimore	2	2	0	0	0.0	0	0	0	0		
10/01		3	2	1	0	0.0	0	0	0	0		
10/08		5 3	2	3	0	0.5	0	0	3	0		
10/15			3	0	0	0.0	0	0	0	0		
10/22	BYE WEEK	1	1	0	0	0.0	0	0	0	0		
11/05	vs. Cincinnati	1	1	0	0	0.0	0	0	0	0		
11/12	vs. LA Chargers	4	3	1	0	0.0	0	0	1	0		
11/19	at Cleveland	1	1	0	0	0.0	0	0	0	0		
11/26	at Arizona	1	1	0	0	0.0	0	0	1	0		
12/03	vs. Indianapolis	3	3	0	0	0.0	1	0	1	0		
12/10	vs. Seattle	1	1	0	0	0.0	0	0	0	0		
	vs. Houston	2	2	0	0	0.0	0	0	0	0		
	at San Francisco	2	2	0	0	0.0	0	0	0	1		
	at Tennessee				nacti\							
2017 t	otals:	31	24	7	0	1.0	1	1	6	1		
01/07	vs. Buffalo	2	2	0	0	0.0	0	0	0	1		
	at Pittsburgh	2	1	1	0	0.0	0	0	1	0		
		3	3	0	0	0.0	0	0	0	0		
	01/21 at New England Postseason totals:		6	1	0	0.0	0	0	1	0 1		

# **ABRY JONES**

स्	2016 GAME-BY-GAME STATISTICS												
DATE	OPP	TKL	S0L0	ASST	ST	SACKS	FF	FR	PD	TFL			
09/11	vs. Green Bay	0	0	0	0	0.0	0	0	0	0			
09/18	at San Diego	1	0	1	0	0.0	0	0	0	0			
09/25	vs. Baltimore	0	0	0	0	0.0	0	0	0	0			
10/02	vs. Indianapolis BYE WEEK	2	1	1	0	0.0	0	0	0	0			
10/16	at Chicago	2	2	0	0	0.0	0	0	0	1			
10/23	vs. Oakland	3	3	0	0	0.0	0	0	0	1			
10/27	at Tennessee	3	2	1	0	0.0	0	0	0	0			
11/06	at Kansas City	2	2	0	0	0.0	0	0	0	0			
11/13	vs. Houston	2	2	0	0	0.0	0	0	0	0			
11/20	at Detroit	5	4	1	0	0.0	0	0	1	1			
11/27	at Buffalo					ina							
12/04	vs. Denver	2	2	0	0	0.0	0	0	0	0			
12/11	vs. Minnesota	1	1	0	0	0.0	0	0	0	0			
12/18	at Houston	3	2	1	0	0.0	0	0	0	1			
12/24	vs. Tennessee	3	2	1	0	0.0	0	0	0	0			
01/01	at Indianapolis	3	3	0	0	0.0	0	0	0	0			
2016 t	otals:	32	26	6	0	0.0	0	0	1	4			

_0_0	otats.	-		•	·	0.0	•	•	-	•
E		2015 (	GAME-B	Y-GAMI	STA	TISTICS				
DATE	GAME	TKL	S0L0	ASST	ST	SACKS	FF	FR	PD	TFL
09/13	vs. Carolina	0	0	0	0	0.0	0	0	0	0
09/20	vs. Miami	0	0	0	0	0.0	0	0	0	0
09/27		1	0	1	0	0.0	0	0	1	0
	at Indianapolis	0	0	0	0	0.0	0	1	0	0
	at Tampa Bay	5	3	2	0	0.0	0	0	1	2
	vs. Houston	0	0	0	0	0.0	0	0	0	0
	vs. Buffalo	1	1	0	0	1.0	0	0	0	1
11/1										
	at N.Y. Jets	3	0	3	0	0.0	0	0	0	0
	at Baltimore	4	1	3	0	1.0	1	0	0	0
11/19		1	1	0	0	0.0	0	0	0	0
	vs. San Diego	0	0	0	0	0.0	0	0	0	0
	at Tennessee	0	0	0	0	0.0	0	0	0	0
	vs. Indianapolis	0	0	0	0	0.0	0	0	0	0
	vs. Atlanta	1	1	0	0	0.0	0	0	0	0
12/27		0	0	0	0	0.0	0	0	0	0
	at Houston					IR				
2015 1	totals:	16	7	9	0	2.0	1	1	2	3

2014 GAME-BY-GAME STATISTICS												
DATE	GAME	TKL	SOLO	ASST	ST	SACKS	FF	FR	PD	TFL		
09/07	at Philadelphia	0	0	0	0	0.0	0	0	0	0		
	at Washington	3	2	1	0	0.0	0	0	0	1		
09/21	vs. Indianapolis	1	1	0	0	0.0	0	0	0	0		
	at San Diego	0	0	0	0	0.0	0	0	0	0		
	vs. Pittsburgh	4	4	0	0	2.0	1	0	0	0		
	at Tennessee	2	2	0	0	0.0	0	0	0	0		
	vs. Cleveland	3	3	0	0	0.0	0	0	0	1		
	vs. Miami	1	0	1	0	0.0	0	0	1	0		
	at Cincinnati	3	1	2	0	0.0	0	0	0	0		
11/09	vs. Dallas	1	1	0	0	0.0	0	0	0	0		
	BYE WEEK											
	at Indianapolis	3	1	2	0	0.0	0	0	0	0		
11/30	vs. N.Y. Giants	3	1	2	0	0.0	0	0	0	0		
	vs. Houston	4	3	1	0	0.0	0	0	0	0		
12/14	at Baltimore	3	0	3	0	0.0	0	0	0	0		
12/18	vs. Tennessee	5	3	2	0	1.0	0	0	0	1		
12/28	at Houston	3	1	2	0	0.0	0	0	0	0		
2014 1	totals:	39	23	16	0	3.0	1	0	1	3		

स्य		2013 (	GAME-B	Y-GAMI	E STA	TISTICS				
DATE	GAME	TKL	SOLO	ASST	ST	SACKS	FF	FR	PD	TFL
09/08						ina				
	at Oakland					ina				
09/22						ina				
	vs. Indianapolis					ina				
	at St. Louis	0	0	0	0	0.0	0	0	0	0
	at Denver	0	0	0	0	0.0	0	0	0	0
	vs. San Diego	1	1	0	0	0.0	0	0	0	0
10/27	vs. San Francisco					ina				
	BYE WEEK									
11/10						ina				
	vs. Arizona					ina				
	at Houston					ina				
	at Cleveland	0	0	0	0	0.0	0	0	0	0
	vs. Houston	1	1	0	0	0.0	0	0	0	0
	vs. Buffalo	1	1	0	0	0.0	0	0	0	0
	vs. Tennessee	4	3	1	0	0.5	0	0	0	0
12/29		2	2	0	0	0.0	0	0	0	0
2013 t	otals:	9	8	1	0	0.5	0	0	0	0

## **CODY KESSLER**

## 6 **CODY KESSLER** QUARTERBACK 6-1 215 LBS SOUTHERN CALIFORNIA BORN MAY 11, 1993 BAKERSFIELD, CALIFORNIA ACQ: TRADE (CLEVELAND) 2018 EXP: 3RD YEAR



### **TRANSACTIONS**

Originally drafted by Cleveland in the third round (93rd overall) in the 2016 NFL Draft ... Traded to Jacksonville for a conditional seventh-round pick on 3/28/18

PRO (Games played/started - 12/8)
Career stats include 139 of 218 passing (63.8 comp. pct) for 1,506 yards, six TDs, three INTs and a QB rating of 87.4

2017 (w/ CLE - 3/0)

Appeared in three games and passed for 126 yards on 11 of 23 passing with one INT

2016 (w/ CLE - 9/8)

Saw action in nine games, starting eight and finishing 128 of 195 passing (65.5 comp. pct) for 1,380 yards, six TDs, two INTs and a QB rating of 92.3 ... Set Browns rookie records with a 65.5 completion percentage, 92.3 QB rating and fewest INTs thrown with two

- 9/25 at MIA: Made his Browns debut and first career start and went 21 of 33 passing for 244 yards
- 10/16 at TEN: Threw for 336 yards and two TDs on 26 of 41 passing (63.4 comp. pct) with a QB rating of 105.3

COLLEGE (at Southern California, 2012-15)

- Started 41 of 51 career games and completed 851 of his 1,261 attempts for 10,339 yards, 88 TDs and 19 INTs
- Ranked third in school history in career TDs and completions and fourth in passing
- Recorded the most efficient passing season in school history as a junior in 2014, completing a school-record 69.7 percent of his passes and throwing for 39 TDs and five INTs

### **PERSONAL**

- Attended Centennial High School in Bakersfield, Calif., where he earned All-America honors as a senior and threw for 2,831 yards, 36 TDs and two INTs on 175 of 251 passing in his final season
- Earne'd Bakersfield Californian Area Player of the Year as a junior, completing 188 of 312 passes for 2,195 yards, 14 TDs and six INTs

E	REGULAR SEASON CAREER STATISTICS										
				PAS	SSING						
YEAR	TEAM	P/S	COMP	ATT	PCT	YDS	AVG	TD	INT	SK	RTG
2016	CLE	9/8	128	195	65.6	1,380	7.1	6	2	21	92.3
2017	CLE	3/0	11	23	47.8	126	5.5	0	1	6	46.6
NFL to	NFL totals: 2 yrs. 12/8 139 218 63.8 1,506 6.9 6 3 27 87.						87.4				

Additional statistics: Rushed 12 times for 17 yards

<b>E</b>	2017 GAME-BY-GAME STATISTICS										
	PASSING										
DATE	OPP	P/S	COMP	ATT	PCT	YDS	AVG	TD	INT	SK	RTG
09/10	vs. PIT					Inactive					
09/17	at BAL					Inactive					
09/24	at IND					Inactive					
10/01	vs. CIN					Inactive					
10/08	vs. NYJ					Inactive					
10/15	at HOU					Inactive		_		_	
10/22		1/0	10	19	52.6	121	6.4	0	1	2	50.5
10/29	vs. MIN	1/				DNP					
44/40	BYE WEE			-	22.2	-	4 -	_	•		
11/12		1/0	1	3	33.3	5	1.7	0	0	3	42.4
11/19	vs. JAX	1 /0	0	1	0.0	DNP 0	0.0	0	0	1	20.6
11/26 12/03		1/0	U	1	0.0	DNP	0.0	U	U	1	39.6
12/03	at LAC vs. G.B.					Inactive					
12/10	vs. G.B.					Inactive					
12/17	at CHI					Inactive					
12/24	at PIT					Inactive					
	totals:	3/0	11	23	47.8	126	5.5	0	1	6	46.6

					KUZHII	NG		
DATE	OPP	W/L	ATT	YDS	AVG	LG	TD	
09/10	vs. PIT			Inactive				
09/17	at BAL			Inactive				
09/24	at IND			Inactive				
10/01	vs. CIN			Inactive				
10/08	vs. NYJ			Inactive				
10/15	at HOU			Inactive				
10/22	vs. TEN	L	1	-1	-1.0	-1	0	
10/29	vs. MIN			DNP				
	BYE WEE	K						
11/12	at DET	L	0	0	0.0	0	0	
11/19	vs. JAX			DNP				
11/26	at CIN	L	0	0	0.0	0	0	
12/03	at LAC			Inactive				
12/10	vs. G.B.			Inactive				
12/17	vs. BAL			Inactive				
12/31	at PIT			Inactive				
2017 1	totals:	10-6	57	322	5.6	28	2	

# **CODY KESSLER**

स्य			2016	GAM	E-BY-GA	ME STAT	ISTICS				
					PASS	ING					
DATE	OPP	P/S	COMP	ATT	PCT	YDS	AVG	TD	INT	SK	RTG
09/11	at PHI					Inactive					
09/18	vs. BAL					DNP					
09/25	at MIA	1/1	21	33	63.6	244	7.4	0	0	3	85.9
10/02	at WAS	1/1	28	40	70.0	223	5.6	1	1	1	81.6
10/09	vs. N.E.	1/1	5	8	62.5	62	7.8	1	0	0	126.0
10/16	at TEN	1/1	26	41	63.4	336	8.2	2	0	6	105.3
10/23	vs. CIN	1/1	9	11	81.8	82	7.5	0	0	0	97.7
10/30	vs. NYJ					Inactive					
11/6	vs.DAL	1/1	19	27	70.4	203	7.5	1	0	4	104.4
11/10		1/1	11	18	66.1	91	5.1	1	0	1	92.6
11/20	vs. PIT	1/1	7	14	50.0	128	9.1	0	1	4	52.1
11/27	vs. NYG					Inactive					
	BYE WEE	K									
12/11	vs. CIN					DNP					
12/18	vs. BUF					DNP					
12/24	vs. S.D.	1/0	2	3	66.7	11	3.7	0	0	2	72.9
1/1	at PIT					DNP					
2017	totals:	9/8	128	195	65.6	1,380	7.1	6	2	21	92.3

					RUSHII	NG	
DATE	OPP	W/L	ATT	YDS	AVG	LG	TD
09/11	at PHI	Ĺ		Inactive			
09/18	vs. BAL	L		DNP			
09/25	at MIA	L	2	-1	-0.5	0	0
10/02	at WAS	L	2	2	1.0	2	0
10/09	vs. N.E.	L	1	0	0.0	0	0
10/16	at TEN	L	1	3	3.0	3	0
10/23	vs. CIN	L	1	-2	-2.0	-2	0
10/30	vs. NYJ	L		Inactive			
11/6	vs.DAL	L	2	11	5.5	8	0
11/10	at BAL	L	1	3	3.0	3	0
11/20	vs. PIT	L	1	2	2.0	2	0
11/27	vs. NYG	L		Inactive			
	BYE WEE	K					
12/11	vs. CIN	L		DNP			
12/18	vs. BUF	L		DNP			
12/24	vs. S.D.	W	0	0	0.0	0	0
1/1	at PIT	L		DNP			
2017 1	totals:	1-15	57	322	5.6	28	2

## **DEON KING**



### TRANSACTIONS

Originally signed by Dallas as an undrafted free agent on 5/6/16 ... Waived on 9/3/16 on 9/6/16 ... Signed by Dallas as all infinited free agent on 5/6/16 ... Waived on 9/3/16 ... Signed to the practice squad by Dallas on 9/4/16 ... Waived from practice squad on 9/6/16 ... Signed by San Diego on 10/5/16 ... Waived on 11/14/16 ... Claimed off waivers by Indianapolis on 11/15/16 ... Waived on 5/1/17 ... Signed by Cleveland on 6/12/17 ... Waived on 9/2/17 ... Signed by Cleveland to the practice squad on 9/3/17 ... Promoted to the active roster on 10/3/17 ... Waived on 10/8/17 ... Signed by Cleveland to the practice squad on 11/10/17 ... Promoted to the active roster on 10/3/17 ... Signed by Cleveland to the practice squad on 11/10/17 ... Promoted to the active roster on 10/3/17 ... Signed by Cleveland to the practice squad on 11/10/17 ... Signed by Cleveland to the practice squad on 11/10/17 ... Signed by Cleveland to the practice squad on 11/10/17 ... Signed by Cleveland to the practice squad on 11/10/17 ... Signed by Cleveland to the practice squad on 11/10/17 ... Signed by Cleveland to the practice squad on 11/10/17 ... Signed by Cleveland to the practice squad on 11/10/17 ... Signed by Cleveland to the practice squad on 11/10/17 ... Signed by Cleveland to the practice squad on 11/10/17 ... Signed by Cleveland to the practice squad on 11/10/17 ... Signed by Cleveland to the practice squad on 11/10/17 ... Signed by Cleveland to the practice squad on 11/10/17 ... Signed by Cleveland to the practice squad on 11/10/17 ... Signed by Cleveland to the practice squad on 11/10/17 ... Signed by Cleveland to the practice squad on 11/10/17 ... Signed by Cleveland to the practice squad on 11/10/17 ... Signed by Cleveland to the practice squad on 11/10/17 ... Signed by Cleveland to the practice squad on 11/10/17 ... Signed by Cleveland to the practice squad on 11/10/17 ... Signed by Cleveland to 1 11/15/17 ... Waived on 12/20/17 ... Signed by Jacksonville to the practice squad on 12/23/17 ... Promoted to the active roster on 1/13/18

PRO (Games played/started - 15/0)
Spent time with Dallas, San Diego, Indianapolis, Cleveland and Jacksonville ... Career totals include four tackles (three solo) ... Tallied two tackles with Cleveland in 2017 and two tackles in 2016 (one with Indianapolis and one with San Diego)

2017 (Games played/started - 0/0, 0/0)

Spent the final two games of the regular season on the team's practice squad before being promoted to the team's active roster for the final two games of the postseason

• 1/14 at PIT: Inactive

- 1/21 at N.E.: Inactive

COLLEGE (at Norfolk State, 2012-15)

- Led all Division I players with 163 total tackles in 2015
   Finished his career with 372 total tackles, 52.5 tackles for loss, 22 sacks, five fumble recoveries, four forced fumbles and three interceptions

  • Three-time All-MEAC pick (2013-15), including two straight first-team honors (2014-
- 15)Consensus first-team FCS All-American as a senior in 2015.

- Attended South Lakes High School (Reston, Va.) where he was a first-team All-Liberty District pick as a senior after amassing over 100 tackles and 10 sacks
- Spent one season on the post-graduate team at Fork Union

## **BEN KOYACK**





### **TRANSACTIONS**

Originally drafted by Jacksonville in the seventh round (229th overall) of the 2015 draft ... Signed by Jacksonville to the practice squad on 9/6/15

PRO (Games played/started - 30/10, 3/0)

• Spent his rookie season in 2015 on the practice squad before spending the 2016 and 2017 season on the active roster

- 2017 (w/ JAX 16/3, 3/0)
   10/15 vs LAR: Recorded one reception for 21 yards, which is a career long reception
- 12/24 at S.F.: Recorded two receptions for 10 yards, including a two-point
- 1/7 vs. BUF: Recorded a 1-yard, game-winning TD reception in the third quarter on fourth-and-one, which was his lone reception of the game
- 1/14 at PIT: Recorded one reception for 21 yards

- 2016 (w/ JAX 14/7)
   10/23 vs. OAK: Saw action at TE and special teams ... Provided key block to spring RB Chris Ivory's 42-yard run
  • 10/27 at TEN: Posted his first career receptions (five) for 41 yards (8.2 rec. avg.)
  - 11/13 vs. HOU: Earned his first career start at TE and caught three passes for 35 yards (11.7 rec. avg.)
  - 11/20 at DET: Started at TE and made one fumble recovery on special teams
  - 1/1 at IND: Started at TE and had three catches for 25 yards, including his first career touchdown reception, a 14-yard pass from QB Blake Bortles

## COLLEGE (at Notre Dame, 2011-14) • Participated in the 2015 Senior Bowl

- Named to the Mackey Award Watch List, given annually to the most outstanding Tight End in FBS college football
- As a senior, started at tight end in all 13 games and totaled 30 receptions for 317 yards and two TDs

- Played for Head Coach Matt LaVerde at Oil City (Pa.) High School
- Received first-team Pennsylvania all-state honors from Pennsylvania Sportswriters and Associated Press in 2010
- Rated best tight end in country and 25th-best prospect overall by Scout.com
- Recorded 62 receptions for 1,031 yards and 11 TDs as a senior ... Averaged 16.6 yards per catch
- Besides tight end, played quarterback, wide receiver, defensive end and linebacker
- · Hails from family of musicians and is proficient playing trombone, piano and

Œ.	REGULAR SEASON CAREER STATISTICS							
YEAR	TEAM	GP/GS	NO	YDS	AVG	LG	TD	
2015	JAX	•		ps				
2016	JAX	14/7	19	161	8.5	17	1	
2017	JAX	16/3	5	38	7.6	21	0	
NFL tot	als: 2 yr.	30/10	24	199	8.3	21	1	

POSTSEASON CAREER STATISTICS							
YEAR	TEAM	GP/GS	NO	YDS	AVG	LG	TD
2017	JAX	3/0	2	22	11.0	21	1
NFL tot	als: 2 yr.	3/0	2	22	11.0	21	1

	201	7 GAME-I	BY-GAME S	TATISTICS		
DATE	OPP	RECs	YDS	AVG.	LG	TD
09/10	at Houston	0	0	0.0	-	0
09/17	vs. Tennessee	0	0	0.0	-	0
09/24	vs. Baltimore	0	0	0.0	-	0
10/01	at New York Jets	0	0	0.0	-	0
10/08	at Pittsburgh	0	0	0.0	-	0
10/15	vs. LA Rams	1	21	21.0	21	0
10/22	at Indianapolis BYE WEEK	1	7	7.0	7	0
11/05	vs. Cincinnati	0	0	0.0	-	0
11/12	vs. LA Chargers	0	0	0.0	-	0
11/19	at Cleveland	0	0	0.0	-	0
11/26	at Arizona	0	0	0.0	-	0
	vs. Indianapolis	0	0	0.0	-	0
	vs. Seattle	0	0	0.0	-	0
12/17	vs. Houston	1	0	0.0	0	0
12/24	at San Francisco	2	10	5.0	9	0
12/31		0	0	0.0	-	0
2017 tot	als:	5	38	7.6	21	0
01/07	vs. Buffalo	1	1	1.0	1	1
01/14	at Pittsburgh	1	21	21.0	21	0
01/21	at New England	0	0	0.0	-	0 1
Postseas	on totals:	2	22	11.0	21	1

	2018	6 GAME-BY-GA	IME STATIS	STICS		
DATE	OPP	RECs	YDS	AVG.	LG	TD
09/11	vs. Green Bay	0	0	0.0	-	0
09/18	at San Diego	0	0	0.0	-	0
09/25	vs. Baltimore			ina		
10/02	vs. Indianapolis			ina		
	BYE WEEK					
10/16	at Chicago	0	0	0.0	-	0
10/23	vs. Oakland	0	0	0.0	-	0
10/27	at Tennessee	5	41	8.2	14	0
11/06	at Kansas City	0	0	0.0	-	0
11/13	vs. Houston	3	35	11.7	15	0
11/20	at Detroit	0	0	0.0	-	0
11/27	at Buffalo	2	23	11.5	17	0
12/04	vs. Denver	1	4	4.0	4	0
12/11	vs. Minnesota	2	19	9.5	15	0
12/18	at Houston	1	2	2.0	2	0
12/24	vs. Tennessee	2	12	6.0	6	0
01/01	at Indianapolis	3	25	8.3	14t	1_
2016 to	tals:	19	161	8.5	17	1

Additional statistics: one special teams tackle; one fumble recovery on special teams on 11/20 at DET

## **JOSH LAMBO**





#### TRANSACTIONS

Originally signed by San Diego as an undrafted rookie on 5/12/15 ... Waived by San Diego on 9/2/17 ... Signed with Jacksonville on 10/17/17

### PRO (Games played/started - 42/0, 3/0)

- Led all rookie kickers with 106 points in 2015, second-most in Chargers history

Signed with the team prior to its Week 6 game at IND ... Finished the season 19 of 20 on FGs (95.0 FG pct.), including 12 of 12 (100.0 FG pct.) at TIAA Bank Field ... His 95.0 FG pct. is the best mark in Jaguars' single season history among kickers with at

- 10/22 at IND: Converted on FGs of 33 and 42 yards and made all three of his PATs ... His nine points were the most points by a kicker in their Jaguars debut
  • 11/5 vs. CIN: Converted on FGs of 25, 36 and a career-long 56 yards, which was
- the third longest in franchise history and made both his PATs
- 11/12 vs. LAC: Converted a 34-yard FG with three seconds remaining in the fourth quarter to send the game to OT and then converted a game-winning 30yard FG in OT
- 11/19 at CLE: Converted on FGs of 38 and 39 yards, while missing one from 41 yards and made his lone PAT attempt
- 11/26 at ARI: Converted a 43-yard FG and made all three of his PATs
- 12/3 vs. IND: Converted on FGs of 23, 30 and 39 yards and made his lone PAT
  12/10 vs. SEA: Converted on FGs of 32, 38, 51 yards and made all three of his **PATs**
- 12/17 vs. HOU: Converted on a 38-yard FG and made all six of his PATs
  12/24 at S.F.: Converted on a 45-yard FG and was 2-of-3 on his PATs
  12/31 at TEN: Converted on a 41-yard FG and made his lone PAT
  1/7 vs. BUF: Converted on a 44-yard FG and made his lone PAT

- 1/14 at PIT: Converted on a 45-yard FG in the fourth quarter and made all six of his PATs
- 1/21 at N.E.: Converted on FGs of 43 and 54 yards, the latter being the longest postseason FG in franchise history ... Made both of his PATs

## 2016 (w/SD - 16/0)

- Led the NFL with 67 touchbacks on kickoffs, and made 26 of his 32 field goal attempts
- After two seasons with the team, ranked sixth in franchise annals with 52 career made field goals

#### 2015 (w/SD - 16/0)

- Scored a rookie-leading 106 points, making 26 of 32 field goals (81.3 pct.) and 28 of 32 PATs (87.5 pct.)
- 106 points are tied for second in franchise history by a rookie
- He recorded a team-record 41 touchbacks on 73 kickoffs, second in the NFL, among

#### COLLEGE (at Texas A&M, 2012-14)

- Converted 84.0 percent of field goal tries (21 of 25) to become most accurate kicker in school history
- Second-team All-SEC placekicker by the AP in 2014
- As a senior, connected on 97 percent of all his placekicks, going 12-of-14 and 53of-53 on PATs
- Matched the school record of 10 PATs made in a single game by hitting 10-of-10 vs. Lamar in 2014

#### **PERSONAL**

- · Born in Lansing, Mich.
- Originally attended Middleton (Wis.) High before attending Edison Academic Center
- (Brandenton, Fla.) to focus on soccer
   At the age of 14, Lambo was one of the United States' top young goalkeeping prospects
- and was invited to train with the U.S. National Team

   At 15, joined Everton FC of European soccer's Premier League as a trialist where he trained alongside long-time U.S. Soccer star **Tim Howard**
- In 2008, he was the No. 8 overall pick in Major League Soccer's (MLS) draft by FC Dallas
- Twitter handle is @JoshuaLambo2

		REGULAR S	EASO	N CAR	EER S	TATIST	CS		
YEAR	TEAM	GP	PAT	ATT	FG	FGA	PCT	LG	PTS
2015	SD	16	28	32	26	32	81.3	54	106
2016	SD	16	42	46	26	32	81.3	47	120
2017	JAX	10	22	24	19	20	95.0	56	79
NFL tot	als: 2 yrs.	42	92	102	71	84	84.5	56	305

YEAR	TEAM	GP	PAT	ATT	FG	FGA	PCT	LG	PTS
2017	JAX	3	9	9	4	4	100.0	54	21
NFL tot	als: 2 yrs.	3	9	9	4	4	100.0	54	21


	CAREER HIGHS	
	GAME	<u>SEASON</u>
PATs made:	6 (12/17/17 vs. HOU)	42 (2016)
PAT attempts:	6 (12/17/17 vs. HOU)	46 (2016)
Field goals made:	4 (twice, last: 10/23/16 at ATL)	26 (2015 & 2016)
Field goal attempts:	4 (twice, last: 10/23/16 at ATL)	32 (2015 & 2016)
Longest field goal:	56 (11/5/17 vs. CIN)	56 (2017)
Points:	15 (10/23/16 at ATL)	120 (2016)

स्व	2017 GAME-BY-GAME STATISTICS										
DATE	OPP	GP	PAT	ATT	FG	FGA	PCT	LG	PTS		
09/10	at Houston										
09/17	vs. Tennessee										
09/24											
10/01											
10/08											
10/15			_	_		_			_		
10/22		1	3	3	2	2	100.0	42	9		
11/05	BYE WEEK	4	•	•	2	2	100.0	F.C	4.4		
11/05		1	2	2	3	3	100.0	56	11		
11/12		1	0	1	2	2	100.0	34	6 7		
11/19		1	1	1		3	66.7	39			
11/26		1	3	3	1	1	100.0	43	6		
	vs. Indianapolis	1	1	1	3	3	100.0	39	10		
12/10		1	3	3	3	3	100.0	51	12		
12/17		1	6	6	1	1	100.0	38	9 5		
	at San Francisco	1	2	3	1	1	100.0	46			
12/31		10	1	1	1	1	100.0	41	4		
2017 1	iotals:	10	22	24	19	20	95.0	56	79		
01/07	vs. Buffalo	1	1	1	1	1	100.0	44	4		
	at Pittsburgh	1	6	6	1	1	100.0	45	9		
01/21		1	2	2	2	2	100.0	54			
	ason totals:	3	9	9	4	4	100.0	54	<u>8</u> <b>21</b>		

2016 GAME-BY-GAME STATISTICS										
DATE OPP	GP	PAT	ATT	FG	FGA	PCT	LG	PTS		
09/11 at Kansas City	1	3	3	2	3	66.7	29	9		
09/18 vs. Jacksonville	1	5	5	1	1	100.0	25	8		
09/25 at Indianapolis	1	1	2	3	3	100.0	42	10		
10/02 vs. New Orleans	1	4	4	2	2	100.0	47	10		
10/09 at Oakland	1	4	4	1	1	100.0	36	7		
10/13 vs. Denver	1	1	1	4	4	100.0	37	13		
10/23 at Atlanta	1	3	3	4	4	100.0	42	15		
10/30 at Denver	1	1	2	0	1	0.0		1		
11/06 vs. Tennessee	1	4	5	3	3	100.0	36	13		
11/13 vs. Miami	1	3	3	1	1	100.0	45	6		
BYE WEEK										
11/27 at Houston	1	3	3	0	1	0.0		3		
12/04 vs. Tampa Bay	1	3	3	0	1	0.0		3		
12/11 at Carolina	1	1	1	1	1	100.0	32	4		
12/18 vs. Oakland	1	1	2	1	1	100.0	35	4		
12/24 at Cleveland	1	2	2	1	3	33.3	43	5		
01/01 vs. Kansas City	1	3	3	2	2	100.0	35	9		
2016 totals:	16	42	46	26	32	81.3	45	120		

# **JOSH LAMBO**

ट्स	2015 GAME-BY-GAME STATISTICS									
DATE	OPP	GI	PAT	ATT	FG	FGA	PCT	LG	PTS	
09/13	vs. Detroit	1	3	4	2	2	100.0	32	9	
09/20	at Cincinnati	1	1	1	2	3	66.7	40	7	
09/27	at Minnesota	1	2	2	0	0			2	
10/04		1	3	3	3	3	100.0	46	12	
10/12	vs. Pittsburgh	1	2	2	2	3	66.7	54	8	
10/18		1	2	2	2	2	100.0	36	8	
10/25		1	1	1	2	2	100.0	44	7	
11/01		1	2	3	2	2	100.0	49	8	
11/09	vs. Chicago BYE WEEK	1	1	2	2	2	100.0	31	7	
11/22		1	0	0	1	1	100.0	52	3	
	at Jacksonville	1	7	7	1	1	100.0	28	10	
12/06		1	Ó	Ó	1	2	50.0	51	3	
12/13		1	Ö	Ö	1	2	50.0	30	3	
12/20		1	3	4	1	2	50.0	28	6	
12/24		1	2	2	2	3	66.7	47	8	
01/03		1	2	2	2	2	100.0	50	8	
2015 1		10	5 28	32	26	32	81.3	54	106	



## MARQISE LEE

11 MARQISE LEE WIDE RECEIVER 6-0 196 LBS SOUTHERN CALIFORNIA BORN NOVEMBER 25, 1991 INGLEWOOD, CALIFORNIA ACQ: SECOND ROUND OF 2014 DRAFT (39TH) **EXP: 5TH YEAR** 



### **TRANSACTIONS**

Originally drafted by Jacksonville in the second round (39th overall) of the 2014 draft

#### PRO (Games played/started - 53/29, 3/3)

- Was first of two receivers selected by the Jaguars in the second round of 2014 draft • Became 24th WR selected by the Jaguars in franchise history, the fifth-highest in team history
- Marked the seventh USC player drafted by the Jaguars in team history, the secondmost among any colleges (Florida, 9)
- Became the seventh player in Jaguars history to return a kickoff for a TD and tied former RB Maurice Jones-Drew for longest kickoff return in team history

#### 2017 (w/ JAX - 14/14, 3/3)

- 9/17 vs. TEN: Started at WR and led the team with seven receptions for 76 yards (10.9 avg.) and also returned one punt for four yards
- 9/24 vs. BAL: Started at WR and recorded four receptions for a team-high 65 yards (16.3 avg.) and returned two punts for two yards
- 10/8 at PIT: Recorded two receptions for a team-high 49 yards, including a long reception of 31 yards
- 10/15 vs LAR: Led the team with 83 receiving yards on five receptions and also
- recorded one rush for 17 yards
   10/22 at IND: Started at WR and recorded four receptions for 72 yards (18.0 avg.), including a long reception of 45 yards
- 11/5 vs. CIN: Started at WR and led the team with eight receptions for 75 yards and one TD
- 11/12 vs. LAC: Started at WR and recorded six receptions for 55 yards and one TD and also converted a two-point conversion
- 11/19 at CLE: Led the team with five receptions for 45 yards, including a long reception of 16 yards
  • 12/3 vs. IND: Led the team with seven receptions and a game-high 86 yards
- receiving and recorded one TD
- 12/10 vs. SEA: Started at WR and recorded five receptions for 65 yards
- 1/14 at PIT: Started at WR and recorded three receptions for 28 yards
- 1/21 at N.E.: Started at WR and recorded four receptions for 41 yards

## 2016 (w/ JAX - 16/6)

Set career highs with 63 receptions for 851 yards and three TDs ... The first player to record at least one passing TD, one receiving TD and one kickoff return for a TD in a single season since 1978 (BAL's Joe Washington)

- 9/18 at S.D.: Had five receptions for a career-high-tying 75 yards (15.0 rec. avg.)
- 9/25 vs. BAL: Recorded five receptions for 44 yards (8.8 rec. avg.)
- 10/16 at CHI: Posted a team-high six receptions for 61 yards (10.2 rec. avg.) ... Returned one kickoff for 26 yards
- 10/23 vs. OAK: Posted a team-high seven receptions for 107 yards with a long reception of 38 yards, all of which were career highs and the first game with 100-plus yards ... Returned four kickoffs for 93 yards with a long return of 34 yards • 10/27 at TEN: Had one reception for 21 yards ... Returned two kickoffs for 45
- yards
   11/6 at K.C.: Posted four receptions for a team-high 84 yards (21.0 rec. avg.) ...
- Returned three kickoffs for 87 yards (29.0 avg.), including a long of 45
   11/20 at DET: Had four catches for 52 yards (13.0 rec. avg.) and his first TD reception of the season ... Rushed once for six yards and posted a 42-yard kickoff
- 11/27 at BUF: Led the team with four receptions for 37 yards and a 20-yard TD reception ... Returned one kick for 36 yards
- 12/4 vs. DEN: Started at WR and made three catches for 34 yards ... Rushed two times for 10 yards
- 12/11 vs. MIN: Started at WR and posted five receptions for a career-high 113 yards (22.6 avg.) ... Returned three kicks fo 66 yards (22.0 avg.)
   12/18 at HOU: Started at WR and returned two kickoffs for 133 yards, including
- a franchise-tying longest kickoff return with a 100-yard kickoff return TD ...
- 12/24 vs. TEN: Started at WR and recorded three receptions for 37 yards and one touchdown ... Threw first career pass in the NFL, a 20-yard touchdown to QB Blake Bortles in the fourth quarter
- 1/1 at IND: Started at WR and recorded six receptions for 86 yards (14.3 avg.)

#### 2015 (w/ JAX - 10/1)

Played in 10 games during his second season with one start, totaling 15 receptions for 191 yards (12.7 rec. avg.) for one TD ... Added five rushes for 38 yards (7.6 rush avg.)

• 9/20 vs. MIA: Had two receptions for 27 yards (13.5 avg.) in season debut ... Also rushed once for 12 yards

- 12/6 at TEN: Had one reception for 17 yards in his first start of the season at WR ... Also recorded one rush for four yards
- 12/20 vs. ATL: Had two receptions for 46 yards (23.0 avg.), including a season-long 30-yard reception in the fourth quarter
- •12/27 at N.O.: Recorded three receptions for 26 yards (8.7 rec. avg.) and one TD ... Rushed once for nine yards (9.0 rush avg.)

2014 (w/ JAX - 13/8)
Appeared in 13 games as a rookie with eight starts and registered 37 receptions for 422 yards and one TD ... Missed three consecutive games with a hamstring injury
• 9/7 at PHI: Started at WR in NFL debut and tied for the team lead with six catches

- for 62 yards with a long of 18 ... Joined WR Allen Hurns as first two rookie WRs to start in season opener in franchise history
- 9/14 at WAS: Started at WR and had two receptions for 11 yards ... Missed next • 10/12 at TEN: Returned to action after missing three games and finished with
- two receptions for 26 yards with a long of 16 yards .

   11/23 at IND: Led the team with 52 yards on three receptions (17.3 avg.) with a career-long 37-yard catch in the fourth quarter
- 11/30 vs. NYG: Started at WR and led team with six catches for 75 yards .. Scored on a 30-yard TD pass from QB Blake Bortles in the third quarter, his first
- career score
   12/7 vs. HOU: Started at WR and posted five receptions for 67 yards with a long
- of 31 yards, his third straight game with a 30-plus yard reception
   12/18 vs. TEN: Started at WR and led team with four catches for 65 yards including a 34-yard grab in the third quarter ... Marked fourth straight game with four or more receptions

- COLLEGE (at Southern California, 2011-13)

   Three-year starter who declared for the NFL Draft following his junior season
- Career totals included 248 receptions for 3,655 yards (14.7 avg.) with 29 TDs
- Owns 24 school records and set five Pac-12 Conference marks
- Won the Biletnikoff Award as a sophomore as the nation's top receiver
- Ranked first in school history in receiving yards, second in receptions and fourth in receiving TDs
- Was a long jumper and sprinter on USC's track team
- · Became the school's first Biletnikoff Award winner as a sophomore as well as unanimous All-American and All-Pac 12 Conference first-team choice
- Majored in sociology

### **PERSONAL**

- Attended Serra High School in Gardena, Calif.
- Lettered in football, basketball and track
- Earned Parade All-American as a senior as well as Super Prep All-American, Under Armour All-American, ESPNU 150, Rivals 100 and Prep Star Dream Team

  Finished with 57 receptions for 1,409 yards (24.7 avg.) with 24 TDs in final season
- along with 45 tackles and three INTs
- Was a sprinter and jumper on the track team, boasting a national prep No. 3 best 24-8 long jump, plus career bests of 44-7 in the triple jump, 6-4 in the high jump, 10.74 in the 100 meters and 22.11 in the 200 meters
- Twitter handle is @TeamLee1

6		REGULA	TATISTICS				
YEAR	TEAM	GP/GS	NO	YDS	AVG	LG	TD
2014	JAX	13/8	37	422	11.4	37	1
2015	JAX	10/1	15	191	12.7	30	1
2016	JAX	16/6	63	851	13.5	51	3
2017	JAX	14/14	56	702	12.5	45	3
NFL to	tals: 3 yrs.	53/29	171	2,166	12.7	51	8

**Additional statistics:** 15 rushes for 99 yards (6.6 rush avg.); 1-for-2 passing for 20 yards and one TD; 18 kickoff returns for 350 yards and one TD

POSTSEASON CAREER STATISTICS									
YEAR	TEAM	GP/GS	NO	YDS	AVG	LG	TD		
2017	JAX	3/3	7	69	9.9	18	0		
NFL tot	als: 3 yrs.	3/3	7	69	9.9	18	0		

Additional statistics: one rush for five yards

## MARQISE LEE



	201	7 GAME-	BY-GAME S	TATISTICS		
			REC	EIVING		
DATE	OPP	RECs	YDS	AVG.	LG	TD
09/10	at Houston	0	0	0.0	-	0
09/17	vs. Tennessee	7	76	10.9	19	0
09/24	vs. Baltimore	4	65	16.3	35	0 0
10/01	at New York Jets	2	18	9.0	10	
10/08	at Pittsburgh	2 5	49	24.5	31	0
10/15	vs. LA Rams		83	16.6	21	0
10/22	at Indianapolis	4	72	18.0	45	0
44 /05	BYE WEEK	•	7.5	0 /	4.0	
11/05	vs. Cincinnati	8	75	9.4	19	1
11/12	vs. LA Chargers	6	55	9.2	19	1
11/19	at Cleveland	5 1 7	45	9.0	16	0 0 1
11/26	at Arizona	1	13	13.0	13	0
12/03	vs. Indianapolis		86	12.3	22	
12/10	vs. Seattle	5	65	13.0	18	0
12/17	vs. Houston	0	0	0.0	-	0
12/24	at San Francisco			Inactive		
<u>12/31</u>	at Tennessee			Inactive		
2017 to	tals:	56	702	12.5	45	3
01/07	vs. Buffalo	0	0	0.0	-	0
01/14	at Pittsburgh	3	28	9.3	13	0
01/21	at New England	4	41	10.3	18	
	on totals:	7	69	9.9	18	<u>0</u>

Additional Statistics: one rushes for 17 yards, 0-for-1 passing

			PUI	NT RETURN:	S	
DATE	GAME	NO.	YDS	AVG.	LG	TD
09/10	at Houston	1	7	7.0	7	0
	vs. Tennessee	1	4	4.0	4	0
09/24	vs. Baltimore	2	2	1.0	1	0
10/01		1	0	0.0	-	0
10/08	at Pittsburgh	0	0	0.0	-	0
	vs. LA Rams	0	0	0.0	-	0
10/22	at Indianapolis	0	0	0.0	-	0
•	BYE WEEK					
11/05	vs. Cincinatti	0	0	0.0	-	0
	vs. LA Chargers	0	0	0.0	-	0
	at Cleveland	0	0	0.0	-	
11/26	at Arizona	0	0	0.0	-	0
	vs. Indianapolis	0	0	0.0	-	0
	vs. Seattle	0	0	0.0	-	0
12/17	vs. Houston	0	0	0.0	-	0
12/24	at San Francisco			Inactive		
12/31				Inactive		
2017 1	totals:	5	13	2.6	7	0
	vs. Buffalo	0	0	0.0	-	0
	at Pittsburgh	0	0	0.0	-	0
	at New England	0	0	0.0	-	0
Postse	ason totals:	0	0	0.0	-	0

2016 GAME-BY-GAME STATISTICS										
RECEIVING										
DATE	OPP	RECs	YDS	AVG.	LG	TD				
09/11	vs. Green Bay	2	22	11.0	12	0				
09/18	at San Diego	5	75	15.0	22	0				
09/25	vs. Baltimore	5	44	8.8	20	0				
10/02	vs. Indianapolis	4	28	7.0	13	0				
	BYE WEEK									
10/16	at Chicago	6	61	10.2	14	0				
10/23	vs. Oakland	7	107	15.3	38	0				
10/27	at Tennessee	1	21	21.0	21	0				
11/06	at Kansas City	4	84	21.0	51	0				
11/13	vs. Houston	4	50	12.5	18	0				
11/20	at Detroit	4	52	13.0	29	1				
11/27	at Buffalo	4	37	9.3	20t	1				
12/04	vs. Denver	3	34	11.3	17	0				
12/11	vs. Minnesota	5	113	22.6	39	0				
12/18	at Houston	0	0	0.0	-	0				
12/24	vs. Tennessee	3	37	12.3	21t	1				
01/01	at Indianapolis	6	86	14.3	22	<u>0</u>				
2016 to	tals:	63	851	13.5	51	3				

KICK RETURNS										
DATE	GAME	NO.	YDS	AVG.	LG	TD				
09/11	vs. Green Bay	0	0	0.0	-	0				
09/18	at San Diego	0	0	0.0	-	0				
09/25	vs. Baltimore	0	0	0.0	-	0				
10/02	vs. Indianapolis BYE WEEK	0	0	0.0	-	0				
10/16	at Chicago	1	26	26.0	26	0				
10/23	vs. Oakland	4	93	23.3	34	0				
10/27	at Tennessee	2	45	22.5	25	0				
11/06	at Kansas City	3	87	29.0	45	0				
11/13	vs. Houston	1	17	17.0	17	0				
11/20	at Detroit	1	42	42.0	42	0				
11/27	at Buffalo	1	36	36.0	36	0				
12/04	vs. Denver	0	0	0.0	-	0				
12/11	vs. Minnesota	3	66	22.0	25	0				
12/18	at Houston	2	133	66.5	100t	1				
	vs. Tennessee	0	0	0.0	-	0				
01/01	at Indianapolis	0	0	0.0	-	0				
2016 to	tals:	18	545	30.3	100t	1				

Additional statistics: three rushes for 23 yards (7.7 rush avg.); and one completion for 20 yards and one TD (on 12/24 vs. TEN)

2	2015 GAME-BY-GAME STATISTICS										
DATE	GAME	RECs	YDS	AVG.	LG	TD					
09/13	vs. Carolina			ina							
09/20	vs. Miami	2	27	13.5	18	0					
09/27	at New England	1	13	13.0	13	0					
10/04	at Indianapolis			ina							
10/11	at Tampa Bay			ina							
10/18	vs. Houston			ina							
10/25	vs. Buffalo			ina							
11/01	BYE WEEK										
11/08	at N.Y. Jets			ina							
11/15	at Baltimore	1	8	8.0	8	0					
11/19	vs. Tennessee	0	0	0.0	-	0					
11/29	vs. San Diego	1	3	3.0	3	0					
12/06	at Tennessee	1	17	17.0	17	0					
12/13	vs. Indianapolis	1	21	21.0	21	0					
12/20	vs. Atlanta	2	46	23.0	30	0 0 1					
12/27	at New Orleans	3	26	8.7	18						
01/03	at Houston	3	30	10.0	14	0 1					
2015 tot	als:	15	191	12.7	30	1					

Additional statistics: Five rushes for 38 yards (7.6 avg.)

# MARQISE LEE

	<b>201</b> /	4 GAME-BY	/-GAME ST	ATISTICS		
DATE	CAME	DEC	VDC	AV.C	1.6	
DATE	GAME	RECs	YDS	AVG.	LG	<u>TD</u>
09/07	at Philadelphia	6	62	10.3	18	0
09/14	at Washington	2	11	5.5	8	0
09/21	vs. Indianapolis			ina		
09/28	at San Diego			ina		
10/05	vs. Pittsburgh			ina		
10/12	at Tennessee	2	26	13.0	16	0
10/19	vs. Cleveland	1	20	20.0	20	0
10/26	vs. Miami	1	9	9.0	9	0
11/02	at Cincinnati	0	0	0.0	-	0
11/09	vs. Dallas	1	13	13.0	13	0
	BYE WEEK					
11/23	at Indianapolis	3	52	17.3	37	0
11/30	vs. N.Y. Giants	6	75	12.5	30	1
12/07	vs. Houston	5	67	13.4	31	0
12/14	at Baltimore	4	14	3.5	13	0
12/18	vs. Tennessee	4	65	16.3	34	0
12/28	at Houston	2	8	4.0	4	0
2014 to	tals:	37	422	11.4	37	1

Additional statistics: Three rushes for nine yards (3.0 avg.)



## KAPRON LEWIS-MOORE



### **TRANSACTIONS**

Originally drafted by Baltimore in the sixth round (200th overall) in the 2013 draft ... Waived on 9/3/16 ... Signed to the practice squad by Baltimore on 9/4/16 ... Signed by Chicago on 1/6/17 ... Waived on 8/29/17 ... Signed to the practice squad by Baltimore on 10/10/17 ... Signed by Jacksonville on 2/6/18

PRO (Games played/started - 5/0)
Appeared in five career games and totaled three solo tackles

#### 2017 (w/ BAL - ps)

Spent training camp with Chicago and spent time on Baltimore's practice squad

2016 (w/ BAL - ps)
Spent the season on Baltimore's practice squad

2015 (w/ BAL - 5/0) Recorded three solo tackles

2014 (w/ BAL - IR)
Placed on injured/reserve on 8/25/14

2014 (w/ BAL - IR)
Placed on reserve/non-football injury on 8/27/13

- COLLEGE (at Notre Dame, 2008-12)

   Started 42 of 45 career games and totaled 180 tackles (79 solo), 12.0 sacks, 22 tackles for a loss, five forced fumbles and three fumble recoveries
- College teammates with current Jaguars TE Ben Koyack

### **PERSONAL**

- Attended Weatherford High School (Weatherford, Texas) and received second-team all-district honors following junior season
- Collected 50 tackles and added six sacks, two forced fumbles and three recovered
- Named to the Fabulous 55 team by the Austin American-Statesman

## **BRANDON LINDER**



#### TRANSACTIONS

Originally drafted by Jacksonville in the third round (93rd overall) of the 2014 draft ... Placed on injured reserve on 10/5/15

- PRO (Games played/started 45/45, 3/3)
  Switched from RG to C prior to the 2016 season
  First player from the University of Miami ever drafted by the Jaguars
- Became 24th offensive lineman drafted by the Jaguars in franchise history

#### 2017 (w/ JAX - 13/13, 3/3)

Selected as an offensive captain by his teammates for the 2017 season ... Part of an offensive line that helped the team lead the league in rushing for the first time in franchise history and allow a franchise-low 24 sacks

- 9/10 at HOU: Started at C and helped pave the way for the team to rush for 155 yards ... Did not allow a sack
- 9/24 vs. BAL: Started at C and helped the team rush for 166 yards and did not allow a sack
- 10/1 at NYJ: Started at C and helped the team rush for 175 yards
- 11/5 vs. CIN: Started at RG in place of injured A.J. Cann and helped the team rush for 149 yards ... Part of a unit that allowed zero sacks for the third time this
- 11/12 vs. LAC: Started at C and helped the team rush for 135 yards
- 11/19 at CLE: Started at C and helped the team rush for 139 yards
- 12/10 vs. SEA: Started at C and helped the team rush for 156 yards and did not allow a sack
- 12/17 vs. HOU: Started at C and helped the team rush for 138 yards
- 1/14 at PIT: Started at C and helped the team rush for 164 yards and did not allow a sack

### 2016 (w/ JAX - 14/14)

Part of an offensive line that allowed its fewest sacks since 2007 (34)

- 9/11 vs. G.B.: Made his first career start at C in team's season opener
- 9/18 at S.D.: Started at C
- 9/25 vs. BAL: Inactive (knee)
- 10/2 vs. IND: Started at C, helping the team rush for 136 yards
- 10/16 at CHI: Started at C
- 10/23 vs. OAK: Started at C
- 10/27 at TEN: Started at C 11/6 at K.C.: Started at C, helping the team rush for a season-high 205 yards
- 11/13 vs. HOU: Started at C
- 11/20 at DET: Started at C and was part of an offensive line that did not allow a
- 11/27 at BUF: Started at C
- 12/4 vs. DEN: Started at C and helped the team rush for 154 yards
- 12/11 vs. MIN: Inactive (ankle)
- 12/18 at HOU: Started at C
- 12/24 vs. TEN: Started at C
- 1/1 at IND: Started at C, only to play seven snaps, before leaving the game with a concussion and not returning

#### <u> 2015 (w/ JAX - 3/3)</u>

Placed on season-ending IR because of surgery to repair a labral tear in his left shoulder after injury suffered in Week 3

- 9/13 vs. CAR: Started at RG to kick off his second season with the Jaguars
- 9/20 vs. MIA: Helped the Jaguars rush for 123 yards and did not allow a sack

### 2014 (w/ JAX - 15/15)

Started 15 games at RG as a rookie ... Part of OL that helped club finish sixth in the NFL in average per rush (4.5)
• 9/7 at PHI: Started at RG in his NFL debut, one of three Jaguars rookies to start

- on opening day (WR Marqise Lee, WR Allen Hurns)
   10/19 vs. CLE: Helped pave the way for an offense that rushed for a season-high
- 185 yards
- 10/26 vs. MIA: Helped paved the way for the club to rush for 176 yards, which was the first time since 2010 the team eclipsed 150-plus rushing yards in back-to-
- 12/28 at HOU: Started at RG and was part of OL that helped team produce 121 yards on 14 carries (8.6 avg.)

## COLLEGE (at Miami (Fla.), 2010-13)

- Four-year starter and started 42 games (37 at RG, 2 at LT, 3 at C)
   Finished career with 35 TD-resulting blocks and 275 key blocks/knockdowns
- As a senior, named team's Most Valuable Player after leading team with 90 percent grade for blocking consistency, 11 TD-resulting blocks and 84 knockdowns
- Majored in health education

- Attended St. Thomas Aquinas High School in Ft. Lauderdale, Fla.
- Named U.S. Army All-American and was rated the third-best center in the country by Rivals.com
- Helped team compile a 28-1 record during his final two seasons and captured the Class 5A state title as a junior
- Twitter handle is @BrandonLinder65

## LERENTEE MCCRAY



Originally signed with Denver as an undrafted rookie on 4/27/13 ... Signed with Green Bay as an unrestricted free agent on 4/18/16 ... Traded by Green Bay to Buffalo for a 2018 draft pick on 8/30/16 ... Signed by Jacksonville as an unrestricted free agent on

#### PRO (Games played/started - 50/0, 7/0)

- Career totals include 31 tackles (16 solo), 3.0 sacks and two forced fumbles in four years with stops in Denver, Green Bay and Buffalo
- Captured a Super Bowl championship in 2015 with Denver

- 2017 (w/ JAX 13/0, 3/0)
   9/10 at HOU: Saw action at LB and recorded three tackles (one solo), 1.5 sacks and one tackle for a loss
  - 9/17 vs. TEN: Saw action at LB
  - 11/5 vs. CIN: Recorded a solo special teams tackle and one pass defensed
  - 11/12 vs. LAC: Assisted on one special teams tackle
  - 11/19 at CLE: Recorded two special teams tackles (one solo) and saw action at
  - 11/26 at ARI: Recorded one solo special teams tackle
  - 12/3 vs. IND: Assisted on one special teams tackle
  - 12/10 vs. SEA: Recorded one solo special teams tackle
  - 12/17 vs. HOU: Recorded one solo special teams tackle
  - 12/24 at S.F.: Recorded one solo special teams tackle
  - 1/7 vs. BUF: Assisted on two special teams tackles

Totaled 10 tackles (four solo), one forced fumble and five special teams tackles

- 10/9 at L.A.: Posted one solo tackle and one forced fumble
- 10/30 vs. N.E.: Tallied a season-high four tackles, in addition to one special teams tackle

## 2015 (w/ DEN, 11/0)

Tallied 13 tackles (seven solo), and saw action in all three postseason games, including Super Bowl 50

• 11/8 at IND: Recorded a season-high four stops (two solo)

## 2014 (w/ DEN, 13/0, 1/0)

Posted six tackles (four solo), one forced fumble and one pass defensed during his rookie season

#### 2013 (w/ DEN - IR)

Spent the season on injured reserve with an ankle injury

## COLLEGE (at Florida, 2008-12)

- Appeared in 40 games with 25 starts and totaled 65 tackles (40 solo), including 12.5 tackles for loss and 4.5 sacks
- Helped the Gators to the 2008 SEC Championship

- Attended Dunnellon (Fla.) High School, where he played WR and LB and totaled 118 tackles and 9.0 sacks during his senior season
- Can be found on Twitter on @Liiive\_55

REGULAR SEASON CAREER STATISTICS												
DATE	TEAM	GP/GS	TKL	SOLO	ASST	TFL	SACKS	ST	FF	FR	INT	PD
2013	DEN	•				I	R					
2014	DEN	13/0	6	4	2	0	1.0	0	1	0	0	1
2015	DEN	11/0	13	7	6	1	0.5	2	0	0	0	0
2016	BUF	13/0	10	4	6	0	0.0	5	1	0	0	0
2017	JAX	13/0	3	1	2	1	1.5	9	0	0	0	1
NFL to	otals: 5 y	rs. 50/0	32	16	16	2	3.0	16	2	0	0	2

			POSTS	SEASON	CARE	ER S	TATISTIC	S				
DATE	TEAM	GP/GS	TKL	S0L0	ASST	TFL	SACKS	ST	FF	FR	INT	PD
2014	DEN	1/0	2	1	1	0	0.0	0	0	0	0	0
2015	DEN	3/0	0	0	0	0	0.0	0	0	0	0	0
2017	JAX	3/0	0	0	0	0	0.0	3	0	0	0	0
NFL to	otals: 4 yrs.	7/0	2	1	1	0	0.0	3	0	0	0	0

	CAREER HIGHS	
	<u>GAME</u>	SEASON
Tackles:	6 (10/11/15 vs. T.B.)	18 (2015)
Tackles for loss:	1 (11/15/15 at BAL)	1 (2015)
Passes defensed:	1 (twice, last: 11/5/17 vs. CIN)	1 (2015, '17)
Special teams tackles:	2 (twice; last: 11/19/17 at CLE)	9 (2017)

स	2017 GAME-BY-GAME STATISTICS										
DATE	OPP	TKL	SOLO	ASST	TFL	SACKS	ST	FF	FR	INT	PD
09/10	at Houston	3	1	2	1	1.5	0	0	0	0	0
09/17	vs. Tennessee	0	0	0	0	0.0	0	0	0	0	0
09/24						Inactive					
10/01						Inactive					
10/08						Inactive					
10/15		0	0	0	0	0.0	0	0	0	0	0
10/22	at Indianapolis BYE WEEK	0	0	0	0	0.0	0	0	0	0	0
11/05		0	0	0	0	0.0	1	0	0	0	1
11/12		Ō	Ö	Ö	Ō	0.0	1	Ō	Ō	Ō	0
11/19		0	0	0	0	0.0	2	0	0	0	0
11/26	at Arizona	0	0	0	0	0.0	1	0	0	0	0
12/03	vs. Indianapolis	0	0	0	0	0.0	1	0	0	0	0
12/10		0	0	0	0	0.0	1	0	0	0	0
12/17		0	0	0	0	0.0	1	0	0	0	0
	at San Francisco	0	0	0	0	0.0	1	0	0	0	0
12/31		0	0	0	0	0.0	0	0	0	0	0
2017 1	totals:	3	1	2	1	1.5	9	0	0	0	1
01/07	vs. Buffalo	0	0	0	0	0.0	2	0	0	0	0
01/14		0	0	0	0	0.0	0	0	0	0	0
01/21	at New England	0	0	0	0	0.0	1	0	0	0	0 <b>0</b>
Postse	ason totals:	0	0	0	0	0.0	3	0	0	0	0

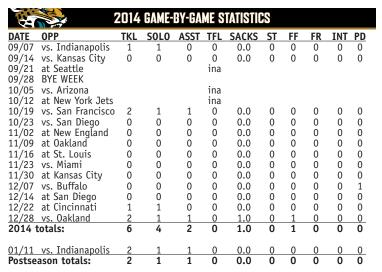
### BIG PLAY MCCRAY FOUNDATION INC.

- The Big Play McCray Foundation Inc. provides at-risk youth with outreach programs that include physical fitness activities, educational advancement workshops and wellness programs in an effort to promote healthy and active lifestyles as well as higher education.
- Lerentee McCray wore cleats representing his foundation during the NFL's "My Cause, My Cleats" camp<mark>aign and cited ho</mark>w his foundation empowers him to "be better, serve more and make a difference."

## **LERENTEE MCCRAY**

2016 GAME-BY-GAME STATISTICS											
DATE	OPP	TKL	S0L0	ASST	TFL	SACKS	ST	FF	FR	INT	PD
09/11	at Baltimore	2	1	1	0	0.0	0	0	0	0	0
09/15		0	0	0	0	0.0	1	0	0	0	0
09/25		0	0	0	0	0.0	0	0	0	0	0
10/02	at New England	0	0	0	0	0.0	0	0	0	0	0
	at Los Angeles	1	1	0	0	0.0	0	1	0	0	0
	vs. San Francisco	1	0	1	0	0.0	0	0	0	0	0
10/23		2	1	1	0	0.0	1	0	0	0	0
	vs. New England	4	1	3	0	0.0	1	0	0	0	0
	at Seattle	0	0	0	0	0.0	0	0	0	0	0
11/14											
11/20		0	0	0	0	0.0	0	0	0	0	0
	vs. Jacksonville	0	0	0	0	0.0	0	0	0	0	0
	at Oakland	0	0	0	0	0.0	1	0	0	0	0
	vs. Pittsburgh				ina						
	vs. Cleveland				ina						
	vs. Miami				ina						
01/01	at New York Jets	0	0	0	0	0.0	1	0	0	0	0_
2016	totals:	10	4	6	0	0.0	5	1	0	0	0

E	2015 GAME-BY-GAME STATISTICS										
DATE	OPP	TKL	S0L0	ASST	TFL	SACKS	ST	FF	FR	INT	PD
09/13	vs. Baltimore				ina						_
09/17	at Kansas City				ina						
09/27	at Detroit	2	1	1	0	0.0	0	0	0	0	0
	vs. Minnesota				ina						
10/11	at Oakland				ina						
	at Cleveland	3	2	1	0	0.5	0	0	0	0	0
	BYE WEEK										
	vs. Green Bay	3	1	2	1	0.0	0	0	0	0	0
	at Indianapolis	4	2	2	0	0.0	0	0	0	0	0
	vs. Kansas City	0	0	0	0	0.0	1	0	0	0	0
11/22	at Chicago	0	0	0	0	0.0	0	0	0	0	0
	vs. New England	0	0	0	0	0.0	0	0	0	0	0
	at San Diego	1	1	0	0	0.0	1	0	0	0	0
	vs. Oakland	0	0	0	.0	0.0	0	0	0	0	0
	at Pittsburgh				ina						
	vs. Cincinnati	0	0	0	0	0.0	0	0	0	0	0
	vs. San Diego	0	0	0	0	0.0	0	0	0	0	0_
2015 1	totals:	13	7	6	1	0.5	2	0	0	0	0
01/17	vs. Pittsburgh	0	0	0	0	0.0	0	0	0	0	0
	vs. New England	0	0	0	0	0.0	0	0	0	0	0
02/07	vs. Carolina	0	0	0	0	0.0	0	0	0	0	0
Postse	ason totals:	0	0	0	0	0.0	0	0	0	0	0





## DEXTER MCDOUGLE



### **TRANSACTIONS**

Originally drafted by the New York Jets in the third round (80th overall) in the 2014 draft ... Waived on 9/4/16 ... Signed to the practice squad by the New York Jets on 9/6/16 ... Promoted to the active roster on 11/12/16 ... Traded to Philadelphia in exchange for S **Terren Brooks** on 8/27/17 ... Waived on 11/13/17 ... Signed by New Orleans on 11/21/17 ... Waived on 11/28/17 ... Signed by Jacksonville on 1/23/18

### PRO (Games played/started - 29/0)

Appeared in 29 career games with Philadelphia, New Orleans and the New York Jets and has totaled five tackles (three solo) and eight special teams tackles

2017 (w/ PHI - 8/0; w/ N.O. - 1/0)
Recorded two solo tackles and four special teams tackles

2016 (w/ NYJ - 6/0) Recorded one special teams tackles

2015 (w/ NYJ - 14/0)
Recorded three tackles and three special teams tackles

2014 (w/ NYJ - IR)
Placed on injured/reserve on 8/20/14

## COLLEGE (at Maryland, 2009-13)

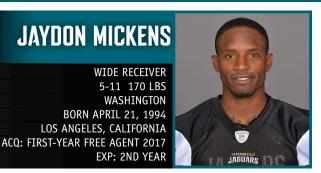
- Started 28 of 39 career games
- Was a three-year starter at cornerback and compiled 151 tackles, 22 PDs, six INTs, 5.5 tackles for a loss, one forced fumble and one fumble recovery along with two defensive TDs
- Received the first 'Dexter McDougle Ultimate Team Player Award' at the team banquet for his leadership following injury, which is named in his honor

- Attended Stafford Senior High School (Fredericksburg, Va.) and played free safety, cornerback, running back and wide receiver
- Recorded 97 tackles and six interceptions as a senior in 2008 and caught 48 passes
- for 885 yards and 11 TDs and rushed for 457 yards and nine scores on 76 carries

  Named honorable mention All-Met by the Washington Post following his senior
- High school and college teammates with Carolina WR Torrey Smith

## **JAYDON MICKENS**

## 85 **JAYDON MICKENS** WIDE RECEIVER 5-11 170 LBS WASHINGTON BORN APRIL 21, 1994 LOS ANGELES, CALIFORNIA



### TRANSACTIONS

Originally signed with Oakland as an undrafted rookie on 5/13/16 ... Waived on 9/3/16 ... Signed to the practice squad by Oakland on 9/4/16 ... Waived by Oakland on 9/4/17 ... Signed to the practice squad by Jacksonville on 9/19/17 ... Promoted to the active roster on 10/21/17

PRO (Games played/started - 10/0, 2/0)

Spent the 2016 season on Oakland's practice squad ... Started the 2017 season on Jacksonville's practice squad before being promoted to the active roster prior to Week

### 2017 (w/ JAX - 10/0, 2/0)

- 10/22 at IND: Saw action at WR and on special teams in his NFL debut
- 11/5 vs. CIN: Returned three punts for 82 yards, including a 63-yard return for
- 11/12 vs. LAC: Recorded one reception for 11 yards and returned seven punts for 30 yards
  • 11/19 at CLE: Returned four punts for 38 yards and saw action at WR
- 12/10 vs. SEA: Returned three punts for 72 yards, including a career-long return
- of 72 yards
   12/17 vs. HOU: Recorded four receptions for 61 yards and two TDs, which were the first receiving TDs of his career

## COLLEGE (at Washington, 2012-15)

- Appeared in 53 career games (35 starts) and totaled 203 receptions for 2,187 yards and 12 TDs
- Finished career second in school history in receptions and fifth in receiving yards
- For his career, returned 19 kickoffs for 408 yards (21.5 avg.)

- Attended Dorsey (Los Angeles) High School and earned first-team All-City as a running back in 2011 and helped lead the Dons to an 11-2 overall record and a trip to the semifinals of the CIF Los Angeles Section Division I playoffs
- Named to the Tacoma News-Tribune's "Western 100" listing of the top 100 recruits in the western U.S.
- Also a sprinter and long jumper in high school

		REGULAR	SEASON C	AREER STA	TISTICS		
<b>YEAR</b> 2017	TEAM JAX	<b>GP/GS</b> 10/0	RECs 6	<b>YDS</b> 77	<b>AVG.</b> 12.8	<b>LG</b> 41	<b>TD</b> 2
	als: 1 yr.	10/0	6	77	12.8	41	2
			PUNT R	ETURNS			
YEAR	TEAM	GP/GS	NO	YDS	AVG.	LG	TD
2017	JAX	10/0	28	287	10.3	72	1
NFL to	tals: 1 yr.	10/0	28	287	10.3	72	1

ÇH.		POST	SEASON CA	REER STATI	STICS		
YEAR	TEAM	GP/GS	RECs	YDS	AVG.	LG	TD
2017	JAX	2/0	0	0	0.0	-	0
NFL tot	als: 1 yr.	2/0	0	0	0.0	-	0

	2					
	201	7 GAME-	BY-GAME S	STATISTICS		
DATE	ÖPP	RECs	YDS	AVG.	LG	TD
09/10	at Houston			ps		
09/17	vs. Tennessee			ps		
09/24	vs. Baltimore			ps		
10/01	at New York Jets			ps		
10/08	at Pittsburgh			ps		
10/15	vs. LA Rams			ps		
10/22	at Indianapolis	0	0	0.0	-	0
	BYE WEEK					
11/05	vs. Cincinnati	0	0	0.0	-	0
11/12	vs. LA Chargers	1	11	11.0	11	0
11/19	at Cleveland	0	0	0.0	-	
11/26	at Arizona	0	0	0.0	-	0
12/03	vs. Indianapolis	0	0	0.0	-	0
12/10	vs. Seattle	0	0	0.0	-	0
12/17	vs. Houston	4	61	15.3	41	0 2 0
12/24	at San Francisco	1	5	5.0	5	
<u>12/31</u>	at Tennessee	0	0	0.0	-	0 <b>2</b>
2017 to	tals:	6	77	12.8	41	2
01/07	vs. Buffalo	0	0	0.0	-	0
01/14	at Pittsburgh			Inactive		
01/21	at New England	0 <b>0</b>	0	0.0	-	0
Postseas	Postseason totals:		0	0.0	-	0

Additional Statistics: one special teams tackle

		PUNT RETURNS					
DATE	GAME	NO.	YDS	AVG.	LG	TD	
09/10	at Houston			ps			
09/17	vs. Tennessee			ps			
09/24	vs. Baltimore			ps			
10/01	at New York Jets			ps			
	at Pittsburgh			ps			
10/15	vs. LA Rams			ps			
10/22	at Indianapolis	0	0	0.0	-	0	
	BYE WEEK						
	vs. Cincinatti	3	82	27.3	63t	1	
11/12	vs. LA Chargers	7	30	4.3	14	0	
	at Cleveland	4	38	9.5	11	0	
	at Arizona	1	14	14.0	14	0	
12/03	vs. Indianapolis	0	0	0.0	-	0	
12/10	vs. Seattle	3	72	24.0	72	0	
12/17	vs. Houston	5	38	7.6	26	0	
12/24	at San Francisco	0	0	0.0	-	0	
12/31	at Tennessee	5	13	2.6	7	0 1	
2017	totals:	28	287	10.3	72	1	
	vs. Buffalo	1	0	0.0	0	0	
	at Pittsburgh			Inactive			
	at New England	0	0	0.0	-	0	
Postse	ason totals:	1	0	0.0	0	0	

# **CHARLIE MILLER**



### TRANSACTIONS

Originally signed by Jacksonville as an undrafted rookie on 5/1/17 ... Waived by Jacksonville on 7/17/17 ... Signed to the practice squad by Jacksonville on 10/18/17

## PRO (Games played/started - ps)

Spent the final 14 weeks of the 2017 season on the team's practice squad

### COLLEGE (at Dartmouth 2013-16)

- Saw action in 24 career games and registered 70 tackles, three tackles for a loss, three INTs and four passes defensed
- All-Ivy Second Team as a senior

- Attended Totino Grace High School
- First-team all-state, all-metro and all-conference after helping Totino Grace to its third-consecutive state championship as a senior

# DONTE MONCRIEF

## 10 **DONTE MONCRIEF** WIDE RECEIVER 6-2 216 LBS **MISSISSIPPI** BORN AUGUST 6, 1993 RALEIGH, MISSISSIPPI ACQ: UFA (INDIANAPOLIS) 2018 EXP: 5TH YEAR



### **TRANSACTIONS**

Originally drafted by Indianapolis in the third round (90th overall) in the 2014 NFL Draft ... Signed as an unrestricted free agent by Jacksonville on 3/15/18

### PRO (Games played/started - 53/27)

Career totals include 152 receptions for 1,875 yards and 18 TDs in four seasons in

### 2017 (w/ IND - 12/8)

Appeared in 12 games with eight starts totaling 26 receptions for 391 yards and two

- 10/16 at TEN: Tallied five receptions for a season-high 67 yards
- 11/12 vs. PIT: Recorded one reception for 60 yards and one TD

### 2016 (w/ IND - 9/7)

Saw action in nine games with seven starts and recorded 30 receptions for 307 yards and a career-high seven TDs ... Recorded a TD reception in five straight games from Week 8 to Week 13 (Week 10 served as the team's bye week)

- 9/11 vs. DET: Recorded six receptions for 64 yards and one TD
- 11/24 vs. PIT: Totaled six receptions for 45 yards and one TD

2015 (w/ IND - 16/10)
Played in all 16 games, starting 10 and recorded career highs with 64 receptions for 733 yards and six TDs ... Began the season with three straight games with a receiving TD

- 9/21 vs.NYJ: Recorded seven receptions for 122 yards and one TD
- 10/4 vs. JAX: Tallied six catches for 75 yards
- 10/18 vs. N.E.: Recorded six receptions for 69 yards and one TD
- 11/29 vs. T.B.: Recorded a career-high eight receptions for 114 yards

## 2014 (w/ IND - 16/2, 3/1)

Played in all 16 games with two starts and totaled 32 receptions for 444 yards and three TDs

- 10/26 at PIT: Recorded seven receptions for 113 yards and one TD
- 11/30 vs. WAS: Totaled three receptions for a career-high 134 yards and a career-high two TDs

## COLLEGE (at Mississippi, 2010-13)

- Started in 37 of 38 career games and finished his career ranked third in school history in receptions (156), receiving yards (2,371) and receiving touchdowns (20)

  • Started all 13 contests and totaled 59 receptions for 938 yards (15.9 avg.) and six TDs in his senior year in 2013
- Totaled a career-high 66 receptions, which led the team, for 979 receiving yards, the second-best total in a single season by a Rebel and compiled a 75.3 receiving yards per game average, which was fifth-best in the SEC.

  • Tied the school single-season record with 10 touchdown receptions in 2012

- Attended Raleigh (Miss.) High School and was named a SuperPrep and PrepStar All-America selection as a senior after totaling 21 catches for 441 yards and nine touchdowns
- Named MVP of the school's basketball team and was a two-time Class 3A state champion in the long jump

E.	5	REGULA	R SEASON	I CAREER ST	ATISTICS		
YEAR	TEAM	GP/GS	NO	YDS	AVG	LG	TD
2014	IND	16/2	32	444	13.9	79t	3
2015	IND	16/10	64	733	11.5	33	6
2016	IND	9/7	30	307	10.2	39	7
2017	IND	12/8	26	391	15.0	60t	2
NFL tot	als: 4 yrs.	53/27	152	1,875	12.3	79t	18

C.		POSTS	SEASON O	TISTICS			
YEAR	TEAM	GP/GS	NO	YDS	AVG	LG	TD
2014	IND	3/1	5	86	17.2	36t	<u> </u>
NFL tot	als: 4 yrs.	3/1	5	86	17.2	36t	1

	CAREER HIGHS	
	GAME	<u>SEASON</u>
Receptions:	8 (11/29/15 vs. TB)	64 (2015)
Receiving yards:	134 (11/30/14 vs. WAS)	733 (2015)
Longest reception:	79t (11/30/14 vs. WAS)	79t (2014)
Receiving touchdowns:	2 (11/30/14 vs. WAS)	7 (2016)

	2017 GAME-BY-GAME STATISTICS									
	RECEIVING									
DATE	OPP	RECs	YDS	AVG.	LG	TD				
09/10	at L.A. Rams	1	50	50.0	50	0				
09/17	vs. Arizona	2	18	9.0	15	0				
09/24	vs. Cleveland	2	44	22.0	34	0				
10/01	at Seattle	3	30	10.0	18	1				
10/08	vs. San Francisco	3	32	10.7	15	0				
10/16	at Tennessee	5	67	13.4	23	0				
10/22	vs. Jacksonville	2	30	15.0	22	0				
10/29	at Cincinnati	0	0	0.0	-	0				
11/05	at Houston	1	7	7.0	7	0				
11/12	vs. Pittsburgh	1	60	60.0	60t	1				
	BYE WEEK									
11/26	vs. Tennessee	1	16	16.0	16	0				
12/03	at Jacksonville	5	37	7.4	9	0				
12/10	at Buffalo			Inactive						
12/17	vs. Denver			Inactive						
12/24	at Baltimore vs. Houston			Inactive Inactive						
12/31										
2017 to	tals:	26	391	15.0	60t	60				

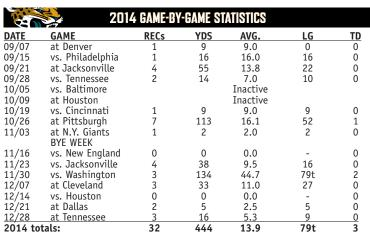
## DONTE MONCRIEF'S GAMECHANGER FOUNDATION

- The mission of Donte Moncrief's GameChanger Foundation is to provide children from financially-disadvantaged families with resources and support.
- Moncrief participates in the "You Gotta Believe Football Camp" in Jackson, Miss. and has taken underprivileged kids shopping for Christmas.
- In July 2017, Moncrief held "Backpack Attack" in Indianapolis, Ind. to provide backpacks and school supplies to 100 children.

# **DONTE MONCRIEF**

	201	6 GAME-BY	-GAME ST	TATISTICS		
			RECE	IVING		
DATE	OPP	RECs	YDS	AVG.	LG	TD
09/11	vs. Detroit	6	64	10.7	32	1
09/18	at Denver	1	9	9.0	9	0
09/25	vs. San Diego			Inactive		
10/02	at Jacksonville			Inactive		
10/09	vs. Chicago			Inactive		
10/16	at Houston			Inactive		
10/23	at Tennessee			Inactive		
10/30	vs. Kansas City	4	41	10.3	15	1
11/06	at Green Bay	3	55	18.3	39	1
	BYE WEEK					
11/20	vs. Tennessee	4	37	9.3	17	1
11/24	vs. Pittsburgh	6	45	7.5	12	1
12/05	at N.Y. Jets	4	26	6.5	10	1
12/11	vs. Houston	0	0	0.0	-	0
12/18	at Minnesota			Inactive		
12/24	at Oakland	2	30	15.0	24t	1
01/01	vs. Jacksonville			Inactive		
2016 tot	als:	30	307	10.2	39	7

	201	5 GAME-BY	-GAME ST	ATISTICS		
DATE	GAME	RECs	YDS	AVG.	LG	TD
09/13	at Buffalo	6	46	7.7	15	1
09/20	vs. N.Y. Jets	7	122	17.4	30	1
09/27	at Tennessee	4	32	8.0	11t	1
10/04	vs. Jacksonville	6	75	12.5	21	0
10/08	at Houston	1	3	3.0	3	0
10/18	vs. New England	6	69	11.5	20	1
10/25	vs. New Orleans	4	34	8.5	12	1
11/02	at Carolina	2	18	9.0	13	0
11/08	vs. Denver	3	30	10.0	15	0
	BYE WEEK					
11/22	at Atlanta	5	41	8.2	11	0
11/29	vs. Tampa Bay	8	114	14.3	31	0
12/06	at Pittsburgh	1	33	33.0	33	0
12/13	at Jacksonville	3	52	17.3	33	0
12/20	vs. Houston	5	51	10.2	21	1
12/27	at Miami	2	15	7.5	8	0
01/03	vs. Tennessee	1	-2	-2.0	-2	
2015 tot	tals:	64	733	11.5	33	6






# **JALEN MYRICK**

31 **JALEN MYRICK** 

**CORNERBACK** 5-11 200 LBS **MINNESOTA** BORN FEBRUARY 27, 1995 BLOOMINGDALE, GEORGIA ACQ: SEVENTH ROUND OF 2017 DRAFT (222ND) **EXP: 2ND YEAR** 



### **TRANSACTIONS**

Originally drafted by Jacksonville in the seventh round (222nd overall) of the 2017

## PRO (Games played/started - 5/0, 2/0)

Resserve CB who was active on special teams during his rookie year

- 2017 (w/ JAX 5/0, 2/0)
   10/8 at PIT: Made his NFL debut and saw action on special teams
- 12/17 vs. HOU: Saw action at CB and on special teams and had one pass defensed
- 12/24 at S.F.: Saw action on special teams and blocked a PAT that Aaron Colvin returned for two points

## COLLEGE (at Minnesota, 2013-16)

- Totaled 93 tackles (63 solo), eight tackles for a loss, 21 passes defensed, two fumble recoveries and five interceptions in 40 career games
- Started all 13 games in his senior season and recorded 41 tackles, 11 pass breakups and one INT ... Also returned 13 kickoffs for 287 yards and nine punts for 44 yards
- Named All-Big Ten Honorable Mention by the conference coaches in 2015, his junior
- As a sophomore, ranked second in the Big Ten with a 28.2-yard kickoff return average

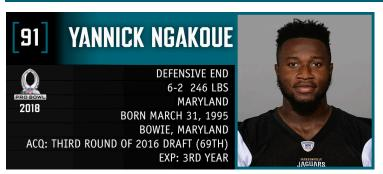
- Son of Glynn and Rhonda Myrick
- Attended Savannah Christian Prep
- Led team to an 8-4 record in 2012 after going a perfect 11-0 record as a junior in
- Made 50 tackles and recorded six pass breakups and two INTs as a senior
   Had 25 tackles as a junior with 14 pass breakups and two INTs, returning one for
- Scored 14 offensive TDs as a senior and 16 as a junior
- Earned a two-star ranking from Rivals.com and Scout.com

CH T		REGUL	AR SEA	ISON C	AREER	STATISTI	CS			
YEAR	TEAM	GP/GS	TKL	SOLO	ASST	SACKS	FF	FR	PD	INT
2017	JAX	5/0	0	0	0	0.0	0	0	0	0
NFL to	tals: 1 yr.	5/0	0	0	0	0.0	0	0	0	0
	The same of the sa									

E			POSTS	EASON	CARE	ER S	TATISTIC	S				
DATE	TEAM	GP,	GS TKL	S0L0	ASST	TFL	SACKS	ST	FF	FR	INT	PD
2017	JAX	2/0	0	0	0	0	0.0	1	0	0	0	0
NFL to	otals: 1 yrs.	2/0	0	0	0	0	0.0	1	0	0	0	0

		M17 F	AME-D	Y-GAME	QT/1	riotino				
Œ	11 707									
DATE	OPP	TKL	SOLO	ASST	ST	SACKS	FF	FR	PD	INT
09/10	at Houston			Inactive						
09/17				Inactive						
	vs. Baltimore			Inactive						
	at New York Jets			Inactive						
	at Pittsburgh	0	0	0	0	0.0	0	0	0	0
	vs. LA Rams			Inactive						
10/22	at Indianapolis			Inactive						
	BYE WEEK									
	vs. Cincinnati	0	0	0	0	0.0	0	0	0	0
	vs. LA Chargers			Inactive	,					
	at Cleveland			Inactive						
	at Arizona			Inactive						
12/03	vs. Indianapolis			Inactive	,					
12/10	vs. Seattle			Inactive						
	vs. Houston	0	0	0	0	0.0	0	0	1	0
12/24	at San Francisco	0	0	0	0	0.0	0	0	0	0
	at Tennessee	0	0	0	0	0.0	0	0	0	<u>0</u>
2017	totals:	0	0	0	0	0.0	0	0	1	0
04 /07	D			T 4.5						
	vs. Buffalo	•	_	Inactive		0.0	_	_	^	0
	at Pittsburgh	0	0	0	1	0.0	0	0	0	0
	at New England	0	0	0	0_	0.0	0	0	0	<u>0</u>
Postse	ason totals:	0	0	0	1	0.0	0	0	0	U

# YANNICK NGAKOUE



### TRANSACTIONS

Originally drafted by Jacksonville in the third round (69th overall) of the 2016 NFL

- PRO (Games played/started 32/31, 3/3)

   Made his NFL debut in team's season opener in 2016
- Owns the franchise rookie record for sacks in a single season (8.0)
- Of his 20.0 career sacks, 10 have been strip-sacks
- His 20.0 sacks in 32 career games are the most by a Jaguars player in franchise history
- Led the league with six forced fumbles in 2017
- Earned his first career Pro Bowl nod in 2017

- 2017 (w/ JAX 16/16, 3/3)
   9/10 at HOU: Started at DE and recorded four tackles (three solo), two stripsacks and one fumble recovery
  - 9/24 vs. BAL: Started at DE and recorded two solo tackles and one tackle for a
  - 10/1 at NYJ: Started at DE and recorded two solo tackles, two sacks, one tackle for a loss and one forced fumble
  - 10/15 vs LAR: Started at DE and recorded one solo tackle and two quarterback
  - 10/22 at IND: Started at DE and recorded four tackles (three solo), 2.5 sacks, three tackles for a loss and seven quarterback hits
  - 11/5 vs. CIN: Started at DE and recorded two solo tackles and one tackle for a
  - 11/12 vs. LAC: Recorded three quarterback hits
  - 11/19 at CLE: Started at DE and recorded three tackles (two solo) and 2.5 sacks, two of which were strip-sacks
- 11/26 at ARI: Started at DE and recorded two solo tackles, a strip-sack and one tackle for a loss ... His league-leading sixth forced fumble was returned for a touchdown by Calais Campbell
- 12/3 vs. IND: Started at DE and recorded two solo tackles
- 12/10 vs. SEA: Started at DE and recorded one solo tackle, one sack and one tackle for a loss
- 12/17 vs. HOU: Started at DE and recorded one solo tackle and one tackle for a a loss
- 12/24 at S.F.: Started at DE and recorded one solo tackle, one tackle for a loss and one sack
- 12/31 at TEN: Started at DE and recorded one solo tackle and one fumble recovery that he returned 67 yards for his first career touchdown
  • 1/14 at PIT: Started at DE and recorded three tackles (two solo), one tackle for
- a loss, one pass defensed and one strip-sack that Telvin Smith returned 50 yards for a score
- 1/21 at N.E.: Started at DE

## 2016 (w/ JAX - 16/15)

One of two Jaguars rookies (Jeremy Mincey) to post 8.0-plus sacks, four-plus forced fumbles and at least one INT in a single season ... Finished second in the NFL behind S.D.'s Joey Bosa with 8.0 sacks by a rookie ... Joins K.C.'s Tamba Hali (2006), BAL's Terrell Suggs (2003), CAR's Julius Peppers (2002) and S.F.'s Charles Haley (1986) as the only rookies to post 8.0-plus tackles, four-plus forced fumbles and at least one INT in their rookie season

- 9/11 vs. G.B.: Made two tackles (one solo) in NFL and Jaguars debut
- 9/18 at S.D.: Made his first career start at LEO and made three tackles (two solo), including his first career sack-fumble in the second quarter
- 9/25 vs. BAL: Registered his second consecutive game with a sack-fumble ... One of three players in 2016 to register a sack and a forced fumble in consecutive games, joining BUF's Lorenzo Alexander and WAS' Trent Murphy
- 10/2 vs. IND: Registered four tackles, including 1.0 sack, as well as his first career interception and third career forced fumble ... Only NFL player this season to register a sack, forced fumble and an interception in the same game
- 10/16 at CHI: Started at LEO and made 1.0 sack, becoming the first rookie in team history to register a sack in four consecutive games ... Fourth player in Jaguars history to register a sack in four consecutive games (Tony Brackens, Rob Meier and Gary Walker)
- 10/23 vs. OAK: Started at LEO and totaled two solo tackles
- 11/6 at K.C.: Started at LEO and made one solo tackle and three QB hits

- 11/13 vs. HOU: Started at LEO, making one solo tackle and one pass defensed • 11/27 at BUF: Started at LEO and picked up his sixth sack of the season, along with two tackles (one solo)
- 12/11 vs. MIN: Started at LEO and made one solo tackle and registered a forced
- 12/24 vs. TEN: Started at LEO and registered 1.0 sack, with sevent sack tying team record for a rookie
- 1/1 at IND: Started at LEO and registered two solo tackles, 1.0 sack and one tackle for a loss ... His eighth sack of the season to break rookie record held by Tony Brackens (7 in 1996)

### COLLEGE (at Maryland, 2013-15)

- As a junior, selected First Team All-Big Ten by coaches and media
- Set Maryland's single-season sack record (13.5), breaking a record set by Mark Duda (1982) and Bruce Palmer (1978)
- Ranked second nationally in sácks per game
- Appeared in all 13 games as a true freshman

- PERSONALSon of Marlene Chantelly
- Honor roll student
- Worked as a volunteer with the homeless and helped mentor children
- Majored in African American studies
- Attended Friendship Collegiate Academy (Washington, D.C.)
- Named a first team Parade All-America and the 2012 D.C. Gatorade Player of the Year
   Rated a four-star recruit by Rivals, No. 11 OLB
- Helped lead the school to the DCSAA title as a senior

11.	3	REGULAR S	SEASON	CARF	FD STA	MISTICS				
¢E n	727	NLUULAN	JLAUUN	CAME	LN UIA					
YEAR	TEAM	GP/GS	TKL	S0L0	ASST	SACKS	FF	FR	PD	TFL
2016	JAX	16/15	23	20	3	8.0*	4	0	2	6
2017	JAX	16/16	30	24	6	12.0	6	2	0	10
NFL tota	als: 2 yrs.	32/31	53	44	9	20.0	10	2	2	16
*Toom re	nakia racard									

POSTSEASON CAREER STATISTICS										
YEAR	TEAM	GP/GS	TKL	SOLO	ASST	SACKS	FF	FR	PD	TFL
2017	JAX	3/3	4	3	1	1.0	1	0	1	1
NFL tot	als: 2 yrs.	3/3	4	3	1	1.0	1	0	1	1

E S	CAREER HIGHS	
	GAME	SEASON
Tackles:	4 (three times; last 10/22/17 at IND)	28 (2017)
Sacks:	2.5 (twice; last: 11/19/17 at CLE)	12.0 (2017)
Forced fumbles:	2 (twice; last: 11/19/17 at CLE)	6 (2017)
Fumble recoveries:	1 (twice, last 12/31/17 at TEN)	2 (2017)
Tackles for loss:	3 (10/22/17 at IND)	10 (2017)
	2017 CAME DV. CAME STATISTICS	

ZOLA PAME-RA-PAME STATISTICS										
DATE	OPP	TKL	SOLO	ASST	ST	SACKS	FF	FR	PD	TFL
09/10	at Houston	4	3	1	0	2.0	2	1	0	0
09/17	vs. Tennessee	1	0	1	0	0.0	0	0	0	0
	vs. Baltimore	2	2	0	0	0.0	0	0	0	1
10/01	at New York Jets	2	2	0	0	2.0	1	0	0	1
	at Pittsburgh	1	0	1	0	0.0	0	0	0	0
10/15	vs. LA Rams	1	1	0	0	0.0	0	0	0	0
10/22	at Indianapolis BYE WEEK	4	3	1	0	2.5	0	0	0	3
11/05	vs. Cincinnati	2	2	0	0	0.0	0	0	0	1
11/12	vs. LA Chargers	0	0	0	0	0.0	0	0	0	0
11/19	at Cleveland	3	2	1	0	2.5	2	0	0	0
	at Arizona	2	2	0	0	1.0	1	0	0	1
12/03	vs. Indianapolis	2	2	0	0	0.0	0	0	0	0
12/10	vs. Seattle	1	1	0	0	1.0	0	0	0	1
	vs. Houston	2	1	1	0	0.0	0	0	0	1
12/24	at San Francisco	2	2	0	0	1.0	0	0	0	1
12/31	at Tennessee	1	1	0	0	0.0	0	1	0	0
2017 1	totals:	30	24	6	0	12.0	6	2	0	10
01/07	vs. Buffalo	1	1	0	0	0.0	0	0	0	0
	at Pittsburgh	3	2	1	Ō	1.0	1	Ō	1	1
	at New England	0	0	0	0	0.0	0	0	0	0
	ason totals:	4	3	1	0	1.0	1	0	1	0 <b>1</b>

# YANNICK NGAKOUE

2016 GAME-BY-GAME STATISTICS										
DATE	OPP	TKL	SOLO	ASST	ST	SACKS	FF	FR	PD	TFL
09/11	vs. Green Bay	2	1	1	0	0.0	0	0	0	0
09/18		3	2	1	0	1.0	1	0	0	0
09/25		1	1	0	0	1.0	1	0	0	0
10/02	vs. Indianapolis BYE WEEK	4	4	0	0	1.0	1	0	1	1
10/16		1	1	0	0	1.0	0	0	0	1
10/23	vs. Oakland	2	2	0	0	0.0	0	0	0	0
10/27	at Tennessee	0	0	0	0	0.0	0	0	0	0
11/06	at Kansas City	1	1	0	0	0.0	0	0	0	0
11/13		1	1	0	0	0.0	0	0	1	0
11/20	at Detroit	1	1	0	0	1.0	0	0	0	1
11/27	at Buffalo	2	1	1	0	1.0	0	0	0	1
12/04	vs. Denver	0	0	0	0	0.0	0	0	0	0
12/11	vs. Minnesota	1	1	0	0	0.0	1	0	0	0
12/18	at Houston	1	1	0	0	0.0	0	0	0	0
12/24	vs. Tennessee	1	1	0	0	1.0	0	0	0	1
31/01		2	2	0	0	1.0	0	0	0	1
2016 t		23	20	3	0	8.0	4	0	2	6

Additional statistics: One interception on 10/2 vs. IND, seven-yard return



# ANDREW NORWELL



## **TRANSACTIONS**

Originally drafted by Carolina as an undrafted rookie on 5/16/14 ... Signed as an unrestricted free agent by Jacksonville on 3/15/17

### PRO (Games played/started - 55/54, 5/5)

- Has appeared in 55 career games with 54 starts during a four-year career in
- Has started in 38 consecutive games dating back to Week 12 of the 2015 season
- Named Associated Press All-Pro first team in 2017

### 2017 (w/ CAR - 16/16, 1/1)

- Led an offensive line that paved the way for the fourth-ranked ground attack to rush for 2,102 yards (131.3 rushing yards per game)
- Part of a unit that allowed 35 sacks on the season

- 2016 (w/ CAR 16/16)
   Started at left guard for the first time in his career and was the team's only offensive lineman to start all 16 games at the position in which he opened the season
- Carolina boasted the 10th-ranked rushing attack and averaged 113.4 yards per
- Contributed to an offense that averaged a 31:44 time of possession, the thirdhighest mark in team history

- 2014 (w/ CAR 13/13, 3/3)
   Started 13 regular season games and all three postseason contests, including Super Bowl 50 vs. Denver
- Helped the team set a franchise-record and NFL-leading 500 points scored

2014 (w/ CAR - 10/9, 2/2)

• Opened holes for the Panthers to rank seventh in the NFL in rushing, including a league-leading 975 yards over the last five games

## COLLEGE (at Ohio State, 2010-13)

- Played in 50 games with 39 starts at Ohio State
- Three-time All-Big Ten Conference selection
- Started final 34 games of career at left guard
- Graduated with a degree in communications

Attended Anderson High School in Cincinnati, Ohio

# SCOTT ORNDOFF



## **TRANSACTIONS**

Originally signed as an undrafted rookie by Pittsburgh on 5/1/17 ... Waived/injured on 8/2/17 ... Signed with Detroit on 8/21/17 ... Waived on 9/2/17 ... Signed by Cincinnati to the practice squad on 10/17/17 ... Released from the practice squad on 11/7/17 ... Re-signed by Cincinnati to the practice squad on 11/9/17 ... Waived on 5/14/18 ... Signed by Jacksonville on 5/30/18

PRO (Games played/started - 0/0)

Saw action in the 2017 preseason with Detroit and spent time on Cincinnati's practice

2017 (w/ CIN - PS)
Spent time on Cincinnati's practice squad

- COLLEGE (at Pittsburgh, 2013-16)
  Started 23 of 45 career games and totaled 58 receptions for 897 yards with 13 TDs
  As a senior, compiled 35 catches for 579 yards (16.5 rec. avg.) and five TDs, which
- Instrumental in defeating eventual national champion, Clemson, in 2016, registering nine catches for 128 yards (14.2 avg.) and two TDs, all of which were career highs

- Attended Seton-LaSalle High School (Pittsburgh, Pa.) and was a two-time All-State Class AA selection by the Pennsylvania Sports Writers
   Considered one of the nation's top 20 tight end prospects by Rivals and Scout
   Averaged 17.9 yards per catch (35 receptions for 625 yards) over his junior and
- senior seasons

# JAMES O'SHAUGHNESSY





TRANSACTIONS

Originally drafted by Kansas City in the fifth round (173rd overall) in the 2015 NFL Draft ... Traded to New England with a 2017 sixth-round draft selection (216th overall) in exchange for a 2017 fifth-round draft selection (183rd overall) on 4/29/17 ... Waived by New England on 9/2/17 ... Claimed off waivers by Jacksonville on 9/3/17

### PRO (Games played/started - 39/7, 4/2)

Appeared in 39 games over three seasons, recording 22 receptions for 235 yards

2017 (w/ JAX - 16/1, 3/2)

- 9/10 at HOU: Saw action at TE and recorded one reception for 18 yards and recorded one special teams tackle
- 9/24 vs. BAL: Recorded one reception for 12 yards
- 10/8 at PIT: Saw action at TE and on special teams and recorded one solo special teams tackle
- 10/15 vs LAR: Recorded two receptions for 11 yards
- 11/5 vs. CIN: Recorded one reception for six yards
- 11/19 at CLE: Recorded one reception for 12 yards and saw action on special teams
- 11/26 at ARI: Recorded one reception for seven yards
   12/3 vs. IND: Recorded one reception for 29 yards on a fake punt from P Brad Nortman
- 12/17 vs. HOU: Recorded one reception for 15 yards
- 12/24 at S.F.: Recorded five receptions for 39 yards and his first career TD
- 1/14 at PIT: Recorded one reception for 19 yards

2016 (w/ K.C. - 16/3, 1/0)
Appeared in all 16 games, making three starts and recording two receptions for minusone yard

2015 (w/ K.C. - 7/3)
Appeared in all 7 games, making three starts and recorded six receptions for 87 yards ... Was placed on injured/reserve on 11/17/15

COLLEGE (at Illinois State, 2010-14)

- Played in 49 games with 37 starts, totaling 67 receptions for 1,170 yards and 14 TDs
- Earned All-Missouri Valley Football Conference second-team honors as a senior after totaling 29 receptions for 544 yards and nine TDs

- Attended Naperville North (Ill.) High School
- Three-year letterman

	5	REGULAR					
YEAR	TEAM	GP/GS	N0	YDS	AVG	LG	TD
2015	KC	7/3	6	87	14.5	30	0
2016	KC	16/3	2	-1	-0.5	0	0
2017	JAX	16/1	14	149	10.6	29	1
NFL totals: 3 yrs.		39/7	22	235	10.7	30	1

E		POSTSE	EASON CAI	REER STAT	ISTICS			
YEAR	TEAM	GP/GS	NO	YDS	AVG	LG	TD	
2016	K.C.	1/0	0	0	0.0	-	0	
2017	JAX	3/2	2	23	11.5	19	0	
NFL totals: 3 yrs.		4/2	2	23	11.5	19	0	

	<b>2</b> 01	7 GAME-	BY-GAME S	TATISTICS					
DATE	OPP	RECs	YDS	AVG.	LG	TD			
09/10	at Houston	1	18	18.0	18	0			
09/17	vs. Tennessee	0	0	0.0	-	0			
09/24	vs. Baltimore	1	12	12.0	12	0			
10/01	at New York Jets	0	0	0.0	-	0			
10/08	at Pittsburgh	0	0	0.0	-	0			
10/15	vs. LA Rams	2	11	5.5	9	0			
10/22	at Indianapolis	0	0	0.0	-	0			
	BYE WEEK								
11/05	vs. Cincinnati	1	6	6.0	6	0			
11/12	vs. LA Chargers	0	0	0.0	-	0			
11/19	at Cleveland	1	12	12.0	12	0			
11/26	at Arizona	1	7	7.0	7	0			
12/03	vs. Indianapolis	1	29	29.0	29	0			
12/10	vs. Seattle	0	0	0.0	-	0			
12/17	vs. Houston	1	15	15.0	15	0			
12/24	at San Francisco	5	39	7.8	11	1			
12/31	at Tennessee	0	0	0.0	-	0			
2017 to	tals:	14	149	10.6	29	1			
01/07	vs. Buffalo	0	0	0.0		0			
01/07	at Pittsburgh	1	19	19.0	- 19	0			
01/14		1	4		4	0			
	at New England	2		4.0					
rustseas	Postseason totals: 2 23 11.5 19 0								

Additional Statistics: two special teams tackles

## JERMEY PARNELL

**78 JERMEY PARNELL** OFFENSIVE LINEMAN 6-6 326 LBS **MISSISSIPPI** BORN JULY 20, 1986 BLYTHEVILLE, ARKANSAS ACQ: UFA (DALLAS) 2015 EXP: 8TH YEAR



TRANSACTIONS

Originally signed by New Orleans as an undrafted rookie on 5/4/09 ... Waived on 9/4/09 ... Signed by New Orleans to the practice squad on 9/6/09 ... Waived on 9/4/10 ... Claimed off waivers by Miami on 9/5/10 ... Waived on 9/25/10 ... Signed by New Orleans to the practice squad on 9/28/10 ... Signed by Dallas to the 53-man roster on 10/24/10 ... Signed as an unrestricted free agent by Jacksonville on 2/11/15 3/11/15

PRO (Games played/started - 98/51, 5/5)

- Seventh-year OT spent time with New Orleans, Miami and Dallas before signing with Jacksonville on 3/11/15
- Blocked for NFL's leading rusher RB DeMarco Murray in 2014 and did not allow a
- Began career as an undrafted rookie with New Orleans in 2009

2017 (w/ JAX - 13/13, 3/3)

Part of an offensive line that helped the team lead the league in rushing for the first time in franchise history and allow a franchise-low 24 sacks

- 9/10 at HOU: Started at RT and helped pave the way for the team to rush for 155 yards ... Did not allow a sack
- 9/24 vs. BAL: Started at RT and helped the team rush for 166 yards and did not allow a sack
- 10/1 at NYJ: Started at RT and helped the team rush for 175 yards • 10/8 at PIT: Started at RT and helped the team rush for 231 yards
- 10/15 vs LAR: Started at RT and helped the team rush for 169 yards
- 10/22 at IND: Started at RT and helped the team rush for 188 yards
- 11/5 vs. CIN: Started at RT and helped the team rush for 149 yards ... Part of a unit that did not allow a sack for the third time this season
- 12/10 vs. SEA: Started at RT and helped the team rush for 156 yards and did not állow a sack
- 12/17 vs. HOU: Started at RT and helped the team rush for 138 yards
- 1/14 at PIT: Started at RT and helped the team rush for 164 yards and did not allow a sack

2016 (w/ JAX - 16/16)

Part of a unit that allowed the team's fewest sacks since 2007 (34)

- 9/11 vs. G.B.: Started at RT in his 70th career game
- 10/2 vs. IND: Started at RT and played in all 72 offensive snaps, helping the team rush for 136 yards
- 11/6 at K.C.: Started at RT, helping the team rush for a season-high 205 yards
- 11/20 at DET: Started at RT and was part of an offensive line that did not allow a sack
- 11/27 at BUF: Started at RT and helped the team rush for 183 yards
- 12/4 vs. DEN: Started at RT and helped the team rush for 154 yards 1/1 at IND: Started at RT, helping the team rush for 182 yards

<u> 2015 (w/ JAX - 15/15)</u>

Played in 15 games with a career-high 15 starts at RT

- 9/13 vs. CAR: Made his Jaquars debut at RT in team's season opener
- 9/20 vs. MIA: Started at RT, helped the Jaguars rush for 123 yards and did not
- 10/4 at IND: Started at RT, helping RB T.J. Yeldon rush for 100+ yards
- 10/25 vs. BUF: Started at RT, helping RB T.J. Yeldon rush for a season-high
- 12/13 vs. IND: Started at RT, helping the Jaguars rush for a season-high 154

2014 (w/ DAL - 16/5, 2/2)
Appeared in all 16 games with a career-high five starts at RT ... Also saw time on special teams and as extra OL in jumbo packages ... Had only one penalty for five yards ... Did not allow a sack ... Part of OL that ranked ninth in the NFL with 30 sacks allowed ... Blocked for Pro Bowl QB **Tony Romo** who led NFL in passer rating (113.2), completion percentage (69.9) and yards-per-attempt (8.52) ... Part of OL that blocked for NFL rushing leader RB DeMarco Murray who set franchise record with 1,845 rushing yards and NFL-high 2,261 yard from scrimmage ... Cowboys finished season ranked second in rushing yards per game (147.1)

• 10/19 vs. NYG: Made first start of the season in place of OL Doug Free and blocked for DeMarco Murray's seventh consecutive 100-yard game, the first player

in NFL history with seven straight 100-yard games to open a season
• 1/4 vs. DET: Made postseason debut with a start at RT
2018 JACKSONVILLE JAGUARS

2013 (w/ DAL - 16/1)
Played in all 16 games for the second consecutive season and made one start ... Saw most of his action in jumbo packages and on special teams

2012 (w/ DAL - 16/1)

Saw action in all 16 games for the first time in his career ... Rotated series at RT with Doug Free for the last two months of the season

• 11/22 vs. WAS: Made first career start

2011 (w/ DAL - 6/0)

Saw action in six games, mainly on special teams

2010 (w/ MIA - 0/0; w/ DAL - 0/0)

Spent the preseason with New Orleans before he was waived on final cuts ... Was claimed off waivers by Miami on Sept. 5 and waived on Sept. 25 ... Signed by New Orleans to practice squad on Sept. 28 before he was signed to Dallas' 53-man roster on Oct. 14 ... Was inactive for all 12 games with the Cowboys

2009 (w/ NO - ps)

Spent the entire regular season on New Orleans' practice squad after signing as a rookie free agent

COLLEGE (at Mississippi, 2006-09)

- Played only one season of collegiate football
- Saw action as a senior for the first time since eighth grade and played in five games as a defensive lineman
- Was a four-year letterman for the Rebels basketball team
- Played in 30 games with seven starts as a senior, averaging 3.7 points and 3.3 rebounds while ranking second on the team with 22 blocked shots
- Majored in art

- Attended Gosnell High School in Arkansas
- Two-time first-team all-state selection in basketball
- Averaged 21 points, 13 rebounds, five assists and four blocks a game as a senior
- Played summer basketball in China in 2005 and 2006, and also played AAU for the Arkansas Wings

## TYLER PATMON





## **TRANSACTIONS**

Signed as an undrafted rookie by Dallas on 5/21/14 ... Waived on 12/15/15 ... Signed by Miami to the practice squad on 12/17/15 ... Promoted to the active roster on 12/26/15 ... Waived on 7/31/16 ... Claimed off waivers by Tennessee on 8/1/16 ... Waived on 8/30/16 ... Signed by Kansas City to the practice squad on 10/20/16 ... Waived on 11/2/16 ... Signed by Kansas City to the practice squad on 11/8/16 ... Waived on 11/9/16 ... Signed by Carolina to the practice squad on 11/22/16 ... Promoted to the active roster on 1/2/17 ... Waived by Carolina 5/1/17 ... Signed by Jacksonville as a free agent on 5/22/17

### PRO (Games played/started - 37/2, 5/0)

Fourth-year CB has played in 37 career games with two starts and has spent time with Kansas City, Carolina, Dallas, Miami and Jacksonville

- 2017 (w/ JAX 13/0, 3/0) 9/24 vs. BAL: Recorded two solo tackles
- 1/7 vs. BUF: Saw action in relief of Aaron Colvin and recorded one solo tackle and one pass defensed
- 1/14 at PIT: Recorded one solo special teams tackle

2016 (w/ K.C. & CAR - ps)
Attended training camp with Tennessee and was waived during the preseason ... Had stints on the practice squads in Kansas City and Carolina ... Spent Weeks 7-8 and part of Week 10 on the Chiefs' practice squad and Weeks 12-17 on the Panthers' practice squad

2015 (w/ DAL - 11/2; w/ MIA - 2/0)
Played in 13 games with two starts with Dallas and Miami in addition to spending one game on the Dolphins' practice squad ... Totaled 15 tackles and six passes defensed, all with the Cowboys

• 9/20 at PHI: Made his first NFL start

## 2014 (w/ DAL - 11/0, 2/0)

Played in 11 regular-season contests and was inactive for five games ... Posted six tackles, one INT (returned for TD), one pass defensed and contributed five special teams tackles ... Played in the NFC wild-card game versus Detroit and NFC divisional playoff at Green Bay

## COLLEGE (at Kansas, 2010-12; at Oklahoma State, 2013)

- Finished career at Oklahoma State after transferring from Kansas following graduation with one season of eligibility remaining
- Totaled 176 tackles, 15.5 tackles for loss, seven INTs, 2.0 sacks, 31 passes defensed, one forced fumble and two fumble recoveries in 48 games with 33 starts for the Cowboys and Jayhawks
- As a senior at OSU, played in 13 games and produced 30 tackles, four tackles for loss, one INT and tied for the team lead with nine passes defensed along with one forced fumble and one fumble recovery (returned 78 yards for a TD)

Attended Vista Ridge High School in Cedar Park, Texas

REGULAR SEASON CAREER STATISTICS												
DATE	TEAM	GP/GS	TKL	S0L0	ASST	TFL	SACKS	ST	FF	FR	INT	PD
2014	DAL	11/0	8	7	1	0	0.0	0	0	0	1	1
2015	DAL	11/2	13	11	2	0	0.0	0	0	0	0	6
2015	MIA	2/0	0	0	0	0	0.0	0	0	0	0	0
2016	K.C./CAR					ps						
2017	JAX	13/0	4	2	2	0	0.0	0	0	0	0	0
NFL to	otals: 3 yrs	s. 37/2	25	20	5	0	0.0	0	0	0	1	7

Additional statistics: two kick returns for 26 yards in 2015 with Dallas

POSTSEASON CAREER STATISTICS												
DATE	TEAM	GP/G	S TKL	SOLO	ASST	TFL	SACKS	ST	FF	FR	INT	PD
2014	DAL	2/0	3	3	0	0	0.0	2	0	0	0	0
2017	JAX	3/0	1	1	0	0	0.0	1	0	0	0	_1
NFL totals: 3 yrs. 5/0 4				4	0	0	0.0	3	0	0	0	1

	CAREER HIGHS	
	<u>GAME</u>	<u>SEASON</u>
Tackles:	6 (12/29/13 at N.E.)	23 (2014)
Sacks:	1.0 (fives times; last: 9/27/15 at MIA)	3.0 (2014)
Forced fumbles:	1 (two times, last: 9/27/15 at MIA)	1 (2013, '14)
Fumble recoveries:	1 (10/26/14 at NYJ)	1 (2014)

2017 GAME-BY-GAME STATISTICS										
DATE	OPP	TKL	S0L0	ASST	ST	SACKS	FF	FR	PD	INT
09/10	at Houston				DNP					
09/17					DNP					
09/24	vs. Baltimore	2	2	0	0	0.0	0	0	0	0
10/01	at New York Jets	0	0	0	0	0.0	0	0	0	0
	at Pittsburgh	0	0	0	0	0.0	0	0	0	0
	vs. LA Rams	0	0	0	0	0.0	0	0	0	0
10/22	at Indianapolis	0	0	0	0	0.0	0	0	0	0
	BYE WEEK									
11/05					ıacti					
11/12		0	0	0	0	0.0	0	0	0	0
	at Cleveland	1	0	1	0	0.0	0	0	0	0
	at Arizona	0	0	0	0	0.0	0	0	0	0
	vs. Indianapolis	0	0	0	0	0.0	0	0	0	0
	vs. Seattle	1	0	1	0	0.0	0	0	0	0
12/17		0	0	0	0	0.0	0	0	0	0
	at San Francisco	0	0	0	0	0.0	0	0	0	0
	at Tennessee	0	0	0	0	0.0	0	0	0	<u>0</u>
2017	totals:	4	2	2	0	0.0	0	0	0	0
01/07	vs. Buffalo	1	1	0	0	0.0	0	0	1	0
01/07	at Pittsburgh	0	0	0	1	0.0	0	0	1 0	0
	at New England	0	0	0	0	0.0	0	0	0	-
	ason totals:	1	1	0	1	0.0	0	0	1	<u>0</u>

## **NILES PAUL**

81 **NILES PAUL** TIGHT END 6-1 242 LBS **NEBRASKA** BORN AUGUST 6, 1989 OMAHA, NEBRASKA ACQ: UFA (WASHINGTON) 2018 EXP: 8TH YEAR



Originally drafted by Washington in the fifth round (155th overall) of the 2011 NFL Draft ... Signed as an unrestricted free agent by Jackonville on 3/15/18

PRO (Games played/started - 82/26)

Career totals include 68 receptions for 856 yards and two TDs

2017 (w/ WAS - 14/8)

Appeared in 14 games with eight starts and recorded 13 receptions for 94 yards

Saw action in eight games with one start and totaled two receptions for 27 yards ... Placed on injured/reserve (labrum) on 11/8/16

2015 (w/ WAS- IR)
Spent the season on injured/reserve (ankle)

2014 (w/ WAS - 16/7)
Played in all 16 games with seven starts and recorded career highs in receptions (37), receiving yards (507) and scored one TD ... Opened the season with four straight games of 60+ receiving yards

- 9/7 at HOU: Recorded four receptions for 86 yards
   9/14 vs. JAX: Recorded career highs in receptions (eight) and receiving yards (99) and scored one TD
- 9/21 at PHI: Tallied six receptions for 68 yards
- 9/28 vs. NYG: Totaled three receptions for 60 yards

2013 (w/ WAS - 15/4)

Saw action in 15 games with four starts and totaled four receptions for 51 yards

Saw action in all 16 games with four starts and totaled eight receptions for 152 yards and one TD

2011 (w/ WAS - 13/2)

Appeared in 13 games with two starts and recorded two receptions for 25 yards

COLLEGE (at Nebraska, 2007-10)

- Appeared in 46 games (29 starts), totaling 103 receptions for 1,532 yards (14.9 avg.) and five TDs
- Returned 77 kickoffs for 1,887 yards (24.5 avg.) and two TDs and 60 punt returns for 647 yards (10.8 avg. and one TD
- Earned second-team All-Big 12 honors after starting 12 games at WR and totaling 36 catches for 516 yards (14.3 avg.) and one TD in his senior season

• Attended Omaha North (Neb.) High School and was named a first-team All-Nebraska and first-team All-Metro selection by the Omaha World-Herald following his senior year

œ.	5	REGULAR	SEASON C	AREER ST	ATISTICS		
YEAR	TEAM	GP/GS	N0	YDS	AVG	LG	TD
2011	WAS	13/2	2	25	12.5	14	0
2012	WAS	16/4	8	152	19.0	37	1
2013	WAS	15/4	4	51	12.8	25	0
2014	WAS	16/7	39	507	13.0	50	1
2015	WAS	,		IR			
2016	WAS	8/1	2	27	13.5	16	0
2017	WAS	14/8	13	94	7.2	32	0
NFL tot	als: 7 yrs.	82/26	68	856	12.6	50	2

	CAREER HIGHS	
	GAME	SEASON
Receptions:	8 (9/14/14 vs. JAX)	39 (2014)
Receiving yards:	99 (9/14/14 vs. JAX)	507 (2010)
Longest reception:	50 (10/19/14 vs. TEN)	50 (2014)
Receiving touchdowns:	1 (twice; last times: 9/14/14 vs. JAX)	1 (2012 & 2014)

THE STATE OF THE S	2017 GAME-BY-GAME STATISTICS										
	7'''		RECI	EIVING							
DATE	OPP	RECs	YDS	AVG.	LG	TD					
09/10	vs. Philadelphia	0	0	0.0	-	0					
09/17	at L.A. Rams	0	0	0.0	-	0					
09/24	vs. Oakland	1	-3	-3.0	-3	0					
10/02	at Kansas City	0	0	0.0	-	0					
	BYE WEEK										
10/15	vs. San Francisco	0	0	0.0	-	0					
10/23	at Philadelphia	1	32	32.0	32	0					
10/29	vs. Dallas	0	0	0.0	-	0					
11/05	at Seattle			Inactive							
11/12	vs. Minnesota			Inactive							
11/19	at New Orleans	2	11	5.5	10	0					
11/23	vs. N.Y. Giants	3	16	5.3	8	0					
11/30	at Dallas	3	12	4.0	5	0					
12/10	at L.A. Chargers	1	15	15.0	15	0					
12/17	vs. Arizona	1	11	11.0	11	0					
12/24	vs. Denver	0	0	0.0	-	0					
12/31	at N.Y. Giants	1	0	0.0	0	0					
2017 to	tals:	13	94	7.2	32	0					

2016 GAME-BY-GAME STATISTICS										
			RECEI							
DATE	OPP	RECs	YDS	AVG.	LG	<u>TD</u>				
09/12	vs. Pittsburgh	0	0	0.0	-	0				
09/18	vs. Dallas	1	16	16.0	16	0				
9/25	at New York Giants	0	0	0.0	-	0				
10/02	vs. Cleveland	0	0	0.0	-	0				
10/09	at Baltimore	0	0	0.0	-	0				
10/16	vs. Philadelphia	0	0	0.0	-	0				
10/23	at Detroit '	1	11	11.0	11	0				
10/30	at Cincinnati	0	0	0.0	-	0				
•	BYE WEEK									
11/13	vs. Minnesota			IR						
11/20	vs. Green Bay			IR						
11/24	at Dallas			IR						
12/04	at Arizona			IR						
12/11	at Philadelphia			IR						
12/19	vs. Carolina			IR						
12/24	at Chicago			IR						
01/01	vs. N.Y. Ğiants			IR						
2016 to	itals:									

2016 totals:

# **NILES PAUL**

	2015 GAME-BY-GAME STATISTICS										
DATE	GAME	RECs	YDS	AVG.	LG	TD					
09/13	vs. Miami			IR							
09/20	at St. Louis			IR							
09/24	at N.Y. Giants			IR							
10/04	vs. Philadelphia			IR							
10/11	at Atlanta ˙			IR							
10/18	at N.Y. Jets			IR							
10/25	vs. Tampa Bay			IR							
,	BYE WEEK										
11/08	at New England			IR							
11/15	vs. New Orleans			IR							
11/22	at Carolina			IR							
11/29	vs. N.Y. Giants			IR							
12/07	vs. Dallas			IR							
12/13	at Chicago			IR							
12/20	vs. Buffalo			IR							
12/26	at Philadelphia			IR							
01/03	at Dallas '			IR							
2015 to	tals:					_					

2012 GAME-BY-GAME STATISTICS										
DATE	GAME	RECs	YDS	AVG.	LG	TD				
09/09	at New Orleans	0	0	0.0	-	0				
09/16	at St. Louis	3	13	4.3	8	0				
09/23	vs. Cincinnati	0	0	0.0	-	0				
09/30	at Tampa Bay	1	30	30.0	30	0				
10/07	vs. Atlanta	0	0	0.0	-	0				
10/14	vs. Minnesota	0	0	0.0	-	0				
10/21	at N.Y. Giants	0	0	0.0	-	0				
10/28	at Pittsburgh	1	37	37.0	37	0				
11/04	vs. Carolina BYE WEEK	1	22	22.0	22	0				
11/18	vs. Philadelphia	0	0	0.0	-	0				
11/22	at Dallas ˙	1	29	29.0	29t	1				
12/03	vs. N.Y. Giants	0	0	0.0	-	0				
12/09	vs. Baltimore	0	0	0.0	-	0				
12/16	at Cleveland	0	0	0.0	-	0				
12/23	at Philadelphia	1	21	21.0	21	0				
12/30	vs. Dallas	0	0	0.0	_	0				
2014 to	tals:	8	152	19.0	37	1				

E	2014	4 GAME-BY	/-GAME ST	ATISTICS		
DATE	GAME	RECs	YDS	AVG.	LG	TD
09/07	at Houston	4	86	21.5	48	0
09/14	vs. Jacksonville	8	99	12.4	26	1
09/21	at Philadelphia	6	68	11.3	37	0
09/25	vs. N.Y. Giants	3	60	20.0	28	0
10/06	vs. Seattle	1	6	6.0	6	0
10/12	at Arizona	1	7	7.0	7	0
10/19	vs. Tennessee	2	58	29.0	50	0
10/27	at Dallas	3	27	9.0	20	0
11/02	at Minnesota BYE WEEK	2	18	9.0	14	0
11/16	vs. Tampa Bay	3	17	5.7	8	0
11/23	at San Francisco	1	11	11.0	11	0
11/30	at Indianapolis	1	7	7.0	7	0
12/07	vs. St. Louis	1	7	7.0	7	0
12/14	at N.Y. Giants	1	17	17.0	17	0
12/20	vs. Philadelphia	0	0	0.0	-	0
12/28	vs. Dallas	2	19	9.5	14	0
2014 to	tals:	39	507	13.0	50	1

	<b>2011</b>	GAME-BY	-GAME ST	ATISTICS		
DATE	GAME	RECs	YDS	AVG.	LG	TD
09/11	vs. N.Y. Giants	0	0	0.0	-	0
09/18	vs. Arizona	0	0	0.0	-	0
09/26	at Dallas	0	0	0.0	-	0
10/02	at St. Louis	0	0	0.0	-	0
	BYE WEEK					
10/16	vs. Philadelphia	0	0	0.0	-	0
10/23	at Carolina	2	25	12.5	14	0
10/30	at Buffalo	0	0	0.0	-	0
11/06	vs. San Francisco	0	0	0.0	-	0
11/13	at Miami	0	0	0.0	-	0
11/20	vs. Dallas	0	0	0.0	-	0
11/27	at Seattle	0	0	0.0	-	0
12/04	vs. N.Y. Jets	0	0	0.0	-	0
12/11	vs. New England	0	0	0.0	-	0
12/18	at N.Y. Giants	0	0	0.0	-	0
12/24	vs. Minnesota	0	0	0.0	-	0
01/01	at Philadelphia	0	0	0.0	-	0
2014 to	tals:	2	25	12.5	14	0

2013 GAME-BY-GAME STATISTICS									
DATE	GAME	RECs	YDS	AVG.	LG	TD			
09/09	vs. Philadelphia	0	0	0.0	-	0			
09/15	at Green Bay	0	0	0.0	-	0			
09/22	vs. Detroit	0	0	0.0	-	0			
09/29	at Oakland	2	20	10.0	16	0			
	BYE WEEK								
10/13	at Dallas	0	0	0.0	-	0			
10/20	vs. Chicago	0	0	0.0	-	0			
10/27	at Denver	0	0	0.0	-	0			
11/03	vs. San Diego	1	6	6.0	6	0			
11/07	at Minnesota	0	0	0.0	-	0			
11/17	at Philadelphia	0	0	0.0	-	0			
11/25	vs. San Francisco	0	0	0.0	-	0			
12/01	vs. N.Y. Giants	0	0	0.0	-	0			
12/08	vs. Kansas City	1	25	25.0	25	0			
12/15	at Atlanta	0	0	0.0	-	0			
12/22	vs. Dallas	0	0	0.0	-	0			
12/29	at N.Y. Giants	0	0	0.0	_	0			
2014 tota	als:	4	51	12.8	25	0			

# DONALD PAYNE





### TRANSACTIONS

Originally signed by Baltimore as an undrafted rookie on 4/29/17 ... Waived by Baltimore on 9/2/17 ... Claimed off waivers by Jacksonville on 9/3/17

### PRO (Games played/started - 13/0, 3/0)

Played 13 games in his rookie season and led the team with 12 special teams tackles.

Spent offseason program and training camp with Baltimore before being claimed off waivers by Jacksonville

### 2017 (w/ JAX - 13/0, 3/0)

Led the team with 12 special teams tackles

- 9/10 at HOU: Saw action on special teams and recorded one solo special teams tackle
- 10/22 at IND: Saw action on special teams and recorded two special teams tackles (one solo)
- 11/5 vs. CIN: Recorded one solo special teams tackle
- 11/12 vs. LAC: Led the team with three solo special teams tackles
- 11/19 at CLE: Recorded one solo special teams tackle before leaving the game with a hamstring injury and not returning
  • 12/10 vs. SEA: Recorded one solo special teams tackle

- 12/17 vs. HOU: Recorded one solo special teams tackle 12/31 at TEN: Recorded two special teams tackles (one solo)
- 1/7 vs. BUF: Recorded two special teams tackles (one solo)
- 1/14 at PIT: Recorded one solo special teams tackle
- 1/21 at N.E.: Recorded one solo special teams tackle

## COLLEGE (at Stetson University, 2013-16)

- Three-time Defensive Player of the Year in the Pioneer Football League
- Played in 44 career games and totaled 538 tackles (344 solo), nine INTs, 14.0 sacks, 65.5 tackles for a loss, 42 passes defensed, seven forced fumbles, eight fumble recoveries and three blocked kicks
- 2013 Pioneer Football League Defensive Rookie of the Year

• Attended Landmark Christian (Fayetteville, Ga.) where he was first team All-State as a senior and was also named first team All-Región his final three years

REGULAR SEASON CAREER STATISTICS											
YEAR	TEAM	GP/GS	TKL	S0L0	ASST	ST	SACKS	FF	FR	PD	_
2017	JAX	13/0	1	0	1	12	0.0	0	0	0	
NFL tot	als: 1 yr.	13/0	1	0	1	12	0.0	0	0	0	

POSTSEASON CAREER STATISTICS										
YEAR TEAM 2017 JAX	<b>GP/GS</b> 3/0	<b>TKL</b> 0	<b>SOLO</b>	<b>ASST</b> 0	<b>ST</b> 4	<b>SACKS</b> 0.0	<b>FF</b> 0	<b>FR</b> 0	<b>PD</b> 0	
NFL totals: 1 yr.	3/0	0	0	0	4	0.0	0	0	0	

स		2017	GAME-E	BY-GAM	E SI	ATISTICS	S				
DATE	OPP	TKL	S0L0	ASST	TFL	SACKS	ST	FF	FR	INT	PD
09/10	at Houston	0	0	0	0	0.0	1	0	0	0	0
09/17	vs. Tennessee	0	0	0	0	0.0	0	0	0	0	0
09/24	vs. Baltimore	0	0	0	0	0.0	0	0	0	0	0
10/01	at New York Jets				DNP						
10/08	at Pittsburgh	0	0	0	0	0.0	0	0	0	0	0
10/15	vs. LA Rams			Ir	activ	/e					
10/22	at Indianapolis	0	0	0	0	0	2	0	0	0	0
	BYE WEEK										
11/05	vs. Cincinnati	0	0	0	0	0	1	0	0	0	0
11/12	vs. LA Chargers	0	0	0	0	0	3	0	0	0	0
11/19	at Cleveland	0	0	0	0	0	1	0	0	0	0
11/26				Ir	activ	/e					
12/03		0	0	0	0	0	0	0	0	0	0
12/10		0	0	0	0	0	1	0	0	0	0
	vs. Houston	1	0	1	0	0	1	0	0	0	0
12/24	at San Francisco	0	0	0	0	0	0	0	0	0	0
12/31		0	0	0	0	0	2	0	0	0	0
2017 t	otals:	1	0	1	0	0.0	12	0	0	0	0
04 (0=	D 66 1				_		_			_	_
01/07	vs. Buffalo	0	0	0	0	0.0	2	0	0	0	0
01/14		0	0	0	0	0.0	1	0	0	0	0
01/21		0	0	0	0_	0.0	_1_	0	0_	0_	0
Postse	ason totals:	0	0	0	0	0.0	4	0	0	0	0

# CARROLL PHILLIPS

## **CARROLL PHILLIPS** 59 **DEFENSIVE END** 6-3 242 LBS **ILLINOIS** BORN SEPTEMBER 2, 1992 MIAMI, FLORIDA ACQ: ROOKIE FREE AGENT 2017



## TRANSACTIONS

Originally signed by Jacksonville as an undrafted rookie on 5/1/17 ... Waived by Jacksonville on 9/2/17 ... Signed to the practice squad by Jacksonville on 9/4/17 ... Promoted to the active roster on 12/2/17

EXP: 2ND YEAR

PRO (Games played/started - 4/0, 2/0)

Second-year DE spent the 2017 training camp with Jacksonville and was signed to the practice squad before the start of the regular season

2017 (w/ JAX - 4/0, 2/0)
Spent the first 12 weeks of the season on the team's practice squad

• 12/3 vs. IND: Made his NFL debut and saw action on special teams

COLLEGE (at Illinois, 2014-16)

- Saw action in 31 career games and totaled 88 tackles (47 solo), 25.5 tackles for a loss, 12.0 sacks and three fumble recoveries
- In 2016, he recorded 56 tackles (30 solo), 20.0 tackles for loss and nine sacks
- Named to the All-Big Ten first team (media), the first Illinois first-team selection since 2011

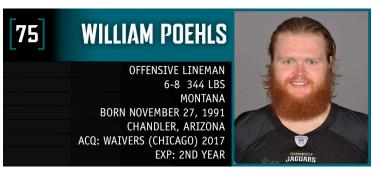
- PERSONAL
   Attended Miami Central High School and was a three-star recruit by ESPN.com, Rivals and 247Sports
- Helped lead Miami Central to 2010 Florida Class 6A state championship with a 14-1 record

REGULAR SEASON CAREER STATISTICS										
<b>YEAR</b> 2017	TEAM JAX	GP/GS	TKL	SOLO	ASST	ST 0	SACKS 0.0	<b>FF</b>	FR	<b>PD</b>
NFL totals: 1 yr.		4/0	ŏ	ŏ	ŏ	ŏ	0.0	ŏ	ŏ	ŏ

POSTSEASON CAREER STATISTICS										
YEAR TEAM 2017 JAX	<b>GP/GS</b>	TKL 0	<b>SOLO</b>	ASST 0	<b>ST</b>	SACKS 0.0	<b>FF</b>	<b>FR</b>	<b>PD</b>	
NFL totals: 1 yr.	2/0	Ő	Ö	Ő	Ő	0.0	Ö	Ő	Ō	

	210.10										
E	2	2017	GAME-E	BY-GAN	ES	TATISTIC	8				
DATE	OPP	TKL	SOLO	ASST	TFL	SACKS	ST	FF	FR	INT	PD
09/10	at Houston				ps						
09/17	vs. Tennessee				ps						
09/24	vs. Baltimore				ps						
10/01	at New York Jets				ps						
10/08	at Pittsburgh				ps						
10/15	vs. LA Rams				ps						
10/22	at Indianapolis BYE WEEK				ps						
11/05	vs. Cincinnati				ps						
11/12	vs. LA Chargers				ps						
11/19	at Cleveland				ps						
11/26	at Arizona				ps						
	vs. Indianapolis	0	0	0	0	0.0	0	0	0	0	0
	vs. Seattle	Õ	Ö	Ö	Õ	0.0	Ö	Õ	Ö	Ö	Ö
	vs. Houston	0	0	0	0	0.0	0	0	0	0	0
12/24		•		Ir	nactiv		-	-	-	-	•
	at Tennessee	0	0	0	0	0.0	0	0	0	0	0
2017 t		0	0	0	0	0.0	0	0	0	0	<u>0</u>
01/07	vs. Buffalo	0	0	0	0	0.0	0	0	0	0	0
	at Pittsburgh	Ō	0	Ö	Ō	0.0	0	0	Ō	0	Ō
01/21	at New England	3	-	Ir	nactiv		•	-	_		,
	ostseason totals:		0	0	0	0.0	0	0	0	0	0

# WILLIAM POEHLS



## **TRANSACTIONS**

Originally signed with Tennessee as an undrafted rookie on 5/16/14 ... Waived on 8/30/14 ... Signed to the practice squad by Tennessee on 9/1/14 ... Waived on 9/5/15 ... Signed to the practice squad by Tennessee on 9/7/15 ... Waived by Tennessee on 9/3/16 ... Signed to the practice squad by Buffalo on 9/19/16 ... Released from practice squad by Buffalo on 10/27/16 ... Signed to the practice by Chicago on 11/2/16 ... Waived by Chicago on 9/2/17 ... Claimed off waivers by Jacksonville on 0/2/17

## PRO (Games played/started - 0/0)

Has spent time on the practice squads in Tennessee, Buffalo and Chicago, in addition to the active roster in Jacksonville

## 2017 (w/ JAX - 0/0)

Inactive in all 16 regular season and three postseason games

- COLLEGE (at Montana, 2010-13)

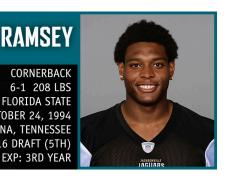
   Appeared in 45 career games with 27 starts
   Named a second-team All-Big Sky Conference selection his senior year

- Earned three letters in both football and wrestling and was a team captain in both sports at Chandler High School

  Named a 5A first-team all-state and all-region selection as a senior and all-region
- as a junior

## JALEN RAMSEY





### **TRANSACTIONS**

Originally drafted by Jacksonville in the first round (fifth overall) of the 2016 draft

- PRO (Games played/started 32/32, 3/3)
   Career totals include 128 tackles, 31 PDs and six INTs
- Earned first career Pro Bowl nod and was named first-team All-Pro CB by the Associated Press in 2017
- Also earned PFWA and Sporting News All-Pro honors

## 2017 (w/ JAX - 16/16, 3/3)

- Part of a secondary that was ranked the number one passing defense in the NFL
   9/10 at HOU: Started at LCB and recorded three tackles (two solo) and a teamhigh three passes defensed
- 9/24 vs. BAL: Started at LCB and recorded two solo tackles and registered one INT and one pass defensed
- 10/1 at NYJ: Started at LCB and recorded four solo tackles and one pass defensed • 10/8 at PIT: Started at LCB and recorded seven solo tackles, one INT and four passes defensed
- 10/15 vs LAR: Started at LCB and recorded three tackles (one solo)
- 10/22 at IND: Started at LCB and recorded four solo tackles and two passes
- 11/12 vs. LAC: Started at LCB and recorded four tackles (three solo) and two passes defensed
- 11/19 at CLE: Led the team with six tackles (four solo) and also recorded one pass defensed
- 11/26 at ARI: Started at LCB and recorded six solo tackles and one tackle for a
- 12/3 vs. IND: Started at LCB and recorded five tackles (four solo), one INT and two passes defensed
- 12/10 vs. SEA: Started at LCB and recorded two solo tackles, one tackle for a loss, one INT and one pass defensed
- 12/17 vs. HOU: Started at LCB and recorded four solo tackles
- 12/24 at S.F.: Started at LCB and recorded seven tackles (four solo)
- 12/31 at TEN: Started at LCB and recorded three tackles (two solo)
- 1/7 vs. BUF: Started at LCB and recorded two solo tackles, one pass defensed and the game-clinching INT with 32 seconds remaining in the fourth guarter
- 1/14 at PIT: Started at LCB and recorded four tackles (three solo)

2016 (w/ JAX - 16/16)
Led all NFL rookies with 14 passes defensed ... One of four rookies to return an INT for a TD in the NFL ... Named AFC Defensive Player of the Week for Week 16 after registering four solo tackles, four passes defensed and a INT-TD against Tennessee ... Joined K.C.'s Marcus Peters as the only rookie CBs over the last eight seasons to tally 50-plus tackles, at least one pick-six and one forced fumble during their rookie year

- 9/11 vs. G.B.: Started at CB and made three tackles (two solo) in NFL debut
- 9/18 at S.D.: Started at CB and made six solo tackles and one tackle for loss
  9/25 vs. BAL: Started at RCB and made five tackles (four solo)
- 10/2 vs. IND: Started at RCB and registered four solo tackles
- 10/16 at CHI: Started at RCB and posted two solo tackles and the gameclinching pass defensed on fourth down with 1:03 remaining in the fourth quarter ... Limited Bears WR Alshon Jeffrey to one catch for three yards on six targets in the second half
- 10/27 at TEN: Started at RCB and recorded eight tackles (four solo)
- 11/13 vs. HOU: Started at RCB and led the team with six solo tackles
- 11/20 at DET: Started at RCB and posted six tackles (five solo)
- 11/27 at BUF: Started at RCB and made three solo tackles, including one tackle
- 12/4 vs. DEN: Started at RCB and made four tackles (three solo) and a career-high two passes defensed
- 12/11 vs. MIN: Started at RCB and made two tackles (one solo) and one pass
- 12/18 at HOU: Started at RCB and recorded four solo tackles, one interception, which he returned 35 yards, five passes defensed and one forced fumble ... Ramsey's five passes defensed were the second-most in the NFL in 2016 and most by a rookie since 2013 when CB Dee Milliner (NYJ) also registered five.
- 12/24 vs. TEN: Started at RCB and recorded four solo tackles and four passes defensed ... Also returned an interception of Titans QB Matt Cassel 30 yards for a TD as he became the first rookie in franchise history to record a pick six ... Also became the first rookie in Jaguars history to record INTs in back-to-back games
  • 1/1 at IND: Started at RCB and recorded four solo tackles and one pass defensed

## COLLEGE (at Florida State, 2013-15)

- Started all 41 games in three years at Florida State
   Finished career with 180 tackles (119 solo), 15.5 tackles for loss, 5.0 sacks, three forced fumbles, two fumble recoveries, 23 passes defensed and three INTs

  • Decided to forgo his final year of eligibility in 2016 and declare for the NFL Draft
- Became Florida State's 36th consensus All-American
- All-ACC First Team, AFCA First Team All-America, Walter Camp First Team All-America, ESPN.com First Team All-America as a senior
- Started all 14 games for the Seminoles' third-ranked defense (281.4) and the nation's top pass defense (156.6) as a CB and FS in 2013

- Attended Brentwood Academy (Tenn.), where he was rated a five-star prospect by both Rivals.com and Scout.com and a four-star according to ESPN and 247Sports
- U.S. Army All-America selection
- Twitter handle is @jalenramsey

REGULAR SEASON CAREER STATISTICS													
YEAR	TEAM	GP	/PS	TKL	S0L0	ASST	TFL	SACKS	ST	FF	FR	INT	PD
2016	JAX		/16	65	55	10	2	0.0	0	1	0	2	14
2017	JAX	16	/16	63	52	11	2	0.0	0	0	0	4	17
NFL to	tals: 2 yrs.	. 32	/32	128	107	21	4	0.0	0	1	0	6	31

POSTSEASON CAREER STATISTICS												
YEAR	TEAM	GP/P	S TKL	S0L0	ASST	TFL	SACKS	ST	FF	FR	INT	PD
2017	JAX	3/3	8	7	1	0	0.0	0	0	0	1	1
NFL to	tals: 2 yrs.	. 3/3	8	7	1	0	0.0	0	0	0	1	1

	CAREER HIGHS	
	<u>GAME</u>	<u>SEASON</u>
Tackles:	8 (10/27/16 at TEN)	65 (2016)
Interceptions:	1 (six times, last: 12/10/17 vs. SEA)	4 (2017)
Forced fumbles:	1 (12/18/16 at HOU)	1 (2016)
Passes defensed:	5 (12/18/16 at HOU)	17 (2017)

¢.	2017 GAME-BY-GAME STATISTICS											
DATE	OPP	TKL	SOLO	ASST	TFL	SACKS	ST	FF	FR	INT	PD	
09/10	at Houston	3	2	1	0	0.0	0	0	0	0	3	
	vs. Tennessee	2	2	0	0	0.0	0	0	0	0	0	
09/24	vs. Baltimore	2	2	0	0	0.0	0	0	0	1	1	
10/01	at New York Jets		4	0	0	0.0	0	0	0	0	1	
	at Pittsburgh	7	7	0	0	0.0	0	0	0	1	4	
	vs. LA Rams	3	1	2	0	0.0	0	0	0	0	0 2	
10/22	at Indianapolis BYE WEEK	4	4	0	0	0.0	0	0	0	0	2	
	vs. Cincinnati	1	1	0	0	0.0	0	0	0	0	0	
	vs. LA Chargers	4	3	1	0	0.0	0	0	0	0	2 1	
11/19		6	4	2	0	0.0	0	0	0	0		
	at Arizona	6	6	0	1	0.0	0	0	0	0	0 2 1	
	vs. Indianapolis	5 2	4	1	0	0.0	0	0	0	1	2	
	vs. Seattle		2	0	1	0.0	0	0	0	1		
12/17	vs. Houston	4	4	0	0	0.0	0	0	0	0	0	
	at San Francisco	7	4	3	0	0.0	0	0	0	0	0	
	at Tennessee	3	2	1	0	0.0	0	0	0	0	0 <b>17</b>	
2017	totals:	63	52	11	2	0.0	0	0	0	4	17	
	vs. Buffalo	2	2	0	0	0.0	0	0	0	1	1	
	at Pittsburgh	4	3	1	0	0.0	0	0	0	0	0	
	at New England	2	2	0	0	0.0	0	0	0	0	0 1	
Postse	ason totals:	8	7	1	0	0.0	0	0	0	1	1	

## **JALEN RAMSEY COMMUNITY IMPACT**

- Ramsey hosted Redfish 2.0 in June, a two-day fundraising event to benefit the Boys & Girls Club of Northeast Florida.
- Coming from a family of firefighters, Ramsey has visited local fire stations and supported first responders during the NFL's "My Cause, My Cleats" campaign.

# **JALEN RAMSEY**

2016 GAME-BY-GAME STATISTICS											
DATE	OPP	TKL	SOLO	ASST	TFL	SACKS	ST	FF	FR	INT	PD
09/11	vs. Green Bay	3	2	1	0	0.0	0	0	0	0	0
09/18	at San Diego	6	6	0	1	0.0	0	0	0	0	0
	vs. Baltimore	5	4	1	0	0.0	0	0	0	0	0
10/02	vs. Indianapolis BYE WEEK	4	4	0	0	0.0	0	0	0	0	0
10/16	at Chicago	2	2	0	0	0.0	0	0	0	0	1
10/23	vs. Oakland	2	2	0	0	0.0	0	0	0	0	0
10/27	at Tennessee	8	4	4	0	0.0	0	0	0	0	0
11/06	at Kansas City	2	1	1	0	0.0	0	0	0	0	0
	vs. Houston	6	6	0	0	0.0	0	0	0	0	0
11/20	at Detroit	6	5	1	0	0.0	0	0	0	0	0
11/27	at Buffalo	3	3	0	1	0.0	0	0	0	0	0
12/04	vs. Denver	4	3	1	0	0.0	0	0	0	0	2
12/11	vs. Minnesota	2	1	1	0	0.0	0	0	0	0	1
12/18	at Houston	4	4	0	0	0.0	0	1	0	1	5
12/24	vs. Tennessee	4	4	0	0	0.0	0	0	0	1	4
01/01	at Indianapolis	4	4	0	0	0.0	0	0	0	0	1
	016 totals: 65 55 10 2 0.0 0 1 0 2 14										



# CHRIS REED



## TRANSACTIONS

Originally signed by Jacksonville as an undrafted rookie on 5/8/15 ... Signed to practice squad on 9/6/15 ... Placed on injured reserve on 12/23/16 ... Waived by Jacksonville on 9/2/17 ... Signed to the practice squad by Jacksonville on 9/3/17 ... Promoted to the active roster on 10/7/17

### PRO (Games played/started - 16/7)

Spent his rookie season on the practice squad, before appearing in 16 games and starting seven at LG in 2016 and 2017

## 2017 (w/ JAX - 6/3)

Signed off the team's practice squad prior to Week 5

- 10/8 at PIT: Saw action at LG
- 10/22 at IND: Saw action as an extra offensive lineman and on special teams
- 11/5 vs. CIN: Saw action on special teams
- 11/19 at CLE: Started at LG in place of injured Patrick Omameh and helped the team rush for 139 yards
- 11/26 at ARI: Started at LG in place of injured Patrick Omameh
- 12/3 vs. IND: Started at LG in place of injured Patrick Omameh

2016 (w/ JAX - 10/4) Made four starts at LG while playing in 10 games

- 9/25 vs. BAL: Earned his first career start at LG
- 10/16 at CHI: Played two snaps at G and saw action on special teams
- 11/20 at DET: Played 47 snaps at LG after starting LG Patrick Omameh suffered a left foot injury
- 11/27 at BUF: Started at LG, helping the team rush for 183 yards 12/4 vs. DEN: Started at LG and helped the team rush for 154 yards

## 2015 (w/ JAX - ps)

Spent season on the team's practice squad

## COLLEGE (at Minnesota State, 2010-14)

- Four-year letterman appeared in 48 games in his career
- Started in all 15 games as a senior in 2014
- Helped school rush for 3,625 yards and pass for 3,079 yards, compiling 82 total TDs
   Selected as D2Football.com first-team All-America, first-team NSIC South Division All-Conference and second-team Don Hansen All-Super Region Three
- · Also participated on the school's indoor and outdoor track teams and qualified for the 2011 NCAA Division II National Championships in shot put
- Eleven-time NCAA Division II Track & Field All-American
- Two-time NCAA Division II champion in outdoor shot put (2013 and 2014)
- Holds Minnesota State record in indoor shot put (65'010.5") & outdoor shot put
- Holds Minnesota State record in indoor weight throw (67'-7.5") and outdoor hammer throw (215'-11")

- Three-year starter at Omaha Central (Neb.) High School
- · Also attended Spirit Lake (Iowa) High School for one year
- Honorable mention All-State selection
- Stand-out athlete in track and field and won the state title twice for Nebraska
- Named the state's Field Athlete of the Year in 2009
- Son of Chuck Reed and Anne McCormick
- · Majored in psychology with a minor in coaching

## CAM ROBINSON



Drafted by Jacksonville in the second round (34th overall) of the 2017 draft on choice obtained from Seattle for Jaguars' second-round (35th) and sixth-round (187th overall) picks

**PRO** (Games played/started - 15/15, 3/3)
Second-year LT who started 15 of the team's 16 regular season and all three postseason games as a rookie in 2017

## 2017 (w/ JAX - 15/15, 3/3)

Part of an offensive line that helped the team lead the league in rushing for the first time in franchise history and allow a franchise history low 24 sacks

- 9/10 at HOU: Made his NFL debut and started at LT and helped pave the way for
- the team to rush for 155 yards ... Did not allow a sack
   9/24 vs. BAL: Started at LT and helped the team rush for 166 yards and did not allow a sack
- 10/1 at NYJ: Started at LT and helped the team rush for 175 yards 10/8 at PIT: Started at LT and helped the team rush for 231 yards
- 10/15 vs LAR: Started at LT and helped the team rush for 169 yards
- 10/22 at IND: Started at LT ... Left game in first quarter with injury (ankle)
- 11/5 vs. CIN: Started at LT helped the team rush for 149 yards ... Part of a unit that did not allow a sack for the third time this season
- 11/12 vs. LAC: Started at LT and helped the team rush for 135 yards
- 11/19 at CLE: Started at LT and helped the team rush for 139 yards
- 12/10 vs. SEA: Started at LT and helped the team rush for 156 yards and did not allow a sack
- 12/17 vs. HOU: Started at LT and helped the team rush for 138 yards
- 12/24 at S.F.: Started at LT and left the game in the second quarter and did not return (abdominal)
- 12/31 at TEN: Ínactive (abdomen)
- 1/7 vs. BUF: Started at LT
- 1/14 at PIT: Started at LT and helped the team rush for 164 yards and did not allow a sack
- 1/21 at N.E.: Started at LT

- COLLEGE (at Alabama, 2014-16)

   Started all 43 games at LT during his three seasons
- Paved the way for 28 100-yard rushing performances
   Blocked for Jaguars RB **T.J. Yeldon** during Robinson's freshman season
- Unanimous All-American Outland Trophy winner, given annually to the nation's top interior lineman on offense or defense and in 2015
- Press Named to the All-SEC first team by both the conference coaches and the Associated Press Named to the All-SEC first team by both the conference coaches and the Associated Press as a sophomore
- Earned freshman All-American honors by Sporting News and the Football Writers Association of America

## **HIGH SCHOOL**

- Played at West Monroe High School for Head Coach Jerry Arledge
- Parade Magazine All-American
- First-team All-USA selection by the USA Today
- Rated as the No. 2 player in the nation by Scout.com
- ESPN rated him the No. 1 offensive tackle, No. 2 player in the state and No. 2 prospect in the ESPN 300

# SAMMY SEAMSTER



TRANSACTIONS

Originally signed by Baltimore as an undrafted rookie on 5/12/14 ... Waived by Baltimore on 8/30/14 ... Claimed by Miami on 8/31/14 ... Waived on 8/31/15 ... Claimed by New Orleans on 9/1/15 ... Waived on 9/5/15 ... Signed to the practce squad by New Orleans on 9/7/15 ... Promoted to the 53-man active roster on 10/24/15 ... Waived on 10/26/15 ... Signed to the practice squad by New Orleans on 10/18/15 ... Released from the practice squad on 11/3/15 ... Signed to the practice squad by Buffalo on 11/9/15 ... Promoted to the 53-man active roster on 12/30/15 ... Waived on 9/3/16 ... Signed to the practice squad by Dallas on 9/14/16 ... Waived on 9/2/17 ... Signed to the practice squad by Buffalo on 10/18/17 .... Released from the practice squad on 11/11/17 ... Signed to the practice squad by Jacksonville on 12/4/17

PRO (Games played/started - 3/0)
Has spent time with Baltimore, Miami, New Orleans, Buffalo, Dallas and Jacksonville

2017 (BUF, JAX - 1/0, ps)
Saw action in one game with Buffalo before spending the final seven weeks on Jacksonville's practice squad

2016 (DAL - 1/0, ps)

Saw action in one game

2015 (BUF - 1/0)

Saw action in one game

2014 (MIA - 2/0)

Saw action in two games

COLLEGE (at Middle Tennessee State 2009-13)

• Totaled 69 tackles (50 solo), three tackles for a loss and two passes defensed in 44 career games

## **PERSONAL**

• Attended Ooltewah (Ten.) High School

• Earned all-state (5A) and all-region honors in leading Ooltewah to a 11-2 record his senior year, finishing with 53 tackles and led the team with six interceptions and 27 pass breakups

# **AUSTIN SEFERIAN-JENKINS**

**AUSTIN SEFERIAN-JENKINS** TIGHT END 6-5 262 LBS WASHINGTON BORN SEPTEMBER 29,1992 FOX ISLAND, WASHINGTON ACQ: UFA (NEW YORK JETS) 2018 EXP: 5TH YEAR



### **TRANSACTIONS**

Originally drafted by Tampa Bay in the second round (38th overall) of the 2014 NFL Draft ... Waived on 9/23/16 ... Claimed by the New York Jets on 9/26/16 ... Signed as an unrestricted free agent by Jacksonville on 3/16/18

PRO (Games played/started - 38/24)

- Career totals include 105 receptions for 1,070 yards and 10 TDs
- Has recorded a reception in 37 of the 38 games he has appeared in, including a 19game streak with at least one reception (Did not record a reception 11/6/16 at MIA)

Appeared in 13 games with 10 starts and totaled 50 receptions for 357 yards and three TDs ... Caught a TD in three straight games from Week 5-7 ... Set career highs in receptions and yards receiving

- 10/15 vs. N.E.: Recorded a season-high eight receptions for 46 yards and one TD
- 11/12 at T.B.: Totaled six receptions for a season-high 67 yards

2016 (w/ T.B. - 2/0; w/NYJ- 7/2)
Appeared in nine games with two starts and registered 13 receptions for 154 yards and one TD

2015 (w/ TB- 7/3)
Appeared in seven games with three starts and totaled 21 receptions for 338 yards and four TDs

• 9/13 vs. NYJ: Recorded five receptions for a career-high 110 yards and career-high two receiving TDs

## 2014 (w/ TB - 9/9)

Started all nine games he appeared in and recorded 21 receptions for 221 yards and

• 10/26 vs. MIN: Recorded three receptions for 26 yards and his first career TD reception

## COLLEGE (at Washington, 2011-13)

- Started 35 of 38 games, including each of the last 28 games he played, recording
- 146 receptions for 1,840 yards and 21 TDs
   Ranks fourth in school history in receptions (146) and receiving TDs (21), while placing eighth in receiving yards (1,840), the highest marks ever by a Washington
- As a junior in 2013, he won the Mackey Award, given annually to the nation's top tight end and was named second-team All-Pac 12 by the league's media and coaches

- Attended Gig Harbor (Fox Island, Wa.) High School and was a two-time Class 4A All-Narrows League and All-District choice during his high school career
- Grandfather, Edward Seferian, spent 35 years as the conductor of the Tacoma Symphony Orchestra
- Played the tuba and saxophone growing up

		REGULAR	REGULAR SEASON CAREER STATISTICS							
YEAR	TEAM	GP/GS	NO	YDS	AVG	LG	TD			
2014	T.B.	9/9	21	221	10.5	30	2			
2015	T.B.	7/3	21	338	16.1	43	4			
2016	T.B.	2/0	3	44	14.6	30t	1			
2016	NYJ	7/2	10	110	11.1	19	0			
2017	NYJ	13/10	50	357	7.1	28	3			
NFL tota	als: 4 yrs.	38/24	105	1,070	10.2	43	10			

	CAREER HIGHS	
	GAME	<u>SEASON</u>
Receptions:	8 (10/15/17 vs. N.E.)	50 (2017)
Receiving yards:	110 (9/13/15 vs. NYJ)	357 (2017)
Longest reception:	43t (12/27/15 vs. CHI)	43t (2015)
Receiving touchdowns:	2 (9/13/15 vs. NYJ)	4 (2015)

	201	7 GAME-E	BY-GAME S	STATISTICS		
	<i>'' '</i>		RFC	EIVING		
DATE	OPP	RECs	YDS	AVG.	LG	TD
09/10	at Buffalo					
09/17	at Oakland					
09/24	vs. Miami	5	31	6.2	13	0
10/01	vs. Jacksonville	4	46	11.5	27	0
10/08	at Cleveland	6	29	4.8	9	1
10/15	vs. New England	8	46	5.8	12	1
10/22	at Miami		21	7.0	10t	1
10/29	vs. Atlanta	5	28	5.6	11	0
11/02	vs. Buffalo	2	20	10.0	18	0
11/12	at Tampa Bay BYE WEEK	6	67	11.2	28	0
11/26	vs. Carolina	2	27	13.5	19	0
12/03	vs. Kansas City	2	7	3.5	4	Ö
12/10	at Denver	1	1	1.0	1	0
12/17	at New Orleans	2	13	6.5	9	0
12/24	vs. L.A. Chargers	4	21	5.3	11	Ö
12/31	at New England			Inactive		
2017 totals: 50 337 7.1 28						3

	2011	6 GAME-BY	/-GAME S	TATISTICS		
			RECE	IVING		
DATE	OPP	RECs	YDS	AVG.	LG	TD
W/T.B.						
09/11	at Atlanta	1	30	30.0	30t	1
09/18	at Arizona	2	14	7.0	9	0
W/NYJ						
10/02	vs. Seattle			Inactive		
10/09	at Pittsburgh	2	17	8.5	9	0
10/17	at Arizona			Inactive		
10/23	vs. Baltimore			Inactive		
10/30	at Cleveland			Inactive		
11/06	at Miami	0	0	0.0	-	0
11/13	vs. L.A. Rams			Inactive		
	BYE WEEK					
11/27	vs. New England	1	9	9.0	9	0
12/05	vs. Indianapolis	2	29	14.5	19	0
12/11	at San Francisco	1	3	3.0	3	0
12/17	vs. Miami	1	17	17.0	17	0
12/24	at New England					
01/01	vs. Buffalo			Inactive		
2016 to	tals:	13	154	11.8	30	1

# **AUSTIN SEFERIAN-JENKINS**

THE STATE OF THE S	2015 GAME-BY-GAME STATISTICS												
DATE	GAME	RECs	YDS	AVG.	LG	TD							
09/13	vs. Tennessee	5	110	22.0	41t	2							
09/20	at New Orleans	2	29	14.5	21	0							
09/27	at Houston			Inactive									
10/04	vs. Carolina			Inactive									
10/11	vs. Jacksonville			Inactive									
	BYE WEEK												
10/25	at Washington			Inactive									
11/02	at Atlanta			Inactive									
11/08	vs. N.Y. Giants			Inactive									
11/15	vs. Dallas			Inactive									
11/22	at Philadelphia			Inactive									
11/29	at Indianapolis			Inactive									
12/06	vs. Atlanta	3	31	10.3	15	0							
12/13	vs. New Orleans	3	31	10.3	13	0							
12/17	at St.Louis	3	29	9.7	13	1							
12/27	vs. Chicago	2	60	30.0	43t	1							
01/03	at Carolina	3	48	16.0	21	0							
2015 tot	tals:	21	338	16.1	43t	4							

2014 GAME-BY-GAME STATISTICS										
DATE	GAME	RECs	YDS	AVG.	LG	TD				
09/07	vs. Carolina	1	26	26.0	26	0				
09/14	vs. St. Louis			Inactive						
09/18	at Atlanta			Inactive						
09/28	at Pittsburgh	3	44	14.7	21	0				
10/05	at New Orleans	1	11	11.0	11	0				
10/12	vs. Baltimore	4	58	14.5	30	0				
	BYE WEEK									
10/26	vs. Minnesota	3	26	8.7	10	1				
11/02	at Cleveland	1	3	3.0	3	0				
11/09	vs. Atlanta	5	30	6.0	13	1				
11/16	at Washington	1	7	7.0	7	0				
11/23	at Chicago	2	16	8.0	11	0				
11/30	vs. Cincinnati			Inactive						
12/07	at Detroit			Inactive						
12/14	at Carolina			Inactive						
12/21	vs. Green Bay			IR						
12/28	vs. New Orleans	5		IR						
2014 tot	als:	21	221	10.5	30	2				



## TYLER SHATLEY

**69** TYLER SHATLEY OFFENSIVE LINEMAN 6-3 310 LBS **CLEMSON** BORN MAY 5, 1991 ICARD, NORTH CAROLINA ACQ: ROOKE FREE AGENT 2014 EXP: 4TH YEAR



## TRANSACTIONS:

Originally signed by Jacksonville as an undrafted rookie on 5/12/14

## PRO (Games played/started - 46/8, 3/0)

- Has played in 30 games in three seasons with the team, primarily on special teams
   Was one of three undrafted rookies to make opening day roster in 2014

2017 (w/ JAX - 16/4, 3/0)
Part of an offensive line that helped the team lead the league in rushing for the first time in franchise history and allow a franchise history low 24 sacks

- 9/10 at HOU: Saw action as an extra offensive lineman and on special teams ... Helped pave the way for the team to rush for 155 yards
- 9/17 vs. TEN: Saw action on special teams
- 9/24 vs. BAL: Saw action as an extra offensive lineman and on special teams

- 10/1 at NYJ: Saw action at RG and on special teams
  10/8 at PIT: Started at C and helped the team rush for 231 yards
  10/15 vs LAR: Started at C and helped the team rush for 169 yards
  10/22 at IND: Started at C and helped the team rush for 188 yards
  11/5 vs. CIN: Started at C helped the team rush for 149 yards ... Part of a wish that did not allow a sack for the third time this season unit that did not allow a sack for the third time this season
- 11/12 vs. LAC: Saw extensive action at LG and helped the team rush for 135 yards and served as the team's long snapper on FGs after LS Matt Overton exited the game with a shoulder injury ... Snapped for the game-tying and game-winning FGs
  • 11/19 at CLE: Saw action on special teams
- 11/26 at ARI: Saw action on special teams
- 12/3 vs. IND: Saw action at C and on special teams
- 12/10 vs. SEA: Saw action as an extra offensive lineman and on special teams
- 12/17 vs. HOU: Saw action as an extra offensive lineman and on special teams
- 12/24 at S.F.: Saw action as an extra offensive lineman and on special teams
- 12/31 at TEN: Saw action on special teams
- 1/7 vs. BUF: Saw action as an extra offensive lineman and on special teams
- 1/14 at PIT: Saw action as an extra offensive lineman and on special teams
- 1/21 at N.E.: Saw action on special teams

2016 (w/ JAX - 16/4)
Made two starts at C and two at LG while seeing action in all 16 games

- 9/11 vs. G.B.: Played 11 snaps on special teams in team's season opener
- 9/18 at S.D.: Saw action on special teams
- 9/25 vs. BAL: Started at center and played in all 66 offensive snaps
- 10/2 vs. IND: Played three snaps at guard and saw time on special teams
- 10/16 at CHI: Saw action on special teams
   10/23 vs. OAK: Saw action on special team
- 10/27 at TEN: Saw action on special teams 11/6 at K.C.: Saw action on special teams
- 11/13 vs. HOU: Saw action on special teams
- 11/20 at DET: Saw action on special teams
- 11/27 at BUF: Saw action on special teams
- 12/4 vs. DEN: Saw action on special teams and played six snaps at center when
- **Brandon Linder** left the game with an ankle injury 12/11 vs. MIN: Started at C
- 12/18 at HOU: Saw action at LG after injuries to Jeremiah Poutasi (ankle) and Josh Wells (shoulder)
- 12/24 vs. TEN: Started at LG
- 1/1 at IND: Started at LG, helping the team rush for 182 yards

## 2015 (w/ JAX - 13/0)

Saw action in 13 games, primarily on special teams

### 2014 (w/ JAX - 1/0)

- Earned spot on opening day roster after joining club as a rookie free agent
- Was inactive for 15 games
- 11/9 vs. DAL: Made NFL debut and played RG for the entire second half

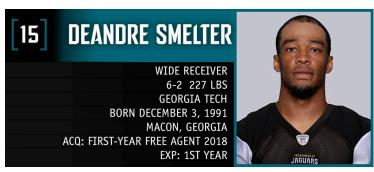
### COLLEGE (at Clemson, 2009-13)

- Began his career as a fullback, before moving to the defensive line in 2010 and the offensive line in the spring of 2012
- Played in 51 games with 27 starts
- Started 25 games on offense over his final two seasons and registered 60 knockdowns on 1,776 snaps
- As a senior in 2013, was a team captain and earned third-team All-ACC honors
- As a junior in 2013, named a Strength & Conditioning All-American by the NSCA
- Graduated with a degree in civil engineering

- Attended East Burke (Icard, N.C.) High School where he was the No. 3 rated FB in the nation by Tom Lemming
- Did not play on the offensive line in HS
- As a FB, had 2,000 rushing yards and 31 TDs in his junior and senior seasons
   Also served as the team's punter and averaged 40.7 yards per punt
   Full name is Christian Tyler Shatley

- Twitter handle is @tyler\_shatley

# DEANDRE SMELTER



## **TRANSACTIONS**

Originally drafted by San Francisco in the fourth round (132nd overall) in the 2015 draft ... Waived on 9/5/16 ... Signed to the practice squad by San Francisco on 10/18/16 ... Promoted to the 53-man roster on 12/20/16 ... Waived on 9/2/17 ... Signed to the practice squad by San Francisco on 9/3/17 ... Signed by Indianapolis on 1/18/18 ... Waived on 5/11/18 ... Signed by Jacksonville on 6/15/18

## PRO (Games played/started - 2/0)

Appeared in two career games with San Francisco and recorded one reception for 23

2017 (w/ S.F. - ps)
Spent the season on San Francisco's practice squad

**2016** (w/ S.F. - 2/0)
Spent nine weeks on San Francisco's practice squad before being promoted to the 53man active roster for the final two regular season games

• 1/1 vs. SEA: Recorded one reception for 23 yards

2015 (w/ S.F - IR)
Placed on reserve/non-football injury on 9/1/15

## COLLEGE (at Georgia Tech, 2013-14)

- Started 20 of 25 career games
   Named second-team All-ACC by league's head coaches and third-team All-ACC by media after his senior season where he had 35 receptions for team-best 715 yards and yards. (20.4 yards per catch) and seven TDs and rushed three times for 103 yards and one TD
- Originally attended Georgia Tech on a baseball scholarship
   Played baseball from 2011-14 appearing in 35 games as a pitcher and outfielder

- Attended Tattnall Square Academy (Macon, Ga.) and was a three-sport athlete in football, basketball and baseball
- Holds Tattnall Square single-season record for interceptions, and career records for interceptions and receiving yards.
- Threw two no-hitters in career, one as junior and one as senior and posted 9-2 record with 0.92 ERA on mound while hitting 10 home runs at the plate during senior
- In basketball, he was named Georgia Independent Schools Association (GISA) Player of the Year in 2008 and 2010, while earning all-state honors from 2007-2010

## TELVIN SMITH SR.



### TRANSACTIONS

Originally drafted by Jacksonville in the fifth round (144th overall) of the 2014 draft

## PRO (Games played/started - 60/54, 3/3)

- Fourth-year LB was drafted in the fifth round from Florida State and has emerged as a starter at WLB
- Earned his first career Pro Bowl nod and was named second-team All-Pro by the Associated Press in the 2017 season

## 2017 (w/ JAX - 14/14, 3/3)

Selected as a defensive captain by his teammates for the 2017 season ... His three defensive touchdowns, including the postseason, were the most in the NFL ... One of four players in the last 18 seasons to post 35+ tackles in a single postseason ... Led the team in tackles for the 2017 season and all three postseason contests

- 9/10 at HOU: Started at WLB and recorded two tackles (one solo) and added one pass defensed
- 9/17 vs. TEN: Led the team with eight tackles (six solo) and also recorded one
- tackle for a loss, one pass defensed and one INT

   9/24 vs. BAL: Started at WLB and led the team with seven solo tackles and also registered one fumble recovery that he returned 52 yards to the Baltimore 2-
- 10/1 at NYJ: Started at WLB and led the team with 13 tackles (11 solo) and recorded one tackle for a loss
- 10/8 at PIT: Started at WLB and tied for the team lead with 10 tackles (six solo), while also recording two tackles for a loss, one pass defensed and one INT he returned 28 yards for a TD ... Earned AFC Defensive Player of the
- 10/15 vs LAR: Started at WLB and led the team with eight solo tackles and added one sack, two tackles for a loss and a forced fumble
- 10/22 at IND: Led the team with 10 tackles (seven solo) and recorded two tackles for a loss
- 11/5 vs. CIN: Started at WLB and recorded four tackles (two solo), one pass defensed and one tackle for a loss
  • 11/12 vs. LAC: Started at WLB and totaled nine tackles (six solo) and two
- tackles for a loss
- 11/19 at CLE: Started at WLB and recorded five tackles (three solo), one INT, one pass defensed and one fumble recovery, which he recovered in the endzone in the fourth quarter
- 11/26 at ARI: Started at WLB and recorded seven tackles (six solo) in the first half ... Did not play in the second half (concussion)
- 12/3 vs. IND: Inactive (concussion)
- 12/10 vs. SEA: Inactive (concussion)
- 12/17 vs. HOU: Returned to the starting lineup at WLB and recorded three tackles (two solo)
- 12/24 at S.F.: Started at WLB and recorded seven tackles (four solo)
- 12/31 at TEN: Led the team with nine tackles (seven solo) and one tackle for a
- 1/7 vs. BUF: Started at WLB and led the team with 11 tackles (nine solo) and forced one fumble
- 1/14 at PIT: Started at WLB and led the team with 16 tackles (14 solo), one pass defensed and one fumble recovery he returned 50 yards for à TD
- 1/21 at N.E.: Started at WLB and led the team with eight solo tackles and two passes defensed

## 2016 (w/ JAX - 16/16)

Led the team with 14 tackles for loss ... Also set career highs with eight passes defensed and two INTs

- 9/11 vs. G.B.: Made his 25th career start at WLB and tallied eight tackles (six solo), including two tackles for loss
  • 9/18 at S.D.: Started at WLB and made nine tackles (seven solo), including two
- tackles for loss
- 9/25 vs. BAL: Started at WLB and had seven tackles (six solo), including one tackle for a loss and two passes defensed

  • 10/2 vs. IND: Recorded a team-high eight solo tackles and also had a tackle for
- a loss
- 10/16 at CHI: Posted eight solo tackles, including one tackle for loss
   10/23 vs. OAK: Registered five tackles (four solo), including a season-high three tackles for loss
- 10/27 at TEN: Recorded a team-high 15 tackles (10 solo) starting at WLB
   11/6 at K.C.: Had five solo tackles and one pass defensed

- 11/13 vs. HOU: Tied for the team-lead with six tackles (four solo)
- 11/20 at DET: Started at WLB and led the team with eight tackles (seven solo), including one tackle for loss and one fumble recovery
- 11/27 at BUF: Led the team with nine tackles (seven solo), including two tackles
- 12/4 vs. DEN: Tied for the team lead with six solo tackles, while also registering one sack, his first since recording two at Tennessee last season
- 12/11 vs. MIN: Tallied two solo tackles, including one tackle for loss
- 12/18 at HOU: Recorded eight tackles (six solo), one interception and one pass
- 12/24 vs. TEN: Started at WLB and recorded five tackles (four solo)
- 1/1 at IND: Started at WLB and recorded a team-high nine tackles (eight solo), one interception and two passes defensed

### 2015 (w/ JAX - 14/14)

Played and started in 14 games at WLB in his second season with the Jaguars ... Finished second on the team with 128 tackles, the most in the NFL by a player in his first or second season ... Added seven passes defensed, the second-most on the team

- 9/13 vs. CAR: Recorded nine tackles (seven solo) and three tackles for loss
   9/20 vs. MIA: Led the team with nine tackles (six solo) and recorded one pass defensed
- 9/27 at N.E.: Recorded 11 tackles (seven solo) in team's road opener
  10/4 at IND: Made eight tackles (six solo) and 0.5 sacks
  10/11 at T.B.: Recorded 14 tackles (13 solo) and one tackle for loss

- 10/25 vs. BUF: Made a team-high nine tackles (eight solo), including two tackles for loss and three passes defensed ... Recorded his first career TD, intercepting QB E.J. Manuel and returning it 26 yards for the second-quarter score
- 11/8 at NYJ: Made seven tackles (five solo), including two passes defensed, one forced fumble and a tackle for loss
  • 11/15 at BAL: Led the team with 12 tackles (five solo)
- 12/6 at TEN: Registered nine tackles (seven solo), two sacks, including one sack-fumble ... First Jaguars LB with multiple sacks in a single game since Paul Posluszny registered 2.0 sacks in Week 17 of the 2012 season and is just the sixth linebacker in franchise history to accomplish the feat, joining Posluszny, Mike Peterson, Akin Ayodele, Kevin Hardy (two games with multiple sacks) and Brant Boyer (two games with multiple sacks)
- 12/13 vs. IND: Started at WLB and made nine tackles (eight solo), including one tackle for loss ... Added one pass defensed

## 2014 (w/ JAX - 16/10)

Appeared in all 16 games and made 10 starts at LB ... Ranked second on team with 99 tackles (68 solo) and nine tackles for loss ... Had a team-high two fumble recoveries along with four passes defensed, one QB hit and one forced fumble ... Ranked third among all NFL rookies in tackles

- 9/7 at PHI: Made NFL debut and posted three solo tackles with one stop for loss
- 9/14 at WAS: Produced four tackles (two solo) including his first career sack versus QB Kirk Cousins for an 11-yard loss in the fourth quarter
   10/19 vs. CLE: Named AFC Defensive Player of the Week after producing a sack/
- forced fumble, interception and two passes defensed ... Registered a sack/forced fumble of QB Brian Hover in the third guarter and the ball was recovered by Paul Posluszny ... With 5:21 remaining in the game, Smith picked off Hoyer and returned it 15 yards to set up a Jaguars TD
- 11/23 at IND: Started at LB and paced the team with 12 tackles (nine solo) along with two fumble recoveries and two tackles for loss ... Recovered a QB Andrew Luck fumble in the first guarter and a RB Dan Herron fumble in the second guarter
- 11/30 vs. NYG: Started at LB and had double-digit tackles for the second straight game, finishing with 10 stops (eight solo)
  • 12/18 vs. TEN: Compiled 15 tackles (10 solo) including one for loss
  • 12/28 at HOU: Registered a career-high 16 tackles (11 solo) in the season-finale

## COLLEGE (at Florida State, 2010-13)

- Appeared in 54 games with 15 starts
  Totaled 214 tackles (139 solo) with seven sacks, 29 tackles for loss and six QB
- Added four fumble recoveries and two forced fumbles
- Had 10 passes defensed and four INTs, three returned for TDs
- Started all 14 games as a senior and tallied a team-high 90 tackles (61 solo), three INTs, 9.5 tackles for loss, two sacks, two fumble recoveries and four passes defensed
- Recorded three INTs and tied the school single-season record with three returned
- First-team All-ACC selection by the leaque's coaches, ESPN.com and The Sporting
- · Majored in sports administration

- Attended Lowndes High School (Ga.)
- Received four-star ranking from Rivals.com and a three-star rating from Scout.com
- Super Prep All-State selection
- Registered 109 tackles (84 solo) as a senior with a pair of INTs
- Recorded 97 tackles, 16 tackles for loss and two INTs as a junior, leading team to Class 5A championship
- Played in the Georgia Athletic Coaches Association North/South All-Star Classic
- Twitter handle is @TelvinSmith\_22

# TELVIN SMITH SR.

REGULAR SEASON CAREER STATISTICS												
YEAR	TEAM	GP/GS	TKL	S0L0	ASST	TFL	SACKS	ST	FF	FR	PD	INT
2014	JAX	16/10	99	68	31	9	2.0	5	1	2	4	1
2015	JAX	14/14	128	99	29	13	2.5	0	2	0	7	1
2016	JAX	16/16	118	98	20	14	1.0	0	0	1	8	2
2017	JAX	14/14	102	76	26	12	1.0	0	1	2	5	3
NFL to	tals: 4 yrs.	60/54	447	341	106	48	6.5	5	4	5	24	7

POSTSEASON CAREER STATISTICS											
YEAR TEAM	GP/GS	TKL	SOLO	ASST	TFL	SACKS	ST	FF	FR	PD	INT
2017 JAX	3/3	35	31	4	0	0.0	0	1	1	3	0
NFL totals: 4 yrs.	3/3	35	31	4	0	0.0	0	1	1	3	0

	CAREER HIGHS	
	GAME	<u>SEASON</u>
Tackles:	16 (12/28/14 at HOU)	128 (2015)
Tackles for loss:	3 (9/13/15 vs. CAR)	14 (2016)
Sacks:	2.0 (12/6/15 at TEN)	2.5 (2015)
Forced fumbles:	1 (four times; last: 10/15/17 vs. LAR)	2 (2015)
Fumble recoveries:	2 (11/23/14 at IND)	2 (2014 & 2017)
Passes defensed:	3 (10/25/15 vs. BUF)	8 (2016)
Interceptions:	1 (seven times; last: 11/19/17 at CLE)	3 (2017)

2017 GAME-BY-GAME STATISTICS											
<b>CE</b>	709										
DATE	OPP	TKL	SOL0	ASST	TFL	SACKS	ST	FF	FR	INT	PD
09/10	at Houston	2	1	1	0	0.0	0	0	0	0	1
09/17	vs. Tennessee	8	6	2	1	0.0	0	0	0	1	1
09/24		7	7	0	0	0.0	0	0	1	0	0
10/01		13	11	2	1	0.0	0	0	0	0	0
10/08	at Pittsburgh	10	6	4	2	0.0	0	0	0	1	1
10/15	vs. LA Rams	8	8 7	0	2 2	1.0	0	1	0	0	0
10/22		10	7	3	2	0.0	0	0	0	0	0
	BYE WEEK										
11/05		4	2	2	1	0.0	0	0	0	0	1
11/12		9	6	3	2	0.0	0	0	0	0	0
11/19		5	3	2	0	0.0	0	0	1	1	1
11/26		7	6	1	0	0.0	0	0	0	0	0
12/03					nactiv						
12/10				I	nactiv	e					
12/17	vs. Houston	3	2	1	0	0.0	0	0	0	0	0
12/24	at San Francisco	7	4	3	0	0.0	0	0	0	0	0
12/31	at Tennessee	9	7	2	1	0.0	0	0	0	0	<u>0</u> <b>5</b>
2017 1	totals:	102	76	26	12	1.0	0	1	2	3	5
01/07	vs. Buffalo	11	9	2	0	0.0	0	1	0	0	0
01/14		16	14	2	0	0.0	0	0	1	0	1
	at New England	8	8	0	0	0.0	0	0	0	0	<u>2</u>
Postse	ason totals:	35	31	4	0	0.0	0	1	1	0	3


2016 GAME-BY-GAME STATISTICS											
DATE	GAME	TKL	SOLO	ASST	TFL	SACKS	ST	FF	FR	PD	INT
09/11	vs. Green Bay	8	6	2	2	0.0	0	0	0	0	0
09/18	at San Diego	9	7	2	2	0.0	0	0	0	0	0
09/25	vs. Baltimore	7	6	1	1	0.0	0	0	0	2	0
10/02		8	8	0	1	0.0	0	0	0	0	0
	BYE WEEK										
10/16		8	8	0	1	0.0	0	0	0	1	0
10/23	vs. Oakland	5	4	1	3	0.0	0	0	0	0	0
10/27	at Tennessee	15	10	5	0	0.0	0	0	0	1	0
	at Kansas City	5	5	0	0	0.0	0	0	0	1	0
	vs. Houston	6	4	2	0	0.0	0	0	0	0	0
11/20	at Detroit	8	7	1	1	0.0	0	0	1	0	0
11/27	at Buffalo	9	7	2	2	0.0	0	0	0	0	0
12/04	vs. Denver	6	6	0	0	1.0	0	0	0	0	0
12/11	vs. Minnesota	2	2	0	1	0.0	0	0	0	0	0
12/18	at Houston	8	6	2	0	0.0	0	0	0	1	1
12/24	vs. Tennessee	5	4	1	0	0.0	0	0	0	0	0
01/01	at Indianapolis	9	8	1	0	0.0	0	0	0	2	1
2016	2016 totals: 118 98 20 14 1.0 0 0 1 8 2										

2015 GAME-BY-GAME STATISTICS											
DATE	GAME	TKL	SOLO	ASST	TFL	SACKS	ST	FF	FR	PD	INT
09/13	vs. Carolina	9	7	2	3	0.0	0	0	0	0	0
09/20	vs. Miami	9	6	3	0	0.0	0	0	0	1	1
09/27	at New England	11	7	4	0	0.0	0	0	0	0	0
10/04	at Indianapolis	9	5	4	1	0.5	0	0	0	0	0
10/11	at Tampa Bay	14	13	1	1	0.0	0	0	0	0	0
	vs. Houston	7	7	0	1	0.0	0	0	0	0	0
10/25	vs. Buffalo BYE WEEK	9	8	1	2	0.0	0	0	0	3	1
11/08	at N.Y. Jets	8	6	2	1	0.0	0	1	0	2	0
	at Baltimore	12	5	7	0	0.0	0	0	0	0	0
	vs. Tennessee	9	8	1	1	0.0	0	0	0	0	0
11/29	vs. San Diego	7	6	1	0	0.0	0	0	0	0	0
12/06	at Tennessee	9	7	2	1	2.0	0	1	0	0	0
	vs. Indianapolis	9	8	1	1	0.0	0	0	0	1	0
12/20	vs. Atlanta	6	6	0	1	0.0	0	0	0	0	0
12/27	at New Orleans					ina					
01/03	at Houston					ina					
2015	2015 totals: 128 99 29 13 2.5 0 2 0 7 1										

		2014	GAME-	BY-GAI	ME ST	ATISTIC	S				
DATE	GAME	TKL	SOLO	ASST	TFL	SACKS	ST	FF	FR	PD	INT
09/07	at Philadelphia	3	3	0	1	0.0	0	0	0	0	0
09/14	at Washington	4 3	2	2	1	1.0	1	0	0	0	0
	vs. Indianapolis		2	1	0	0.0	0	0	0	0	0
	at San Diego	1	1	0	0	0.0	1	0	0	0	0
	vs. Pittsburgh	4	2	2	0	0.0	1	0	0	0	0
	at Tennessee	2	2	0	0	0.0	0	0	0	0	0
	vs. Cleveland	4	3	1	1	1.0	0	1	0	2	1
	vs. Miami	5	2	3	0	0.0	0	0	0	1	0
	at Cincinnati	7	5	2	0	0.0	1	0	0	0	0
11/09		3	3	0	1	0.0	0	0	0	0	0
	BYE WEEK										
11/23		12	9	3	2	0.0	1	0	2	0	0
	vs. N.Y. Giants	10	9	2	0	0.0	0	0	0	0	0
	vs. Houston	5	4	1	2	0.0	0	0	0	1	0
	at Baltimore	5	1	4	0	0.0	0	0	0	0	0
12/18		15	10	5	1	0.0	0	0	0	0	0
	at Houston	16	11	5	0	0.0	0	0	0	0	0 1
2014	2014 totals: 99 68 31 9 2.0 5 1 2 4 1										

# DAWUANE SMOOT

DAWUANE SMOOTH 94 **DEFENSIVE END** 6-3 264 LBS **ILLINOIS** BORN MARCH 2, 1995 GROVEPORT, OHIO ACQ: THIRD ROUND OF 2017 DRAFT (68TH) EXP: 2ND YEAR



## TRANSACTIONS

Originally drafted by Jacksonville in the third round (68th overall) in the 2017 draft

PRO (Games played/started - 16/0, 3/0) Second-year DE played in all 16 games as a rookie in 2017

- 2017 (w/ JAX 16/0, 3/0)
   9/10 at HOU: Made his NFL debut and recorded one solo tackle
  - 9/24 vs. BAL: Saw action at DE and recorded two solo tackles

  - 10/8 at PIT: Recorded two tackles (one solo) and one tackle for a loss
     11/19 at CLE: Recorded two tackles (one solo) and assisted on one special
- 11/26 at ARI: Recorded two solo tackles and also recorded two solo special teams tackles
- 12/24 at S.F.: Recorded two tackles (one solo)

## COLLEGE (at Illinois, 2013-16)

- Finished his career with 24 straight starts
- Tied for sixth in Illinois history with 38.5 tackles for a loss and eighth with 16.5 career sacks
- Named team captain as a senior, starting all 12 games at defensive tackle and totaled 56 tackles, 15 for a loss, 5.0 sacks, 10 QB pressures, one pass defensed and two forced fumbles
- Recorded 8.0 sacks in his junior year

- Son of Darrell Sr. and Jamecca Smoot
- Goes by "D.J"
- Attended Groveport Madison (Ohio) High School
- In his final two seasons, totaled 204 tackles, 24.0 sacks, five forced fumbles, one fumble recovery and four passes defensed

  • Earned defensive MVP at Madison his junior and senior years

	REGU	LAR S	EASON	I CARE	ER S	TATISTI	i:S				
YEAR TEAM	GP/GS	TKL	SOL0	ASST	TFL	SACKS	ST	FF	FR	PD	INT
2017 JAX	16/0	15	11	4	2	0.0	5	0	0	0	0
NFL totals: 1 yr.	16/0	15	11	4	2	0.0	5	0	0	0	0

CHARLE	PO	STSE	ASON C	AREE	R STA	TISTICS					
YEAR TEAM	GP/GS	TKL	S0L0	ASST	TFL	SACKS	ST	FF	FR	PD	INT
2017 JAX	3/0	0	0	0	0	0.0	1	0	0	0	0
NFL totals: 1 yr.	3/0	0	0	0	0	0.0	1	0	0	0	0

	W. V										
द्व		2017	GAME-	BY-GA	ME S	TATISTIC	S				
DATE	OPP	TKL	S0L0	ASST	TFL	SACKS	ST	FF	FR	INT	PD
09/10	at Houston	1	1	0	0	0.0	0	0	0	0	0
09/17	vs. Tennessee	0	0	0	0	0.0	1	0	0	0	0
09/24	vs. Baltimore	2	2	0	0	0.0	0	0	0	0	0
10/01	at New York Jets		0	0	0	0.0	0	0	0	0	0
10/08		2	1	1	1	0.0	0	0	0	0	0
10/15	vs. LA Rams	1	1	0	0	0.0	0	0	0	0	0
10/22	at Indianapolis BYE WEEK	1	0	1	0	0.0	0	0	0	0	0
11/05	vs. Cincinnati	0	0	0	0	0.0	0	0	0	0	0
11/12	vs. LA Chargers	0	0	0	0	0.0	0	0	0	0	0
11/19	at Cleveland	2	1	1	0	0.0	1	0	0	0	0
11/26	at Arizona	2	2	0	0	0.0	2	0	0	0	0
12/03	vs. Indianapolis	0	0	0	0	0.0	1	0	0	0	0
12/10	vs. Seattle	1	1	0	1	0.0	0	0	0	0	0
12/17	vs. Houston	1	1	0	0	0.0	0	0	0	0	0
12/24	at San Francisco	2	1	1	0	0.0	0	0	0	0	0
12/31	at Tennessee	0	0	0	0	0.0	0	0	0	0	<u>0</u>
2017 1	totals:	15	11	4	2	0.0	5	0	0	0	0
01/07	vs. Buffalo	0	0	0	0	0.0	0	0	0	0	0
	at Pittsburgh	0	0	0	0	0.0	0	0	0	0	0
	at New England	0	0	0	0	0.0	1	0	0	0	<u>0</u>
Postse	ason totals:	0	0	0	0	0.0	1	0	0	0	0

# **BRANDON THOMAS**

## 70 **BRANDON THOMAS** OFFENSIVE LINEMAN 6-3 317 LBS CLEMSON BORN FEBRUARY 18, 1991 SPARTANBURG, SOUTH CAROLINA ACQ: FIRST-YEAR FREE AGENT 2018 EXP: 2ND YEAR

TRANSACTIONS

Originally drafted in the third round (100th overall) by San Francisco in the 2014 NFL Draft ... Traded to Detroit on 8/29/16 ... Waived by Detroit on 9/3/16 ... Signed to the practice squad by Detroit on 9/4/16 ... Waived on 9/3/17 ... Signed to the practice squad by Detroit ... Released from the practice squad on 10/14/17 ... Signed to the practice squad by Jacksonville on 10/23/17 ... Released by Jacksonville from the practice squad on 11/23/17 ... Signed to the practice squad on 11/27/17

PRO (Games played/started - 0/0)

Has spent time with Baltimore, Miami, New Orleans, Buffalo, Dallas and Jacksonville

**2017 (DET, JAX - ps)**Spent time on Detroit's and Jacksonville's practice squads

**2016 (DET - ps)**Spent the season on Detroit's practice squad

**2015 (SF - 0/0)** Did not play

2014 (SF - 0/0)

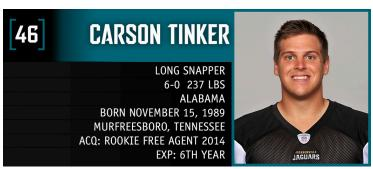
Placed on injured/reserve to start the season

- COLLEGE (at Clemson 2009-13)

   Had 98 knockdowns in 2,765 snaps over 49 games (36 starts) in his career
- Two-time All-ACC selection

- PERSONAL
  Attended Dorman (Spartanburg, S.C.) High School
  Member of the All-America 250 by PrepStar

# CARSON TINKER



## TRANSACTIONS

Originally signed by Jacksonville as an undrafted rookie on 4/27/13 ... Placed on injured/reserve on 9/2/17

## PRO (Games played/started - 64/0)

• Sixth-year LS has played in all 64 games to begin his career and was originally signed as an undrafted rookie in 2013 and earned the job in the preseason Has 13 career special teams tackles

## 2017 (w/ JAX - 0/0)

Placed on injured/reserve prior to the start of the regular season

Voted special teams captain by teammates ... Served as the team's long snapper for all 16 regular season games

### 2015 (w/ JAX - 16/0)

Served as the team's long snapper in all 16 games and finished second on the team with six special teams tackles

- 9/20 vs. MIA: Served as the long snapper for P Bryan Anger's seven punts and K Jason Myers' three made field goals, including a 28-yard game-winner with 40 seconds remaining in the fourth quarter
- 11/8 at NYJ: Served as the team's long snapper on two PATs, three FGs and five punts, and made one special teams tackle
- 11/15 at BAL: Served as the team's long snapper on three made field goals from Myers, including the 53-yard game-winner with no time left on the clock
- 12/13 vs. TEN: Served as the team's long snapper on seven extra points, five punts and one field goal ... Added a special teams tackle

## 2014 (w/ JAX - 16/0)

Played in all 16 games for the second consecutive season ... Totaled five special teams tackles

- 9/7 at PHI: Led team with two special teams tackles in the season-opener
- 11/2 at CIN: Had one special teams tackle
- 11/30 vs. NYG: Totaled one special teams tackle
- 12/28 at HOU: Had one special teams tackle

## 2013 (w/ JAX - 16/0)

Played in all 16 games as a rookie ... Won the LS job in the preseason ... Had two special teams tackles

- 9/8 vs. KC: Made NFL debut and served as long snapper on franchise-record 11
- 9/29 vs. IND: Saw action as long snapper on special teams and made first career
- 11/17 vs. ARI: Had one special teams tackle
- 12/1 at CLE: Had one special teams tackle on punt return in the first quarter

## COLLEGE (at Alabama, 2008-12)

- Two-year letterman
- Appeared in 38 games at LS
- Started all 13 games as a senior and successfully completed 133 of 135 snapping
- As a junior, handled both field goal/extra point and punt duties, and successfully completed all 130 snapping opportunities (91 FG/PAT and 39 punts)
- As a sophomore, started all 13 games and was 121 of 123 on snapping opportunities (58 PAT, 40 punts and 24 FG)
- As a freshman, saw action in a 45-0 win over Chattanooga on homecoming
- Redshirted in 2008
- · Majored in pre-business

- Attended Riverdale (Tenn.) High School
- Led team to an 11-1 record as a senior
- · Married to his wife, Annie, and has one son, Carson 'Hootie' Tinker
- Twitter handle is @carsontink

# JOSH WALKER



### **TRANSACTIONS**

Originally signed by Indianapolis as an undrafted rookie on 5/11/14 ... Waived on 8/30/14 ... Signed by Indianapolis to the practice squad on 9/16/14 ... Signed by Green Bay to the practice squad on 9/23/14 ... Signed by Green Bay on 1/20/15 ... Waived on 9/3/16 ... Signed by Houston to the practice squad on 10/27/16 ... Promoted to the 53-man active roster on 11/8/16 ... Signed by Jacksonville on

### PRO (Games played/started - 17/0)

• Has played in 17 career games with Houston and Green Bay, as well as several stints on the practice squad in Green Bay, Indianapolis and Houston

## 2017 (w/ JAX - 2/0)

- 11/12 vs. LAC: Saw action on special teams in his Jaquars debut
- 11/19 at CLE: Did not play
- 11/26 at ARI: Did not play
- 12/3 vs. IND: Saw action at LT for four snaps in place of injured LT Cam **Robinson** and on special teams

2016 (w/ HOU - 2/0)
Spent training camp with Green Bay, before being waived and signed to the Houston practice squad prior to Week 8 ... Active but DNP in Week 10

• 12/18 vs. JAX: Made his Houston debut as a reserve offensive lineman

## 2015 (w/ G.B. - 13/0)

- Played in 13 games, seeing action on offense and special teams
   9/13 at CHI: Made his NFL debut, appearing on five snaps on special teams and three on offense
  - 10/11 vs. STL: Played 32 snaps at RG in place of T.J. Lang after he departed with injury

## 2014 (w/ IND - ps; w/ G.B. - ps)

- Served on Green Bay's practice squad for the final 13 games of the regular season and two playoff games
- Spent the first two weeks of the regular season on Indianapolis' practice squad

## COLLEGE (at Middle Tennessee State, 2010-13)

- Played in 49 games with 34 starts, including 25 straight to end his collegiate career, in four seasons with the Blue Raiders
- Never missed a game during his career
- Earned second-team All-Conference USA honors and was voted a team captain in his final season

- Attended Rhea County (Evensville, Tenn.) High School, where he was a three-year starter on the offensive and defensive line for the Golden Eagles
- Named to The Tennessean's 2008 Dream Team and the Best of Preps after recording 41 pancake blocks his senior year in helping lead his team to a 10-3 record
- Also lettered in track and field his senior year, participating in the shot put and discus events

## JOSH WELLS



### **TRANSACTIONS**

Originally signed by Jacksonville as an undrafted rookie on 5/14/14 ... Placed on injured reserve on 9/4/16 ... Activated to 53-man roster on 11/21/16

### PRO (Games played/started - 32/3, 3/0)

Fourth-year OL has contributed on special teams, LT, LG and RT

- 2017 (w/ JAX 15/3, 3/0) 9/24 vs. BAL: Saw action at LT and on special teams
  - 10/8 at PIT: Saw action as an extra offensive lineman and on special teams
  - 10/22 at IND: Stepped in at LT for Cam Robinson (ankle) in the first quarter and played the remainder of the game and helped the team rush for 188 yards
  - 11/5 vs. CIN: Played four snaps at LT for injured Cam Robinson and one snap at RT for injured Jermey Parnell
- 11/12 vs. LAC: Started at RT in place of injured RT Jermey Parnell and helped the team rush for 135 yards
- 11/19 at CLE: Started at RT in place of injured Jermey Parnell and helped the team rush for 139 yards
- 11/26 at ARI: Started at RT in place of injured Jermey Parnell
- 12/17 vs. HOU: Saw action at RT in relief of Jermey Parnell
- 12/24 at S.F.: Saw action at LT after Cam Robinson left the game in the second guarter
- 12/31 at TEN: Started at LT in place of injured Cam Robinson
- 1/21 at N.E.: Saw action on special teams and played three snaps at LT to end the first half in relief of LT Cam Robinson, who briefly left the game with a shoulder injury

## 2016 (w/ JAX - 5/0)

Spent the first 11 weeks on the team's injured reserve list (thumb) before being activated to the 53-man roster prior Week 12

- 11/27 at BUF: Made his 2016 debut on special teams
- 12/11 vs. MIN: Saw one snap at LT and saw action on special teams
  12/18 at HOU: Saw action at LG in relief of OL Jeremiah Poutasi ... Left the game with a shoulder injury and did not return

## 2015 (w/ JAX - IR)

Placed on injured reserve on August 28 with a thumb injury

One of three undrafted rookies to make opening day roster (Tyler Shatley, Allen Hurns) ... Played in 12 games as a rookie, primarily on special teams

- 9/21 at IND: Made NFL debut on special teams
- 10/26 vs. MIA: Inserted into the game in the first quarter for Luke Joeckel (concussion) at LT and played the remainder of the game
- 11/30 vs. NYG: Inserted into the game in the second quarter for an injured Austin Pasztor at RT and played every snap

## COLLEGE (at James Madison, 2009-13)

- Four-year letterman
- Started all 12 games as a senior in 2013 while serving as a team captain
- Two-time second-team All-CAA selection
- Saw action at TE and DL to fill-in for injury
- · Majored in sports management

- Four-year letterman at QB for Hanover (Mechanicsville, Va.) High School, where he threw for more than 4,000 yards and 28 TDs while rushing for 900 yards and five TDs
- First-team All-Capital District selection as a senior
- Two-year team captain
- Married to his wife, Morgan and has one daughter, Wraylyn
- Twitter handle is @J\_Wells72

# **DEDE WESTBROOK**

## 12 **DEDE WESTBROOK**

WIDE RECEIVER 6-0 178 LBS **OKLAHOMA** BORN NOVEMBER 21, 1993 CAMERON, TEXAS ACQ: FOURTH ROUND OF 2017 DRAFT (110TH) **EXP: 2ND YEAR** 



Drafted by Jacksonville in the fourth round (110th overall) of the 2017 draft ... Placed on injured/reserve on 9/8/17 ... Activated to the 53-man roster on 11/18/17

PRO (Games played/started - 7/5, 3/3)
Spent first 10 weeks of his rookie season on injured/reserve ... Led the NFL in receiving yards (288), tied for most receiving TDs (2) and was second in receptions (13) during the 2017 preseason

- 2017 (w/ JAX 7/5, 3/3)
  Activated to the 53-man active roster prior to the team's Week 11 game at Cleveland • 11/19 at CLE: Made his NFL and Jaguars debut and recorded three receptions
- for 35 yards, including a game-long 28-yard reception
   11/26 at ARI: Led the team with six receptions for 41 yards • 12/3 vs. IND: Made his first career start at WR and recorded six receptions for
- 12/10 vs. SEA: Started at WR and recorded five receptions for 81 yards and his first career TD, an 18-yard catch in the third quarter
  • 12/17 vs. HOU: Started at WR and recorded two receptions for 21 yards

- 12/24 at S.F.: Started at WR and recorded four receptions for 74 yards
   1/7 vs. BUF: Started at WR and led the team with five receptions for 48 yards
- 1/21 at N.E.: Started at WR and recorded one reception for 29 yards

## COLLEGE (at Oklahoma, 2015-16)

- Finished career ranked fourth in school history with nine 100-yard receiving games, tied for sixth with 21 TD receptions, seventh with 2,267 career receiving yards and 12th with 126 career receptions, despite playing just two seasons
- One of five Heisman Trophy finalists (along with teammate Baker Mayfield)
- · Won the Biletnikoff Award, given to the most outstanding receiver
- Set the OU single-season record with 17 receiving TDs
- Led all Power 5 players in receiving yards (1,524) and receiving TDs per game (1.31) while ranking third in receiving yards per game (117.2)
- Named Big 12 Offensive Newcomer of the Year by league's coaches

- Attended Cameron Yoe (Texas) High School
- Started his own clothing company, Go Crazy, which was inspired by his mother telling him to 'go crazy' in all of his life endeavors in order to be successful in life

REGULAR SEASON CAREER STATISTICS									
YEAR	TEAM	GP/GS	RECs	YDS	AVG.	LG	TD		
2017	JAX	7/5	27	339	12.6	29	1		
NFL tot	als: 1 yr.	7/5	27	339	12.6	29	1		

POSTSEASON CAREER STATISTICS								
YEAR	TEAM	GP/GS	RECs	YDS	AVG.	LG	TD	
2017	JAX	3/3	7	85	12.1	29	0	
NFL tot	als: 1 yr.	3/3	7	85	12.1	29	0	

	201	7 GAME-E	BY-GAME S	TATISTICS		
DATE	ÖPP	RECs	YDS	AVG.	LG	TD
09/10	at Houston			IR		
09/17	vs. Tennessee			IR		
09/24	vs. Baltimore			IR		
10/01	at New York Jets			IR		
10/08	at Pittsburgh			IR		
10/15	vs. LA Rams			IR		
10/22	at Indianapolis			IR		
	BYE WEEK					
11/05	vs. Cincinnati			IR		
11/12	vs. LA Chargers			IR		
11/19	at Cleveland	3	35	11.7	28	0
11/26	at Arizona	6	41	6.8	10	0
12/03	vs. Indianapolis	6 5	78	13.0	22	0
12/10	vs. Seattle	5	81	16.2	29	1
12/17	vs. Houston	2	21	10.5	14	0
12/24	at San Francisco	4	74	18.5	23	0
12/31	at Tennessee	1	9	9.0	9	0 1
2017 to	tals:	27	339	12.6	29	1
04/07	D (( )	-		0.6	00	
01/07	vs. Buffalo	5	48	9.6	20	0
01/14	at Pittsburgh	1	8	8.0	8	0
01/21	at New England	<u>1</u>	29	29.0	29	0
Postseas	son totals:	/	85	12.1	29	0

# **BRANDON WILDS**



TRANSACTIONS
Originally signed by Atlanta as an undrafted rookie on 5/6/16 ... Waived on 9/3/16 ... Signed to the practice squad by Atlanta on 9/26/16 ... Released from the practice squad on 12/7/16 ... Signed with the New York Jets on 12/7/16 ... Waived on 7/27/17 ... Claimed by Cleveland on 7/28/18 ... Waived on 9/12/17 ... Signed to the practice squad by Jacksonville on 10/10/17

PRO (Games played/started - 4/0)

Has spent time with Atlanta, the New York Jets, Cleveland and Jacksonville

2017 (Games played/started - ps)

Spent the final 15 weeks of the 2017 season on Jacksonville's practice squad

Rushed 10 times for 27 yards in four games played with the Jets

COLLEGE (at South Carolina, 2011-15)

• Appeared in 41 games in his career and totaled 379 carries for 1,844 yards, 13 TDs and recorded 59 receptions for 540 yards and three TDs

- Attended Blythewood (S.C.) High School
- Finished his prep career with 500 carries for 2,700 yards with 29 rushing scores in 33 games

# JARROD WILSON

**JARROD WILSON** 26 **SAFETY** 6-2 210 LBS **MICHIGAN** BORN FEBRUARY 9, 1994 AKRON, OHIO ACQ: ROOKIE FREE AGENT 2016 EXP: 3RD YEAR



### **TRANSACTIONS**

Originally signed by Jacksonville as an undrafted rookie on May 1, 2016

## PRO (Games played/started - 31/0, 3/0)

• Third-year S has appeared in 31 games over two seasons

- 2017 (w/ JAX 15/0, 3/0)
  9/24 vs. BAL: Saw action at S and on special teams
  10/1 at NYJ: Recorded one solo special teams tackle

  - 10/22 at IND: Recorded one solo tackle
  - 11/5 vs. CIN: Saw action at S and on special teams
  - 11/12 vs. LAC: Recorded one solo special teams tackle
  - 11/19 at CLE: Saw action at S and on special teams, recovering one fumble in the third quarter on CLE S Jabrill Peppers' muffed punt
  - 11/26 at ARI: Recorded two solo special teams tackles
  - 12/3 vs. IND: Recorded two special teams tackles (one solo)
  - 12/10 vs. SEA: Recorded one solo special teams tackle
  - 12/17 vs. HOU: Recorded two solo tackles
  - 12/24 at S.F.: Recorded one solo special teams tackle
  - 12/31 at TEN: Recorded one solo tackle
  - 1/7 vs. BUF: Played one snap at SS and saw action on special teams
  - 1/14 at PIT: Recorded two passes defensed in relief of FS Tashaun Gipson, who left the game with a foot injury and did not return

- 2016 (w/ JAX 16/0)
   9/11 vs. G.B.: Made his NFL and Jaguars debut and played 12 snaps on special
  - 9/18 at S.D.: Played four snaps at SS and four snaps on special teams
  - 10/2 vs. IND: Played one snap at safety and contributed on special teams
  - 10/16 at CHI: Saw one snap at SS and contributed on special teams
  - 10/23 vs. OAK: Saw action on special teams and on defense and led the team with four ST tackles (three solo)
  - 10/27 at TEN: Saw action on special teams and assisted on one special teams tackle
  - 11/13 vs. HOU: Saw three snaps at SS and registered one solo tackle ... Also saw action on special teams
  - 12/4 vs. DEN: Played two snaps at safety and saw action on special teams
  - 12/11 vs. MIN: Saw nine snaps at SS and action on special teams, recording one special teams tackles
  - 12/18 at HOU: Saw action at FS in goal-line situations and recorded one solo tackle
- 1/1 at IND: Played two snaps at safety and saw action on special teams

## COLLEGE (at Michigan, 2012-15)

- Four-year letterman
- Appeared in 48 games with 31 starts
- Career totals include 169 tackles, 4 tackles for loss, one forced fumble, one fumble recovery, four INTs and seven passes defensed
- Named a 2015 All-Big Ten honorable mention
- As a senior in 2015, started all 13 games at safety
- As a junior in 2014, started 10 games at safety and totaled 50 tackles and one
- Majored in general studies in the College of Literature, Science and the Arts

- Attended Akron (Ohio) Buchtel High School where he played for former Michigan **RB Ricky Powers**
- Registered 71 tackles and three INTs, including one pick-six, as a senior in 2011 en route to first-team All-State honors
- Also lettered in basketball
- His uncle, Dave Young, played at Purdue and for the Baltimore Colts

		REG	ULAR S	EASON	CAREER	STATIST	CS			
YEAR	TEAM	GP/GS	TKL	SOLO	ASST	SACKS	FF	FR	PD	INT
2016	JAX	16/0	2	2	0	0.0	0	0	0	0
2017	JAX	15/0	3	3	0	0.0	0	0	0	0
Career	totals: 2 v	rs.31/0	5	5	0	0.0	0	0	0	0

POSTSEASON CAREER STATISTICS											
YEAR	TEAM	GP,	/GS	TKL	SOL0	ASST	SACKS	FF	FR	PD	INT
2017	JAX	3,	/0	0	0	0	0.0	0	0	2	0
Career	totals: 2 y	rs. 3	/0	0	0	0	0.0	0	0	2	0

carcei	totats: 2 y.s. 5/0		•	•	•	0.0	•	•	•	-	•
		2017	GAME-	BY-GA	ME S	TATISTIC	S				
DATE	OPP	TKL	SOLO	ASST	TFL	SACKS	ST	FF	FR	INT	PD
09/10	at Houston	0	0	0	0	0.0	0	0	0	0	0
09/17	vs. Tennessee	0	0	0	0	0.0	0	0	0	0	0
09/24	vs. Baltimore	0	0	0	0	0.0	0	0	0	0	0
10/01	at New York Jets	0	0	0	0	0.0	1	0	0	0	0
10/08						Inactive					
10/15	vs. LA Rams	0	0	0	0	0.0	0	0	0	0	0
10/22	at Indianapolis	1	1	0	0	0.0	0	0	0	0	0
	BYE WEEK										
11/05	vs. Cincinnati	0	0	0	0	0.0	0	0	0	0	0
	vs. LA Chargers	0	0	0	0	0.0	1	0	0	0	0
11/19	at Cleveland	0	0	0	0	0.0	0	0	0	0	0
11/26	at Arizona	0	0	0	0	0.0	2	0	0	0	0
12/03	vs. Indianapolis	0	0	0	0	0.0	2	0	0	0	0
12/10	vs. Seattle	0	0	0	0	0.0	1	0	0	0	0
12/17	vs. Houston	1	1	0	0	0.0	0	0	0	0	0
12/24	at San Francisco	0	0	0	0	0.0	1	0	0	0	0
12/31	at Tennessee	1	1	0	0	0.0	0	0	0	0	<u>0</u>
2017 1	totals:	3	3	0	0	0.0	8	0	0	0	0
01/07	vs. Buffalo	0	0	0	0	0.0	0	0	0	0	0
01/14	at Pittsburgh	0	0	0	0	0.0	0	0	0	0	2
01/21	at New England		0	0	0	0.0	0	0	0	0	<u>0</u>
Postse	ason totals:	0	0	0	0	0.0	0	0	0	0	2

Additional statistics: Recovered one fumble recovery on special teams on 11/19 at Cleveland

2016 GAME-BY-GAME STATISTICS											
DATE	GAME	TKL	S0L0	ASST	SACKS	FF	FR	PD	INT		
09/11	vs. Green Bay	0	0	0	0.0	0	0	0	0		
09/18	at San Diego	0	0	0	0.0	0	0	0	0		
	vs. Baltimore	0	0	0	0.0	0	0	0	0		
10/02	vs. Indianapolis BYE WEEK	0	0	0	0.0	0	0	0	0		
10/16	at Chicago	0	0	0	0.0	0	0	0	0		
10/23	vs. Oakland	0	0	0	0.0	0	0	0	0		
	at Tennessee	0	0	0	0.0	0	0	0	0		
11/06	at Kansas City	0	0	0	0.0	0	0	0	0		
	vs. Houston	1	1	0	0.0	0	0	0	0		
11/20	at Detroit	0	0	0	0.0	0	0	0	0		
11/27	at Buffalo	0	0	0	0.0	0	0	0	0		
	vs. Denver	0	0	0	0.0	0	0	0	0		
12/11	vs. Minnesota	0	0	0	0.0	0	0	0	0		
	at Houston	1	1	0	0.0	0	0	0	0		
	vs. Tennessee	0	0	0	0.0	0	0	0	0		
01/01		0	0	0	0.0	0	0	0	0		
2016 totals:		2	2	0	0.0	0	0	0	0		

Additional statistics: six special teams tackles in 2016

# SHANE WYNN



**TRANSACTIONS** 

Originally signed with Atlanta as an undrafted rookie on 5/6/15 ... Waived by Atlanta on 6/18/15 ... Claimed off waivers by Cleveland on 6/19/15 ... Waived by Cleveland on 8/31/15 ... Signed by New York Jets to the practice squad on 11/4/15 ... Released from the practice squad on 11/16/15 ... Signed by San Diego to the practice squad on 12/2/15 ... Released from practice squad on 12/11/15 ... Signed as a free agent with New Orleans on 1/1/16 ... Waived by New Orleans on 5/16/16 ... Signed as a free agent with Jacksonville on 6/16/16 ... Waived/injured on 9/2/17 ... Placed on injured/reserve on 9/3/17 injured/reserve on 9/3/17

PRO (Games played/started - 5/0)

• Made his NFL debut in Week 13 of the 2016 season

2017 (w/ JAX - 0/0)
Placed on injured/reserve prior to the start of the regular season

2016 (w/ JAX - 5/0)

Spent the first 12 weeks on the team's practice squad before being activated to the 53-man roster prior Week 13

- 12/4 vs. DEN: Made his NFL debut and rushed twice for five yards
- 12/11 vs. MIN: Posted his first career reception, a 19-yard completion in the fourth quarter

- COLLEGE (at Indiana, 2011-14)

   Played in 48 career games at Indiana

   Finished his career tied for second in receptions (189), seventh in receving yards (2,189) and tied for third in receiving touchdowns (20) in school history, as well as third in kick return yards (1,854), fourth in all-purpose yards (4,429) and tied for circle to the touchdowns (25). eighth in total touchdowns (25)

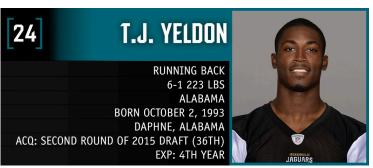
  • Named All-Big Ten Honorable Mention in his senior year (2014)

- Attended Glenville (Cleveland, Ohio) High School
- Also ran track, where he was member of state champion indoor 4x200-meter relay and indoor 4x400-meter teams in 2009 and 2010

REGULAR SEASON CAREER STATISTIC							S					
		RUSHING								<b>RECEIV</b>	/ING	
YEAR	TEAM	GP/GS	NO	YDS	AVG	LG	TD	NO	YDS	AVG	LG	TD
2016	JAX	5/0	2	5	2.5	7	0	1	19	19.0	19	0
2017	JAX	,				IR						
NFL totals: 2 yr.		5/0	2	5	2.5	7	0	1	19	19.0	19	0

2016 GAME-BY-GAME STATISTICS											
RUSHING RECEIVING											
DATE	GAME	NO	YDS	AVG	LG	TD	NO	YDS	AVG	LG	TD
09/11	vs. Green Bay					ps					
09/18						ps					
09/25						ps					
10/02						ps					
	BYE WEEK										
10/16	at Chicago					ps					
10/23						ps					
	at Tennessee					ps					
	at Kansas City					ps					
	vs. Houston					ps					
	at Detroit					ps					
	at Buffalo					ps					
12/04		2	5	2.5	7	0	0	0	0.0	0	0
	vs. Minnesota	0	0	0.0	0	0	1	19	19.0	19	0
	at Houston	0	0	0.0	0	0	0	0	0.0	0	0
12/24		0	0	0.0	0	0	0	0	0.0	0	0
	at Indianapolis	0	0	0.0	0	0	0	0	0.0	0	0
2016 t	otals:	2	5	2.5	7	0	1	19	19.0	19	0

## T.J. YELDON



### TRANSACTIONS

Originally drafted by Jacksonville in the second round (36th overall) of the 2015 Draft ... Placed on injured reserve on 12/26/16

- PRO (Games played/started 37/25, 2/0)
   Fourth-year RB has started in 25 of 37 career games in which he has appeared
- Career totals include 1,458 rushing yards, five rushing TDs and 815 receiving yards on 116 receptions

## 2017 (w/ JAX - 10/0, 2/0)

- 10/22 at IND: Rushed nine times for 122 yards and one TD, including a
- career-long touchdown run of 58 yards ... Recorded two receptions for 15 yards • 11/5 vs. CIN: Rushed 11 times for 41 yards and recorded two receptions for 11
- 11/12 vs. LAC: Rushed three times for 11 yards and recorded six receptions for
- 11/19 at CLE: Rushed five times for 15 yards and had one reception for five yards • 11/26 at ARI: Rushed three times for 10 yards and had five receptions for 42
- 12/17 vs. HOU: Rushed seven times for 27 yards and caught four passes for 25
- 12/24 at S.F.: Rushed five times for 13 yards and led the team with seven receptions for 64 yards
- 12/31 at TEN: Rushed four times for five yards and caught one pass for negative-two yards
- 1/14 at PIT: Rushed five times for 20 yards and one TD and recorded three receptions for a team-high 57 yards receiving ... Recorded a 40-yard reception on third-and-five to set up FB Tommy Bohanon's 14-yard TD reception in the fourth
- 1/21 at N.E.: Rushed five times for 25 yards and caught two passes for six yards

## 2016 (w/ JAX - 15/13)

Started 13 of 15 games played ... Totaled 130 rushes for 465 yards, including one TD, and had 50 receptions for 312 receiving yards and one TD
• 9/11 vs. G.B.: Started at RB and rushed 21 times for 39 yards and one TD

- 9/25 vs. BAL: Rushed six times for 17 yards and also had 2 receptions for 11 yards • 10/2 vs. IND: Rushed 14 times for 71 yards (5.1 avg.) and recorded four
- receptions for 46 yards
   10/23 vs. 0AK: Rushed six times for 24 yards and caught one pass for four yards ... Matched his longest rush of the season with a 15-yard run
- 11/27 at BUF: Rushed six times for 17 yards and posted one reception for three yards
- 12/4 vs. DEN: Rushed 14 times for 55 yards and posted three receptions for 27
- yards
   12/11 vs. MIN: Rushed 17 times for 59 yards (3.5 avg.) and posted a team-high seven receptions for 31 yards (4.4 rec. avg.)
- 12/18 at HOU: Rushed eight times for 28 yards (3.5 avg.) and recorded teamhighs with five receptions for 34 yards
- 12/24 vs. TEN: Rushed twice for five yards and left the game in the first quarter with an ankle injury and did not return

Played and started in 12 games during his rookie season ... Totaled 182 rushes for 740 yards (4.1 rush avg.) and two TDs and 36 receptions for 279 yards (7.8 rec. avg.) and one TD ... His 740 rushing yards were the most by a Jaguars rookie in a single season since Maurice Jones-Drew (941 yards) in 2006 ... Ranked fourth among NFL rookies with 1,019 scrimmage yards (740 rushing, 279 receiving)

- 9/13 vs. CAR: Rushed 12 times for 51 yards (4.3 avg.) and had three receptions for 16 yards (5.3 avg.) in NFL debut
- 9/20 vs. MIA: Rushed 25 times for 70 yards (2.8 avg.) and had three receptions for 13 yards (4.3 avg.)
- 10/4 at IND: Recorded his first 100-yard rushing game of his career, tallying 22 rushes for 105 yards (4.8 avg.), including a career-long 36-yard scamper in OT ... Also had two catches for four yards (2.0 rec. avg.) ... Became first Jaguars rookie RB to rush for 100 yards since Jones-Drew recorded 131 yards on 12/24/06 versus
- 10/11 at T.B.: Rushed 11 times for 32 yards (2.9 rush avg.) and had five receptions for 31 yards (6.2 rec. avg.), including his first career NFL touchdown

- 10/25 vs. BUF: Rushed 20 times for a season- and career-high 115 yards and his
- 11/8 at NYJ: Rushed 14 times for 64 yards (4.6 rush avg.), including a career-long 45-yard carry in the fourth quarter
- 12/6 at TEN: Rushed 15 times for 57 yards (3.8 rush avg.) and one TD, and had four receptions for a career-high 79 receiving yards, including a career-long reception of 67 yards

- COLLEGE (at Alabama, 2012-14)

   Appeared in 39 games with 21 starts and finished fourth in school history with 3,322 career rushing yards and third with 37 career rushing TDs
- Only player in school history to rush for 1,000-plus yards in his first two seasons
- Fifth player in program history to rush for 1,000-plus yards in multiple seasons, joining Johnny Musso (1970-71), Bobby Humphrey (1986-87), Shaun Alexander (1998-99) and Kenneth Darby (2004-05)
- Finished 243 yards behind Alexander's school record of 3,565 yards (1996-99)
- Only player in school history to be named the Dixie Howell Memorial Most Valuable Player of the A-Day Game three times

### **PERSONAL**

- Attended Daphne (Ala.) High School where he played for coach Glenn Vickery
- Named Mr. Football for the state of Alabama by the Alabama Sports Writers Association
- First-team All-State selection by the ASWA
- Second-team USA Today High School All-America selection
- Five-star recruit according to Rivals.com and 247sports.com
- Totaled 6,155 scrimmage yards in four years with 73 TDs Won the 2010 Alabama 6A State Championship

		REI	GULAR	SEAS	ON C	ARE	R ST	ATISTIC	25			
\E	7.77				HING					RECEI	VING	
YEAR	TEAM	GP/GS	NO	YDS	AVG	LG	TD	NO	YDS	AVG	LG	TD
2015	JAX	12/12	182	740	4.1	45	2	36	279	7.8	67	1
2016	JAX	15/13	130	465	3.6	16	1	50	312	6.2	16	1
2017	JAX	10/0	49	253	5.2	58t	2	30	224	7.5	20	0
NFL totals: 3 yrs. 38/25 361 1,458 4.0 58t 5 116 815 7.0 67 2								2				

ट्स			POS	(SEAS	SON C <i>i</i>	AREER	STA	TIST	CS				
				F	RUSHIN	١G				<b>RECEIV</b>	/ING		
YEAR	TEAM	GP	/GS	NO	YDS	AVG	LG	TD	NO	YDS (	AVG	LG	TD
2017	JAX	2	/0	10	45	4.5	12	1	5	63	12.6	40	0
Career	totals: 3 yr.	2	/0	10	45	4.5	12	1	5	63	12.6	40	0

	CAREER HIGHS	
	GAME	SEASON
Rushing attempts:	25 (9/20/15 vs. MIA)	182 (2015)
Rushing yards:	115 (10/25/15 vs. BUF)	740 (2015)
Longest rush:	45 (11/8/15 at NYJ)	45 (2015)
Rushing touchdowns:	1 (five times, last: 12/24/17 at S.F.)	2 (2014 & 2017)
Receptions:	8 (9/18/16 at S.D.)	36 (2015)
Receiving yards:	79 (12/6/15 at TEN)	279 (2015)
Longest reception:	67 (12/6/15 at TEN)	67 (2015)
Receiving touchdowns:	1 (twice, last: 11/6/16 at KC)	1 (2015 & 2016)

## T.J. YELDON

	W. V.										
4		201	7 GA	ME-B)	/-GAI	ME STA1		S			
	777		R	RUSHI	NG			REC	EIVING		
DATE	GAME	NO	YDS	AVG	LG	TD	NO	YDS	AVG	LG	TD
09/10	at Houston				In	active					
09/17					In	active					
09/24	vs. Baltimore					active					
10/01					In	active					
10/08						active					
	vs. LA Rams					active					
10/22	at Indianapolis	9	122	13.6	58t	1	2	15	7.5	8	0
	BYE WEEK										
	vs. Cincinnati	11	41	3.7	15	0	2	11	5.5	6	0
	vs. LA Chargers	3	11	3.7	8	0	6	39	6.5	11	0
11/19		5	15	3.0	9	0	1	5	5.0	5	0
	at Arizona	3	10	3.3	6	0	5	42	8.4	16	0
	vs. Indianapolis	0	0	0.0	-	0	2	25	12.5	16	0
	vs. Seattle	2	9	4.5	6	0	0	0	0.0	-	0
	vs. Houston	7	27	3.9	9	0	4	25	6.3	11	0
	at San Francisco	5	13	2.6	11	1	7	64	9.1	20	0
	at Tennessee	4	5	1.3	4	0	1_	-2	-2.0	-2	<u>0</u>
2017 1	totals:	49	253	5.2	58t	2	30	224	7.5	20	0
04 /07	D. 66-1-				т						
	vs. Buffalo	_	00			active	2		10.0	۷٥	0
	at Pittsburgh	5	20	4.0	6	1	3	57	19.0	40	0
	at New England	5	25	5.0	12	0 1	<u>2</u>	6	3.0	9	<u>0</u>
rostse	ason totals:	10	45	4.5	12	1	5	63	12.6	40	U

2016 GAME-BY-GAME STATISTICS												
			RUS	HING						<b>RECEI</b>	VING	
DATE	GAME	NO	YDS	AVG	LG	TD		0	YDS	AVG	LG	TD
09/11	vs. Green Bay	21	39	1.9	7	1		4	30	7.5	11	0
09/18	at San Diego	7	28	4.0	15	0		8	10	1.3	8	0
09/25		6	17	2.8	9	0		2	11	5.5	6	0
10/02 vs. Indianapolis 14 71 5.1 15 0 4 46 11.5 16 0 BYE WEEK												
10/16	at Chicago	6	21	3.5	13	0		1	5	5.0	5	0
10/23	vs. Oakland	6	24	4.0	15	0		1	4	4.0	4	0
10/27	at Tennessee	3	20	6.7	12	0		4	36	9.0	12	0
11/06	at Kansas City	7	33	4.7	16	0		5	32	6.4	13t	1
11/13	vs. Houston	9	32	3.6	7	0		3	27	9.0	17	0
11/20	at Detroit	4	16	4.0	7	0		2	16	8.0	14	0
11/27	at Buffalo	6	17	2.8	6	0		1	3	3.0	3	0
12/04	vs. Denver	14	55	3.9	8	0		3	27	9.0	10	0
12/11	vs. Minnesota	17	59	3.5	12	0		7	31	4.4	10	0
12/18	at Houston	8	28	3.5	12	0		5	34	6.8	10	0
12/24		2	5	2.5	4	0		0	0	0.0	0	0
01/01	at Indianapolis						IR					
2016 t	2016 totals: 130 465 3.6 16 1 50 312 6.2 16 1											

2015 GAME-BY-GAME STATISTICS											
			RUS	HING	i				RECEI	/ING	
DATE	GAME	NO	YDS	AVG	LG	TD	NO	YDS	AVG	LG	TD
09/13	vs. Carolina	12	51	4.3	14	0	3	16	5.3	7	0
09/20	vs. Miami	25	70	2.8	12	0	3	13	4.3	11	0
09/27	at New England	11	33	3.0	8	0	2	9	4.5	9	0
10/04		22	105	4.8	36	0	2	4	2.0	5	0
10/11 at Tampa Bay 11 32 2.9 10 0 5 31 6.2 13 1											1
10/18	vs. Houston					ina					
10/25	vs. Buffalo	20	115	5.8	28t	1	1	9	9.0	9	0
	BYE WEEK										
11/08	at N.Y. Jets	14	64	4.6	45	0	3	37	12.3	21	0
11/15		18	61	3.4	16	0	5	6	1.2	7	0
11/19	vs. Tennessee	14	54	3.9	15	0	3	28	9.3	13	0
11/29		9	36	4.0	21	0	4	46	11.5	20	0
12/06		15	57	3.8	9	1	4	79	19.8	67	0
12/13		11	62	5.6	14	0	1	1	1.0	1	0
12/20	vs. Atlanta				ina						
12/27	at New Orleans					ina					
01/03	at Houston					ina					_
2015 1	2015 totals: 182 740 4.1 45 2 36 279 7.8 67 1										



		COLLEG	E CARE	R STAT	STICS				
YEAR	GP	TKL	S0L0	ASST	TFL	SACKS	FF	FR	PD
2014				rs					
2015	12	10	3	7	1.5	0.5	0	1	0
2016	13	17	9	8	3.0	1.0	2	2	1
2017	11	40	19	21	6.0	4.0	0	0	0
Totals: 3 yrs.	36	67	31	36	10.5	5.5	2	3	1

### **TRANSACTIONS**

Originally drafted by Jacksonville in the first round (29th overall) of the 2018 NFL

- COLLEGE (at Florida, 2014-17)
   Appeared in 36 games with 14 starts
- Named Associated Press All-SEC second team after his junior year
- Career totals include 67 tackles (31 solo), 10.5 tackles for loss, 5.5 sacks, two forced fumbles and three fumble recoveries

Started all 11 games at DT and recorded 40 tackles (19 solo), six tackles for a loss and 4.0 sacks, which were second-most on the team

- 9/2 vs. Michigan: Recorded two solo tackles, one sack and a tackle for a loss
- 10/14 vs. Texas A&M: Recorded seven tackles (three solo) and 1.5 sacks

**2016 (Sophomore)**Appeared in all 13 games with two starts and totaled 17 tackles (nine solo), three tackles for a loss, 1.0 sack and led the team with two forced fumbles and two fumble

- 11/5 at Arkansas: Recorded four tackles
- 11/12 vs. South Carolina: Recorded one sack

## 2015 (Freshman)

Appeared in 12 games with one start and totaled 10 tackles (seven solo), 1.5 tackles for a loss, a half sack and one fumble recovery

## High School

- Attended Notrona County High School (Wyo.) and helped lead the team to a 41-6 record in his final three seasons, including back-to-back state titles in 2012 and 2013
- Unanimously selected as the 2013 Conference Defensive Player of the Year
- Named to the All-State First Team on both the offensive and defensive line

- · Son of Brandy and Stacey
- Father, Brandy, spent four years as a Navy SEALHas one sister, Chelcey
- Walk-up song in Arlington, Texas after being selceted was, "Hail To The King" by Avenged Sevenfold
- Midget league football team in Wyoming was called the 'Jaguars'
- Nickname: Wyoming Wildman





## TRANSACTIONS

Originally drafted by Jacksonville in the second round (61st overall) of the 2018 NFL

## COLLEGE (at LSU, 2014-17)

- Appeared in 36 games with 15 starts
- Career totals include 66 receptions for 1,351 yards (20.5 rec. avg.) and six TDs with
- a long reception of 80 yards (TD)
- 2018 Co-MVP of Senior Bowl

2017 (Senior)

Played in 13 games with nine starts and totaled 40 receptions for 874 yards and three TDs ... Led the SEC in punt returns for TDs (2) and was second in the league in punt return average (10.8) ... Led the Tigers in receptions, receving yards and tied for the team lead in receiving TDs ... Scored a TD three different ways, becoming only the several to the first ways, becoming the first ways, becoming the first ways, becoming the first ways. enth player in school history to accomplish the feat ... Was a permanent team captain

• 9/30 vs. Troy: Recorded four receptions for 105 yards (26.3 yds./rec. avg.)

- 10/4 vs. Auburn: Tallied a career-high five receptions for a career high 150
- yards (30 yds./rec. avg.)

   11/11 vs. Arkansas: Totaled four receptions for 130 yards (32.5 yds./rec. avg.) and two TDs

2016 (Junior)

Appeared in 12 games with six starts and finished third on the team in receptions (26), second in receiving yards (466) and tied for the team lead with three receiving TDs, while averaging 17.9 yards per reception ... Added 12 carries for 122 yards (10.2 avg.) and two rushing TDs

• 9/17 vs. Mississippi State: Made his first career start at WR and recorded three

- receptions for 52 yards and one TD
   10/15 vs. Southern Miss: Recorded three receptions for 91 yards and one TD, while adding one rush for 19 yards and one TD

2015 (Sophomore)

Appeared in five games ... Took a handoff on an end around in the Texas Bowl against Texas Tech and carried it 79 yards for a touchdown, which was his first time in his LSU career that he touched the football.

## 2014 (Freshman)

Appeared in six games

High School

- Attended Alexandria High School (Alexandria, La.) where he hauled in 48 receptions for 554 yards and three touchdowns as a senior on the way to earning Louisiana Class 5A All-State Honorable Mention
- Rushed for 495 yards and five touchdowns and caught 20 passes for 554 yards and six touchdowns as a junior and was named Honorable Mention All-State for Class 5A as a junior

## Personal

- Son of Shirley and Darrell Chark Sr.
- Never missed a day of school in 13 years in the Alexandria school system, finished high school with a 3.9 GPA and claimed all three major senior individual honors: Prom King, Mr. ASH and Most Outstanding Athlete

	(	COLLEGE CA	REER STATIS	STICS		
YEAR	GP	RECs	YDS	AVG.	LG	TD
2014	6	0	0	0.0	0	0
2015	9	0	0	0.0	0	0
2016	12	26	466	17.9	80t	3
2017	13	40	874	21.9	20	3
Totals: 4 yrs.	36	66	1,351	20.5	80t	6

Additional Statistics: 25 rushes for 264 yards, four TDs



CHA THE	R	EGULA	R SEAS	ON CARI	EER STATI	STICS	}		
YEAR	GP	TKL	S0L0	ASST	SACKS	FF	FR	PD	INT
2015	15	17	11	6	1.0	1	0	8	2
2016	15	86	56	30	0.0	0	2	9	2
2017	14	74	43	31	2.5	0	0	7	3
Totals: 3 yrs.	44	177	110	67	3.5	1	2	24	7

## TRANSACTIONS

Originally drafted by Jacksonville in the third round (93rd overall) of the 2018 NFL

COLLEGE (at Alabama, 2015-17)

- Career totals include 177 tackles (110 solo), seven INTs, seven tackles for a loss, 3.5 sacks, 24 passes defensed, one forced fumble and two fumble recoveries
- Member of two National Championship teams (2016 & 2018)

2017 (Junior)

Appeared in 14 games and tied for the team lead with 74 tackles (43 solo) and also registered three INTs, 2.5 sacks, 4.5 tackles for a loss and seven passes defensed ... First-Team All-SEC honoree by the Associated Press and was named Second-Team All-SEC by the SEC coaches

- 9/16 vs. Colorado State: Recorded five tackles and one INT
- 10/14 vs. Arkansas: Recorded a seaon-high 10 tackles (six solo)
- 11/4 vs. LSU: Registered six tackles (three solo), half a sack and one INT
- 1/8 vs. Georgia: Recorded four tackles and one tackle for a loss in a winning effort in the 2018 College Football Championship Game

2016 (Sophomore)

Appeared in 15 games and totaled 86 tackles to rank second on the team and added two INTs, one of which he returned for a TD, two fumble recoveries, including one that was returned for a 55-yard score
• 9/10 vs. Western Kentucky: Recorded three tackles and one INT

- 10/15 at Tennessee: Led the team with seven tackles and had two passes defensed and one INT, which he returned 55 yards for a TD

2015 (Freshman)

Appeared in 15 games and totaled 17 tackles (11 solo), one tackle for a loss, two INTs and eight passes defensed

- 9/26 vs. Louisiana-Monroe: Recorded his first career INT, while adding one pass defensed and one solo tackle
- 10/17 at Texas A&M: Made his first career start and totaled four tackles, one sack and one pass defensed
- 1/11 vs. Clemson: Recorded one tackle and one pass defensed ina winning effort in the 2016 College Football Playoff Championship Game

- Attended Florida State University School (Tallahassee, Fla.)
- Totaled 39 tackles with five pass breakups and two fumble recoveries on defense as a senior in 2014 and also threw for 2,076 yards with 13 touchdowns, while rushing for 1,015 yards and 16 scores

- Grew up idolizing Sean Taylor, who is the inspiration for his jersey number
- Served as a baby-sitter in high school for his coach, Jarrod Hickman



## TRANSACTIONS

Originally drafted by Jacksonville in the fourth round (129th overall) of the 2018 NFL Draft

COLLEGE (at North Carolina State, 2014-17)

• Appeared in 34 games, with 32 starts at tackle

**2017 (Junior)**Started all 11 games and was named Second-Team All-ACC by the league and the Atlantic Coast Sports Media Association ... Part of an offensive line that ranked second in the Power 5 in sacks allowed ... Did not allow a sack the entire season

2016 (Sophomore)

Appeared in 12 games with 10 starts
• 9/30 at Syracuse: Tallied a season-high eight knockdown blocks

**2015 (Freshman)**Appeared in 11 games, starting nine at right tackle

- High School

  Attended Cummings High School (Burlington, N.C.)

  Two-time Burlington Times-News All-Region Selection
- Played in the 2013 North Carolina-South Carolina Shrine Bowl

- Majored in CriminologySpecial talent includes beat boxing



				PA	SSING					
YEAR		GP	COMP	ATT	PCT	YDS	AVG	TD	INT	RTG
2014	Tulane	10	185	336	55.1	1,962	5.8	12	14	107.6
2015	Tulane	9	143	276	51.8	1,689	5.9	11	7	109.8
2016				Sat	out due	e to NCA	A trans	fer rule		
2017	Nebraska	12	246	428	57.5	3,143	7.3	23	16	129.4
Totals	3 yrs.	31	574	1,040	55.2	6,744	6.5	46	37	117.1

## TRANSACTIONS

Originally drafted by Jacksonville in the sixth round (203rd overall) of the 2018 NFL

COLLEGE (at Tulane, 2014-15; Nebraska, 2016-17)

- Spent his first two years at Tulane before transferring to Nebraska
- Threw for 6,744 yards in 31 career games, finishing with 756 completions and 46 touchdown passes

2017 (Junior)

Completed 57.5 percent of his passes and threw for 3,143 yards and 23 touchdowns in his lone season as the Huskers' signal caller, becoming just the fourth Husker to post a 3,000-yard passing season ... His 3,143 passing yards were the most ever by a firsta 3,000-yard passing season ... His 3,145 passing yards were the most ever by a first-year Husker quarterback, the most in a 12-game season in NU history and ranked third overall in school history ... His 23 touchdowns passes also ranked third in Nebraska history ... Threw for more than 200 yards in 10 of Nebraska's 12 games, including a trio of 300-yard passing days and one 400-yard effort • 10/28 at Purdue: Completed 32-of-50 passes for 431 yards and two TDs • 11/18 at Penn State: Completed 26-of-41 passes for 399 yards and three TDs

**2016 (Transfer)**Sat out the 2016 season due to NCAA transfer guidelines, but was named the team's scout team offensive MVP

2015 (Sophomore)

Started nine games at quarterback and threw for 1,639 yards and 11 touchdowns, while completing 52 percent of his passes ... Threw for more than 200 yards four times on the season

• 9/19 vs. Maine: Threw for a season-high 277 yards

2014 (Freshman)

Started all 10 of his games in 2014 and completed 185-of-336 passes for 1,962 yards and 12 touchdowns ... All of Lee's passing numbers set Tulane freshman records

• 11/22 at East Carolina: Completed 25-of-43 passes for 301 yards

- Attended Jesuit High School (Destrehan, La.)
- Helped guide his team to a 30-8 overall record in three seasons, including three trips to the state playoffs and a District 9-5A title in his junior season
- High school career totals include a .590 completion percentage on 245 of 415 passing for 3,984 yards, 39 touchdowns and nine interceptions
- Earned honorable-mention All-State accolades while also earning First-Team All-Metro and All-District in his senior season

- Son of Phillip and Kimberly Lee
- Volunteered his time with Uplifting Athletes, Husker Heroes and Read Across America





		COLLE	GE CAR	EER S	TATISTIC	S			
YEAR	GP	TKL	SOLO	ASST	SACKS	FF	FR	PD	INT
2013	13	7	4	3	0.0	0	0	0	0
2014	14	28	18	10	1.5	0	0	0	0
2015	4	10	5	5	0.5	0	0	0	0
2016	14	37	24	13	1.0	0	0	1	1
2017	14	60	35	25	3.5	1	2	5	2
Totals: 5 yrs.	59	142	86	56	6.5	1	2	6	3

## **TRANSACTIONS**

Originally drafted by Jacksonville in the seventh round (230th overall) of the 2018 NFL Draft ... Selection obtained from Cincinnati in exchange for DE Chris Smith

## COLLEGE (at Wisconsin 2013-17)

- Played in 59 games, the most by a player in FBS history, starting 18 games
- Career totals include 142 tackles, 15.5 tackles for a loss, 6.5 sacks and three INTs
- · Part of the winningest senior class in school history

## 2017 (Senior)

Started all 14 games at outside linebacker ... Notched 60 tackles, including 35 solo stops, 9.5 tackles for a loss and 3.5 sacks ... Contributed to a unit that ranked No. 2 nationally in total defense (262.1 yards per game), No. 3 in scoring defense (13.9 points per game), No. 3 in rushing defense (98.4 ypg) and No. 1 in pass efficiency defense (96.4)

- 9/9 vs. Fíorida Atlantic: Registered six tackles, two tackles for a loss, one sack and one pass defensed
- 10/14 at Purdue: Recorded nine tackles and one INT
- 12/2 vs. Ohio State: Recorded five tackles and one INT in the Big Ten Championship Game

## 2016 (Junior)

Appeared in all 14 games and totaled 37 tackles one tackles for a loss, one sack and one INT

- 10/29 vs. Nebraska: Recorded 11 tackles (seven solo)
- 11/26 vs. Minnesota: Registered his first career INT

## 2015 (Medical Hardship)

Appeared in four games with three starts, totalling 10 tackles, two tackles for a loss and half a sack ... Missed the remainder of the season with a dislocated toe ... Earned a medical hardship waiver

## 2014 (Sophomore)

Appeared in all 14 games and totaled 28 tackles, two tackles for a loss and 1.5 sacks
• 10/11 vs. Illinois: Made his first career start and recorded 12 tackles, two tackles for a loss, 1.5 sacks

## 2013 (Freshman)

Played in all 13 games and finished with seven tackles and one tackle for a loss

## **High School**

- Ättended Golden Valley High School (Bakersfield, Calif.)
- First-team all-conference as a senior where he rushed for 847 yards and six TDs
- Also played basketball and was a three-time second-team All-Del Rey League selection

## <u>Personal</u>

- Son of Tony and Theresa Jacobs
- Volunteered as math and science tutor
- Participated in study abroad program in Rome in summer of 2016
- Born in Nigeria, Africa





E S		COLLEGE	CAREER	R STATISTICS				
YEAR	GP	PUNTS	YARDS	GROSS AVG.	FC	IN 20	LG	BLK
2014	9	10	414	41.1	6	2	51	0
2015	13	44	1,856	42.2	20	16	65	0
2016	10	44	1,760	40.0	20	22	68	1
2017	13	52	2,220	42.7	21	20	67	_1
Totals: 4 yrs.	45	150	6,250	41.7	67	60	68	2

## **TRANSACTIONS**

Originally drafted by Jacksonville in the seventh round (247th overall) of the 2018

COLLEGE (at Mississippi State, 2014-17)

- Appeared in 45 career games serving as the primary punter his last three years and the primary kickoff specialist as a senior and freshman
- Averaged 41.7 yards per punt during his career (150 total punts), which ranked seventh in school history
- Thirty five of his 150 punts went over 50 yards and 60 were pinned inside the 20yard line
  • Career-long punt is 68 yards

2017 (Senior)

Appeared in all 13 games and punted 52 times for 2,220 yards (42.7 avg.), which was the 10th-best single-season mark in school history and also ranked eighth in the SEC in punting ... Recorded a career-best 13 punts of 50 or more yards ... Landed 20 punts inside the 20-yard line

- 9/9 at Louisiana Tech: Punted three times for 143 yards (47.7 avg.)
- 10/14 vs. BYU: Punted three times for 159 yards (53.0 avg.)

2016 (Junior)

Appeared in 10 games and punted 44 times for 1,760 yards (40.0 avg), including 22 punts inside the 20-yard line and a long punt of 68 yards
• 9/10 vs. South Carolina: Punted four times for 198 yards (49.5 avg.), including

- a career-long 68 yard punt
   9/17 at LSU: Landed a career-high five punts inside the 20-yard line

2015 (Sophomore)

Appeared in 13 games and punted 44 times for 1,856 yards (42.2 avg.), including 12 punts inside the 20-yard line and a long punt of 65 yards

• 10/10 vs. Troy: Punted five times for 243 yards (48.6 avg.), including a long punt of 65 yards

2014 (Freshman)

Appeared in nine games and punted 10 times for 414 yards (41.4 avg.)

High School

- Attended Columbia Academy (Columbia, Miss.)
- All-State punter tallied 24 punts for an average of 44.2 yards in his senior season
- Also saw action at wide receiver and defensive back

## Personal

- Son of Len and Tracey
- · Avid hunter
- Owns his own outdoorsman company, specializing in turkey calls

## **ROOKIE FREE AGENTS**

## **DEE DELANEY** 37 **CORNERBACK** 5-11 200 LBS MIAMI (FLA.) BORN FEBRUARY 20, 1995 BEAUFORT, SOUTH CAROLINA ACQ: ROOKIE FREE AGENT 2018 **EXP: ROOKIE**



Career Notes: Recorded 39 tackles, two pass breakups and one interception in lone season at Miami after transferring from The Citadel .... Appeared in 37 games and totaled 132 tackles, 13 INTs and 32 passes defensed at the Citadel ... Most decorated All-American in The Citadel history after being named to the Walter Camp All-American in 2015-2016 and was named to the first team Associated Press All American in 2016 ... At Whale Branch Early College High School, lettered four times each in football, basketball and baseball and twice in track and field

## TRE HERNDON 41 **CORNERBACK** 5-11 185 LBS **VANDERBILT** BORN MARCH 5, 1996 CHATTANOOGA, TENNESSEE ACQ: ROOKIE FREE AGENT 2018 EXP: ROOKIE



Career Notes: Played both cornerback and nickel back for the Commodores ... Appeared in 48 career games with 36 starts and totaled 126 tackles (93 solo), 2.5 tackles for a loss, two sacks, two INTs and 25 passes defensed ... Topped the secondary with 11 defensed passes in his senior season in 2017 and also added 29 tackles (21 solo) and a forced fumble ... Started 29 consecutive games over his sophomore to senior season (DNP, 9/30/17 vs. Florida) ... Led the team with two INTs in 2016 ... Recorded career-high eight solo tackles against Texas A&M in his sophomore season in 2015 ... First football player from East Hamilton high school to sign a Southeastern Conference scholarship ... Goes by "Tre," as he's Willie Herndon III

## MANASE HUNGALU LINEBACKER 6-1 238 LBS **OREGON STATE** BORN JANUARY 4, 1995 KAILUA-KONA, HAWAII ACQ: ROOKIE FREE AGENT 2018 EXP: ROOKIE



Career Notes: Appeared in 34 career games, totaling 223 tackles, 11.5 tackles for loss, 12 passes defensed and four fumble recoveries ... As a senior in 2017, he posted a team-best 97 tackles (57 solo), six tackles for a loss, 2.5 sacks, two INTs and four passes defensed ... Registered a career-high 20 tackles on Nov. 4 at California ... His 20 tackles against California marked a season-high in the Pac-12, was amongst the top-five nationally and tied for fourth-most ever by an Oregon State player ... Attended Kealakehe High School (Kailua-Kona, Hawaii) where he was named Big Island D1 Defensive Player of the Year as he racked up 86 tackles, two sacks, two interceptions and two blocked field goals as a senior ... A native of Kailua-Kona, Hawaii

## **REGGIE HUNTER** LINEBACKER 5-11 240 LBS NORTH CAROLINA CENTRAL BORN JANUARY 2, 1994 HENDERSON, NORTH CAROLINA

ACQ: ROOKIE FREE AGENT 2018

Career Notes: Appeared in 46 career games and totaled 245 tackles, which ranks 11th all time in school history, and also added 28 tackles for a loss, 4.5 sacks, 11 passes defensed, six INTs, two forced fumbles and one fumble recovery ... 2017 All-MEAC First Team ... 2017 BOXTOROW All-America Honorable Mention ... Ranked sixth in MEAC with a team-best 85 tackles (54 solo), including 7.5 tackles for a loss with 1.5 sacks, five passes defensed and one INT ... Amassed a career-high 13 tackles (9 solo) in his final college game at North Carolina A&T ... Ranked second in MEAC with team-best 84 tackles in his junior year en route to being named to the 2016 All-MEAC Second Team ... Began his college career as a walk-on

EXP: ROOKIE

## DARIUS JACKSON 66 **DEFENSIVE END** 6-2 242 LBS JACKSONVILLE STATE BORN NOVEMBER 20, 1994



Career Notes: Appeared in 39 career games and totaled 168 tackles, 60.5 tackles for loss and 27.5 sacks ... First Team All-American in 2016 and 2017, OVC Defensive Player of the Year in 2016 and 2017, Buck Buchanan Award winner in 2017 ... Became the first player from the Ohio Valley Conference to ever win the Buck Buchanan Award last season, given annually to the most outstanding defensive player in Division I Football Championship Subdivision ... Totaled 55 tackles and 20.5 tackles for a loss, seven sacks, three forced fumbles and two fumble recoveries in his senior season ... Part of a senior class that did not lose in the Ohio Valley Conference the last four years ... Attended McAdory High School (McCalla, Ala.) and was an All-State selection as a senior after helping the Yellow Jackets to a 14-1 record and to the AHSAA Class 5A State Championship Game ... Led the team with 142 tackles and eight tackles for a loss



Career Notes: Appeared in 26 career games and totaled 31 tackles (17 solo), four tackles for a loss, three sacks and one forced fumble ... Saw action in 11 games in his senior season and totaled 19 tackles (10 solo), one tackle for a loss and two sacks ... Prior to enrolling at Cincinnati, he spent two years at Holmes Community College where he totaled 45 tackles, 12 tackles for a loss and 9.0 sacks ... Named First-Team All-State by the Mississippi Association of Community and Junior Colleges ... Earned a MACJC honorable mention selection after totaling 15 tackles, three sacks and three tackles for a loss as a freshman ... Also played basketball at Holmes CC

## **ROOKIE FREE AGENTS**

# ALLEN LAZARD WIDE RECEIVER 6-4 227 LBS 10WA STATE BORN DECEMBER 11, 1995 URBANDALE, IOWA ACQ: ROOKIE FREE AGENT 2018 EXP: ROOKIE

Career Notes: Appeared in 48 games and totaled 241 receptions for 3,360 yards and 26 TDs ... Named First-Team All-Big 12 in 2016 and 2017 ... Earned MVP and Offensive Player of the Game honors in the Liberty Bowl in his final game ... Iowa States career leader in receptions, receiving yards, 100-yard receiving games (12), consecutive 100-yard receiving games (4) and consecutive games with a reception (48) ... His 3,360 career receiving yards ranks ninth in Big 12 History ... One of two Cyclone offensive players (RB Ennis Haywood) in school history to be named First-Team All-Big 12 in multiple seasons (2016, 2017) ... Started 12 of 13 games in his senior season, leading the team in receptions (71), receiving yards (941), 100-yard receiving games (4) and touchdown catches (10) ... His 10 TD catches broke ISU's single-season mark, ranking 16th nationally in TD catches per game ... Caught a pass in all 48 games played, shattering the school record and establishing the nation's best active streak upon graduation ... Started 11 of 12 games in his junior season, leading the team in receptions (69), receiving yards (1,018) and TD catches (7) ... Broke the school record for 100-yard receiving games with six, ranking second in the Big 12 and tying for 12th nationally ... Second-Team All-Big 12 by the Associated Press, Third-Team by Phil Steele and Honorable Mention by the Big 12 coaches as a sophomore ... Named to the Big 12's honorable mention All-Freshman team and earned ESPN.com Big 12 All-Underclassman honors ... Attended Urbandale High School (Urbandale, Iowa) and was honored as a First-Team American Family Insurance All-USA All-American and earned All-America honors from Max Preps, State Farm and USA Today ... Particpated in the 2014 USA Army All-America Bowl ... Father, Ken, played at Iowa State from 1990-93 and brother, Anthony, played football at Iowa State from 2013-16







Career Notes: Finished his career with 39 games played, 121 tackles, 25 passes defensed and seven INTs ... As a junior in 2017, earned All-Pac-12 second team honors, in addition to Pac-12 All-Academic honorable mention ... Was named to the Bronko Nagurski Trophy watch list and Jim Thorpe Award watch list ... Appeared in 14 games played in 2017 and totaled 65 tackles (37 solo), two INTs and eight passes defensed ... All Pac-12 honorable mention as a sophomore in 2016 ... Attended Del Norte (San Diego, Calif.) and lettered in football, track and field and baseball ... Father, Ron, coached in the NFL from 1991-2012 and was the defensive coordinator for the Indianapolis Colts during their Super Bowl XLI title run, when both Chris Polian and Dave Caldwell were on the Colts staff ... Father is from Jacksonville, where family still resides



Career Notes: Tallied 37 receptions for 868 yards and six TDs as a senior in 2017 ... Made nine catches for 98 yards as a junior ... Attended Georgia Military College prior to Carson-Newman ... Attended Berkmar High School (Lilburn, Ga.) and tallied 1,994 receiving yards in his final two years, as he was also named an All-County player



Career Notes: Started in 42 of 50 games during four years at Virginia Tech ... Tallied 333 tackles and 3.5 sacks, in addition to 19 passes defensed and six fumble recoveries ... Added five INTs and one INT returned for a TD ... Totaled 92 tackles, 11.5 tackles for loss, 3.5 sacks, one INT, one forced fumble and one fumble recovery in his senior season ... Earned ACC Linebacker of the Week after posting 12 tackles and one sack against West Virginia ... Started all 14 games his junior season and set a career high in tackles with 114 tackles, while adding 5.5 tackles for a loss, two sacks, three INTs, one forced fumble and two fumble recoveries ... Attended Salem High School (Salem, Va.) and was a second-team Group AAA all-state selection by Virginia Preps ... First Team All-Tidewater selection by The Virginian Pilot as a senior after posting 115 tackles, including 21 tackles for loss and eight sacks ... Born in Auckland, New Zealand and his family migrated to the U.S. after his father joined the U.S. Army ... Parents are Siaosi and Manu, who are from Tonga and went to school in New Zealand ... Has also lived in Alaska and Germany

## **ROOKIE FREE AGENTS**

SAFETY
6-0 198 LBS
MARSHALL
BORN NOVEMBER 27, 1995
CHESTER, VIRGINIA
ACQ: ROOKIE FREE AGENT 2018
EXP: ROOKIE

Career Notes: After two seasons with Marshall, tallied 123 tackles (42 solo) in 21 games played ... Added 5.0 tackles for loss and five pass breakups ... Saw action in 11 games in 2017 and totaled 63 tackles (32 solo), three tackles for a loss and one INT ... Played in nine games, with six starts, before a season-ending injury in 2016, but still ranked fifth on the team in tackles with 69 (23 solo) ... Season-high 15 tackles came in a win against Florida Atlantic ... Played one season at Virginia Tech before transferring to East Mississippi Community College ... Featured on 'Last Chance U,' the Netflix series that documents the East Mississippi football team



Career Notes: A four-year letterman at East Carolina ... Started at right tackle the last three seasons (2015-17) ... In 2014, Smith appeared in five games as a reserve lineman and on special teams en route to earning his first letter ... Attended East Forsyth (N.C.) High School and earned Associated Press All-State honors in 2012 ... Two-year starter and team captain and led his school to a 13-1 record as a senior, while registering 39 pancake blocks and allowing his one sack on 138 pass attempts ... Due to his height and the absence of Forsyth County middle school he did not start playing organized football until the ninth grade



Originally signing with Jacksonville in 2013 as a rookie free agent, Abry Jones recorded 15 starts for the Jaguars in 2017.





## 2017 IN REVIEW

## FINAL NFL STANDINGS

			_					
AM	EKIL	AN	Ш	BALL C	UNFERE	NCE		
AFC NORTH	W	L	<u>T</u>	PCT	PTS	OPP	AFC	DIV
* Pittsburgh	13	3	0	.813	406	308	10-2	6-0
Baltimore	9	7	0	.563	395	303	7-5	3-3
Cincinnati	7	9	0	.438	290	349	6-6	3-3
Cleveland	0	16	0	.000	234	410	0-12	0-6
AFC EAST	W	L	Т	PCT	PTS	OPP	AFC	DIV
* New England	13	3	0	.813	458	296	10-2	5-1
# Buffalo	9	7	0	.563	302	359	7-5	3-3
Miami	6	10	0	.375	281	393	5-7	2-4
New York Jets	5	11	0	.313	298	382	5-7	2-4
AFC SOUTH	w	L	т	PCT	PTS	OPP	AFC	DIV
* Jacksonville	10	6	0	.625	417	268	9-3	4-2
# Tennessee	9	7	0	.563	334	356	8-4	5-1
Indianapolis	4	12	0	.250	263	404	3-9	2-4
Houston	4	12	0	.250	338	436	3-9	1-5
AFC WEST	w	L	т	PCT	PTS	OPP	AFC	DIV
* Kansas City	10	6	0	.625	415	339	8-4	5-1
Los Angeles Chargers	9	7	Ō	.563	355	272	6-6	3-3
Oakland	6	10	Ō	.375	301	373	5-7	2-4
Denver	5	11	00	.313	289	382	4-8	2-4
* - Div	/isio	n Ch	namp	oion //	# - Wil	.d Card		

	JATIO	VA1	rinini	DALL D	MEENE	NOL		
(E)	VALIU	NAL	Ш	BALL C	UNITEKE	NLE		
NFC NORTH	w	L	т	PCT	PTS	OPP	NFC	DIV
* Minnesota	13	3	0	.813	382	252	10-2	5-1
Detroit	9	7	0	.563	410	376	8-4	5-1
Green Bay	7	9	0	.438	320	384	5-7	2-4
Chicago	5	11	0	.313	264	320	1-11	0-6
NFC EAST	W	L	Т	PCT	PTS	OPP	NFC	DIV
* Philadelphia	13		0	.813	457	295	10-2	5-1
Dallas	9	7	0	.563	354	332	7-5	5-1
Washington	7	9	0	.438	342	388	5-7	1-5
New York Giants	3	13	0	.188	246	388	1-11	1-5
NFC SOUTH	W	L	Т	PCT	PTS	OPP	NFC	DIV
* New Orleans	11	5	0	.688	448	326	8-4	4-2
# Carolina	11		0	.688	363	327	7-5	3-3
# Atlanta	10	6	0	.625	353	315	9-3	4-2
Tampa Bay	5	11	0	.313	335	382	3-9	1-5
NFC WEST	W	L	Т	PCT	PTS	OPP	NFC	DIV
* Los Angeles Rams	11	5	0	.688	478	329	7-5	4-2
Cantila	9		0	.563	366	332	7-5	4-2
Seattle		_	^	.500	295	361	5-7	3-3
Arizona	8 6	8	0	.500	295	201	5-7	2-2



## **2017 NFL PLAYOFF TREE**



## **SUPER BOWL LII**

Minneapolis, Minnesota PHILADELPHIA 41, New England 33

## **AFC CHAMPIONSHIP GAME**

Jacksonville 20, NEW ENGLAND 24

## AFC DIVISIONAL PLAYOFFS

Tennessee 14, NEW ENGLAND 35 JACKSONVILLE 45, Pittsburgh 42

## **AFC WILD CARD PLAYOFFS**

TENNESSEE 22, Kansas City 21 Buffalo 3, JACKSONVILLE 10

## NFC CHAMPIONSHIP GAME

Minnesota 7, PHILADELPHIA 38

## NFC DIVISIONAL PLAYOFFS

Atlanta 10, PHILADELPHIA 15 New Orleans 24, MINNESOTA 29

## NFC WILD CARD PLAYOFFS

ATLANTA 26, Los Angeles Rams 13 Carolina 26, NEW ORLEANS 31

	EXTR	EME CONDITIONS		
	WA	RMEST GAMES		
<u>TEMP</u>	DATE	OPPONENT	W/L	SCORE
90 90 89 88 88 88 87 87 87 87 87	Sept. 12, 2010 Sept. 11, 2016 Sept. 26, 2010 Oct. 7, 2012 Sept. 16, 1998 Sept. 6, 1998 Sept. 20, 1998 Sept. 29, 2002 Oct. 6, 2002 Sept. 14, 2008 Sept. 14, 2011 Sept. 20, 2015	vs. Denver vs. Green Bay vs. Philadelphia vs. Chicago vs. Atlanta at Chicago at Tennessee vs. Houston vs. New York Jet vs. Philadelphia vs. Buffalo vs. Tennessee vs. Miami	W W W L	24-17 23-27 3-28 3-41 13-7 24-23 27-22 27-34 28-3 28-25 16-20 16-14 23-20
		LDEST GAMES		
TEMP 9 12 16 18 19 23 23 24 25 26	DATE Dec. 17, 2000 Dec. 19, 2004 Jan. 3, 2010 Jan. 14, 2018* Dec. 7, 2008 Dec. 31, 2017 Dec. 23, 2000 Jan. 7, 2006 Dec. 14, 2003 Jan. 10, 1999 *	at Cincinnati at Green Bay at Cleveland at Pittsburgh at Chicago at Tennessee at New York Gial at New England at New England at New York Jets	Ľ	5CORE 14-17 28-25 17-23 45-42 10-23 10-15 25-28 3-28 13-27 24-34
	* Playoff game	/ all degrees in f	ahrenh	neit

		REGULAR	R SEASON ATTI	ENDANCE		
<u> </u>	HOME TOTAL	HOME AVG.	ROAD TOTAL	ROAD AVG.	TOTAL	AVG.
1995	554,814	69,352	467,619	58,452	1,022,433	63,902
1996	533,533	66,692	382,383	47,798	915,916	57,245
1997	557,547	69,693	420,543	52,568	978,090	61,130
1998	561,472	70,184	490,956	61,370	1,052,428	65,777
1999	540,805	67,601	524,545	65,568	1,065,350	66,584
2000	482,510	60,314	509,447	53,681	991,957	61,997
2001	483,542	60,443	504,237	63,030	987,779	61,736
2002	450,216	56,277	525,010	65,626	975,226	60,952
2003	449,700	56,213	552,556	69,070	1,002,256	62,641
2004*	555,464	69,433	496,092	62,012	1,051,556	65,722
2005*	525,519	65,690	512,337	64,042	1,037,856	64,866
2006*	534,866	66,858	569,186	71,148	1,104,052	69,003
2007*	522,261	65,283	544,420	68,053	1,066,681	66,668
2008*	522,778	65,347	531,535	66,442	1,054,313	65,895
2009*	397,214	49,652	553,947	69,243	951,161	59,448
2010*	504,262	63,033	557,341	69,688	1,061,603	66,351
2011*	498,655	62,331	551,000	68,875	1,049,655	65,603
2012*	519,872	64,984	490,698	61,337	1,010,570	63,160
2013*	# 503,140	62,892	525,079	65,634	1,028,219	64,263
2014*	# 524,335	65,541	542,292	67,786	1,066,627	66,664
2015*	# 514,268	64,284	542,243	67,780	1,056,511	66,032
	# 517,172 # 514,427	64,467 64,303	514,067 535,141	64,258 66,893	1,031,239 1,049,568	64,492 65,598

## **GAME-BY-GAME STARTERS**

## **OFFENSIVE STARTERS**

	WR	FB/TE/WR	LT	LG	С	RG	RT	TE	WR	QB	RB
9/10 at HOU	A. Robinson	Bohanon (FB)	C. Robinson	<b>Omameh</b>	Linder	Cann	Parnell	Lewis	Lee	Bortles	Fournette
9/17 vs. TEN	Lee	Bohanon (FB)	C. Robinson	0mameh	Linder	Cann	Parnell	Lewis	Hurns	Bortles	Fournette
9/24 vs. BAL	Lee	Cole (WR)	C. Robinson	<b>O</b> mameh	Linder	Cann	Parnell	Lewis	Hurns	Bortles	Fournette
10/1 at NYJ	Lee	Bohanon (FB)	C. Robinson	<b>O</b> mameh	Linder	Cann	Parnell	Lewis	Hurns	Bortles	Fournette
10/8 at PIT	Lee	Bohanon (FB)	C. Robinson	<b>O</b> mameh	Shatley	Cann	Parnell	Lewis	Hurns	Bortles	Fournette
10/15 vs. LAR	l Lee	Bohanon (FB)	C. Robinson	<b>Omameh</b>	Shatley	Cann	Parnell	Lewis	Hurns	Bortles	Fournette
10/22 at IND	Lee	Cole (WR)	C. Robinson	<b>Omameh</b>	Shatley	Cann	Parnell	Lewis	Hurns	Bortles	Ivory
11/5 vs. CIN	Lee	Koyack (TE)	C. Robinson	<b>Omameh</b>	Shatley	Linder	Parnell	Lewis	Hurns	Bortles	Ivory
11/12 vs. LAC	Lee	Koyack (TE)	C. Robinson	<b>Omameh</b>	Linder	Cann	Wells	Lewis	Hurns	Bortles	Fournette
11/19 at CLE	Lee	Koyack (TE)	C. Robinson	Reed	Linder	Cann	Wells	Lewis	Bohanon (FB)	Bortles	Fournette
11/26 at ARI	Lee	Bohanon (FB)	C. Robinson	Reed	Linder	Cann	Wells	Lewis	Cole	Bortles	Fournette
12/3 vs. IND	Lee	Westbrook (WR)	C. Robinson	Reed	Linder	Cann	Parnell	Lewis	Cole	Bortles	Fournette
12/10 vs. SEA	Lee	Bohanon (FB)	C. Robinson	<b>Omameh</b>	Linder	Cann	Parnell	Lewis	Westbrook	Bortles	Fournette
12/17 vs. HOU	<b>J</b> Lee	Bohanon (FB)	C. Robinson	<b>O</b> mameh	Linder	Cann	Parnell	Lewis	Westbrook	Bortles	Ivory
12/23 at S.F.	Westbrook	Bohanon (FB)	C. Robinson	<b>Omameh</b>	Linder	Cann	Parnell	Lewis	Cole	Bortles	Fournette
12/31 at TEN	Westbrook	O'Shaugnessy (TE)	Wells	<u>Omameh</u>	Linder	Cann	Parnell	Lewis	Cole	Bortles	<u>Fournette</u>
1/7 vs. BUF	Lee	O'Shaugnessy (TE)	C. Robinson	<b>O</b> mameh	Linder	Cann	Parnell	Lewis	Westbrook	Bortles	Fournette
1/14 at PIT	Lee	Bohanon (FB)	C. Robinson	0mameh	Linder	Cann	Parnell	Lewis	Westbrook	Bortles	Fournette
1/21 at N.E.	Lee	O'Shaugnessy (TE)	C. Robinson	<b>O</b> mameh	Linder	Cann	Parnell	Lewis	Westbrook	Bortles	Fournette

## **DEFENSIVE STARTERS**

	DE	NT	DT	DE	WLB	MLB	SLB	LCB	FS	SS	RCB
9/10 at HOU	Ngakoue	Jones	Jackson	Campbell	Smith	Posluszny	Jack	Ramsey	Gipson	Church	Bouye
9/17 vs. TEN	Ngakoue	Jones	Jackson	Campbell	Smith	Posluszny	Jack	Ramsey	Gipson	Church	Bouye
9/24 vs. BAL	Ngakoue	Jones	Jackson	Campbell	Smith	Posluszny	Jack	Ramsey	Gipson	Church	Bouye
10/1 at NYJ	Ngakoue	Jones	Jackson	Campbell	Smith	Posluszny	Jack	Ramsey	Gipson	Church	Bouye
10/8 at PIT	Ngakoue	Jones	Jackson	Campbell	Smith	Posluszny	Jack	Ramsey	Gipson	Church	Bouye
10/15 vs. LAF	R Ngakoue	Jones	Jackson	Campbell	Smith	Posluszny	Jack	Ramsey	Gipson	Church	Bouye
10/22 at IND	Ngakoue	Jones	Jackson	Campbell	Smith	Colvin (CB)	Jack	Ramsey	Gipson	Church	Bouye
11/5 vs. CIN	Ngakoue	Jones	Jackson	Campbell	Smith	Posluszny	Jack	Ramsey	Gipson	Church	Bouye
11/12 vs. LAC	: Ngakoue	Jones	Jackson	Campbell	Smith	Colvin (CB)	Jack	Ramsey	Gipson	Church	Bouye
11/19 at CLE	Ngakoue	Jones	Jackson	Campbell	Smith	Posluszny	Jack	Ramsey	Gipson	Church	Bouye
11/26 at ARI	Ngakoue	Jones	Jackson	Campbell	Smith	Colvin (CB)	Jack	Ramsey	Gipson	Church	Bouye
12/3 vs. IND	Ngakoue	Jones	Jackson	Campbell	Brown	Posluszny	Jack	Ramsey	Gipson	Church	Bouye
12/10 vs. SEA	Ngakoue	Jones	Jackson	Campbell	Brown	Posluszny	Jack	Ramsey	Gipson	Church	Bouye
12/17 vs. HO	<b>U</b> Ngakoue	Jones	Jackson	Campbell	Smith	Colvin (CB)	Jack	Ramsey	Gipson	Church	Bouye
12/23 at S.F.	Ngakoue	Jones	Jackson	Campbell	Smith	Colvin (CB)	Jack	Ramsey	Gipson	Church	Bouye
12/31 at TEN	Ngakoue	Dareus	Jackson	Campbell	Smith	Posluszny	Jack	Ramsey	Gipson	Church	<u>Bouye</u>
1/7 vs. BUF	Ngakoue	Dareus	Jackson	Campbell	Smith	Posluszny	Jack	Ramsey	Gipson	Church	Bouye
1/14 at PIT	Ngakoue	Jones	Jackson	Campbell	Smith	Posluszny	Jack	Ramsey	Gipson	Church	Bouye
1/21 at N.E.	Ngakoue	Jones	Jackson	Campbell	Smith	Posluszny	Jack	Ramsey	Gipson	Church	Bouye

## **GAME-BY-GAME PARTICIPATION**

	at	at	vs.	vs.	at	vs.	at	at	vs.	at	at	vs.	vs.	vs.	vs.	at	l WC	DIV.	Champ.	GAMES/
	HOU	TEN	BAL	NYJ	PIT		IND	CIN	LAC	CLE		IND	SEA	HOU	S.F.	TEN	vs. BUF	at PIT	at N.E.	STARTS
ANKOU	P	P	P	P	P	P	P	P	INA	INA	INA	INA	INA	INA	INA	P P	INA	INA	INA	9/0
BENN	Р	Р	Р	Р	Р	Р	Р	Р	Р	IR	IR	IR	IR	IR	IR	IR	IR	IR	IR	9/0
BENNETT	INA	Р	IR	IR	IR	IR	IR	IR	IR	IR	IR	IR	IR	IR	IR	IR	IR	IR	IR	1/0
BOHANON	FB	FB	P	FB	FB	FB	P	 P	P	FB	FB	P	FB	FB	FB	P	P	FB	P	16/10
BORTLES	QB	QB	QB	QB	QB	QB	QB	QB	QB	QB	QB	QB	QB	QB	QB	QB	QB	QB	QB	16/16
BOUYE	RCB	RCB	RCB	RCB		RCB	RCB	RCB	RCB	RCB	RCB	RCB	RCB	RCB	RCB	-	RCB	RCB	RCB	16/16
BROWN	INA	INA	P	P	P	Р	P	P	P	INA	P	WLB	WLB	P	P	Р	P	P	P	13/2
CAMPBELL	DE	DE	DE	DE	DE	DE	DE	DE	DE	DE	DE	DE	DE	DE	DE	DE	DE	DE	DE	16/16
CANN	RG	RG	RG	RG	RG	RG	RG	INA	RG	RG	RG	RG	RG	RG	RG	RG	RG	RG	RG	15/15
CHURCH	SS	SS	SS	SS	SS	SS	SS	SS	SS	SS	SS	SS	SS	SS	SS	SS	SS	SS	SS	16/16
COLE	Р	Р	WR	Р	Р	Р	WR	Р	Р	Р	WR	WR	Р	Р	WR	WR	P	P	Р	16/6
COLVIN	<u>.</u> Р	 Р	P	 Р	<u>.</u> Р	 Р	СВ	 Р	СВ	 Р	СВ	P	 Р	СВ	СВ	P	P	 Р	 Р	16/5
CROCKETT								ps	ps	ps	ps	ps	ps	ps	ps	INA	INA			0/0
DAREUS								P	P	P	P	P	P	P	P	NT	NT	Р	Р	9/1
DAY	P	INA	Р	Р	Р	Р	Р	INA	INA	<u>·</u>					<u>·</u> _					6/0
FOURNETTE	RB	RB	RB	RB	RB	RB	INA	INA	RB	RB	RB	RB	RB	INA	RB	RB	RB	RB	RB	13/13
FOWLER JR.	P	P	P	P	P	P	P	P	P	P	P	P	P	P	P	P	P	P	P	16/0
GIPSON	FS	FS	FS	FS	FS	FS	FS	FS	FS	FS	FS	FS	FS	FS	FS	FS .	FS	FS	FS	16/16
GRANT	P	P	<u> 13</u> Р	P	<u></u>	P	<u> 15</u> Р	<u> 15</u> Р	<u> 13</u> Р	<u> 15</u> Р	P	<u> 13</u> Р	<u> 15</u> Р	<u> Р</u>	P	P	P	P	P	16/0
HENNE	DNP	DNP	<u>.</u> Р	DNP	DNP		DNP	DNP	DNP	DNP	DNP	DNP	DNP	<u>.</u> Р	DNP	DNP	DNP	DNP	DNP	2/0
HOLBA										P	P	P	P	<u>.</u> Р	P	P	P	P	P	7/0
HURNS	P	WR	WR	WR	WR	WR	WR	WR	WR	INA	INA	INA	INA	INA	INA	<u>.</u> Р	P	<u>.</u> Р	 P	10/8
IVORY	<u>.</u> Р	P	P	P	P	P	RB	RB	P	P	P	P	Р	RB	DNP		P	INA	INA	14/3
JACK	SLB	SLB	SLB	SLB		SLB	SLB	SLB	SLB	SLB	SLB	SLB	SLB	SLB	SLB		SLB	SLB	SLB	16/16
JACKSON	DT	DT	DT	DT	DT	DT	DT	DT	DT	DT	DT	DT	DT	DT	DT	DT	DT	DT	DT	16/16
JONES	NT	NT	NT	NT	NT	NT	NT	NT	NT	NT	NT	NT	NT	NT	NT	INA	P	NT	NT	15/15
KING															ps	ps	ps	INA	INA	0/0
KOYACK	Р	Р	Р	Р	Р	Р	Р	TE	TE	TE	Р	Р	Р	Р	<u> Р</u> З	P	P	Р	Р	16/3
LAMB0							<u>.</u> Р	P	P	P	<u>.</u> Р	P	P	<u>.</u> Р	 Р	Р	P	Р	Р	10/0
LEE	WR	WR	WR	WR	WR	WR	WR	WR	WR	WR	WR	WR	WR	WR	INA	INA	WR	WR	WR	14/14
LEWIS	TE	TE	TE	TE	TE	TE	TE	TE	TE	TE	TE	TE	TE	TE	TE	TE	TE	TE	TE	16/16
LINDER	<u> </u>	C	C.	C.		INA	INA	RG	<u> </u>	C.	C.	C.	C	C	C.	<u> </u>	C	C	C	13/13
McCAFFREY		<u> </u>	P	P	P	P														5/0
McCRAY	P	 P	INA	INA	INA	<u>.</u> Р	Р	P	Р	P	Р	Р	Р	Р	Р	P	Р	P	P	13/0
MICKENS			ps	ps	ps	ps	<u>.</u> Р	<u>.</u> Р	<u>.</u> Р	<u>.                                    </u>	<u>.</u> Р	<u>.</u> Р	<u>.</u> Р	<u>.</u> Р	<u>.</u> Р	<u>.</u> Р	P	INA	 P	10/0
MYERS	Р	Р	<u>рз</u> Р	<u>рз</u> Р	<u>рэ</u> Р	<u>рз</u> Р														6/0
MYRICK	INA	INA	INA	INA	 P	INA	INA	P	INA	INA	INA	INA	INA	Р	Р	P	INA	P	P	5/0
NASSIB			INA	INA										<u>'</u>						0/0
NGAKOUE	DE	DE	DE	DE	DE	DE	DE	DE	DE	DE	DE	DE	DE	DE	DE	DE	DE	DE	DE	16/16
NORTMAN	<u>DL</u> P	<u>Р</u>	<u></u>	<u></u>	P	P	<u></u>	P	P	P	P	P	P	<u>Р</u>	P	<u>Р</u>	P	<u>DL</u> P	<u> Р</u>	16/0
OMAMEH	LG	LG	LG	LG	LG	LG	LG	LG	LG	INA	INA	INA	LG	LG	LG	LG	LG	LG	LG	13/13
O'SHAUGHNES		<u>LU</u>	P	P	P	P	P	P	P	P	P	P	P	P	P	TE	P	P	TE	16/1
OVERTON	DIF P	<u>г</u> Р	<u>г</u> Р	<u>г</u> Р	<u>г</u> Р	<u>г</u> Р	<u>г</u> Р	 P	<u>г</u> Р	IR	IR	IR	IR	IR	IR	IR	IR	IR	IR	9/0
	-								-											
PARNELL	RT	RT	RT D	RT D	RT D	RT D	RT D	RT	INA	INA	INA	RT D	RT D	RT D	RT D	RT D	RT D	RT P	RT D	13/13
PATMON PAYME	<u>DNP</u>	<u>DNP</u>	<u>Р</u>	Р	<u>Р</u>	P	<u>Р</u>	<u>INA</u>	<u>Р</u>	<u>Р</u>	P	<u>Р</u>	<u>Р</u>	<u>Р</u>	<u>Р</u>	<u>Р</u>	P	<u>Р</u>	<u>Р</u>	13/0
PAYNE	<u>P</u>	<u>P</u>	<u>P</u>	DNP	<u>P</u>	INA	<u>P</u>	<u>P</u>	<u>P</u>	<u>P</u>	INA	<u>Р</u>	<u>Р</u>	<u>Р</u>	P	<u>Р</u>	P	<u>Р</u>	Р тыл	13/0
PHILLIPS	ps	ps	ps	ps	ps	ps	ps	ps	ps	ps	ps	<u>P</u>	<u>P</u>	P	INA	P	P	P	INA	4/0
<u>PINKARD</u>	ps	ps	ps	ps	ps	ps	ps	ps	ps	<u> </u>	<u>P</u>	<u>P</u>	<u>P</u>	INA		IR	IR	IR	IR	4/0


POS=Started; P=Played; DNP=Did not play; INA= Inactive; ps=Practice squad; ---=Not on roster;

NFI= Reserve/non-football injury; PUP=Reserve/physically unable to perform; IR=Injured reserve; Sus=Suspended

## **GAME-BY-GAME PARTICIPATION**

	at	at	vs.	vs.	at	vs.	at	at	vs.	at	at	vs.	vs.	vs.	vs.	at	l MC	DIV.	Champ	GAMES/
	HOU	TEN	BAL	NYJ	PIT	LAR	IND	CIN	LAC	CLE	ARI	IND	SEA	HOU	S.F.	TEN	vs. BUF	at PIT	at N.E.	<b>STARTS</b>
PITTS	Р	Р	Р	Р	Р	Р	IN													6/0
<u>POEHLS</u>	INA	INA	INA	INA	INA	0/0														
<u>POSLUSZNY</u>	MLB	MLB	MLB	MLB	MLB	MLB	Р	MLB	Р	MLB	Р	MLB	MLB	Р	Р	MLB	MLB	MLB	MLB	16/11
PRYOR	INA	INA	IR	Р	Р									2/0						
RAMSEY	LCB	LCB	LCB	LCB	LCB	16/16														
REED	ps	ps	ps	ps	Р	DNP	Р	Р	INA	LG	LG	LG	INA	INA	INA	INA	INA	INA	INA	6/3
A. ROBINSON	WR	IR	IR	IR	IR	IR	1/1													
C. ROBINSON	LT	INA	LT	LT	LT	<u> 15/15</u>														
SHATLEY	Р	Р	Р	Р	С	С	С	С	Р	Р	Р	Р	Р	Р	Р	Р	Р	Р	Р	16/4
SMITH	WLB	INA	INA	WLB	WLB	WLB	WLB	WLB	WLB	14/14										
SM00T	Р	Р	Р	Р	Р	Р	Р	Р	Р	Р	Р	Р	Р	Р	Р	Р	Р	Р	Р	16/0
STRONG			INA	ps	ps	ps	ps	ps	Р	IR	IR	IR	IR	1/0						
THOMPSON	Р	Р	Р	Р	Р	Р	Р	Р	Р	Р	Р	Р	Р	Р	Р	Р	Р	Р	Р	16/0
WALKER	INA	Р	DNP	DNP	Р	INA	INA	INA	DNP	INA	INA	INA	2/0							
WELLS	Р	Р	Р	Р	Р	Р	Р	Р	RT	RT	RT	Р	Р	Р	Р	LT	Р	Р	Р	16/4
<b>WESTBROOK</b>	IR	Р	Р	WR	WR	WR	WR	WR	WR	WR	WR	7/5								
WILSON	Р	Р	Р	Р	INA	Р	Р	Р	Р	Р	Р	Р	Р	Р	Р	Р	Р	Р	Р	15/0
YELDON	INA	INA	INA	INA	INA	INA	Р	Р	Р	Р	Р	Р	Р	Р	Р	Р	INA	Р	Р	10/0

POS=Started; P=Played; DNP=Did not play; INA= Inactive; ps=Practice squad; ---=Not on roster; NFI= Reserve/non-football injury; PUP=Reserve/physically unable to perform; IR=Injured reserve; Sus=Suspended



CB A.J. Bouye, a 2017 Pro Bowler, was one of 10 Jacksonville players to start in all 16 regular season games.

## 2017 REGULAR SEASON STATISTICS

WON 10, LOST 6		* RUSHING	No. Yds Avg Long TD
09/10 W 29- 7 at Housto		Fournette	268 1040 3.9 90t 9
09/17 L 16-37 Tennessee 09/24 W 44- 7 Baltimore		Ivory Bortles	112 382 3.4 34 1 57 322 5.6 28 2
10/01 L 20-23 OT at N.Y. 3		Yeldon	49 253 5.2 58t 2
10/08 W 30- 9 at Pittsk		C. Grant	30 248 8.3 58 2
10/15 L 17-27 L.A. Rams			1 17 17.0 17 0
10/22 W 27- 0 at Indian	-	Bohanon	5 5 1.0 3 2
11/05 W 23- 7 Cincinnat		Henne	5 -5 -1.0 -1 0 527 2262 4.3 90t 18
11/12 W 20-17 OT L.A. Char 11/19 W 19-7 at Clevel		OPPONENTS	527 2262 4.3 90t 18 429 1860 4.3 75t 9
11/26 L 24-27 at Arizor		* RECEIVING	No. Yds Avg Long TD
12/03 W 30-10 Indianapo	olis 61,207	Lee	56 702 12.5 45 3
12/10 W 30-24 Seattle	64,431		42 748 17.8 75t 3
12/17 W 45- 7 Houston		Hurns	39 484 12.4 50 2
12/24 L 33-44 at San Fi 12/31 L 10-15 at Tennes		Fournette Yeldon	36 302 8.4 28 1 30 224 7.5 20 0
Jax		Westbrook	27 339 12.6 29 1
TOTAL FIRST DOWNS	332 257	Lewis	24 318 13.3 37 5
Rushing	101 91	Ivory	21 175 8.3 29 1
Passing	193 143	O'Shaughnessy	14 149 10.6 29 1
Penalty	38 23	Mickens	6 77 12.8 41 2
3rd Down: Made/Att 85/ 3rd Down Pct.	/227 74/220 37.4 33.6	Bohanon Koyack	6 43 7.2 14 1 5 38 7.6 21 0
	0/13 6/13	C. Grant	3 41 13.7 28 0
	76.9 46.2	Strong LG	3 38 12.7 19 1
POSSESSION AVG. 31	1:47 28:13	Strong TM	3 38 12.7 19 1
	5855 4578	A. Robinson	1 17 17.0 17 0
2	365.9 286.1	Benn	1 12 12.0 12 0
Total Plays 1 Avg. Per Play	1078 993 5.4 4.6	Pinkard McCaffrey TM	$ \begin{array}{cccccccccccccccccccccccccccccccccccc$
2 2	2262 1860	TEAM	316 3716 11.8 75t 21
	141.4 116.3	OPPONENTS	289 3074 10.6 74t 17
Total Rushes	527 429	* INTERCEPTIONS	No. Yds Avg Long TD
	3593 2718	Bouye	6 70 11.7 51 0
3	224.6 169.9	Gipson	4 83 20.8 67 0
Sacked/Yards Lost 24/ Gross Yards 3	/123 55/356 3716 3074	Church Ramsey	4 51 12.8 51t 1 4 34 8.5 18 0
	/316 509/289	Tel. Smith	3 56 18.7 28t 1
Completion Pct.	60.0 56.8	TEAM	21 294 14.0 67 2
Had Intercepted	13 21	OPPONENTS	13 181 13.9 50t 1
	8/43.6 100/45.6	* PUNTING	No. Yds Avg Net TB In Lg B
NET PUNTING AVG. 88 PENALTIES/YARDS 112/	8/38.9 100/40.7 /936 112/1050	Nortman TEAM	87 3835 44.1 38.9 9 29 65 1 88 3835 43.6 38.9 9 29 65 1
	4/10 25/12	OPPONENTS	100 4555 45.6 40.7 8 38 70 0
TOUCHDOWNS	47 29	* PUNT RETURNS	Ret FC Yds Avg Long TD
Rushing	18 9		28 19 287 10.3 72 1
1100112119		Mickens	
Passing	21 17	Lee	5 6 13 2.6 7 0
Passing Returns	8 3	Lee McCaffrey TM	$\begin{array}{cccccccccccccccccccccccccccccccccccc$
Passing Returns * SCORE BY PERIODS Q1	8 3 Q2 Q3 Q4 OT PTS	Lee McCaffrey TM Westbrook	5 6 13 2.6 7 0
Passing Returns * SCORE BY PERIODS Q1	8 3 <b>Q2 Q3 Q4 OT PTS</b> 113 104 113 3 417	Lee McCaffrey TM	5 6 13 2.6 7 0 1 4 0 0.0 0 0 0 1 0 19 19.0 19 0 0 1 0 0 0 0 6 6 0
Passing Returns  * SCORE BY PERIODS Q1 TEAM 84 1 OPPONENTS 43  * SCORING TD-Ru-Pa-Rt	8 3  Q2 Q3 Q4 OT PTS  113 104 113 3 417  68 81 73 3 268  t K-PAT FG S PTS	Lee McCaffrey TM Westbrook Cole Cole TEAM	5 6 13 2.6 7 0 1 4 0 0.0 0 0 1 0 19 19.0 19 0 0 1 0 0 0 0 6 6 0 35 30 325 9.3 72 1
Passing Returns * SCORE BY PERIODS Q1 TEAM 84 1 OPPONENTS 43 * SCORING TD-Ru-Pa-Rt Lambo 0 0 0 0	8 3 Q2 Q3 Q4 OT PTS 113 104 113 3 417 68 81 73 3 268 t K-PAT FG S PTS 0 22/24 19/20 0 75	Lee McCaffrey TM Westbrook Cole C. Grant TEAM OPPONENTS	5 6 13 2.6 7 0 1 4 0 0.0 0 0 1 0 19 19.0 19 0 0 1 0 0 0 0 6 6 0 35 30 325 9.3 72 1 30 25 228 7.6 46 0
Passing Returns  * SCORE BY PERIODS Q1  TEAM 84 1  OPPONENTS 43  * SCORING TD-Ru-Pa-Rt Lambo 0 0 0 0  Fournette 10 9 1 0	8 3 Q2 Q3 Q4 OT PTS 113 104 113 3 417 68 81 73 3 266 1 K-PAT FG S PTS 1 22/24 19/20 0 75	Lee McCaffrey TM : Westbrook Cole C. Grant TEAM OPPONENTS * KICKOFF RETURNS	5 6 13 2.6 7 0 1 4 0 0.0 0 0 1 0 19 19.0 19 0 0 1 0 0 0 0 6 6 0 35 30 325 9.3 72 1 30 25 228 7.6 46 0 No. Yds Avg Long TD
Passing Returns  * SCORE BY PERIODS Q1  TEAM 84 1  OPPONENTS 43  * SCORING TD-Ru-Pa-Rt Lambo 0 0 0 0  Fournette 10 9 1 0	8 3 Q2 Q3 Q4 OT PTS 113 104 113 3 417 68 81 73 3 266 t K-PAT FG S PTS 0 0 0 0 15/17 11/15 0 48	Lee McCaffrey TM Westbrook Cole C. Grant TEAM OPPONENTS	5 6 13 2.6 7 0 1 4 0 0.0 0 0 1 0 19 19.0 19 0 0 1 0 0 0 0 6 6 0 35 30 325 9.3 72 1 30 25 228 7.6 46 0
Passing Returns  * SCORE BY PERIODS	8 3 4 0T PTS 113 104 113 3 266 6 8 81 73 3 266 6 K-PAT FG S PTS 0 22/24 19/20 0 75 0 15/17 11/15 0 48 0 0 32	Lee McCaffrey TM : Westbrook Cole C. Grant TEAM OPPONENTS * KICKOFF RETURNS C. Grant	5 6 13 2.6 7 0 1 4 0 0.0 0 0 0 1 0 19 19.0 19 0 0 1 0 0 0 0 6 6 0 35 30 325 9.3 72 1 30 25 228 7.6 46 0  No. Yds Avg Long TD 19 473 24.9 68 0
Passing Returns  * SCORE BY PERIODS  OPPONENTS  * SCORING  TD-Ru-Pa-Rt Lambo  Fournette  10 9 1 0 Myers  0 0 0 0 Lewis  5 0 5 0 Leee  3 0 3 0 Bohanon  3 2 1 0	8	Lee McCaffrey TM : Westbrook Cole C. Grant TEAM OPPONENTS * KICKOFF RETURNS C. Grant Cole Mickens Bohanon	5 6 13 2.6 7 0 1 4 0 0.0 0 0 0 1 0 19 19.0 19 0 0 1 0 0 0 0 6 6 0 35 30 325 9.3 72 1 30 25 228 7.6 46 0  No. Yds Avg Long TD 19 473 24.9 68 0 2 26 13.0 14 0 2 20 10.0 20 0 1 14 14.0 14 0
Passing Returns  * SCORE BY PERIODS Q1 TEAM 84 1 OPPONENTS 43  * SCORING TD-Ru-Pa-Rt Lambo 0 0 0 0 0 Fournette 10 9 1 0 Myers 0 0 0 0 0 Lewis 5 0 5 0 Lee 3 0 3 0 Bohanon 3 2 1 0 Cole 3 0 3 0	8 3 Q2 Q3 Q4 OT PTS 113 104 113 3 417 68 81 73 3 266 t K-PAT FG S PTS 0 22/24 19/20 0 75 0 15/17 11/15 0 46 0 0 0 0 0 0 0 15/0 0 0 0 0 0 0 0 0 0 0 0 0 0 0 0 0 0 0 0	Lee McCaffrey TM : Westbrook Cole C. Grant TEAM OPPONENTS C. Grant Cole Mickens Bohanon Myrick	5 6 13 2.6 7 0 1 4 0 0.0 0 0 0 1 0 19 19.0 19 0 0 1 0 0 0 0 6 6 0 35 30 325 9.3 72 1 30 25 228 7.6 46 0  No. Yds Avg Long TD 19 473 24.9 68 0 2 26 13.0 14 0 2 20 10.0 20 0 1 14 14.0 14 0 1 18 18.0 18 0
Passing Returns  * SCORE BY PERIODS Q1 TEAM 84 1 OPPONENTS 43  * SCORING TD-Ru-Pa-Ri Lambo 0 0 0 0 Fournette 10 9 1 0 Myers 0 0 0 0 Lewis 5 0 5 0 Lee 3 0 3 0 Bohanon 3 2 1 0 Mickens 3 0 2 1	8 3 Q2 Q3 Q4 OT PTS 113 104 113 3 266 k K-PAT FG S PTS 0 22/24 19/20 0 75 0 15/17 11/15 0 46 0 0 15/17 11/15 0 46 0 0 16 0 0 16 0 0 17 0 0 18 0 0 18	Lee McCaffrey TM Westbrook Cole C. Grant TEAM OPPONENTS KICKOFF RETURNS C. Grant Cole Mickens Bohanon Myrick TEAM	5 6 13 2.6 7 0 1 4 0 0.0 0 0 0 1 0 19 19.0 19 0 0 1 0 0 0 0 6 6 0 35 30 325 9.3 72 1 30 25 228 7.6 46 0  No. Yds Avg Long TD 19 473 24.9 68 0 2 26 13.0 14 0 2 20 10.0 20 0 1 14 14.0 14 0 1 18 18.0 18 0 25 551 22.0 68 0
Passing Returns  * SCORE BY PERIODS  1 TEAM 0PPONENTS  * SCORING TD-RU-Pa-Rt Lambo 0 0 0 0 Fournette 10 9 1 0 Myers 0 0 0 0 0 Lewis 5 0 5 0 Lee 3 0 3 0 Bohanon 3 2 1 0 Cole 3 0 3 0 Mickens Bortles 2 2 0 0	8 3 Q2 Q3 Q4 OT PTS 113 104 113 3 417 68 81 73 3 266 E K-PAT FG S PTS 0 22/24 19/20 0 75 0 0 60 0 15/17 11/15 0 48 0 0 32 0 0 0 18 0 0 18 0 0 18 0 0 18	Lee McCaffrey TM Westbrook Cole C. Grant TEAM OPPONENTS * KICKOFF RETURNS C. Grant Cole Mickens Bohanon Myrick TEAM OPPONENTS	5 6 13 2.6 7 0 1 4 0 0.0 0 0 0 1 0 19 19.0 19 0 0 1 0 0 0 0 6 6 0 35 30 325 9.3 72 1 30 25 228 7.6 46 0  No. Yds Avg Long TD 19 473 24.9 68 0 2 26 13.0 14 0 2 20 10.0 20 0 1 14 14.0 14 0 1 18 18.0 18 0 25 551 22.0 68 0 40 817 20.4 103t 1
Passing Returns  * SCORE BY PERIODS Q1  TEAM 84 1  OPPONENTS 43  * SCORING TD-Ru-Pa-Rt Lambo 0 0 0 0 0  Fournette 10 9 1 0  Myers 0 0 0 0 0  Lewis 5 0 5 0  Lee 3 0 3 0  Bohanon 3 2 1 0  Cole 3 0 3 0  Mickens 3 0 2 1  Bortles 2 2 0 0  Hurns 2 0 2 0	8 3 Q2 Q3 Q4 OT PTS 113 104 113 3 417 168 81 73 3 266 t K-PAT FG S PTS 0 22/24 19/20 0 76 0 15/17 11/15 0 48 0 0 32 0 0 15/17 11/15 0 16 0 1 5 0 16 0 0 16 0 0 16 0 0 16	Lee McCaffrey TM Westbrook Cole C. Grant TEAM OPPONENTS KICKOFF RETURNS C. Grant Cole Mickens Bohanon Myrick TEAM	5 6 13 2.6 7 0 1 4 0 0.0 0 0 0 1 0 19 19.0 19 0 0 1 0 0 0 0 6 6 0 35 30 325 9.3 72 1 30 25 228 7.6 46 0  No. Yds Avg Long TD 19 473 24.9 68 0 2 26 13.0 14 0 2 20 10.0 20 0 1 14 14.0 14 0 1 18 18.0 18 0 25 551 22.0 68 0 40 817 20.4 103t 1 1-19 20-29 30-39 40-49 50+ 0/ 0 2/ 2 11/11 4/ 5 2/ 2
Passing Returns  * SCORE BY PERIODS	8 3 Q2 Q3 Q4 OT PTS 113 104 113 3 417 68 81 73 3 266 k K-PAT FG S PTS 0 22/24 19/20 0 75 0 15/17 11/15 0 46 0 0 15/17 11/15 0 20 0 0 18 0 0 0 18 0 0 10 0 12 0 0 12 0 0 12	Lee McCaffrey TM Westbrook Cole C. Grant TEAM OPPONENTS * KICKOFF RETURNS C. Grant Cole Mickens Bohanon Myrick TEAM OPPONENTS * FIELD GOALS Lambo Myers	5 6 13 2.6 7 0 1 4 0 0.0 0 0 0 1 0 19 19.0 19 0 0 1 0 0 0 0 6 6 0 35 30 325 9.3 72 1 30 25 228 7.6 46 0  No. Yds Avg Long TD 19 473 24.9 68 0 2 26 13.0 14 0 2 20 10.0 20 0 1 14 14.0 14 0 1 18 18.0 18 0 25 551 22.0 68 0 40 817 20.4 103t 1  1-19 20-29 30-39 40-49 50+ 0/ 0 2/ 2 11/11 4/ 5 2/ 2 0/ 0 4/ 4 2/ 3 5/ 5 0/ 3
Passing Returns  * SCORE BY PERIODS  Q1 TEAM OPPONENTS  * SCORING TD-Ru-Pa-Rt Lambo 0 0 0 0 Fournette 10 9 1 0 Myers 0 0 0 0 0 Lewis 5 0 5 0 Lee 3 0 3 0 Bohanon 3 2 1 0 Cole 3 0 3 0 Mickens 3 0 2 1 Bortles 2 2 0 0 C. Grant 2 2 0 0 Tvory 2 1 1 0 Tel. Smith 2 0 0 2	8 3 Q2 Q3 Q4 OT PTS 113 104 113 3 417 68 81 73 3 266 K-PAT FG S PTS 0 22/24 19/20 0 75 0 15/17 11/15 0 46 0 0 15/17 11/15 0 16 0 0 18 0 0 12 0 0 12 0 0 12 0 0 12 0 0 12	Lee McCaffrey TM  Westbrook Cole C. Grant TEAM OPPONENTS * KICKOFF RETURNS C. Grant Cole Mickens Bohanon Myrick TEAM OPPONENTS  * FIELD GOALS Lambo Myers TEAM	5 6 13 2.6 7 0 1 4 0 0.0 0 0 0 1 0 19 19.0 19 0 0 1 0 0 0 0 6 6 0 35 30 325 9.3 72 1 30 25 228 7.6 46 0  No. Yds Avg Long TD 19 473 24.9 68 0 2 26 13.0 14 0 2 20 10.0 20 0 1 14 14.0 14 0 1 18 18.0 18 0 25 551 22.0 68 0 40 817 20.4 103t 1  1-19 20-29 30-39 40-49 50+ 0/ 0 2/ 2 11/11 4/ 5 2/ 2 0/ 0 4/ 4 2/ 3 5/ 5 0/ 3 0/ 0 6/ 6 13/14 9/10 2/ 5
Passing Returns  * SCORE BY PERIODS Q1  TEAM 84 1  OPPONENTS 43  * SCORING TD-RU-Pa-Ri Lambo 0 0 0 0  Fournette 10 9 1 0  Myers 0 0 0 0 0  Lewis 5 0 5 0  Lee 3 0 3 2 1 0  Cole 3 0 3 0 3  Mickens 3 0 2 1  Bortles 2 2 0 0  C. Grant 2 2 0 0  Hurns 2 0 2 0  Ivory 2 1 1  Yeldon 2 2 0 0 0	8 3 Q2 Q3 Q4 OT PTS 113 104 13 3 417 68 81 73 3 266 t K-PAT FG S PTS 0 22/24 19/20 0 75 0 15/17 11/15 0 48 0 0 15/17 11/15 0 48 0 0 15/17 11/15 0 18 0 0 16 0 1 5/17 0 18 0 0 16 0 0 17 0 0 17 0 0 17 0 0 17 0 0 17 0 0 17 0 0 17	Lee McCaffrey TM Westbrook Cole C. Grant TEAM OPPONENTS * KICKOFF RETURNS C. Grant Cole Mickens Bohanon Myrick TEAM OPPONENTS * FIELD GOALS Lambo Myers TEAM OPPONENTS	5 6 13 2.6 7 0 1 4 0 0.0 0 0 0 1 0 19 19.0 19 0 0 1 0 0 0 0 6 6 0 35 30 325 9.3 72 1 30 25 228 7.6 46 0  No. Yds Avg Long TD 19 473 24.9 68 0 2 26 13.0 14 0 2 20 10.0 20 0 1 14 14.0 14 0 1 18 18.0 18 0 25 551 22.0 68 0 40 817 20.4 103t 1  1-19 20-29 30-39 40-49 50+ 0/ 0 2/ 2 11/11 4/ 5 2/ 2 0/ 0 4/ 4 2/ 3 5/ 5 0/ 3 0/ 0 6/ 6 13/14 9/10 2/ 5 0/ 0 9/ 9 4/ 5 6/ 7 3/ 3
Passing Returns  * SCORE BY PERIODS  PERIODS  * SCORING  TD-RU-Pa-Ri Lambo  * SCORING  * D-RU-Pa-Ri * SCORING  * D-RU-Pa-Ri * SCORING  * D-RU-Pa-Ri * SCORING  * D-RU-Pa-Ri * D-RU-Pa-Ri * SCORING  * SCORIN	8 3 Q2 Q3 Q4 OT PTS 113 104 113 3 417 68 81 73 3 266 t K-PAT FG S PTS 0 22/24 19/20 0 75 0 15/17 11/15 0 46 0 0 15/17 11/15 0 46 0 0 15/17 11/15 0 16 0 0 16 0 0 1 0 16 0 0 1 0 16 0 0 1 16 0 0 0 1 16 0 0 0 16 0 0 0 0 0 0 0 0 0 0 0 0 0 0 0 0 0 0 0	Lee McCaffrey TM Westbrook Cole C. Grant TEAM OPPONENTS C. Grant Cole Mickens Bohanon Myrick TEAM OPPONENTS * FIELD GOALS Lambo Myers TEAM OPPONENTS Lambo Myers TEAM OPPONENTS TEAM OPPONENTS TEAM OPPONENTS TEAM OPPONENTS	5 6 13 2.6 7 0 1 4 0 0.0 0 0 0 1 0 19 19.0 19 0 0 1 0 0 0 0 6 6 0 35 30 325 9.3 72 1 30 25 228 7.6 46 0  No. Yds Avg Long TD 19 473 24.9 68 0 2 26 13.0 14 0 2 20 10.0 20 0 1 14 14.0 14 0 1 18 18.0 18 0 25 551 22.0 68 0 40 817 20.4 103t 1 1-19 20-29 30-39 40-49 50+ 0/ 0 2/ 2 11/11 4/ 5 2/ 2 0/ 0 4/ 4 2/ 3 5/ 5 0/ 3 0/ 0 6/ 6 13/14 9/10 2/ 5 0/ 0 9/ 9 4/ 5 6/ 7 3/ 3 () (426,33G) (326,566,25G) (346,
Passing Returns  * SCORE BY PERIODS  * SCORING  Lambo 0 0 0 0 Fournette 10 9 1 0 Myers 0 0 0 0 0 Lewis 5 0 5 0 Lee 3 0 3 0 Bohanon 3 2 1 0 Cole 3 0 3 0 Mickens 3 0 2 1 Bortles C. Grant 2 2 0 0 Hurns 2 0 2 0 Ivory 2 1 1 0 Tel. Smith 2 0 0 2 Campbell 1 0 0 1 Campbell 1 0 0 1	8 3 Q2 Q3 Q4 OT PTS 113 104 113 3 417 68 81 73 3 266 k K-PAT FG S PTS 0 22/24 19/20 0 75 0 15/17 11/15 0 46 0 0 15/17 11/15 0 20 0 0 18 0 0 0 18 0 0 0 18 0 0 12 0 0 12 0 0 12 0 0 12 0 0 12	Lee McCaffrey TM Westbrook Cole C. Grant TEAM OPPONENTS C. Grant Cole Mickens Bohanon Myrick TEAM OPPONENTS * FIELD GOALS Lambo Myers TEAM OPPONENTS Lambo Myers TEAM OPPONENTS TEAM OPPONENTS TEAM OPPONENTS TEAM OPPONENTS	5 6 13 2.6 7 0 1 4 0 0.0 0 0 0 1 0 19 19.0 19 0 0 1 0 0 0 0 6 6 0 35 30 325 9.3 72 1 30 25 228 7.6 46 0  No. Yds Avg Long TD 19 473 24.9 68 0 2 26 13.0 14 0 2 20 10.0 20 0 1 14 14.0 14 0 1 18 18.0 18 0 25 551 22.0 68 0 40 817 20.4 103t 1  1-19 20-29 30-39 40-49 50+ 0/ 0 2/ 2 11/11 4/ 5 2/ 2 0/ 0 4/ 4 2/ 3 5/ 5 0/ 3 0/ 0 6/ 6 13/14 9/10 2/ 5 0/ 0 9/ 9 4/ 5 6/ 7 3/ 3
Passing Returns  * SCORE BY PERIODS	8 3 Q2 Q3 Q4 OT PTS 113 104 13 3 417 68 81 73 3 266 t K-PAT FG S PTS 0 22/24 19/20 0 75 0 15/17 11/15 0 46 0 0 15/17 11/15 0 46 0 0 12 0 0 12 0 0 12 0 0 12 0 0 12 0 0 12 0 0 12 0 0 12	Lee McCaffrey TM Westbrook Cole C. Grant TEAM OPPONENTS * KICKOFF RETURNS C. Grant Cole Mickens Bohanon Myrick TEAM OPPONENTS * FIELD GOALS Lambo Myers Lambo ()()()()() 30G)(38G,41N,39G) (38G)(45G)(41G) Myers: (42G,25G,3	5 6 13 2.6 7 0 1 4 0 0.0 0 0 0 1 0 19 19.0 19 0 0 1 0 0 0 0 6 6 0 35 30 325 9.3 72 1 30 25 228 7.6 46 0  No. Yds Avg Long TD 19 473 24.9 68 0 2 26 13.0 14 0 2 20 10.0 20 0 1 14 14.0 14 0 1 18 18.0 18 0 25 551 22.0 68 0 40 817 20.4 103t 1  1-19 20-29 30-39 40-49 50+ 0/ 0 2/ 2 11/11 4/ 5 2/ 2 0/ 0 4/ 4 2/ 3 5/ 5 0/ 3 0/ 0 6/ 6 13/14 9/10 2/ 5 0/ 0 9/ 9 4/ 5 6/ 7 3/ 3 () (42G,33G) (32G,56G,25G) (34G, (43G) (30G,23G,39G) (38G,51G,32G)  9N,38G) (43G) (23G,45G,29G) (30G,
Passing Returns  * SCORE BY PERIODS  PERIODS  * SCORING  TD-RU-Pa-Ri Lambo  * SCORING  * TD-RU-Pa-Ri Ri R	8 3 Q2 Q3 Q4 OT PTS 113 104 113 3 417 68 81 73 3 266 k K-PAT FG S PTS 0 22/24 19/20 0 75 0 15/17 11/15 0 46 0 0 15/17 11/15 0 46 0 0 15/17 11/15 0 16 0 0 12 0 0 1 0 12 0 0 1 0 12 0 0 1 0 12 0 0 1 0 12 0 0 1 0 12 0 0 1 0 12 0 0 1 0 12 0 0 1 0 12 0 0 1 0 12 0 0 0 0 12 0 0 0 0 0 0 0 0 0 0 0 0 0 0 0 0 0 0 0	Lee McCaffrey TM Westbrook Cole C. Grant TEAM OPPONENTS * KICKOFF RETURNS C. Grant Cole Mickens Bohanon Myrick TEAM OPPONENTS * FIELD GOALS Lambo Myers TEAM (OPPONENTS Lambo: ()()()()()() 30G) (38G,41N,39G) (38G) (45G) Myers: (42G,25G,3 52N,22G) (47G) (54N	5 6 13 2.6 7 0 1 4 0 0.0 0 0 0 1 0 19 19.0 19 0 0 1 0 0 0 0 6 6 0 35 30 325 9.3 72 1 30 25 228 7.6 46 0  No. Yds Avg Long TD 19 473 24.9 68 0 2 26 13.0 14 0 2 20 10.0 20 0 1 14 14.0 14 0 1 18 18.0 18 0 25 551 22.0 68 0 40 817 20.4 103t 1 1-19 20-29 30-39 40-49 50+ 0/ 0 2/ 2 11/11 4/ 5 2/ 2 0/ 0 4/ 4 2/ 3 5/ 5 0/ 3 0/ 0 6/ 6 13/14 9/10 2/ 5 0/ 0 9/ 9 4/ 5 6/ 7 3/ 3 () (42G, 33G) (32G, 56G, 25G) (34G, (43G) (30G, 23G, 39G) (38G, 51G, 32G)  9N, 38G) (43G) (23G, 45G, 29G) (30G, ,41G, 54N) () () () () () () () ()
Passing Returns  * SCORE BY PERIODS  PERIODS  * SCORING  TD-RU-Pa-Ri Lambo  Fournette    10	8 3 Q2 Q3 Q4 OT PTS 113 104 113 3 417 688 81 73 3 266 k K-PAT FG S PTS 0 22/24 19/20 0 75 0 15/17 11/15 0 46 0 0 15/17 11/15 0 46 0 0 12 0 0 10 1 0 12 0 0 0 0 0	Lee McCaffrey TM Westbrook Cole C. Grant TEAM OPPONENTS * KICKOFF RETURNS C. Grant Cole Mickens Bohanon Myrick TEAM OPPONENTS * FIELD GOALS Lambo Myers TEAM OPPONENTS () () () () () () () () () () () () () (	5 6 13 2.6 7 0 1 4 0 0.0 0 0 0 1 0 19 19.0 19 0 0 1 0 0 0 0 6 6 0 35 30 325 9.3 72 1 30 25 228 7.6 46 0  No. Yds Avg Long TD 19 473 24.9 68 0 2 26 13.0 14 0 2 20 10.0 20 0 1 14 14.0 14 0 1 18 18.0 18 0 25 551 22.0 68 0 40 817 20.4 103t 1 1-19 20-29 30-39 40-49 50+ 0/ 0 2/ 2 11/11 4/ 5 2/ 2 0/ 0 4/ 4 2/ 3 5/ 5 0/ 3 0/ 0 6/ 6 13/14 9/10 2/ 5 0/ 0 9/ 9 4/ 5 6/ 7 3/ 3 () (42G, 33G) (32G, 56G, 25G) (34G, (43G) (30G, 23G, 39G) (38G, 51G, 32G)  9N, 38G) (43G) (23G, 45G, 29G) (30G, ,41G, 54N) () () () () () () () ()
Passing Returns  * SCORE BY PERIODS  * SCORING  OPPONENTS  * SCORING  Lambo  Fournette  10 9 1 0  Myers  0 0 0 0 0  Lewis  5 0 5 0  Lee  3 0 3 0  Bohanon  3 2 1 0  Cole  3 0 3 0  Mickens  3 0 2 1  Bortles  C. Grant  2 2 0 0  C. Grant  2 2 0 0  Livory  1 1 0  Yeldon  Yeldon  2 2 0 0  Campbell  Church  1 0 0 1  Church  1 0 0 1  Church  Fowler  1 0 0 1  Strong LG  Strong LG	8 3 Q2 Q3 Q4 OT PTS 113 104 113 3 141 168 81 73 3 266 t K-PAT FG S PTS 0 22/24 19/20 0 75 0 0 0 0 32 0 0 15/17 11/15 0 48 0 0 15/17 11/15 0 18 0 0 10 18 0 0 10 18 0 0 12 0 0 0 0 0 0 0 0	Lee McCaffrey TM Westbrook Cole C. Grant TEAM OPPONENTS * KICKOFF RETURNS C. Grant Cole Mickens Bohanon Myrick TEAM OPPONENTS * FIELD GOALS Lambo Myers TEAM OPPONENTS Lambo ()()()()()()() 30C)(38G,41N,39G) (38G)(45G)(41G) Myers: (42G,25G,3 52N,22G)(47G)(54N COPP: ()(40G,41G,2 COP)(10G,41G,2	5 6 13 2.6 7 0 1 4 0 0.0 0 0 0 1 0 19 19.0 19 0 0 1 0 0 0 0 6 6 0 35 30 325 9.3 72 1 30 25 228 7.6 46 0  No. Yds Avg Long TD 19 473 24.9 68 0 2 26 13.0 14 0 2 20 10.0 20 0 1 14 14.0 14 0 1 18 18.0 18 0 25 551 22.0 68 0 40 817 20.4 103t 1  1-19 20-29 30-39 40-49 50+ 0/0 2/2 11/11 4/5 2/2 0/0 4/4 2/3 5/5 0/3 0/0 6/6 13/14 9/10 2/5 0/0 9/9 4/5 6/7 3/3 () (42G,33G) (32G,56G,25G) (34G, (43G) (30G,23G,39G) (38G,51G,32G)  9N,38G) (43G) (23G,45G,29G) (30G, ,41G,54N) () () () () () () () (6G) () (45G,45N,26G,41G) (29G,34G, (50G) () (34G,42G,48G,57G) (27G)
Passing Returns  * SCORE BY PERIODS  PERIODS  * SCORING  TD-RU-Pa-Ri Lambo  * SCORING  * SCORING  * SCORING  * TD-RU-Pa-Ri Lambo  * O 0 0 0 0  Myers  * O 0 0 0 0  Lewis  * 5 0 5 0  Lee  * 3 0 3 0 3  * Cole  * Bohanon  * Cole  * 3 0 3 0 3  * Mickens  * Bortles  * C Grant  * C 2 2 0 0  Hurns  * C 3 2 1  * C 4 2 0 0  * C 5 2 0 0  * C 6 2 0 0  * C 7 2 0 0  * C 7 2 0 0  * C 8 2 0 0  * C 8 2 0 0  * C 8 2 0 0  * C 8 2 0 0  * C 9 0 0	8 3 Q2 Q3 Q4 OT PTS 113 104 113 3 417 168 81 73 3 268 t K-PAT FG S PTS 0 22/24 19/20 0 75 0 15/17 11/15 0 48 0 0 15/17 11/15 0 48 0 0 15/17 11/15 0 48 0 0 15/17 11/15 0 48 0 0 15/17 11/15 0 48 0 0 15/17 11/15 0 48 0 0 15/17 11/15 0 48 0 0 15/17 11/15 0 48 0 0 15/17 11/15 0 48 0 0 15/17 11/15 0 48 0 0 15/17 11/15 0 48 0 0 15/17 11/15 0 48 0 0 15/17 11/15 0 48 0 0 15/17 11/15 0 68 0 0 0 68 0 0 0 68 0 0 0 68	Lee McCaffrey TM  Westbrook Cole C. Grant TEAM OPPONENTS * KICKOFF RETURNS C. Grant Cole Mickens Bohanon Myrick TEAM OPPONENTS * FIELD GOALS Lambo Myers Lambo: () () () () () () (306) (386, 41n, 396) (386) (416) (416) (386) (416	5 6 13 2.6 7 0 1 4 0 0.0 0 0 0 1 0 19 19.0 19 0 0 1 0 0 0 0 6 6 0 35 30 325 9.3 72 1 30 25 228 7.6 46 0  No. Yds Avg Long TD 19 473 24.9 68 0 2 26 13.0 14 0 2 20 10.0 20 0 1 14 14.0 14 0 1 18 18.0 18 0 25 551 22.0 68 0 40 817 20.4 103t 1  1-19 20-29 30-39 40-49 50+ 0/0 2/2 11/11 4/5 2/2 0/0 4/4 2/3 5/5 0/3 0/0 6/6 13/14 9/10 2/5 0/0 9/9 4/5 6/7 3/3 () (42G,33G) (32G,56G,25G) (34G, (43G) (30G,23G,39G) (38G,51G,32G)  9N,38G) (43G) (23G,45G,29G) (30G, ,41G,54N) () () () () () () () (6G) () (45G,45N,26G,41G) (29G,34G, (50G) () (34G,42G,48G,57G) (27G)
Passing Returns  * SCORE BY PERIODS  * SCORING  TEAM  OPPONENTS  * SCORING  Fournette  10 9 1 0  Myers  0 0 0 0  Edee  3 0 3 0  Bohanon  Cole  3 0 3 0  Mickens  3 0 2 1  Bortles  C. Grant  2 2 0 0  Hurns  2 0 2 0  Livory  Tel. Smith  2 0 0 2  Campbell  Tolly Shaughnessy  Ngakoue  O'Shaughnessy  Strong IM  Strong IM  Settrong IM  Westbrook  Colvin  0 0 0 0 0 0   20  21  21  22  23  33  34  35  36  36  36  36  37  38  38  38  39  30  30  30  30  30  30  30  30  30	8 3 Q2 Q3 Q4 OT PTS 113 104 113 3 411 168 81 73 3 266 t K-PAT FG S PTS 0 22/24 19/20 0 75 0 15/17 11/15 0 48 0 0 15/17 11/15 0 16 0 0 1	Lee McCaffrey TM Westbrook Cole C. Grant TEAM OPPONENTS * KICKOFF RETURNS C. Grant Cole Mickens Bohanon Myrick TEAM OPPONENTS * FIELD GOALS Lambo Myers TEAM OPPONENTS Lambo ()()()()()()()()()()()()()()()()()()()	5 6 13 2.6 7 0 1 4 0 0.0 0 0 0 1 0 19 19.0 19 0 0 1 0 0 0 0 6 6 0 35 30 325 9.3 72 1 30 25 228 7.6 46 0  No. Yds Avg Long TD 19 473 24.9 68 0 2 26 13.0 14 0 2 20 10.0 20 0 1 14 14.0 14 0 1 18 18.0 18 0 25 551 22.0 68 0 40 817 20.4 103t 1 1-19 20-29 30-39 40-49 50+ 0/ 0 2/ 2 11/11 4/ 5 2/ 2 0/ 0 4/ 4 2/ 3 5/ 5 0/ 3 0/ 0 6/ 6 13/14 9/10 2/ 5 0/ 0 9/ 9 4/ 5 6/ 7 3/ 3 () (42G, 33G) (32G, 56G, 25G) (34G, (43G) (30G, 23G, 39G) (38G, 51G, 32G) 9N, 38G) (43G) (23G, 45G, 29G) (30G, ,41G, 54N) () () () () () () () () () (6G) () (45G, 45N, 26G, 41G) (29G, 34G, (50G) () (34G, 42G, 48G, 57G) (27G) 25G, 39G, 38G) Lee, Lewis, TM 3-6, OPP 1-1 4.5, Ngakoue 12, Fowler 8,
Passing Returns  * SCORE BY PERIODS  * SCORING  OPPONENTS  * SCORING  Lambo  Fournette  10 9 1 0  Myers  0 0 0 0 0  Lewis  5 0 5 0  Lee  3 0 3 0  Mickens  Bohanon  3 2 1 0  Cole  3 0 3 0  Mickens  Bortles  2 2 0 0  C. Grant  2 0 2  Ivory  2 1 1  Very  Tel. Smith  2 0 0 2  Yeldon  Campbell  Church  1 0 0 1  Church  1 0 0 1  Church  1 0 0 1  Strong LG  Strong LG  Strong TM  Nestbrook  Colvin  Noyack  0 0 0 0  Koyack	8 3 Q2 Q3 Q4 OT PTS 113 104 113 104 113 104 115 104 11	Lee McCaffrey TM Westbrook Cole C. Grant TEAM OPPONENTS * KICKOFF RETURNS C. Grant Cole Mickens Bohanon Myrick TEAM OPPONENTS * FIELD GOALS Lambo Myers TEAM OPPONENTS Lambo ()()()()()()() 30G)(38G,41N,39G) (38G)(45G)(41G) Myers: (42G,25G,3 52N,22G)(47G)(54N COPP: ()(40G,41G,2 COP)(56G,29G)()() (38N,28G)()(27G)( COPP: ()(40G,41G,2 COP)(56G,29G)()() (38N,28G)()(27G)( COPP: ()(40G,41G,2 COP)(56G,29G)()() (38N,28G)()(27G)( COPP: ()(40G,41G,2 COP)(56G,29G)()() (38N,28G)()(27G)( COPP: ()(40G,41G,2 COPP: ()(4	5 6 13 2.6 7 0 1 4 0 0.0 0 0 0 1 0 19 19.0 19 0 0 1 0 0 0 0 6 6 0 35 30 325 9.3 72 1 30 25 228 7.6 46 0  No. Yds Avg Long TD 19 473 24.9 68 0 2 26 13.0 14 0 2 20 10.0 20 0 1 14 14.0 14 0 1 18 18.0 18 0 25 551 22.0 68 0 40 817 20.4 103t 1  1-19 20-29 30-39 40-49 50+ 0/ 0 2/ 2 11/11 4/ 5 2/ 2 0/ 0 4/ 4 2/ 3 5/ 5 0/ 3 0/ 0 6/ 6 13/14 9/10 2/ 5 0/ 0 9/ 9 4/ 5 6/ 7 3/ 3 () (42G, 33G) (32G, 56G, 25G) (34G, (43G) (30G, 23G, 39G) (38G, 51G, 32G)  9N, 38G) (43G) (23G, 45G, 29G) (30G, 41G, 54N) () () () () () () () () () (6G) () (45G, 45N, 26G, 41G) (29G, 34G, (50G) () (34G, 42G, 48G, 57G) (27G) 25G, 39G, 38G) , Lee, Lewis, TM 3-6, OPP 1-1 4.5, Ngakoue 12, Fowler 8, LG 2, Dareus TM 1, Jack 2,
Passing Returns  * SCORE BY PERIODS Q1  TEAM 84 1  OPPONENTS 43  * SCORING TD-RU-PA-RH Lambo 0 0 0 0 0  Fournette 10 9 1 0  Myers 0 0 0 0 0  Lewis 5 0 5 0  Lee 3 0 3 0 3 0  Cole 3 0 3 0 3 0  Mickens 3 0 2 1  Bohanon 3 2 1 0  Cole 3 0 3 0 3 0  Mickens 2 2 0 0 0  Bortles 2 2 0 0 0  Hurns 2 0 2 0 0  Hurns 2 0 2 0 0  Tel. Smith 2 0 0 0  Campbell 1 0 0 1  Church 1 0 0 1  Church 1 0 0 1  Fowler 1 0 0 1  Strong LG 1 0 1 0  Strong LG 1 0 1 0  Strong TM 1 0 1 0  Westbrook 1 0 1 0  Koyack 0 0 0 0  TEAM 47 18 21 8	8 3 Q2 Q3 Q4 OT PTS 113 104 113 3 417 168 81 73 3 268 t K-PAT FG S PTS 0 22/24 19/20 0 75 0 15/17 11/15 0 48 0 0 15/17 11/15 0 48 0 0 15/17 11/15 0 48 0 0 15/17 11/15 0 48 0 0 15/17 11/15 0 48 0 0 15/17 11/15 0 48 0 0 15/17 11/15 0 48 0 0 15/17 11/15 0 48 0 0 15/17 11/15 0 48 0 0 15/17 11/15 0 48 0 0 15/17 11/15 0 48 0 0 15/17 11/15 0 48 0 0 16/17 11/15 0 68 0 0 0 68 0 0 0 68 0 0 0 68 0 0 0 68 0 0 0 68 0 0 0 68 0 0 0 0 68 0 0 0 0 68 0 0 0 0 68 0 0 0 0 0 68 0 0 0 0 0 68 0 0 0 0 0 68 0 0 0 0 0 0 0 0 0 0 0 0 0 0 0 0 0 0 0	Lee McCaffrey TM  Westbrook Cole C. Grant TEAM OPPONENTS * KICKOFF RETURNS C. Grant Cole Mickens Bohanon Myrick TEAM OPPONENTS * FIELD GOALS Lambo Myers Lambo: () () () () () () 30G) (38G, 41n, 39G) (38G) (45G) (41G) Myers: (42G, 25G, 3 52N, 22G) (47G) (54N OPP: () (40G, 41G, 2 20G) (55G, 29G) () () (38N, 28G) () (27G) () (38N, 28G) () (27G) () (32Pt Conv: Koyack SACKS: Campbell 1 Jackson 8, Dareus Ankou 1.5, Church	5 6 13 2.6 7 0 1 4 0 0.0 0 0 0 1 0 19 19.0 19 0 0 1 0 0 0 0 6 6 0 35 30 325 9.3 72 1 30 25 228 7.6 46 0  No. Yds Avg Long TD 19 473 24.9 68 0 2 26 13.0 14 0 2 20 10.0 20 0 1 14 14.0 14 0 1 18 18.0 18 0 25 551 22.0 68 0 40 817 20.4 103t 1  1-19 20-29 30-39 40-49 50+ 0/ 0 2/ 2 11/11 4/ 5 2/ 2 0/ 0 4/ 4 2/ 3 5/ 5 0/ 3 0/ 0 6/ 6 13/14 9/10 2/ 5 0/ 0 9/ 9 4/ 5 6/ 7 3/ 3 () (42G,33G) (32G,56G,25G) (34G, (43G) (30G,23G,39G) (38G,51G,32G)  9N,38G) (43G) (23G,45G,29G) (30G, ,41G,54N) () () () () () () () () () () () (6G) () (45G,45N,26G,41G) (29G,34G, (50G) () (34G,42G,42G,42G,48G,57G) (27G) 25G,39G,38G) , Lee, Lewis, TM 3-6, OPP 1-1 4.5, Ngakoue 12, Fowler 8, LG 2, Dareus TM 1, Jack 2, 1.5, McCray 1.5, Posluszny 1.5,
Passing Returns  * SCORE BY PERIODS  * SCORING  DPPONENTS  * SCORING  TD-RU-Pa-Ri Lambo  0 0 0 0  Fournette  10 9 1 0  Myers  0 0 0 0 0  Lewis  5 0 5 0  Lee  3 0 3 0  Bohanon  3 2 1 0  Cole  3 0 3 0  Mickens  3 0 2 1  Mickens  2 2 0 0  C. Grant  2 2 0 0  Lurns  1 0 0 2  Bortles  2 2 1 0  C. Grant  2 2 0 0  C. Grant  1 0 0 1  Tel. Smith  2 0 0 2  Tel. Smith  2 0 0 0  Campbell  1 0 0 1  Towner  Tel. Smith  1 0 0 1  Towner  Tel. Smith  1 0 0 1  Towner  Towner  Tel. Smith  1 0 0 1  Towner  Tel. Smith  1 0 0 1  Towner  Towne	8 3 Q2 Q3 Q4 OT PTS 113 104 113 3 417 168 81 73 3 266 E K-PAT FG S PTS 0 22/24 19/20 0 75 0 15/17 11/15 0 46 0 0 15/17 11/15 0 46 0 0 16 0 0 0 16 0 0 0 16 0 0 0 16 0 0 0 0 16 0 0 0 0 16 0	Lee McCaffrey TM Westbrook Cole C. Grant TEAM OPPONENTS * KICKOFF RETURNS C. Grant Cole Mickens Bohanon Myrick TEAM OPPONENTS * FIELD GOALS Lambo Myers TEAM OPPONENTS Lambo ()()()()()()()()()()()()()()()()()()()	5 6 13 2.6 7 0 1 4 0 0.0 0 0 0 1 0 19 19.0 19 0 0 1 0 0 0 0 6 6 0 35 30 325 9.3 72 1 30 25 228 7.6 46 0  No. Yds Avg Long TD 19 473 24.9 68 0 2 26 13.0 14 0 2 20 10.0 20 0 1 14 14.0 14 0 1 18 18.0 18 0 25 551 22.0 68 0 40 817 20.4 103t 1 1-19 20-29 30-39 40-49 50+ 0/ 0 2/ 2 11/11 4/ 5 2/ 2 0/ 0 4/ 4 2/ 3 5/ 5 0/ 3 0/ 0 6/ 6 13/14 9/10 2/ 5 0/ 0 9/ 9 4/ 5 6/ 7 3/ 3 ((42G,33G) (32G,56G,25G) (34G,(43G) (30G,33G,39G) (38G,51G,32G)  9N,38G) (43G) (23G,45G,29G) (30G,,41G,54N) () () () () () () () () () () () () ()
Passing Returns  * SCORE BY PERIODS  * SCORING  DPPONENTS  * SCORING  TD-RU-Pa-Ri Lambo  0 0 0 0  Fournette  10 9 1 0  Myers  0 0 0 0 0  Lewis  5 0 5 0  Lee  3 0 3 0  Bohanon  3 2 1 0  Cole  3 0 3 0  Mickens  3 0 2 1  Mickens  2 2 0 0  C. Grant  2 2 0 0  Lurns  1 0 0 2  Bortles  2 2 1 0  C. Grant  2 2 0 0  C. Grant  1 0 0 1  Tel. Smith  2 0 0 2  Tel. Smith  2 0 0 0  Campbell  1 0 0 1  Towner  Tel. Smith  1 0 0 1  Towner  Tel. Smith  1 0 0 1  Towner  Towner  Tel. Smith  1 0 0 1  Towner  Tel. Smith  1 0 0 1  Towner  Towne	8 3 Q2 Q3 Q4 OT PTS 113 104 113 3 417 168 81 73 3 266 E K-PAT FG S PTS 0 22/24 19/20 0 75 0 15/17 11/15 0 46 0 0 15/17 11/15 0 46 0 0 16 0 0 0 16 0 0 0 16 0 0 0 16 0 0 0 0 16 0 0 0 0 16 0	Lee McCaffrey TM Westbrook Cole C. Grant TEAM OPPONENTS * KICKOFF RETURNS C. Grant Cole Mickens Bohanon Myrick TEAM OPPONENTS * FIELD GOALS Lambo Myers TEAM OPPONENTS Lambo ()()()()()()()()()()()()()()()()()()()	5 6 13 2.6 7 0 1 4 0 0.0 0 0 0 1 0 19 19.0 19 0 0 1 0 0 0 0 6 6 0 35 30 325 9.3 72 1 30 25 228 7.6 46 0  No. Yds Avg Long TD 19 473 24.9 68 0 2 26 13.0 14 0 2 20 10.0 20 0 1 14 14.0 14 0 1 18 18.0 18 0 25 551 22.0 68 0 40 817 20.4 103t 1  1-19 20-29 30-39 40-49 50+ 0/ 0 2/ 2 11/11 4/ 5 2/ 2 0/ 0 4/ 4 2/ 3 5/ 5 0/ 3 0/ 0 6/ 6 13/14 9/10 2/ 5 0/ 0 9/ 9 4/ 5 6/ 7 3/ 3 () (42G,33G) (32G,56G,25G) (34G, (43G) (30G,23G,39G) (38G,51G,32G)  9N,38G) (43G) (23G,45G,29G) (30G, ,41G,54N) () () () () () () () () () () () (6G) () (45G,45N,26G,41G) (29G,34G, (50G) () (34G,42G,42G,42G,48G,57G) (27G) 25G,39G,38G) , Lee, Lewis, TM 3-6, OPP 1-1 4.5, Ngakoue 12, Fowler 8, LG 2, Dareus TM 1, Jack 2, 1.5, McCray 1.5, Posluszny 1.5,
Passing Returns  * SCORE BY PERIODS  * SCORE BY PERIODS  * SCORING  * SCORING  * SCORING  * SCORING  * TD-Ru-Pa-Ri Lambo  0 0 0 0  Fournette  10 9 1 0  Myers  0 0 0 0 0  Lewis  5 0 5 0  Lee  3 0 3 0  Bohanon  3 2 1 0  Cole  3 0 3 0  Bohanon  2 1 0  Mickens  3 0 2 1  Bortles  2 2 0 0  Co. Grant  2 2 0 0  Hurns  2 0 2 0  Tel. Smith  2 0 0 0  Tel. Smith  3 0 1 0  Tel. Smith  4 0 0 1  Tel. Smith  5 0 5 0  Tel. Smith  7 1 0 0 1  Tel. Smith  7 2 0 0 0  Tel. Smith  7 3 0 0 0  Tel. Smith  7 4 1 0 0 1  Tel. Smith  7 5 7 7 8 2 1  Tel. Smith  7 1 8 2 1  Tel. Smi	8 3 Q2 Q3 Q4 OT PTS 113 104 113 3 417 68 81 73 3 266 E K-PAT FG S PTS 0 22/24 19/20 0 75 0 15/17 11/15 0 46 0 0 15/17 11/15 0 46 0 0 16 0 0 17 0 0 18 0 0 0 18 0 0 0 18 0 0 0 18 0 0 0 0 18 0 0 0 0 0 0 0 0 0 0 0 0 0 0 0 0 0 0 0	Lee McCaffrey TM  Westbrook Cole C. Grant TEAM OPPONENTS * KICKOFF RETURNS C. Grant Cole Mickens Bohanon Myrick TEAM OPPONENTS * FIELD GOALS Lambo Myers Lambo ()()()()()() 30G)(38G,41N,39G) (38G)(45G)(41G) Myers: (38G)(45G)(41G) Myers: (42G,25G,3 52N,22G)(47G)(54N OPP: ()(40G,41G,2 20G)(56G,29G)()() (38N,28G)()(27G)( (38N,28G)()(27G)()(27G)( (38N,28G)()(27	5 6 13 2.6 7 0 1 4 0 0.0 0 0 0 1 0 19 19.0 19 0 0 1 0 0 0 0 6 6 0 35 30 325 9.3 72 1 30 25 228 7.6 46 0  No. Yds Avg Long TD 19 473 24.9 68 0 2 26 13.0 14 0 2 20 10.0 20 0 1 14 14.0 14 0 1 18 18.0 18 0 25 551 22.0 68 0 40 817 20.4 103t 1  1-19 20-29 30-39 40-49 50+ 0/ 0 2/ 2 11/11 4/ 5 2/ 2 0/ 0 4/ 4 2/ 3 5/ 5 0/ 3 0/ 0 6/ 6 13/14 9/10 2/ 5 0/ 0 9/ 9 4/ 5 6/ 7 3/ 3 () (42G,33G) (32G,56G,25G) (34G, (43G) (30G,23G,39G) (38G,51G,32G)  9N,38G) (43G) (23G,45G,29G) (30G, ,41G,54N) () () () () () () () () () () () (6G) () (45G,45N,26G,41G) (29G,34G, (50G) () (34G,42G,42G,42G,43G,57G) (27G) 25G,39G,38G) , Lee, Lewis, TM 3-6, OPP 1-1 4.5, Ngakoue 12, Fowler 8, LG 2, Dareus TM 1, Jack 2, 1.5, McCray 1.5, Posluszny 1.5, Tel. Smith 1, Brown 0.5, TM 55, OPP 24 vory 2/2, Yeldon 2/1, C. Grant 1/1, Lee
Passing Returns  * SCORE BY PERIODS Q1 TEAM OPPONENTS * SCORING TD-Ru-Pa-Ri Lambo 0 0 0 0 Fournette 10 9 1 0 Myers 0 0 0 0 0 Lewis 5 0 5 0 Lee 3 0 3 0 Bohanon 3 2 1 0 Cole 3 0 3 0 Mickens 3 0 2 1 Bortles 2 2 0 0 C. Grant 2 2 0 0 Hurns 2 0 2 0 Tvory 2 1 1 1 Tel. Smith 2 0 0 2 Tvory 2 1 1 0 Tel. Smith 2 0 0 2 Tel. Smith 2 0 0 2 Tel. Smith 1 0 0 1 Tel. Smith 1 0 1 0 Tel. Smith 1 0 0 Tel. Smith 1 0 0 0 Tel. Smith 1	8 3 Q2 Q3 Q4 OT PTS 113 104 113 3 417 168 81 73 3 268 t K-PAT FG S PTS 0 2 2 2 4 19/20 0 75 0 0 0 60 0 15/17 11/15 0 48 0 0 2 0 0 0 16 0 0 15/17 11/15 0 18 0 0 12 0	Lee McCaffrey TM Westbrook Cole C. Grant TEAM OPPONENTS * KICKOFF RETURNS C. Grant Cole Mickens Bohanon Myrick TEAM OPPONENTS * FIELD GOALS Lambo Myers TEAM OPPONENTS Lambo ()()()()()()() 30G)(38G,41N,39G) (38G)(45G)(41G) Myers: (42G,25G,3 52N,22G)(47G)(54N OPP: ()(40G,41G,2 62G)(56G,29G)()()(38N,28G)()(27G)(.64N OPP: ()(40G,41G,2 62G)(56G,29G)()()(38N,28G)(0,27G)(.64N OPP: ()(40G,41G,2 62G)(56G,29G)()()()(38N,28G)(0,27G)(.64N OPP: ()(40G,41G,2 62G)(56G,29G)()()()(38N,28G)(.64N OPP: ()(40G,41G,2 62G)(56G,29G)()()()(38N,28G)(.64N OPP: ()(40G,41G,2 63G)(.64G,29G)(.7G)(.64N OPP: ()(40G,41G,2 63G)(.7G)(.7G)(.7G)(.7G)(.7G)(.7G)(.7G)(.7	5 6 13 2.6 7 0 1 4 0 0.0 0 0 0 1 0 19 19.0 19 0 0 1 0 0 0 0 6 6 0 35 30 325 9.3 72 1 30 25 228 7.6 46 0  No. Yds Avg Long TD 19 473 24.9 68 0 2 26 13.0 14 0 2 20 10.0 20 0 1 14 14.0 14 0 1 18 18.0 18 0 25 551 22.0 68 0 40 817 20.4 103t 1 1-19 20-29 30-39 40-49 50+ 0/ 0 2/ 2 11/11 4/ 5 2/ 2 0/ 0 4/ 4 2/ 3 5/ 5 0/ 3 0/ 0 6/ 6 13/14 9/10 2/ 5 0/ 0 9/ 9 4/ 5 6/ 7 3/ 3 () (42G,33G) (32G,56G,25G) (34G, (43G) (30G,23G,39G) (38G,51G,32G) 9N,38G) (43G) (23G,45G,29G) (30G, ,41G,54N) () () () () () () () () () () () () ()
Passing Returns  * SCORE BY PERIODS  * SCORING  DPPONENTS  * SCORING  TD-RU-Pa-Ri Lambo  0 0 0 0 0 Fournette  10 9 1 0 Myers  0 0 0 0 0 Lewis  5 0 5 0 Lee  3 0 3 0 Bohanon  3 2 1 0 Cole  3 0 3 0 3 Mickens  3 0 2 1 Bortles  C. Grant  2 2 0 0 C. Grant  7 2 1 1 0 Tel. Smith  7 2 0 0 0 Tel. Smith  8 1 0 0 1 Tel. Smith  9 1 0 0 1 Tel. Smith  1 0 0 1	8 3 Q2 Q3 Q4 OT PTS 113 104 113 3 417 168 81 73 3 266 t K-PAT FG S PTS 0 22/24 19/20 0 75 0 0 0 0 0 0 15/17 11/15 0 48 0 0 2 0 0 18 0 0 12 0 0 0 18 0 0 12 0 0 12 0 0 12 0 0 12 0 0 12 0 0 0 0 0 0 0 0 0 0 0 0 0 0 0 0 0 0 0	Lee McCaffrey TM  Westbrook Cole C. Grant TEAM OPPONENTS  * KICKOFF RETURNS C. Grant Cole Mickens Bohanon Myrick TEAM OPPONENTS  * FIELD GOALS Lambo Myers TEAM OPPONENTS Lambo () () () () () () () () () () () () ()	5 6 13 2.6 7 0 1 4 0 0.0 0 0 0 1 0 19 19.0 19 0 0 1 0 0 0 0 6 6 0 35 30 325 9.3 72 1 30 25 228 7.6 46 0  No. Yds Avg Long TD 19 473 24.9 68 0 2 26 13.0 14 0 2 20 10.0 20 0 1 14 14.0 14 0 1 18 18.0 18 0 25 551 22.0 68 0 40 817 20.4 103t 1  1-19 20-29 30-39 40-49 50+ 0/0 0 2/2 11/11 4/5 2/2 0/0 4/4 2/3 5/5 0/3 0/0 6/6 13/14 9/10 2/5 0/0 9/9 4/5 6/7 3/3 ((42G,33G)(32G,56G,25G)(34G,(43G)(30G,23G,39G)(38G,51G,32G)  9N,38G)(43G)(23G,45G,29G)(30G,,41G,54N)()()()()()()()()()()()()()()()()()()(
Passing Returns  * SCORE BY PERIODS Q1 TEAM OPPONENTS * SCORING TD-Ru-Pa-Ri Lambo 0 0 0 0 Fournette 10 9 1 0 Myers 0 0 0 0 0 Lewis 5 0 5 0 Lee 3 0 3 0 Bohanon 3 2 1 0 Cole 3 0 3 0 Mickens 3 0 2 1 Bortles 2 2 0 0 C. Grant 2 2 0 0 Hurns 2 0 2 0 Tvory 2 1 1 1 Tel. Smith 2 0 0 2 Tvory 2 1 1 0 Tel. Smith 2 0 0 2 Tel. Smith 2 0 0 2 Tel. Smith 1 0 0 1 Tel. Smith 1 0 1 0 Tel. Smith 1 0 0 Tel. Smith 1 0 0 0 Tel. Smith 1	8 3 Q2 Q3 Q4 OT PTS 113 104 113 3 417 168 81 73 3 268 t K-PAT FG S PTS 0 2 2 2 4 19/20 0 75 0 0 0 60 0 15/17 11/15 0 48 0 0 2 0 0 0 16 0 0 15/17 11/15 0 18 0 0 12 0	Lee McCaffrey TM  Westbrook Cole C. Grant TEAM OPPONENTS * KICKOFF RETURNS C. Grant Cole Mickens Bohanon Myrick TEAM OPPONENTS * FIELD GOALS Lambo Myers TEAM OPPONENTS Lambo: () () () () () () () (380,410,396) (386) (456) (416) Myers: (426,256,3520,226) (476) (540,416,226) (566,296) () () (380,286) () (276) () (2-Pt Conv: Koyack SACKS: Campbell 1 Jackson 8, Dareus Ankou 1.5, Church Day TM 1, Jones 1 Fournette 2/0, I	5 6 13 2.6 7 0 1 4 0 0.0 0 0 0 1 0 19 19.0 19 0 0 1 0 0 0 0 6 6 0 35 30 325 9.3 72 1 30 25 228 7.6 46 0  No. Yds Avg Long TD 19 473 24.9 68 0 2 26 13.0 14 0 2 20 10.0 20 0 1 14 14.0 14 0 1 18 18.0 18 0 25 551 22.0 68 0 40 817 20.4 103t 1  1-19 20-29 30-39 40-49 50+ 0/ 0 2/ 2 11/11 4/ 5 2/ 2 0/ 0 4/ 4 2/ 3 5/ 5 0/ 3 0/ 0 6/ 6 13/14 9/10 2/ 5 0/ 0 9/ 9 4/ 5 6/ 7 3/ 3 () (42G,33G) (32G,56G,25G) (34G, (43G) (30G,23G,39G) (38G,51G,32G)  9N,38G) (43G) (23G,45G,29G) (30G, ,41G,54N) () () () () () () () () () () (6G) () (45G,45N,26G,41G) (29G,34G, (50G) (1) (34G,42G,48G,57G) (27G) 25G,39G,38G) , Lee, Lewis, TM 3-6, OPP 1-1 4.5, Ngakoue 12, Fowler 8, LG 2, Dareus TM 1, Jack 2, 1.5, McCray 1.5, Posluszny 1.5, , Tel. Smith 1, Brown 0.5, TM 55, OPP 24 vory 2/2, Yeldon 2/1, C. Grant 1/1, Lee  Int Int% Long Sack/Lost Rating 13 2.5 75t 24/ 123 84.7 0 0.0 0/ 0 39.6
Passing Returns  * SCORE BY PERIODS  PTEAM  OPPONENTS  * SCORING  Lambo  Fournette  In 9 1 0 0 0 0 0 0 0 0 0 0 0 0 0 0 0 0 0 0	8	Lee McCaffrey TM  Westbrook Cole C. Grant TEAM OPPONENTS * KICKOFF RETURNS C. Grant Cole Mickens Bohanon Myrick TEAM OPPONENTS * FIELD GOALS Lambo Myers TEAM OPPONENTS Lambo: () () () () () () 30G) (38G, 41N, 39G) 30G) (38G, 41N, 39G) Myers: (42G, 25G, 35ZN, 22G) (47G) (54N OPPONENTS Lambo: () () () () () () () () () () () () ()	5 6 13 2.6 7 0 1 4 0 0.0 0 0 0 1 0 19 19.0 19 0 0 1 0 0 0 0 6 6 0 35 30 325 9.3 72 1 30 25 228 7.6 46 0  No. Yds Avg Long TD 19 473 24.9 68 0 2 26 13.0 14 0 2 20 10.0 20 0 1 14 14.0 14 0 1 18 18.0 18 0 25 551 22.0 68 0 40 817 20.4 103t 1 1-19 20-29 30-39 40-49 50+ 0/ 0 2/ 2 11/11 4/ 5 2/ 2 0/ 0 4/ 4 2/ 3 5/ 5 0/ 3 0/ 0 6/ 6 13/14 9/10 2/ 5 0/ 0 9/ 9 4/ 5 6/ 7 3/ 3 ((42G,33G) (32G,56G,25G) (34G,(43G) (30G,23G,39G) (38G,51G,32G)  9N,38G) (43G) (23G,45G,29G) (30G,,41G,54N) () () () () () () () () () () () () ()
Passing Returns  * SCORE BY PERIODS  * SCORING  DPPONENTS  * SCORING  Lambo  0 0 0 0 0  Fournette  10 9 1 0  Myers  0 0 0 0 0  Lewis  5 0 5 0  Lee  3 0 3 0  Mickens  3 0 2 1  Bohanon  3 2 1 0  Cole  3 0 3 0  Mickens  2 2 0 0  C. Grant  2 2 0 0  C. Grant  2 2 0 0  Livory  1 1 0  Tell. Smith  Yeldon  2 2 0 0  Campbell  Church  1 0 0 1  Fowler  1 0 0 1  Strong LG  Strong TM  Westbrook  Colvin  Westbrook  Colvin  Westbrook  TEAM  47 18 21  OPPONENTS  29 9 17 3  FUM/LOST: Bortles  Bortles  Henne  Lee  Nortman  TEAM	8 3 Q2 Q3 Q4 OT PTS 113 104 113 3 417 168 81 73 3 266 t K-PAT FG S PTS 0 22/24 19/20 0 75 0 0 0 60 0 15/17 11/15 0 48 0 0 22 0 0 15/17 11/15 0 18 0 0 12 0 0 16 0 1 5/17 11/15 0 18 0 0 12 0 0 16 0 1 0 16 0 0 16 0 1 0 16 0 0 16	Lee McCaffrey TM Westbrook Cole C. Grant TEAM OPPONENTS * KICKOFF RETURNS C. Grant Cole Mickens Bohanon Myrick TEAM OPPONENTS * FIELD GOALS Lambo Myers TEAM OPPONENTS Lambo ()()()()()()()() 30G)(38G,41N,39G) (38G)(45G)(41G) Myers: (42G,25G,3 52N,22G)(47G)(54N OPP: ()(40G,41G,2 20G)(56G,29G)()() (38N,28G)()(27G)( 2-Pt Conv: Koyack SACKS: Campbell 1 Jackson 8, Dareus Ankou 1.5, Church Day TM 1, Jones 1 Jackson 8, Dareus Ankou 1.5, Church Day TM 1, Jones 1 Jackson 8, Dareus Ankou 1.5, Church Day TM 1, Jones 1 Jackson 8, Dareus Ankou 1.5, Church Day TM 1, Jones 1 Jackson 8, Dareus Ankou 1.5, Church Day TM 1, Jones 1 Jackson 8, Dareus Ankou 0.00 Day TM 1, Jones 1 Jon	5 6 13 2.6 7 0 1 4 0 0.0 0 0 0 1 0 19 19.0 19 0 0 1 0 0 0 0 6 6 0 35 30 325 9.3 72 1 30 25 228 7.6 46 0  No. Yds Avg Long TD 19 473 24.9 68 0 2 26 13.0 14 0 2 20 10.0 20 0 1 14 14.0 14 0 1 18 18.0 18 0 25 551 22.0 68 0 40 817 20.4 103t 1  1-19 20-29 30-39 40-49 50+ 0/ 0 2/ 2 11/11 4/ 5 2/ 2 0/ 0 4/ 4 2/ 3 5/ 5 0/ 3 0/ 0 6/ 6 13/14 9/10 2/ 5 0/ 0 9/ 9 4/ 5 6/ 7 3/ 3 () (42G,33G) (33G,56G,25G) (34G,(43G) (30G,23G,39G) (38G,51G,32G)  9N,38G) (43G) (23G,45G,29G) (30G,,41G,54N) () () () () () () () () () () (6G) () (45G,45N,26G,41G) (29G,34G,(50G) () (34G,42G,48G,57G) (27G) 25G,39G,38G) , Lee, Lewis, TM 3-6, OPP 1-1 4.5, Ngakoue 12, Fowler 8, LG 2, Dareus TM 1, Jack 2, 1.5, McCray 1.5, Posluszny 1.5, , Tel. Smith 1, Brown 0.5, TM 55, OPP 24 vory 2/2, Yeldon 2/1, C. Grant 1/1, Lee  Int Int% Long Sack/Lost Rating 13 2.5 75t 24/ 123 84.7 0 0.0 0/ 0 39.6 0 0.0 0/ 0 39.6 0 0.0 29 0/ 0 118.8 13 2.5 75t 24/ 123 84.4
Passing Returns  * SCORE BY PERIODS Q1 TEAM OPPONENTS * SCORING TD-RU-Pa-Ri Lambo 0 0 0 0 0 Fournette 10 9 1 0 Myers 0 0 0 0 0 Lewis 5 0 5 0 Lee 3 0 3 0 Bohanon 3 2 1 0 Cole 3 0 3 0 Mickens 3 0 2 1 Bortles 2 2 0 0 C. Grant 2 2 0 0 Hurns 2 0 2 0 C. Grant 2 2 0 0 Hurns 2 0 2 0 C. Grant 2 0 0 0 Tvory 1 1 0 0 1 Tvory 2 1 1 0 Tvory 2 1 1 0 Tvory 2 1 1 0 Tvory 1 0 0 Tvory 1 0 0 Tvory 1 0 0 0 Tvory 1 0	8 3 Q2 Q3 Q4 OT PTS 113 104 113 3 417 168 81 73 3 266 t K-PAT FG S PTS 0 22/24 19/20 0 75 0 0 60 0 15/17 11/15 0 48 0 0 20 0 15/17 11/15 0 16 0 0 16 0 1 5/17 11/15 0 16 0 0 0 16 0 0 0 0 16 0 0 0 0 16 0 0 0 0 16 0 0 0 0 16 0 0 0 0 0 16 0 0 0 0 0 16 0 0 0 0 0 0 16 0 0 0 0 0 0 0 16 0 0 0 0 0 0 0 0 0 0 0 0 0 0 0 0 0 0 0	Lee McCaffrey TM Westbrook Cole C. Grant TEAM OPPONENTS * KICKOFF RETURNS C. Grant Cole Mickens Bohanon Myrick TEAM OPPONENTS * FIELD GOALS Lambo Myers TEAM OPPONENTS Lambo ()()()()()()()() 30G)(38G,41N,39G) (38G)(45G)(41G) Myers: (42G,25G,3 52N,22G)(47G)(54N OPP: ()(40G,41G,2 20G)(56G,29G)()() (38N,28G)()(27G)( 2-Pt Conv: Koyack SACKS: Campbell 1 Jackson 8, Dareus Ankou 1.5, Church Day TM 1, Jones 1 Jackson 8, Dareus Ankou 1.5, Church Day TM 1, Jones 1 Jackson 8, Dareus Ankou 1.5, Church Day TM 1, Jones 1 Jackson 8, Dareus Ankou 1.5, Church Day TM 1, Jones 1 Jackson 8, Dareus Ankou 1.5, Church Day TM 1, Jones 1 Jackson 8, Dareus Ankou 0.00 Day TM 1, Jones 1 Jon	5 6 13 2.6 7 0 1 4 0 0.0 0 0 0 1 0 19 19.0 19 0 0 1 0 0 0 0 6 6 0 35 30 325 9.3 72 1 30 25 228 7.6 46 0  No. Yds Avg Long TD 19 473 24.9 68 0 2 26 13.0 14 0 2 20 10.0 20 0 1 14 14.0 14 0 1 18 18.0 18 0 25 551 22.0 68 0 40 817 20.4 103t 1  1-19 20-29 30-39 40-49 50+ 0/ 0 2/ 2 11/11 4/ 5 2/ 2 0/ 0 4/ 4 2/ 3 5/ 5 0/ 3 0/ 0 6/ 6 13/14 9/10 2/ 5 0/ 0 9/ 9 4/ 5 6/ 7 3/ 3 () (42G,33G) (33G,56G,25G) (34G,(43G) (30G,23G,39G) (38G,51G,32G)  9N,38G) (43G) (23G,45G,29G) (30G,,41G,54N) () () () () () () () () () () (6G) () (45G,45N,26G,41G) (29G,34G,(50G) () (34G,42G,48G,57G) (27G) 25G,39G,38G) , Lee, Lewis, TM 3-6, OPP 1-1 4.5, Ngakoue 12, Fowler 8, LG 2, Dareus TM 1, Jack 2, 1.5, McCray 1.5, Posluszny 1.5, , Tel. Smith 1, Brown 0.5, TM 55, OPP 24 vory 2/2, Yeldon 2/1, C. Grant 1/1, Lee  Int Int% Long Sack/Lost Rating 13 2.5 75t 24/ 123 84.7 0 0.0 0/ 0 39.6 0 0.0 0/ 0 39.6 0 0.0 29 0/ 0 118.8 13 2.5 75t 24/ 123 84.4

## **2017 POSTSEASON STATISTICS**

## JACKSONVILLE JAGUARS / WEEK 20 / THROUGH SUNDAY, JANUARY 21, 2018 / POSTSEASON

WON 2, LOST 1			* RUSHING	No. Yds Avg Long TD
01/07 W 10- 3	Buffalo	•	Fournette	70 242 3.5 18t 4
01/14 W 45-42	at Pittsburgh	64 <b>,</b> 524	Bortles	17 121 7.1 20 0
01/21 L 20-24	at New England	65 <b>,</b> 878	Yeldon	10 45 4.5 12 1
	Jax	Opp.	C. Grant	2 5 2.5 3 0
TOTAL FIRST DOWN:	S 59	70	Lee	1 5 5.0 5 0
Rushing	24	15	Ivory	1 2 2.0 2 0
Passing	34	47	TEAM	101 420 4.2 20 5
Penalty	1	8	OPPONENTS	69 259 3.8 25 2
3rd Down: Made		17/46	* RECEIVING	No. Yds Avg Long TD
3rd Down Pct.	39.0	37.0	Hurns	7 92 13.1 27 0
4th Down: Made		6/8	Westbrook	7 85 12.1 29 0
4th Down Pct.	66.7	75.0	Lee	7 69 9.9 18 0
		29:33		7 44 6.3 12 0
POSSESSION AVG.	30:27		Fournette	
TOTAL NET YARDS	982	1152	Yeldon	5 63 12.6 40 0
Avg. Per Game	327.3	384.0	Lewis	4 21 5.3 16 1
Total Plays	191	213	Cole	3 82 27.3 45 0
Avg. Per Play	5.1	5.4	C. Grant	3 59 19.7 24 0
NET YARDS RUSHING	G 420	259	Bohanon	2 34 17.0 20 1
Avg. Per Game	140.0	86.3	O'Shaughnessy	2 23 11.5 19 0
Total Rushes	101	69	Koyack	2 22 11.0 21 1
NET YARDS PASSING	G 562	893	TEAM	49 594 12.1 45 3
Avg. Per Game	187.3	297.7	OPPONENTS	82 927 11.3 43t 7
Sacked/Yards Lo	ost 5/32	7/34	* INTERCEPTIONS	No. Yds Avg Long TD
Gross Yards	594	927	Ramsey	1 2 2.0 2 0
Att./Completion		137/82	Colvin	1 0 0.0 0 0
Completion Pct		59.9	Jack	1 0 0.0 0 0
Had Intercepted		3	TEAM	3 2 0.7 2 0
PUNTS/AVERAGE	19/41.3	16/42.3	OPPONENTS	0 0 0
NET PUNTING AVG.	19/38.9	16/39.6	* PUNTING	No. Yds Avg Net TB In Lg B
PENALTIES/YARDS	14/172	10/39.0	Nortman	19 785 41.3 38.9 0 10 62 0
FUMBLES/BALL LOS!		3/2	TEAM	
TOUCHDOWNS	9	9	OPPONENTS	
Rushing	5	2	* PUNT RETURNS	Ret FC Yds Avg Long TD
Passing	3	7	Mickens	1 3 0 0.0 0 0
Returns	1	0	Westbrook	1 4 2 2.0 2 0
* SCORE BY PERIO	~ ~ ~			2 7 2 1.0 2 0
TEAM	14 31 10		OPPONENTS	7 7 46 6.6 20 0
OPPONENTS	3 24 7		* KICKOFF RETURNS	No. Yds Avg Long TD
	D-Ru-Pa-Rt K-PA7	FG S PTS	C. Grant	4 85 21.3 25 0
Fournette	4 4 0 0	0 24	Cole	1 3 3.0 3 0
Lambo (	0 0 0 9/9	4/4021	TEAM	5 88 17.6 25 0
Bohanon	1 0 1 0	0 6	OPPONENTS	7 148 21.1 34 0
Koyack	1 0 1 0	0 6	* FIELD GOALS	1-19 20-29 30-39 40-49 50+
Lewis	1 0 1 0	0 6	Lambo	0/0 0/0 0/0 3/3 1/1
Tel. Smith	1 0 0 1		TEAM	0/0 0/0 0/0 3/3 1/1
Yeldon	1 1 0 0	0 6	OPPONENTS	0/0 0/0 2/2 0/0 0/0
			Lambo: (44G) (45G) (	
			TM: (44G) (45G) (54G	
2-Pt Conv: TM 0-0		2, 2 0 03	OPP: (31G) () (31G)	,, 100,
SACKS: Dareus LG	•	Fowler 2	011. (310) () (310)	
Jack 1, Jackson				
FUM/LOST: Bortle				
10M/HODI. BOICIE:	2 1/0, LITCVEILS 1	. / 🗸		
* DACCINC	7++ O-	n Vda C	Yds/Att TD TD% I	Int Int% Long Sack/Lost Rating
* PASSING				3
Bortles	85	49 594 57.		
TEAM	85	49 594 57.		
OPPONENTS	137	82 927 59.	9 6.77 7 5.1	3 2.2 43t 7/ 34 88.1

2018 JACKSONVILLE JAGUARS -

## **2017 DEFENSIVE STATISTICS**

					DEFEN:	SE.									CDEC	TAL T	EAMS		MISC.
PLAYER	Т	Α	TT	SK	YD	TFL	QH	INT	PD	FF	FR			Т	A	FF	FR	BL	T A FF FR
SMITH	76	26	102	1	1	12	2	3	5	1	2			0	0	0	0	1	0 0 0 0
JACK	66	24	90	2	11.5	5	5	0	3	0	1			0	0	0	0	0	0 0 0 0
CHURCH	56	16	72	1.5	8.5	2	3	4	8	0	0			2	0	0	0	0	0 0 0 0
CAMPBELL	47	20	67	14.5	96	14	30	0	3	3	1			0	0	0	0	0	0 0 0 0
GIPSON	53	11	64	0	0	4	0	4	7	0	1			0	0	0	0	0	0 0 0 0
RAMSEY POSLUSZNY	52 42	11 18	63 60	0 1.5	0 6	2 6	0 2	4 0	17 2	0	0 0			0 1	0	0	0	0	$ \begin{array}{cccccccccccccccccccccccccccccccccccc$
BOUYE	53	3	56	0	0	0	0	6	18	0	0			0	0	0	0	0	0 0 0 0
COLVIN	37	7	44	0	0	4	1	0	5	0	1			1	0	0	0	0	0 0 0 0
JACKSON	30	9	39	8	64	10	11	0	3	4	0			0	0	0	0	0	0 0 0 0
JONES	24	7	31	1	7	1	3	0	6	1	1			0	0	0	0	0	0 0 0 0
NGAKOUE	24	6	30	12	85	10	23	0	0	6	2			0	0	0	0	0	0 0 0 0
DAREUS	19	2	21	1	4	1	2	0	0	0	0			0	0	0	0	0	0 0 0 0
FOWLER	18	3	21	8	49	7	10	0	0	2	2			0	0	0	0	0	0 0 0 0
SM00T	11	4	15	0	0	2	5	0	0	0	0			3	2	0	0	0	0 0 0 0
ANKOU BROWN	8	7	15	1.5	8	1	2	0	0	0	0			0	0	0	0	0	0 0 0 0
PATMON	7 2	3 2	10 4	0.5 0	3 0	0	1 0	0	0	0	0 0			4 0	1 0	0	0	0	$ \begin{array}{cccccccccccccccccccccccccccccccccccc$
WILSON	3	0	3	0	0	0	0	0	0	0	0			7	1	0	1	0	0 0 0 0
THOMPSON	2	1	3	0	0	0	0	0	0	0	0			7	2	0	0	0	0 0 0 0
McCRAY	1	2	3	1.5	7	1	3	0	1	0	0			6	3	0	0	0	0 0 0 0
DAY	1	2	3	1	6	1	2	0	1	0	0			0	0	0	0	0	0 0 0 0
BENNETT	1	0	1	0	0	0	0	0	1	0	0			0	0	0	0	0	0 0 0 0
PAYNE	0	1	1	0	0	0	0	0	0	0	0			10	2	0	0	0	0 0 0 0
MYRICK	0	0	0	0	0	0	0	0	1	0	0			0	0	0	0	1	0 0 0 0
BENN	0	0	0	0	0	0	0	0	0	0	0			3	0	0	0	0	0 0 0 0
O'SHAUGHNESSY GRANT	0	0	0	0	0	0	0	0	0	0	0 0			2	2 1	0	0	0	$\begin{array}{cccccccccccccccccccccccccccccccccccc$
MICKENS	0	0	0	0	0	0	0	0	0	0	0			3	0	0	2	0	0 0 0 0
COLE	0	0	0	0	0	0	0	0	0	0	0			1	0	0	0	0	1 0 0 0
BOHANON	0	0	0	0	0	0	0	0	0	0	0			2	0	0	0	0	0 0 0 0
PINKARD	0	0	0	0	0	0	0	0	0	0	0			1	0	0	0	0	0 0 0 0
PITTS	0	0	0	0	0	0	0	0	0	0	0			1	0	0	0	0	0 0 0 0
HURNS	0	0	0	0	0	0	0	0	0	0	0			0	0	0	0	0	2 0 0 0
LEE	0	0	0	0	0	0	0	0	0	0	0			0	0	0	0	0	2 0 0 0
OMAMEH	0	0	0	0	0	0	0	0	0	0	0			0	0	0	0	0	1 0 0 1
BORTLES FOURNETTE	0	0	0	0	0	0	0	0	0	0	0			0	0	0	0	0	$\begin{array}{cccccccccccccccccccccccccccccccccccc$
LINDER	0	0	0	0	0	0	0	0	0	0	0			0	0	0	0	0	1 0 0 0
PARNELL	0	0	0	0	0	0	0	0	0	0	0			0	0	0	0	0	1 0 0 0
SHATLEY	0	0	0	0	0	0	0	0	0	0	0			0	0	0	0	0	1 0 0 0
ROBINSON	0	0	0	0	0	0	0	0	0	0	0			0	0	0	0	0	0 0 0 1
WESTBROOK	0	0	0	0	0	0	0	0	0	0	0			0	0	0	0	0	0 0 0 1
YELDON	0	0	0	0	0	0	0	0	0	0	0			0	0	0	0	0	1 0 0 0
Team Totals			818	55	356		105		81		11			57	15	0	3	2	16 0 0 8
Opponent Totals		262	944	24	123	61	74					.VI E	LEAD	50	5	1	4	2	19 0 0 11 PD LEADERS
SACK LEA PLAYER		YD					PLAY		ECIA	L IEF	AMS TAC	.KLE A			BL				PLAYER PD
CAMPBELL	14.5						PAYN				10		0	0	0				BOUYE 18
NGAKOUE	12	85					McCF	MPSO RAY	N		7 6	2	0	0	0				RAMSEY 17
JACKSON FOWLER	8	64					WILS	ON			7	1	0	1	0				CHURCH 8
FOWLER JACK	8 2	49 11.5					BRO				4	1	0	0	0				GIPSON 7 JONES 6
ANKOU		8.5					SMO O'SH		INESS	Υ	2	2	0	0	0				SMITH 5
CHURCH		8.5					MICK	(ENS	200	•	3	0	0	2	0				COLVIN 5
McCRAY	1.5	7					BENI GRAI				3 2	0 1	0	0	0				CAMPBELL 3
POSLUSZNY JONES	1.5 1	6 7					CHUI	RCH			2	0	0	0	0				JACK 3 JACKSON 3
DAY	1	6					BOH.	ANON			2	0	0	0	0				POSLUSZNY 2
DAREUS	1	4					COLV				1	0	0	0	0				BENNETT 1
SMITH	1	1					PINK	ARD			1	0	0	0	0				DAY 1
BROWN Team Totals	0.5	3 <b>356</b>					PITT: PRYC				1 1	0	0	0	0				McCRAY 1 MYRICK 1
ream IVLats	20	250						JK LUSZN	ΙΥ		1	0	0	0	0				Team Totals 81
							HOLE	3A			0	1	0	0	0				
							MYR: SMIT				0	0	0	0	1 1				
								1 Tota	als		57			3	2				

**2018 JACKSONVILLE JAGUARS** 

## 2017 DEFENSIVE POSTSEASON STATISTICS

DEFENSE										SI	PECI	AL TI	EAMS			N	1ISC					
PLAYER	T	Α	TT	SK	YD	TFL	QH	INT	PD	FF	FR	T		Α	FF	FR	BL	T		Α	FF	FR
SMITH	31	4	35	0	0	0	0	0	3	1	1	0		0	0	0	0	0		0	0	0
JACK	16	3	19	1	7	2	2	1	3	1	1	0		0	0	0	0	0		0	0	0
BOUYE	14	2	16	0	0	1	0	0	1	0	0	0		0	0	0	0	0		0	0	0
CHURCH	10	3	13	0	0	2	0	0	0	0	0	0		0	0	0	0	0		0	0	0
CAMPBELL	7	4	11	0	0	0	4	0	0	0	0	0		0	0	0	0	0		0	0	0
DAREUS	8	2	10	2	12	4	2	0	0	0	0	0		0	0	0	0	0		0	0	0
JACKSON	6	2	8	1	8	3	4	0	1	0	0	0		0	0	0	0	0		0	0	0
RAMSEY	7	1	8	0	0	0	0	1	1	0	0	0		0	0	0	0	0		0	0	0
GIPSON	6	1	7	0	0	0	0	0	0	0	0	0		0	0	0	0	0		0	0	0
JONES	6	1	7	0	0	1	0	0	1	0	0	0		0	0	0	0	0		0	0	0
POSLUSZNY	5	1	6	0	0	0	0	0	1	0	0	0		0	0	0	0	0		0	0	0
FOWLER	5	0	5	2	4	2	3	0	1	0	0	0		0	0	0	0	0		0	0	0
NGAKOUE	3	1	4	1	3	1	3	0	1	1	0	0		0	0	0	0	0		0	0	0
COLVIN	2	1	3	0	0	0	0	1	1	0	0	0		0	0	0	0	0		0	0	0
BROWN	2	1	3	0	0	0	0	0	0	0	0	0		3	0	0	0	0		0	0	0
PATMON	1	0	1	0	0	0	0	0	1	0	0	1		0	0	0	0	0		0	0	0
WILSON	0	0	0	0	0	0	0	0	2	0	0	1		0	0	0	0	0		0	0	0
PAYNE	0	0	0	0	0	0	0	0	0	0	0	3		1	0	0	0	0		0	0	0
MYRICK	0	0	0	0	0	0	0	0	0	0	0	1		0	0	0	0	0		0	0	0
GRANT	0	0	0	0	0	0	0	0	0	0	0	3		0	0	0	0	0		0	0	0
McCRAY	0	0	0	0	0	0	0	0	0	0	0	0		3	0	0	0	0		0	0	0
THOMPSON	0	0	0	0	0	0	0	0	0	0	0	0		1	0	0	0	0		0	0	0
BORTLES	0	0	0	0	0	0	0	0	0	0	0	0		0	0	0	0	0		0	0	2
SM00T	0	0	0	0	0	0	2	0	0	0	0	1		0	0	0	0	0		0	0	0
PAYNE	0	0	0	0	0	0	0	0	0	0	0	3		1	0	0	0	0		0	0	0
FOURNETTE	0	0	0	0	0	0	0	0	0	0	0	0		0	0	0	0	0		0	0	1
ROBINSON	0	0	0	0	0	0	0	0	0	0	0	0		0	0	0	0	0		0	0	_1
Team Totals	129	27	156	7	34	16	20	3	17	3	2	12	2	9	0	0	0	0		0	0	4
Opponent Totals	130	61	191	5	32	12	16	0	12	2	0	6		2	0	0	0	2		0	0	0

SACK LEADERS								
PLAYER	SK	YD						
DAREUS	2	12						
FOWLER	2	4						
JACK	1	7						
JACKSON	1	8						
NGAKOUE	11	3						
Team Totals	7	34						

SPECIAL TEAMS TACKLE LEADERS										
PLAYER	T_	Α	FF	FR	BL					
PAYNE	3	1	0	0	0					
GRANT	3	0	0	0	0					
BROWN	0	3	0	0	0					
McCRAY	0	3	0	0	0					
PATMON	1	0	0	0	0					
SM00T	1	0	0	0	0					
WILSON	1	0	0	0	0					
MYRICK	1	0	0	0	0					
THOMPSON	0	1	0	0	0					
Team Totals	10	2	Λ	Λ	Λ					

PD LEADERS				
PLAYER	PD			
JACK	3			
SMITH	3			
WILSON	2			
BOUYE	1			
COLVIN	1			
JACKSON	1			
FOWLER	1			
JONES	1			
NGAKOUE	1			
PATMON	1			
POSLUSZNY	1			
RAMSEY	_1			
Team Totals	17			

## 2017 SCORING DRIVES

		POSS.		NET	HOW	
OPPONENT 9/10 at HOU	PLAYS 8 10	2:52 5:14	QUARTER 1 2	<b>YARDS</b> 51 77	ACQUIRED  Kickoff Punt	SCORING PLAY K Jason Myers 42-yard FG K Jason Myers 25-yard FG
	9 10 4	5:29 4:55 0:20	2 3 4	53 75 7	Fumble Kickoff INT	RB <b>Leonard Fournette</b> 1-yard rush FB <b>Tommy Bohanon</b> 1-yard pass from QB <b>Blake Bortles</b> K <b>Jason Myers</b> 38-yard FG
9/17 vs. TEN	12 6 6	6:01 2:45 2:03	1 4 4	51 75 77	Punt Kickoff Kickoff	K <b>Jason Myers</b> 43-yard FG RB <b>Leonard Fournette</b> 1-yard rush WR <b>Allen Hurns</b> 1-yard pass from QB <b>Blake Bortles</b>
9/24 vs. BAL	9 7 10	4:27 3:53 6:16	1 1 2	58 80 34	Punt Punt Punt	K Jason Myers 23-yard FG TE Marcedes Lewis 17-yard pass from QB Blake Bortles
	8 9 2 2 7	3:11 2:15 0:43	1 2 2 2 3 3 4	28 66	INT Punt INT	K Jason Myers 45-yard FG WR Allen Hurns 5-yard pass from QB Blake Bortles K Jason Myers 29-yard FG TE Marcedes Lewis 30-yard pass from QB Blake Bortles
	2 7	0:43 0:25 3:28	3 4	32 2 16	Fumble Punt	TE Marcedes Lewis 4-yard pass from QB Blake Bortles RB Leonard Fournette 3-yard rush
10/1 at NYJ	10 13 8	5:15 7:15 2:33	1 2 4	61 70 41	Punt Punt INT	RB <b>Leonard Fournette</b> 10-yard pass from QB <b>Blake Bortles</b> K <b>Jason Myers</b> 30-yard FG K <b>Jason Myers</b> 22-yard FG
10/8 at PIT	8 13 3	4:05 8:07 1:29	2 4 4	47 67 98	INT Punt INT	RB <b>Leonard Fournette</b> 2-yard rush K <b>Jason Myers</b> 47-yard FG RB <b>Leonard Fournette</b> 90-yard rush
10/15 vs. LAR	1 4 9	0:11 2:03 5:00	1 1 3	75 75 29	Kickoff Kickoff Fumble	RB <b>Leonard Fournette</b> 75-yard rush RB <b>Chris Ivory</b> 22-yard pass from QB <b>Blake Bortles</b> K <b>Jason Myers</b> 41-yard FG
10/22 at IND	12 4	5:30 1:54	1 1	75 70 67	Kickoff Punt	RB Chris Ivory 1-yard rush TE Marcedes Lewis 5-yard pass from QB Blake Bortles
	12 8 6	6:35 3:51 2:42	1 1 2 2 3	67 66 91	Punt Punt Punt	K <b>Josh Lambo</b> 42-yard FG K <b>Josh Lambo</b> 33-yard FG RB <b>T.J. Yeldon</b> 58-yard rush
11/5 vs. CIN	9 15 11 9	4:02 7:55 3:50 4:39	1 2 2 3	71 96 32 79	Punt Punt Kickoff Punt	K <b>Josh Lambo</b> 32-yard FG WR <b>Marqise Lee</b> 3-yard pass from QB <b>Blake Bortles</b> K <b>Josh Lambo</b> 56-yard FG K <b>Josh Lambo</b> 25-yard FG
11/12 vs. LAC	8 11	3:56 4:12	1 3	90 84	Punt Punt	RB Corey Grant 56-yard run WR Margise Lee 6-yard pass from QB Blake Bortles
	6 4	0:55 1:59	ot Ot	21 0	Punt INT	K <b>Josh Lambo</b> 34-yard FG K <b>Josh Lambo</b> 30-yard FG
11/19 at CLE	4 8 8	1:42 3:33 4:52	1 2 4	33 47 31	INT Punt INT	TE <b>Marcedes Lewis</b> 10-yard pass from QB <b>Blake Bortles</b> K <b>Josh Lambo</b> 38-yard FG K <b>Josh Lambo</b> 39-yard FG
11/26 at ARI	8 7 4	1:45 3:56 1:41	2 3 4	31 60 38	Punt Kickoff Kickoff	K <b>Josh Lambo</b> 43-yard FG QB <b>Blake Bortles</b> 1-yard run QB <b>Blake Bortles</b> 17-yard run
12/3 vs. IND	11 11 12 8	5:18 5:14	1 2	85 67	Punt Punt	WR Margise Lee 4-yard pass from QB Blake Bortles K Josh Lambo 30-yard FG
	12 8 11 6	5:07 4:26 6:06	2 2 3 3 4	60 67 81 31	Kickoff Kickoff Kickoff INT	WR <b>Keelan Cole</b> 8-yard pass from QB <b>Blake Bortles</b> RB <b>Leonard Fournette</b> 5-yard run K <b>Josh Lambo</b> 23-yard FG
12/10 vs. SEA	9	3:10 3:57 2:35	1	73	Punt INT	K <b>Josh Lambo</b> 39-yard FG K <b>Josh Lambo</b> 38-yard FG WR <b>Dede Westbrook</b> 18-yard pass from QB <b>Blake Bortles</b>
	1 1 13	0:11 0:03 7:31	3 3 3 4	52 75 1 66	Kickoff Punt INT	WR Keelan Cole 75-yard pass from QB Blake Bortles LB Leonard Fournette 1-yard run K Josh Lambo 51-yard FG K Josh Lambo 32-yard FG
12/17 vs. HOU	9	5:43	4	54	Kickoff Punt	FB Tommy Bohanon 1-yard run
,	13 5 6 8 2 3	6:52 1:59 2:59 0:56	1 2 2 2 2 3 4	65 54 48 25 50	Punt Punt Punt	WR <b>Jaydon Mickens</b> 5-yard pass from QB <b>Blake Bortles</b> WR <b>Jaydon Mickens</b> 14-yard pass from QB <b>Blake Bortles</b> K <b>Josh Lambo</b> 38-yard FG
	2 3 4	0:11 0:59 2:07	2 3 4	50 74 45	INT Kickoff Punt	WR <b>Keelan Cole</b> 9-yard pass from QB <b>Blake Bortles</b> FB <b>Tommy Bohanon</b> 1-yard run RB <b>Corey Grant</b> 8-yard run
12/24 at S.F.	11 8 8 16	5:53 1:30	2 2 3 4	47 90	Kickoff INT	RB Leonard Fournette 1-vard run
	8 16 3	4:03 4:14 0:27	3 4 4	58 90 41	Kickoff Punt Onside Kick	WR Jaelan Strong 5-yard pass from QB Blake Bortles K Josh Lambo 45-yard FG RB T.J. Yeldon 1-yard run TE James O'Shaugnessy 11-yard pass from QB Blake Bortles
12/31 at TEN	9	3:50	2	58	Kickoff	K <b>Josh Lambo</b> 41-yard FG
1/7 vs. BUF	6 15	0:38 8:52	2 3	27 86	Punt Punt	K <b>Josh Lambo</b> 44-yard FG TE <b>Ben Koyack</b> 1-yard TD from QB <b>Blake Bortles</b>
1/14 at PIT	8 1 11	4:20 0:05 4:36	1 1 2 4 4	66 18 70	Kickoff INT Downs	RB <b>Leonard Fournette</b> 1-yard run RB <b>Leonard Fournette</b> 18-yard run RB <b>T.J. Yeldon</b> 4-yard run
	11 5 8 4	2:10 4:46 0:33	4 4 4	61 75 9	Downs Kickoff Kickoff	RB <b>Leonard Fournette</b> 3-yard run FB <b>Tommy Bohanon</b> 14-yard pass from QB <b>Blake Bortles</b> K <b>Josh Lambo</b> 45-yard FG
1/21 at N.E.	7 10	3:36 6:07	2 2 2 3	76 77	Punt Punt	TE Marcedes Lewis 4-yard pass from QB Blake Bortles
	9 11	4:37 4:49	3 4	39 66	Kickoff Punt	RB <b>Leonard Fournette</b> 4-yard run K <b>Josh Lambo</b> 54-yard FG K <b>Josh Lambo</b> 43-yard FG

## **2017 TAKEAWAYS AND TURNOVERS**

## TAKEAWAYS

<b>Date</b> 9/10	Opponent Houston	Takeaway DE Yannick Ngakoue strip-sack of HOU QB Tom Savage, recovered by DT Abry Jones	Quarter 2	Yard Line JAX 47	Result TD
7/ 10	HOUSLOII	DE <b>Yannick Ngakoue</b> strip-sack of HOU QB <b>Tom Savage</b> , recovered by DE <b>Dante Fowler Jr</b> . for TD DE <b>Dante Fowler Jr</b> . strip-sack of HOU QB Dashaun Watson, recovered by DE <b>Yannick Ngakoue</b> to JAX 41-yard line	2 3	JAX 47 JAX 41	TD M-FG
		FS <b>Tashaun Gipson</b> INT from HOU QB <b>Dashaun Watson</b> , returned 67 yards to HOU 27-yard line	4	JAX 6	FG
/17	Tennessee	LB <b>Telvin Smith</b> INT from TEN QB <b>Marcus Mariota</b> , returned 2 yards to JAX 16-yard line	2	JAX 24	INT
/24	Baltimore	CB <b>A.J. Bouye</b> INT from BAL QB <b>Joe Flacco</b> , returned 19 yards to BAL 28-yard line CB <b>Jalen Ramsey</b> INT from BAL QB <b>Joe Flacco</b> , returned 1 yard to BAL 32-yard line DE <b>Calais Campbell</b> forced fumble on BAL RB <b>Terrence West</b> ,	2 3 3	BAL 20 BAL 16 JAX 45	TD TD TD
0/1	N.Y. Jets	LB Myles Jack returned fumble (backward pass) for TD CB A.J. Bouye INT from NYJ QB Josh McCown	4 4	JAX 14 NYJ 34	TD FG
0/8	Pittsburgh	CB Jalen Ramsey INT from PIT QB Ben Roethlisberger, returned 15 yards to PIT 47-yard line LB Telvin Smith INT from PIT QB Ben Roethlisberger, returned 28 yards for a TD SS Barry Church INT from PIT QB Ben Roethlisberger, returned 51 yards for a TD F5 Tashaun Gipson INT from PIT QB Ben Roethlisberger, returned 7 yards to JAX 49-yard line FS Tashaun Gipson INT from PIT QB Ben Roethlisberger	1 3 3 4 4	PIT 47 PIT 22 PIT 34 PIT 38 JAX 32	TD TD TD Punt TD
0/15	L.A. Rams	LB Telvin Smith forced fumble on LAR WR Robert Woods, recovered by CB Aaron Colvin	3	LAR 29	FG
1/12	L.A. Chargers	DT Malik Jackson forced fumble on LAC RB Austin Ekeler, recovered by FS Tashaun Gipson CB A.J. Bouye INT from LAC QB Philip Rivers, returned 51 yards to LAC 2-yard line	4 0T	LAC 37 LAC 11	INT FG
1/19	Cleveland	LB <b>Telvin Smith</b> INT from CLE QB <b>DeShone Kizer</b> , returned 26 yards to CLE 33-yard line S <b>Jarrod Wilson</b> recovered CLE DB <b>Jabrill Peppers'</b> muffed punt CB <b>A.J. Bouye</b> INT from CLE QB <b>Deshone Kizer</b> DE <b>Calais Campell</b> forced fumble on CLE QB <b>DeShone Kizer</b> , recovered by DE <b>Yannick Ngakoue</b> DE <b>Yannick Ngakoue</b> forced fumble on CLE QB <b>Deshone Kizer</b> , recovered by LB <b>Telvin Smith</b> in the endzone for a TD	1 3 4 4 4	CLE 45 CLE 31 JAX 48 JAX 40 CLE 20	TE Fumble FG Punt TD
1/26	Arizona	DE <b>Yannick Ngakoue</b> forced fumble on ARI QB <b>Blaine Gabbert</b> , recovered by DE <b>Calais Campbell</b> and returned 10 yards for a TD SS <b>Barry Church</b> INT from ARI QB <b>Blaine Gabbert</b>	3	ARI 15 ARI 41	TD INT
12/3	Indianapolis	CB <b>Jalen Ramsey</b> INT from IND QB <b>Jacoby Brissett</b> , returned 18 yards to JAX 25-yard line FS <b>Tashaun Gipson</b> INT from IND QB <b>Jacoby Brissett</b> , returned 7 yards to JAX 48-yard line	2 4	JAX 23 IND 45	End of Half FG
2/10	Seattle	CB Jalen Ramsey INT from SEA QB Russell Wilson in the end zone CB A.J. Bouye INT from SEA QB Russell Wilson at the JAX 43-yard line CB A.J. Bouye INT from SEA QB Russell Wilson at the JAX 2-yard line	2 3 3	JAX 45 SEA 15 JAX 43	Punt TD FG
2/17	Houston	SS Barry Church INT from HOU QB T.J. Yates at the HOU 45-yard line	2	H0U 25	TD
2/24	San Francisco	SS Barry Church INT from S.F. QB Jimmy Garoppolo in the end zone	2	JAX 8	TD
2/31	Tennessee	DE Yannick Ngakoue recovers fumble from TEN QB Marcus Mariota, returned 67 yards for TD	4	JAX 26	TD
/7	Buffalo	CB <b>Aaron Colvin</b> INT from BUF QB <b>Tyrod Taylor</b> CB <b>Jalen Ramsey</b> INT from BUF QB <b>Nate Peterman</b>	2 4	BUF 27 JAX 48	Punt End of game
/14	Pittsburgh	LB Myles Jack INT from PIT QB Ben Roethlisberger DE Yannick Ngakoue forced fumble on PIT QB Ben Roethlisberger, recovered by LB Telvin Smith and returned 50 yards for a TD	1 2	PIT 18 JAX 47	TD TD
./21	New England	LB Myles Jack forced fumble on N.E. RB Dion Lewis and recovered	4	NE 45	Punt
		TURNOVERS			
<b>late</b> /17	<b>Opponent</b> Tennessee	Takeaway TEN LB Brian Orakpo strip sack of QB Blake Bortles, recovered by TEN LB Erik Walden at JAX 39-yard line TEN DB Curtis Riley INT from QB Blake Bortles, returned 2 yards to TEN 39-yard line TEN S Da'Norris Searcy INT from QB Blake Bortles, returned 8 yards to JAX 39-yard line	Quarter 2 2 3	Yard Line JAX 46 TEN 42 JAX 29	Result INT FG FG
0/1	N.Y. Jets	NYJ DL Kony Ealy INT from QB Blake Bortles, returned 9 yards to JAX 7-yard line	3	JAX 31	FG
0/8	Pittsburgh	PIT LB Ryan Shazier INT from QB Blake Bortles	2	PIT 39	FG
0/15	L.A. Rams	LAR CB Nickell Robey-Colman INT from QB Blake Bortles, returned 31 yards to JAX 45	4	LAR 31	Punt
0/22	Indianapolis	IND DE Henry Anderson strip sack of QB Blake Bortles, returned by FS Darius Butler to the IND 48-yard line	2	IND 25	Time expire
		IND S Matthias Farley forced fumble of RB Chris Ivory, recovered by Farley at the IND 45-yard line	3	JAX 47	Punt
1/5	Cincinnati	CIN DE Chris Smith forced fumble of RB T.J. Yeldon, recovered by S Shawn Williams at the CIN 25-yard line	1	CIN 25	Punt
1/12	L.A. Chargers	LAC S Tre Boston INT from QB Blake Bortles LAC S Tre Boston INT from QB Blake Bortles	4 4	LAC 42 LAC 10	Fumble Punt
1/19	Cleveland	CLE LB Christian Kirksey forced fumble of QB Blake Bortles, recovered by CLE DL Myles Garrett	3	CLE 27	Punt
1/26	Arizona	ARI LB <b>Josh Bynes</b> forced fumble of RB <b>Chris Ivory</b> , recovered by LB <b>Karlos Dansby</b> ARI S <b>Tyrann Mathieu</b> INT from QB <b>Blake Bortles</b>	2 4	ARI 34 ARI 38	FG Punt
2/10	Seattle	SEA LB Terence Garvin forced fumble of RB Corey Grant (kickoff return), recovered by SEA FS Tedric Thompson	3	JAX 25	TD
2/24	San Francisco	S.F. CB <b>Dontae Johnson</b> INT from QB <b>Blake Bortles</b> , returned 50 yards for TD S.F. CB <b>K'Waun Williams</b> INT from QB <b>Blake Bortles</b> , returned 27 yards S.F. CB <b>Ahkello Witherspoon</b> INT from QB <b>Blake Bortles</b> , returned 23 yards	2 3 4	JAX 44 JAX 35 JAX 25	TD TD TD
2/31	Tennessee	TEN TE <b>Phillip Supernaw</b> recovers WR <b>Jaydon Mickens'</b> muffed punt TEN CB <b>Adoree Jackson</b> forced fumble of WR <b>Keelan Cole</b> , recovered by TEN LB <b>Jayon Brown</b> TEN S <b>Kevin Byard</b> INT from QB <b>Blake Bortles</b> , returned 29 yards TEN S <b>Kevin Byard</b> INT from QB <b>Blake Bortles</b> , returned 1 yard	2 2 4 4	TEN 29 JAX 26 TEN 49 JAX 18	FG FG Fumble End of game



## **WEEK 1 AT HOUSTON**

Sept. 10, 2017 at NRG Stadium

	<u>1</u>	<u>2</u>	<u>3</u>	4	<u>01</u>	<u>Final</u>
JACKSONVILLE JAGUARS (1-0)	3	16	7	3	-	29
HOUSTON TEXANS (0-1)	0	0	7	0	-	7

With the backdrop of hurricane relief efforts in Houston in the aftermath of Harvey, and a raucous crowd on hand, the Jaguars turned in their best Opening Day effort in years with a statement-making 29-7 division win at NRG Stadium. Leading the way was a defense that dominated the game with a franchise-record 10.0 sacks, including 4.0 by **Calais Campbell**, and four takeaways that led to 16 points. On offense rookie Leonard Fournette rushed for 100 yards and a touchdown in his NFL debut, while Chris Ivory added 42 yards on nine carries. Jacksonville scored on its first possession of the new season, marching 51 yards in eight plays to set up **Jason Myers**' 42-yard field goal. Houston's first six possessions ended with four punts, including three 3-and-outs, followed by back-to-back fumbles on strip-sacks by **Yannick Ngakoue**. The first fumble led to Fournette's 1-yard scoring run, and the second was scooped up by Dante Fowler Jr. and returned 53 yards for a touchdown to give the Jaquars a 19-0 halftime lead with 49 seconds remaining in the first half. By that time Campbell had 3.5 sacks and Ngakoue had 2.0 with two forced fumbles. **Deshaun Watson** replaced **Tom Savage** as the Texans quarterback at halftime, and Houston opened the second half with its best drive quarterback at halftime, and Houston opened the second half with its best drive of the day, going 75 yards on 14 plays to a 4-yard touchdown pass from Watson to **DeAndre Hopkins**. But Jacksonville responded quickly with a 10-play, 75-yard series ending with a TD pass from Bortles to **Tommy Bohanon** to make it 26-7. The Texans' next drive of 11 plays reached the Jacksonville 35-yard line before Fowler's strip sack of Watson was recovered by Ngakoue. Two possessions later Houston put together a 7-play drive, but that was ended by another turnover, this time an interception by **Tashaun Gipson** that he returned 67 yards to set up Myers' 38-yard field goal to cap the scoring at 29-7 with 3:15 remaining. In the only bad news of the day, **Allen Robinson** suffered a torn ACL on the third play of the game. The win was the Jaguars' first on Opening Day since 2011, and their of the game. The win was the Jaguars' first on Opening Day since 2011, and their first road win on Opening Day since 2004.

<u>Team</u>	Q	<u>Time</u>	Scoring Play	<b>Drive Info</b>
Jax	1	12:08	J. Myers 42 yd. Field Goal	8-51, 2:52
Jax	2	14:49	J. Myers 25 yd. Field Goal	10-77, 5:14
Jax	2	2:02	L. Fournette 1 yd. run (kick failed, wr)	9-53, 5:29
Jax	2	0:49	D. Fowler 53 yd. fumble return (Myers kick)	
Hou	3	9:09	D. Hopkins 4 yd. pass from D. Watson (Fairbairn ki	ick) 14-75, 5:51
Jax	3	4:14	T. Bohanon 1 yd. pass from B. Bortles (Myers ki	ck) 10-75, 4:55
Jax	4	3:11	J. Myers 38 yd. Field Goal	4-7, 0:20

## **Team Statistics**

	<u>Jaguars</u>	<u>iexans</u>
First Downs (Run-Pass-Pen)	19 (7-8-4)	.23 (4-11-8)
Total Yards-Plays-Avg	280-60-4.7	. 203-69-2.9
Rushing Yards-Attempts-Avg	155-39-4.0	93-23-4.0
Net Yards Passing (Sacked-Yds)	125 (0-0)	110 (10-54)
Att-Comp-Int		
Third Down Conversions (%)	3-12 (25%)	.5-12 (42%)
Fourth Down Conversions (%)	1-1 (Ì00%)	0-1 (0%)
Punts-Avg.	4-46.8	5-43.2
Fumbles-Lost	0-0	3-3
Penalties-Yards	10-89	9-94
Time of Possession	30:05	29:55

## **Individual Statistics**

Texans Rushing: L. Miller 17-65, D. Watson 2-16, T. Ervin 3-8, D. Foreman 1-4 Jaguars Rushing: L. Fournette 26-100, C. Ivory 9-42, B. Bortles 3-13

Texans Passing: D. Watson 12-23-102 (TD, INT); T. Savage 7-13-62 Jaguars Passing: B. Bortles 11-21-125 (TD)

Texans Receiving: D. Hopkins 7-55, C. Fierdorowicz 4-46, T. Ervin 4-18, L. Miller 2-31, S. Anderson 2-14

Jaguars Receiving: A. Hurns 3-42, L. Fournette 3-24, J. O'Shaughnessy 1-18, A> Robinson 1-17, A. Benn 1-12, C. Ivory 1-11, T. Bohanon 1-1

Sacks: Texans None

Sacks: Jaguars 10.0 (Campbell 4.0; Ngakoue 2.0; McCray 1.5; Fowler Jr. 1.0; Jackson 1.0; Jones 0.5)

Interceptions: Texans None

Interceptions: Jaguars 1 (T. Gipson)

Paid Attendance: 71,710 Time: 3:06 Temperature: 80 degrees



## WEEK 2 VS. TENNESSEE

Sept. 17, 2017 at EverBank Field

		<u>~</u>	<u> </u>	4	<u> </u>	rillat
TENNESSEE TITANS (1-1) JACKSONVILLE JAGUARS (1-1)	3	3	17	14		37
JACKSONVILLE JAGÙARŚ (1-1)	3	0	0	13		16

Making their regular season home debut, the Jaguars started fast with a threeand-out on defense followed by a Jason Myers 43-yard field goal on their first possession, but Tennessee took over from there on the strength of 179 rushing yards and three takeaways for a 37-16 win. Following the Jaguars' opening drive the offense struggled, with five punts and three turnovers on their next eight possessions including three straight turnovers in the second and third quarters. Tennessee turned both of Blake Bortles' interceptions into points with field goals of 41 and 26 yards for a 9-3 lead early in the second half, then extended its string to six straight scoring drives with touchdowns on each of the next four. Derek Henry blasted through the defense for a 17-yard scoring run before Delanie Walker ran in from a yard out to give Tennessee a 23-3 advantage late in the third quarter. Four touchdowns were scored in the final period, with Tennessee extending the lead to 30-0 on a Marcus Mariota 32-yard pass to Jonnu Smith before Leonard Fournette got the Jaguars' first touchdown of the day on a one-yard run. The Titans' **Jalston Fowler** scored on a three-yard touchdown run for a 37-9 lead before Bortles threw a seven-yard touchdown pass to Allen Hurns with 2:11 remaining. While Tennessee scored in all four quarters, the Jaquars' highlights were limited to Margise Lee's seven receptions and the defense was limited to a Telvin Smith interception and a Myles Jack sack of Mariota.

<u>Team</u>	Q	<u>Time</u>	Scoring Play	<b>Drive Info</b>
Jax	1	7:24	J. Myers 43 yd. Field Goal	12-51, 6:01
Ten	1	2:16	R. Succop 40 yd. Field Goal	11-53, 5:08
Ten	2	0:00	R. Succop 41 yd. Field Goal	10-38, 2:13
Ten	3	9:24	R. Succop 26 yd. Field Goal	10-31, 4:40
Ten	3	6:36	D. Henry 17 yd. run (Succop kick)	2-34, 0:46
Ten	3	2:49	D. Walker 1 yd. run (Succop kick)	3-49, 1:34
Ten	4	9:57	J. Smith 32 yd. pass from M. Mariota (Succop kick	) 8-86, 5:19
Jax	4	7:12	L. Fournette 1 yd. run (pass failed)	6-75, 2:45
Ten	4	4:14	J. Fowler 3 yd. run (Succop kick)	6-25, 2:58
Jax	4	2:11	A. Hurns 7 yd. pass from B. Bortles (Myers kick	() 6-77, 2:03

## Team Statistics

	<u>Titans</u>	<u>Jaguars</u>
First Downs (Run-Pass-Pen)	21 (12-9-0)	20 (6-13-1)
Total Yards-Plays-Avg	390-64-6.1	310-61-5.1
Rushing Yards-Attempts-Avg	179-36-5.0	99-25-4.0
Net Yards Passing (Sacked-Yds)	211 (1-4)	211 (2-12)
Att-Comp-Int	27-15-1	34-20-2
Third Down Conversions (%)	6-13 (46%)	5-13 (46%)
Fourth Down Conversions (%)	0-0 (Ò%)	0-0 (0%)
Punts-Avg	3-41.7	5-49.2
Fumbles-Lost	0-0	3-1
Penalties-Yards	7-70	10-99
Time of Possession	30:46	29:14

## **Individual Statistics**

**Titans Rushing:** D. Henry 14-92, D. Murray 9-25, M. Mariota 6-24, D. Fluellen 3-18, T. Taylor 2-16, J. Fowler 1-3, D. Walker 1-1

Jaguars Rushing: L. Fournette 14-40, B. Bortles 4-29, C. Ivory 6-17, C. Grant 1-13

Titans Passing: M. Mariota 15-27-215 (INT, TD) Jaguars Passing: B. Bortles 20-34-223 (2 INTs, TD)

Titans Receiving: D. Walker 4-61, R. Matthews 3-43, E. Decker 3-32, J. Smith 2-30, T. Taylor 1-42, C. Davis 1-4, D. Murray 1-3 **Jaguars Receiving:** M. Lee 7-76, A. Hurns 6-82, C. Ivory 3-31, L. Fournette 2-21,

K. Cole 2-13

Sacks: Titans 2.0 (B. Orakpo 1.0; D. Morgan 1.0) Sacks: Jaguars 1.0 (M. Jack)

Interceptions: Titans 2 (D. Searcy, C. Riley) Interceptions: Jaguars 1 (T. Smith)

Paid Attendance: 61.709 Time: 3:02 Temperature: 84 degrees



## WEEK 3 vs. BALTIMORE

Sept. 24, 2017 at Wembley Stadium

	1	∠	<u>3</u>	4	<u>UI</u>	rinal
BALTIMORE RAVENS (2-1)	0	0	0	7		7
BALTIMORE RAVENS (2-1) JACKSONVILLE JAGUARS (2-1)	10	13	14	7		44

Playing in Wembley Stadium for the fifth consecutive year, the Jaguars turned in their most complete performance to date with a dominant 44-7 win against Baltimore led by Marcedes Lewis' career-high 3 touchdown catches. Scoring on three of their first five possessions, Jacksonville built a 23-0 halftime lead before adding three straight second-half touchdowns to go up 44-0 before the Ravens scored on their final possession. The Jaguars defense held Baltimore to 3-andouts on their first four possessions, and overall held the Ravens to seven punts, three turnovers and a failed 4th down. The scoring began when Jason Myers kicked a 23-yard field goal to cap the Jaguars' opening 9-play drive. Their next series covered 80 yards in 7 plays and resulted in Blake Bortles' 17-yard touchdown pass to Lewis for a 10-0 lead. Myers added a 45-yard field goal on their next drive, and after the first of just 3 punts on the day the Jaguars scored on back-to-back possessions again. A.J. Bouye's interception and 19-yard return led to Allen Hurns catching a 5-yard Bortles touchdown pass, and Myers tacked on a 29-yard field goal for a 23-0 halftime lead. In the second half the Jacksonville defense got takeaways on consecutive Ravens possessions, with Jalen Ramsey intercepting Joe Flacco at the Baltimore 32 to set up Lewis' second of 3 touchdowns, this time a 30-yarder. Calais Campbell forced a fumble on Baltimore's next series, and Telvin Smith scooped the ball and returned it to the Baltimore 2 to set up Lewis' 4-yard touchdown catch. On the Jaguars' next drive they converted a fake punt on 4th-and-1 at the Jacksonville 35, with **Corey Grant** racing 58 yards to the Baltimore 7. Leonard Fournette then scored on a 3-yard run to make it 44-0 at the start of the fourth quarter when Flacco was replaced by Ryan Mallett.

Team Jax Jax Jax Jax Jax Jax Jax Jax	<b>Q</b> 1 1 2 2 3 3	Time 9:05 3:32 10:49 4:55 0:38 9:42 7:48	Scoring Play         Drive Info           J. Myers 23 yd. Field Goal         9-58, 4:27           M. Lewis 17 yd. pass from B. Bortles (Myers kick)         7-80, 3:53           J. Myers 45 yd. Field Goal         10-34, 6:16           A. Hurns 5 yd. pass from B. Bortles (Myers kick)         9-28, 3:11           J. Myers 29 yd. Field Goal         9-66, 2:15           M. Lewis 30 yd. pass from B. Bortles (Myers kick)         2-32, :43           M. Lewis 4 yd. pass from B. Bortles (Myers kick)         2-2, 0:25
	-		

## Team Statistics

First Downs (Run-Pass-Pen)       12(6-4-2)       .24(7-13-4)         Total Yards-Plays-Avg       186-54-3.4       .410-68-6.0         Rushing Yards-Attempts-Avg       134-25-5.4       .166-35-4.7         Net Yards Passing (Sacked-Yds)       52 (2-12)       .244 (0-0)         Att-Comp-Int       27-14-2       .33-20-0         Third Down Conversions (%)       3-11 (27%)       .3-12 (25%)         Fourth Down Conversions (%)       0-1 (0%)       .2-2 (100%)         Punts-Avg       7-44.4       .3-50.0         Fumbles-Lost       1-1       0-0         Penalties-Yards       10-88       .9-70         Time of Possession       25:57       .34:03		Ravens	<u>Jaguars</u>
Rushing Yards-Attempts-Avg.       134-25-5.4       166-35-4.7         Net Yards Passing (Sacked-Yds)       52 (2-12)       244 (0-0)         Att-Comp-Int       27-14-2       33-20-0         Third Down Conversions (%)       3-11 (27%)       3-12 (25%)         Fourth Down Conversions (%)       0-1 (0%)       2-2 (100%)         Punts-Avg.       7-44.4       3-50.0         Fumbles-Lost       1-1       0-0         Penalties-Yards       10-88       9-70	First Downs (Run-Pass-Pen)	12(6-4-2)	24(7-13-4)
Net Yards Passing (Sacked-Yds)       52 (2-12)       244 (0-0)         Att-Comp-Int       27-14-2       33-20-0         Third Down Conversions (%)       3-11 (27%)       3-12 (25%)         Fourth Down Conversions (%)       0-1 (0%)       2-2 (100%)         Punts-Avg.       7-44.4       3-50.0         Fumbles-Lost       1-1       0-0         Penalties-Yards       10-88       9-70	Total Yards-Plays-Avg	186-54-3.4	410-68-6.0
Att-Comp-Int       27-14-2       33-20-0         Third Down Conversions (%)       3-11 (27%)       3-12 (25%)         Fourth Down Conversions (%)       0-1 (0%)       2-2 (100%)         Punts-Avg.       7-44.4       3-50.0         Fumbles-Lost       1-1       0-0         Penalties-Yards       10-88       9-70	Rushing Yards-Attempts-Avg	134-25-5.4	166-35-4.7
Att-Comp-Int       27-14-2       33-20-0         Third Down Conversions (%)       3-11 (27%)       3-12 (25%)         Fourth Down Conversions (%)       0-1 (0%)       2-2 (100%)         Punts-Avg.       7-44.4       3-50.0         Fumbles-Lost       1-1       0-0         Penalties-Yards       10-88       9-70	Net Yards Passing (Sacked-Yds)	52 (2-12)	244 (0-0)
Fourth Down Conversions (%)       0-1 (0%)       2-2 (100%)         Punts-Avg.       7-44.4       3-50.0         Fumbles-Lost       1-1       0-0         Penalties-Yards       10-88       9-70			
Fourth Down Conversions (%)       0-1 (0%)       2-2 (100%)         Punts-Avg.       7-44.4       3-50.0         Fumbles-Lost       1-1       0-0         Penalties-Yards       10-88       9-70	Third Down Conversions (%)	3-11 (27%)	3-12 (25%)
Fumbles-Lost         1-1         0-0           Penalties-Yards         10-88         9-70			
<b>Penalties-Yards</b>	Punts-Avg.	7-44.4	3-50.0
	Fumbles-Lost	1-1	0-0
Time of Possession	Penalties-Yards	10-88	9-70
	Time of Possession	25:57	34:03

## **Individual Statistics**

Ravens Rushing: A. Collins 9-82, T. West 6-26, J. Allen 8-15, M. Campanaro 1-7, M. Wallace 1-4

Jaguars Rushing: C. Grant 6-75, L. Fournette 17-59, B.Bortles 3-18, C. Ivory 6-17

Ravens Passing: J. Flacco 8-18-28 (2 INTs), R. Mallett 6-9-36 Jaguars Passing: B. Bortles 20-31-244 (4 TDs), C. Henne 0-2-0

Ravens Receiving: J. Allen 5-13, B. Watson 3-12, N. Boyle 2-14, J. Maclin 1-8,

C. Matthews 1-8, M. Wallace 1-6, M. Campanaro 1-3

Jaguars Receiving: M. Lee 4-65, M. Lewis 4-62, L. Fournette 3-21, A. Hurns 3-20, C. Ivory 2-25, C. Grant 1-18, K. Cole 1-13, J. O'Shaughnessy 1-12, T. Bohanon 1-8

Sacks: Ravens None

Sacks: Jaguars 2.0 (D. Fowler 1.0, C. Campbell 0.5, M. Jackson 0.5)

Interceptions: Ravens None

Interceptions: Jaguars 2 (A. Bouye, J. Ramsey)

Paid Attendance: 84,592 Time: 2:49 Temperature: 70 degrees



## **WEEK 4 AT NEW YORK JETS**

Oct. 1, 2017 at MetLife Stadium

	<u>1</u>	∠	<u>3</u>	4	<u>UI</u>	<u>rınaı</u>
JACKSONVILLE JAGUARS (2-2)	7	3	0	10	0	20
NEW YORK JETS (2-2)	7	3	10	0	3	23

Despite several chances to finish with a win, the Jaguars forced overtime before falling to the Jets, 23-20. The Jets rushed for 256 yards, highlighted by 75- and facting to the Jets, 23-20. The Jets rushed for 256 yards, highlighted by 75- and 69-yard touchdown runs by **Bilal Powell** and **Elijah McGuire**. The game began the same as the Jaguars' first three – with the defense forcing a 3-and-out and the offense scoring on its first drive. But right after **Leonard Fournette** opened the scoring with a 10-yard touchdown reception, Powell burst through the Jacksonville defense, fell down apparently untouched, and continued on his 75-yard run to tie the score at 7-7. In the second quarter the teams exchanged field goals for a 20-20 tie that stood at halftime, but the Jats wasted no time taking their first lead 20 tie that stood at halftime, but the Jets wasted no time taking their first lead with McGuire's 69-yard touchdown run coming on their second play of the second half. Late in the third quarter a Bortles pass was deflected and picked off by Kony Ealy at the Jacksonville 16, and he rumbled to the 7 before being brought down by Bortles. The defense held, however, forcing a 26-yard **Chandler Catanzaro** field goal for a 20-10 Jets lead with 34 seconds left in the period. A 52-yard field goal try by **Jason Myers** missed, but on the Jets' ensuing possession **Myles Jack** alertly picked up a lateral pass and raced 81 yards for his first NFL touchdown, getting the Jaguars within three at 20-17. Two possessions later the Jaguars defense again made a play when A.J. Bouye intercepted Josh McCown at the New York 35. Fournette's 23-yard touchdown catch-and-run was nullified by a holding penalty, but the Jaguars still advanced to the New York 4-yard line before being forced to settle for a 22-yard game-tying field goal with 49 seconds remaining in regulation. In overtime both teams punted on their first two possessions. The Jaguars' third series began at their own 3 after a 70-yard punt and a penalty, and when they were forced to punt the ball back to New York, the Jets got possession at the Jacksonville 25-yard line following another penalty. From there it took just four plays for Catanzaro to kick the 41-yard game-winner with 32 second left in overtime. Fournette led the Jaguars in rushing and receiving with 145 combined yards. The Jets' 256 rushing yards marked the 3rd-most ever allowed by a Jaguars defense, topped only by Tennessee's 305 (11/1/09) and 282 (9/9/07).

<u>Team</u>	Q	<u>Time</u>	Scoring Play	<b>Drive Info</b>
Jax	1	8:02	L. Fournette 10 yd. pass from B. Bortles (Myers kick	<)10-61, 5:15
NYJ	1	7:49	B. Powell 75 yd. run (Catanzaro kick)`	1-75, 0:13
Jax	2	5:10	J. Myers 30 yd. Field Goal	9-42, 3:59
NYJ	2	1:11	C. Catanzaro 45 yd. Field Goal	9-42, 3:59
NYJ	3	10:02	E. McGuire 69 yd. run (Catanzaro kick)	2-82, 0:47
NYJ	3	0:34	C. Catanzaro 29 yd. Field Goal	41, 1:31
Jax	4	10:20	M. Jack 81 yd. fumble return (Myers kick)	
Jax	4	0:46	J. Myers 22 yd. Field Goal	8-31, 2:33
NYJ	5	0:28	C. Catanzaro 41 yd. Field Goal	4-2, 1:10

## **Team Statistics**

First Downs (Run-Pass-Pen)       20 (9-8-3)       18 (6-12-0)         Total Yards-Plays-Avg.       311-75-4.1       471-69-6.8
<b>Rushing Yards-Attempts-Avg.</b> 175-39-4.5 256-32-8.0
Net Yards Passing (Sacked-Yds)
Att-Comp-Int 35-15-1 32-23-1
<b>Third Down Conversions (%)</b>
<b>Fourth Down Conversions (%)</b>
<b>Punts-Avg.</b> 8-45.1
Fumbles-Lost 0-0 3-1
<b>Penalties-Yards</b>
Time of Possession

## **Individual Statistics**

Jets Rushing: B. Powell 21-163, E. McGuire 10-93, J. McCown 1-0 Jaguars Rushing: L. Fournette 24-86, C. Ivory 9-42, B. Bortles 4-38, C. Grant 2-9

Jets Passing: J. McCown 22-31-244 (INT) Jaguars Passing: B. Bortles 15-35-140 (TD, INT)

Jets Receiving: J. Kerley 5-7, A. Seferian-Jenkins 4-46, B. Powell 4-27, J. Kearse 4-17, R. Anderson 3-59, E. McGuire 2-38, M. Williams 1-31 **Jaguars Receiving:** L. Fournette 4-59, A. Hurns 4-42, M Lee 2-18, T. Bohanon 2-14, K. Cole 1-10, C. Ivory 1-2

Sacks: Jets 1.0 (D. Bass)

Sacks: Jaguars 5.0 (Ngakoue 2.0, Campbell 1.0, Church 1.0, Fowler 1.0)

Interceptions: Jets 1 (K. Ealy) Interceptions: Jaguars 1 (A. Bouye)

Paid Attendance: 77.562 Time: 3:33 Temperature: 64 degrees



## WEEK 5 AT PITTSBURGH

Oct. 8, 2017 at Heinz Field

	<u> T</u>	∠	<u> 3</u>	4	<u>UI</u>	rınaı
JACKSONVILLE JAGUARS (3-2) PITTSBURGH STEELERS (3-2)	0	7	13	10	-	30
PITTSBURGH STEELERS (3-2)	3	3	3	0	-	9

Posting their most impressive win of the short season, the Jaguars rode an opportunistic defense and a strong running game to dominate the Steelers at Heinz Field, 30-9, taking sole possession of first place in the AFC South. Jacksonville's 231 rushing yards, its most since 2010, were led by Leonard Fournette's 181 yards and two touchdowns including a 90-yard game-clincher with 1:47 remaining. Blake Bortles threw just 14 passes on the day including only one in the second half. The halftime score stood at 7-6 with the Jaguars getting a two-yard dive by Fournette while the Steelers settled for two field goals. Pittsburgh took a 9-7 lead on its best drive of the day at the start of the third quarter, marching 73 yards in 14 plays, but was forced to settle for a field goal for the third time in three red zone trips despite a first-and-goal at the Jacksonville five-yard line. From there it was all Jacksonville, as the defense contributed four interceptions of Ben Roethlisberger in the second half with two returned for touchdowns -Telvin Smith for 28 yards and Barry Church for 51 – to give the Jaguars a 20-9 third-quarter lead. In the third quarter alone the Jaquars outscored Pittsburgh third-quarter lead. In the third quarter alone the Jaguars outscored Pittsburgh 14-3 despite a possession time of just 1:32 and three offensive plays to the Steelers' 31 plays and 13:28 possession time. In the fourth quarter **Jason Myers'** 47-yard field goal extended the lead to 14 points at 23-9 on a 13-play, 67-yard drive in which the Jaguars ran on every play. The Steelers' next two possessions ended on interceptions by **Tashaun Gipson** in Jacksonville territory, giving the unit a team-record five interceptions on the day. Through five games the Jaguars led the NFL in rushing offense, averaging 165.2 yards per game, and turnover margin at +10. The defense ranked first in the league in sacks with 20 and in interceptions with 10 interceptions with 10.

<u>Team</u>	Q		Scoring Play	Drive Info
Pit	1	10:17	C. Boswell 29 yd. Field Goal	7-61, 3:06
Jax	2	12:19	L. Fournette 2 yd. run (Myers kick)	8-47, 4:05
Pit	2	0:03	C. Boswell 34 yd. Field Goal	6-45, 0:38
Pit	3	8:54	C. Boswell 20 yd. Field Goal	14-73, 6:06
Jax	3	6:38	T. Smith 28 yd. interception return (kic	k failed)
Jax	3	3:59	B. Church 51 yd. interception return (M	lyers kick)
Jax	4	6:43	J. Myers 47 yd. Field Goal	13-67, 8:07
Jax	4	1:47	L. Fournette 90 yd. run (Myers kick)	3-98, 1:29

## Team Statistics

	Jaquars	Steelers
First Downs (Run-Pass-Pen)	15 (10-5-0)	21 (5-16-0)
Total Yards-Plays-Avg	313-53-5.9	. 371-77-4.8
Rushing Yards-Attempts-Avg	231-37-6.2	70-20-3.5
Net Yards Passing (Sacked-Yds)	82 (2-13)	301 (2-11)
Att-Comp-Int	14-8-1	55-33-5
Third Down Conversions (%)	6-12 (50%)	7-15 (47%)
Fourth Down Conversions (%)	0-0 (0%)	0-0 (0%)
Punts-Avg	5-38.0	3-44.7
Fumbles-Lost	0-0	1-0
Penalties-Yards	4-19	5-37
Time of Possession	28:52	31:08

## **Individual Statistics**

Steelers Rushing: L. Bell 15-47, M. Bryant 1-13, J. Conner 3-9, B. Roethlisberger

Jaguars Rushing: L. Fournette 28-181, C. Ivory 8-41, B. Bortles 1-9

Steelers Passing: B. Roethlisberger 33-55-312 (5 INTs)

Jaguars Passing: B. Bortles 8-14-95 (INT)

Steelers Receiving: A. Brown 10-157, L. Bell 10-46, M. Bryant 5-21, J. Smith-Schuster 4-58, J. James 3-24, J. Hunter 1-6

Jaguars Receiving: M. Lee 2-49, A. Hurns 2-21, M. Lewis 1-14, M. McCaffery 1-4, K. Cole 1-4

Sacks: Steelers 2.0 (T. Watt 1.0, V. Williams 1.0) Sacks: Jaguars 2.0 (D. Fowler 1.0, C. Campbell 0.5, A. Jones 0.5)

Interceptions: Steelers 1 (R. Shazier)

Interceptions: Jaguars 5 (À. Bouye, B. Church, T. Gipson (2), J. Ramsey, T. Smith)

Paid Attendance: 66,237 Time: 3:01 Temperature: 73 degrees



## WEEK & vs. LOS ANGELES RAMS

Oct. 15, 2017 at EverBank Field

	±	_	<u> </u>	4	<u> </u>	rillat
LOS ANGELES RAMS (4-2) JACKSONVILLE JAGUARS (3-3)	17	7	0	3		27
JACKSONVILLE JAGUARS (3-3)	14	0	3	0		17

In the first Super Bowl-era NFL game to feature two touchdowns of 75 yards or more in the first 30 seconds, the Rams dominated on special teams to claim a 27-17 win at EverBank Field. The day began with **Pharoh Cooper** returning the opening kickoff 103 yards for a touchdown, and after the ensuing kickoff Leonard Fournette scored on the first scrimmage play of the game with a 75-yard touchdown run to make it 7-7 with just 25 seconds elapsed. On the Jaguars' next possession **Brad Nortman**'s punt traveled just 16 yards, putting the Rams at the Jacksonville 45 to set up **Greg Zuerlein**'s 56-yard field goal. The Jaguars answered on their next series, marching 75 yards again in four plays with an 18-yard completion and 17- and 18-yard runs, before Blake Bortles threw a 22-yard screen pass to **Chris Ivory** to give Jacksonville a 14-10 lead. But before the first quarter ended the Rams scored again on a short pass from Jared Goff to Gerald Everett, which gave Los Angeles a 17-14 lead that they would not relinquish. The only points in the second quarter came on another special teams miscue when Nortman's punt was blocked inside the 10 and Malcolm Brown recovered and returned it 8 yards for a touchdown and a 24-14 lead. On the final play of the first half Jason Myers missed a 54-yard field goal try, and the only second-half scoring was a field goal by each team, with Myers hitting from 41 yards before missing again from 54 yards with 1:12 remaining. Fournette, who suffered a sprained ankle late in the game, finished with 130 rushing yards and his sixth consecutive game with a touchdown, while Ivory added nine receptions for 74 yards. Todd Gurley ran for 116 yards for Los Angeles. The Rams sacked Bortles a season-high five times, while **Calais Campbell** got two sacks – his seventh and eighth of the season.

<u>Team</u>	Q	<u>Time</u>	Scoring Play	<b>Drive Info</b>
LAR	1	14:46	P. Cooper 103 yd. kickoff return (Zuerlein kick)	0-0, 0:14
Jax	1	14:35	L. Fournette 75 yd. run (Myers kick)	1-75, 0:11
LAR	1	8:54	G. Zuerlein 56 yd. Field Goal	4-8, 1:29
Jax	1	6:51	C. Ivory 22 yd. pass from B. Bortles (Myers kick	) 4-75, 2:03
LAR	1	0:22	G. Everett 4 yd. pass from J. Goff (Zuerlein kick	7-66, 3:16
LAR	2	2:25	M. Brown 8 yd. return of blocked punt (Zuerleir	í kick)
Jax	3	5:16	J. Myers 41 yd. Field Goal	9-29, 5:00
LAR	4	2:32	G. Zuerlein 29 yd. Field Goal	12-57, 5:08

## Team Statistics

	Rams	<b>Jaquars</b>
First Downs (Run-Pass-Pen)	12 (5-7-0)	19 (5-12-2)
Total Yards-Plays-Avg	249-56-4.4	389-66-5.9
Rushing Yards-Attempts-Avg	142-32-4.4	169-26-6.5
Net Yards Passing (Sacked-Yds)	107 (3-17)	220 (5-21)
Att-Comp-Int	21-11-0	35-23-1
Third Down Conversions (%)	4-13 (31%)	4-15(27%)
Fourth Down Conversions (%)	0-0 (0\%)	1-1 (Ì00%́)
Punts-Avg.	7-46.0	8-34.3
Fumbles-Lost	2-1	2-0
Penalties-Yards	7-70	5-40
Time of Possession	28:01	31:59

## **Individual Statistics**

Rams Rushing: T. Gurley 23-116, M. Brown 3-17, J. Goff 4-9

Jaguars Rushing: L. Fournette 21-130, B. Bortles 2-19, M. Lee 1-17, C. Ivory 2-3

Rams Passing: J. Goff 11-21-124 (TD)

Jaguars Passing: B. Bortles 23-35-241 (TD, INT)

Rams Receiving: R. Woods 5-70, C. Kupp 2-35, S. Watkins 1-11, G. Everett 1-4, T. Gurley 104

Jaguars Receiving: C. Ivory 9-74, M. Lee 5-83, A. Hurns 3-37, J. O'Shaughnessy 2-11, L. Fournette 2-8, B. Koyack 1-21, K. Cole 1-7

Sacks: Rams 5.0 (M. Barron, C. Barwin, M. Brockers, A. Donald, M. Fox) Sacks: Jaguars 3.0 (C. Campbell (2), T. Smith)

Interceptions: Rams 1 (N. Robey) Interceptions: Jaguars None

Paid Attendance: 56,232 Time: 3:06 Temperature: 88 degrees



## WEEK 7 AT INDIANAPOLIS

Oct. 22, 2017 at Lucas Oil Stadium

	±		<u> </u>	4	<u>UI</u>	riiial
JACKSONVILLE JAGUARS (4-3)	14	6	7	0	-	27
JACKSONVILLE JAGUARS (4-3) INDIANAPOLIS COLTS (2-5)	0	0	0	0	-	0

The Jaguars posted their first shutout since 2006 and tied the franchise record with 10 sacks in a dominant 27-0 win over the Colts at Lucas Oil Stadium. Despite missing offensive starters Leonard Fournette and Brandon Linder due to injury, and losing left tackle Cam Robinson on the second play, the Jaguars rolled up 518 total yards with a 300-yard passer, a 100-yard rusher and a 100-yard receiver. Blake Bortles completed 18 of 26 passes for 330 yards while being sacked just once, with completions of 52, 50 and 45 yards and a TD to Marcedes Lewis, and Allen Hurns caught 5 passes for 101 yards. Active for the first time all season, T.J. Yeldon contributed 122 yards on 9 carries including a 58-yarder. For just the fourth time in team history, the Jaguars scored on each of their first four possessions, with drives of 75, 70, 67 and 66 yards to build a 20-0 lead with 1:56 remaining in the first half. The halftime stats showed Jacksonville's domination with 342 total yards to Indianapolis' 72, 282 passing yards to 20, and 16 first downs to 5. Two lost fumbles ended back-to-back Jaguars possessions before Yeldon's 58-yard touchdown run in the third quarter produced a 27-0 lead. Jacksonville punted just twice on the day while the Colts were forced to punt seven times in addition to three drives ending on a failed fourth down. On defense, seven different players contributed to the 10-sack performance, led by **Yannick** Ngakoue's 2.5 sacks and Calais Campbell's 2, while Dante Fowler Jr. and Malik Jackson each had 1.5 sacks. The victory marked the Jaguars' sixth shutout in team history, and the 518 total yards were their third-most ever and best since 519 in 1998. The win kept the Jaguars in a tie for the AFC South lead at 4-3 – including a 2-1 division record – entering their bye week.

Team	Q	<u>Time</u>	Scoring Play	<b>Drive Info</b>
Jax	1	9:30	C. Ivory 1 yd. run (Lambo kick)	12-75, 5:30
Jax	1	5:01	M. Lewis 5 yd. pass from B. Bortles (Lamb	o kick)4-70, 1:54
Jax	2	7:38	J. Lambo 42 yd. Field Goal	12-67, 6:35
Jax	2	1:56	J. Lambo 33 yd. Field Goal	8-66, 3:51
Jax	3	5:%8	T. Yeldon 58 yd. run (Lambo kick)	6-91, 2:42

## **Team Statistics**

	<u>Jaguars</u>	<u>Colts</u>
First Downs (Run-Pass-Pen)	. 23 (6-14-3)	15 (5-10-0)
Total Yards-Plays-Avg	. 518-65-8.0	232-67-3.5
Rushing Yards-Attempts-Avg	. 188-37-5.1	96-20-4.8
Net Yards Passing (Sacked-Yds)	. 330 (1-0)	. 136 (10-64)
Att-Comp-Int	. 27-18-0	37-22-0
Third Down Conversions (%)	. 8-14 (57%)	5-15 (33%)
Fourth Down Conversions (%)	. 0-1 (Ò%)	0-3 (0%)
Punts-Avg.		
Fumbles-Lost	. 3-2	2-0
Penalties-Yards	. 4-24	5-55
Time of Possession	. 32:47	27:13

## **Individual Statistics**

Colts Rushing: F. Gore 9-34, J. Brissett 5-31, M. Mack 5-26, J. Ferguson 1-5 Jaquars Rushing: T. Yeldon 9-122, C. Ivory 17-47, B.Bortles 4-11, C. Grant 6-8

Colts Passing: J. Brissett 22-37-200 Jaguars Passing: B. Bortles 18-26-330 (TD)

**Colts Receiving:** J. Doyle 6-44, M. Mack 4-40, D. Moncrief 2-30, T. Hilton 2-27, C. Rogers 2-21, Q. Bray 2-17, K. Aiken 2-8, D. Daniels 1-7, B. Williams 1-6 **Jaguars Receiving:** A. Hurns 5-101, M. Lee 4-72, K. Cole 2-64, M. Lewis 2-29, T. Yeldon 2-15, C. Grant 1-28, T. Bohanon 1-14, B. Koyack 1-7

Sacks: Colts 1.0 (H. Anderson)

**Sacks: Jaguars** 10.0 (Ngakoue 2.5; Campbell 2.0; Fowler Jr. 1.5; Jackson 1.5; S. Day 1.0; M. Jack 1.0; E. Ankou 0.5)

Interceptions: Colts 0
Interceptions: Jaguars 0

Paid Attendance: 63,104 Time: 2:55 Temperature: 72 degrees



## WEEK 9 vs. CINCINNATI BENGALS

Nov. 5, 2017 at EverBank Field

	_ <u>+</u>	∠	<u> </u>	4	<u>UI</u>	riiial
CINCINNATI BENGALS (3-5)	0	7	0	0		7
CINCINNATI BENGALS (3-5) JACKSONVILLE JAGUARS (5-3)	3	10	3	7		23

The Jaguars played a dominant game at EverBank Field to earn their first home win and first consecutive wins of the season, 23-7 against Cincinnati. Blake Bortles completed 24 of 38 passes for 259 yards and a touchdown to Marqise Lee to lead an offense that converted 12 of 18 third downs and gained 407 yards without a sack or a turnover. Chris Ivory, subbing for an inactive Leonard Fournette, turned in 104 combined yards with 70 rushing and 34 receiving. The Jacksonville defense was stingy, holding the Bengals to 148 total yards including 37 rushing and limiting Andy Dalton to just 10 completions while sacking him twice. The Jaguars started slowly, losing a T.J. Yeldon fumble on the first drive before scoring on four straight possessions with field goals by Josh Lambo of 32, 56 and 25 yards in addition to Lee's 3-yard scoring catch in the second quarter which capped a 15-play, 96-yard drive. Cincinnati responded to that score with their only points of the day with Joe Mixon scoring on a 7-yard run to cap an 80-yard drive highlighted by Dalton's 59-yard completion to Tyler Kroft to the Jacksonville 19. Lambo's 56-yard field goal came with 28 seconds left in the first half to give the Jaguars a 13-7 lead, and on the ensuing play a fight between A.J. Green and Jalen Ramsey resulted in both players being ejected. In the third quarter Lambo hit his 25-yard field goal for a 16-7 lead, but the game was broken open on the second play of the fourth quarter when Jaydon Mickens gathered a Bengals punt at the 37 and raced 63 yards for a touchdown and a 23-7 lead. On their final possession the Jaguars advanced to the Cincinnati 1-yard line before kneeling on fourth down with 33 seconds remaining. The Jaguars posted a possession time of 40:14, while in the second half the Bengals were held to 31 total yards with 5 rushing and 26 passing. Calais Campbell and Malik Jackson each got a sack, giving Campbell a league-leading 11 through 8 games.

<u>Team</u>	Q	<u>Time</u>	Scoring Play	<u>Drive Info</u>
Jax	1	2:34	J. Lambo 32 yd. Field Goal	9-71, 4:02
Jax	2	6:57	M. Lee 3 yd. pass from B. Bortles (Lambo ki	ck) 15-96, 7:55
Cin	2	4:13	J. Mixon 7 yd. run (Koehn kick)	5-80, 2:44
Jax	2	0:23	J. Lambo 56 yd. Field Goal	11-37, 3:50
Jax	3	6:51	J. Lambo 25 yd. Field Goal	9-79, 4:39
Jax	4	14:35	J. Mickens 63 yd. punt return (Lambo kick)	

## Team Statistics

	<u>Bengals</u>	<u>Jaquars</u>
First Downs (Run-Pass-Pen)		
Total Yards-Plays-Avg	. 148-37-4.0	407-78-5.2
Rushing Yards-Attempts-Avg	. 29-17-1.7	148-40-3.7
Net Yards Passing (Sacked-Yds)	. 119 (2-17)	259 (0-0)
Att-Comp-Int	. 18-1Ò-0	38-24-0´
Third Down Conversions (%)	. 1-8 (13%)	12-18 (67%)
Fourth Down Conversions (%)		
Punts-Avg.	. 7-48.0	2-47.0
Fumbles-Lost	. 0-0	1-1
Penalties-Yards	. 8-78	5-50
Time of Possession		

## **Individual Statistics**

Bengals Rushing: J. Mixon 13-31, A. Dalton 3--1, G. Bernard 1--1 Jaguars Rushing: C. Ivory 20-69, T. Yeldon 11-41, B. Bortles 5-20, C. Grant 4-18

**Bengals Passing:** A. Dalton 10-18-136 **Jaguars Passing:** B. Bortles 24-38-259 (TD)

**Bengals Receiving:** J. Mixon 3015, T. Kroft 2-79, B. LaFell 2-28, J. Malone 1-13, A. Green 1-6, G. Bernard 1--5 **Jaguars Receiving:** M. Lee 8-75, M. Lewis 3-49, K. Cole 3-47, C. Ivory 3-34, A. Hurns 3-31, T. Yeldon 2-11, J. O'Shaugnessy 1-6, T. Bohanon 1-6

Sacks: Bengals None

Sacks: Jaguars 2.0 (C. Campbell, M. Jackson)

Interceptions: Bengals None Interceptions: Jaguars None

Paid Attendance: 60,720 Time: 2:57 Temperature: 78 degrees



## 🛼 WEEK 10 vs. LOS ANGELES CHARGERS

Nov. 12, 2017 at EverBank Field

	<u>1</u>	<u>2</u>	<u>3</u>	4	<u>0T</u>	<u>Final</u>
LOS ANGELES CHARGERS (3-6)	0	7	7	3	0	17
JACKSONVILLE JAGUARS (6-3)	6	0	8	3	3	20

In a wild game that came down to four turnovers in the final two minutes of regulation and overtime, the Jaguars got a gutsy 20-17 overtime win against the Chargers. With the teams combining for 19 punts, scoring was hard to come by. The Jaguars scored first on a fake punt, with Corey Grant running 56 yards to pay dirt in the first quarter, but the extra point was blocked. Los Angeles scored with 47 seconds left in the first half on a 28-yard catch-and-run by Austin Ekeler, giving the visitors a 7-6 halftime lead. The Chargers scored again on their next possession early in the third quarter when Philip Rivers again hit Ekeler, this time with a 22-yard touchdown pass. The Jaguars' best drive of the day came two series later, when they marched 84 yards in 11 plays with Blake Bortles connecting with Marqise Lee on a 6-yard scoring play. Bortles then threw to Lee for the two-point conversion to knot the score at 14-14 with 2:10 remaining in the third. The teams exchanged punts – and the Jaguars lost long snapper Matt Overton to injury – In a wild game that came down to four turnovers in the final two minutes of exchanged punts - and the Jaguars lost long snapper Matt Overton to injury before **Nick Novak** kicked a 50-yard field goal to give the Chargers the lead again at 17-14 early in the fourth quarter. More punts ensued, with **Tommy Bohanon** filling in for Overton on punt snaps, until the two-minute warning. With two minutes remaining Bortles was intercepted by Tre Boston at the Los Angeles 42, but on the ensuing play the Chargers gave it back when Malik Jackson forced Ekeler to fumble. Los Angeles returned the favor three plays later when Boston again picked off Bortles with 1:24 left in regulation. The Jacksonville defense then held and forced a punt, and the Jaguars took over at their own 48 with 58 seconds to go. A roughing the passer penalty moved them to the 20 before Josh Lambo kicked a 34-yard field goal – with **Tyler Shatley** filling in on placekick snaps – to tie the score at 17-17 with 3 seconds remaining. In overtime the Jaguars got first possession but were forced to punt. Taking over at their own 10, the Chargers ran two plays before Rivers was intercepted by A.J. Bouye, who returned the pick 51 yards to the Los Angeles 2. A taunting penalty backed them up to the 17, and four plays later Lambo kicked the game-winner from 30 yards.

Team Jax	<b>Q</b>	<u>Time</u> 0:24	Scoring Play C. Grant 56 yd. run (kick blocked)	Drive Info 8-90, 3:56
LAC	2	0:47	A. Ekeler 28 yd. pass from P. Rivers (Novak kic	
LAC	3	10:29	A. Ekeler 22 yd. pass from P. Rivers (Novak kic	k) 6-76, 3:23
Jax	3	2:03	M. Lee 6 yd. pass from B. Bortles (Bortles-Lee pass)	11-84, 4:12
LAC	4	10:35	N. Novak 50 yd. Field Goal	7-45, 3:19
Jax	4	0:03	J. Lambo 34 yd. Field Goal	6-36, 0:55
Jax	5	3:!2	J. Lambo 30 yd. Field Goal	4-5, 1:59

## **Team Statistics**

	Chargers	<b>Jaguars</b>
First Downs (Run-Pass-Pen)	8 (2-5-1)	.26 (7-15-4)
Total Yards-Plays-Avg	148-37-4.0	. 407-78-5.2
Rushing Yards-Attempts-Avg	29-17-1.7	. 148-40-3.7
Net Yards Passing (Sacked-Yds)	119 (2-17)	259 (0-0)
Att-Comp-Int	18-10-0	38-24-0
Third Down Conversions (%)	1-8 (13%)	12-18 (67%)
Fourth Down Conversions (%)	0-0 (0%)	0-1 (0%)
Punts-Avg	7-48.0	2-47.0
Fumbles-Lost	0-0	1-1
Penalties-Yards	8-78	5-50
Time of Possession	19:46	40:14

## **Individual Statistics**

Chargers Rushing: A. Ekeler 10-42, M. Gordon 16-27, T. Benjamin 1-13, K. Allen

Jaguars Rushing: C. Grant 1-56, B. Bortles 5-34, L. Fournette 17-33, T. Yeldon 3-11, C. Ivory 1-1

Chargers Passing: P. Rivers 21-37-235 (2 TDs, INT) Jaguars Passing: B. Bortles 28-51-273 (TD, 2 INTs)

Chargers Receiving: A. Ekeler 5-77, M. Gordon 5-15, K. Allen 4-48, Ty. Williams **Jaguars Receiving:** A. Hurns 7-70, M. Lee 6-55, T. Yeldon 6-39, K. Cole 3-61, M. Lewis 2-29, L. Fournette 2-13, J. Mickens 1-11

Sacks: Chargers 3.0 (D. King, J. Bosa, K. Emanuel) Sacks: Jaquars None

Interceptions: Chargers 2 (T. Boston) Interceptions: Jaguars 1 (A. Bouye)

Paid Attendance: 60, 835 Time: 3:43 Temperature: 76 degrees



## **WEEK 11 AT CLEVELAND BROWNS**

Nov. 19, 2017 at FirstEnergy Stadium

	<u>1</u>	2	<u>3</u>	4	<u>01</u>	<u>Final</u>
JACKSONVILLE JAGUARS (7-3)	7	3	0	9	-	19
CLEVELAND BROWNS (0-10)	0	7	0	0	-	7

On a blustery, 38-degree day in Cleveland the Jaguars took advantage of five takeaways, five sacks and a defensive touchdown to get their fourth consecutive win and take sole possession of the AFC South lead at 7-3. The tone was set early, as DeShone Kizer was sacked by Malik Jackson on his first pass attempt, earty, as **Desirone Rizer** was sacked by **Matik Jackson** on his first pass attempt, intercepted by **Telvin Smith** on his second, and sacked by **Yannick Ngakoue** on his third. The Jaguars converted Smith's interception into a 33-yard touchdown drive on the only red zone possession of the day for either team, with **Blake Bortles** hitting **Marcedes Lewis** in the end zone with a 10-yard scoring pass for a 7-0 lead. **Josh Lambo** kicked a 38-yard field goal early in the second period, but Cleveland answered on the next series with a 66-yard drive capped by Kizer's 27-yard touchdown pass to **Duke Johnson Jr.** to make it 10-7. Jacksonville had charge to extend the lead before before betting but Lambe's (1) and 61-desired by the lambe's (1) and 61-desir a chance to extend the lead before halftime but Lambo's 41-yard field goal try at the end of a 13-play drive was wide right. In the third period the Jaguars forced a muffed punt return and took possession at the Cleveland 31, but three plays later Bortles was sacked and fumbled the ball back to the Browns. **A.J. Bouye** got the Jaguars' third takeaway of the day when he intercepted Kizer midway through the fourth quarter, and the Jaguars capitalized with Lambo's 39-yard field goal to go up 13-7 with 3:31 remaining. Cleveland threatened, reaching the Jaguars 40 with 1:48 left, but Kizer was sacked by **Calais Campbell** and Ngakoue, and **Dante** Fowler recovered the fumble. Still trailing by just 6, the Browns utilized all three of their timeouts and forced a punt, regaining possession at their own 20 with 1:34 remaining. But on the first snap Ngakoue sacked Kizer again and forced another fumble, which Smith recovered in the end zone to extend the lead to 19-7. Cleveland drove to the Jacksonville 22-yard line before turning the ball over on downs, and the Jaguars ended the game in victory formation. Ngakoue finished with 2.5 sacks and 2 forced fumbles, while the offense was led by **Leonard Four**nette's 111 rushing yards and 4.0-yard average per carry.

<u>Team</u>	Q		Scoring Play	<b>Drive Info</b>
Jax	1	6:54	M. Lewis 10 yd. pass from B. Bortles (Lambo kie	ck)4-33, 1:42
Jax	2	14:14	J. Lambo 38 yd. Field Goal	<b>8-47</b> , <b>3:33</b>
Cle	2	11:28	D. Johnson 27 yd. pass from D. Kizer (Gonzalez	kick) 5 - 66,
2:46			• ,	*
Jax	4	3:31	J. Lambo 39 yd. Field Goal	8-31, 4:52
Jax	4	1:14	T. Smith fumble recovery in end zone (run faile	d)

## Team Statistics

	<u>Jaguars</u>	<u>Browns</u>
First Downs (Run-Pass-Pen)	15 (7-8-0)	11 (2-9-0)
Total Yards-Plays-Avg	284-76-3.7	184-55-3.3
Rushing Yards-Attempts-Avg	139-44-3.2	50-18-2.8
Net Yards Passing (Sacked-Yds)	145 (2-9)	179 (5-45)
Att-Comp-Int		
Third Down Conversions (%)	6-20 (30%)	3-13 (23%)
Fourth Down Conversions (%)	1-1 (Ì00%)	0-1 (0%) ′
Punts-Avg.		
Fumbles-Lost	5-1	5-3
Penalties-Yards	2-26	0-0
Time of Possession	36:55	23:05

## Individual Statistics

Browns Rushing: D. Kizer 5-22, I. Crowell 11-18, D. Johnson 2-10 Jaguars Rushing: L. Fournette 28-111, T. Yeldon 5-15, C. Ivory 6-6, B. Bortles 4-4, T. Bohanon 1-3

Browns Passing: D. Kizer 16-323-179 (TD, 2 INTs) Jaguars Passing: B. Bortles 17-30-154 (TD)

Browns Receiving: C. Coleman 6-80, D. Johnson 4-56, K. Britt 2-5, R. Louis 1-15, D. Njoku 1-13, S. DeValve 1-5, M. Dayes 1-5 Jaguars Receiving: M. Lee 5-45, D. Westbrook 3-35, K. Cole 3-24, M. Lewis 2-26, L. Fournette 2-7, J. O'Shaughnessy 1-12, T. Yeldon 1-5

Sacks: Browns 2.0 (J. Burgess 1.0, C. Kirksey 1.0) Sacks: Jaguars 5.0 (Ngakoue 2.5, Fowler 1.0, M. Jackson 1.0, Campbell 0.5)

Interceptions: Browns none

Interceptions: Jaguars 2 (A. Bouye, T. Smith)

Paid Attendance: 57,003 Time: 3:10 **Temperature:** 38 degrees



## WEEK 12 AT ARIZONA CARDINALS

Nov. 26, 2017 at University of Phoenix Stadium

	<u>1</u>	<u>2</u>	<u>3</u>	<u>4</u>	<u>0T</u>	<u>Final</u>
JACKSONVILLE JAGUARS (7-4)	0	3	7	14	-	24
ARIZONA CARDINALS (5-6)	3	10	3	11	-	27

Phil Dawson's 57-yard field goal with one second remaining gave Arizona a hard-fought 27-24 win in the Jaguars' first-ever appearance at University of Phoenix Stadium. The Cardinals led most of the game, taking a 13-0 second-quarter lead on Dawson field goals of 34 and 42 yards and a 29-yard touchdown pass from Blaine Gabbert to Ricky Seals-Jones. Josh Lambo's 43-yard field goal at the end of the second quarter made it 13-3 at halftime, but Arizona extended its lead to 16-3 on the opening drive of the third quarter on Dawson's third field goal of the day, this time from 48 yards. The Jaguars responded on the next series with their first touchdown of the day, a one-yard run by **Blake Bortle**s which capped a 75-yard drive that featured a 24-yard catch by **Keelan Cole** and a 28-yard Bortles run. Each team scored twice in the fourth quarter after the period began with a 16-10 Arizona lead. Jacksonville took its first and only lead of the day on a defensive score when **Yannick Ngakoue**'s strip-sack was picked up and advanced 10 yards into the end zone by **Calais Campbell**, who was facing his longtime former team for the first time. But the Jaguars' 17-16 lead was short-lived as Arizona answered with a 75-yard drive on which Gabbert threw a 52-yard touchdown pass to Jaron Brown. Jacksonville would not go away, however, as Corey Grant returned the ensuing kickoff 68 yards to the Arizona 38. Four plays later Bortles ran it in from 17 yards out to tie the score at 24-24 with 7:26 left. An exchange of interceptions followed, with Barry Church picking off Gabbert before Tyrann Mathieu picked off Bortles. Neither team could capitalize, but the Jaguars had the ball at their own 10 with 1:14 remaining and failed to gain a first down, punting the ball back to the Cardinals. A 12-yard return gave them possession at their own 39, and 10- and 12-yard completions by Gabbert moved them to the Jacksonville 39 from where Dawson pailed his 57-yarder with one second left. where Dawson nailed his 57-yarder with one second left.

Team	Q	<u>Time</u>	Scoring Play	<b>Drive Info</b>
Ari	1	8:22	P. Dawson 34 yd. Field Goal	9-51, 4:51
Ari	2	9:00	P. Dawson 42 yd. Field Goal	5-36, 2:08
Ari	2	4:44	R. Seals-Jones 29 yd. pass from B. Gabbert (Dawson kid	<) 4-41, 2:07
Jax	2	0:15	J. Lambo 43 yd. Field Goal	8-31, 1:45
Ari	3	11:29	P. Dawson 48 yd. Field Goal	8-45, 3:31
Jax	3	7:33	B. Bortles 1 yd. run (Lambo kick)	7-75, 3:56
Jax	4	12:10	C. Campbell 10 yd. fumble return (Lambo kick)	
Ari	4	9:07	Ja. Brown 52 yd. pass from Gabbert (Gabbert-Fitzgerald p	ass) 6-75, 3:03
Jax	4	7:26	B. Bortles 17 yd. run (Lambo kick)	4-38, 1:41
Ari	4	0:01	P. Dawson 57 yd. Field Goal	3-22, 0:15

## Team Statistics

	<u>Jaguars</u>	<u>Cardinals</u>
First Downs (Run-Pass-Pen)	19 (4-11-4)	. 20(5-12-3)
Total Yards-Plays-Avg	219-58-3.8	. 344-70-4.9
Rushing Yards-Attempts-Avg		
Net Yards Passing (Sacked-Yds)	160 (3-32)	241 (1-5)
Att-Comp-Int		
Third Down Conversions (%)	1-12 (8%)	.7-17 (41%)
Fourth Down Conversions (%)	1-1 (100%)	0-0 (0%)
Punts-Avg		
Fumbles-Lost	3-2	2-1
Penalties-Yards	5-45	10-98
Time of Possession		

## **Individual Statistics**

Cardinals Rushing: A. Peterson 20-79, B. Gabbert 6-17, K. Williams 3-8, D. Foster 1-4, C. Williams 1-0

Jaguars Rushing: B. Bortles 6-62, L. Fournette 12-25, T. Yeldon 3-10, C. Ivory

Cardinals Passing: B. Gabbert 22-38-241 (2 TDs, INT) Jaguars Passing: B. Bortles 19-33-160 (TD, INT)

Cardinals Receiving: R. Seals-Jones 4-72, A. Peterson 4-20, D. Foster 3-18, L. Fitzgerald 3-12, T. Niklas 2-22, J. Gresham 2-13, Ja. Brown 1-52, J. Nelson 1-14, K. Williams 1-10, C. Williams 1-8

Jaguars Receiving: D. Westbrook 6-41, T. Yeldon 5-42, L. Fournette 3-17, K. Cole 2-30, M. Lee 1-13, M. Lewis 1-10, J. O'Shaughnessy 1-7

Sacks: Cardinals 3.0 (C. Jones 2.0, O. Pierre 1.0) Sacks: Jaguars 1.0 (Y. Ngakoue)

Interceptions: Cardinals 1 (T. Mathieu) Interceptions: Jaguars 1 (B. Church)

Paid Attendance: 63,891 **Time:** 3:18 Temperature: N/A



## **WEEK 13 vs. INDIANAPOLIS COLTS**

Dec. 3, 2017 at EverBank Field

	<u>1</u>	2	<u>3</u>	4	<u>01</u>	<u>Final</u>
INDIANAPOLIS COLTS (3-9)	0	3	7	0		10
JACKSONVILLE JAGUARS (8-4)	7	9	11	3		30

The Jaguars played one of their most impressive games of the season, gaining 426 total net yards and converting 9 of 15 third downs as Blake Bortles completed 26 of 35 passes for 309 yards and two TDs to lead a 30-10 win against the Colts. A fast start set the tone as Jacksonville scored on its first three drives of 11, 11 and 12 plays to build a 16-3 lead, with Bortles throwing touchdown passes of 4 and 8 yard to Margise Lee and Keelan Cole. The Jaguars' first possession was extended by the team's third successful fake punt of the season when Brad Nortman completed a 29-yard pass to James O'Shaughnessy on fourth-and-7. The second touchdown came at the two-minute warning of the first half, before a Jalen Ramsey interception at the Jacksonville 7-yard line ended the Colts' last drive of the half. The Jaguars scored on both of their third-quarter possessions, with Leonard Fournette running in from 5 yards out and Josh Lambo nailing a 23-yard field goal. Indianapolis tried to keep pace with **Jacoby Brissett** throwing a 40-yard touchdown pass to T.Y. Hilton, but the Jaguars took a 27-10 lead into the fourth quarter. Lambo's 39-yard field goal in the final period was set up by **Tashaun Gipson**'s interception with just over six minutes left. **Calais Campbell** broke the by increasing his sack total to 12.5 in the first quarter. Through 12 games the Jaguars defense led the NFL in scoring, total defense, pass defense, forced fumbles, fumble recoveries and sacks. Winners of five of their last six games, including three straight at home, the Jaguars moved to four games over 500 in the month of December for the first time since 2007. In the Jaguars' four games played following a loss they improved to 4-0 and outscored opponents 131-26. On the season Bortles found success in the red zone, throwing 12 touchdowns and no interceptions through 12 games.

<u>Team</u>	Q	<u>Time</u>	Scoring Play Drive Info
Jax	1	6:18	M. Lee 4 yd. pass from B. Bortles (Lambo kick) 11-80, 5:18
Jax	2	12:43	J. Lambo 30 yd. Field Goal 11-57, 5:14
Ind	2	7:02	A. Vinatieri 27 yd. Field Goal 10-69, 5:41
Jax	2	1:55	K. Cole 8 yd. pass from B. Bortles (pass failed) 12-75, 5:07
Jax	3	10:34	L. Fournette 5 yd. run (Bortles-Lewis pass) 8-67, 4:26
Ind	3	6:40	T. Hilton 40 yd. pass from J. Brissett (Vinatieri kick) 9-75, 3:54
Jax	3	0:34	J. Lambo 23 yd. Field Goal 11-81, 6:06
Jax	4	2:53	J. Lambo 39 yd. Field Goal 6-31, 3:10

## **Team Statistics**

	<u>Colts</u>	<u>Jaguars</u>
First Downs (Run-Pass-Pen)	17 (7-8-2)	22 (5-16-1)
Total Yards-Plays-Avg	290-66-4.4	426-64-6.7
Rushing Yards-Attempts-Avg	141-26-5.4	96-27-3.6
Net Yards Passing (Sacked-Yds)	174 (4-25)	330 (1-8)
Att-Comp-Int		
Third Down Conversions (%)	5-15 (33%)	9-15 (60%)
Fourth Down Conversions (%)	4-4 (100%)	1-1 (Ì00%)
Punts-Avg.	4-46.8	2-38.0 ´
Fumbles-Lost	1-0	1-0
Penalties-Yards	4-31	6-55
Time of Possession		

## **Individual Statistics**

Colts Rushing: F. Gore 13-61, M. Mack 6-46, J. Brissett 6-26, C. Rogers 1--2 Jaguars Rushing: L. Fournette 20-57, B.Bortles 3-27, C. Ivory 4-12

Colts Passing: J. Brissett 21-36-174 (TD, 2 INTs) Jaguars Passing: B. Bortles 26-25-309 (2 TDs), B. Nortman 1-1-29

Colts Receiving: D. Moncrief 5-37, C. Rogers 4-35, T. Hilton 3-51, J. Doyle 3-16, J. Ferguson 3-16, B. Williams 2-11, M. Mack 1-8

Jaguars Receiving: M. Lee 7-86, D. Westbrook 6-78, M. Lewis 4-46, K. Cole 3-49,

L. Fournette 3-22, T. Yeldon 2-25, J. O'Shaugnessy 1-29, C. Ivory 1-3

Sacks: Colts 1.0 (T. Basham)

Sacks: Jaguars 4.0 (P. Posluszny 1.5, C. Campbell 1.0, M. Jackson 1.0, B. Brown

Interceptions: Colts None

Interceptions: Jaguars 2 (J. Ramsey, T. Gipson)

Paid Attendance: 61,207 Time: 3:01 Temperature: 70 degrees



## **WEEK 14 vs. SEATTLE SEAHAWKS**

Dec. 10, 2017 at EverBank Field

<u>**3**</u> 10 **Final 4** 14 <u>2</u> **SEATTLE SEAHAWKS (8-5)** 24 JACKSONVILLE JAGUARS (9-4)

The Jaguars dominated the second half with 27 points before having to hold off a late Seahawks rally, but the 30-24 victory moved them to 9-4 for their first winning season since 2007. A quiet first half gave Jacksonville a 3-0 lead on Josh Lambo's 38-yard field goal. A very productive third quarter saw the Jaguars take control by scoring four times and getting two interceptions by **A.J. Bouye**. Bouye's first theft came on the second play of the second half when he picked off Russell Wilson, setting up a **Blake Bortles**pray of the second half when he picked off Russelt Wilson, setting up a **Blake Bortles**to-**Dede Westbrook** 18-yard touchdown pass, the first touchdown of Westbrook's career.

Seattle countered with a 28-yard field goal, and on the ensuing kickoff **Corey Grant** fumbled the return and Seattle had to cover just 26 yards in two plays to tie the score at 10-10 on **Doug Baldwin**'s 26-yard scoring catch. The Jaguars' response was emphatic, as Bortles hit **Keelan Cole** with a 75-yard bomb on the next play for a 17-10 lead. The stout Jacksonville defense then forced a Seahawks punt, which **Jaydon Mickens** fielded on one hop and returned 72 yard to the Seattle one. Leonard Fournette finished in the end zone on the next play - giving the Jaguars three touchdowns on three consecutive offensive snaps – to extend the lead to 24-10. Bouye then got his second interception on the Seahawks' final play of the quarter, this time at the Jacksonville two-yard line. on the sealawks find play of the quarter, this time at the Jacksonvite two-yard time. A wild fourth quarter featured two more Lambo field goals and two Seattle touchdowns as the Jaguars saw their 17-point lead shrink twice. Lambo's 51-yard field goal made it 27-10, but on the next play Wilson hit **Paul Richardson** with a 61-yard touchdown pass to make it 27-17. Lambo's 32-yarder on the next series gave the Jaguars a 30-17 lead, but Seattle answered again with a 74-yard Wilson bomb to **Tyler Lockett** to make it a six-point game at 30-24 with 3:42 remaining. Seattle's last possession ended on downs after **Malik Jackson** sacked Wilson on third down, forcing a 4th-and-9 which the Seahawks could not convert. Skirmishes on the Jaguars' final possession from Victory formation resulted in two Seahawks players being ejected. Fournette finished with 101 yards on 24 carries in addition to 4 receptions, while Bortles completed 18 of 27 passes for 268 yards and two touchdowns.

Team Jax Jax Sea Sea Jax Jax Jax Jax Jax Jax Sea Jax	<b>Q</b> 1 3 3 3 3 4 4 4 4	Time 6:26 12:02 8:30 7:32 7:21 5:37 10:04 9:48 4:05	Scoring Play J. Lambo 38 yd. Field Goal D. Westbrook 18 yd. pass from B. Bortles (Lambo kick) S-42, 2:35 S. Walsh 26 yd. Field Goal D. Baldwin 26 yd. pass from R. Wilson (Walsh kick) S-25, :51 K. Cole 75 yd. pass from B. Bortles (Lambo kick) S-75, :11 L. Fournette 1 yd. run (Lambo kick) J. Lambo 51 yd. Field Goal J. Lambo 32 yd. Field Goal S-75, :54 S-7
Jax	4	4:05	J. Lambo 32 yd. Field Goal 9-54, 5:43
Sea	4	3:42	T. Lockett 74 yd. pass from R. Wilson (Walsh kick) 2-79, :23

## **Team Statistics**

	<u>Seahawks</u>	<u>Jaguars</u>
First Downs (Run-Pass-Pen)	17 (9-6-2)	. 19(7-12-0)
Total Yards-Plays-Avg	401-57-7.0	. 425-65-6.5
Rushing Yards-Attempts-Avg	141-24-5.9	. 157-38-4.1
Net Yards Passing (Sacked-Yds)	260 (2-11)	268 (0-0)
Att-Comp-Int		
Third Down Conversions (%)	2-9 (22%)	.4-13 (31%)
Fourth Down Conversions (%)		
Punts-Avg.		
Fumbles-Lost	0-0	1-1
Penalties-Yards	6-73	7-48
Time of Possession	26:59	33:01

## **Individual Statistics**

Seahawks Rushing: M. Davis 15-66, R. Wilson 5-50, J. McKissic 3-15, T. Lockett

Jaguars Rushing: L. Fournette 24-101, C. Ivory 6-48, T. Yeldon 2-9, B. Bortles

Seahawks Passing: R. Wilson 17-31-271 (3 TDs, 3 INTs) Jaguars Passing: B. Bortles 18-27-268 (2 TDs)

Seahawks Receiving: J. McKissic 5-20, T. Lockett 4-90, D. Baldwin 3-78, P. Rich-

ardson 3-72, L. Wilson 1-12, M. Davis 1--1

Jaguars Receiving: D. Westbrook 5-81, M. Lee 5-65, L. Fournette 4-18, K. Cole 3-99, L. Pinkard 1-5

Sacks: Seahawks None

Sacks: Jaguars 2.0 (Y. Ngakoue, M. Jackson)

Interceptions: Seahawks None

Interceptions: Jaguars 3 (J. Ramsey, A. Bouye[2])

Paid Attendance: 64,431 Time: 3:21 Temperature: 54 degrees



## **WEEK 15 vs. Houston Texans**

Dec. 17, 2017 at EverBank Field

<u>Final</u> <u>2</u> <u>4</u> 0 **HOUSTON TEXANS (4-10)** JACKSONVILLE JAGUARS (8-4) 45

The Jaguars clinched their sixth 10-win season and their first playoff berth since 2007 with a dominant 45-7 home victory against the Houston Texans, improving to 10-4. Blake Bortles turned in his third straight strong performance, completing 21 of 29 passes for 326 yards and 3 touchdowns. A trio of rookie wide receivers caught 13 of his passes, with Keelan Cole leading with 7 catches for 186 yards - including a 73-yarder - and one touchdown while Jaydon Mickens scored two early touchdowns among his four catches and 61 yards. Fullback Tommy Bohanon added two one-yard touchdown runs. The Jaguars gained 464 yards while limiting Houston to 186, and scored touchdowns on all six of their red zone possessions. Jacksonville built a 31-0 halftime lead and at that point had 289 total yards to Houston's 58. The lone turnover of the day – an interception by Barry Church with 37 second left in the second quarter – set up Cole's touchdown catch and Bortles' third touchdown pass of the day with 26 seconds remaining before halftime. Church's interception marked the team's 31st takeaway of the season to break the franchise record of 30 reached four times previously. Calais Campbell extended his team record with two sacks, giving him 14.5 through 14 games, while Malik Jackson and Dante Fowler Jr. each added a sack. Bortles' 143.8 passer rating was a career high. The win gave the Jaguars a 4-1 division record, marking just the second time they'd won four AFC South games since realignment in 2002.

<u>Team</u>	Q	<u>Time</u>	Scoring Play	<b>Drive Info</b>
Jax	1	3:52	T. Bohanon 1 yd. run (Lambo kick)	13-78, 6:52
Jax	2	14:45	J. Mickens 5 yd. pass from B. Bortles (Lambo kick)	5-59, 1:59
Jax	2	10:12	J. Mickens 14 yd. pass from B. Bortles (Lambo kick	6-63, 2:59
Jax	2	0:53	J. Lambo 38 yd. Field Goal	8-25, 0:56
Jax	2	0:26	K. Cole 9 yd. pass from B. Bortles (Lambo kick)	2-45, 0:11
Hou	3	8:12	D. Hopkins 25 yd. pass from T. Yates (Fairbairn kick)	8-81, 4:30
Jax	3	7:13	T. Bohanon 1 yd. run (Lambo kick)	3-74, 0:59
Jax	4	10:26	C. Grant 8 yd. run (Lambo kick)	4-45, 2:07

## Team Statistics

	Texans	Jaguars
First Downs (Run-Pass-Pen)	9 (3-6-0)	. 25(8-14-3)
Total Yards-Plays-Avg	. 186-56-3.3	. 464-68-6.8
Rushing Yards-Attempts-Avg	87-21-4.1	. 138-38-3.6
Net Yards Passing (Sacked-Yds)	. 99 (4-29)	326 (1-0)
Att-Comp-Int	. 31-12-1	29-21-0
Third Down Conversions (%)	4-16 (25%)	3-10 (30%)
Fourth Down Conversions (%)		
Punts-Avg.	. 11-47.1	6-47.2
Fumbles-Lost	2-0	0-0
Penalties-Yards	. 14-127	8-54
Time of Possession	26:42	33:18

## **Individual Statistics**

Texans Rushing: A. Blue 12-55, L. Miller 9-32 Jaguars Rushing: C. Grant 10-69, C. Ivory 17-42, T. Yeldon 7-27, T. Bohanon 2-2, C. Henne 2--2

Texans Passing: T. Yates 12-31-128 (TD, INT) Jaguars Passing: B. Bortles 21-29-326 (3 TDs)

Texans Receiving: W. Fuller V 5-44, D. Hopkins 4-80, L. MIller 2-1, J. Prosch 1-3 Jaguars Receiving: K. Cole 7-186, J. Mickens 4-61, T. Yeldon 4-25, D. Westbrook 2-21, M. Lewis 2-18, J. O'Shaugnessy 1-15, B. Koyack 1-0

Sacks: Texans 1.0 (B. Cushing)
Sacks: Jaguars 4.0 (C. Campbell 2.0, M. Jackson 1.0, D. Fowler 1.0)

Interceptions: Texans None

Interceptions: Jaguars 1 (B. Church)

Paid Attendance: 64,701 Time: 3:16 Temperature: 72 degrees



## 🛼 WEEK 16 <u>at san Francisco 49ers</u>

Dec. 24, 2017 at Levi's Stadium

	<u>1</u>	2	<u>3</u>	4	<u>0T</u>	<u>Final</u>
JACKSONVILLE JAGUARS (10-5)	0	16	3	14	-	33
ARIZONA CARDINALS (5-10)	10	6	7	21	-	44

On the day that the Jaguars claimed their first AFC South championship, they battled back from a 16-0 deficit to take a third-quarter lead, but turnovers doomed them in a 44-33 loss in their first appearance at Levi's Stadium. The 49ers scored a touchdown and a field goal on their first two drives and then Dontae Johnson returned a Blake Bortles interception 50 yards for a touchdown to make it 16-0 early in the second quarter, but Jalen Myrick then blocked Robbie Gould's point-after try and Aaron Colvin scooped and scored to give the Jaguars their first two points. That ignited the Jaguars as they took the ensuing kickoff and marched 75 yards in 11 plays with Leonard Fournette's 1-yard touchdown run making it a 7-point game at 16-9. Barry Church ended San Francisco's next possession with an interception of Jimmy Garoppolo in the end zone on 3rd-and-goal from the 7. The offense responded again with an 80-yard drive to tie the game at 16-16 with 10 seconds left in the first half on Bortles' 5-yard scoring pass to Jaelen Strong, who had just joined the active roster the day before. The Jaguars began the second half by taking their first – and only – lead of the day at 19-16 on Josh Lambo's 45-yard field goal, but the 49ers picked off Bortles again, setting up a Garoppolo-to-George Kittle 8-yard touchdown pass to reclaim the lead at 23-19. San Francisco's next two possessions had the same result, with another Garoppolo touchdown pass and a Carlos Hyde run extending the advantage to 18 points at 37-19 midway through the fourth quarter. But the Jaguars battled back again with a 16-play, 85-yard series which T.J. Yeldon capped with a 1-yard run before a successful two-point try to get within 10 at 37-27. A recovered onside kick set up a 3-play, 46-yard scoring drive with James O'Shaughnessy catching Bortles' 11-yard touchdown pass, but Lambo's PAT banged off the right upright to leave the Jaguars with a 4-point deficit at 37-33 with 1:50 remaining in regulation.

On 3rd-and-8 Matt Breida raced around left end for a 30

Team	Q	Time	Scoring Play	<b>Drive Info</b>
S.F.	1	10:18	J. Garoppolo 1 yd. run (Gould kick)	10-79, 4:42
S.F.	1	5:42	R. Gould 27 yd. Field Goal	9-54, 3:44
S.F.	2	11:03	D. Johnson 50 yd. interception return	
Jax	2	11:03	A. Colvin defensive two point conversion	
Jax	2	5:10	L. Fournette 1 yd. run (Lambo kick)	11-75, 5:53
Jax	2	0:10	J. Strong 5 yd. pass from B. Bortles (Lambo kick)	8-80, 1:30
Jax	3	10:57	J. Lambo 45 yd. Field Goal	8-48, 4:03
S.F.	3	6:46	G. Kittle 8 yd pass from J. Garoppolo (Gould kick)	5-26, 1:55
S.F.	4	10:39	T. Taylor 5 yd. pass from J. Garoppolo (Gould kick)	13-86, 6:27
S.F.	4	8:59	C. Hyde 6 yd. run (Gould kick)	3-18, 1:24
Jax	4	2:17	T. Yeldon 1 yd. run (B. Bortles-B. Koyack pass)	16-85, 4:14
Jax	4	1:50	J. O'Shaughnessy 11 yd. pass from B. Bortles (kick failed	l) 3:46, 0:27
S.F.	4	1:24	M. Breida 30 yd. run (Gould kick)	4:51, 0:26

## **Team Statistics**

	<u>Jaquars</u>	<u> 49ers</u>
First Downs (Run-Pass-Pen)	. 32 (7-20-5)	$26 \overline{(7-15-4)}$
Total Yards-Plays-Avg		
Rushing Yards-Attempts-Avg	92-28-3.3	. 131-35-3.7
Net Yards Passing (Sacked-Yds)	. 382 (1-2)	238 (1-4)
Att-Comp-Int		
Third Down Conversions (%)	5-13 (38%)	. 10-15 (67%)
Fourth Down Conversions (%)		
Punts-Avg.	. 4-39.0	3-42.7
Fumbles-Lost	. 1-0	0-0
Penalties-Yards	. 12-99	8-68
Time of Possession		

## **Individual Statistics**

49ers Rushing: M. Breida 11-74, C. Hyde 21-54, J. Garoppolo 3-3 Jaguars Rushing: L. Fournette 18-48, B.Bortles 5-31, T. Yeldon 5-13

**49ers Passing:** J. Garoppolo 21-30-242 (2 TDs, INT) **Jaguars Passing:** B. Bortles 32-50-382 (2 TDs, 3 INTs)

49ers Receiving: K Juszczyk 5-76, G. Kittle 3-42, M. Goodwin 3-37, T. Taylor 3-19, C. Hyde 3-19, L. Murphy 1-17, K. Bourne 1-12, A. Robinson 1-12, M. Brieda 1-8 Jaguars Receiving: T. Yeldon 7-64, K. Cole 6-108, J. O'Shaughnessy 5-39, D. Westbrook 4-74, J. Strong 3-38, L. Fournette 3-22, B. Koyack 2-10, M. Lewis 1-22, J. Mickens 1-5

Sacks: 49ers 1.0 (S. Thomas) Sacks: Jaguars 1.0 (Y. Ngakoue)

Interceptions: Cardinals 3 (D. Johnson, K. Williams, A. Wiherspoon)

**Interceptions: Jaguars** 1 (B. Church)

Paid Attendance: 70,133 Time: 3:27 Temperature: 52 degrees



## **WEEK 17 AT TENNESSEE TITANS**

Dec. 31, 2017 at Nissan Stadium

	<u>1</u>	<u>2</u>	<u>3</u>	<u>4</u>	<u>0T</u>	<u>Final</u>
JACKSONVILLE JAGUARS (10-6)	0	3	0	7	-	10
TENNESSEE TITANS (9-7)	0	12	3	0	-	15

With the Jaguars already locked in to the third seed for the AFC playoffs and the Titans in a win-and-in scenario, the regular season finale was dominated by Tennessee, 15-10. With eight punts and three turnovers on their 12 possessions the Jaguars struggled all day to sustain drives. Tennessee scored its lone touchdown on the second play of the second quarter when **Derrick Henry** took a screen pass 66 yards to the end zone. The PAT was blocked by **Telvin Smith**, and the Jaguars' ensuing drive resulted in Josh Lambo's 41-yard field goal to make it 6-3. A **Jaydon Mickens** muffed punt at the two-minute warning set up the Titans' next score, a 25-yard **Ryan Succop** field goal which made it 9-3, and on the Jaguars' next play **Keelan Cole** fumbled after catching a **Blake Bortles** pass, and Tennessee capitalized with Succop's 39-yard field goal as the half ended with a 12-3 Tennessee lead. Succop added a 38-yarder midway through the third period and the Titans led 15-3 as the fourth quarter began. The Jaguars' lone touchdown of the day came on defense when **Yannick Ngakoue** scooped up a fumble and ran 67 yards for a touchdown – marking the unit's seventh touchdown of the season – to narrow the margin to one score at 15-10. The teams exchanged punts for the rest of the game until Bortles was intercepted to end the Jaguars' last possession with 18 seconds remaining. **Leonard Fournette** rushed for 69 yards to finish his rookie campaign with 1,040 rushing yards, joining **Fred Taylor** as the only Jaguars to finish the season with 55 sacks, two less than the franchise record.

Ten Jax Ten	<b>Q</b> 2 2 2 2 2	14:04 10:14 1:21	Scoring Play D. Henry 66 yd. pass from M. Mariota (kick blocked) J. Lambo 41 yd. Field Goal R. Succop 25 yd. Field Goal R. Succop 39 yd. Field Goal	9-58, 3:50 4-5, 0:28
Ten	2	0:00	R. Succop 39 yd. Field Goal	4-8, 1:07
Ten	3	7:42	R. Succop 38 yd. Field Goal	8-23, 4:18
Jax	4	10:48	Y. Ngakoue 67 vd. fumble return (Lambo kick)	

## **Team Statistics**

	<u>Jaguars</u>	<u> I i tans</u>
First Downs (Run-Pass-Pen)	13 (3-10-0)	11 (7-4-0)
Total Yards-Plays-Avg	229-60-3.8	. 232-63-3.7
Rushing Yards-Attempts-Avg		
Net Yards Passing (Sacked-Yds)		
Att-Comp-Int	34-15-2	21-12-0 ´
Third Down Conversions (%)	6-16 (38%)	.3-16 (19%)
Fourth Down Conversions (%)		
Punts-Avg		
Fumbles-Lost	4-2	1-1
Penalties-Yards	6-41	2-15
Time of Possession		

## **Individual Statistics**

Titans Rushing: M. Mariota 10-60, D. Henry 28-51, T. Taylor 1-5 Jaguars Rushing: L. Fournette 19-69, B. Bortles 1-9, T. Yeldon 4-5

**Titans Passing:** M. Mariota 12-21-134 (TD) **Jaguars Passing:** B. Bortles 15-34-158 (2 INTs)

Titans Receiving: D. Walker 3-19, E. Decker 3018, J. Smith 3-12, D. Henry 1-66, L. Stocker 1-12, R. Matthews 1-7

Jaguars Receiving: L. Fournette 4-67, K. Cole 4-33, A. Hurns 3-38, M. Lewis 2-13, D. Westbrook 1-9, T. Yeldon 1--2

Sacks: Titans 2.0 (J. Casey 1.0, B. Orakpo 1.0)

Sacks: Jaguars 3.0 (M. Dareus 1.0, E. Ankou 1.0, B. Church 0.5, D. Fowler 0.5)

Interceptions: Titans 2 (K. Byard)
Interceptions: Jaguars none

Paid Attendance: 65,501 Time: 3:05 Temperature: 23 degrees

## **POSTSEASON GAME SUMMARIES**



## WILD CARD VS. BUFFALO BILLS

Jan. 7, 2018 at EverBank Field

	<u>1</u>	<u>2</u>	<u>3</u>	<u>4</u>	<u>0T</u>	<u>Final</u>
BUFFALO BILLS (9-8)	0	3	0	0		3
JACKSONVILLE JÄGUÁRS (11-6)	0	3	7	0		10

Playing in their first postseason game since the 2007 season – and their first at home since the 1999 season – the Jaguars won a gritty AFC Wild Card playoff game on the strength of their stingy defense. In a game that featured 17 punts, field position was key. The first three possessions by each team ended with a punt before the Jaguars got the first turnover of the day on Aaron Colvin's interception of Tyrod Taylor at the Buffalo 35 early in the second quarter. Unable to capitalize, Jacksonville punted again and Buffalo then put together its longest drive of the day, covering 71 yards in 18 plays and eating up 8:06 with Stephen Hauschka's 31-yard field goal giving the Bills a 3-0 lead. On that drive the Bills had a 4th-and-1 from the 3-yard line but a neutral zone infraction gave them 1st-and-goal at the one. The Jacksonville defense, with the help of an offensive pass interference penalty, backed the Bills up to the 13 to force the field goal. The Jaguars' last possession of the quarter covered 27 yards in 6 plays with Josh Lambo kicking a 44-yard field goal to tie it at the half. The Jaguars' best drive of the day came in the 3rd quarter when they methodically marched 86 yards in 15 plays – 12 runs and 3 passes – and used up 8:52, with Blake Bortles throwing a 1-yard touchdown pass to the back of the end zone to Ben Koyack on 4th-and-goal. That would prove to be the winning margin as both teams punted 3 times in the 4th quarter before Jalen Ramsey picked off Nathan Peterman, who had entered the game three plays earlier after Taylor was knocked out of the game. Bortles completed 12 of 23 passes for just 87 yards but he led both teams with 88 yards rushing. The 69,442 tickets distributed were the Jaguars' most since December of 2012.

Team	Q	Time	Scoring Play	Drive Info
Buf	2	1:49	S. Hauschka 31 yd. Field Goal	18-71, 8:06
Jax	2	0:02	J. Lambo 44 yd. Field Goal	6-27, 0:38
Jax	3	0:42	B. Koyack 1 yd. pass from B. Bortles	(Lambo kick)15-86, 8:52

### **Team Statistics**

	<u>Bills</u>	<u>Jaguars</u>
First Downs (Run-Pass-Pen)	20 (8-8-4)	15 (9-6-0)
Total Yards-Plays-Avg	263-74-3.6.	230-59-3.9
Rushing Yards-Attempts-Avg	130-32-4.1.	155-34-4.6
Net Yards Passing (Sacked-Yds)	133 (2-15)	75 (2-12)
Att-Comp-Int		
Third Down Conversions (%)	7-18 (39%).	2-12 (17%)
Fourth Down Conversions (%)	1-1 (100%).	1-1 (100%)
Punts-Avg.		
Fumbles-Lost	1-0	3-0
Penalties-Yards	5-52	5-34
Time of Possession	32:37	27:23

## **Individual Statistics**

Bills Rushing: L. McCoy 19-75, T. Taylor 7-27, M. Tolbert 4-15, D. Thompson 1-9, N. Peterman 1-4

**Jaguars Rushing:** B. Bortles 10-88, L. Fournette 21-57, M. Lee 1-5, C. Grant 1-3, C. Ivory 1-2

Bills Passing: T. Taylor 17-37-134 (INT); N. Peterman 1-3-14 (INT) Jaguars Passing: B. Bortles 12-23-87 (TD)

**Bills Receiving:** L. McCoy 6-44, C. Clay 3-15, D. Thompson 2-23, N. O'Leary 2-22, Z. Jones 2-20, M. Tolbert 1-10, K. Benjamin 1-9, L. Thomas 1-5

**Jaguars Receiving:** D. Westbrook 5-48, L. Fournette 3-21, M. Lewis 3-17, B. Koyack 1-1

Sacks: Bills 2.0 (L. Alexander, L. Johnson) Sacks: Jaguars 2.0 (M. Jackson, M. Jack)

Interceptions: Bills None

Interceptions: Jaguars 2 (A. Colvin, J. Ramsey)

Paid Attendance: 69,442 Time: 3:09 Temperature: 53 degrees



## **DIVISIONAL AT PITTSBURGH STEELERS**

Jan. 14, 2018 at Heinz Field

	<u>1</u>	2	<u>3</u>	<u>4</u>	<u>01</u>	<u>Final</u>
JACKSONVILLE JAGUARS (12-6)	14	14	0	17	-	45
PITTSBURGH STEELERS (13-4)	0	14	7	21	-	42

The Jaguars advanced to the AFC Championship game with a thrilling 45-42 win in Pittsburgh after storming out to an early 21-0 lead. In a game which saw Jacksonville lead by 14 points five times, the Steelers kept coming back as Ben Roethlisberger threw for 469 yards and five touchdowns, including 311 yards and 3 TDs in the second half. The Jaguars converted a 4th-and-1 to cap their first drive with a touchdown, a 1-yard run by Leonard Fournette, before extending the lead to 14-0 on Fournette's 17-yard run. The Steelers went for it on 4th-and-1 on their ensuing drive and were stopped at the Jacksonville 25. The Jaguars then marched 75 yards in 11 plays with T.J. Yeldon giving them a 21-0 lead on a 4-yard run. Telvin Smith scored the Jaguars' next points, running 50 yards with a fumble forced when Yannick Ngakoue sacked Roethlisberger. Roethlisberger's touchdown passes of 23 yards to Antonio Brown and 36 yards to Martavis Bryant made it 28-14 at the half. The Steelers got within 7 on their initial drive of the third quarter, marching 77 yards in 10 plays with Le'Veon Bell catching a 19-yard scoring pass. In the fourth quarter Fournette's 3-yard touchdown run made it a 14-point game again at 35-21, but Pittsburgh responded with touchdowns on its final three possessions. They trailed by 7 at 42-35 with 2:18 remaining, but the Jaguars then recovered the onside kick to set up Josh Lambo's 45-yard field goal which made it 45-35 with 1:45 left. Pittsburgh then drove 75 yards in 10 plays and scored on the game's final play. Pittsburgh then drove 75 yards in 10 plays and scored on the game's final play. Pittsburgh then drove 75 yards in 10 plays and scored on the game's final play. Pittsburgh then drove 75 yards in 10 plays and scored on the game's final play. Pittsburgh had 545 total yards to Jacksonville's 378, but Fournette led the offense with 109 rushing yards and 3 touchdowns.

<u>Team</u>	Q	<u>Time</u>	Scoring Play Drive Info
Jax	1	10:40	L. Fournette 1 yd. run (Lambo kick) 8-66, 4:20
Jax	1	5:26	L. Fournette 18 yd. run (Lambo kick) 1-18, 0:05
Jax	2	11:31	T. Yeldon 4 yd. run (Lambo kick) 11-75, 4:36
Pit	2	8:20	A. Brown 23 yd. pass from B. Roethlisberger (Boswell kick) 6-64, 3:11
Jax	2	2:20	T. Smith 50 yd. fumble return (Lambo kick)
Pit	2	0:25	M. Bryant 36 yd. pass from B. Roethlisberger (Boswell kick) 7-51, 1:55
Pit	3	9:09	L. Bell 19 yd. pass from B. Roethlisberger (Boswell kick)10-77, 5:51
Jax	4	10:34	L. Fournette 3 yd. run (Lambo kick) 5-61, 2:10
Pit	4	9:05	A. Brown 43 yd. pass from Rouethlisberger (Boswell kick) 5-75, 1:29
Jax	4	4:19	T. Bohanon 14 yd. pass from B. Bortles (Lambo kick) 8-75, 4:46
Pit	4	2:18	L. Bell 8 yd. run (Boswell kick) 12-75, 2:01
Jax	4	1:45	J. Lambo 45 yd. Field Goal 4-9, 0:33
Pit	4	0:01	J. Smith-Schuster 4 yd. pass from Roethlisberger (Boswell kick)10-75, 1:44

## Team Statistics

	<u>Jaguars</u>	<u>steeters</u>
First Downs (Run-Pass-Pen)	. 22 (9-12-1)	28 (4-23-1)
Total Yards-Plays-Avg	. 378-61-6.2	545-78-7.Ó
Rushing Yards-Attempts-Avg	. 164-35-4.7	83-18-4.6
Net Yards Passing (Sacked-Yds)		
Att-Comp-Int		
Third Down Conversions (%)		
Fourth Down Conversions (%)		
Punts-Avg.		
Fumbles-Lost		
Penalties-Yards		
Time of Possession		

## Individual Statistics

Steelers Rushing: L. Bell 16-67, B. Roethlisberger 2-16 Jaguars Rushing: L. Fournette 25-109, B. Bortles 5-35, T. Yeldon 5-20

Steelers Passing: B. Roethlisberger 37-58-469 (5 TDs, INT) Jaguars Passing: B. Bortles 14-26-214 (TD)

Steelers Receiving: V. McDonald 10-112, L. Bell 9-88, A. Brown 7-132, E. Rogers 5-42, J. Smith-Schuster 3-5, M. Bryant 2-78, J. James 1-12 Jaguars Receiving: T. Yeldon 3-57, M. Lee 3-28, L. Fournette 2-10, K. Cole 1-45, B. Koyack 1-21, J. O'Shaughnessy 1-19, T. Bohanon 1-14, A. Hurns 1-12, D. Westbrook 1-8

Sacks: Steelers None

Sacks: Jaguars 2.0 (M. Dareus 1.0, Y. Ngakoue 1.0)

Interceptions: Steelers None Interceptions: Jaguars 1 (M. Jack)

Paid Attendance: 64,524 Time: 3:22 Temperature: 18 degrees

Stanlard

## POSTSEASON GAME SUMMARIES



## AFC CHAMPIONSHP AT NEW ENGLAND PATRIOTS

Jan. 21, 2018 at Gillette Stadium

	<u>1</u>	<u>2</u>	<u>3</u>	<u>4</u>	<u>OT</u>	<u>Final</u>
JACKSONVILLE JAGUARS (12-7	<b>7)</b> 0	14	3	3	-	20
NEW ENGLAND PATRIOTS (15-3	<b>3)</b> 3	7	0	14	-	24

The Jaguars led for most of the game including a 10-point lead in the fourth quarter, but two touchdown passes from Tom Brady to Danny Amendola in the final nine minutes gave the Patriots their third Super Bowl berth in four years. New England scored on its opening series with **Stephen Gostkowski**'s 31-yard field goal capping a 10-play drive, but the Jacksonville defense forced punts on their next three possessions. After punting on their initial series, the Jaguars put together back-to-back long touchdown drives, marching 76 yards in 7 plays and 77 in 10 to go up 14-3 on a **Blake Bortles**-to-**Marcedes Lewis** 4-yard pass and 77 in 10 to go up 14-3 on a **Blake Bortles**-to-**Marcedes Lewis** 4-yard pass and a **Leonard Fournette** 4-yard run. Near the end of the half the Patriots drove 85 yards in 6 plays – aided by a 15-yard roughness penalty on **Barry Church** on a hit that knocked **Rob Gronkowski** out of the game, and a 32-yard pass interference penalty that moved the Patriots to the Jacksonville 13 – to make it 14-10 on **James White**'s 1-yard touchdown run. The Jaguars got the ball to start the second half and they extended their lead to 17-10 with **Josh Lambo**'s 54-yard field goal capping a 9-play drive, adding to the lead at 20-10 with another Lambo field goal – this time from 43 yards – at the start of the fourth quarter. After that Jacksonville's offense was held in check while New England's woke up. Brady converted a 3rd-and-18 pass to Amendola and the due then combined for a 14converted a 3rd-and-18 pass to Amendola and the duo then combined for a 14-yard completion to set up Amendola's 9-yard touchdown catch at the back of the end zone. That made it a 3-point game with the Jaguars leading 20-17 with 8:44 remaining. After a 20-yard Amendola punt return to the Jacksonville 30, the two teamed up again on a 4-yard touchdown pass with 2:48 left. The Jaguars' final drive ended with a failed 4th-and-15 at the New England 43, and New England then got one first down and ran out the clock. Fournette led all rushers with 76 yards on 24 carries, while Allen Hurns caught 6 passes for 80 yards and Corey Grant added 3 for 59 yards. Dante Fowler Jr. turned in two sacks of Brady in the first half, Marcell Dareus added one in the fourth quarter, and Myles Jack got the only turnover of the game on a forced and recovered fumble in the fourth quarter.

Team	Q	Time	Scoring Play	Drive Info
N.E.	1	9:21	S. Gostkowski 31 yd. Field Goal	10-62, 5:39
Jax	2	14:15	M. Lewis 4 yd. pass from B. Bortles (Lambo	kick)7-76, 3:36
Jax	2	7:06	L. Fournette 4 yd. run (Lambo kick)	7-76, 3:36
N.E.	2	0:55	J. White 1 yd. run (Gostkowski kick)	6-85, 1:07
Jax	3	10:23	J. Lambo 54 yd. Field Goal	9-39, 4:37
Jax	4	14:52	J. Lambo 43 yd. Field Goal	11-66, 4:49
N.E.	4	8:44	D. Amendola 9 yd. pass from T. Brady (Gostkowski I	kick) 8-85, 3:19
N.E.	4	2:48	D. Amendola 4 yd. pass from T. Brady (Gostkowski I	kick) 5-30, 2:10

## **Team Statistics**

	<u>Jaguars</u>	<u>Patriots</u>
First Downs (Run-Pass-Pen)	. 22 (6-16-0)	22 (3-16-3)
Total Yards-Plays-Avg	. 374-71-5.3	344-61-5.6
Rushing Yards-Attempts-Avg	. 101-32-3.2	46-19-2.4
Net Yards Passing (Sacked-Yds)	. 273 (3-20)	298 (3-12)
Att-Comp-Int	. 36-23-0	39-27-0
Third Down Conversions (%)	. 6-15 (40%)	3-12 (25%)
Fourth Down Conversions (%)	. 0-1 (0%)	1-1 (100%)
Punts-Avg.	. 6-42.5	6-41.7
Fumbles-Lost	. 1-0	1-1
Penalties-Yards	. 6-98	1-10
Time of Possession	. 35:08	24:52

## **Individual Statistics**

Patriots Rushing: D. Lewis 9-34, R. Burkhead 1-5, J. White 304, D. Amendola 1-3, T. Brady 5-0

Jaguars Rushing: L. Fournette 24-76, T. Yeldon 5-25, C. Grant 1-2, B. Bortles 2--2

Patriots Passing: T. Brady 26-38-290 (2 TDs), D. Amendola 1-1-20 Jaguars Passing: B. Bortles 23-36-293 (TD)

Patriots Receiving: D. Amendola 7-84, D. Lewis 7-32, B. Cooks 6-100, J. White 3-22, C. Hogan 2-20, P. Dorsett 1-31, R. Gronkowski 1-21

Jaguars Receiving: A. Hurns 6-80, M. Lee 4-41, C. Grant 3-59, K. Cole 2-37, L. Fournette 2-13, T. Yeldon 2-6, D. Westbrook 1-29, T. Bohanon 1-20, M. Lewis 1-4, J. O'Shaughnessy 1-4

Sacks: Patriots 3.0 (K. Van Noy 1.0, T. Flowers 1.0, P. Chung 1.0) Sacks: Jaguars 3.0 (D. Fowler 2.0, M. Dareus 1.0)

Interceptions: Patriots None Interceptions: Jaguars None

Paid Attendance: 65,878 Time: 3:01 Temperature: 48 degrees

## **2017 PLAYOFF NOTES**

- In 2017, under Head Coach **Doug Marrone**, the Jaguars reached the playoffs for the first time in a decade and hosted a playoff game for the first time in 18 years, defeating the Buffalo Bills, 10-3, in an AFC Wild Card matchup.
- The Jaguars' 75 points scored were the second-most the team has scored in postseason history (1999, 76) while the team's 7.0 sacks (2007) and three interceptions (2007 and 1999) are both tied for the most in a single posteason in franchise history.
- In Jacksonville's Wild Card game against Buffalo, the Jaguars defense allowed 263 net yards and three points. The Jaguars' three points allowed were the fewest in a game in the organization's postseason history.
- In a 45-42 victory at Pittsburgh in the Divisional round, the Jaguars and Steelers combined for 87 points. It marked the fourth-most points in a single postseason game and the most ever in a Divisional round or conference championship in league history.
- Jacksonville ranked first among teams in the 2017 playoffs in rushing yards per game (140.0) and takeaways (five). In the regular season, the Jaguars finished first and second, respectively, in those categories.
- RB Leonard Fournette scored four rushing TDs, which is the most by any Jaguars player in a single postseason. Fournette became the first rookie to rush for at least four TDs in the playoffs since BAL RB Jamal Lewis also rushed for four TDs in the 2000 postseason. Fournette set the team's single-game postseason record for rushing TDs (three) in a 45-42 win at Pittsburgh.
- LB Telvin Smith totaled a league-high 35 tackles in the playoffs, becoming just the fourth player in the NFL since 2000 to post 35 or more tackles in a single postseason.
- QB Blake Bortles rushed 10 times for 88 yards against the Bills, the most rushing yards by any player in the game and the most by a Jaguars QB in a regular season or postseason game in franchise history. Bortles is one of just five quarterbacks in the NFL since 2000 to throw for 500 yards (594) and rush for 100 (121) in a single postseason.
- In his first appearance in the playoffs, LB Myles Jack posted 19 tackles (16 solo), including two for a loss, one INT, one forced fumble, one fumble recovery, 1.0 sack, two QB hits and three passes defensed. He is one of five LBs to post an INT and fumble recovery in a single postseason since 2000.
- DE Yannick Ngakoue caused a sack-fumble of Steelers QB Ben Roethlisberger, which LB Telvin Smith recovered and returned 50 yards for a TD. It marked just the second fumble return for a TD in Jaguars' postseason history.
- K Josh Lambo connected on all nine of his PATs and all four of his FGAs, scoring 21 kicking points, which trails only **Mike Hollis** (1996) for kicking points in a single postseason in team history.
- In the Wild Card game against Buffalo, DE Calais Campbell posted four QB hits on Bills QB **Tyrod Taylor** and became one of 10 defensive linemen to post at least four QB hits in a postseason game since 2010.
- CB Jalen Ramsey recorded his first career postseason INT to clinch a victory vs. Buffalo. He is one of just 10 players in Jaguars history to record an INT in postseason history.



RB Leonard Fournette scored three rushing TDs against the Steelers in the AFC Divisional round, setting a single-game team record in postseason play.



## THE PRIDE OF THE JAGUARS

The Pride of the Jaquars was created in 2006 as a visible way to recognize those who have had the greatest impact in the team's history. The members are:

- Tony Boselli, OT, 1995-2001; inducted in 2006
- Wayne and Delores Weaver, co-owners, 1993-2011; inducted in 2012
  Fred Taylor, RB, 1998-2008; inducted in 2012
  Mark Brunell, QB, 1995-2003; inducted in 2013

- Jimmy Smith, WR, 1995-2005; inducted in 2016

The Pride of the Jaguars is located on the fascia of the west upper deck at TIAA Bank Field.

## TONY BOSELLI (1995-2001)

Tony Boselli, the Jacksonville Jaguars' first-ever college draft choice, was the first member of the Jaguars franchise to be honored in The Pride of the Jaguars on Oct. 8, 2006.

"Tony Boselli was the original Jaguar, and we are excited to recognize him," said Jaguars then-owner **Wayne Weaver**. "We are proud of Tony's contributions on the field for this organization, and we're proud of his contributions off the field for this community. We welcome the opportunity to have Jaguars fans thank Tony for what he has meant to Jacksonville and the Jaguars."

"The seven years I spent in Jacksonville as a member of the Jaguars team were truly memorable, Boselli said. "I also would like to thank all the Jaguars fans who made us feel so welcome when we first arrived in Jacksonville, and now that we have returned.

Boselli was the second player drafted overall in the 1995 draft following an All-American career at Southern California. He started a then-team-record 90 of the 91 Jaguars games in which he played from 1995-2001 and was named to the Pro Bowl five times.

Widely considered the best offensive tackle in the game, Boselli allowed only 15.5 sacks in seven seasons and was named to the second team on the NFL All-Decade Team for the 1990s.

## FRED TAYLOR (1998-2008)

Fred Taylor became the fourth inductee into the Pride of the Jaquars on Sept. 30, 2012. Taylor was the second player, joining teammate Tony Boselli, with whom he played for his first four seasons with the Jaguars. Taylor, who started 136 of 140 games, is one of five players along with Brad Meester, Marcedes Lewis, Jimmy Smith and Josh Scobee to play for 11 or more seasons with the Jaguars.

Taylor ranks fourth in franchise history in scoring with 424 points (70 TDs, two 2-point conversions) and broke the rookie scoring record with 102 points (17 TDs) during the 1998 season. He is one of just two Jaguars rookies (Leonard Fournette) to rush for 1,000 yards (1,223). His 17 TDs (14 rushing and three receiving) as a rookie still sit atop the Jaguars single-season TD mark. Taylor, the Jaguars caa rooke still still alop the daguars single-season 10 mark. Taylor, the Jaguars Career-rushing leader with 11,271 yards, leads second-ranked Maurice Jones-Drew (8,071 career rushing yards) by 3,200 yards. Taylor holds seven of the top 10 single-season rushing totals in team history, with a team-record 1,572 yards on 345 carries (4.56 yards per rush avg.) in the 2003 season. Taylor's 234 rushing yards against Pittsburgh on Nov. 19, 2000 are a Jaguars single-game high. Taylor rushed for 100-plus yards on 48 occasions for the Jaguars, yet another team record.

While Taylor ranks among the best in nearly every Jaguars rushing statistic, he also sits at fifth in career receptions (286) and sixth in receiving yards (2,361). Taylor played for 11 seasons as a Jaguar, after being drafted ninth overall in the 1998 draft. After two seasons with New England, Taylor returned to Jacksonville to retire in a ceremony at TIAA Bank Field on Sept. 2, 2011.

Jaguars Owner Shad Khan acknowledged Taylor's place among elite company, stating, "Fred has earned his place in the Pride of the Jaguars, both with his record-setting performances on the field as well as with his involvement in the Jacksonville community throughout his career."

## WAYNE & DELORES WEAVER (1993-2011)

Wayne and Delores Weaver were inducted into the Pride of the Jaguars at halftime of their final game as owners of the team on Jan. 1, 2012, becoming only the second and third inductees.

Three days later, their ownership of the Jaquars was transferred to **Shad Khan**, ending an ownership run that began when the franchise was awarded on November 30, 1993.

During the 17 seasons of the Weavers' ownership, the Jaguars were 138-134 in the regular season and 142-140 including postseason with six playoff berths and two division titles. The Weavers were on hand for every game during that span – 352 total including 69 preseason, 272 regular season and 11 postseason games. In addition, 20 Jaguars players were named to the Pro Bowl.

From 1995-2011 the Weavers, through the Weaver Family Foundation, contributed more than \$22.6 million to Jacksonville agencies and organizations. The Jaguars Foundation also awarded more than \$14.8 million in grants to area non-profit agencies during that time.

Wayne Weaver served on four NFL committees: Business Ventures, Investment, Finance and Compensation. Delores Weaver also served on two committees: NFL Charities and NFL Giving.



## MARK BRUNELL (1995-2003)

Former QB Mark Brunell became the fifth member inducted into the Pride of the Jaguars on Dec. 15, 2013. Owner of nearly every Jaguars passing record, Brunell is one of 14 players in Jaguars history to play nine seasons or more. He started 117 of his 120 games played and completed 2,184 of 3,616 passes for 25,698 yards with 144 touchdowns and 86 interceptions – all still ranking as Jaguars career records. Brunell's 4,367 passing yards in 1996 led the NFL, he was voted to the AFC Pro Bowl squad three times and was named the game's MVP in 1997.

"I am truly honored and grateful for this recognition," Brunell said. "I cherish my memories of playing here in Jacksonville because in many ways those were the best years of my career. My family and I have returned to make Jacksonville our home, and we will continue to be part of this community and part of the Jaguars organization. I'm thrilled to join my teammates, Tony and Fred, and the Weavers in the Pride of the Jaguars.

"Mark Brunell epitomized the Jaguars in their early years, and he was one of the main reasons for their success during that time," Jaguars owner **Shad Khan** said. "I personally recall how the Jaguars captured the imagination of NFL fans throughout the nation in those days and Mark Brunell was always in the highlights. Now that I have been here, I have gotten to see that this great quarterback is also a great person. Mark is a big part of the Jaguars family and the Jacksonville community, and it gives me great pride to join our fans in recognizing Mark and honoring him for his contributions to Jaguars history.

Brunell was the first player acquired by the Jaguars in a trade, joining the team on April 22, 1995 from Green Bay. He was the Jaguars' starting QB from 1995 through 2003, posting a winning record as a starter and leading the team to four playoff berths, eight postseason games and two AFC Championship games.

## JIMMY SMITH (1995-2005)

In becoming the newest Pride inductee, **Jimmy Smith** joined OT **Tony Boselli**, who was inducted in 2006, former owners **Wayne** and **Delores Weaver** (2012), RB **Fred Taylor** (2012), and QB **Mark Brunell** (2013) on Dec. 11, 2016.

"There is no question that **Jimmy Smith** was one of the best players to ever wear a Jaguars uniform," Jaguars Owner **Shad Khan** said. "His contributions in the early years were critical to the success the Jaguars enjoyed during that time. The fact that most of his records have stood for 10 years without being surpassed underscores what a great player he was. I am very happy that we will appropriately honor him.

A five-time Pro Bowl selection, Smith was a key to the Jaquars' early success when the team earned four straight playoff appearances from 1996-99 and played in eight postseason games, including two AFC Championship appearances. He was the Jaguars' leading receiver seven times and was voted to the Pro Bowl five consecutive years from 1997-2001.

"I am honored and humbled by this recognition, joining Tony and Fred and Mark and the Weavers in the Pride of the Jaguars," Smith said. "I look forward to being back at TIAA Bank Field. We had such great fun and I have wonderful memories of my time there, and I want to experience it once again with my teammates and the great Jaguars fans. This is a great honor."

## **ALL-TIME HONORS**



## PRO BOWL HONORS

Starters CAPITALIZED.

Number in parentheses shows player's number of Pro Bowls as a Jaguar. (\* did not play due to injury)

1996 — OT Tony Boselli OB Mark Brunell WR Keenan McCardell 1997 — P BRYAN BARKER OT TONY BOSELLI (2) OB Mark Brunell (2) PK MIKE HOLLIS WR Jimmy Smith
OT TONY BOSELLI (3)
WR JIMMY SMITH (2)
OT TONY BOSELLI (4) 1998 — 1999 — DE TONY BRACKENS QB Mark Brunell (3) LB KEVIN HARDY S CARNELL LAKE OT Leon Searcy WR JIMMY SMĬTH (3) 2000 — OT TONY BOSELLI (5)\* WR Jimmy Smith (4) 2001 — WR Jimmy Smith (5)\* DT Gary Walker 2002 — P Chris Hanson DT MARCUS STROUD DT MARCUS STROUD (2) 2003 — DT John Henderson DT MARCUS STROUD (3) 2006 — CB RASHEAN MATHIS DT John Henderson (2) 2007 — **RB** Fred Taylor 2009 — QB David Garrard **RB Maurice Jones-Drew** 2010 — RB MAURICE JONES-DREW\* (2)

TE Marcedes Lewis

ST Montell Owens

LB Paul Posluszny

WR Allen Robinson

DT Malik Jackson

CB A.J. BOUYE
DE CALAIS CAMPBELL\*

RB MAURICE JONES-DREW (3) ST Montell Owens (2)

DE Yannick Ngakoue CB JALEN RAMSEY **IB** Telvin Smith

2011 —

2013 —

2015 —

2017 —

## PRO BOWL MVP

**1997** — QB Mark Brunell



## **COACHING AWARDS**

Tom Coughlin — AFC Coach of the Year, UPI (1996)

Dom Capers — Assistant Coach of the Year, Pro Football Writers of America,
USA Today and Defensive Coordinator of the Year, Football Digest (1999) Doug Marrone — NFL 101 AFC Coach of the Year (2017)

**Todd Wash** — Sporting News Coordinator of the Year (2017)



## NFL PLAYER ASSOCIATION AWARDS

1995 — Bryan Barker, AFC Punter of the Year 1996 — Jimmy Smith, AFC Receiver of the Year 1997 — Bryan Barker, AFC Punter of the Year

### INDIVIDUAL LEAGUE AWARDS **NET PUNTING AVERAGE** 1995 Bryan Barker 38.6 PASSING YARDS 1996 Mark Brunell 4.367 POINTS 1997 Mike Hollis 134 RECEPTIONS 1999 Jimmy Smith 116 **RUSHING YARDS** Maurice Jones-Drew 2011



## **ALL-PRO SELECTIONS**

Legend: AP — Associated Press; PFWA — Pro Football Writers of America; TSN The Sporting News; PFW — Pro Football Weekly; PFF — Pro Football Focus; FN — Football News; FD — Football Digest; USA — USA Today; SI — Sports Illustrated; CPFN — College & Pro Football Newsweekly

DT Tyson Alualu — 2010: PFW, TSN OT Khalif Barnes — 2005: PFW/PFWA

OT Tony Boselli — 1995: PFWA, PFW, FN, CPFN; 1996: USA, SI; 1997: AP, PFWA, TSN, PFW, FN, USA, CPFN; 1998: AP, PFWA, TSN, PFW, FN, USA, CPFN, FD; 1999: AP,

ISN, PFW, FN, USA, CPFN; 1998: AP, PFWA, ISN, PFW, FN, USA, CPFN, FD; 1999: AF, PFWA, SI, TSN, PFW, USA, CPFN, FN, FD; 2000: FN (All-AFC)

PB Bryan Barker — 1997: AP, PFW, FD

PR Reggie Barlow — 1998: CPFN; 1999: CPFN (second team)

CB Aaron Beasley — 1996: FN; 1999: CPFN

CB A.J. Bouye — 2017: AP (second team), PFF (second team), PFWA (all-AFC)

DE Tony Brackens — 1996: PFWA, PFW, FN, CPFN; 1999: SI, USA, FN, AP (second team)

CB Fernando Bryant — 1999: PFWA, PFW, CPFN, FN, FD

DE Calais Campbell — 2017: AP (EDGE), AP (second team interior), PFF (second team EDGE), PFWA, TSN

C Michael Cheever — 1996: FN, CPFN S Donovin Darius — 1998: PFW, FN, FD; 1999: FD (second team)

P Chris Hanson — 2002: AP (second team), PFWA, PFW (All-AFC), FD (second

LB Kévin Hardy — 1996: PFWA, PFW, FN, CPFN; 1999: AP, TSN, PFW, USA, CPFN,

DT John Henderson — 2002: PFWA, PFW; 2006: AP (second team)

PK Mike Hollis — 1997: CPFN

RB Maurice Jones-Drew — 2006: PFW/PFWA; 2009: SN (second team); 2011: AP,

**DL Malik Jackson** — 2017: PFWA (all-AFC)

DT Terrance Knighton — 2009: PFW

S Carnell Lake — 1999: PFW, CPFN, FN, FD, AP (second team), FD (second team)

QB Byron Leftwich — 2003: PFW

G Vince Manuwai — 2003: PFW

CB Rashean Mathis — 2006: AP, TSN, USA, PFW/PFWA, PFW/PFWA (All-AFC)

G Brad Meester — 2000: PFWA, PFW, FN FS Reggie Nelson — 2007: PFW/PFWA

**DE Yannick Ngakoue** — 2016: PFWA (all-rookie)

FB Montell Owens — 2008: SI (special teams)
LB Mike Peterson — 2005: AP (second team)

CB Jalen Ramsey — 2016: PFWA (all-rookie) 2017: AP, PFF, PFWA, TSN

MLB Bryan Schwartz — 1995: FN

OT Leon Searcy — 1997: USA; 1999: AP (second team), CPFN (second team) WR Jimmy Smith — 1998: AP (second team); 1999: FN, AP (second team),

CPFN (second team), PFW (All-AFC)

LB Telvin Smith — 2017: AP (second team)

DT Larry Smith — 1999: FN
DT Marcus Stroud — 2003: AP (second team), PFW (All-AFC), FN (second team);

2004: PFW (All-AFC), FD (second team); 2005: TSN (All-Pro)

RB Fred Taylor — 1998: PFW, FN, CPFN, FD; 2007: AP (second team)

DT Gary Walker — 2001: SI, FD (second team)

OT Maurice Williams — 2001: FN

DT Renaldo Wynn — 1997: PFW, FN, CPFN



## FEDEX GROUND PLAYER OF THE YEAR

**1997** — RB Fred Taylor

## AFC PLAYER OF THE MONTH

- 1996 — December — Mark Brunell, Offensive

December — Keenan McCardell, Offensive

September -- Aaron Beasley, Defensive October — Tony Brackens, Defensive November — Tony Brackens, Defensive **December** — Jimmy Smith, Offensive

September -- Chris Hanson, Special Teams **December** — Mike Peterson, Defensive

December — Fred Taylor, Offensive

# **ALL-TIME HONORS**

## CE THE

## AFC PLAYER OF THE WEEK

**— 1995 —** 5 — Darren Carrington, Defense **—** 1996 11 — Mark Brunell, Offense 13 — Bryan Barker, Special Teams14 — Mike Hollis, Special Teams **— 1997 —** 2 — Mike Hollis, Special Teams 7 — James Stewart, Offense 11 — Jeff Lageman, Defense 14 — Mike Hollis, Special Teams **— 1998** 1 — James Stewart, Offense 2 — Reggie Barlow, Special Teams 3 — Fred Taylor, Offense 17 — Bryan Barker, Special Teams **— 1999** — 4 — Bryan Barker, Special Teams
5 — Bryan Barker, Special Teams
10 — Bryan Barker, Special Teams 12 — Mark Brunell, Offense **—** 2000 **–** 9 — Mark Brunell, Offense 12 — Fred Taylor, Offense — 2002 — 5 — Bobby Shaw, Special Teams 11 — Chris Hanson, Special Teams **—** 2004 -3 — Rashean Mathis, Defense 7 — Josh Scobee, Special Teams 15 — Fred Taylor, Offense **—** 2005 -1 — Josh Scobee, Special Teams 5 — Josh Scobee, Special Teams 10 — Mike Peterson, Defense 12 — Derrick Wimbush, Special Teams **–** 2006 -2 — Rashean Mathis, Defense 13 — David Garrard, Offense 14 — Maurice Jones-Drew, Special Teams - 2007 6 — Paul Spicer, Defense 12 — Josh Scobee, Special Teams **— 2008 —** 3 — Josh Scobee, Special Teams **— 2009 —** - Maurice Jones-Drew, Offense 13 — Justin Durant, Defense — 2010 -1 — Daryl Smith, Defense 4 — Josh Scobee, Special Teams 8 — David Garrard, Offense - 2011 -7 — Josh Scobee, Special Teams — 2013 — 10 — Paul Posluszny, Defense **— 2014** -7 — Telvin Smith, Defense 13 — Josh Scobee, Special Teams **— 2015** -7 — Telvin Smith, Defense 14 — Rashad Greene, Special Teams — **2016** — 16 — Jalen Ramsey, Defense **— 2017** -1 — Calais Campbell, Defense 5 — Telvin Smith, Defense – Jaydon Mickens, Special Teams

10 — A.J. Bouye, Defense 14 — Jaydon Mickens, Special Teams



## AFC ROOKIE OF THE MONTH

— 1996 —

December — Tony Brackens, Defensive
— 1998 —

September — Fred Taylor, Offensive
November — Donovin Darius, Defensive
December — Fred Taylor, Offensive
— 2003 —

November — Byron Leftwich, Offensive
December — Rashean Mathis, Defensive
— 2006 —

November — Clint Ingram, Defensive

## WALTER PAYTON MAN OF THE YEAR

The Walter Payton NFL Man of the Year Award recognizes an NFL player for his excellence on and off the field. The award was established in 1970. It was renamed in 1999 after the late Hall of Fame Chicago Bears running back, Walter Payton. Each team nominates one player who has had a significant positive impact on his community. The Jaguars nominees:



## **ED BLOCK COURAGE AWARD**

The Ed Block Courage Award annually honors a player from each NFL team who exemplifies a commitment to the principles of sportsmanship and courage. The winners are selected for courageous effort, as well as individual performance. The award is unique in the sense that voting is conducted by each team's players.

Year	Winner	Year	Winner
1995	DT Paul Frase	2007	OL Richard Collier
1996	TE Derek Brown	2008	OL Brad Meester
1997	CB Dave Thomas	2009	FB Greg Jones
1998	QB Mark Brunell	2010	DE Aaron Kampman
1999	RB James Stewart	2011	WR Jarrett Dillard
2000	OL Tony Boselli	2012	DE John Chick
2001	WR Jimmy Smith	2013	OL Will Rackley
2002	RB Fred Taylor	2014	DT Roy Miller
2003	DE Tony Brackens	2015	WR Allen Robinson
2004	QB David Garrard	2016	DT Sen'Derrick Marks
2005	DE Paul Spicer	2017	CB Aaron Colvin
2006	LB Jorge Cordova		



Jaguars' 2017 Pro Bowlers. From left to right: LB Telvin Smith, DE Yannick Ngakoue, CB Jalen Ramsey, DT Malik Jackson, CB A.J. Bouye

\*DE Calais Campbell did not attend due to injury.

Photo by Logan Bowles

## DRAFT HISTORY



## FIRST-ROUND DRAFT CHOICES

The Jaguars' selection of DL **Taven Bryan** with the 29th pick in the first round of the 2017 draft was the team's 26th overall first-round selection.

## JAGUARS ALL-TIME FIRST-ROUND DRAFT PICKS

Year 2018 2017 2016 2015	No. 29 4 5	<u>Player</u> Taven Bryan Leonard Fournette Jalen Ramsey Dante Fowler Jr.	Pos. DT RB CB DE	<u>School</u> Florida Louisiana State Florida State Florida
2014	3	Blake Bortles	QB	Central Florida
2013	2	Luke Joeckel	OT.	Texas A&M
2012	5	Justin Blackmon	WR	Oklahoma State
2011	10	Blaine Gabbert	QB	Missouri
2010	10	Tyson Alualu	DT	California
2009	8	Eugene Monroe	OT	Virginia
2008	8	Derrick Harvey	DE	Florida
2007	21	Reggie Nelson	S	Florida
2006	28	Marcedes Lewis	TE	UCLA
2005	21	Matt Jones	WR	Arkansas
2004	9	Reggie Williams	WR	Washington
2003	7	Byron Leftwich	QB	Marshall
2002	9	John Henderson	DT	Tennessee
2001	13	Marcus Stroud	DT	Georgia
2000	29	R. Jay Soward	WR	Southern California
1999	26	Fernando Bryant	CB	Alabama
1998	9	Fred Taylor	RB	Florida
	25	Donovin Darius	S	Syracuse
1997	21	Renaldo Wynn	DT	Notre Dame
1996	2	Kevin Hardy	LB	Illinois
1995	2	Tony Boselli	OT	Southern California
	19	James Stewart	RB	Tennessee

BOLD: On Jaguars 90-man roster as of July 10, 2018

## FIRST-ROUND POSITIONAL BREAKDOWN

Dating back to their inaugural season in 1995, the Jaguars have had 26 first-round draft choices, including multiple first-round picks in 1995 (OT **Tony Boselli** and RB **James Stewart**) and 1998 (RB **Fred Taylor** and S **Donovin Darius**). This year's first-round draft pick was DT **Taven Bryan** (29th overall pick) from Florida.

Below is a breakdown of how Jacksonville has used its first-round picks since 1995:

OFFENSE (14	)	DEFENSE (1)	E (12)	
<u>Position</u>		<u>Position</u>	<u>Picks</u>	
Wide Receivers	4	Defensive Linemen	7	
Offensive Linemen	3	Safeties	2	
		Cornerbacks		
Running Backs	3	Linebackers	1	
Tight Ends				



## ALL-TIME DRAFT BY POSITION

Overall, the Jaguars have selected 197 total players through the NFL Draft, including 99 defensive players, 90 offensive players and eight special teams players. Below is a breakdown of Jacksonville's 197 all-time draft choices by position:

OFFENSE (90)		DEFENSE (99)	
<u>Position</u>	<u>Picks</u>	<u>Position</u>	<u>Picks</u>
Wide Receivers	29	Defensive Linemen	37
Offensive Linemen	28	Linebackers	24
Running Backs	18	Cornerbacks	20
Quarterbacks	8	Safeties	18
Tight Ends	6		
Fullback	1		

**SPECIAL TEAMS (8):** The Jaguars have selected four punters, two kickers, one long snapper and one return specialist in the NFL Draft.

## LAST TIME THEY WERE TAKEN

In 2018, the Jaguars selected three defensive players, three offensive players and one specialist (punter). Below is the last player drafted at each position:

<u>Position</u>	<u>Player</u>	<u>School</u>	<u>Year</u>	Rd.
Quarterback	Tanner Lee	Nebraska	2018	6
Running Back	Leonard Fournette	Louisiana State	2017	1
Wide Receiver	DJ Chark	Louisiana State	2018	2
Tight End	Ben Koyack	Notre Dame	2015	7
Offensive Tackle	Will Richardson	North Carolina State	2018	4
Interior OL	A.J. Cann	South Carolina	2015	3
Fullback	Marquez Williams	Miami (Fla.)	2017	7
Defensive Tackle	Taven Bryan	Florida	2018	1
Defensive End	Dawuane Smoot	Illinois	2017	3
Linebacker	Leon Jacobs	Wisconsin	2018	7
Cornerback	Jalen Myrick	Minnesota	2017	7
Free Safety	James Sample	Louisville	2015	4
Strong Safety	Ronnie Harrison	Alabama	2018	3
Kicker	Josh Scobee	Louisiana Tech	2004	5
Punter	Logan Cooke	Mississippi State	2018	7

## DRAFTING UNDERCLASSMEN

Since juniors were formally allowed to enter the draft in 1990, the Jaguars have taken 31 underclassmen. The Jaguars drafted a franchise-high four underclassmen in 2018, including two of their first three picks: DT **Taven Bryan** in the first round and S **Ronnie Harrison** in the third round.

The Jaguars have selected an underclassman in 13 of the last 15 drafts and have drafted an underclassman in the first round in six consecutive years (Bryan, RB Leonard Fournette in 2017, CB Jalen Ramsey in 2016, DE Dante Fowler Jr. in 2015, QB Blake Bortles in 2014 and LT Luke Joeckel in 2013).

## **UNDERCLASSMEN DRAFTED BY THE JAGUARS**

Ye	ear	<u>Rd.</u>	<u>Player</u>	Pos.	<u>School</u>
20	018	1st	Taven Bryan	DT	Florida
20	018	3rd	Ronnie Harrison	S	Alabama
20	018	4th	Will Richardson	OT	North Carolina State
20	018	6th	Tanner Lee	QB	Nebraska
20	017	1st	Leonard Fournette	RB	Louisiana State
20	017	2nd	Cam Robinson	0L	Alabama
20	016	1st	Jalen Ramsey	CB	Florida State
20	016	2nd	Myles Jack	LB	UCLA
20	016	3rd	Yannick Ngakoue	DE	Maryland
20	015	1st	Dante Fowler, Jr.	DE	Florida
20	015	2nd	T.J. Yeldon	RB	Alabama
20	015	4th	James Sample	S	Louisville
20	014	1st	Blake Bortles	QB	Central Florida
20	014	2nd	Marqise Lee	WR	Southern California
20	014	2nd	Allen Robinson	WR	Penn State
20	014	7th	Storm Johnson	RB	Central Florida
20	013	1st	Luke Joeckel	OT	Texas A&M
20	013	4th	Ace Sanders	WR	South Carolina
20	012	1st	Justin Blackmon	WR	Oklahoma State
20	011	1st	Blaine Gabbert	QB	Missouri
20	009	2nd	Eben Britton	OT	Arizona
20	800	1st	Derrick Harvey	DE	Florida
20	007	1st	Reggie Nelson	S	Florida
20	006	2nd	Maurice Jones-Drew	RB	UCLA
20	006	7th	Dee Webb	CB	Florida
20	004	1st	Reggie Williams	WR	Washington
20	003	4th	LaBrandon Toefield	RB	Louisiana State
20	003	4th	George Wrighster	TE	Oregon
20	002	2nd	Mike Pearson	OT	Florida
19	999	2nd	Larry Smith	DT	Florida State
19	996	2nd	Tony Brackens	DE	Texas

**BOLD:** Currently on Jaquars 90-man roster



## NOTE THE QUOTE

First-round DL Taven Bryan on playing with the Jaguars veteran defensive line:

"It is a great opportunity. Those guys are Pro Bowlers. There is a mix of old and young guys. They are definitely good at what they do, seeing this past year. I'll come in and try to learn everything I can from them and try to pick their brains as much as I can and try to do as much as I can to help the team out."

## **DRAFT HISTORY**

## **SUNSHINE STATE**

The Jaguars have drafted 23 players from a Florida school in 24 years. With their first selection in the 2018 draft, the Jaguars selected DL **Taven Bryan** from Florida, marking the 10th Gator drafted in the team's 24-year draft history. The Jaguars have drafted more players from the University of Florida than any other college.

## JAGUARS DRAFT CHOICES FROM FLORIDA SCHOOLS

School	No.	Last Yr.
Florida	10	2018
Florida State	6	2016
Central Florida	3	2014
Miami	2	2017
Bethune-Cookman	1	2003
Florida International	1	2013

## **COLLEGES WITH MOST DRAFT CHOICES**

There have been 25 schools with two players drafted by Jacksonville, 11 schools with three players drafted, six schools with four players drafted, one school (Notre Dame) with five players drafted, one school (Florida State) with six players drafted, one school (Southern California) with seven players drafted and one school (Florida) with 10 players drafted.

Below is a list of the schools with the most players drafted by the Jaguars in their 24year draft history:

School	No.	Last Yr.	<u>School</u>	No.	Last Yr.
Florida	10	2018	Central Florida	3	2014
Southern California	7	2014	Colorado State	3	2000
Florida State	6	2016	Georgia	3	2001
Notre Dame	5	2016	Michigan	3	2013
Alabama	4	2018	North Carolina State		
Arkansas	4	2016	Middle Tennessee State		
Louisiana State	4	2018	Syracuse	3	2006
Tennessee			UCLA		
Virginia			Washington		
Illinois			West Virginia		
		507	Wisconsin		



## DRAFT PICKS BY SCHOOL

The Jaguars have selected players from 104 different colleges and universities in the team's 24-year draft history. Below is an alphabetical look at the schools from which Jaguars players have been drafted, the number of players selected from each school and the last time a player from that institution was selected by the Jaguars:

School         No.         Last Yr.           Alabama         4         2018           Alabama State         1         1996           Appalachian State         1         2013           Arizona         2         2009           Arizona State         1         2007           Arkansas         4         2016           Ashland         1         2012           Auburn         2         2008           Augustana         1         1995           Bethune-Cookman         1         2003           California         2         2012           Central Arkansas         2         2016           Central Florida         3         2014           Chattanooga         1         2001           Clemson         1         2012           Colorado         1         1995           Colorado         1         1995           Colorado State         3         2000           Connecticut         1         2013	School         No.         Last Yr.           Georgia         3         2001           Georgia Southern         2         2003           Georgia Tech         2         2004           Hampton         2         2007           Hawaii         2         2005           Houston         1         1996           Howard         1         2003           Illinois         4         2017           Illinois State         1         2006           Iowa         1         1998           Jackson State         1         1996           James Madison         1         2010           Kentucky         1         2001           Lehigh         1         2011           Liberty         1         2009           Louisiana State         4         2018           Louisiana Tech         2         2004           Lousiana Tech         1         2010	School         No.         Last Yr.           Minnesota         2         2017           Missouri         2         2011           Mississispipi State         1         2018           Missouri Western State         1         1996           Monmouth         1         2015           Montana         1         2016           Mount Union         1         2011           Murray State         1         2010           Nebraska         2         2018           Nebraska-Omaha         1         2009           Nevada         1         2012           Nevada-Reno         1         2004           New Mexico State         1         2013           Nicholls State         1         2004           North Carolina         2         2005           North Carolina State         3         2018           Northern Iowa         1         2000           Notre Dame         5         2016	School         No.         Last Yr.           Sacramento State         1         1997           Saginaw Valley State         1         1999           San Jose State         1         2007           South Carolina         2         2015           South Florida         1         2008           Southern California         7         2014           Southern Illinois         2         2010           Southern Mississippi         1         2000           Syracuse         3         2006           Temple         1         2009           Tennessee         4         2002           Tennessee State         1         1996           Texas         1         1996           Texas A&M         1         2013           Texas State         1         2002           UCLA         3         2016           Utah         1         1995           Virginia         4         2014
Central Florida       3       2014         Chattanooga       1       2001         Clemson       1       2012         Colorado       1       1995         Colorado State       3       2000	Kentucky       1       2001         Lehigh       1       2011         Liberty       1       2009         Louisiana State       4       2018         Louisiana Tech       2       2004	New Mexico State       1       2013         Nicholls State       1       2004         North Carolina       2       2005         North Carolina State       3       2018         Northern Iowa       1       2000	Texas       1       1996         Texas A&M       1       2013         Texas State       1       2002         UCLA       3       2016         Utah       1       1995



2 (34)

3 (68)

4 (110)

## **ALL-TIME DRAFT CHOICES**

	20	18 —	
No.	<u>Player</u>	Pos.	<u>School</u>
1 (29)	Taven Bryan	DL	Florida
2 (61)	D.J. Chark	WR	Louisiana State
3 (93)	Ronnie Harrison	S	Alabama
4 (129)	Will Richardson	OT	North Carolina State
6 (203)	Tanner Lee	QB	Nebraska
7 (230)	Leon Jacobs	OLB	Wisconsin
7 (247)	Logan Cooke	P	Mississippi State
	20	<b>17</b> —	
No.	Player	Pos.	School
1 (4)	Leonard Fournette	RB	Louisiana State

0L

DE

WR

LB

Alabama

**Oklahoma** 

Illinois

Ohio

	20	116 –
No.	<u>Player</u>	Pos.
1 (5)	Jalen Ramsey	CB
2 (36)	Myles Jack	LB
3 (69)	Yannick Ngakoue	DE
4 (103)	Sheldon Day	DT
6 (181)	Tyrone Holmes	LB
6 (201)	Brandon Allen	QB
7 (226)	Jonathan Woodard	DE
	20	115 —
No.	<u>Player</u>	Pos.
1 (3)	Dante Fowler Jr.	DE
2 (36)	T.J. Yeldon	RB
3 (67)	A.J. Cann	G

Jalen Myrick

Marquez Williams

(222)

<b>Minnesota</b> Miami (Fla.)	4 (104) 5 (139) 6 (180)
School	7 (220)
Florida State	<b>7 (229)</b>
UCLA	No.
Maryland	1 (3)
Notre Dame	2 (39)
Montana	2 (61)
Arkansas	3 (93)
Central Arkansas	4 (114)
<u>School</u> Florida Alabama South Carolina	<b>5 (144)</b> 5 (159) 6 (205) 7 (222)

			(e)
(104) (139) (180) (220) (229)	James Sample Rashad Greene Sr. Michael Bennett Neal Sterling Ben Koyack	S WR DT WR TE	Louisville Florida State Ohio State Monmouth Notre Dame
(229)	20		Notie Daille
		114 —	
<u>o.</u> (3)	<u>Player</u> Blake Bortles	Pos. QB	School Central Florid

Margise Lee Allen Robinson

Telvin Smith

Chris Smith

Luke Bowanko

Storm Johnson

**Brandon Linder** Aaron Colvin

14	
17	
Pos.	<u>School</u>
QB	Central Florida
WR	Southern California
WR	Penn State
G	Miami (Fla.)
CB	Oklahoma
LB	Florida State
DE	Arkansas
C	Virginia
RB	Central Florida

Cam Robinson

**Dawuane Smoot** 

**Dede Westbrook** 

Blair Brown

# **DRAFT HISTORY**

4 (2)		013 —	T AOM		20	005		7 (242) 7 (246)	Dee Moronkola Chris White	CB DE	Washington State Southern
1 (2) 2 (33)	Luke Joeckel Jonathan Cyprien	OT S	Texas A&M Florida International	No.	Player	Pos.	School	7 (240)			Southern
3 (64)	Dwayne Gratz	CB	Connecticut	1 (21)	Matt Jones	WR	Arkansas		19 <u>!</u>	98 —	
4 (101)	Ace Sanders	WR/PR	South Carolina	2 (52)	Khalif Barnes	OT CD	Washington	No.	<u>Player</u>	Pos.	<u>School</u>
5 (135)	Denard Robinson	WR	Michigan	3 (87) 4 (127)	Scott Starks Alvin Pearman	CB RB	Wisconsin Virginia	1 (9)	Fred Taylor	RB	Florida
6 (169) 7 (208)	Josh Evans Jeremy Harris	S CB	Florida New Mexico State	5 (157)	Gerald Sensabaugh	S	North Carolina	1 (25) 2 (57)	Donovin Darius Cordell Taylor	S CB	Syracuse Hampton
7 (210)	Demetrius McCray	CB	Appalachian State	6 (185)	Chad Owens	WR	Hawaii	3 (86)	Jonathan Quinn	QB	Middle Tennessee
,		110	* *	6 (194)	Pat Thomas	LB	North Carolina State	4 (101)	Tavian Banks	RB	Iowa
		112 —		7 (237)	Chris Roberson	СВ	Eastern Michigan	4 (118)	Harry Deligianis	DT	Youngstown State
No.	Player	Pos.	<u>School</u> Oklahoma State		20	<b>104</b> —		5 (148) 6 (179)	John Wade Lamanzer Williams	C DE	Marshall Minnesota
1 (5) 2 (38)	Justin Blackmon Andre Branch	WR DL	Oklanoma State Clemson	No.	Player	Pos.	School	6 (179)	Kevin McLeod	FB	Auburn
3 (70)	Bryan Anger	P	California	1 (9)	Reggie Williams	WR	Washington	7 (192)	Alvis Whitted	WR	North Carolina State
5 (142)	Brandon Marshall	LB	Nevada	2 (39)	Daryl Smith	LB	Georgia Tech	7 (214)	Brandon Tolbert	LB	Georgia
6 (176)	Mike Harris	CB	Florida State	2 (55)	Greg Jones	RB	Florida State		100	7	
7 (228)	Jeris Pendleton	DT	Ashland	3 (86) 4 (118)	Jorge Cordova Anthony Maddox	LB DT	Nevada Delta State		199	97	
	21	D11 —		4 (118)	Ernest Wilford	WR	Virginia Tech	No.	<u>Player</u>	Pos.	School
м.			Calcad	5 (137)	Josh Scobee	K	Louisiana Tech	1 (21) 2 (50)	Renaldo Wynn Mike Logan	DT S	Notre Dame West Virginia
<u>No.</u> 1 (10)	<u>Player</u> Blaine Gabbert	<u>Pos.</u> QB	<u>School</u> Missouri	5 (150)	Chris Thompson	CB	Nicholls State	3 (79)	James Hamilton	LB	North Carolina
3 (76)	Will Rackley	G/C	Lehigh	5 (159)	Sean Bubin	OT	Illinois	4 (114)	Seth Payne	DT	Cornell
4 (114)	Cecil Shorts III	WR/RS	Mount Union	7 (249)	Bobby McCray	DE	Florida	5 (147)	Damon Jones	TE	Southern Illinois
4 (121)	Chris Prosinski	Ś	Wyoming			103 —		6 (184)	Daimon Shelton	FB	Sacramento State
5 (147)	Rod Isaac	CB	Middle Tenn. State				6.1 .1	7 (221)	Jon Hesse	LB	Nebraska
	<u>7</u> 1	)10 —		No. 1 (7)	<u>Player</u> Bvron Leftwich	Pos. QB	<u>School</u> Marshall		199	96 —	
Na			Cabaal	2 (39)	Rashean Mathis	DB	Marsnau Bethune-Cookman	N-			Cahaal
<u>No.</u> 1 (10)	<u>Player</u> Tyson Alualu	<u>Pos.</u> DT	<u>School</u> California	3 (72)	Vince Manuwai	G	Hawaii	No. 1 (2)	<u>Player</u> Kevin Hardy	Pos. LB	<u>School</u> Illinois
3 (74)	D'Anthony Smith	DT	Louisiana Tech	4 (104)	George Wrighster	TE	Oregon	2 (33)	Tony Brackens	DE	Texas
5 (143)	Larry Hart	DE	Central Arkansas	4 (132)	LaBrandon Toefield	RB	Louisiana State	2 (60)	Michael Cheever	C	Georgia Tech
5 (153)	Austen Lane	DE	Murray State	6 (176) 6 (179)	Brandon Green David Young	DE S	Rice Georgia Southern	3 (63)	Aaron Beasley	CB	West Virginia
6 (180)	Deji Karim	RB/KR	Southern Illinois	6 (173)	Marques Ogden	OT	Howard	4 (110)	Reggie Barlow	WR	Alabama State
6 (203)	Scotty McGee	RS/CB	James Madison	7 (218)	Malaefou MacKenzie		Southern California	5 (146) 6 (170)	Jimmy Herndon John Fisher	OT S	Houston Missouri Western
	<u>2</u> г	)09 —						6 (185)	Chris Doering	WR	Florida
No.	<u>Player</u>	Pos.	School		2[	102 —		7 (227)	Clarence Jones	WR	Tennessee State
1 (8)	Eugene Monroe	0T	Virginia	No.	<u>Player</u>	Pos.	<u>School</u>	7 (228)	Gregory Spann	WR	Jackson State
2 (39)	Eben Britton	OT	Arizona	1 (9)	John Henderson	DT	Tennessee		<del></del> 199	95 —	
3 (72)	Terrance Knighton	DT	Temple	2 (40)	Mike Pearson	OT	Florida	No.	Player	Pos.	School
3 (73)	Derek Cox	CB	William & Mary	3 (89) 4 (108)	Akin Ayodele David Garrard	LB QB	Purdue East Carolina	1 (2)	Tony Boselli	0T	Southern California
4 (107) 5 (144)	Mike Thomas Jarett Dillard	WR WR	Arizona Rice	4 (118)	Chris Luzar	TE	Virginia	1 (19)	James Stewart	RB	Tennessee
6 (180)	Zach Miller	TE	Nebraska-Omaha	6 (180)	Clenton Ballard	DT	Southwest Texas St.	2 (40)	Brian DeMarco	OT	Michigan State
7 (250)	Rashad Jennings	RB	Liberty	7 (222)	Kendall Newson	WR	Middle Tenn. State	2 (64)	Bryan Schwartz	LB	Augustana (S.D.)
7 (253)	Tiquan Underwood	WR	Rutgers	7 (247)	Steve Smith	CB K	Oregon Michigan	3 (71) 4 (99)	Chris Hudson Rob Johnson	S B	Colorado Southern California
	20	100		7 (248)	Hayden Epstein	K	Michigan	4 (123)	Mike Thompson	DT	Wisconsin
		108 —			2ſ	001 —		5 (169)	Ryan Christopherson	FB	Wyoming
No.	<u>Player</u>	Pos.	School	No.	Player	Pos.	School	6 (172)	Marcus Price	OT	Louisiana State
1 (8) 2 (52)	Derrick Harvey Quentin Groves	DE DE	Florida Auburn	1 (13)	Marcus Stroud	DT	Georgia	7 (219)	Curtis Marsh	WR	Utah
5 (155)	Thomas Williams	LB	Southern California	2 (43)	Maurice Williams	OT	Michigan		BOLD: Currently on Ja	שמוזשיי ט	∩-man roster
5 (159)	Trae Williams	DB	South Florida	3 (73)	Eric Westmoreland	LB	Tennessee		3	5	
7 (213)	Chauncey Washingto	n RB	Southern California	3 (94) 5 (142)	James Boyd David Leaverton	S P	Penn State Tennessee		1995 EXPAN		
		107 —		6 (170)	Chad Ward	G	Washington	(Praft re	<i>ruary 15, 1995; alterna</i> ound, position, player	forme	<b>vices with Carolina)</b> r team) 1 OR Stew
			6.1 .1	7 (213)	Anthony Denman	LB	Notre Dame		n, Arizona; 2. CB Cor		
<u>No.</u> 1 (21)	<u>Player</u> Reggie Nelson	<u>Pos.</u> FS	<u>School</u> Florida	7 (233)	Marlon McCree	S	Kentucky	OT Jeff N	lovak, Miami; 4. DE Joh	n Duff, L	.A. Raiders; 5. LB Keit
2 (48)	Justin Durant	LB	Hampton	7 (235)	Richmond Flowers	WR	Tenn. Chattanooga		us, Buffalo; 6. LB Mark Philadelphia; 8. C/OG I		
3 (79)	Mike Sims-Walker	WR	Central Florida		20	)00 —		Frase, N.	Y. Jets; 10. G Tom My	slinski,	Chicago; 11. WR Willi
4 (101)	Adam Podlesh	Р	Maryland				C-bt	Jackson,	Dallas; 12 DB Othello Stephens, Cincinnati;	Hender	son, New Orleans; 13
4 (113)	Brian Smith	DE	Missouri	No.	Player	Pos.	<u>School</u> Southern California		.5. DB Michael Davis, I		
5 (149) 5 (150)	Uche Nwaneri Josh Gattis	G S	Purdue Wake Forest	1 (29) 2 (60)	R. Jay Soward Brad Meester	WR G/C	Northern Iowa	Dallas;	17. RB Mazio Royster,	Tampa	Bay; 18. FB Le'Sha
5 (166)	Derek Landri	DT	Notre Dame	3 (92)	T.J. Slaughter	LB	Southern Miss.		Houston; 19. WR Charle row, Kansas City; 21. RE		
7 (229)	John Broussard	WR	San Jose State	4 (123)	Joe Chustz	OT	Louisiana Tech	LB Brant	Boyer, Miami; 23. S Ha	rry Colo	n, Detroit; 24. TE Dere
7 (251)	Chad Nkang	LB	Elon	5 (159)	Kiwaukee Thomas	СВ	Georgia Southern		N.Y. Giants; 25. LB Jame		
7 (252)	Andrew Carnahan	OT	Arizona State	6 (196)	Emanuel Smith Erik Olson	WR S	Arkansas Colorado State	28. WR	Chung, New England; 2 Desmond Howard, Wash	7. KB Re Tinaton:	eggie Cobb, Green Bay 29. WR Kelvin Martir
	າເ	)06 —		7 (236) 7 (241)	Rob Meier	DE	Washington State	Seattle;	30. WR Cedric Tillman,		
				, (271)			asimigton state	Tampa B	ay.		
No.	<u>Player</u> Marcedes Lewis	<u>Pos.</u> TE	<u>School</u> UCLA		<del></del> 19	199 —					
1 (28) 2 (60)	Maurice Jones-Drew		UCLA	No.	<u>Player</u>	Pos.	School				
3 (80)	Clint Ingram	LB	Oklahoma	1 (26)	Fernando Bryant	CB	Alabama				
5 (160)	Brent Hawkins	LB	Illinois State	2 (56)	Larry Smith	DT	Florida State				
7 (213)	James Wyche	DE	Syracuse	3 (88) 4 (121)	Anthony Cesario Kevin Landolt	G DT	Colorado State West Virginia				
7 (236)	Dee Webb	СВ	Florida	5 (160)	Jason Craft	CB	Colorado State				
				1 - /	E 1 1	F		1			

DT

Georgia

6 (182)

**Emarlos Leroy** 

## **ALL-TIME TRADES**

## 2018

• March 28: Jaguars' conditional 7th-round 2019 draft pick to Cleveland for QB Cody Kessler.

## 2017 —

- March 10: TE Julius Thomas to Miami for Miami's 7th (240)-round 2017 draft pick. Jaguars selected FB Marquez Williams.
- March 10: Jaguars' 7th-round 2018 draft pick to Miami for OT Branden Albert.
- April 28: Jaguars' 2nd (35)-round selection and 6th (187)-round selection to the Seattle Seahawks for the Seahawks' 2nd (34, OL Cam Robinson)-round selection. The Seahawks selected Malik McDowell with pick 35 and DB Mike Tyson with pick 187.
- October 29: DE Chris Smith to Cincinnati Bengals for Cincinnati's 2018 7th-round pick (230, LB Leon Jacobs).
- October 28: Jaguars 6th-round 2018 draft pick to the Buffalo Bills for DT Marcell Dareus.

## 2016 -

April 29: Jaguars' 2nd (38)-round selection and 5th (146)-round selection to the Baltimore Ravens for the Ravens' 2nd (36, LB Myles Jack)-round selection. The Ravens traded the 2nd (38)-round selection to the Dolphins who selected CB Xavien Howard. The Ravens selected LB Matt Judon with pick 146.

## 2015

- March 9: Jaguars' 4th (103)-round selection to New York Jets for New York Jets' 4th (104, S James Sample) and 7th (229, TE Ben Koyack)-round selections. The New York Jets selected QB Bryce Petty.
- Aug. 31: K Josh Scobee to Pittsburgh for Pittsburgh 6th (201st overall selection) round draft choice. Jaguars selected QB Brandon Allen.

## 2014

- March 11: QB Blaine Gabbert to San Francisco for San Francisco's 6th (205)-round 2014 draft pick and a conditional 2015 draft pick. Jaguars selected C Luke Bowanko in 2014 draft.
- May 9: Jaguars' 3rd (70) and 5th (150 from Detroit)-round selections to San Francisco for San Francisco's 2nd (61, WR Allen Robinson)-round selection. San Francisco selected C Marcus Martin and DE Aaron Lynch.
- May 9: Jaguars' 4th (105) and 6th (179)-round selections to New England for New England's 3rd (93, G Brandon Linder). New England selected C Bryan Stork and G Jon Halapio.

## 2013

- April 28: Jaguars' 4th (98)-round selection to Philadelphia for Philadelphia's 4th (101) and 7th (210)-round selections.
- Aug. 30: DT D'Anthony Smith to Seattle for conditional pick.
- Oct. 2: OT Eugene Monroe to Baltimore for Baltimore's 2014 4th and 5th-round selections.

## 2012 -

- April 26: Jaguars' 1st (7) and 4th (101)-round selections to Tampa Bay for Tampa Bay's 1st (5, WR Justin Blackmon) -round selection. Tampa Bay selected SS Mark Barron and traded pick 101 to Denver, who selected CB Omar Bolden.
- $\bullet$   $\mathbf{Oct.}$   $\mathbf{30} :$  WR Mike Thomas to Detroit for a 2014 5th round selection.

## 2011

- April 28: Jaguars' 1st (16) and 2nd (49)-round selections to Washington for Washington's 1st (10, QB Blaine Gabbert)-round selection. Washington selected DE Ryan Kerrigan with selection 16 and traded pick 49 to Indianapolis, who selected G Ben Ijalana.
- April 29: Jaguars' 3rd (80) and 6th (182)-round selections to San Francisco for San Francisco's 3rd (76, G Will Rackley)-round selection. San Francisco selected S Chris Culliver and WR

Ronald Johnson.

• **Sept. 3**: A Jaguars conditional 2012 choice to New York Jets for S Dwight Lowery. Jets traded pick (214) to Indianapolis, who selected LB Tim Fugger.

## 2010

- April 23: DE Quentin Groves to Oakland for Dallas' 5th (158)-round selection. Jaguars later traded that selection to New Orleans for 2011 4th (121)-round selection.
- April 23: Jaguars' 4th (108)-round selection to Oakland for LB Kirk Morrison and New England's 5th (153, DE Austen Lane)-round selection. Oakland selected WR Jacoby Ford.
- May 25: Jaguars' 2011 7th (218)-round selection to Miami for G Justin Smiley. Miami later traded selection to Green Bay which selected TE Ryan Taylor.
- **Sept. 4**: S Reggie Nelson to Cincinnati for DB David Jones and a conditional 2012 draft pick. Jaguars selected DT Jeris Pendleton
- Oct. 18: S Anthony Smith to Green Bay for a conditional 2011 draft pick.

## 2009

- April 9: DT Tony McDaniel to Miami for Miami's 7th (232)-round selection. Jaguars later traded pick 232 to New England.
- April 26: Jaguars traded Miami's 7th (232)-round selection and Jacksonville's 2010 2nd (44)-round selection to New England for Green Bay's 3rd (73, CB Derek Cox)-round selection.
   New England selected WR Julian Edelman with pick 232.
- June 30: WR Dennis Northcutt to Detroit for S Gerald Alexander.
- Sept. 6: Jaguars' 2010 7th (217)-round selection to Tampa Bay for QB Luke McCown.

## 2008

- Feb. 29: Jaguars' 6th (193)-round selection to Minnesota for WR Troy Williamson. Minnesota selected WR Jaymar Johnson.
- March 1: DT Marcus Stroud to Buffalo for Baltimore's 3rd (71) and Chicago's 5th (143)-round selections. Buffalo later traded pick 71 back to Baltimore and pick 143 was traded to Dallas through Chicago.
- April 26: Jaguars' 1st (26), Baltimore's 3rd (71), and Jaguars' 3rd (89) and 4th (125)-round selections to Baltimore for Baltimore's 1st (8, DE Derrick Harvey)-round selection. Baltimore selected LB Tavares Gooden with pick 71 and traded picks 26, 89 and 173 to Houston for Houston's 1st (18)-round selection with which Baltimore selected QB Joe Flacco. Baltimore traded pick 125 to Oakland.
- April 26: Jaguars' 2nd (58), Seattle's 5th (158) and Jaguars' 2009 7th (217)-round selections to Tampa Bay for Tampa Bay's 2nd (52, DE Quentin Groves)-round selection. Tampa Bay selected WR Dexter Jackson with pick 58 and DB E.J. Biggers with 2009 pick 217, and traded pick 158 to Chicago.
- April 27: Jaguars traded Chicago's 5th (143)-round selection to Dallas for Cleveland's 5th (155, LB Thomas Williams) and Oakland's 7th (213, RB Chauncey Washington)-round selections. Dallas selected DB Orlando Scandrick.

## 2007

- April 28: Jaguars' 1st (17)-round selection to Denver for Denver's 1st (21, S Reggie Nelson), 3rd (86) and 6th (198)round selections. Denver selected DE Jarvis Moss. Jaguars later traded pick 86 to Baltimore and 98 to Atlanta.
- April 28: Jaguars traded Denver's 3rd (86)-round selection to Baltimore for Detroit's 4th (101, P Adam Podlesh) and Baltimore's 5th (166, DT Derek Landri) and 6th (203)-round selections. Baltimore selected OT Marshall Yanda. Jacksonville later traded pick 203 to Atlanta.
- April 29: Jaguars' 6th (194)-round selection and Denver's 6th (198)-round selection and Baltimore's 6th (203)-round selection to Atlanta for Atlanta's 5th (149, G Uche Nwaneri)-round selection. Atlanta selected DB David Irons with pick 194, C Doug Datish with 198 and DB Daren Stone with 203.

Sept. 1: RB Alvin Pearman and a 2008 7th (233)-round selection to Seattle for a 2008 5th (158)-round selection. Seattle selected RB Justin Forsett. Pick 158 later traded through Tampa Bay to Chicago who selected TE Kellen Davis.

## 2006

- April 29: Jaguars' 3rd (92) and 4th (125)-round selections to Dallas for Dallas' 3rd (80, LB Clint Ingram)-round selection. Dallas selected DE Jason Hatcher and KR Skyler Green.
- April 30: Jaguars 6th (198)-round selection to San Francisco for San Francisco's 7th (213, DE James Wyche) and Jacksonville's 7th (236, CB Dee Webb)-round selections. San Francisco selected DE Melvin Oliver.

## 2005

- April 24: Jaguars' 4th (123)-round selection to New York Jets for Jets' 4th (127, RB Alvin Pearman) and Dallas' 6th (185, WR Chad Owens)-round selections. Jets selected DB Kerry Rhodes.
- Aug. 26: PK Seth Marler to Dallas for a 2006 6th (187, KR Chad Owens)-round selection.
- Oct. 6: Jaguars' 2006 7th (236)-round selection to San Francisco for LB Jamie Winborn.

## 2004

- March 3: QB Mark Brunell to Washington for Washington's 3rd (72)-round selection. Jacksonville later traded pick to Green Bay who selected DT Donnell Washington.
- April 8: DB Jason Craft to New Orleans for New Orleans' 5th (150, DB Chris Thompson)-round selection.
- April 24: Jaguars' 3rd (70)-round and 4th (102)-round selections to Green Bay for Green Bay's 2nd (55, RB Greg Jones)-round selection. Green Bay selected DB Joey Thomas and traded pick 102 to Miami who selected DB Will Poole.
- April 24: Jaguars traded Washington's 3rd (72)-round selection to Green Bay for Green Bay's 3rd (86, LB Jorge Cordova) and 4th (118, DT Anthony Maddox)-round selections. Green Bay selected DT Donnell Washington.
- April 25: WR Kevin Johnson to Baltimore for Baltimore's 4th (120, WR Ernest Wilford)-round selection.
- April 25: Jaguars' 6th (175) and 7th (210)-round selections to Houston for Tennessee's 5th (159, OT Sean Bubin)-round selection. Houston selected DB Jammal Lord and LB Raheem Orr

## 2003 -

- April 27: Jaguars' 5th (143)-round selection to Chicago for Chicago's 6th (176, DE Brandon Green), New England's 6th (193, OT Marques Ogden) and Chicago's 7th (218, RB Malaefou Mackenzie)-round selections. Chicago selected WR Justin Gage.
- Aug. 26: Jaguars traded a 2004 conditional selection to Baltimore for DB Anthony Mitchell.

## 2002 -

- April 20: Jaguars' 3rd (76)-round selection to Cleveland for LB Wali Rainer and Cleveland's 3rd (79)-round selection. Cleveland selected C Melvin Fowler.
- April 20: Jaguars traded Cleveland's 3rd (79)-round selection to Washington for Oakland's 3rd (89, LB Akin Ayodele)-round selection and Washington's 4th (118, TE Chris Luzar)-round selection. Washington selected DB Rashad Bauman.
- June 20: Jaguars' 2003 7th (222)-round selection to Seattle for DB Ike Charlton. Seattle selected PK Josh Brown.

## 2001

 April 22: Jaguars' 2002 5th (144)-round selection to New England for New England's 6th (170, G Chad Ward)-round selection. New England traded the pick to Denver, who selected WR Herb Haygood.

## 2000 -

• Aug. 16: Jaguars' 2001 4th (108)-round selection to Kansas City for G Brendan Stai.

# ALL-TIME TRADES/ FREE AGENCY HISTORY

## 1999

- April 18: Jaguars' 6th (195) and 7th (233)-round selections to Tampa Bay for Tampa Bay's 6th (182, DT Emarlos Leroy)-round selection. Tampa Bay selected RB Lamarr Green and RB Autry Denson.
- Sept. 5: DB Cordell Taylor to Seattle for a 2000 conditional selection.
- Oct. 19: Jaguars' 2001 6th (174)-round selection to Tampa Bay for DE Regan Upshaw. Tampa Bay selected RB Jameel Cook.

## 1998

• Feb. 13: QB Rob Johnson to Buffalo for Buffalo's 1st (9, RB Fred Taylor) and 4th (101, RB Taylan Banks)-round selections.

## - 1997

- Aug. 24: DE Paul Frase to Green Bay for Green Bay's 1998 6th (182, RB Kevin McLeod)-round selection.
- Aug. 24: OT Jimmy Herndon to Chicago for Chicago's 1998 7th (192, WR Alvis Whitted)-round selection.

## 1996

- April 20: Jaguars' 3rd (79), 4th (113), 5th (134) and 5th (150)-round selections to Miami for Miami's 2nd (60, C Michael Cheever) and 4th (99)-round selections.
- April 21: Jaguars traded Miami's 4th (99)-round selection to Seattle for Seattle's 4th (110, WR Reggie Barlow) and 5th (146, OT Jimmy Herndon)-round selections.
- May 31: DB Corey Raymond to Detroit for TE Ty Hallock.
- Aug. 26: Jaguars' 2007 7th (211)-round selection to Pittsburgh for TE Craig Keith. Pittsburgh traded pick to Kansas City, who selected C Ben Lynch.
- Aug. 27: WR Mike Williams to Miami for TE Pete Mitchell.

## 1995

- April 21: Jaguars' 3rd (66) and 5th (170)-round seleCtions to Green Bay for QB Mark Brunell. Green Bay selected RB William Henderson and RB Travis Jervey.
- April 22: Jaguars' 1st (31) supplemental, 3rd (97) supplemental, 4th (134) supplemental, and 1996 4th (113)-round supplemental selections to Kansas City for Kansas City's 1st (19, RB James Stewart)-round selection. Kansas City selected OT Trezelle Jenkins, LB Troy Dumas and QB Steve Stenstrom.
- April 22: Jaguars' 2nd (33)-round selection to New York Jets for Jets' 2nd (40, OL Brian DeMarco) and 3rd (71, DB Chris Hudson)-round selections. The Jets selected OT Matt O'Dwyer.
- April 23: Jaguars' 5th (136)-round selection and a 1996 6th (186)-round selection to Cleveland for Cleveland's 4th (123, DT Mike Thompson)-round selection. Cleveland selected DT Tau Pupua with pick 136, and Baltimore selected WR James Roe with 1996 pick 186.
- April 23: Jaguars' 6th (208) supplemental, 7th (210) and 7th (248) supplemental selections to Philadelphia for Philadelphia's 5th (169, RB Ryan Christophers) and 7th (219, WR Curtis Marsh)-round selections. Philadelphia selected RB Fred McCrary, RB Kevin Bouie, and OT Howard Smothers

## **FREE AGENCY**

	20	18	
	PLAYERS S	IGNED (7)	
Player	Position	Date Signed	Previous Team
Don Carey	S	March 15	Detroit
D.J. Hayden	СВ	March 15	Detroit
Niles Paul	TE	March 15	Washington
Andrew Norwell	G	March 15	Carolina
Cody Davis	S	March 15	L.A. Rams
Donte Moncrief	WR	March 15	Indianapolis
Austin Seferian-Jenkins	TE	March 15	New York Jets
	PLAYERS	LOST (6)	
Player	Position	Date Signed	New Team
Aaron Colvin	СВ	March 15	Houston
Allen Robinson	WR	March 16	Chicago
Patirck Omameh	0L	March 16	New York Giants

Player	<u>Position</u>	Date Signed	<b>New Team</b>
Chad Henne	QB	March 16	Kansas City
Allen Hurns	WR	March 23	Dallas
Marcedes Lewis	TE	May 25	Green Bay

## 2017

PLAYERS SIGNED (9)					
<u>Player</u>	<u>Position</u>	Date Signed	<b>Previous Team</b>		
A.J. Bouye	CB	March 10	Houston		
Calais Campbell	DL	March 10	Arizona		
Barry Church	S	March 10	Dallas		
Lerentee McCray	DE	March 10	Buffalo		
Stefan Charles	DT	March 11	Detroit		
Audie Cole	LB	March 11	Minnesota		
Earl Watford	0L	March 11	Arizona		
Josh McNary	LB	March 16	Indianapolis		
Mychal Rivera	TE	March 23	<b>Oakland</b>		

PLAYERS LOST (7)					
Player	<u>Position</u>	Date Signed	New Team		
Jonathan Cyprien	S	March 9	Tennessee		
Luke Joekel	OT	March 9	Seattle		
Prince Amukamara	CB	March 10	Chicago		
Kelvin Beachum	OT	March 10	New York Jets		
Joe Banyard	RB	March 17	Buffalo		
Jordan Hill	DL	March 20	Detroit		
Tyson Alualu	DT	March 21	Pittsburgh		

## 2016

PLATERS SIGNED (7)				
<u>Player</u>	<b>Position</b>	Date Signed	<b>Previous Team</b>	
Tashaun Gipson	S	March 10	Cleveland	
Chris Ivory	RB	March 10	N.Y. Jets	
Malik Jackson	DL	March 10	Denver	
Brad Nortman	Р	March 10	Carolina	
Prince Amukamara	CB	March 11	New York Giants	
Mackenzy Bernadeau	0L	March 11	Dallas	
Kelvin Beachum	OT	March 16	Pittshurah	

## PLAYERS LOST (6)

Player	<b>Position</b>	Date Signed	New Team
Andre Branch	DE	March 16	Miami
Stefen Wisniewski	С	April 4	Philadelphia
Clay Harbor	TE	April 4	New England
Bryan Anger	Р	March 23	Tampa Bay
Sam Young	T	March 9	Miami
Chris Clemons	DE	April 1	Seattle

## 2015

PLAYERS SIGNED (8)					
Player	<b>Position</b>	Date Signed	<b>Previous Team</b>		
Sergio Brown	S	March 11	Indianapolis		
Davon House	CB	March 11	Green Bay		
Jared Odrick	DL	March 11	Miami		
Jermey Parnell	OT	March 11	Dallas		
Dan Skuta	LB	March 11	San Francisco		
Julius Thomas	TE	March 11	Denver		
Bryan Walters	WR	March 13	Seattle		
Stefen Wisniewski	С	April 18	Oakland		

TEATERS EOST (7)					
Player	<b>Position</b>	Date Signed	New Team		
J.T. Thomas III	LB	March 10	New York Giants		
Teddy Williams	CB	March 12	Carolina		
Cecil Shorts III	WR	March 16	Houston		
Alan Ball	CB	March 27	Chicago		
Jordan Todman	RB	March 30	Carolina		
Jacques McClendon	G	April 22	Miami		
Sherrod Martin	S	June 17	Chicago		

PLAYERS LOST (7)

# FREE AGENCY HISTORY

	201	4 ———			201	10			
	PLAYERS SI			PLAYERS SIGNED (3)					
<u>Player</u> Toby Gerhart Zane Beadles Dekoda Watson	<b>Position</b> RB G LB	Date Signed  March 11  March 12  March 12	Previous Team Minnesota Denver Tampa Bay	<u>Player</u> Kassim Osgood Aaron Kampman Freddy Keiaho	<u>Position</u> WR DE LB	Date Signed  March 6  March 7  Aug. 26	<u>Previous Team</u> San Diego Green Bay Indianapolis		
Chris Clemons Ziggy Hood Tandon Doss	DE DT WR <b>PLAYERS L</b>	March 13 March 13 March 18	Seattle Pittsburgh Baltimore	<u>Player</u> Clint Ingram	PLAYERS I Position LB	.OST (1)  Date Signed  May 19	<u>New Team</u> New Orleans		
<u>Player</u> Taylor Price	Position WR	Date Signed  March 13	<u>New Team</u> Seattle		200 PLAYERS SI				
Maurice Jones-Drew Allen Reisner Kyle Love Bradon Deaderick	RB TE DT DT	March 28 April 15 May 20 June 3	Oakland Minnesota Kansas City New Orleans	Player Sean Considine Tra Thomas	<b>Position</b> S OT	Date Signed Feb. 27 March 9	Previous Team Philadelphia Philadelphia		
	201	3 ———		Diaman	PLAYERS I	• •	Nov. Too.		
<u>Player</u> Geno Hayes Alan Ball Justin Forsett	PLAYERS SIGN Position  LB  DB  RB	Date Signed  March 13  March 15  March 15	Previous Team Chicago Houston Houston	Player Mike Peterson Gerald Sensabaugh Khalif Barnes Pierson Prioleau	Position LB S OT S	Date Signed  March 10  March 10  March 14  March 26	<u>New Team</u> Atlanta Dallas Oakland New Orleans		
Roy Miller III Sen'Derrick Marks	DT DT	March 15 April 2	Tampa Bay Tennessee		PLAYERS SI				
Mohamed Massaquoi Marcus Trufant Player	WR CB PLAYERS L Position	April 8 May 7 OST (6) Date Signed	Cleveland Seattle New Team	<u>Player</u> Cleo Lemon Jerry Porter Drayton Florence	Position QB WR CB	Date Signed Feb. 29 Feb. 29 March 1	<u>Previous Team</u> Miami Oakland San Diego		
Derek Cox Terrance Knighton Greg Jones	CB DT FB	March 13 March 13 March 27	San Diego Denver Houston	Jimmy Kennedy Pierson Prioleau	DT S	March 5 April 29	Chicago Washington		
Rashad Jennings Eben Britton	RB	April 11	Oakland	Player	PLAYERS I Position	Date Signed	New Team		
Jalen Parmelee	OL RB 201	April 16 May 8	Chicago Tennessee	Ernest Wilford Sammy Knight	WR S	March 1 March 4	Miami New York Giants		
	PLAYERS SI			LaBrandon Toefield Bobby McCray	RB DE	March 10 March 11	Carolina New Orleans		
Player Chad Henne Laurent Robinson Aaron Ross	Position QB WR DB	Date Signed  March 15  March 15  March 21	Previous Team Miami Dallas New York Giants	Quinn Gray Shantee Orr Aaron Glenn Terry Cousin	QB LB CB S	March 24 March 24 April 7 May 23	Houston Cleveland New Orleans Cleveland		
Naufahu Tahi Reggie Corner	FB CB	May 7 June 20	Minnesota Buffalo		PLAYERS SI				
	PLAYERS L	0ST (1)		Player	Position	Date Signed	Previous Team		
<u>Player</u> Luke McCown	Position QB	Date Signed June 7	New Team New Orleans	Tony Pashos Dennis Northcutt	OT WR	March 2 March 5	Baltimore Cleveland		
	201				PLAYERS I	, ,			
<u>Player</u> Paul Posluszny	PLAYERS SIG Position LB	i <b>NED (10)</b> Date Signed  July 29	<u>Previous Team</u> Buffalo	Player Kyle Brady Deon Grant Cortez Hankton	<u>Position</u> TE S WR	<u>Date Signed</u> March 3 March 9 April 17	<u>New Team</u> New England Seattle Minnesota		
Clint Session Jason Spitz Drew Coleman	LB G/C DB	July 29 July 29 July 30	Indianapolis Green Bay New York Jets	Cortez Hankton	200 PLAYERS SI	)6—	Milliesoca		
Dawan Landry Matt Turk	S P	July 30 July 31	Baltimore Houston	Player	Position	Date Signed	Previous Team		
Tony Moll Matt Roth Gerris Wilkinson Joey Haynos	G/T DE LB TE	Aug. 10 Aug. 12 Aug. 13 Aug. 21	Baltimore Cleveland New York Giants Miami	Brian Williams Stockar McDougle Nick Greisen Randy Hymes Troy Edwards	CB OT LB WR WR	March 11 March 16 April 28 May 18 May 19	Minnesota Miami New York Giants Baltimore Detroit		
Diaman	PLAYERS L	. ,	N -		PLAYERS I	LOST (6)			
Player Sean Considine Justin Durant Adam Podlesh Mike Sims-Walker Trent Edwards Kirk Morrison	Position S LB P WR QB LB	Date Signed July 29 July 29 July 29 July 29 July 29 July 30 Aug. 26	New Team Carolina Detroit Chicago St. Louis Oakland Buffalo	Player Akin Ayodele Jamie Winborn Kenny Wright Deke Cooper Mike Pearson Ephraim Salaam	Position LB LB CB S OT	Date Signed March 13 April 3 April 3 April 5 April 29 May 1	New Team Dallas Tampa Bay Washington Miami Miami Houston		

2018 JACKSONVILLE JAGUARS

# FREE AGENCY HISTORY

	200!	5		2000—				
	PLAYERS SIG			PLAYERS SIGNED (2)				
Player	Position	Date Signed	Previous Team	Player	Position	Date Signed	New Team	
Reggie Hayward	DE	March 2	Denver	Jamie Martin	QB	Feb. 22	Cleveland	
Kenny Wright	CB DT	March 31	Houston Cincinnati	Hardy Nickerson	LB	Feb. 22	Tampa Bay	
Tony Williams		April 6	Cincinnati		PLAYERS I	LOST (7)		
Player	PLAYERS LO Position	Date Signed	New Team	Player	Position	Date Signed	New Team	
Bob Whitfield	0T	May 4	New York Giants	James Stewart	RB	Feb. 15	Detroit	
	2004			Jay Fiedler	QB	Feb. 22	Miami	
	PLAYERS SIG	NED (8)		Rich Tylski Regan Upshaw	G DE	Feb. 29 March 1	Pittsburgh Oakland	
Player	Position	Date Signed	Previous Team	Joe Patton	OT	March 16	San Diego	
Todd Yoder	TE	March 5	Tampa Bay	Dave Thomas	СВ	April 7	New York Giant	
Tommy Hendricks	LB	March 8	Miami	Ben Coleman	0L	June 15	San Diego	
Mike Compton Lewis Sanders	OT DB	March 9 March 9	New England Cleveland		199	<u> 19 ———</u>		
Deon Grant	S	March 10	Carolina		PLAYERS SI	GNED (3)		
Juran Bolden	СВ	March 24	Atlanta	Player	Position	Date Signed	New Team	
Greg Favors	LB	March 24	Carolina	Gary Walker	DT	Feb. 12	Tennessee	
Doug Johnson	QB	April 28	Atlanta	Carnell Lake	S	Feb. 13	Pittsburgh	
	PLAYERS LO	ST (4)		Kyle Brady*	TE	Feb. 16	New York Jets	
Player	<b>Position</b>	Date Signed	New Team		* Transitio	n player		
Leander Jordan	OT CD	March 4	San Diego		PLAYERS I	LOST (9)		
Fernando Bryant Danny Clark	CB LB	March 5 March 12	Detroit Oakland	Player	Position	Date Signed	New Team	
Jamar Nesbit	G/C	March 29	New Orleans	Zack Crockett	FB	March 16	0akland	
	2003	3		Fernando Smith	DE	March 19	Baltimore	
	PLAYERS SIG			Pete Mitchell John Jurkovic	TE DT	March 24 March 26	N.Y. Giants Cleveland	
		• •		Brian DeMarco	0L	April 2	Cincinnati	
<u>Player</u> Mike Peterson	<u>Position</u> LB	<u>Date Signed</u> March 13	<u>Previous Team</u> Indianapolis	Travis Davis	S	April 19	Pittsburgh	
Keith Mitchell	LB	March 14	Houston	Troy Sadowski	TE	April 21	Washington	
Hugh Douglas	DE	March 15	Philadelphia	Chris Hudson Kelvin Pritchett	S DT	April 22 April 27	Chicago Detroit	
Marc Edwards	FB	March 15	New England	Retviii i i i chett		•	Detioit	
	PLAYERS LO	OST (7)			199			
<u>Player</u>	<u>Position</u>	Date Signed	New Team		PLAYERS SI	GNED (2)		
Zach Wiegert	OT	March 3	Houston	<u>Player</u>	<u>Position</u>	Date Signed	<u>New Team</u> Buffalo	
Patrick Johnson John Wade	WR C	March 11 March 12	Washington Tampa Bay	Bryce Paup Quentin Neujahr	LB C	Feb. 16 March 3	Buπaιο Baltimore	
Bobby Shaw	WR	March 18	Buffalo	quenem neagam	* Restricted		Buttimore	
Todd Fordham	0L	March 20	Pittsburgh			3		
Wali Rainer	LB RB	April 7 April 8	Detroit Houston		PLAYERS I	` '		
Stacey Mack	2002		nouston	<u>Player</u> Ty Hallock	<u>Position</u>	<u>Date Signed</u> Feb. 16	New Team	
				Natrone Means	FB RB	March 6	Chicago San Diego	
	PLAYERS SIG	• •		Derek Brown	TE	May 13	Oakland	
Player	Position	Date Signed	Previous Team	Dave Widell	C	May 13	Atlanta	
Patrick Johnson Bobby Shaw	WR WR	March 18 April 3	Baltimore Pittsburgh	Esera Tuaolo Randy Jordan	DT RB	May 14 June 2	Atlanta Oakland	
Chris Naeole	G	April 5	New Orleans	Kanuy Jordan			Vaktallu	
Detron Smith	FB	April 8	Denver		199			
	PLAYERS LO	OST (5)			PLAYERS SI	. ,		
<u>Player</u>	<b>Position</b>	<b>Date Signed</b>	New Team	Player	<u>Position</u> CB	<u>Date Signed</u> March 5	<u>New Team</u> Pittsburgh	
Renaldo Wynn Mike Hollis	DE	March 28 April 9	Washington Buffalo	Deon Figures	СВ	Maich	Fittsburgii	
Jeff Posey	K LB	April 18	Houston		PLAYERS I	LOST (1)		
Sean Dawkins	WR	April 28	Minnesota	<u>Player</u>	<b>Position</b>	<b>Date Signed</b>	New Team	
Jonathan Quinn	QB	May 1	Kansas City	Ernie Logan	DE	March 20	New York Jets	
	200	1			<del>199</del>	16 ———		
	PLAYERS SIG	NED (0)			PLAYERS SI	GNED (5)		
	None			Player	<u>Position</u>	Date Signed	New Team	
	PLAYERS LO	OST (4)		Leon Searcy Eddie Robinson	OT LB	Feb. 18 March 1	Pittsburgh Houston	
Player	Position	Date Signed	New Team	Keenan McCardell	WR	March 2	Baltimore	
Mike Logan	S	April 2	Pittsburgh	Todd Philcox	QB	April 11	Tampa Bay	
Bryan Barker	P	April 12	Washington	John Jurkovic	DT	April 13	Green Bay	
Todd Fordham Daimon Shelton	OL FB	April 17	Denver Chicago					
שמוווטוו אוופננטוו	ΓD	May 23	Cilicago	T				

**2018 JACKSONVILLE JAGUARS** 

# FREE AGENCY HISTORY

	PLAYERS I	-OST (5)						
Player	<b>Position</b>	Date Signed	New Team					
Eugene Chung	G	March 20	San Francisco					
Steve Beuerlein	QB	April 3	Carolina					
Darren Carrington	S	April 22	<b>Oakland</b>					
Desmond Howard	WR	July 12	Green Bay					
Tom Myslinski	G	April 24	Pittsburgh					
1995								

PLAYERS SIGNED (12)								
Player	<b>Position</b>	Date Signed	<b>Previous Team</b>					
Shawn Bouwens	G	Feb. 28	Detroit					
Don Davey	DT	Feb. 28	Green Bay					
Joel Smeenge	DE	Feb. 28	New Orleans					
Vinnie Clark	CB	March 3	New Orleans					
Bryan Barker	Р	March 7	Philadelphia					
Kelvin Pritchett	DT	March 11	Detroit					
Jeff Lageman	DE	March 14	New York Jets					
Mickey Washington	CB	March 14	Buffalo					
Dave Widell	С	March 15	Denver					
Mike Dumas	S	April 24	Buffalo					
Mike Williams	WR	May 4	Miami					
Frnest Givins	WR	June 2	Houston					

## **EQUAL OPPORTUNITY**

Under GM **David Caldwell**, the Jaguars have developed many successful rookie free agents and several of these undrafted gems had a large impact on the team's success last season. In 2017, the Jaguars led the league with 23 players who entered the NFL as undrafted rookies, including CB **A.J. Bouye**, WR **Keelan Cole** and S **Barry Church**.

## MOST UNDRAFTED PLAYERS ON WEEK 1 2017 ROSTER

<u>Team</u>	<u>UDFAs</u>
Jacksonville	23
New Orleans	20
Los Angeles Chargers	20
Minnesota Vikings	19
Carolina Panthers	
Buffalo Bills	19



## FREE AGENCY FINDS

While the majority of the Jaguars Pro Bowlers are home-grown, the team has also acquired talent through free agency and helped those players continue to develop, including recently retired LB **Paul Posluszny**, who finished his career as the organization's second all-time leading tackler.

## JAGUARS PRO BOWLERS ACQUIRED VIA FREE AGENCY

PLAYER	DATE SIGNED	W/ JAGUARS	PRO BOWLS W/ JAX
WR Jimmy Smith	Feb. 28, 1995	1995-2005	5
P Bryan Barker*	March 7, 1995	1995-2000	1
WR Keenan McCardell	March 2, 1996	1996-01	1
T Leon Searcy	Feb. 18, 1996	1996-1999	1
K Mike Hollis	April 20, 1997	1995-2001	1
S Carnell Lake	Feb. 13, 1999	1999-	1
DT Gary Walker	Feb. 12, 1999	1999-01	1
ST Montell Owens^	April 30, 2006	2006-12	2
LB Paul Posluszny	July 29, 2011	2011-17	1
DT Malik Jackson	March 10, 2016	2016-	1
CB A.J. Bouye	March 10, 2017		1
DE Calais Campbell*	March 10, 2017	2017-	1

**BOLD:** Currently on Jaguars 90-man roster ^Signed as a rookie free agent \*Associated Press First-Team All-Pro

## FREE AGENTS BY POSITION

Dating back to their inaugural season in 1995, the Jaguars have signed 120 free agents. Jacksonville has brought in 28 defensive backs, 21 defensive linemen, 18 offensive linemen, 17 linebackers, 15 wide receivers, seven tight ends, six running backs, five quarterbacks and three kicker/punters through free agency in its 23-season history.

## POSITIONAL BREAKDOWN Jaguars free agents (1995-2018)

Position Quarterback	
Running Back	
Wide Receiver	
Tight End	7
Offensive Line	
Defensive Line	
Linebacker	
Defensive Back	
Kicker/Punter	3



## CALDWELL'S CALL

Since **David Caldwell** was named Jacksonville's general manager in 2013, the Jaguars have signed 44 free agents. Caldwell has signed 11 defensive backs, nine defensive linemen, seven offensive linemen, five linebackers, four wide receivers, three running backs, one tight end and one specialist through free agency. Two of Caldwell's signings in 2017 (DE **Calais Campbell** and CB **A.J. Bouye**) earned Pro Bowl honors in their first season. It marked the first time in team history two players made the Pro Bowl in their first season with the team.

## POSITIONAL BREAKDOWN JAGUARS FREE AGENTS ACQUIRED (2013-18)

<u>Position</u>	<u>Total</u>
Running Back	3
Wide Receiver	
Tight End	4
Offensive Line	7
Defensive Line	9
Linebacker	5
Defensive Back	11
Kicker/Punter	1



2017 free agent signee **Calais Campbell** starred in Jacksonville in his first season with the franchise. He recorded a career-high and franchise-record 14.5 sacks and earned Associated Press first-team All-Pro honors.

	201	7 SACK LEADERS		
Rk.	Player	<u>Team</u>	<u>Sacks</u>	Sack Yards
1.	Chandler Jones	Arizona	17	113
2T	Calais Campbell	Jacksonville	14.5	96
2T	DeMarcus Lawrence	Dallas	14.5	160

# **ALL-TIME ALPHABETICAL ROSTER**

				الأران								
	(active one or	more gai	mes on the 53-mai	n roster)	Campbell, Calais Campbell, Tommie Cann, A.J.	DL CB G	Miami California (PA) South Carolina	2017 2014 2015-17	Estes, John Evans, Josh	C FS	Hawaii Florida	2011 2013-15
,	Adams, Blue Akbar, Hakim Alexander, Dan Alexander, Eric Alexander, Gerald Alexis, Rich	CB LB RB/FB LB S RB	Cincinnati Washington Nebraska Louisiana State Boise State Washington	2003 2003 2002 2010 2009-10 2005-06	Carney, John Carey, Don Carrington, Darren Carroll, Ahmad Carter, Bernard Carter, Delone	PK S S CB LB RB	Notre Dame Norfolk State Northern Arizona Arkansas East Carolina Syracuse	2007 2010 1995 2006 1995 2013	Favors, Greg Fiedler, Jay Figures, Deon Fleming, Jamell Fletcher, Derrick	LB QB CB CB	F — Mississippi State Dartmouth Colorado Oklahoma Baylor	2004-05 1999 1997-98 2013 2004-05
1	Allen, David Allen, Russell Alualu, Tyson Amukamara, Prince Anderson, Curtis Anger, Bryan Angulo, Richard	RB/KR LB DT CB CB P TE	Kansas State San Diego State California Nebraska Pittsburgh California W. New Mexico	2003-04 2009-13 2010-16 2016 1997 2012-15 2007-08	Cesario, Anthony Chambers, Derrick Chamblin, Corey Chanoine, Roger Charlton, Ike Chase, Martin Cheever, Michael	G OT CB OT CB DT C	Colorado State Florida Tennessee Tech Temple Virginia Tech Oklahoma Georgia Tech	1999 2001-02 1999 2002 2002 2005 1996-98	Florence, Drayton Fordham, Todd Forney, Kynan Forsett, Justin Fortt, Khairi Fournette, Leonard Fowler Jr., Dante	CB G/OT G RB LB RB DE	Tuskegee Florida State Hawaii California California LSU Florida	2008 1997-2002 2009 2013 2014 2017 2016-17
1	Ankou, Eli Armour, JoJuan Armbrister, Thurston Ash, Richard Asper, Mark Ayodele, Akin	DT S LB DT OL LB	UCLA Miami (Ohio) Miami (Fla.) Western Michigar Oregon Purdue  R —	2017 1999 2015 2015-16 2012 2002-05	Chick, John Christopherson, Ryan Chung, Eugene Church, Barry Clark, Danny Clark, Reggie Clark, Vinnie Clemons, Chris	DE FB G S LB LB CB DE	Utah State Wyoming Virginia Tech Toledo Illinois North Carolina Ohio State Georgia	2011-12 1995-96 1995 2017 2000-03 1995-96 1995-96 2014-15	Franklin, Brad Franklin, Stephen Frase, Paul Freeman, Eddie Fuamatu-Ma'afala, Chris Fudge, Jamaal Furrer, Will	CB LB DE/DT DL RB S QB	Louisiana-Lafayette Southern Illinois Syracuse Alabama-Birmingham Utah Clemson Virginia Tech	2011 1995-96
       	Babin, Jason Baldridge, Daniel Ball, Alan Ballard, Clenton Baniewicz, Mark Banks, Tavian Banyard, Joe	DE OT CB DT OT RB RB P	Western Michigan Marshall Illinois SW Texas State Syracuse Iowa Texas-El Paso Santa Clara	2012-13 2010, 12 2013-14 2002 2000-01 1998-99 2015 1995-2000	Clemons, Toney Cloherty, Colin Cobb, Reggie* Coe, Michael Cole, Keelan Cohen, Landon Coleman, Ben	WR TE RB DB WR DT G	Colorado Brown Tennessee Alabama State Kentucky Wesleyar Ohio Wake Forest	2012 2011-12 1995 2009-10 2017 2010 1995-99	Gabbert, Blaine Gardner, Isaiah Garrard, David Gayle, Rashid George, Jeremiah Gerhart, Toby	QB CB QB CB LB RB WR/KR	Missouri Maryland East Carolina Boise State Iowa State Stanford Lowa	2011-13 2008 2002-10 1996 2014 2014-15 2001-02
	Barker, Bryan Barlow, Reggie Barnes, Khalif Barnes, Lionel Bartu, Joplo Battles, Ainsley Beachum, Kelvin Beadles, Zane	WR OT DE LB S OT OG	Alabama State Washington LaMonroe Texas State Vanderbilt Southern Methodis Utah	1996-2000 2005-08 2003-04 2015 2001-02 xt 2016 2014-15	Coleman, Drew Coleman, Marco Colinet, Stalin Collier, Richard Collins, Nate Colon, Harry Colvin, Aaron Combs, Chris	CB DE DE OT DT S CB DE	Texas Christian Georgia Tech Boston College Valdosta State Virginia Missouri Oklahoma Duke	2011 2002 2002 2006-08 2010-11 1995 2014-17 2002	Gibson, Damon Gildon, Jason Gipson, Tashaun Givins, Ernest Glenn, Aaron Goebel, Brad Goganious, Keith	LB DE FS WR CB QB LB	Iowa Georgia Oklahoma State Wyoming Louisville Texas A&M Baylor Penn State	2003-07 2004 2016-17 1995 2007 1995 1995
       	Bean, Robert Beasley, Aaron Beekman, Josh Bell, Ricky Benn, Arrelious Bennett, Michael Bentley, Kevin Beuerlein, Steve	CB CB CB WR DT LB QB	Mississippi State West Virginia Boston College North Carolina St. Illinois Ohio State Northwestern Notre Dame	1996-2001 2012	Compton, Mike Connolly, Dan Considine, Sean Cooper, Deke Cooper, Marquis Cordova, Jorge Cornish, Frank* Cosby, Quan	G G S S LB LB C WR	West Virginia SE Missouri St. Iowa Notre Dame Washington Nevada-Reno UCLA Texas	2004 2005 2009-10 2003-05 2007 2004-07 1995 2012	Graham, Kent Graham, Roger Grant, Corey Grant, Deon Gratz, Dwayne Gray, Jonas Gray, Quinn Green, Donny	QB RB RB S CB RB QB LB	Ohio State New Haven Auburn Tennessee Connecticut Notre Dame Florida A&M Virginia	2002 1996 2015-17 2004-06 2013-16 2015 2003-07 2001
	Black, Jordan Blackmon, Justin Blackmon, Will Blade, Willie Blake, Antwon Bohanon, Tommy Bolden, Juran	OT WR CB DT DB FB CB	Notre Dame Oklahoma State Boston College Mississippi State Texas-El Paso Wake Forest Mississippi Delta	2008-10 2012-14 2013-14 2004 2012 2017 2004	Cousin, Terry Cox, Derek Cox, Kennard Cox, Renard Craft, Jason Crockett, Zack Criss, Shad	CB CB DB CB FB CB	South Carolina William & Mary Pittsburgh Maryland Colorado State Florida State Missouri	2005-07 2009-12 2008-09 2001 1999-2003 1998 2000	Green, Brandon Green, Rogerick Greene, Courtney Greene Sr., Rashad Greisen, Nick Griffin, Chris Griffith, Rich	DE CB S WR LB FB/TE TE	Rice Kansas State Rutgers Florida State Wisconsin New Mexico Arizona	2003-04 1995 2009-11 2015-16 2006 1996 1995-2000
 	Bolen, Brock Bortles, Blake Bosworth, Kyle Bosworth, Kyle Bouman, Todd Bouwens, Shawn Bouye, A.J.	FB QB OT LB QB G CB	Louisville Central Florida Southern Cal. UCLA St. Cloud State Nebraska Wesleyan Central Florida	2017	Cunningham, Richie Curry, Eric Cutrera, Jacob Cyprien, Johnathan Daniels, Torrance	PK DE LB SS —	SW Louisiana Alabama Louisiana State Florida International D — Harding	2002 1998-99 2010 2013-16	Grimes, Jonathan Groves, Quentin Grow, Monty Guy, Winston Hall, Dana	RB DE S S	William & Mary Auburn Florida Kentucky H — Washington	2012 2008-09 1995 2013-14
	Bowanko, Luke Bowen, Alvin Boyer, Brant Boyd, Danny Boyd, James Boykin, Deral Brackenridge, Tyron Brackens, Tony	DE	Virginia Iowa State Arizona Louisiana State Penn State Louisville Washington State Texas	1996-2003	Dareus, Marcell Darius, Donovin Davey, Don Davis, Akeem Davis, Andre Davis, Jim Davis, Ryan Davis, Travis	DT S DT S DT DE DE S	Alabama Syracuse Wisconsin Memhis Southern Virginia Tech Bethune-Cookman Notre Dame	2017 1998-2006 1995-98 2016 1996 2005 2012-15 1995-98	Hall, Ray Hallock, Ty Hamilton, James Hamlin, Michael Hammonds, Juan Hankton, Cortez Hanson, Chris Harbor, Clay	DT FB/TE/LB LB S DE WR P TE	North Carolina Clemson Michigan State Texas Southern Marshall Missouri State	1996-97 1997-98 2010 1996 2003-06 2001-06 2013-15
	Bradfield, Cameron Brady, Kyle Branch, Andre Brewster, Mike Britton, Eben Brooks, Bobby Brooks, Bucky Broussard, John	OT TE DE G/C OT LB CB WR	Grand Valley St. Penn State Clemson Ohio State Arizona Fresno State North Carolina San Jose State	2011-14 1999-2006 2012-15 2012-13 2009-12 2002 1996-97 2007	Dawkins, Sean Day, Sheldon Deaderick, Brandon DeLong, Greg DeMarco, Brian Devine, Kevin Dickerson, Bryan Dillard, Jarett	WR DT DE TE OT CB FB WR	California Notre Dame Alabama North Carolina Michigan State California Eastern Kentucky Rice	2001 2016-17 2013 2000 1995-98 1997-98 1995 2009, 11	Hardy, Kevin Harris, Chris Harris, DuJuan Harris, Jeremy Harris, Mike Harris, Nick Hart, Larry Harrington, Chris	LB DB RB CB CB P DE DE	Illinois Louisiana-Monroe Troy New Mexico St. Florida State California Central Arkansas Texas A&M	2011 2014 2012-13 2011 2010 2009
	Brown, Arthur Brown, Blair Brown, C.C. Brown, Chris Brown, Delvin Brown, Derek Brown, Mike Brown, Milford	LB S CB S TE WR G	Kansas State Ohio Louisiana-Layfayette Alabama-Birmingham Miami (Fla.) Notre Dame Liberty Florida State	2003 2001 1995-97 2012-14 2008	Dingle, Nate Douglas, Henry Douglas, Hugh Douzable, Leger Dukes, Chad Dumas, Mike Dunbar, Vaughn Durant, Justin	LB WR DE DT RB S RB LB	Cincinnati North Carolina A&T Central State Central Florida Pittsburgh Indiana Indiana Hampton	1996	Harvey, Derrick Haslam, Kevin Hatchette, Matthew Hawkins, Brent Hayes, Geno Hayward, Reggie Heath, T.J. Henderson, John	DE OL WR DE LB DE CB	Florida Rutgers Langston Illinois State Florida State Iowa State Jacksonville St. Tennessee	2008-10 2010 2003 2006-07 2013-14 2005-09 2011 2002-09
	Brown, Sergio Bruce, Mkristo Brunell, Mark Bryant, Fernando Bryant, Red Bullard, Kendricke Burley, Marcus Burnett, Chester	S DE QB CB DE WR CB MLB	Notre Dame Washington State Washington Alabama Texas A&M Arkansas State Delaware Arizona	1995-2003 1999-2003 2014 1996 2013 1999	Ebert, Jeremy Edds, A.J. Edwards, Marc Edwards, Trent Edwards, Troy Elliott, Kevin	WR LB FB QB WR WR	E — Northwestern Iowa Notre Dame Stanford Louisiana Tech Florida A&M	2013 2014 2003-04 2010 2003-04 2012	Hendricks, Tommy Henne, Chad Herndon, Jimmy Hill, Bronson Hill, Jordan Hill, Jason Holba, Colin Hollis, Mike	LB QB OT RB DT WR LS PK	Michigan Michigan Houston Eastern Michigan Penn State Washington State Louisville Idaho	2016 2010-11 2017 1995-2001
ı	Burton, Stephen Cain, Jeremy	WR —	West Texas A&M  C —  Massachusetts	2013	Ellis, Alex Ellison, Atiyyah Epstein, Hayden Estandia, Greg	TE DT PK TE	Tennessee Missouri Michigan Nevada-Las Vegas	2016 2008-09 2002 2007-09	Holmes, Jaret Holt, Torry Hood, Ziggy House, Davon	PK WR DT CB	Auburn North Carolina St. Missouri New Mexico St.	2001 2009 2014 2015-16

# ALL-TIME ALPHABETICAL ROSTER

	ard, Chris ard, Desmond	RB WR	Michigan Michigan	1998-2000 1995	Lowery, Dwight Lowry, Calvin	DB S	San Jose State Penn State	2011-13 2008	Odrick, Jared		O — Penn State	2015-16
Huds	son, Chris nes, Nate	S WR	Colorado Alcorn State	1995-98 2008-09	Luzar, Chris	TE	Virginia	2002-03	Ogden, Marques	0L	Howard	2003
Hum	phrey, Deon	LB	Florida State	2003			М —		Olson, Erik Omameh, Patrick	S OL	Colorado State Michigan	2000 2016-17
	er, Wayne ington, Greg	OT G/C	Hawaii Penn State	2006 1995-97	Mack, Stacey Mackenzie, Malaefoe	RB FB	Temple Southern Cal.	1999-2002 2003	Orr, Shantee Onobun, Fendi	LB TE	Michigan Houston	2007 2011
	s, Allen	ŴŔ	Miami	2014-17	Maddox, Anthony	DT	Delta State	2004-05	Osgood, Kassim	WR	San Diego State Illinois State	2010-11
		_	1-		Manning, Roy Manuwai, Vince	LB G	Michigan Hawaii	2007 2003-10	O'Shaughnessy, Jame Owens, Chad	s TE WR/KR	Illinois State Hawaii	2017 2005-07
	am, Clint am, Steve	LB G/OT	Oklahoma Maryland	2006-09 1999	Marks, Sen'Derrick Marler, Seth	DT PK	Auburn Tulane	2013-16 2003	Owens, Montell	FB <sup>′</sup>	Maine	2006-11
Inzei	r, Drew	C/G	Brown	2002	Marsh, Curtis	WR	Utah	1995-96	Owusu-Ansah, Akwasi Overton, Matt	S LS	Indiana (Pa.) Western Washingto	2011 n2017
	, Corvey c, Rod	DT DD	Georgia Middle Tenn. St.	2011 2011	Marshall, Brandon Marshall, Nick	LB CB	Nevada Auburn	2012 2015		_	P —	
Ivory	, Chris	RB LB	Tiffin	2016-17	Martin, Ĵamie	QB S	Weber State	1998, 2000	Palmer, Jordan	QB	Texas-El Paso	2012
Iwun	ı, Brian	LB	Colorado	2006-09	Martin, Sherrod Marts, Lonnie	LB	Troy Tulane	2014 1999-2000	Palmer, Tobais Parker, Chris	WR RB	North Carolina State Marshall	2013 1997
Tack	, Myles	LB —	J — UCLA	2016-17	Mason, Eddie Mason, Michael	LB DE	North Carolina Kentucky State	1998 2000	Parker, Ricky	CB	San Diego State	1997
Jacks	son, Chevis	CB	Louisiana State	2010	Massey, Robert	CB	NC Central	1996	Parmele, Jalen Parnell, Jermey	RB OT	Toledo Mississippi	2012 2015-17
	son, Grady son, Jerrell	DT WR	Knoxville Missouri	2007 2012	Maston, Le'Shai Mathis, Rashean	FB CB/S	Baylor Bethune-Cookman	1995-96 2003-12	Pashos, Tony Pasztor, Austin	OT G	Illinois Virginia	2007-08 2012-14
Jacks	son, Lenzie son, Malik	WR DL	Arizona State Tennessee	1999 2016-17	Matthews, John Matthews, Steve	WŔ QB	San Diego Memphis	2010 1997	Patmon, Tyler	CB	Oklahoma State	2017
Jacks	son, Willie	WR	Florida	1995-97	Mayfield, Corey	DT	Oklaĥoma	1995	Patterson, Elton Paup, Bryce	DE LB	Central Florida Northern Iowa	2004 1998-99
	bs, Nic es, William	TE CB	McNeese State Western Illinois	2014-15 2008	McBath, Darcel McBride, Trumaine	S CB	Texas Tech Mississippi	2011 2011	Payne, Donald	LB DT	Stetson Cornell	2017 1997-2001
Jane	s, Ron	FB	Missouri	1998	McCaffrey, Max	WR	Duke	2017	Payne, Seth Pearman, Alvin	RB	Virginia 2005-06,	2008
Jenn	ings, Rashad en, Marcel	RB TE	Liberty Fresno State	2009-10,12 2014	McCardell, Keenan McClain, Jimmy	WR LB	Nevada-Las Vegas Troy State	1996-2001 2004	Pearson, Mike Pelshak, Troy	OT LB	Florida North Carolina A&T	2002-05
	kel, Luke Ison, Anthony	OT RB	Texas A&M Notre Dame	2013-16 2000	McClendon, Jacques McCown, Luke	OL QB	Tennessee Louisiana Tech	2013-14 2009-11	Pendleton, Jeris	DT	Ashland	2012
John	ıson, James-Mic	haelLB	Nevada	2015	McCoy, Chris	DE	Middle Tennessee	2013	Perryman, Ray Peterson, Greg	S DT	Northern Arizona NC Central	2003-04
	ıson, Josh ıson, Kevin	CB WR	Purdue Syracuse	2016 2003	McCray, Bobby McCray, Demetrius	DE CB	Florida Appalachian State	2004-07 2013-15	Peterson, Mike Pettway, Kenny	LB DE	Florida Grambling State	2003-08 2006-07
John	son, Patrick	WR	Oregon	2002	McCree, Marlon	S DT	Kentucky	2001-03 2006-08	Philcox, Todd	QB	Syracuse	1996
	ıson, Rob ıson, Storm	QB RB	Southern Cal. Central Florida	1995-97 2014	McDaniel, Tony McDougle, Stockar	G	Tennessee Oklahoma	2006-07	Phillips, Carroll Pierce, Bernard	DE RB	Illinois Temple	2017 2015
	son, Tommy s, Abry	CB DT	Alabama Georgia	1995 2013-17	McElmurry, Blaine McGee, Scotty	S RS/CB	Montana James Madison	1998-99 2010	Pinkard, Larry	WR	Old Dominion	2017
Jone	s, Brian	TE	Arkansas-Pine Bluff	2004-05	McManus, Tom	LB	Boston College	1995-99	Pitts, Lafayette Podlesh, Adam	CB P	Pittsburgh Maryland	2017 2007-10
	s, Damon s, David	TE CB	Southern Illinois Wingate	1997-2001 2010-11	McQuistan, Paul Means, Natrone	OL RB	Weber State North Carolina	2009 1996-97	Porter, Jerry Porter, Sean	WR LB	West Virginia Texas A&M	2008 2016
Jone	s, George	RB FB/RB	San Diego State	1998	Meester, Brad	C/G DL	Northern Iowa Washington State	2000-13	Posluszny, Paul	LB	Penn State	2011-17
Jone	s, Greg s III, Greg	LB	Florida Štate Michigan State	2004-12 2012	Meier, Rob Mickens, Jaydon	WR	Washington	2017	Posey, Jeff Potter, Zach	LB TE	Southern Mississipp Nebraska	i 2001 2009-12
	s, Matt s-Drew, Maurice	WR RB	Arkansas UCLA	2005-08 2006-13	Middleton, William Miller, Bronzell	CB DE	Furman Utah	2009-12 1995	Poutasi, Jeremiah	OL WR	Utah	2016
Jorda	an, Leander	G/OT	Indiana (Pa.)	2002	Miller, Craig	S	Utah State	2000	Price, Taylor Prince, Ryan	TE	Ohio Weber State	2011 2001
	an, Randy ph, Elvis	RB RB	North Carolina Southern	1995-97 2001-02	Miller, Drew Miller, Jim	C/G QB	Florida Michigan State	2008 1997	Prioleau, Pierson Pritchett, Kelvin	S DT	Virginia Tech Mississippi	2008 1995-98
Jurko	ovic, John	DT	Eastern Illinois	1996-98	Miller, Jordan Miller, Roy	DT DT	Southern Texas	2013 2013-16	Prosinski, Chris	S	Wyoming	2011-14
			K —		Miller, Začh	TE	Nebraska-Omaha	2009-11	Pullard III, Hayes Pryor, Calvin	LB S	Southern Californ Louisville	1a2015-16 2017
	ela, Dave pman, Aaron	OT DE	Virginia Tech Iowa	2002 2010	Mills, Javor Mincey, Jeremy	DE DE	Auburn Florida 2006-08, 1	2002 2010-13	<b>3</b> .	_	a —	
Karin	n, Deji	RB/KR TE	Southern Illinois	2010-11	Mitchell, Anthony	S LB	Tuskegee Texas A&M	2003	Quinn, Jonathan	QB	Middle Tenn. State	1998-2001
Kenn	n, Craig nedy, Jimmy	DT	Lenoir-Rhyne Penn State	1995 2008	Mitchell, Keith Mitchell, Pete	TE	Boston College 1999			_	R —	
	, Tavarres w, Jammie	WR DE	Georgia Indiana	2014 2011	Molden, Antwaun Monroe, Eugene	CB OT	Eastern Kentucky Virginia	2012 2009-13	Rackley, Will	G/C MLB	Lehigh Virginia	2011, 2013 2002
Knig	ht, Sammy	S	Southern Cal.	2007	Moore, Will	WR	Texas Southern	1997-98	Rainer, Wali Ramsey, Jalen	CB	Florida State	2016-17
	hton, Terrance , Kyle	DT LB	Temple Fresno State	2009-12 2013	Moreau, Frank Moreland, Earthwind	RB CB	Louisville Georgia Southern		Ramsey, Patrick Ransom, Derrick	QB DT	Tulane Cincinnati	2010 2004
Koch	ı, Aaron o, Jeff	G/OT LB	Oregon State Southern Cal.	2000-02 1996-98	Morgan, Aaron Morrison, Kirk	DE LB	Louisiana-Monroe San Diego State	2010, 2012 2010	Redmond, Jimmy	WR	McNeese State	2002-03
	ick, Ben	TE	Notre Dame	2016-17	Mosley, C.J.	DT	Missouri	2010-12	Reed, Chris Reisner, Allen	OL TE	Minnesota State Iowa	2016-17 2013
		_	ι —		Murphy, Richard Myers, Jason	RB K	Louisiana State Marist	2012 2015-17	Reyes, Tutan Reynolds, LaRoy	G LB	Mississippi Virginia	2007-08 2013-15
	man, Jeff , Carnell	DE S	Virginia UCLA	1995-98 1999-2000	Myslinski, Tom Myrick, Jalen	G CB	Tennessee Minnesota	1995 2017	Richardson, David	CB	Cal Poly-SLO	2004-06
Lamb	oo, Josh	K	Texas A&M	2017	Tyrick, oaten	CD		2017	Richie, David Rivers, Gerald	DE DE	Washington Mississippi	2000 2013
	lolt, Kevin Iri, Derek	DT DT	West Virginia Notre Dame	1999 2007-09	Naeole, Chris	G	N — Colorado	2002-08	Rison, Andre Roberson, Chris	WR CB	Michigan State Eastern Michigan	1996
Land	ry, Dawan , Austen	S DE	Georgia Tech Murray State	2011-12 2010-12	Navarre, Jeremy Nelson, Reggie	DE OT	Maryland McNeese State	2009 2000	Roberson, James	DE	Florida State	1999
Laro,	, Gordon	TE	Boston College	1995	Nelson, Reggie	S	Florida	2007-09	Robinson, Allen Robinson, Cam	WR OL	Penn State Alabama	2014-17 2017
	ord, Dwayne Marqise	G WR	East Carolina Southern Californi	2000 ia2014-17	Nesbit, Jamar Neufeld, Ryan	G TE	South Carolina UCLA	2003 2000	Robinson, Denard	RB LB	Michigan Alabama State	2013-16 1996-97
Leftv	vich, Byron	QB	Marshall	2003-06	Neujahr, Quentin	C	Kansas State	1998-2000	Robinson, Eddie Robinson, Laurent	WR	Illinois State	2012
	on, Cleo ard, Matt	QB DT	Arkansas State Stanford	2008 2003	Nevis, Drake Newsome, Jamar	DT WR	Louisiana State Central Florida	2013 2011	Robinson, Roderick Rodgers, Stefan	QB OT	Arkansas-Pine Bluf Lambuth	f 2001 2008
Leroy	y, Emarlos s, Jermaine	DT WR/KR	Georgia Maryland	1999-2000 2003-04	Newton, Čecil Ngakoue, Yannick	C DE	Tennessee State Maryland	2009 2016-17	Romberg, Brett	C	Miami (Fla.)	2003-05
Lewi	s, Marcedes	TE	UCLĂ	2006-17	Nickerson, Hardy	MLB	California	2000-01	Ross, Aaron Ross, Micah	CB WR	Texas Jacksonville	2012 2001-03
Lewi: Linde	s, Patrick er, Brandon	C	Texas A&M Miami	2013 2014-17	Nkang, Chad Noble, Danny	S TE	Elon Toledo	2007-08 2013	Roth, Matt Royals, Mark	DE P	Iowa Appalachian St.	2011 2003
Linds	sey, Steve	PK	Mississippi	1999-2000	Nori, Mark	0G	Boston College	1997-98	Rucker, Martin	TE	Missouri	2011
Lock	ley, Mike ett, Kevin	LB WR	Florida Atlantic Kansas State	2011 2002	Norman, Dennis Nortman, Brad	C P	Princeton Wisconsin	2004-08 2016-17	Rush, Marcus Russell, Brian	LB S	Michigan State San Diego State	2016 2009
Loga	n, Ernie n, Mike	DE S	East Carolina West Virginia	1995-96 1997-2000	Norris, Slade Northcutt, Dennis	LB WR	Oregon State Arizona	2010 2007-08	Rutland, Kevin	CB	Missouri	2011-12
Losto	on, Craig	S	Louisiana State	2014-15	Nortman, Brad	P	Wisconsin	2016		_	s —	
	lelei, John , Kyle	LB DT	Nevada-Las Vegas Mississippi State	2013,15 2013	Novak, Jeff Nowak, Drew	G/OT OL	Southwest Texas St. Western Michigan		Sadowski, Troy Salaam, Ephraim	TE OT	Georgia San Diego State	1998 2004-05
Lowe	e, Omari e, Reggie	CB LB	Washington Troy State	2008 1998	Nwaneri, Uche	Ğ	Purdue	2007-13	Sample, James	S	Louisville	2015
			1F JAGUARS		<u> </u>				Sanders, Ace	WK/PR	South Carolina	2013-14 1 <b>9</b> 7

# **ALL-TIME ROSTERS**

Schwartz, Bryan	MLB	Augustana (S.D.)	1995-99
Scobee, Josh Searcy, Leon Seder, Tim Selvie, George	PK OT	Louisiana Tech Miami (Fla.)	2004-14 1996-2000
Seder, Tim	PK	Ashland (Ohio)	2002
Sensabaugh, Gerald	DE S	South Florida North Carolina	2011-12 2005-08
Session, Clint Settles, Tawambi	LB S	Pittsburgh	2011 1998
Seward, Adam	LB	Duke Nevada-Las Vegas	
Sharon, Charles Shatley, Tyler	WR OL	Bowling Green Clemson	2006 2014-17
Shaw, Bobby Shaw, Tim	WR	California	2002
Shaw, Tim Shelton, Daimon	LB FB	Penn State Sacramento State	2008
Sheppard, Ashley* Shepherd, Gannon	LB	Clemson	1995
Shepherd, Gannon Shipley, Jordan	OT WR	Duke Texas	2000-01 2012
Shipley, Jordan Shorts III, Cecil	WR	Mount Union	2011-14
Shuler, Mickey Simmons, Clyde	TE DE	Penn State Western Carolina	2014 1996-97
Sims-Walker, Mike	WR	Central Florida	2008-11
Skuta, Dan Slaughter, T.J.	LB MLB	Grand Valley St. Southern Miss.	2015-16 2000-03
Smeenge, Joel	DE	Western Michigan	1995-2000
Smiley, Justin Smith, Anthony	G S	Alabama Syracuse	2010 2009-10
Smith, Bryan	LB	McNeese State	2009
Smith, Chris Smith, D'Anthony Smith, Daryl	DE DT	Arkansas Louisiana Tech	2014-16 2012
Smith, Daryl Smith, Emanuel	LB WR	Georgia Tech Arkansas	2004-12 2000
Smith, Fernando	DE	Jackson State	1998
Smith, Jeff	C WR	Tennessee Jackson State	2000-01 1995-2005
Smith, Jimmy Smith, Joe	RB	Louisiana Tech	2003
Smith, Larry	DT QB	Florida State Tulsa	1999-2002 2008
Smith, Paul Smith, Steve	CB	Oregon	2002
Smith, Telvin Smolko, Isaac	LB TE	Florida State Penn State	2014-17 2007
Smoot, Dawuane	DE	Illinois	2017
Sorensen, Nick Soward, R. Jay	S WR	Virginia Tech Southern Cal.	2003-06 2000-01
Soward, R. Jay Spach, Stephen	TE	Fresno State	2012
Spencer, Charles Spicer, Paul	OT DE	Pittsburgh Saginaw Valley St.	2008 2000-08
Spitz, Jason	G/C	Louisville	2011
Spurlock, Micheal Stai, Brenden	WR OT	Mississippi Nebraska	2012 2000
Stambaugh, Phil	QB DT	Lehigh	2001
Stanley, Montavious Stanzi, Ricky Starks, Scott	QB	Louisville 2006, 2 Iowa	2013
Starks, Scott	CB TE	Wisconsin Washington	2005-09 2012
Stanback, Isaiah Stanford, Julian Stephens, Santo	LB	Wagner	2012
Stephenson Cameron	LB G	Temple Rutgers	1995 2008
Sterling, Neal	WR	Monmouth	2015-16
Sterling, Neal Stewart, James Stewart, Rayna	RB S	Tennessee Northern Arizona	1995-99 1999-2000
Stith, Shyrone Stokes, J.J.	RB	Virginia Tech	2000
Storz, Erik	WR LB	UCLA Boston College	2003 1998-2000
Stovall, Maurice	TE WR	Notre Dame	2012
Stovall, Maurice Streeter, Tommy Strong, Jaelen Stroud, Marcus	WR	Miami Arizona State	2014 2017
Stroud, Marcus Studstill, Darren	DT S	Georgia West Virginia	2001-07 1995-96
Stupar, Nate Swift, Michael	LB	Penn State	2013
Swift, Michael	CB	Austin Peay	2000
T/6/ WIII		T —	
Ta'ufo'ou, Will Tarle, Jim	FB PK	California Arkansas State	2012-14 2000-01
Taylor, Cordell Taylor, Fred Taylor, Herb	CB	Hampton	1998
Taylor, Fred Taylor, Herb	RB G	Florida Texas Christian	1998-2008 2012
lavior, Kerry	WR	Arizona State	2013
Taylor, Shannon Terrell, Daryl	LB G/OT	Virginia Southern Miss.	2003 2002
Terry, Adam Terry, Corey	OT LB	Syracuse	2010 1999
Thomas, Dave	CB	Tennessee Tennessee	1995-99
Thomas, Edward	LB LB	Georgia Southern	2000-02 2013-14
Thomas, J.T. Thomas, Julius	TE	West Virginia Portland State	2015-16
Thomas, Kiwaukee Thomas, Lamaar Thomas, Mike	CB WR	Georgia Southern New Mexico	2000-04 2013
Thomas, Mike	WR	Arizona	2009-12
Thomas, Pat Thomas, Tra	LB OT	North Carolina St. Florida State	2005-07 2009
Thompson, Chris	CB	Nicholls State	2004
Thompson, Lamont Thompson, Mike Thompson, Peyton	S DT	Washington State Wisconsin	1995
Thompson, Peyton	CB DE	San Jose State	2014-17
Threats, Jabbar Tillman, Cedric	WR	Michigan State Alcorn State	1997-98 1995

Tinker, Carson Todman, Jordan Toefield, LaBrandon	LS RB RB	Alabama Connecticut Louisiana State	2013-16 2012-14 2003-07
Toston, Keith Trapp, James Tripp, Jordan Trent, Morgan	RB CB LB	Oklahoma State Clemson Montana	2012 2003 2015
Tuaolo, Esera	CB DT	Michigan Oregon State	2011 1997
Tuipala, Joseph Turk, Matt	MLB P	San Diego State WiscWhitewater	2001-02 2011
Tylski, Rich	0G	Utah State	1996-99
Underwood, Tiquan Upshaw, Regan	WR DE	<b>U</b> — Rutgers California	2009-10 1999
Venzke, Patrick Vallos, Steve	OT C/G	<b>V —</b> Idaho Wake Forest	2001 2012
w 1 3 1		w	1000 0000
Wade, John Wade, Todd	C OL	Marshall Mississippi	1998-2002 2008
Walker, Gary Walker, Josh	DT OL	Auburn Middle Tenn. St.	1999-2001 2017
Walters, Bryan Warren, Terrence	WR WR	Cornell Hampton	2015-16 1995
Washington, Chauncey Washington, Dewayne	RB	Southern Cal.	2008
Washington, Mickey	CB CB	North Carolina St. Texas A&M	1995-96
Washington, Patrick Washington, Tony	FB WR	Virginia Appalachian St.	2001-02 2015-16
Watson, Dekoda Weatherford, Steve	LB P	Florida State Illinois	2014 2008
Webb, Dee	CB	Florida	2006
Wells, Josh Wesley, Joe	OT LB	James Madison Louisiana State	2014, 16-17 2001
Wesley, Joe West, Chastin Westbrook, Dede	WR WR	Fresno State Oklahoma	2011 2017
Westmoreland, Eric	LB	Tennessee	2001-03
Wheatley, Terrence Wheeler, Damen	CB CB	Colorado Colorado	2010 2001
Whimper, Guy	OT DE	East Carolina Southern	2010-12 1999
White, Chris White, Jose	DE RB	Howard	1996-98
White, Reggie White, Tracy	LB	Oklahoma State Howard	2001 2005
Whitfield, Bob Whitted, Alvis	OT WR	Stanford North Carolina St.	2004 1998-2001
Widell, Dave	C G/OT	Boston College Nebraska	1995-97 1999-2002
Wiegert, Zach Wiley, Marcellus	DΈ	Columbia	2005-06
Wilford, Ernest Wilkerson, Bruce	TE/WR OT	Virginia Tech 2004-0 Tennessee	7, 2009-10 1995
Williams, Brian Williams, D.J.	CB TE	North Carolina St. Arkansas	2006-08 2013
Williams, James	LB	Mississippi State	1995
Williams, Jermaine Williams, Julius Williams, Lamanzer	FB DE	Houston Connecticut	2000 2009
Williams, Lamanzer Williams, Mark	DE LB	Minnesota Ohio State	1998 1995
Williams, Mark Williams, Maurice Williams, Randal	OT/G WR	Michigan New Hampshire	2001-09 2001
Williams, Reggie	WR	Washington	2004-08
Williams, Sammy Williams, Stephen	OT WR	Oklahoma Toledo	2003 2013
Williams, Reggie Williams, Sammy Williams, Stephen Williams, Teddy Williams, Thomas	CB LB	Texas-San Antonio Southern Cal.	2014 2008
williamson, iroy	WR	South Carolina	2008-09
Wilson, Jarrod Wilson, John Parker	S QB	Michigan Alabama	2016-17 2012
Wimbush, Derrick Winborn, Jamie	RB/KR LB	Fort Valley State Vanderbilt	2005-06 2005
Wisniewski, Stefen Witherspoon, Brian	C CB	Penn State Stillman	2015 2008-09
Woods, D'Juan	WR	Oklahoma State	2008
Wrighster, George Wright, Kenny	TE CB	Oregon Northwestern St.	2003-08 2005
Wright, Kenny Wyche, James Wynn, Renaldo	DE DT	Syracuse Notre Dame	2006-09 1997-2001
Wynn, Shane	WR	Indiana	2016
Voldon Ti		Y —	2015 17
Yeldon, T.J. Yoder, Todd	RB TE	Alabama Vanderbilt	2015-17 2004-05
Youboty, Ashton Young, David	CB S	Ohio State Georgia Southern	2011 2003
Young, Sam	ÕL	Notre Dame	2013-15
Zahursky, Steve	OT	Z — Kent State	2001
Zelenka, Joe	TE/LS	Wake Forest	2001-08
** Cobb, Cornish and 56-man roster (for e	xpansion	teams) during the	first three

weeks of the 1995 season.



## **INJURED RESERVE**

(never on 53-man roster)

Brackett, Brett Brown, Leon Chambers, Derrick Chustz, Joe Connolly, Dan Copeland, Damian Corner, Reggie Cotrone, Anthony Davis, Jim Doss, Tandon Ewing, Bradie Fisher, John Fowler Jr., Dante Gaffney, Tyler Greene Sr., Rashad Harris, Jeremy Harper, Jarrod Horrocks, Theo Jackson, Al Jordan, Reggie Keiaho, Freddy Lewis, Jonathan Lotulelei, John Mathers, I'Tavius Milhim, Stephane Mills, Javor Myles, Tywain Morabito, Tim Murphy, Richard Onobun, Fendi Patterson, Elton Price, Marcus Price, Taylor Reynolds, Rashaad Rivera, Mychal Roberson, Chris	DT TE RRB G/OT OT WRCB DE WRF/PR DB DE BB WR/PR DB DE BB DT DB DT DT DT DT DT DT DT DT DT DT DT DT DT	Ohio State Penn State Eastern Kentucky Florida Louisiana Tech SE Missouri State Louisville Akron Maine Virginia Tech Indiana Wisconsin Western Missouri Florida Stanford Florida State New Mexico State West Virginia Vanderbilt Georgia Missouri Western St. San Diego State Virginia Tech UNLV Middle Tenn. St. Massachusetts Auburn Tarleton State Boston College Louisiana State Houston Central Florida Louisiana State Ohio Oregon State Ohio State Eastern Michigan Mest Tayas A&M Mest Tayas A	2010 2008 2014 2017 2013 2003 2008 2002 2011 2014 2006 1995 2013 2014 2017 2006
Patterson, Elton	DE	Central Florida	2006
	ĊB		
	WR	West Texas A&M	2014
	DE	Missouri	2007
	LS	Alabama	2017
	TE	North Dakota St.	2012
	OT TO	James Madison	2015
	FS	Norfolk State	2010-11
	OT TO	Texas	2006
	DT	Memphis	2006
Ziemann, Chris	OT	Michigan	2002

## PRACTICE SQUAD

DE Nathaniel Adibi (2004), RB Rich Alexis (2004), RB David Allen (2002-03), WR Chad Askew (1997), LB Stevie Baggs (2005), WR Rasheed Bailey (2015), DE Troy Bailey (1999), DB Travarious Bain (2008), WR Donnell Baker (1997), TE Brandon Barden (2013), DT David Barnard (1997), QB Richard Bartel (2009), WR Tyler Beiler (2011), TE E.J. Bibbs (2016), OT Cody Booth (2014), TE Brett Brackett (2011), OT Mark Bristol (2002), RB Jason Brookins (2000), CB Chris Brown (2003), TE Chris Brown (2008), OT Lester Brown (2005), OT Sean Bubin (2004), WR Chad Bumphis (2013), CB Marcus Burley (2013), OL George Bussey (2011), OT Andrew Carnahan (2007-08), TE Mike Caussin (2010), CB Chris Chancellor (2010), RB Shaun Chapas (2013), WR Matt Cherry (2004), OT Ronald Cherry (1996), LB Sedric Clark (1996), DT James Clyburn (1998), TE Colin Cloherty (2011), RB DeAndre Cobb (2006), DT Rodney Coe (2016), DT DeAndre Coleman (2014), RB Leroy Collins (1999), DE Jomo Cousins (2000), PK Brandon Coutu (2011), LB Jamal Cox (1995), DL Walter Curry (2005, 2007), S Matt Daniels (2014), TE Charles Davis (2007-08), WR Chris Davis (2005), G Konrad Dean (2003), WR Clarence Denmark (2009-10), S Antonio Dennard (2012), CB John Destin (2010), DE Hunter Dimick (2017), OT Seth Dittman (1996), QB Ben Dougherty (2006), WR Henry Douglas (2001), C Tommie Draheim (2012), WR Damon Dunn (1998), LB Brooks Ellis (2017), LS Andrew Economos (2005), OL Kadeem Edwards (2015), TE Michael Egnew (2014), TE Greg Estandia (2006), S Matt Estrada (2011), WR Shaq Evans (2015), TE Michael Flacco (2014), G Derrick Fletcher (2004), WR Richmond Flowers (2001), OT Mike Flynn (1997), DE Randy Garner (2001), OT Sam Gutekunst (2007), C/G Brock Gutierrez (1998), De Domari Hand (2004), WR Darren Hall (1999), G D.J. Hall (2012), LB Jerrell Harris (2012), TE David Grinnage (2017), OT Sam Gutekunst (2007), C/G Brock Gutierrez (1998), De Domari Hand (2004), WR Darren Hall (1999), G D.J. Hall (2012), UR Harrison Houston (1995), LB Aaron Humphrey (2002), QB Nate Hybl (2005), WR Marcus Jackson (2013

## **ALL-TIME ROSTERS**

## PRACTICE SQUAD CONT.

Kempfert (1999), FB Eric Kettani (2014), DT Darius Kilgo (2017), CB Brandon King (2012), LB James Kinney (2005), LB Raphael Kirby (2016), TE Ben Koyack (2015), DB Jamar Landrom (2006), RB Keon Lattimore (2008), WR Rashad Lawrence (2015), LB Boris Lee (2010), RB Steve Lee (1997), DT Matt Leonard (2003), WR Jordan leslie (2015), CB Korey Lindsey (2012), WR Lance Long (2010), CB Clarence Love (1999), OL DeMarcus Love (2013), DT Anthony Maddox (2004), LB Kevin Malast (2011), WR Charly Martin (2011), DT Jaff Marriott (2000), C Tim Mattran (2008), DE Tom McCarthy (2011), DE Chris McCoy (2013), LB Ryan McCoy (1995), CB Walter McFadden (2011), WR Mekale McKay (2016), OT Pete McMahon (2006), S Charlie Miller (2017), OT Patrick Miller (2015), CB Prince Miller (2012), TE Rod Monroe (2000), DT Dre Moore (2010), QB Stephen Morris (2014), CB Rashod Moulton (2007-08), LB Lamar Myles (2008-09), DT Louis NIX (2016), WR Ramondo North (2001-02), QB Keith Null (2010), DE Gabe Nyenhuis (2004), TE Tevita Ofahengaue (2001), CB Jason Olford (2002), OT Chris Oltmanns (1996), TE Schuylar Oordt (2011), OT Jonathan Palmer (2010), WR Corey Parchman (2002), RB Chris Parker (1996), RB Allen Patrick (2009), LB Joe Pawelek (2011), OT Erik Pears (2010), RB Pepe Pearson (1998), S Kevin Peoples (1999), DE Will Pericak (2013), S Ray Perryman (2003), LB Duke Pettijohn (2002), TE Zach Potter (2009), WR Walt Powell (2017), FB Lonnie Pryor (2013), DT Kommonyan Quaye (2010), LB Curtis Randall (2003), QB Brett Ratliff (2010), WR Jimmy Redmond (2001), G Chris Reed (2015), DE D'Aundre Reed (2013), LB Moses Regular (1996), WR Jabin Sambrano (2013), QB Matt Scott (2013), Brett Rattiff (2010), WR Jimmy Redmond (2001), G Chris Reed (2015), DE D'Aundre Reed (2013), LB Moses Regular (1996), OB Lester Ricard (2007), C Brett Romberg (2003, 2006), WR Jabin Sambrano (2013), QB Matt Scott (2013), DT Richard Seals (2000), CB Sammy Seamster (2017), WR Charles Sharon (2007), DE Jason Simmons (1995), TE Gannon Sinclair (2016), DT Henry Smith (2008), RB Joe Smith (2003), DE Quanterus Smith (2015), WR Tevaun Smith (2017), LB Brandon Southward (1999), WR Fred Stamps (2005), G Cameron Stephenson (2009), G Barry Stokes (1996), DE Rahmaan Streater (1999), G Joe Tate (2004), DE Josh Taves (1996), WR Kerry Taylor (2014), S Steven Terrell (2013), RB D.D. Terry (2007), WR Ryan Thelwell (1999), OL Brandon Thomas (2017), RB Malcolm Thomas (1997-98), TE Mark Thomas (1998), LB Todd Thomas (2015), LB Cedric Thornton (1996), LB Deryck Toles (2004), OT Arturo Uzdavinis (2016), C Bradley Vierling (2010-11), OT Keith Wagner (1996), LB Al Wallace (1997), G Chad Ward (2001), OT Craig Warren (1997), WR Tony Washington (2014), FB Lee Webb (2005), LB Marcus Whitfield (2014), WR Huey Whittaker (2004), B Brandon Wilds (2017), DE Seante Williams (2004), S Earl Wolff (2015), CB Lo Voung (2014), WR Terrell Zachery (2011), DB Jonathan Zenon (2008).

## HEAD COACHES

1995-2002 alifornia 2003-2011 2011 2012

## ASSISTANT COACHES

Ben Albert Ken Anderson Matt Applebaum Mark Asanovich Craig Aukerman Bob Babich Joe Baker John Benton Brandon Blaney John Bonamego Rob Boras Paul Boudreau Bob Bratkowski David Bullocks Luke Butkus Earnest Byner Dave Campo Dom Capers Dete Carmichael Mark Collins Johnny Cox Sylvester Croom Joe Cullen Joe Danna	Massachusetts Augustana Connecticut St. Cloud State Findlay Tulsa Princeton Colorado State Youngstown State Central Michigan DePauw Boston College Washington State Nebraska Illinois East Carolina Central Connecticut S Mount Union (Ohio) Montclair State East Tennessee State Fort Lewis (Colo.) Alabama Massachusetts Central Michigan	1999-2000 1995-99 2017-18 2009-11 2012 2010-12 <b>2017-</b>
Joe DeCamillis John Donovan	Wyoming John Hopkins	2007-08, 17 2016-17
John Donovan	John Hohkins	2010-17
	•	

## E ST

### Mark Duffner William & Mary 2006-13 Minnesota-Duluth Les Ebert 2004-08 Randy Edsall 1995-97 Syracuse Wisconsin-Eau Claire Mike Eubanks 2010-11 Lenoir-Ryhne Perry Fewell 1998-2002, 17-18 Jedd Fisch Greg Finnegan Pat Flaherty 1998-2002 Cornell 2017 East Stroudsburg 2000-01 Frank Gansz Navy Manitoba Jason George Kevin Gilbride 2009-11 Southern Connecticut State 1995-96 Matt Griffin Nathaniel Hackett New Hampshire 2010-11 U.C. Davis 2016-17 Southern California Mike Haluchak 2003-04 Oklahoma Ray Hamilton 2003-07 Alex Hampton Deakin Kent State 2013-16 Paul Havnes 2001 Scottie Hazelton Fort Lewis 2014 Notre Dame Andy Heck 2004-12 Donnie Henderson Utah State Penn State 2008 Ron Heller 2010-11 Josh Hingst Nebraska 2012 1997-2001 Fred Hoadlin Pittsburgh Marion Hobby 2017 Tennessee Todd Howard Texas A&M 2003-05 Jeff Hurd Fort Hays (Kan.) State 1995-97 John Hufnagel Penn State 2002 Jerald Ingram Michigan 1995-2002 Yale Miami (Ohio) Dick Jauron 1995-98 Bobby Johnson Nate Kaczor 2012 Utah State 2008-11 Oregon Fresno State Thom Kaumeyer 2008-11 Lane Kiffin 2000 Monte Kiffin Nebraska 2016 Larry Kirksey Eastern Kentucky 2003 Ty Knott Dirk Koetter Oregon Tech Idaho State 2002 2007-11 Jess Langvardt Sterling 2013-18 Indiana (Pa.) Bob Ligashesky Anthony Lomando 2004 Cal Poly-SLO 2010-11 Anthony Lynn Mike Mallory Texas Tech 2003-04 Michigan 2013-17 Doug Marrone 2015-17 Svracuse Mike Maser Buffalo 1995-2002 Keenan McCardell Maryland 2017 Paul McCord Western Maryland 2003 Marlon McCree Kentucky 2012 Garrick McGee Oklahoma 2000-01 John McNulty Penn State 1998-2002 Mark Michaels Connecticut 2005-06 Ron Middleton Auburn 2013-17 Maryland Scott Milanovich 2017 Gary Moeller Ohio State 2001 Missouri Ted Monachino 2006-09 Todd Monken Knox College 2007-10 Patrick Mularkey 2012 Clemson Bill Musgrave **Oregon** Tom Myslinski Tennessee 2012-17 Nick Nicolau Southern Connecticut State 1995-96 Miami (Fla.) Baldwin-Wallace Central Washington Chris O'Hara 2014-16 Tony Oden 2012 2012, 15-16 Greg Olson Chris Palmer Southern Connecticut State 1997-98 Jerry Palmieri Montclair State 1995-2002 Larry Pasquale Bridgeport (Conn.) 1995-99 John Pease Utah 1995-2002 Nebraska Jake Peetz 2012 1999-2001 2005-09 Carroll (Mont.) Southern California Bob Petrino Kennedy Pola 2002 Navy Weber State 2017-18 2007-08 Fric Price Humboldt State Robert Prince Ron Prince Appalachian State 2012 Russ Purnell 2009-11 2003-07 Whittier College Alvin Reynolds Indiana State Terry Richardson 2013-14 Syracuse Kansas Miami (Fla.) Luke Richesson 2009-11 Alfredo Roberts 2003-06 Western State 2004-06 Pete Rodriguez Mike Rutenberg Cornell 2013-17 Robert Saleh Frank Scelfo Northern Michigan Northeast Louisiana 2014-16 2013-14 Cedric Scott Southern Mississippi 2012-17 Lucious Selmon 0klahoma 1995-2002 2003-04 Steve Shafer Utah State Dan Shamash Carnegie Mellon 2014-16 2011 2007-10 Mike Sheppard California Lutheran Mike Shula Alahama 2012 Charlie Skalaski Florida Kelly Skipper Matthew Smiley Carl Smith Fresno State 2016

Illinois

Cal Poly-SLO

2013-16

2005-06

## **ASSISTANT COACHES**

## STARTING QUARTERBACKS

CE THE	STAKTING QUAKTEKBAL	71/2
Year	Quarterback	Record
1995	Steve Beuerlein	1-5
	Mark Brunell	3-7
1996	Mark Brunell	9-7
1997	Mark Brunell	9-5
	Rob Johnson	1-0
	Steve Matthews	1-0
1998	Mark Brunell	10-3
	Jamie Martin	0-1
	Jonathan Quinn	1-1
1999	Mark Brunell	13-2
	Jay Fiedler	1-0
2000	Mark Brunell	7-9
2001	Mark Brunell	6-9
	Jonathan Quinn	0-1
2002	Mark Brunell	6-9
	David Garrard	0-1
2003	Mark Brunell	0-3
	Byron Leftwich	5-8
2004	Byron Leftwich	8-6
	David Garrard	1-1
2005	Byron Leftwich	8-3
	David Garrard	4-1
2006	Byron Leftwich	3-3
	David Garrard	5-5
2007	David Garrard	9-3
	Quinn Gray	2-2
2008	David Garrard	5-11
2009	David Garrard	7-9
2010	David Garrard	8-6
	Todd Bouman	0-1
	Trent Edwards	0-1
2011	Blaine Gabbert	4-10
	Luke McCown	1-1
2012	Blaine Gabbert	1-9
	Chad Henne	1-5
2013	Chad Henne	4-9
	Blaine Gabbert	0-3
2014	Blake Bortles	3-10
	Chad Henne	0-3
2015	Blake Bortles	5-11
2016	Blake Bortles	3-13
2017	Blake Bortles	10-6

## RECORDS OF QUARTERBACKS

Quarterback	Years	Record	Pct.
Mark Brunell	1995-2003	63-54	.539
David Garrard	2002-10	39-37	.513
Byron Leftwich	2003-06	24-20	.546
Blake Bortles	2014-17	21-41	.344
Chad Henne	2012-14	5-17	.227
Blaine Gabbert	2011-13	5-22	.154
Quinn Gray	2007	2-2	.500
Rob Johnson	1997	1-0	1.000
Steve Matthews	1997	1-0	1.000
Luke McCown	2011	1-1	.500
Jonathan Quinn	1998, 2001	1-2	.333
Jay Fiedler	1999	1-0	1.000
Steve Beuerlein	1995	1-5	.167
Todd Bouman	2010	0-1	.000
Trent Edwards	2010	0-1	.000
Jamie Martin	1998	0-1	.000
		165-203	.448

# **ALL-TIME NUMERICAL ROSTER**

1	Kerry Taylor2013	Frank Moreau2001	30
Matt Turk2011	Quan Cosby2012	Reggie White2001 Tavian Banks1998-99	Coroy Grant 2016-17
John Carney2007	14	Bucky Brooks1996-97	Corey Grant
Mike Hollis1995-2001	Shane Wynn	23	Drew Coleman2011
2	Justin Blackmon2012-13		Kennard Cox
7 M	Jamar Newsome2011	Tyler Patmon2017 Alan Ball2013-14	Michael Swift2000
Jason Myers	15	Rashad Jennings 2009-10, 2012	Darren Studstill1995-96
Nick Harris2011	Allen Bekinnen 2017 17	Jamaal Fudge2007	31
Chris Hanson2001-06	Allen Robinson	Dee Webb2006 Ray Perryman2003-04	Jalen Myrick2017
Steve Lindsey1999-2000	Taylor Price2011	Ike Charlton2002	Davon House
3	Mike Sims-Walker2011	Anthony Johnson2000	Aaron Ross2012
Prod Nortman 2016 17	John Broussard2007	Corey Chamblin1999 Cordell Taylor1998	Ashton Youboty2011
Brad Nortman	16	Randy Jordan	David Jones
Mark Royals2003	Denard Robinson2013-16	24	Aaron Glenn2007
Tim Seder2002 Jaret Holmes2001	Jordan Shipley2013	24	Chris Brown2003
	Nate Hughes2009	T.J. Yeldon2016-17	Patrick Washington
4	Troy Edwards	Will Blackmon	
Josh Lambo2017		Kiwaukee Thomas2003-04	32
Todd Bouman2007, 2010	17	Delvin Brown2001	Maurice Jones-Drew2006-13
Bryan Barker1995-2000	Arrelious Benn2016-17	Craig Miller2000 Chris Howard1998-2000	David Allen2004
5	Toney Clemons2012	Rashid Gayle1998-2000	Marlon McCree
	Chastin West2011	Harry Colon1995	Vaughn Dunbar1997-2000
Blake Bortles	John Matthews	25	33
Trent Edwards	Charles Sharon2006-07	25	วง
Danny Boyd2002	Jimmy Redmond2003	Peyton Thompson2014-17	Chris Ivory2016-17
Jim Tarle	Phil Stambaugh2001	Dwight Lowery	Greg Jones 2004-12
Todd Philcox1996	18	Reggie Nelson	James Trapp2003 Shyrone Stith2000
6	Ace Sanders	Ahmad Carroll2006	James Stewart 1995-99
Steve Weatherford2008	Jerrell Jackson2012	Kenny Wright2005 Fernando Bryant1999-2003	34
Seth Marler	Matt Jones2005-08	Curtis Anderson1997	34
Hayden Epstein2002	Troy Edwards2003	Mickey Washington1995-96	Tyler Gaffney2017
7	19	26	Bronson Hill
•	D		Delone Carter2013
Chad Henne	Bryan Anger2012-15 Tiguan Underwood2009-10	Jarrod Wilson2017 Josh Evans2013-15	Jalen Parmele2012
Byron Leftwich	Ernest Wilford2004-07	Dawan Landry2011-12	T.J. Heath2011 Trumaine McBride2011
Will Furrer1998	20	Chevis Jackson2010	Chauncey Washington2018
Steve Beuerlein1995	20	Michael Coe	Lamont Thompson2007
8	Jalen Ramsey 2016-17	Kennard Cox2008	Alvin Pearman
	Craig Loston	Omare Hand2008	Stacey Mack1999-2002
Mark Brunell1995-2003	Rod Issac2011	Sammy Knight2007 David Richardson2004-06	Zack Crockett1998
9	David Jones2011	Blue Adams2003	Roger Graham1996 Reggie Cobb1995
D :16 1 0000 10	Terrence Wheatley2010 Anthony Smith2009-10	Ainsley Battles	33
David Garrard	Kennard Cox2009	Kevin Devine	35
	Pierson Prioleau2008	Rogerick Green1995	Jarrod Harper2017
10	Scott Starks	27	Demetrius McCray2013-15
Josh Scobee2004-14	Natrone Means1996-97	21	Keith Toston2012 Deji Karim2010-11
Kent Graham2002	Chris Hudson1995	Leonard Fournette2017	Deke Cooper2003-05
Roderick Robinson2001 Jamie Martin1998, 2000	21	Dwayne Gratz	Elvis Joseph
•		Damen Wheeler2001	Le'Shai Maston
11	A.J. Bouye2017 Prince Amukamara2016	Earthwind Moreland2001 Shad Criss2000	36
Margise Lee	Toby Gerhart	Deon Figures 1997-98	Sherrod Martin2014
Blaine Gabbert2011-13	Justin Forsett2013	Vinnie Člark1995-96	Antwaun Molden2012
Mike Sims-Walker 2009-10	Derek Cox	28	Courtney Greene2009-11
Reggie Williams	Terry Cousin	20	Isaiah Gardner2008 Derrick Wimbush2005-06
Rob Johnson	Juran Bolden2004	Fred Taylor1998-2008	Renard Cox2001
12	Brad Franklin2003 Steve Smith2002	Dana Hall	Ron Janes1998
14	Aaron Beasley1996-2001	•	Ryan Christopherson1995-96
Dede Westbrook2017	Deral Boykin	29	37
Mike Brown	Tommy Johnson1995	Josh Johnson2016	Johnsthan Cursian 2012 15
Paul Smith2008	22	Teddy Williams2014	Johnathan Cyprien
Jonathan Quinn1998-2001	Aaron Colvin 201/ 17	Jamell Fleming2013	Sean Considine
Jim Miller1997	Aaron Colvin	William Middleton	Calvin Lowry2008
13	Kevin Rutland2011-12	Chris Thompson2004	Deon Grant
	Don Carey         2010           William James         2008	Jason Craft'1999-2003	Carnell Lake1999-2000
Rashad Greene Sr	LaBrandon Toefield2003-07	Tawambi Settles1998 Ricky Parker1997	Chris Hudson1996-98
2018 JACKSONVILLE JAGUAR	Robert Bean2002	Darren Carrington1995	
			<del></del>

# **ALL-TIME NUMERICAL ROSTER**

38	49	Kenny Pettway2006 Jason Gildon2004	Aaron Koch
Sergio Brown2015	Colin Holba2017	Deon Humphrey2003	
Tommie Campbell2013	Ty Hallock1997	Shannon Taylor2003	65
Antwon Blake2012	· ·	Bobby Brooks2002	B
C.C. Brown2011	50	Hardy Nickerson	Brandon Linder
Darcel McBath2011	Talvin Conith	Lonnie Marts	Will Rackley2011, 2013 Kynan Forney2009
Brian Witherspoon	Telvin Smith	•	Chris Naeole 2002-08
Dan Alexander2002	Tony Gilbert	57	Quentin Neujahr1998-2000
Blaine McElmurry 1998-99	Joe Wesley2001	TI	Bronzell Miller1995
Mike Dumas1995	Erik Storz1998-2000	Thurston Armbrister2015 A.J. Edds2014	66
39	Eddie Robinson	Dekoda Watson2014	55
00	Tom Myslinski1995	Julian Stanford2012	Jacques McClendon2013-14
Tashaun Gipson2016-17	51	Kevin Bentley2011	Steve Vallos2012
Richard Murphy2012		Torrance Daniels2009	Justin Smiley2010
Alvin Pearman2008	Paul Posluszny2011-17	James Wyche2009 Tim Shaw2008	Derek Landri
Chris Parker1997	Clint Ingram	Brent Hawkins 2006-07	John Wade
40	Kevin Hardy	Jamie Winborn2005	Greg Huntington 1996-97
	Mark Williams1995	Tommy Hendricks2004	Shawn Bouwens1995
DuJuan Harris2011	52	Joseph Tuipala2001-02 Corey Terry1999	67
Rich Alexis	22	Reggie Lowe	5,
Malaefoe MacKenzie2003 Robert Massey1996	Donald Payne2017	Jeff Kopp1996-98	Austin Pasztor2012-14
Gordon Laro1995	Hayes Pullard III2015-16	58	Jason Spitz2011
/1	J.T. Thomas2013-14	20	Vince Manuwai
41	Daryl Smith	Jordan Tripp2015	Gannon Shepherd2002
Nick Marshall2015	Eric Westmoreland	Khairi Fortt2014	Steve Ingram1999
Akwasi Owusu-Ansah2011	•	Jason Babin 2012-13	Jeff Novak1995-98
Tyron Brackenridge2009-10	53	Aaron Morgan2012	68
Nick Sorensen2003-06	DI : D	Stephen Franklin2011 Jacob Cutrera2010	00
Kiwaukee Thomas	Blair Brown2017 Sean Porter2015	Marguis Cooper2007	Kelvin Beachum2016
	John Lotulelei2015	Jorge Cordova2004-07	Zane Beadles2014-15
42	Kyle Knox2013	Hugh Douglas2003	Guy Whimper2010-12
	Brandon Marshall2012	Wali Rainer2002 Jeff Posey2001	Derrick Fletcher
Barry church2017	Eric Alexander2010	Lonnie Marts2000	Mark Nori
Chris Prosinski2011-14 Gerald Alexander2009-10	Slade Norris	Bryan Schwartz1995-99	Bruce Wilkerson1995
Chad Nkang2007-08	Thomas Williams2008	59	69
Jamaal Fudge2006	Shantee Orr2007	22	23
Anthony Mitchell2003	Pat Thomas	Carroll Phillips2017	Tyler Shatley
James Boyd2001-02 Chad Dukes2000	Hakim Akbar2003 T.J. Slaughter2000-03	Arthur Brown2016	Leger Douzable
Ricky Bell1996	Eddie Mason1998	Ryan Davis2012-15	Khalif Barnes2005-08
•	Nate Dingle1996	Jammie Kirlew2011	Roger Chanoine2002
43	Santo Stephens1995	Mike Lockley2011 Larry Hart2010	Mark Baniewicz
i'Tavius Mathers2017	54	Brian Iwuh2006-09	Lagence chang
Chris Harris2017	<b>5</b> 4	Tracy White2005	70
Gerald Sensabaugh 2005-08	Eli ANkou2017	Jimmy McClain2004	70
Jermaine Williams2000	Joplo Bartu2015	Keith Mitchell2003 Edward Thomas2000-02	Luke Bowanko2014-16
George Jones1998	Jeremiah George	Reggie Clark	Cameron Stephenson2009
44	Greg Jones III2012	70	Todd Wade2008
	Alvin Bowen2010	60	Wayne Hunter
Myles Jack	Quentin Groves2009	A.J. Cann2015-17	Patrick Venzke2001
Brock Bolen	Mike Peterson	Mike Brewster2012-13	
Bryan Dickerson	Troy Pelshak2000	Sammy Williams2003	<b>7</b> 1
•	Chester Burnett1999	61	Tony Boselli1995-2001
45	James Hamilton1997-98	01	•
Matt Overton2017	Ty Hallock1996 Keith Goganious1995	Stefen Wisniewski2015	72
Will Ta'ufo'ou	•	Dan Connolly2005-06	
Chris Fuamatu-Ma'afala2003-04	55	Emarlos Leroy1999	Josh Wells
Erik Olson2000			Mark Asper         2012           Herb Taylor         2012
JoJuan Armour	Lerentee McCray2017 Dan Skuta2015-16	62	Kevin Haslam2010
	Geno Hayes		Tra Thomas2009
46	Clint Session2011	John Estes2011	Jordan Black2008
0 711	Kirk Morrison2010	Dennis Norman	Charles Spencer
Carson Tinker 2013-17	Chris Harrington2009		Derrick Chambers2001
47	Adam Seward2009 Roy Manning2007	63	Steve Zahursky2001
• •	Nick Greisen2006	Doesd Manager	Leon Searcy1996-2000
Jarrod Wilson2016	Greg Favors2004-05	Brad Meester	73
48	Danny Clark	Michael Cheever	13
40	Tom McManus 1995-99		Josh Walker2017
Alex Ellis2016	56	64	Eben Britton
Jeremy Cain2009-12		Chris Pood	Jimmy Kennedy2008
Chris Ğriffin1996	Dante Fowler Jr	Chris Reed	Stockar McDougle
	LaRoy Reynolds2013-15	Cecil Newton	Jeff Smith2002
	KVIE BOSWOTTH JIII I J		
	Kyle Bosworth	Milford Brown2008 Jamar Nesbit2003	Brian DeMarco1995-98

**2018 JACKSONVILLE JAGUARS** 

# **ALL-TIME NUMERICAL ROSTER**

74	82	89	Tony McDaniel
Com Delinera	3' C'th 4005 0005	Manada Lauta	Eddie Freeman
Cam Robinson2017	Jimmy Smith1995-2005	Marcedes Lewis	Matt Leonard2003
Sam Young	83	Chris Luzar	Chris Combs2002
Maurice Williams 2001-09	55	Randal Williams2001	Gary Walker1999-2001
Joe Chustz2000	Ben Koyack2016-17	Emanuel Smith2000	Fernando Smith1998
Chris White1999	Tavarres King2014	Troy Sadowski1998	Clyde Simmons
Lamanzer Williams1998	Tobais Palmer2013	Curtis Marsh1995-96	Ashley Sheppard1995
Jimmy Herndon1996	Stephen Williams2013 Stephen Spach2012	90	•
75	Maurice Stovall2012	20	97
	Colin Cloherty2011-12	Malik Jackson2016	Malily Jankana
Jared Odrick	Jason_Hill2010-11	Andre Branch	Malik Jackson2017 Roy Miller III2013-16
Drake Nevis	Greg Estandia	Matt Roth2011	John Chick
Eugene Monroe	Todd Yoder2004-05 Kevin Johnson2003	C.J. Mosley2010 Julius Williams2009	Aaron Morgan2010
Marcellus Wiley2005-06	J.J. Stokes2003	Mkristo Bruce2008	Reggie Hayward2005-09
Michael Mason2000	Pete Mitchell 1995-98, 2002	Grady Jackson2007	Brandon Green
Eric Curry1998-99	Joe Zelenka2001	James Wyche2006	Clenton Ballard2002 Renaldo Wynn1997-2001
76	Greg DeLong2000	Derrick Ransom2004	Juan Hammonds1997-2001
70	Ryan Neufeld	Tony Brackens	Ray Hall1995
Luke Joeckel			nn
Daniel Baldridge2010, 2012	84	91	98
Richard Collier 2006-07			Chris Smith
Ephraim Salaam	Keelan Cole2017	Yannick Ngakoue	Kyle Love2013
Leander Jordan	Tony Washington2015 Cecil Shorts III2011-14	Chris Clemons	Jeris Pendleton2012
Rich Tylski	Troy Williamson	George Selvie	Nate Collins2010-11
•	Chad Owens	Derrick Harvey 2008-10	John Henderson2003-09
77	Jermaine Lewis2003-04	Kenny Pettway2007	David Richie2000
B	Patrick Johnson2002	Anthony Maddox2004-05	Regan Upshaw1999 Jabbar Threats1997-98
Patrick Omameh	Sean Dawkins	Marco Coleman2002	Corey Mayfield1995
Uche Nwaneri	Reggie Barlow1996-2000 Ernest Givins1995	Seth Payne	• •
Marques Ogden2003	Terrence Warren1995		99
Zach Wiegert1999-2002		92	Marraell Darraus 2017
Andre Davis1996	85	CL LL D	Marcell Dareus2017 Sen'Derrick Marks2013-16
78	Jaydon Mickons 2017	Sheldon Day2016 Don Davey1995-98	C.J. Mosley
70	Jaydon Mickens2017 Nic Jacobs2014-15	James Roberson1995-98	Landon Cohen2010
JEREMY PARNELL2015-17	D.J. Williams2013	Rob Meier 2000-09	Atiyyah Ellison 2008-09
Cameron Bradfield2011-14	Fendi Onobun2011	Austen Lane2010-12	Marcus Stroud
Jordan Black	Martin Rucker2011	Brandon Deaderick2013	Joel Smeenge1995-2000
Tutan Reyes	Ernest Wilford2009-10 Richard Angulo2007-08	Ziggy Hood2014	MUST HAVE AN ACCRUED SEASON WITH
Martin Chase2005	Cortez Hankton2003-06	93	THE JAGUARS TO QUALIFY FOR THIS
Todd Fordham1997-2002	Henry Douglas2002		LIST.
Greg Huntington1995	Kevin Lockett2002	Calais Campbell2017	
79	Damon Gibson	Tyson Alualu	
1.7	Rich Griffith1995-2000	Greg Peterson	
Jordan Hill2016	86	Bobby McCray	
Red Bryant2014		Stalin Colinet2002	
Tony Pashos	Clay Harbor	Javor Mills2002	
Drew Inzer2002	Micheal Spurlock2012 Zach Miller2009-11	Emarlos Leroy2000	
Reggie Nelson	Dennis Northcutt	Kevin Landolt	
Dave Widell	Brian Jones	Esera Tuaolo	
	Troy Edwards2003	Ernie Logan1995-96	
80	Micah Ross2001-03	94	
James O'Shaughnessy2017	Alvis Whitted	<b>24</b>	
Julius Thomas2017		Dawuane Smoot2017	
Jeremy Ebert2013	87	Jeremy Mincey2006-08, 2010-13	
Mike Thomas	N 1 C 1	Jeremy Navarre2009	
Jerry Porter2008	Neal Sterling2015-16	Montavious Stanley2006	
Isaac Smolko2007 Kyle Brady1999-2006	Allen Reisner	Jim Davis2005-06 Lionel Barnes2003-04	
Willie Jackson	Jarett Dillard2012	Larry Smith1999-2002	
	George Wrighster 2003-08	Kelvin Pritchett	
81	Jimmy Redmond2002	OF	
Muchal Bivara 2017	Keenan McCardell	95	
Mychal Rivera2017 Byran Walters2015-16	Cedric Tillman1995	Abry Jones2014-17	
Mickey Shuler2014	88	D'Anthony Smith2012	
Lamaar Thomas2013		Corvey Irvin2011	
Laurent Robinson2012	Allen Hurns2014-17	Montavious Stanley2009	
Kassim Osgood2010-11	Danny Noble2013	Paul Spicer	
Torry Holt2009 Mike Walker2008	Zach Potter	Bryce Paup	
Matthew Hatchette2003	Damon Jones1997-2001	Mike Thompson	
Bobby Shaw2002	Kendricke Bullard1996	•	
R. Jay Soward2000-01	Ty Hallock1996	96	
Will Moore 1997-98	Contact Matella		
	Craig Keith1995	Michael Rennett 2015 17	
Chris Griffin1996	Craig Keith1995	Michael Bennett	
	Craig Keith1995	Michael Bennett	

# TEAM ALL-TIME RESULTS

	HO	IME V	S. AWA	Y RECOR	IS			
YEAR 1995 1996 1997 1998 1999 2000 2001 2002 2003 2004 2005 2006 2007 2008 2009 2010 2011 2012 2013 2014 2015 2016 2017	W 277777433546662554113426	HOM 6 1 1 1 1 1 4 5 5 3 4 2 2 2 6 3 3 4 7 7 5 4 6 2	E T 0 0 0 0 0 0 0 0 0 0 0 0 0 0 0 0 0 0	Y RECOR	W 2 2 4 4 4 7 7 3 3 3 0 0 5 6 2 5 3 2 3 1 1 1 3 0 1 1 1 4	AWAY 66441555832635657758774	T 0 0 0 0 0 0 0 0 0 0 0 0 0 0 0 0 0 0 0	
TOTALS	100	84	0		65	119	U	

$\mathbf{x}$
7

## LARGEST COMEBACKS IN HISTORY

The Jaguars have won 13 regular season games and one postseason game after trailing by double-digits:

## LARGEST COMEBACK WINS

4
Τ
7
4
3
2
4
7



## **JAGUARS VS. NFC OPPONENTS**

The Jaguars own a 38-53 mark against the NFC, including a 26-19 mark at home. The Jaguars face the NFC West this season. Here's a look at the Jaguars' record in interconference play since 1995:

YEAR	DIVISION	OVERALL	HOME	AWAY	
1995	NFC Central	0-4	0-2	0-2	
1996	NFC West	2-2	2-0	0-2	
1997	NFC East	2-2	2-0	0-2	
1998	NFC Central	3-1	2-0	1-1	
1999	NFC West	4-0	2-0	2-0	
2000	NFC East	2-2	1-1	1-1	
2001	NFC Central	1-2	0-1	1-1	
2002	NFC East	2-2	2-0	0-2	
2003	NFC South	2-2	2-0	0-2	
2004	NFC North	3-1	2-0	1-1	
2005	NFC West	3-1	2-0	1-1	
2006	NFC East	3-1	2-0	1-1	
2007	NFC South	3-1	2-0	1-1	
2008	NFC North	2-2	1-1	1-1	
2009	NFC West	1-3	1-1	0-2	
2010	NFC East	1-3	0-2	1-1	
2011	NFC South	1-3	1-1	0-2	
2012	NFC North	0-4	0-2	0-2	
2013	NFC West	0-4	0-2	0-2	
2014	NFC East	1-3	1-1	0-2	
2015	NFC South	0-4	0-2	0-2	
2016	NFC North	1-3	0-2	1-1	
2017	NFC West	1-3	1-1	0-2	
TOTALS		38-53	26-19	12-34	

E P	JAGI	JARS VS. AFC SO	UTH	
YEAR	<b>HOU</b> 1-1	IND	TEN	TOTAL
YEAR 2002 2003	1-1	0-2 1-1	0-2	1-5
I 200/	1-1 0-2	1-1 1-1	0-2 1-1	2-4 2-4
2005	2-0	0-2	2-0	4-2
2006	0-2 2-0 0-2 1-1	1-1 0-2 1-1 0-2 1-1	1-1	2-4
2007	1-1 1_1	0-2 1 <sub>-</sub> 1	1-1 0-2	2-4
2005 2006 2007 2008 2009 2010	1-1 2-0	0-2	1-1	3-3
2010	1-1	0-2 1-1 2-0 1-1 0-2 0-2 1-1	1-1	3-3
1 7011	0-2	2-0 1_1	1-1	3-3
2012 2013 2014	2-0	0-2	1-1	3-3
2014	0-2	0-2	1-1	1-5
2015 2016	1-1 0-2 0-2 2-0 0-2 0-2 0-2	1-1 1-1	0-2 0-2 1-1 2-0 1-1 1-1 1-1 1-1 1-1 1-1 1-1	2-4
2010	0-2 2-0	2-0	0-2	1-5 2-4 4-2 2-4 2-4 2-4 3-3 3-3 2-4 3-5 2-4 2-4
TOTALS	13-19	12-20	13-19	38-58

	JAGU	ARS VS.	AFC CEN	TRAL (19	95-200	1)	
YEAR	BAL	CIN	CLE	HOU	TEN	PIT	TOTAL
1995	_	0-2	2-0	1-1	_	1-1	4-4
1996	2-0	1-1	_	1-1	_	1-1	5-3
1997	2-0	1-1	_	_	2-0	1-1	6-2
1998	2-0	2-0	_	_	1-1	1-1	6-2
1999	2-0	2-0	2-0	_	0-2	2-0	8-2
2000	0-2	1-1	2-0	_	1-1	1-1	5-5
2001	0-2	2-0	1-1	_	1-1	1-1	5-5
TOTALS	8-4	9-5	7-1	2-2	5-5	8-6	39-23

CE IN			YEAK-BY	-YEAR STAT	1811168		
				OFFENSE			
YEAR	TOTAL PLAYS	FIRST DOWNS	RUSH YARDS	PASSING YARDS	TOTAL YARDS	TOTAL POINTS	NFL RANK T-R-P
1995	962	283	1,705	2,790	4.495	275	28-17-27
1996 1997	1,038 998	325 308	1,650 1,720	<b>4,110</b> 3,704	5,760 5,424	325 394	2-17-1 7-18-4
1998	989	287	2,102	3,112 3,495	5.214	392	10-5-20
1999 2000	<b>1,085</b> 1,080	331 318	2,091 2,032	3,495 3,658	5,586 5,690	396 367	7-1-12 7-10-9
2001	969	289	1,600	3,240 2,762	4,840	294	20-26-18
2002 2003	959 1.024	275 305	2,089 2,073	2,762 3,285	4,851 5,358	328 276	25-10-28 12-8-15
2003	991	279	1,850	3,265	5,009	261	21-16-19
2005 2006	1,021 989	301 293	1,959 <b>2,541</b>	3,159 3,190 2,882	5,009 5,149 5,423	361 371	15T-10-19 10-3-24
2000	1,022	328	2,391	3.328	5./19	411	7-2-17
2008 2009	1,005 1,010	312 300	1,774 2,029	3.332	5,106 5,385	302 290	20-18-15 18-10-19
2009	1,010	330	2,029	3,356 3,065	5,460	353	15-3-27
2011	1,002 994	251	1,970 1,369	2.179	4,149	243	32-12-32 29-30-21
2012 2013	1,020	269 271	1,260	3,419 3,441	4,788 4,701	255 247	31-31-22
2014	988	271	1,633	3,001	4,634	249	31-21-31
2015 2016	1,012 1,052	313 321	1,473 1,631	4,108 3,728	5,581 5,359	376 318	18-27-10 23-22-20
2017	1,078	332	2,262	3,593	5,855	417	6-1-17
				DEFENSE			
YEAR	TOTAL PLAYS	FIRST DOWNS	RUSH YARDS	PASSING YARDS	TOTAL YARDS	TOTAL POINTS	NFL RANK T-R-P
1995 1996	1,030 993	320 316	2,003 1,781	3,512 3,314	5,515 5,095	404 335	21-24-17 16-19-16
1997	1,035	318	1,734	3,504	5.238	318	23-13-24
1998 1999	1,057 951	309 <b>248</b>	2,000 1,444	3,559 <b>2,890</b>	5,559 <b>4,334</b>	338 <b>217</b>	25-22-23 4-6-3
2000	934	252	1,685	3,160	4.845	327	12-11-14
2001 2002	1,056 1,042	300 324	1,611 2,071	3,459 3,264	5,070 5,335	286 315	16-10-22 20-25-14
2003	976	276	1,406	3,251	4,657	331	6-2-18
2004 2005	972 963	290 273	1,777 1,709	3,357 2,946	5,134 4,655	280 269	11-11-16 6-14-7
2006	978	259	1,460	3,078	4,538	274	2-4-10
2007 2008	970 922	286 289	1,605 1,709	3,416 3,586	5,021 5,295	304 367	12-11-15 17-13T-24
2009	982	307	1,863	3,774	5,637 5,949	380	23-19-27
2010 2011	948 979	316 268	1,945 1,667	4,004 3,341	5,949 5,008	419 329	28-22-28 6-9-8
2012	1,100	364	2,256	3,832	6,088	444	30-30-22
2013 2014	1,089 1,085	353 330	2,108 2,033	3,962 3,899	6,070 5,932	449 412	27T-29-25T 26-27-22
2015	1,102	362	1,709	4,291	6,000	448	24-15-29
2016 2017	1,030 993	305 257	1,703 1,860	3,444 2,718	5,147 4,578	400 268	6-19-5 2-21-1
				denotes team			

		1995 —			Dec. 21	at	Oakland Raiders	W, 20-9	40,032
Re	cord: 4-	12 (.250) • <b>Home:</b> 2-6 (.25	50) • Awav: 2-6 ( 2	50)			AFC Wild Card Playor	f game	
5th AFC	Central	• vs. Division: 4-4 (.500)	• vs. Conference: 4	-8 (.333)	Dec. 27	at	Denver Broncos	L, 17-42	74,481
		<b>Head Coach:</b> Tom Co	ughlin					•	,
<u>e</u> + 1		Opponent	<u><b>Result</b></u> L, 3-10	Attendance			1998 —		
t. 1 t. 10	at	Houston Oilers Cincinnati Bengals	L, 3-10 L, 17-24	72,363 48,318		Record: 11	1-5 (.688) • <b>Home:</b> 7-1 (.8	75) • <b>Away:</b> 4-4 (.5	500)
t. 17	at	New York Jets	L, 10-27	49,970	1st AF	C Central	• vs. Division: 6-2 (.750)		3-4 (.667)
. 24 <b>1</b>	at	Green Bay Packers Houston Oilers	L, 14-24 <b>W, 17-16</b>	66,744 <b>36,346</b>			<b>Head Coach:</b> Tom Co		
<b>8</b>		Pittsburgh Steelers	W, 20-16	<b>72,042</b>	Date Sept. 6	at	Opponent Chicago Bears	<u>Result</u> W. 24-23	Attendance 55,614
15 <b>22</b>	at	Chicacgo Bears Cleveland Browns	L, 27-30 <b>W, 23-15</b>	72,020 <b>64,405</b>	Sept. 13	at	Kansas City Chiefs	W, 21-16	69,821
29		Pittsburgh Steelers	Ĺ, 7-24	54,516	Sept. 20 Sept. 27	at	Baltimore Ravens Tennessee Titans	W, 24-10 W, 27-22	67,069 34,656
		[WEEK 10 - BYE WE Seattle Seahawks	: <i>EK]</i> L, 30-47	71,290	3ept. 27	aı	[WEEK 5 - BYE WE		34,050
	at	Tampa Bay Buccaneers	L, 16-17	71,629	Oct. 12	- 4	Miami Dolphins	W, 28-21	74,051
	at	Cincinnati Bengals Denver Broncos	L, 13-17 L, 23-31	68,249 72,231	0ct. 18 0ct. 25	at at		L, 16-17 L, 24-37	77,635 75,217
	aı	Indianapolis Colts	L, 31-41	66,099	Nov. 1		Baltimore Ravens	W, 45-19	68,915
	at	Detroit Lions	Ĺ, 0-44	70,204	Nov. 8 Nov. 15		Cincinnati Bengals	W, 24-11 W, 29-24	67,040 72,974
		Cleveland Browns	W, 24-21	66,007	Nov. 15 Nov. 22	at	Tampa Bay Buccaneers Pittsburgh Steelers	W, 29-24 L, 15-30	7 <b>2,974</b> 59,124
		1000			Nov. 29		Cincinnati Bengals	W, 34-17	55,432
		———— 1996 —			<b>Dec. 6</b> Dec. 13		<b>Detroit Lions</b> Tennessee Titans	<b>W, 37-22</b> L, 13-16	<b>70,717</b> 65,657
		-7 (.563) • Home: 7-1 (.87			Dec. 20	at	Minnesota Vikings	L, 10-50	64,363
ALC	central	• vs. Division: 5-3 (.625)		-၁ (.၁୪১)	Dec. 28		Pittsburgh Steelers	W, 21-3	74,143
		Head Coach: Tom Co		Attondance			AFC Wild Card Playor	f game	
		Opponent Pittsburgh Steelers	<u>Result</u> W, 24-9	Attendance 70,210	Jan. 3		New England Patriots	W, 25-10	71,139
		Houston Texans	L, 27-34	66,468			AFC Divisional Playo	ff Game	
		Oakland Raiders New England	L, 3-17 L, 25-28 (0T)	46,291 59,446	Jan 10	-4			70 017
		Carolina Panthers	W, 24-14	71,537	Jan. 10	at	New York Jets	L, 24-34	78,817
	at	New Orleans Saints New York Jets	L, 13-17 <b>W, 21-17</b>	34,231 <b>65,699</b>			1000		
	at	a	<b>vv, 21-17</b> L, 14-17	60,066					
	at	Cincinnati Bengals	L, 21-28	45,890		K <b>ecord:</b> 14 C Central •	4-2 (.875) • Home: 7-1 (.8 • vs. Division: 8-2 (.800) •	/5) • Away: 7-1 (.8	3/5) 0-2 (.833)
		[WEEK 10 - BYE WE Baltimore Ravens	·EK] W, 30-27	64,628	13t AI	c centrat •	Head Coach: Tom Co		· - (.033)
		Pittsburgh Steelers	Ĺ, 3-28	58,879	Date		Opponent	Result	Attendance
	at	Baltimore Ravens Cincinnati Bengals	W, 28-25 (0T) W, 30-27	57,384 57,408	Sept. 12		San Francisco 49ers	W, 41-3	68,678
	at	Houston Texans	W, 23-17	20,196	Sept. 19	at	Carolina Panthers	W, 22-20	<b>64,261</b>
		Seattle Seahawks Atlanta Falcons	W, 20-13 W, 19-17	66,134 71,449	Sept. 26 <b>Oct. 3</b>	at	Tennessee Titans Pittsburgh Steelers	L, 19-20 <b>W, 17-3</b>	61,502 <b>57,308</b>
			•	, 1,777	Oct. 11		New York Jets	W, 16-6	78,216
		AFC Wild Card Playof			0ct. 17		Cleveland Browns [WEEK 7 - BYE WE	<b>W, 24-7</b> [EK]	62,047
	at	Buffalo Bills	W, 30-27	70,213	Oct. 31		Cincinnati Bengals	W, 41-10	49,138
		AFC Divisional Playof	f game		Nov. 7 Nov. 14	at	Atlanta Falcons Baltimore Ravens	W, 30-7 W, 6-3	68,466 67,391
	at	Denver Broncos	W, 30-27	75,678	Nov. 21		New Orleans Saints	W, 41-23	69,772
				-,-,-	Nov. 28 Dec. 2	at	Baltimore Ravens Pittsburgh Steelers	W, 30-23 W, 20-6	68,428 68,806
		AFC Championship			Dec. 13		Denver Broncos	W, 27-24	71,357
	at	New England Patriots	L, 6-20	60,190	Dec. 19	at		W, 24-14	72,038
		1007			Dec. 26 <b>Jan. 2</b>	at	Tennessee Titans Cincinnati Bengals	L, 14-41 <b>W, 24-7</b>	66,641 <b>70,532</b>
		1997 —	75) - 4	20)			_	•	•
		1-5 (.688) • Home: 7-1 (.8° • vs. Division: 6-2 (.750)			Jan. 15		AFC Divisional Playo  Miami Dolphins		75 179
, 11 C	central	Head Coach: Tom Co		5 (.750)	Juli. 15		танн росрппѕ	W, 62-7	75,173
		Opponent	Result	<u>Attendance</u>			AFC Championship	<u>game</u>	
	at	Baltimore Ravens New York Giants	W, 28-27 W, 40-13	61,018 70,581	Jan. 23		Tennessee Titans	L, 14-33	75,206
		[WEEK 3 - BYE WE	EK]				2000-		
	at	Pittsburgh Steelers Washington Redskins	<b>W, 30-21</b> L, 12-24	<b>73,016</b> 74,421		Record: 7	-9 (.438) • <b>Home:</b> 4-4 (.50	00) • <b>Awav:</b> 3-5 (.3	75)
		Cincinnati Bengals	W, 21-13	67,128			• vs. Division: 5-5 (.500)		
	at	<b>Philadelphia Eagles</b> Dallas Cowboys	<b>W, 38-21</b> L, 22-26	<b>69,150</b> 64,464			Head Coach: Tom Co		
		Pittsburgh Steelers	L, 17-23 (OT)	57,011	<u>Date</u>		<u>Opponent</u>	Result	Attendanc
		Tennessee Titans Kansas City Chiefs	W, 30-24	27,208	Sept. 3		Cleveland Browns	W, 27-7	72,418
		A JUCAS I TVI I DIATO	W, 24-10	70,444	Sept. 10	at	Baltimore Ravens	L, 36-39	68,843
			W. 17-9	70,070			Cincinnati Rengals	W 13_N	45 652
	at	<b>Tennessee Titans</b> Cincinnati Bengals	<b>W, 17-9</b> L, 26-31	<b>70,070</b> 55,158	<b>Sept. 17</b> Sept. 25	at	<b>Cincinnati Bengals</b> Indianapolis Colts	<b>W, 13-0</b> L, 14-43	<b>45,653</b> 56,816
	at	Tennessee Titans			Sept. 17	at			

Oct. 22 Oct. 29	at	Washington Redskins  Dallas Cowboys	L, 16-35 <b>W, 23-17 (0T)</b>	69,061 <b>63,554</b>
Nav. 10		[WEEK 10 - BYE WEI		60.062
Nov. 12		Seattle Seahawks	L, 21-28	68,063
Nov. 19	at	Pittsburgh Steelers	W, 34-24	50,925
Nov. 26		Tennessee Titans	W. 16-13	65,454
Dec. 3		Cleveland Browns	Ŵ. 48-0	51,262
Dec. 10		Arizona Cardinals	W, 44-10	53,472
Dec. 17	at	Cincinnati Bengals	L, 14-17	50,469
Dec. 23	at	New York Giants	L, 25-28	77,924

## 2001

**Record:** 6-10 (.375) • **Home:** 3-5 (.375) • **Away:** 3-5 (.375) 5th AFC Central • **vs. Division:** 5-5 (.500) • **vs. Conference:** 5-8 (.385)

## Head Coach: Tom Coughlin

Date Sept. 9 Sept. 23		Opponent Pittsburgh Steelers Tennessee Titanes	Result W, 21-3 W, 13-6	Attendance 63,785 65,994
Sept. 30	-4	Cleveland Browns •	L, 14-23	57,875
0ct. 7	at	Seattle Seahawks [WEEK 5 - BYE WEEK]	L, 15-24	54,524
Oct. 18		Buffalo Bills •	L, 10-13	58,893
Oct. 28	at	Baltimore Ravens	L, 17-18	69,439
Nov. 4	at	Tennessee Titans	L, 24-28	68,798
Nov. 11		Cincinnati Bengals	W, 30-13	57,161
Nov. 18	at	Pittsburgh Steelers	L, 7-20	62,644
Nov. 25		Baltimore Ravens	L, 21-24	53,530
Dec. 3		Green Bay Packers	L, 21-28	66,908
Dec. 9	at	Cincinnati Bengals	W, 14-10	44,920
Dec. 16	at	Cleveland Browns	W, 15-10	72,818
Dec. 23	at	Minnesota Vikings	W, 33-3	64,150
Dec. 30		Kansas City Chiefs •	L, 26-30	59,396
Jan. 6	at	Chicago Bears	L, 13-33	66,944

• TV blackout

## 2002

**Record:** 6-10 (.375) • **Home:** 3-5 (.375) • **Away:** 3-5 (.375) 3rd AFC South • **vs. Division:** 1-5 (.167) • **vs. Conference:** 4-8 (.333)

## Head Coach: Tom Coughlin

<u>Date</u>		<u>Opponent</u>	<u>Result</u>	<u>Attendance</u>
Sept. 8		Indianapolis Colts	L, 25-28	56,595
Sept. 15	at	Kansas City Chiefs	W, 23-16	77,934
•		[WEEK 3 - BYE WEEK]		
Sept. 29		New York Jets	W, 28-3	55,670
Oct. 6		Philadelphia Eagles	W, 28-25	65,005
Oct. 13	at	Tennessee Titans	L, 14-23	68,804
Oct. 20	at	Baltimore Ravens	L, 10-17	69,173
Oct. 27		Houston Texans	L, 19-21	53,721
Nov. 3	at	New York Giants	L, 17-24	78,337
Nov. 10		Washington Redskins	W, 26-7	66,665
Nov. 17	at	Houston Texans	W, 24-21	69,711
Nov. 24	at	Dallas Cowboys	L, 19-21	62,204
Dec. 1		Pittsburgh Steelers	L, 23-25	55,260
Dec. 8		Cleveland Browns	L, 20-21	46,267
Dec. 15	at	Cincinnati Bengals	W, 29-15	42,092
Dec. 22		Tennessee Titans •	L, 10-28	51,033
Dec. 29	at	Indianapolis Colts	L, 13-20	56,755

• TV blackout

## 2003

**Record:** 5-11 (.313) • **Home:** 5-3 (.625) • **Away:** 0-8 (.000) 3rd AFC South • **vs. Division:** 2-4 (.333) • **vs. Conference:** 3-9 (.250)

## Head Coach: Jack Del Rio

<u>vate</u>		<u>Upponent</u>	<u> Kesult</u>	<u> Attendance</u>
Sept. 7	at	Carolina Panthers	L, 23-24	72,134
Sept. 14		Buffalo Bills •	L, 17-38	58,613
Sept. 21	at	Indianapolis Colts	L, 13-23	55,770
Sept. 28	at	Houston Texans	L, 20-24	70,041
Oct. 5		San Diego Chargers •	W, 27-21	48,954
Oct. 12		Miami Dolphins	L, 10-24	66,437
		[ŴEEK 7 - BYE WEEK]		
Oct. 26		Tennessee Titans •	L, 17-30	55,918
Nov. 2	at	Baltimore Ravens	L, 17-24	69,486
Nov. 9		Indianapolis Colts •	W, 28-23	45,037
Nov. 16	at	Tennessee Titans	L, 3-10	68,809
Nov. 23	at	New York Jets	L, 10-13	77,614
Nov. 30		Tampa Bay Buccaneers	W, 17-10	60,543
Dec. 7		Houston Texans •	W, 27-0	43,363

Dec. 14	at	New England Patriots	L, 13-27	68,436
Dec. 21		New Orleans Saints •	W, 20-19	49,207
Dec. 28	at	Atlanta Falcons	L, 14-21	70,266

• TV blackout

## 2004

**Record:** 9-7 (.563) • **Home:** 4-4 (.500) • **Away:** 5-3 (.625) 2nd AFC South • **vs. Division:** 2-4 (.333) • **vs. Conference:** 6-6 (.500)

## Head Coach: Jack Del Rio

<u>Date</u> Sept. 12 Sept. 19	at	Opponent Buffalo Bills Denver Broncos •	<u>Result</u> W, 13-10 W, 7-6	Attendance 72,389 69,127
Sept. 26	at	Tennessee Titans	W, 15-12	68,932
Oct. 3		Indianapolis Colts	L, 17-24	73,114
Oct. 10	at	San Diego Chargers	L, 21-34	52,101
Oct. 17		Kansas City Chiefs •	W, 22-16	66,413
Oct. 24	at	Indianapolis Colts	W, 27-24	56,615
Oct. 31	at	Houston Texans	Ĺ, 6-20	70,502
		[WEEK 9 - BYE I	WEEK]	
Nov. 14		Detroit Lions •	W, 23-17 (OT)	66,431
Nov. 21		Tennessee Titans •	L, 15-18	69,703
Nov. 28	at	Minnesota Vikings	L, 16-27	64,004
Dec. 5		Pittsburgh Steelers	L, 16-17	76,877
Dec. 12		Chicago Bears •	W, 22-3	67,572
Dec. 19	at	Green Bay Packers	W, 28-25	70,437
Dec. 26		Houston Texans •	Ĺ, 0-21	66,227
Jan. 2	at	Oakland Raiders	W, 13-6	41,112

• TV blackout

## 2005

**Record:** 12-4 (.750) • **Home:** 6-2 (.750) • **Away:** 6-2 (.750) 2nd AFC South • vs. **Division:** 4-2 (.667) • vs. **Conference:** 9-3 (.750)

## Head Coach: Jack Del Rio

<u>Date</u>		<u>Opponent</u>	<u>Result</u>	<u>Attendance</u>
Sept. 11		Seattle Seahawks	W, 26-14	65,204
Sept. 18	at	Indianapolis Colts	L, 3-10	56,460
Sept. 25	at	New York Jets	W, 26-20 (OT)	77,422
Oct. 2		Denver Broncos	L, 7-20	66,045
Oct. 9		Cincinnati Bengals	W, 23-20	66,137
Oct. 16	at	Pittsburgh Steelers	W, 23-17 (OT)	63,891
		Γ̈́WEEK 7 - BYE	WEEK]	
Oct. 30	at	St. Louis Rams	L, 21-24	65,251
Nov. 6		Houston Texans	W, 21-14	64,613
Nov. 13		Baltimore Ravens	W, 30-3	66,107
Nov. 20	at	Tennessee Titans	W, 31-28	69,149
Nov. 27	at	Arizona Cardinals	W, 24-17	37,198
Dec. 4	at	Cleveland Browns	W, 20-14	70,941
Dec. 11		Indianapolis Colts	L, 18-26	67,164
Dec. 18		San Francisco 49ers	W, 10-9	64,764
Dec. 24	at	Houston Texans	W, 38-20	70,025
Jan. 1		Tennessee Titans	W, 40-13	64,485

## AFC Wild Card Playoff game

Jan. 7 at New England Patriots

L, 3-28 68,756

## 2006

**Record:** 8-8 (.500) • **Home:** 6-2 (.750) • **Away:** 2-6 (.250) 3rd AFC South • **vs. Division:** 2-4 (.333) • **vs. Conference:** 5-7 (.417)

## Head Coach: Jack Del Rio

<u>Date</u> Sept. 10 Sept. 18		<u>Opponent</u> Dallas Cowboys Pittsburgh Steelers	<u>Result</u> W, 24-17 W, 9-0	Attendance 67,164 67,164
Sept. 24	at	Indianapolis Colts	L, 14-21	57,041
Oct. 1	at	Washington Redskins	L, 30-36 (OT)	89,450
Oct. 8		New York Jets	W, 41-0	66,604
		[WEEK 6 - BYE	WEEK]	
Oct. 22	at	Houston Texans	L, 7-27	70,035
Oct. 29	at	Philadelphia Eagles	W, 13-6	69,249
Nov. 5		Tennessee Titans	W, 37-7	66,524
Nov. 12		Houston Texans	L, 10-13	65,918
Nov. 20		New York Giants	W, 26-10	67,164
Nov. 26	at	Buffalo Bills	L, 24-27	63,608
Dec. 3	at	Miami Dolphins	W, 24-10	73,160
Dec. 10		Indianapolis Colts	W, 44-17	67,164
Dec. 17	at	Tennessee Titans	L, 17-24	69,143
Dec. 24		New England Patriots	L, 21-24	67,164
Dec. 31	at	Kansas City Chiefs	L, 30-35	77,500

## 2007

**Record:** 11-5 (.688) • **Home:** 6-2 (.750) • **Away:** 5-3 (.625) 2nd AFC South • **vs. Division:** 2-4 (.333) • **vs. Conference:** 8-4 (.667)

### Head Coach: Jack Del Rio

<u>Date</u>		<u>Opponent</u>	Result	<u>Attendance</u>
Sept. 9		Tennessee Titans	L, 10-13	65,437
Sept. 16		Atlanta Falcons •	W, 13-7	61,821
Sept. 23	at	Denver Broncos	W, 23-14	76,463
•		[WEEK 4 - BYE WEEK]		•
Oct. 7	at	Kansas City Chiefs	W, 17-7	76,917
Oct. 14		Houston Texans •	W, 37-17	63,715
Oct. 22		Indianapolis Colts	Ĺ, 7-29	67,164
Oct. 28	at	Tampa Bay Buccaneers	W, 24-23	65,133
Nov. 4	at	New Orleans Saints	L, 24-41	70,009
Nov. 11	at	Tennessee Titans	W, 28-13	69,143
Nov. 18		San Diego Chargers	W, 24-17	66,732
Nov. 25		Buffalo Bills •	W, 36-14	64,546
Dec. 2	at	Indianapolis Colts	L, 25-28	57,302
Dec. 9		Carolina Panthers	W, 37-6	66,090
Dec. 16	at	Pittsburgh Steelers	W, 29-22	58,793
Dec. 23		Oakland Raiders	W, 49-11	66,905
Dec. 30	at	Houston Texans	L, 28-42	70,660

## AFC Wild Card Playoff game

Jan. 5 at Pittsburgh Steelers W, 31-29 63,629

## **AFC Divisional Playoff game**

Jan. 12 at New England Patriots L, 20-31 68,756

TV blackout

## 2008

**Record:** 5-11 (.313) • **Home:** 2-6 (.250) • **Away:** 3-5 (.375) 4th AFC South • **vs. Division:** 2-4 (.333) • **vs. Conference:** 3-9 (.250)

## Head Coach: Jack Del Rio

<u>Date</u>		<u>Opponent</u>	<u>Result</u>	<u>Attendance</u>
Sept. 7	at	Tennessee Titans	L, 10-17	69,143
Sept. 14		Buffalo Bills	L, 16-20	65,167
Sept. 21	at	Indianapolis Colts	W, 23-21	65,938
Sept. 28		Houston Texans	W, 30-27 (OT)	64,061
0ct. 5		Pittsburgh Steelers	L, 21-26	65,908
Oct. 12	at	Denver Broncos	W, 24-17	75,674
		[WEEK 7 - BYE I	NEEK]	
Oct. 26		Cleveland Browns	L, 17-23	64,775
Nov. 2	at	Cincinnati Bengals	L, 19-21	64,238
Nov. 9	at	Detroit Lions	W, 38-14	52,631
Nov. 16		Tennessee Titans	L, 14-24	65,258
Nov. 23		Minnesota Vikings	L, 12-30	65,064
Dec. 1	at	Houston Texans	L, 17-30	70,809
Dec. 7	at	Chicago Bears	L, 10-23	61,736
Dec. 14		Green Bay Packers	W, 20-16	65,457
Dec. 18		Indianapolis Colts	L, 24-31	65,648
Dec. 28	at	Baltimore Ravens	Ĺ, 7-27	71,366

## 2009

**Record:** 7-9 (.438) • **Home:** 5-3 (.625) • **Away:** 2-6 (.250) 4th AFC South • **vs. Division:** 3-3 (.500) • **vs. Conference:** 6-6 (.500)

## Head Coach: Jack Del Rio

<u>Date</u>		<u>Opponent</u>	Result	<b>Attendance</b>
Sept. 13	at	Indianapolis Colts	L, 12-14	65,757
Sept. 20		Arizona Cardinals •	L, 17-31	46,520
Sept. 27	at	Houston Texans	W, 31-24	70,083
Oct. 4		Tennessee Titans •	W, 37-17	49,014
Oct. 11	at	Seattle Seahawks	Ĺ, 0-41	67,228
Oct. 18		St. Louis Rams •	W, 23-20 (OT)	42,088
		[WEEK 7 - BYE	WEEK]	•
Nov. 1	at	Tennessee Titans	L, 13-30	69,143
Nov. 8		Kansas City Chiefs •	W, 24-21	45,546
Nov. 15	at	New York Jets	W, 24-22	76,313
Nov. 22		Buffalo Bills •	W, 18-15	47,757
Nov. 29	at	San Francisco 49ers	L, 3-20	69,732
Dec. 6		Houston Texans •	W, 23-18	42,079
Dec. 13		Miami Dolphins •	L, 10-14	60,457
Dec. 17		Indianapolis Colts	L, 31-35	63,753
Dec. 27	at	New England Patriots	L, 7-35	68,756
Jan. 3	at	Cleveland Browns	L, 17-23	66,935

TV blackout

## 2010

**Record:** 8-8 (.500) • **Home:** 5-3 (.625) • **Away:** 3-5 (.375) 2nd AFC South • vs. **Division:** 3-3 (.500) • vs. **Conference:** 7-5 (.583)

### Head Coach: Jack Del Rio

Date		Opponent	Result	Attendance
Sept. 12		Denver Broncos	W, 24-17	63,636
Sept. 19	at	San Diego Chargers	L, 13-38	62,691
Sept. 26		Philadelphia Eagles	L, 3-28	63,256
Oct. 3		Indianapolis Colts	W, 31-28	63,111
Oct. 10	at	Buffalo Bills	W, 36-26	58,304
Oct. 18		Tennessee Titans	L, 3-30	63,625
Oct. 24	at	Kansas City Chiefs	L, 20-42	69,105
Oct. 31	at	Dallas Cowboys	W, 35-17	81,395
		[WEEK 9 - BYE WEE	[K]	
Nov. 14		Houston Texans	W, 31-24	62,340
Nov. 21		Cleveland Browns	W, 24-20	62,254
Nov. 28	at	New York Giants	L, 20-24	78,533
Dec. 5	at	Tennessee Titans	W, 17-6	69,143
Dec. 12		Oakland Raiders	W, 38-31	62,570
Dec. 18	at	Indianapolis Colts	L, 24-34	67,147
Dec. 26		Washington Redskins	L, 17-20 (OT)	63,470
Jan. 2	at	Houston Texans	L, 17-34	71,023

## 2011

**Record:** 5-11 (.313) • **Home:** 4-4 (.500) • **Away:** 1-7 (.125) 3rd AFC South • **vs. Division:** 3-3 (.500) • **vs. Conference:** 4-8 (.333)

Head Coach: Jack Del Rio (3-8, .273)

		`	,	
<u>Date</u> Sept. 11		Opponent Tennessee Titans	<u>Result</u> W, 16-14	Attendance 61,619
Sept. 19	at	New York Jets	Ĺ, 3-32	78,834
Sept. 26	at	Carolina Panthers	L, 10-16	71,704
Oct. 2		New Orleans Saints	L, 10-23	62,471
Oct. 9		Cincinnati Bengals	L, 20-30	61,799
Oct. 16	at	Pittsburgh Steelers	L, 13-17	62,934
Oct. 24		Baltimore Ravens	W, 12-7	62,976
Oct. 30	at	Houston Texans	L, 14-24	71,412
		[WEEK 9 - BYE WEEK]		
Nov. 13	at	Indianapolis Colts	W, 17-3	64,619
Nov. 20	at	Cleveland Browns	L, 10-14	63,498
Nov. 27		Houston Texans	L, 13-20	62,004
		Head Coach: Mel Tucker (2-3,	.400)	
Dec. 5 <b>Dec. 11</b> Dec. 15	at	San Diego Chargers Tampa Bay Buccaneers Atlanta Falcons	L, 14-38 <b>W, 41-14</b> L, 14-41	62,743 <b>62,562</b> 68,856
Dec. 24 <b>Jan. 1</b>	at	Tennessee Titans Indianapolis Colts	L, 17-23 <b>W, 19-13</b>	69,143 <b>62,481</b>

## 2012

**Record:** 2-14 (.125) • **Home:** 1-7 (.125) • **Away:** 1-7 (.125) 4th AFC South • **vs. Division:** 2-4 (.333) • **vs. Conference:** 2-10 (.167)

## **Head Coach:** Mike Mularkey

Date		Opponent	Result	Attendance
Sept. 9	at	Minnesota Vikings	L, 23-26 (OT)	56,607
Sept. 16		Houston Texans	L, 7-27	62,907
Sept. 23	at	Indianapolis Colts	W, 22-17	63,536
Sept. 30		Cincinnati Bengals	L, 10-27	63,030
0ct. 7		Chicago Bears	L, 3-41	67,012
		[WEEK 6 - BYE	WEEK]	
Oct. 21	at	Oakland Raiders	L, 23-26 (OT)	51,634
Oct. 28	at	Green Bay Packers	L, 15-24	70,464
Nov. 4		Detroit Lions	L, 14-31	63,050
Nov. 8		Indianapolis Colts	L, 10-27	63,272
Nov. 18	at	Houston Texans	L, 37-43 (OT)	71,676
Nov. 25		Tennessee Titans	W, 24-19	63,323
Dec. 2	at	Buffalo Bills	L, 18-34	53,971
Dec. 9		New York Jets	L, 10-17	67,027
Dec. 16	at	Miami Dolphins	L, 3-24	53,667
Dec. 23		New England Patriots	L, 16-23	70,251
Dec. 30	at	Tennessee Titans	L, 20-38	69,143

2013

**Record:** 4-12 (.250) • **Home:** 1-7 (.125) • **Away:** 3-5 (.375) 3rd AFC South • vs. **Division:** 3-3 (.500) • vs. **Conference:** 4-8 (.333)

Head Coach: Gus Bradley

	Date Sept. 8 Sept. 15 Sept. 22 Sept. 29 Oct. 6 Oct. 13 Oct. 20 Oct. 27	at at at at	Denver Broncos San Diego Chargers San Francisco 49ers*	Result L, 2-28 L, 9-19 L, 17-45 L, 3-37 L, 20-34 L, 19-35 L, 6-24 L, 10-42	Attendance 59,416 49,400 68,087 59,695 54,266 76,862 59,550 83,559
WEEK 9 - BYE WEEK	Nov. 17 Nov. 24 Dec. 1 Dec. 5 Dec. 15 Dec. 22	at at	Tennessee Titans Arizona Cardinals Houston Texans Cleveland Browns Houston Texans Buffalo Bills Tennessee Titans Indianapolis Colts	L, 14-27 W, 13-6 W, 32-28 W, 27-20 L, 20-27 L, 16-20 L, 10-30	59,862 <b>71,659</b> <b>69,654</b> <b>60,414</b> 60,085 60,559

## 2014

**Record:** 3-13 (.188) • **Home:** 3-5 (.375) • **Away:** 0-8 (.000) 3rd AFC South • **vs. Division:** 1-5 (.167) • **vs. Conference:** 2-10 (.167)

## Head Coach: Gus Bradley

Treat Court out Diantey				
<u>Date</u>		<u>Opponent</u>	<u>Result</u>	<u>Attendance</u>
Sept. 7	at	Philadelphia Eagles	L, 17-34	69,596
Sept. 14	at	Washington Redskins	L, 10-41	80,037
Sept. 21		Indianapolis Colts	L, 17-44	60,601
Sept. 28	at	San Diego Chargers	L, 14-33	56,553
0ct. 5		Pittsburgh Steelers	L, 9-17	66,198
Oct. 12	at	Tennessee Titans	L, 14-16	69,143
Oct. 19		Cleveland Browns	W, 24-6	61,341
Oct. 26		Miami Dolphins	L, 13-27	65,633
Nov. 2	at	Cincinnati Bengals	L, 23-33	60,057
Nov. 9		Dallas Cowboys*	L, 17-31	83,603
		[WEEK 11 - BYE WEEK]		
Nov. 23	at	Indianapolis Colts	L, 3-23	64,328
Nov. 30		New York Giants	W, 25-24	64,687
Dec. 7		Houston Texans	L, 13-27	61,070
Dec. 14	at	Baltimore Ravens	L, 12-20	70,801
Dec. 18		Tennessee Titans	W, 21-13	61,202
Dec. 28	at	Houston Texans	L, 17-23	71,777
* Wembley Stadium in London, U.K.				

## - 2015

**Record:** 5-11 (.313) • **Home:** 4-4 (.500) • **Away:** 1-7 (.125) 3rd AFC South • **vs. Division:** 2-4 (.333) • **vs. Conference:** 5-7 (.417)

## Head Coach: Gus Bradley

<u>Date</u>		<u>Opponent</u>	<u>Result</u>	<u>Attendance</u>
Sept. 13		Carolina Panthers	L, 9-20	60,733
Sept. 20		Miami Dolphins	W, 23-20	65,443
Sept. 27	at	New England Patriots	L, 17-51	66,829
0ct. 4	at	Indianapolis Colts	L, 13-16 (OT)	65,609
Oct. 11	at	Tampa Bay Buccaneers	L, 31-38	58,490
Oct. 18		Houston Texans	L, 20-31	58,085
Oct. 25		Buffalo Bills*	W, 34-31	84,021
		[WEEK 8 - BYE WEE	EK]	
Nov. 8	at	New York Jets	L, 23-28	78,160
Nov. 15	at	Baltimore Ravens	W, 22-20	70,837
Nov. 19		Tennessee Titans	W, 19-13	60,121
Nov. 29		San Diego Chargers	L, 25-31	59,477
Dec. 6	at	Tennessee Titans	L, 39-42	57,355
Dec. 13		Indianapolis Colts	W, 51-16	62,372
Dec. 20		Atlanta Falcons	L, 17-23	64,016
Dec. 27	at	New Orleans Saints	L, 27-38	73,064
Jan. 3	at	Houston Texans	L, 6-30	71,899
		* Wembley Stadium in Lo	ndon, U.K.	

## 2016

**Record:** 3-13 (.188) • **Home:** 2-6 (.250) • **Away:** 1-7 (.125) 4th AFC South • **vs. Division:** 2-4 (.333) • **vs. Conference:** 2-10 (.167)

## Head Coach: Gus Bradley (2-12, .143)

<u>Date</u>		Opponent	Result	<b>Attendance</b>
Sept. 11		Green Bay Packers	L, 23-27	63,179
Sept. 18	at	San Diego Chargers	L, 14-38	52,165
Sept. 25		Baltimore Ravens	L, 17-19	60,127

Oct. 2		Indianapolis Colts*	W, 30-27	83,764
		[WEEK 5 - BYE W		
Oct. 16	at	Chicago Bears	W, 17-16	61,054
Oct. 23		Oakland Raiders	L, 16-33	62,614
Oct. 27	at	Tennessee Titans	L, 22-36	61,619
Nov. 6	at	Kansas City Chiefs	L, 14-19	73,294
Nov. 13		Houston Texans	L, 21-24	62,091
Nov. 20	at	Detroit Lions	L, 19-26	61,486
Nov. 27	at	Buffalo Bills	L, 21-28	67,849
Dec. 4		Denver Broncos	L, 10-20	63,075
Dec. 11		Minnesota Vikings	L, 16-25	62,701
Dec. 18	at	Houston Texans	L, 20-21	71,803
		Head Coach: Doug Marror	ne (1-1 500)	
			,	
Dec. 24		Tennessee Titans	W, 38-17	59,621
Jan. 1	at	Indianapolis Colts	L, 20-24	65,160
		* Wembley Stadium in L	ondon, U.K.	
I		•		

## 2017

**Record:** 10-6 (.625) • **Home:** 6-2 (.750) • **Away:** 4-4 (.500) 1st AFC South • **vs. Division:** 4-2 (.667) • **vs. Conference:** 9-3 (.750)

## Head Coach: Doug Marrone

		ileda codeii. Doug i	larione	
<u>Date</u>		<u>Opponent</u>	Result	<b>Attendance</b>
Sept. 10	at	Houston Texans	W, 29-7	71,710
Sept. 17		Tennessee Titans	L, 16-37	61,709
Sept. 24		Baltimore Ravens*	W, 44-7	84,592
0ct. 1	at	New York Jets	L, 20-23 (OT)	77,562
Oct. 8	at	Pittsburgh Steelers	W, 30-9	66,237
Oct. 15		Los Angeles Rams	L, 17-27	56,232
Oct. 22	at	Indianapolis Colts	W, 27-0	63,104
		[WEEK 8 - BYE WI	EEK]	
Nov. 5		Cincinnati Bengals	W, 23-7	60,720
Nov. 12		Los Angeles Chargers	W, 20-17 (OT)	60,835
Nov. 19	at	Cleveland Browns	W, 19-7	57,003
Nov. 26	at	Arizona Cardinals	L, 24-27	63,891
Dec. 3		Indianapolis Colts	W, 30-10	61,207
Dec. 10		Seattle Seahawks	W, 30-24	64,431
Dec. 17		Houston Texans	W, 45-7	64,701
Dec. 24	at	San Francisco 49ers	L, 33-44	70,133
Dec. 31	at	Tennessee Titans	L, 10-15	65,501
		AFC Wild Card Playo	ff game	
Jan. 7		Buffalo Bills	W, 10-7	69,442
		AFC Divisional Playo	ff game	
Jan. 14	at	Pittsburgh Steelers	W, 45-42	64,524
		AFC Championship	game	
Jan. 21	at	New England Patriots	L, 20-24	65,878

• Head Coach **Doug Marrone's** 10-6 record was tied with the Rams' **Sean McVay** for the league's biggest win/loss improvement (+7) among first-year head coaches.

YEAR-BY-YEAR RESULTS								
Year 2017 2016 2015 2014 2013 2012 2011 2010 2009 2008 2007 2006 2005 2004 2003 2002 2000 1999 1998 1997 1996 1995	W-L 10-6 3-13 5-11 3-13 4-12 2-14 5-11 8-8 7-9 5-11 11-5 8-8 12-4 9-7 5-11 6-10 6-10 6-10 14-2 11-5 9-7 4-12	W% .625 .188 .313 .188 .250 .125 .313 .500 .438 .500 .750 .563 .313 .375 .375 .438 .875 .688 .688 .563 .250	Place 1st 4th 3rd 3rd 4th 3rd 2nd 4th 2nd 3rd 2nd 3rd 2nd 4th 1st 1st 2nd 2nd 5th	Home 6-2 2-6 4-4 3-5 1-7 1-7 4-4 5-3 5-3 2-6 6-2 6-2 6-2 4-4 5-3 3-5 3-5 4-4 7-1 7-1 7-1 7-1 2-6	Road 4-4 1-7 0-8 3-5 1-7 3-5 2-6 3-5 5-3 2-6 6-2 5-3 3-5 3-5 3-5 7-1 4-4 4-4 4-6 2-6	Div. 4-2 2-4 1-5 3-3 2-4 3-3 3-3 3-3 2-4 2-4 4-2 2-4 1-5 5-5 5-5 8-2 6-2 5-3 4-4	Conf. 9-3 2-10 5-7 2-10 4-8 2-10 4-8 7-5 6-6 3-9 4-8 5-7 9-3 6-6 3-9 4-8 5-7 10-2 8-4 4-8 5-7	Head Coach Doug Marrone Bradley/Marmone Gus Bradley Gus Bradley Gus Bradley Mike Mularkey Del Rio/Tucker Jack Del Rio Tom Coughlin

# PRESEASON RESULTS

						ioon ne							
		1995				2004				- 2013	}		
Date July 29 Aug. 4	at	Record: 2-3 (.400)  Opponent Carolina Panthers*	<u>Result</u> L, 14-20 <b>W, 24-21</b>	<u>Date</u> Aug. 14 <b>Aug. 20</b>	at	Record: 3-1 (.750)  Opponent Miami Dolphins Tampa Bay Buccaneers	<b>Result</b> L, 5-16 <b>W, 14-6</b>	<u>Date</u> Aug. 9 Aug. 17	<u><b>Ор</b></u> Міа	ord: 1-3 oonent mi Dolph v York Jet	(.250) ins	L, :	sult 3-27 13-37
Aug. 10 Aug. 18 Aug. 25	at		L, 3-19 L, 10-27 <b>W, 23-17</b>	Aug. 27 Sept. 2	at	Green Bay Packers New England Patriots	W, 9-7 W, 31-0	Aug. 24	Phil <b>at Atl</b> a	adelphia anta Falc – 2014	Eagles ons	L, 2	24-31 2 <b>0-16</b>
		1996`				<b>Record:</b> 2-2 (.500)		_		<b>ord:</b> 1-3	(.250)		
Date Aug. 2 Aug. 9 Aug. 18	at	Record: 2-2 (.500)  Opponent New York Giants St. Louis Rams San Francisco 49ers	Result L, 17-24 L, 10-17 W, 38-10	Date Aug. 13 Aug. 20 Aug. 25 Sept. 1		Opponent Miami Dolphins Tampa Bay Buccaneers Atlanta Falcons Dallas Cowboys	Result W, 27-17 W, 20-17 L, 7-23 L, 20-27		at Chic at Det Atla	onent Ipa Bay I Cago Bear Proit Lions Inta Falco	ons	rs W, 1 L, 1 L, 1	sult 16-10 19-20 12-13 14-24
Aug. 23	at	Denver Broncos	W, 31-24										
Date Aug. 3 Aug. 9 Aug. 18		Record: 4-0 (1.000)  Opponent Carolina Panthers New York Giants San Francisco 49ers	Result W, 23-9 W, 38-16 W, 28-20	Date Aug. 12 Aug. 19 Aug. 26 Aug. 31		Record: 3-1 (.750)  Opponent Miami Dolphins Carolina Panthers Tampa Bay Buccaneers Atlanta Falcons	Result W, 31-26 L, 10-17 W, 29-18 W, 20-17	Aug. 28	Opr Piti at New Det	ord: 2-2 conent sburgh S York Gia roit Lions shington – <b>2016</b>	Steelers ants Redskins	<b>W, 2</b> L, 1 L, 1	sult 23-21 12-22 17-22 1 <b>7-16</b>
Aug. 22		Atlanta Falcons	W, 26-17			Record: 3-1 (.750)			Poc	<b>ZUIU</b> ord: 1-3			
<u>Date</u> Aug. 8 <b>Aug. 14</b> Aug. 22		Record: 2-2 (.500)  Opponent Carolina Panthers New York Giants Kansas City Chiefs	Result L, 27-30 W, 24-10 L, 21-22	Date Aug. 11 Aug. 18 Aug. 23 Aug. 30		Opponent Miami Dolphins Tampa Bay Buccaneers Green Bay Packers Washington Redskins	Result L, 17-18 W, 31-19 W, 21-13 W, 31-14	Aug. 20 Aug. 28	Oprat New Tam Cin	onent V York Jet	s Juccaneers B <b>engals</b> ons	L, 1 L, 2 <b>W, 2</b>	sult 13-17 21-27 <b>26-21</b> 15-17
Aug. 27	at	Dallas Cowboys	W, 42-20										
<u>Date</u> Aug. 13 Aug. 21 Aug. 22	at	Record: 3-1 (.750)  Opponent Carolina Panthers New York Giants Kansas City Chiefs	Result W, 35-10 L, 20-27 W, 31-6	Date Aug. 9 Aug. 16 Aug. 23 Aug. 28	at at	Record: 3-1 (.750)  Opponent Atlanta Falcons Miami Dolphins Tampa Bay Buccaneers Washington Redskins  2009	Result W, 20-17 L, 14-19 W, 23-17 W, 24-3	Aug. 17 Aug. 24	Opp at New Tam Card at Atla	pa Bay B olina Pan a <b>nta Falc</b>	d Patriots fuccaneers thers ons	W, 3 L, 3 L, 2 W,	sult 31-24 8-12 23-24 13-7
Sept. 2	at	Dallas Cowboys	W, 27-6			Record: 1-3 (.250)		CE THE	PRES	EASON S	ERIES RE	CORDS	
Date Aug. 4 Aug. 11 Aug. 19		Record: 3-1 (.750)  Opponent Carolina Panthers New York Giants Kansas City Chiefs	Result W, 34-14 W, 16-13 W, 28-23	Date Aug. 17 Aug. 22 Aug. 27 Sept. 3	at at	Opponent	Result L, 9-12 L, 23-24 L, 32-33 W, 24-17	Opponent Atlanta Baltimore Buffalo Carolina Chicago Cincinnati	W-L 8-5 0-1 0-1 4-4 1-1	<u>W%</u> .615 .000 .000 .500 .500	PF Avg. 17.0 17.0 32.0 23.0 21.5	PA Avg. 17.5 48.0 35.0 17.5 18.0 21.0	2017 2012 2011 2017 2014 2016
Aug. 24		Atlanta Falcons —— 2001———	L, 20-31			<b>Record:</b> 2-2 (.500)		Dallas	2-3	.400	26.2	21.6	2005
Date Aug. 10 Aug. 16 Aug. 23	at	Record: 2-2 (.500) Opponent Carolina Panthers New York Giants Kansas City Chiefs	Result W, 18-16 L, 5-27 W, 28-23	Date Aug. 13 Aug. 21 Aug. 28 Sept. 2	at <b>at</b>	Opponent Philadelphia Eagles Miami Dolphins Tampa Bay Buccaneers Atlanta Falcons	Result L, 27-28 L, 26-27 W, 19-13 W, 13-9	Denver Detroit Green Bay Kansas City Miami Minnesota New England	2-0 0-3 2-0 3-1 4-6 1-0 2-1	1.000 .000 1.000 .750 .400 1.000	27.0 10.7 15.0 27.0 18.3 16.0 24.7	20.5 18.0 10.0 18.5 20.6 14.0 23.7	2015 2007 2001 2013 2003 2017
Aug. 30	at	,	L, 17-27			<b>Record:</b> 1-3 (.250)		New Orleans N.Y. Giants	1-0 4-4	1.000 .500	27.0 18.6	24.0	2012
<u>Date</u> Aug. 9 Aug. 16 <b>Aug. 23</b>		Record: 1-3 (.250) Opponent Atlanta Falcons Tampa Bay Buccaneers Chicago Bears*	Result L, 13-23 L, 0-20 W, 24-16	<u>Date</u> Aug. 11 Aug. 19 Aug. 27 Sept. 1	at at	St. Louis Rams	Result L, 12-47 W, 15-13 L, 32-35 (OT) L, 17-24	N.Y. Jets Philadelphia Pittsburgh St. Louis San Francisco Tampa Bay	0-2 0-3 <b>1-0</b> 0-3	.000 .000 .000 1.000 .000 1.000	13.0 27.7 23.0 12.3 33.0 17.5	27.0 30.7 21.0 22.7 15.0 16.1	2016 2016 2013 2015 2011 1997 2017
Aug. 29		Dallas Cowboys	L, 25-28			2012		Washington	5-0	1.000	22.6	13.0	2015
		* Champaign, Ill.  2003  Record: 3-1 (.750)		<u>Date</u> Aug. 10 Aug. 17	at	Record: 3-1 (.750)  Opponent New York Giants New Orleans Saints	<u>Result</u> W, 32-31 W, 27-24		49-40	.551	20.3	18.4	
<u>Date</u> Aug. 9 Aug. 15 Aug. 23 Aug. 28		Opponent Minnesota Vikings Miami Dolphins Tampa Bay Buccaneers Washington Redskins	Result W, 16-14 W, 27-23 L, 6-10 W, 17-15	Aug. 23 Aug. 30	at	Baltimore Ravens Atlanta Falcons	L, 17-48 <b>W, 24-14</b>						

## **ARIZONA CARDINALS**

**Head Coach:** Steve Wilks (since 2018 • 0-0)

Regular Season Series: 2-3 (.667)

Postseason Series: 0-0 (.000)

Stadium: University of Phoenix Stadium (since 2006 • 63,400)



Road Record: 1-1 (.500)

Date	Location	Result	Attendance
Nov. 26, 2017	Arizona	L, 24-27	63,891
Nov. 17, 2013	Jacksonville	L, 14-27	59,862
Sept. 20, 2009	Jacksonville	L, 17-31	46,520
Nov. 27, 2005	Arizona	W, 24-17	37,198
Dec. 10, 2000	Jacksonville	W, 44-10	53,472

• Jacksonville went undefeated (1-0) against the Cardinals at Sun Devil Stadium (1988-2005).

### ATLANTA FALCONS

**Head Coach:** Dan Quinn (since 2015 • 29-19, .604) **Stadium:** Mercedes-Benz Stadium (since 2017 • 71,000)



<u>Date</u>	<b>Location</b>	Result	<b>Attendance</b>
Dec. 20, 2015	Jacksonville	L, 17-23	64,016
Dec. 15, 2011	Atlanta	L, 14-41	68,856
Sept. 16, 2007	Jacksonville	W, 13-7	61,821
Dec. 28, 2003	Atlanta	L, 14-21	70,266
Nov. 7, 1999	Atlanta	W, 30-7	68,466
Dec. 22, 1996	Jacksonville	W, 19-17	71,449

## **BALTIMORE RAVENS**

**Head Coach:** John Harbaugh (since 2008 • 94-66, .588) **Stadium:** M&T Bank Stadium (since 1998 • 71,008)



<u>Location</u>	Result	<b>Attendance</b>
London	W, 44-7	84,592
Jacksonville	L, 17-19	60,127
Baltimore	W, 22-20	70,837
Baltimore	L, 12-20	70,801
Jacksonville	W, 12-7	62,976
Baltimore	L, 7-27	71,366
Jacksonville	W, 30-3	66,107
Baltimore	L, 17-24	69,486
Baltimore	L, 10-17	69,173
Jacksonville	L, 21-24	53,530
Baltimore	L, 17-18	69,439
Jacksonville	L, 10-15	65,194
Baltimore	L, 36-39	68,843
Baltimore	W, 30-23	68,428
Jacksonville	W, 6-3	67,391
Baltimore	W, 45-19	68,915
Jacksonville	W, 24-10	67,069
Jacksonville	W, 29-27	63,712
Baltimore	W, 28-27	61,018
Baltimore	W, 28-25 (OT)	57,384
Jacksonville	W, 30-27	64,628
	London Jacksonville Baltimore Baltimore Jacksonville Baltimore Baltimore Baltimore	London Jacksonville Baltimore Baltim

- The Jaguars' 44-7 win against Baltimore in 2017 marked the sixth largest positive point differential in team history and the largest point differential in Jacksonville's five London games.
- Jacksonville's .571 winning percentage against Baltimore is tied for the second-best figure vs. any team faced in franchise history (tied, Cincinnati), trailing only a .708 (12-5) mark set against Cleveland (min. 15 games).
- Jacksonville's 28-25 overtime victory vs. Baltimore (Nov. 24, 1996) was the longest game in team history (three hours, 54 minutes).
- From 1996-2001, the Jaguars posted an 8-4 (.667) record against the Ravens in the AFC Central, winning their first eight contests in the series.
- Sixteen of the 18 meetings between the Jaguars and Ravens have been decided by eight or fewer points, including 12 of the last 14 since 1999. Jacksonville is 8-7 (.533) all-time in one-possession games vs. Baltimore.

## **BUFFALO BILLS**

**Head Coach:** Sean McDermott (since 2017 ● 9-7, .563) **Stadium:** New Era Field (since 1973 ● 71,870)

Regular Season Series: 6-8 (.429) Home Record: 3-4 (.429)
Postseason Series: 2-0 (1.000) Road Record: 3-4 (.429)

<u>Date</u>	Location	Result	<u>Attendance</u>
Jan. 7, 2018	Jacksonville (WC)	W, 10-7	69,442
Nov. 27, 2016	Buffalo	L, 21-28	67,849
Oct. 25, 2015	London	W, 34-31	84,021
Dec. 15, 2013	Jacksonville	L, 20-27	60,085
Dec. 2, 2012	Buffalo	L, 18-34	53,971
Oct. 10, 2010	Buffalo	W, 36-26	58,304
Nov. 22, 2009	Jacksonville	W, 18-15	47,757
Sept. 14, 2008	Jacksonville	L, 16-20	65,167
Nov. 25, 2007	Jacksonville	W, 36-14	64,546
Nov. 26, 2006	Buffalo	L, 24-27	63,608
Sept. 12, 2004	Buffalo	W, 13-10	72,389
Sept. 14, 2003	Jacksonville	L, 17-38	58,613
Oct. 18, 2001	Jacksonville	L, 10-13	58,893
Oct. 18, 1998	Buffalo	L, 16-17	77,635
Dec. 14, 1997	Buffalo	W, 20-14	41,231
Dec. 28, 1996	Buffalo (WC)	W, 30-27	70,213

- In 2018, Jacksonville hosted Buffalo in their first home playoff game since 1999 and defeated the Bills, 10-7. The Bills are one of three NFL teams that the Jaguars have defeated but never lost to in the playoffs, joining Miami (1-0) and Pittsburgh (2-0).
- The Jaguars earned their first victory in the NFL International Series when they defeated the Bills, 34-31, at London's Wembley Stadium on Oct. 25, 2015.
- Jacksonville has produced 34-plus points on three occasions in the all-time series vs. Buffalo. The Jaguars have done so at least three times against only two other teams in franchise history (Tennessee four; Houston three).
- Jacksonville defeated Buffalo, 30-27, in the Wild Card game on Dec. 28, 1996 at New Era Field, marking the first win of their postseason run to the AFC Championship (lost to New England, 20-6).

## **CAROLINA PANTHERS**

**Head Coach:** Ron Rivera (since 2011 • 64-47-1, .576) **Stadium:** Bank of America Stadium (since 1996 • 73,298)

 Regular Season Series: 3-3 (.500)
 Home Record: 2-1 (.667)

 Postseason Series: 0-0 (.000)
 Road Record: 1-2 (.333)

Date	Location	Result	<u>Attendance</u>
Sept. 13, 2015	Jacksonville	L, 9-20	60,733
Sept. 25, 2011	Carolina	L, 10-16	71,704
Dec. 9, 2007	Jacksonville	W, 37-6	66,090
Sept. 7, 2003	Carolina	L, 23-24	72,134
Sept. 19, 1999	Carolina	W, 22-20	64,261
Sept. 29, 1996	Jacksonville	W. 24-14	71,537

- In 2015, Jacksonville fell to Carolina, 20-9, in the season opener at TIAA Bank Field. It was the first of 15 consecutive victories for the Panthers, who finished the regular season 15-1 (.938) and advanced to Super Bowl 50 (lost to Denver, 24-10).
- The Jaguars' last win vs. Carolina was on Dec. 9, 2007 (W, 37-6) at home. That game's 31-point margin of victory is the club's fourth-largest since the start of 2007 and third-largest in team history against a NFC team.

## CHICAGO BEARS

**Head Coach:** Matt Nagy (since 2018 • 0-0) **Stadium:** Soldier Field (since 1971 • 61,500)





 In the Jaguars' last contest vs. Chicago, QB Blake Bortles connected with WR Arrelious Benn on a 51-yard TD pass with 2:49 remaining to secure a 17-16 victory.



## CINCINNATI BENGALS

Oct. 31, 1999

Nov. 29, 1998

Nov. 8, 1998

Nov. 23, 1997

Oct. 5, 1997

Dec. 1, 1996

Oct. 27, 1996

Nov. 26, 1995

Sept. 10, 1995

**Head Coach:** Marvin Lewis (since 2003 • 123-112-3, .527) Stadium: Paul Brown Stadium (since 2000 • 65,535)

Cincinnati

Cincinnati

Cincinnati

Cincinnati

Cincinnati

Jacksonville

Jacksonville

Jacksonville

Jacksonville



49,138

55,432

67,040

55,158

67,128

57,408

45,890

68,249

48,318

Regular Season Series: 0-0		Home Record: 8-3 (.727) Road Record: 4-6 (.400)	
<u>Date</u> Nov. 5, 2017	<u>Location</u> Jacksonville	Result W. 23-7	Attendance 60,720
Nov. 2, 2014	Cincinnati	W, 23-7 L, 23-33	60,057
Sept. 30, 2012	Jacksonville	L, 10-27	63,030
Oct. 9, 2011	Jacksonville	L, 20-30	61,799
Nov. 2, 2008	Cincinnati	L, 19-21	64,775
Oct. 9, 2005	Jacksonville	W, 23-20	66,137
Dec. 15, 2002	Cincinnati	W, 29-15	42,092
Dec. 9, 2001	Cincinnati	W, 14-10	44,920
Nov. 11, 2001	Jacksonville	W, 30-13	57,161
Dec. 17, 2000	Cincinnati	L, 14-17	50,469
Sept. 17, 2000	Jacksonville	W, 13-0	45,653
Jan. 2, 2000	Jacksonville	W, 24-7	70,532

• Jacksonville's .571 winning percentage vs. Cincinnati ties their second-best mark against any opponent in franchise history (Baltimore - 12-9, .571) (min. 15 games). The Jaguars' .727 home winning percentage against the Bengals is their best home figure vs. any opponent faced at least 10 times at TIAA Bank Field.

W, 24-11

W. 21-13

W, 30-27

L, 21-28

L. 13-17

L, 17-24

, 26-31

- Prior to losing four consecutive games vs. Cincinnati since 2008, Jacksonville went 11-2 (.846) against the Bengals from Dec. 1, 1996-Oct. 9, 2005, the best head-to-head stretch against any opponent of 10-plus games in franchise history.
- From Nov. 8, 1998-Sept. 17, 2000, the Jaquars won five consecutive games vs. Cincinnati, the third-longest winning streak against any opponent in team history (Baltimore - eight games from 1996-99; Cleveland - six games from 1995-2000).

## **CLEVELAND BROWNS**

Head Coach: Hue Jackson (since 2016 • 1-31, .031) Stadium: FirstEnergy Stadium (since 1999 • 73,200)



Regular Season Series: 12-5 (.706) Home Record: 5-3 (.625) **Road Record:** 7-2 (.778) Postseason Series: 0-0 (.000)

Date Nov. 19, 2017 Oct. 19, 2014 Dec. 1, 2013 Nov. 20, 2011 Nov. 21, 2010 Jan. 3, 2010 Oct. 26, 2008	Location Cleveland Jacksonville Cleveland Cleveland Jacksonville Cleveland Jacksonville	Result W, 19-7 W, 24-6 W, 32-28 L, 10-14 W, 24-20 L, 17-23 L, 17-23	Attendance 57,003 61,341 69,654 63,498 62,254 66,935 64,775
Dec. 4, 2005	Cleveland	W, 20-14	70,941
Dec. 8, 2002	Jacksonville	L, 20-21	46,267
Dec. 16, 2001	Cleveland	W, 15-10	72,818
Sept. 30, 2001	Jacksonville	L, 14-23	57,875
Dec. 3, 2000	Jacksonville	W, 48-0	51,262
Sept. 3, 2000	Cleveland	W, 27-7	72,418
Dec. 19, 1999	Cleveland	W, 24-14	72,038
Oct. 17, 1999	Jacksonville	W, 24-7	62,047
Dec. 24, 1995	Jacksonville	W, 24-21	66,007
Oct. 22, 1995	Cleveland	W, 23-15	64,405

- · Jacksonville's .708 winning percentage vs. Cleveland is the best figure against any team faced in franchise history. The Jaguars' .750 road winning percentage vs. the Browns is the club's best mark against any opponent in team history (min. five games). Jacksonville has won three consecutive games vs. Cleveland.
- From Oct. 22, 1995-Dec. 3, 2000, the Jaguars won six consecutive games against the Browns, the second-longest winning streak against any opponent in franchise history, trailing only an eight-game stretch vs. Baltimore from 1996-99.
- On Dec. 3, 2000, Jacksonville defeated Cleveland at home, 48-0, marking the third-most points in a regular season game in franchise history. The Jaguars' 48 points are the fifth-most scored in a shutout by an NFL team since 1990.
- Jacksonville earned its 50th victory in franchise history when it defeated Cleveland on the road in its season opener on Sept. 3, 2000 (W, 27-7).

## DALLAS COWBOYS

Regular Season Series: 3-3 (.500)

**Head Coach:** Jason Garrett (since 2010 • 67-53, .559) Stadium: AT&T Stadium (since 2009 • 80,000)



Postseason Series: 0-0	(000.)	<b>Road Record:</b> 2-2 (.500)		
<u>Date</u>	<b>Location</b>	Result	Attendance	
Nov. 9, 2014	London	L, 17-31	83,603	
Oct. 31, 2010	Dallas	W, 35-17	81,395	
Sept. 10, 2006	Jacksonville	W, 24-17	67,164	
Nov. 24, 2002	Dallas	L, 19-21	62,204	
Oct. 29, 2000	Dallas	W, 23-17 (OT)	63,554	
Oct. 19, 1997	Dallas	L, 22-26	64,464	

Home Record: 1-1 (.500)

Jacksonville's last game vs. Dallas was their second appearance in the NFL International Series on Nov. 9, 2014, resulting in a 31-17 loss. However, the Jaguars have won two of their last three and three of their last five games against the Cowboys.

### **DENVER BRONCOS**

**Head Coach:** Vance Joseph (since 2017 ● 5-11, .313) Stadium: Broncos Stadium at Mile High (since 2018, temporary) • 76,125)

Home Record: 3-2 (.600) **Regular Season Series:** 5-5 (.500) Postseason Series: 1-1 (.500) **Road Record:** 2-3 (.400)

Date Dec. 4, 2016 Oct. 13, 2013 Sept. 12, 2010 Oct. 12, 2008 Sept. 23, 2007 Oct. 2, 2005 Sept. 19, 2004 Dec. 13, 1999 Oct. 25, 1998 Dec. 27, 1997 Jan. 4, 1997	Location Jacksonville Denver Jacksonville Denver Jacksonville Jacksonville Jacksonville Jacksonville Denver Denver (WC) Denver (Div.)	Result L, 10-20 L, 19-35 W, 24-17 W, 24-17 W, 23-14 L, 7-20 W, 7-6 W, 27-24 L, 24-37 L, 17-42 W, 30-27	Attendance 63,075 76,862 63,636 75,674 76,463 66,045 69,127 71,357 75,217 74,481 75,678
<b>Jan. 4, 1997</b> Dec. 3, 1995	Denver (Div.)	<b>W, 30-27</b>	<b>75,678</b>
	Denver	L, 23-31	72,231

- Jacksonville has won three of its last five contests vs. Denver, as well as four of its last seven overall. During that stretch, the Jaguars have posted a 3-2 record against the Broncos at TIAA Bank Field, while going 2-1 on the road.
- Denver (twice) is one of only four teams Jacksonville has faced multiple times in the postseason (Buffalo - two times, Pittsburgh - two times, New England - five times). In their first playoff meeting on Jan. 4, 1997, the Jaguars defeated the Broncos, 30-27, in the Divisional round at Mile High Stadium. The following season, Denver topped Jacksonville, 42-17, in the Wild Card game on Dec. 27, 1997.

## **DETROIT LIONS**

**Head Coach:** Matt Patricia (since 2018 ● 0-0) **Stadium:** Ford Field (since 2002 ● 65,000)



Regular Season Series: 3-3 (.500) Home Record: 2-1 (.667) Postseason Series: 0-0 (.000) Road Record: 1-2 (.333)

<u>Date</u>	<u>Location</u>	<u>Result</u>	<u>Attendance</u>
Nov. 20, 2016	Detroit	L, 19-26	61,586
Nov. 4, 2012	Jacksonville	L, 14-31	63,050
Nov. 9, 2008	Detroit	W, 38-14	52,631
Nov. 14, 2004	Jacksonville	W, 23-17 (OT)	66,431
Dec. 6, 1998	Jacksonville	W, 37-22	70,717
Dec. 17, 1995	Detroit	L, 0-44	70,204

## **GREEN BAY PACKERS**

Head Coach: Mike McCarthy (since 2006 • 121-70-1, .636) Stadium: Lambeau Field (since 1957 • 80,735)



Regular Season Series: 2-4 (.333) Postseason Series: 0-0 (.000) Home Record: 1-3 (.250) Road Record: 1-1 (.500)

Date	Location	Result	Attendance
Sept. 11, 2016	Jacksonville	L, 23-27	63,179
Oct. 28, 2012	Green Bay	L, 15-24	70,464
Dec. 14, 2008	Jacksonville	W, 20-16	65,457
Dec. 19, 2004	Green Bay	W, 28-25	70,437
Dec. 3, 2001	Jacksonville	L, 21-28	66,908
Sept. 24, 1995	Jacksonville	L, 14-24	66,744

## **HOUSTON TEXANS**

**Head Coach:** Bill O'Brien (since 2014 •31-33, .484) **Stadium:** NRG Stadium (since 2002 • 71,500)

Regular Season Series: 13-19 (.406) Home Record: 8-8 (.500) Postseason Series: 0-0 (.000) Road Record: 5-11 (.313)



- Jacksonville defeated Houston, 45-7, on Dec. 17, 2017, which was their largest point differential (38) in a victory against a divisional opponent. The Jaguars also defeated Baltimore by 37 points, marking the first time in franchise history the team won two games by 35 points or more in the same season.
- DE Calais Campbell set a franchise record with 4 sacks in the Jaguars seasonopening victory at Houston in 2017.

## **INDIANAPOLIS COLTS**

Head Coach: Frank Reich (since 2018 • 0-0) Stadium: Lucas Oil Stadium (since 2008 • 70,000)

Regular Season Series: 12-22 (.353) Home Record: 7-10 (.412) Postseason Series: 0-0 (.000) Road Record: 5-12 (.294)

	,	,	,
<u>Date</u> Dec. 3, 2017 Oct. 22, 2017	<u>Location</u> Jacksonville Indianapolis	<u>Result</u> W, 30-10 W, 27-0	Attendance 61,207 63,104
Jan. 1, 2017	Indianapolis	L, 20-24	65,160
Oct. 2, 2016	London	W, 30-27	83,764
Dec. 13, 2015	Jacksonville	W, 51-16	62,372
Oct. 4, 2015	Indianapolis	L, 13-16 (OT)	65,609
Nov. 23, 2014	Indianapolis	L, 3-23	64,328
Sept. 21, 2014	Jacksonville	L, 17-44	60,601
Dec. 29, 2013	Indianapolis	L, 10-30	66,008
Sept. 9, 2013	Jacksonville	L, 3-37	59,695
Nov. 8, 2012	Jacksonville	L, 10-27	63,272
Sept. 23, 2012	Indianapolis	W, 22-17	63,536
Jan. 1, 2012	Jacksonville	W, 19-13	62,481
Nov. 13, 2011	Indianapolis	W, 17-3	64,619
Dec. 19, 2010	Indianapolis <b>Jacksonville</b>	L, 24-34 <b>W, 31-28</b>	67,147 <b>63,111</b>
<b>Oct. 3, 2010</b> Dec. 17, 2009	Jacksonville	L, 31-35	63,753
Sept. 13, 2009	Indianapolis	L, 12-14	65,757
Dec. 18, 2008	Jacksonville	L, 12-14 L, 24-31	65,648
Sept. 21, 2008	Indianapolis	W, 23-21	65,938
Dec. 2, 2007	Indianapolis	L, 25-28	57,302
Oct. 22, 2007	Jacksonville	L, 7-29	67,164
Dec. 10, 2006	Jacksonville	W, 44-17	67,164
Sept. 24, 2006	Indianapolis	L, 14-21	57,041
Dec. 11, 2005	Jacksonville	L, 18-26	67,164
Sept. 18, 2005	Indianapolis	L, 3-10	56,460
Oct. 24, 2004	Indianapolis	W. 27-24	56,615

Oct. 3, 2004	Jacksonville	L, 17-24	73,114
Nov. 9, 2003	Jacksonville	W, 28-23	45,037
Sept. 21, 2003	Indianapolis	L, 13-23	55,770
Dec. 29, 2002	Indianapolis	L, 13-20	56,755
Sept. 8, 2002	Jacksonville	L, 25-28	56,595
Sept. 25, 2000	Indianapolis	L, 14-43	56,816
Dec. 10, 1995	Jacksonville	L, 31-41	66,099

- On Oct. 22, 2017, Jacksonville shut out Indianapolis, 27-0, marking the sixth shutout in franchise history and the first since Oct. 8, 2006 (vs. NYJ, 41-0). The game also marked the first shutout loss for Indianapolis in 375 regular season games and the Jaguars' first shutout on the road in 180 away games.
- On Dec. 23, 2015, Jacksonville posted a commanding 51-16 victory vs. Indianapolis at TIAA Bank Field. The Jaguars snapped the Colts' streak of 16 consecutive wins against division opponents, which was an NFL record.
- Jacksonville's 51 points scored on Dec. 23, 2015 were a regular season single-game franchise record (W, 62-7 vs. Miami in the divisional round on Jan. 15, 2000). The Jaguars, who outscored the Colts, 42-3, in the second half of the game, finished with
- Indianapolis is the only team against which Jacksonville has produced multiple 40-plus-point performances (W, 51-16 on Dec. 23, 2015; W, 44-17 on Dec. 10, 2006).

### KANSAS CITY CHIEFS

Head Coach: Andy Reid (since 2013 • 53-27, .663) Stadium: Arrowhead Stadium (since 1972 • 76,416)

Regular Season Series: 6-5 (.545) Home Record: 4-2 (.667) Postseason Series: 0-0 (.000) Road Record: 2-3 (.400)

<u>Date</u>	Location	Result	<b>Attendance</b>
Nov. 6, 2016	Kansas City	L, 14-19	73,294
Sept. 8, 2013	Jacksonville	Ĺ, 2-28	59,416
Oct. 24, 2010	Kansas City	L, 20-42	69,105
Nov. 8, 2009	Jacksonville	W, 24-21	45,546
Oct. 7, 2007	Kansas City	W, 17-7	76,917
Dec. 31, 2006	Kansas City	L, 30-35	77,500
Oct. 17, 2004	Jacksonville	W, 22-16	66,413
Sept. 15, 2002	Kansas City	W, 23-16	77,934
Dec. 30, 2001	Jacksonville	L, 26-30	59,396
Sept. 13, 1998	Jacksonville	W, 21-16	69,821
Nov. 9. 1997	Jacksonville	W. 24-10	70.444

## **LOS ANGELES CHARGERS**

Head Coach: Anthony Lynn (since 2017 • 9-7, .563) Stadium: StubHub Center (since 2017 • 30,000)

Regular Season Series: 3-7 (.300) Home Record: 3-3 (.500) Postseason Series: 0-0 (.000) **Road Record:** 0-4 (.000)

<u>Date</u>	<u>Location</u>	<u>Result</u>	<u>Attendance</u>
Nov. 12, 2017	Jacksonville	W, 20-17 (OT)	60,835
Sept. 18, 2016	San Diego	L, 14-28	52,165
Nov. 29, 2015	Jacksonville	L, 25-31	59,477
Sept. 28, 2014	San Diego	L, 14-33	56,553
Oct. 20, 2013	Jacksonville	L, 6-24	59,550
Dec. 5, 2011	Jacksonville	L, 14-38	62,743
Sept. 19, 2010	San Diego	L, 13-38	62,691
Nov. 18, 2007	Jacksonville	W, 24-17	66,732
Oct. 10, 2004	San Diego	L, 21-34	52,101
Oct. 5, 2003	Jacksonville	W, 27-21	48,954

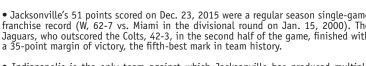
• The Jaguars defeated the Los Angeles Chargers 20-17 in OT, one of two overtime games the team had in 2017 (New York Jets, 10/1). It marked Jacksonville's eighthoverall overtime victory and first since the team defeated Washington on Dec. 26, 2010.

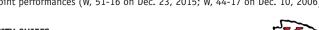
## LOS ANGELES RAMS

Head Coach: Sean McVay (since 2017 ● 11-5, .688) Stadium: Los Angeles Memorial Coliseum (since 2016 ● 93,607)



<u>Date</u>	<u>Location</u>	<u>Result</u>	<u>Attendance</u>
Oct. 15, 2017	Jacksonville	L, 17-27	56,232
Oct. 6, 2013	St. Louis	L, 20-34	54,266
Oct. 18, 2009	Jacksonville	W, 23-20 (OT)	42,088
Oct. 30, 2005	St. Louis	L, 21-24	65,251
Oct. 20, 1996	St. Louis	L, 14-17	60,066








### MIAMI DOLPHINS

Head Coach: Adam Gase (since 2016 • 16-16, .500) Stadium: Hard Rock Stadium (since 1987 • 76,100)

Regular Season Series: 3-4 (.429) Postseason Series: 1-0 (1.000)





- Jacksonville earned its 100th regular season victory in franchise history on Dec. 3, 2006 at Miami, 24-10, marking the club's only win at Sun Life Stadium.
- On Jan. 15, 2000, Jacksonville defeated the Dolphins convincingly, 62-7, in the Divisional round. The Jaguars' 62 points are the most scored in a postseason game in the Super Bowl era (since the 1966 season). The only team to score more points in an NFL playoff game are the Chicago Bears, who defeated the Washington Redskins, 73-0, on Dec. 8, 1940 in the NFL Championship game.

## MINNESOTA VIKINGS

Head Coach: Mike Zimmer (since 2014 • 39-25, .609) Stadium: U.S. Bank Stadium (since 2016 • 73,000)



<u>Date</u>	<b>Location</b>	Result	Attendance
Dec. 11, 2016	Jacksonville	L, 16-25	62,701
Sept. 9, 2012	Minnesota	L, 23-26 (OT)	56,607
Nov. 23, 2008	Jacksonville	L, 12-30	65,064
Nov. 28, 2004	Minnesota	L, 16-27	64,004
Dec. 23, 2001	Minnesota	W, 33-3	64,150
Dec. 20, 1998	Minnesota	L, 10-50	64,363

## **NEW ENGLAND PATRIOTS**

Head Coach: Bill Belichick (since 2000 • 214-74, .743) Stadium: Gillette Stadium (since 2002 • 68,756)

Regular Season Series: 0-7 (.000) Home Record: 0-3 (.000) Postseason Series: 1-4 (.200) Road Record: 0-4 (.000)

Date	Location	Result	Attendance
Jan. 21, 2018	New England (AFC)	L, 20-24	65,878
Sept. 27, 2015	New England	L, 17-51	66,829
Dec. 23, 2012	Jacksonville	L, 16-23	70,251
Dec. 27, 2009	New England	L, 7-35	68,756
Jan. 12, 2008	New England (Div.)	L, 20-31	68,756
Dec. 24, 2006	Jacksonville	L, 21-24	67,164
Jan. 7, 2006	New England (WC)	L, 3-28	68,756
Dec. 14, 2003	New England	L, 13-27	68,436
Jan. 3, 1999	Jacksonville (WC)	W, 25-10	71,139
Dec. 7, 1997	Jacksonville	L, 20-26	73,446
Jan. 12, 1997	New England (AFC)	L, 6-20	60,190
Sept. 22, 1996	New England	L, 25-28 (OT)	59,446

- New England (five times) is one of only four teams that the Jaguars have faced multiple times in the postseason (Buffalo, Denver, Pittsburgh, twice). Jacksonville, which owns a 1-4 playoff record against the Patriots, earned its only postseason victory vs. New England in the Wild Card game on Jan. 3, 1999 (W, 25-10).
- The first overtime game in franchise history was on Sept. 22, 1996, when New England defeated past Jacksonville, 28-25, at Foxboro Stadium.

## **NEW ORLEANS SAINTS**

Head Coach: Sean Payton (since 2006 • 105-71, .597) **Stadium:** Mercedes-Benz Superdome (since 1975 • 76,468)



<u>Location</u> <u>Result</u> <u>Attendance</u> Dec. 27, 2015 New Orleans 73,064 Oct. 2, 2011 L, 10-23 62,471 Jacksonville



• In the Jaguars 41-23 victory vs. New Orleans on Nov. 21, 1999, QB Mark Brunell threw for 351 yards on just 30 attempts and is the only quarterback in franchise history to throw for at least 350 yards on 30 attempts or less.

## **NEW YORK GIANTS**

**Head Coach:** Pat Shurmur (since 2018 • 0-0) Stadium: MetLife Stadium (since 2010 • 82,566)

Regular Season Series: 3-3 (.500)	Home Record: 3-0 (1.000)
Postseason Series: 0-0 (.000)	Road Record: 0-3 (.000)

Date	Location	Result	Attendance
Nov. 30, 2014	Jacksonville	W, 25-24	64,687
Nov. 28, 2010	N.Y. Giants	L, 20-24	78,533
Nov. 20, 2006	Jacksonville	W, 26-10	67,164
Nov. 3, 2002	N.Y. Giants	L, 17-24	78,337
Dec. 23, 2000	N.Y. Giants	L, 25-28	77,924
Sept. 7, 1997	Jacksonville	W, 40-13	70,581

- Jacksonville will open the season in 2018 for the first time in franchise history vs. the N.Y. Giants and first time playing on the road since 2010.
- Jacksonville has won two of its last three contests vs. N.Y. Giants. The Jaguars have also won each of their three home games against the Giants, including a 40-point performance on Sept. 7, 1997 (W, 40-13).

## **NEW YORK JETS**

Head Coach: Todd Bowles (since 2015 • 22-29, .417) Stadium: MetLife Stadium (since 2010 • 82,566)

**Regular Season Series:** 6-6 (.500) Home Record: 3-1 (.750) Road Record: 3-5 (.375) Postseason Series: 0-1 (.000)

<u>Date</u>	<u>Location</u>	<u>Result</u>	<u>Attendance</u>
Oct. 1, 2017	N.Y. Jets	L, 20-23 (OT)	77,562
Nov. 8, 2015	N.Y. Jets	L, 23-28	78,160
Dec. 9, 2012	Jacksonville	L, 10-17	67,027
Sept. 18, 2011	N.Y. Jets	L, 3-32	78,834
Nov. 15, 2009	N.Y. Jets	W, 24-22	76,313
Oct. 8, 2006	Jacksonville	W, 41-0	66,604
Sept. 25, 2005	N.Y. Jets	W, 26-20 (OT)	77,422
Nov. 23, 2003	N.Y. Jets	L, 10-13	77,614
Sept. 29, 2002	Jacksonville	W, 28-3	55,670
Oct. 11, 1999	N.Y. Jets	W, 16-6	78,216
Jan. 10, 1999	N.Y. Jets (Div.)	L, 24-34	78,817
Oct. 13, 1996	Jacksonville	W, 21-17	65,699
Sept. 17, 1995	N.Y. Jets	L, 10-27	49,970

- From Oct. 13, 1996-Nov. 15, 2009, the Jaguars went 6-1 (.857) vs. the Jets, posting two three-game winning streaks.
- Jacksonville's 41-0 shutout victory vs. the Jets on Oct. 8, 2006 is one of six shutouts in franchise history while the 41-point differential marks the second largest point differential in a victory in team history, trailing only a 48-0 victory vs. Cleveland in 2000.

## **OAKLAND RAIDERS**

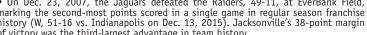
Head Coach: Jon Gruden (since 2018 • 0-0) Coliseum: O.co Coliseum (since 1966 • 63,132)

Regular Season Series: 4-4 (.500)

Date	Location	Result	Attendance
Oct. 23, 2016	Jacksonville	L, 16-33	62,614
Sept. 15, 2013	Oakland	Ĺ, 9-19	49,400
Oct. 21, 2012	Oakland	L, 23-26 (OT)	53,971
Dec. 12, 2010	Jacksonville	W, 38-31 <sup>′</sup>	58,304
Dec. 23, 2007	Jacksonville	W, 49-11	64,546
Jan. 2, 2005	Oakland	W. 13-6	41,112
Dec. 21, 1997	Oakland	W, 20-9	40,032
Sept. 15, 1996	Oakland	L. 3-17	46,291

• On Dec. 23, 2007, the Jaguars defeated the Raiders, 49-11, at EverBank Field, marking the second-most points scored in a single game in regular season franchise history (W, 51-16 vs. Indianapolis on Dec. 13, 2015). Jacksonville's 38-point margin of victory was the third-largest advantage in team history.





## PHILADELPHIA EAGLES

Head Coach: Doug Pederson (since 2016 • 20-12, .625) Stadium: Lincoln Financial Field (since 2003 • 69,176)



Postseason Series: (	Road Record: 2-1 (.667)
	 B 11

<u>Date</u>	<u>Location</u>	Result	<u>Attendance</u>
Sept. 7, 2014	Philadelphia	L, 17-34	69,596
Sept. 26, 2010	Jacksonville	L, 3-28	63,256
Oct. 29, 2006	Philadelphia	W, 13-6	69,249
Oct. 6, 2002	Jacksonville	W, 28-25	65,005
Oct. 12, 1997	Jacksonville	W, 38-21	69,150

• Jacksonville seek its first win against the Eagles for the first time since 2006 when it hosts the defending Super Bowl champions in London in 2018. It will be the Jaguars' sixth time playing in London (3-2 overall) and Philadelphia's first.

## PITTSBURGH STEELERS

Head Coach: Mike Tomlin (since 2007 • 116-60, .659) Stadium: Heinz Field (since 2001 • 68,400)



		Home Record: 7-5 (.583) Road Record: 5-6 (.455)	
<u>Date</u>	<u>Location</u>	Result ` ´	<b>Attendance</b>
Jan. 14, 2018	Pittsburgh (Div.)	W, 45-42	64,524
Oct. 8, 2017	Pittsburgh `	Ŵ, 30-9	66,237
Oct. 5, 2014	Jacksonville	L, 9-17	66,198
Oct. 16, 2011	Pittsburgh	L, 13-17	62,934
Oct. 5, 2008	Jacksonville	L, 21-26	65,908
Jan. 5, 2008	Pittsburgh (WC)	W, 31-29	63,629
Dec. 16, 2007	Pittsburgh	W, 29-22	58,793
Sept. 18, 2006	Jacksonville	W, 9-0	67,164
Oct. 16, 2005	Pittsburgh	W, 23-17 (OT)	63,891
Dec. 5, 2004	Jacksonville	L, 16-17	76,877
Dec. 1, 2002	Jacksonville	L, 23-25	55,260
Nov. 18, 2001	Pittsburgh	L, 7-20	62,644
Sept. 9, 2001	Jacksonville	W, 21-3	63,785
Nov. 19, 2000	Pittsburgh	W, 34-24	50,925
Oct. 1, 2000	Jacksonville	L, 13-24	64,351
Dec. 2, 1999	Jacksonville	W, 20-6	68,806
Oct. 3, 1999	Pittsburgh	W, 17-3	57,308
Dec. 28, 1998	Jacksonville	W, 21-3	74,143

• Jacksonville defeated Pittsburgh twice in 2017 at Heinz Field (Oct. 8, 30-9; Jan. 14, 45-42), marking just the second time the Steelers have lost twice at home in the same season to the same opponent (also Jacksonville in 2007).

L. 15-30

L, 17-23 (OT) **W, 30-21** 

L, 3-28

W, 20-16

• Pittsburgh is one of three NFL teams that Jacksonville has defeated but never lost to in the playoffs, joining Buffalo (1-0) and Miami (1-0).

## **SAN FRANCISCO 49ERS**

Nov. 22, 1998 Oct. 26, 1997 **Sept. 22, 1997** Nov. 17, 1996

Sept. 1, 1996

Oct. 29, 1995

Oct. 8, 1995



59,124 57,011

73,016

58,879

70,210

72,042

Head Coach: Kyle Shanahan (since 2017 • 6-10, .375) Stadium: Levi's Stadium (since 2014 • 68,500)

Regular Season Series: 2-3 (.400)	Home Record: 2-1 (.667)
Postseason Series: 0-0 (.000)	Road Record: 0-2 (.000)

Pittsburgh

Pittsburgh

Pittsburgh

Pittsburgh

Pittsburgh

Jacksonville

Jacksonville

<u>Date</u>	<u>Location</u>	Result	<u>Attendance</u>
Dec. 24, 2017	San Francisco	L, 33-44	70,133
Oct. 27, 2013	London	L, 10-42	83,559
Nov. 29, 2009	San Francisco	Ĺ, 3-20	69,732
Dec. 18, 2005	Jacksonville	W, 10-9	64,764
Sept. 12, 1999	Jacksonville	W, 41-3	68,678

## **SEATTLE SEAHAWKS**

**Head Coach:** Pete Carroll (since 2010 • 79-48, .621) Stadium: CenturyLink Field (since 2002 • 67,000)

Home Record: 3-2 (.600) Road Record: 0-3 (.000) Regular Season Series: 3-5 (.375) Postseason Series: 0-0 (.000)

Location Result Dec. 10, 2017 Jacksonville W, 30-24 **Attendance** 64,431

Sept. 22, 2013	Seattle	L, 17-45	68,087
Oct. 11, 2009	Seattle	L, 0-41	67,228
Sept. 11, 2005	Jacksonville	W, 26-14	65,204
Oct. 7, 2001	Seattle	L, 15-24	54,524
Nov. 12, 2000	Jacksonville	L, 21-28	68,063
Dec. 15, 1996	Jacksonville	W, 20-13	66,134
Nov. 12, 1995	Jacksonville	L, 30-47	71,290

## TAMPA BAY BUCCANEERS

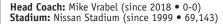
Head Coach: Dirk Koetter (since 2016 • 14-18, .438) Stadium: Raymond James Stadium (since 1998 • 65,890)



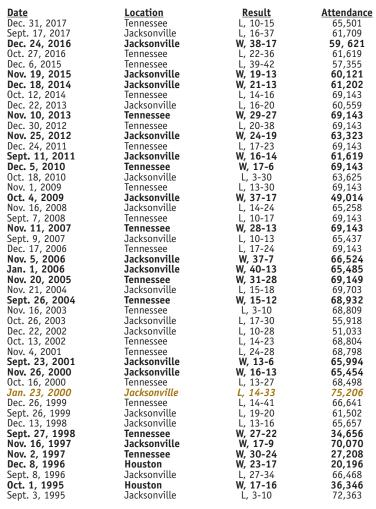
<u>Date</u>	<u>Location</u>	Result	<u>Attendance</u>
Oct. 11, 2015	Tampa Bay	L, 31-38	58,490
Dec. 11, 2011	Jacksonville	W, 41-14	62,562
Oct. 28, 2007	Tampa Bay	W, 24-23	65,133
Nov. 30, 2003	Jacksonville	W, 17-10	60,543
Nov. 15, 1998	Jacksonville	W, 29-24	72,974
Nov. 19, 1995	Tampa Bay	L, 16-17	71,629

• Jacksonville has won four of its last five contests vs. Tampa Bay. In the all-time series, five of the six outings have been determined by seven-or-fewer points.

## **TENNESSEE TITANS**



Regular Season Series: 20-26 (.435) Home Record: 11-12 (.478) Road Record: 9-14 (.391) Postseason Series: 0-1 (.000)



• Jacksonville has totaled 20 victories in the all-time series against Tennessee, which are the most wins against any opponent faced in franchise history.

New England

N.Y. Jets

Pittsburgh

Tennessee

.200

.000

100.0

.000

.500

0-1

14.8

24.0

38.0

14.0

22.6

34.0

35.5

1-0

0-0

0-0

0-1 2-0

0-1

- Jacksonville's first game in franchise history was against the Houston Oilers on Sept. 3, 1995 (L, 3-10). The club's first win came vs. Houston on Oct. 1, 1995 (W, 17-16).
- Jacksonville's 150th win in franchise history came against the Titans on Nov. 19, 2015 (W, 19-13) at EverBank Field.

## WASHINGTON REDSKINS

**Head Coach:** Jay Gruden (since 2014 • 28-35-1, .445) **Stadium:** FedEx Field (since 1997 • 79,000)

Regular Season Series: 1-5 (.200) Postseason Series: 0-0 (.000)

.200) Home Record: 1-2 (.250) Road Record: 0-3 (.000)

<u>Date</u>	<u>Location</u>	Result	Attendance
Sept. 14, 2014	Washington	L, 10-41	80,037
Dec. 26, 2010	Jacksonville	L, 17-20 (OT)	63,470
Oct. 1, 2006	Washington	L, 30-36 (OT)	89,450
Nov. 10, 2002	Jacksonville	W, 26-7	66,665
Oct. 22, 2000	Jacksonville	L, 16-35	69,061
Sept. 28, 1997	Washington	L, 12-24	74,421

HEAD-TO-HEAD RECORDS							
<u>Opponent</u>	<u>W-L</u> 2-3	<u>W%</u>	PF Avg. 24.6	PA Avg. 22.4	Home 1.2	Away	Last
Arizona Atlanta	2-3 3-3	.400 .500	17.8	19.3	1-2 2-1	1-1 1-2	2017 2015
	3-3 12-9		22.8		7-3		
Baltimore Buffalo	6-8	.571 .429	21.4	19.1 22.4	7-3 3-4	5-6 3-4	2017 2016
Carolina	3-3	.500	20.8	16.7	3-4 2-1	3-4 1-2	2015
Chicago	3-4	.429	16.6	24.1	1-2	2-2	2015
Cincinnati	12-9	.571	22.3	18.0	8-3	4-6	2010
Cleveland	12-5	.706	22.5	14.9	5-3	7-2	2017
Dallas	3-3	.500	23.3	21.5	1-1	2-2	2017
Denver	5-5	.500	18.8	22.1	3-2	2-3	2014
Detroit	3-3	.500	21.8	25.7	2-1	1-2	2016
Green Bay	2-4	.333	20.2	24.0	1-3	1-1	2016
Houston	13-19	.406	21.4	21.6	8-8	5-11	2017
Indianapolis	12-22	.353	20.5	23.7	7-10	5-12	2017
Kansas City	6-5	.545	20.3	21.8	4-2	2-3	2016
L.A. Chargers	3-7	.300	17.8	29.1	3-3	0-4	2017
L.A. Rams	1-4	.200	19.0	24.4	1-1	0-3	2017
Miami	3-4	.429	15.9	20.0	2-3	1-1	2015
Minnesota	1-5	.167	18.3	26.8	0-2	1-3	2016
New England	0-7	.000	17.0	30.6	0-3	0-4	2015
New Orleans	2-4	.333	22.5	26.8	2-1	0-3	2015
N.Y. Giants	3-3	.500	25.5	20.5	3-0	0-3	2014
N.Y. Jets	6-6	.500	19.4	17.3	3-1	3-5	2017
Oakland Oakland	4-4	.500	21.4	18.6	2-1	2-3	2016
Philadelphia	3-2	.600	19.8	22.8	2-1	1-1	2014
Pittsburgh	12-11	.523	18.3	16.7	7-5	5-6	2017
San Francisco	2-3	.400	19.4	23.6	2-1	0-2	2017
Seattle	3-5	.375	19.9	29.5	3-2	0-3	2017
Tampa Bay	4-2	.667	26.3	21.0	3-0	1-2	2015
Tennessee	20-26	.435	19.3	20.8	11-12	9-14	2017
<u>Washington</u>	1-5	.200	18.5	27.2	1-2	0-3	2014
	165-203	.448			100-84	65-119	

2018 HOME & AWAY MATCHUPS							
НОМЕ							
<b>Opponent</b>	W-L	<u>W%</u>	PF Avg.	PA Avg.	<b>Home</b>	<u>Away</u>	<u>Last</u>
N.Y. Jets	6-6	.500	19.4	17.3	3-1	3-5	2017
New England	0-7	.000	17.0	30.6	0-3	0-4	2015
Tennessee	20-26	.435	19.3	20.8	11-12	9-14	2017
Houston	13-19	.406	21.4	21.6	8-8	5-11	2017
Indianapolis	12-22	.353	20.5	23.7	7-10	5-12	2017
Pittsburgh	12-11	.523	18.3	16.7	7-5	5-6	2017
Washington	1-5	.200	18.5	27.2	1-2	0-3	2014
<u>Philadelphia</u>	3-2	.600	19.8	22.8	2-1	1-1	2014
	67-98	.406	19.3	22.6	39-42	28-56	
			AWAY				
Opponent	W-L	W%	PF Avq.	PA Avg.	Home	Away	Last
Miami	3-3	.500	25.5	20.5	3-0	0-3	2014
Buffalo	6-8	.429	21.4	22.4	3-4	3-4	2016
Kansas City	6-5	.545	20.3	21.8	4-2	2-3	2016
N.Y. Giants	3-3	.500	25.5	20.5	3-0	0-3	2014
Dallas	3-3	.500	23.3	21.5	1-1	2-2	2014
Tennessee	20-26	.435	19.3	20.8	11-12	9-14	2017
Houston	13-19	.406	21.4	21.6	8-8	5-11	2017
Indianapolis	12-22	.353	20.5	23.7	7-10	5-12	2017
•	66-89	.426	21.2	21.6	40-37	26-52	

E			OPPONEN				
		Α	FC NORTH				
Opponent Cleveland Baltimore Cincinnati Pittsburgh	W-L 12-5 12-9 12-9 12-11 48-34	<u>W%</u> .706 .571 .571 .523	PF Avg. 22.5 22.8 22.3 18.3 21.5	PA Avg. 14.9 19.1 18.0 16.7 17.2	Home 5-3 7-3 8-3 7-5 <b>27-14</b>	Away 7-2 5-6 4-6 5-6 <b>21-20</b>	Last 2017 2017 2017 2017
			AFC EAST				
Opponent N.Y. Jets Miami Buffalo New England	W-L 6-6 3-3 6-8 0-7 <b>15-24</b>	<u>W%</u> .500 .500 .429 .000	PF Avg. 19.4 25.5 21.4 17.0 20.6	PA Avg. 17.3 20.5 22.4 30.6 21.8	Home 3-1 3-0 3-4 0-3 <b>9-8</b>	Away 3-5 0-3 3-4 0-4 <b>6-16</b>	<u>Last</u> 2017 2014 2016 2015
		Α	FC SOUTH				
Opponent Tennessee Houston Indianapolis	W-L 20-26 13-19 12-22 <b>45-67</b>	<u>W%</u> .435 .406 .353	PF Avg. 19.3 21.4 20.5 <b>20.1</b>	PA Avg. 20.8 21.6 23.7 22.9	Home 11-12 8-8 7-10 24-29	Away 9-14 5-11 5-12 <b>17-36</b>	<u>Last</u> 2017 2017 2017
	45-07			22.9	24-29	17-30	
			AFC WEST				
Opponent Kansas City Denver Oakland L.A. Chargers	W-L 6-5 5-5 4-4 2-7 <b>17-21</b>	<u>W%</u> .545 .500 .500 .222	PF Avg. 20.3 18.8 21.5 17.6 20.2	21.8 22.1 18.6 30.4 22.4	Home 4-2 3-2 2-1 2-3 12-9	Away 2-3 2-3 2-3 0-4 8-14	2016 2016 2016 2016 2016
		NFC	OPPONEN	TS			
		NI	FC NORTH				
Opponent Detroit Green Bay Chicago Minnesota	W-L 3-3 2-4 3-4 1-5 9-16	<u>W%</u> .500 .333 .429 .167 .360	PF Avg. 21.8 20.2 19.3 18.3 19.9	PA Avg. 25.7 24.0 28.2 26.8 26.2	Home 2-1 1-3 1-2 0-2 4-8	Away 1-2 1-1 2-2 1-3 5-8	Last 2016 2016 2016 2016
		1	NFC EAST				
Opponent Philadelphia N.Y. Giants Dallas Washington	W-L 3-2 3-3 3-3 1-5 10-13	<u>W%</u> .600 .500 .500 .200	PF Avg. 19.8 25.5 23.3 18.5 21.9	PA Avg. 22.8 20.5 21.5 27.2 23.0	Home 2-1 3-0 1-1 1-2 <b>7-4</b>	Away 1-1 0-3 2-2 0-3 <b>3-9</b>	Last 2014 2014 2014 2014
		N	FC SOUTH				
Opponent Tampa Bay Atlanta Carolina New Orleans	W-L 4-2 3-3 3-3 2-4 12-12	<u>W%</u> .667 .500 .500 .333	PF Avg. 26.3 17.8 20.8 22.5 21.9	PA Avg. 21.0 19.3 16.7 26.8 21.0	Home 3-0 2-1 2-1 2-1 <b>9-3</b>	Away 1-2 1-2 1-2 0-3 3-9	Last 2015 2015 2015 2015 2015
		N	IFC WEST				
Opponent Arizona San Francisco Seattle L.A. Rams	W-L 2-3 2-3 3-5 1-4 8-15	<u>W%</u> .400 .400 .375 .200	PF Avg. 24.6 19.4 19.9 19.0 20.6	PA Avg. 22.4 23.6 29.5 24.4 <b>25.5</b>	Home 1-2 2-1 3-2 1-1 7-6	Away 1-1 0-2 0-3 0-3 1-9	Last 2017 2017 2017 2017
		POSTSE	ASON MAT	CHUPS			
Opponent Buffalo Denver Miami New England	W-L 2-0 1-1 1-0	<u>W%</u> 100.0 .500 100.0	PF Avg. 20.0 23.5 62.0	PA Avg. 15.0 34.5 7.0	Home 1-0 0-0 1-0	Away 1-0 1-1 0-0	Last 2017 1997 1999 2017

2017

1998

2017

1999

<b>UEVD</b>	CUVCH.	TOM	COUGHLI	M
ПГАП	I I I I I I I I I I I I I I I I I I I	1 1 1 1 1 1 1 1	14111111111111	N

**BY PERIODS** 

**Opponents** 

Jaguars

**SCORING** 

Hollis

Smith

Brunell

Givins

Stewart

Tillman

Dunbar

Mitchell

Howard

Jordan

Jaguars

Christopherson

Washington

Opponents

Jackson

## RECORD: 4-12 (.250)

## STANDINGS: 5th, AFC CENTRAL

DATE Sept. 3 Sep. 10	at	OPPONENT Houston Cincinnati	<b>RESULT</b> L, 3-10 L, 17-24	<u>ATT.</u> 72,363 48,318	RUSHING Stewart Brunell		<u><b>N0</b></u> 137 67	<b>YDS</b> 525 480	3 7	<u>/G</u> .8 .2	<u>LG</u> 22 27t		<b>TD</b> 2 4
Sep. 17	at	N.Y. Jets	L, 10-27	49,970	Dunbar		110	361		.3	26		2
Sep. 24		Green Bay	L, 14-24	66,744	Maston		41	186		.5	21		0
0ct. 1	at	Houston	W, 17-16	36,346	Jordan		21	62 32		.0	10		0
<b>0ct. 8</b> 0ct. 15		Pittsburgh	W, 20-16	72,042	Beuerlein Cobb		5 9	32 18		.4 .0	13 5		0
Oct. 15	-+	Chicago <b>Cleveland</b>	L, 27-30	72,020			3	17		.0 .7	7		0
Oct. 22	<b>at</b> at	Pittsburgh	<b>W, 23-15</b> L, 7-24	<b>64,405</b> 54,516	Johnson Christopherso	'n	3 16	16		.0	10		1
Nov. 12	at	Seattle	L, 7-24 L, 30-47	71,290	Howard	)	10	8		.0	8		0
Nov. 12	at	Tampa Bay	L, 16-17	71,629	Jaguars		410	1.705		.2	27t		9
Nov. 26	ut	Cincinnati	L, 13-17	68,249	Opponents		504	2,003		.0	86t	-	17
Dec. 3	at	Denver	L, 23-31	72,231	орронена		501	_,005	•			•	
Dec. 10		Indianapolis	L, 31-41	66,099	RECEIVING		NO	YDS	A۱	/G	LG		TD
Dec. 17	at	Detroit	L, 0-44	70,204	Jackson		53	589		.1	45		5
Dec. 24		Cleveland	W, 24-21	66,007	Mitchell		41	527		.9	35		2
					Tillman		30	368	12	.3	28		3
			<b>JAGUARS</b>	OPP.	Givins		29	280	9	.7	18		3
TOTAL FI	RST D	OWNS .	283	320	Howard		26	276	10	0.6	24		1
Rushing	7		100	121	J. Smith		22	288	13	.1	33		3
Passing	ĺ		154	177	Stewart		21	190	9	.0	38		1
Penalty			29	22	Maston		18	131		.3	19		0
		lade/Att.	74/205	107/222	Griffith		16	243		.2	39		0
3rd Do			36.1	48.2	Marsh		7	127		3.1	34		0
		Nade/Att.	6/15	10/16	Jordan		5	89		.8	71t		1
4th Do			40.0	62.5	Keith		3	20		.7	9		0
POSSESSI			28:37	31:23	Dunbar		2	11		.5	8		0
TOTAL NE			4,495	5,515	Laro		1	6		.0	6		0
Average		Game	280.9	344.7	Christopherso	on	1	-1		.0	-1		0
Total P		DI	962	1,030	Jaguars		275	3,144		.4	71t		19
Average			4.7	5.4	Opponents		304	3,584	11	.8	68t	:	28
NET YARI			1,705	2,003	THITCHCENTIO	NC	NO	VDC		ıc	1.0		TD
Average Total R			106.6 410	125.2 504	INTERCEPTIO Colon	CNI	<u>NO</u> 3	<u>YDS</u> 46		<u>/G</u> 5.3	<u>LG</u> 41		<b>TD</b> 0
NET YARI			2.790	3,512	Williams		2	19		.5	16		0
Average			2,790 174.4	219.5	Goganious		2	11		.5 .5	6		0
Sacked			57/354	17/72	Washington		1	48		3.0	48t		1
Gross Y		3 2030	3,144	3,584	Carrington		1	17		.0	17		Ō
Att./Co			495/275	509/304	Smeenge		1	12		2.0	12		0
Comple		Pct	55.6	59.7	Grow		1	2		.0	2		Ö
Had In			15	13	Clark		1	0		.0	0		Ö
PUNTS/A			82/43.8	61/42.0	Dumas		1	Ö		.0	Õ		Ö
NET PÚN			38.6	36.1	Jaquars		13	155		.9	48t	:	1
PENALTIE	S/YA	RDS	121/970	102/958	Opponents		15	178	11	.9	45		0
<b>FUMBLES</b>			23/13	22/11	.,								
TOUCHDO	WNS		31	46	PUNTING	<u>N0</u>	YDS	AVG	NET	TB	IN	LG	В
Rushing	g		9	17	Barker	82	3,591	43.8	38.6	5	19	63	0
Passing			19	28	Jaguars	82	3,591		38.6	5	19	63	0
Returns	5		3	1	Opponents	61	2,564	42.0	36.1	6	30	58	1

<u>0T</u> 0

0

<u>S</u> 0

0 30

0 24

0 18

0

 $1\overline{1}6$ 

100

27/28 20/27

27/28 20/27

45/45 27/31

PTS 275

404

87

32

18

18

12

12

6

275

**PUNT RET.** 

Howard

Givins

Tillman

Jackson

Jaguars

J. Smith

Jackson

Marsh

Howard

Dunbar

Jordan

Griffith

Maston

Jaguars

**Opponents** 

**Opponents** 

KICKOFF RET.

<u>FGS</u>	1-19	20-29	30-39	40-49	<u>50+</u>
Hollis	0/0	7/9	7/8	4/7	2/3
Jaguars	0/0	7/9	7/8	4/7	2/3
Opponents	2/2	10/10	9/9	5/8	1/2

**Hollis:** (36N, 26G), (29G), (34G), (), (22G), (53G, 32G), (47N, 49G, 40G, 54N), (31G), (), (26G, 50G, 29G), (22G), (41N, 47B, 36G, 39G), (47G), (27B, 37G), (27N), (42G, 21G, 34G)

**Opponents:** (19G), (42G, 48N), (21G, 48G), (47N, 49G), (29G, 53G, 32G, 52N), (41G, 19G, 22G), (25G, 21G, 20G), (36G, 29G, 21G), (36G), (25G), (33G), (31G), (38G), (22G, 44G), (38G, 39G, 33G), (40N)

SACKS: Smeenge 4.0, Davey 3.0, Lageman 3.0, Logan 3.0, Mayfield 1.5, Pritchett 1.5, Frase 1.0 Jaguars 17; Opponents 57

TACKLES (Solo-Assists-Total): Schwartz (88-73-161), Goganious (59-73-132), Pritchett (50-51-101), Colon (58-22-80), J. Williams (49-30-79), Davey (39-36-75), Smeenge (40-33-73), V. Clark (59-10-69), Washington (57-8-65), Lageman (35-20-55), Dumas (36-18-54), M. Williams (26-23-49), T. Davis (30-11-41), Thomas (32-7-39), Mayfield (18-16-34), McManus (15-16-31), Frase (16-13-29), Carrington (14-4-18), Logan (10-6-16), Grow (4-5-9), Stephens (3-6-9), Carter (3-5-8), Sheppard (6-1-7), Hall (5-1-6), Green (4-2-6), R. Clark (1-4-5), Miller (0-2-2), Thompson (0-2-2)

## **USUAL STARTING LINEUP**

## **OFFENSE**

QB	Mark Brunell (10)
	Steve Beuerlein (6)
RB	James Stewart (8)
	Vaughn Dunbar (6)
FB	Le'Shai Maston (10)
WR	Ernest Givins (9)
	Jimmy Smith (4)
WR	Willie Jackson (10)
	Desmond Howard (6
LT	Tony Boselli (12)
LG	Shawn Bouwens (9)
	Jeff Novak (7)
C	Dave Widell (16)
RG	Tom Myslinski (9)
	Ben Coleman (5)
RT	Brian DeMarco (16)
TE	Rich Griffith (15)
	Pete Mitchell (5)

## **DEFENSE**

Joel Smeenge (11) Kelvin Pritchett (16) Don Davey (12) Jeff Lageman (11)
Paul Frase (5)
Keith Goganious (10) James Williams (6)
Bryan Schwartz (9) Keith Goganious (5)
Mark Williams (10)
Joel Smeenge (4)
Vinnie Clark (16)
Mickey Washington (16)
Harry Colon (11)
Travis Davis (5) Mike Dumas (8) Harry Colon (5)

2-POINT CONVERSIONS: W. Jackson Jaguars 1-3; Opponents 0-1

PASSING	ATT	<b>CMP</b>	PCT	YDS	YDS/ATT	TD	INT	LG	SK/YDS	RTG
Brunell	346	201	58.1	2,168	6.27	15	7	45	39/238	82.6
Beuerlein	142	71	50.0	952	6.70	4	7	71t	17/103	60.5
Johnson	7	3	42.9	24	3.43	0	1	19	1/13	12.5
Jaguars	495	275	55.6	3,144	6.35	19	15	71t	57/354	75.0
Opponents	509	304	59.7	3,584	7.04	28	13	68t	17/72	88.9

**FC** 8 0

0

0

8

11

540

404

323

178

32

1,532

246

-7

6

-2

243

323

29

45

19

15

10

74

<u>AVG</u>

10.3

-3.5

3.0

-2.0

8.4

7.2

22.5

21.3

21.5

17.8

16.0

20.5

9.0

5.0

20.7

<u>LG</u> 40 <u>TD</u>

9 0

-2 0

40 0 0

25

<u>LG</u>

89t

39

21

21

94t

0

0

<u>TD</u>

0

0

0

0

0

0

0

1

<u>2</u> 67

138

0

64

75

0

46 17 28

19

3

1 0 0

31 9

<u>TD</u>

0

<u>3</u> 28

91

**PAT** 

HEAD	CUV	.CU. 1	LUN.	COL	IGHLIN
TE/AU	LILIA	лип: Т	ППМ	LUU	BULIN

DATE Sept. 1 Sept. 8 Sept. 15 Sept. 22 Sept. 29 Oct. 6 Oct. 13 Oct. 20 Oct. 27 Nov. 10 Nov. 17 Nov. 17 Nov. 24 Dec. 1 Dec. 8 Dec. 15 Dec. 22 Dec. 28 Jan. 4 Jan. 12 Oct. 26 Oct. 13 Oct. 27 Oc	Pittsl Houst Oakla New ( Carol New ( Cincin Balti Pittsl Balti Cinci Hous Seatt Atlan Buffat Denvi	nd England ina Orleans Jets ouis onati more ourgh more nnati ton le ta	RESU W, 22 L, 27 L, 3- L, 25-2: W, 24 L, 14 L, 21 W, 30 L, 3- W, 28-2 W, 28-2 W, 30 W, 28-2 W, 30 W, 28-2 W, 30 W, 26 W, 30 W, 26 W, 26 W, 30 W, 26 W, 30 W,	4-9 -34 -17 -17 -17 -17 -17 -28 5 (0T) -27 -13 -17 -17 -27 -27 -27 -27	70, 66 46 59 71, 34 65, 60 45 57, 20, 66, 71, 70, 75,	7. ,468 ,291 ,446 ,537 ,669 ,066 ,890 ,628 ,408 ,196 ,449 ,449 ,213 ,678 ,190
TOTAL FIRST Rushing Passing Penalty 3rd Down: 3rd Down: 4th Down: 4th Down 4th Down POSSESSION TOTAL NET Y Average Pe Total Plays Average Pe Total Rush NET YARDS F Average Pe Sacked/Yar Gross Yard: Att./Comp Completion Had Interc PUNTS/AVER NET PUNTIN PENALTIES/N FUMBLES/M TOUCHDOWN Rushing Passing Returns	32 90 20 20 20 20 20 20 20 20 20 20 20 20 20	5) 87 808 88 88 85 600 838 550 811 100 835 610 836 837 84 93.7 85.6 800 800 800 800 800 800 800 800 800 80	33:11 11 293/444 3,373 288 55,0 31 11 11 44 3,5 200 37/71/7 71/7 71/7 97/2 266 36 20 20 20 20 20 20 20 20 20 20 20 20 20	PP. 16 10 10 11 15 17 17 18 11 18 17 18 18 18 18 18 18 18 18 18 18 18 18 18		
BY PERIODS Jaguars Opponents	<u>1</u> 68 70	<u>2</u> 80 117		<u>4</u> 94 80	<u>0T</u> 3 3	PTS 325 335
SCORING Hollis Stewart Smith Brunell McCardell Jackson Means Rison Mitchell Washington Jaguars Opponents	TD RU 0 0 10 8 7 0 3 3 3 0 3 2 2 0 0 1 0 0 1 33 13 37 9	PA RT 0 0 2 0 7 0 0 0 3 0 1 0 2 0 1 0 0 1 19 1 24 4	PAT 27/27 27/27 33/35	FG 30/36 30/36 26/34	0 0 0 0 0 0 0 0	TP 117 60 42 22 22 20 18 12 6 6 325 335

## RECORD: 9-7 (.563)

RUSHING Stewart Means Brunell Maston Jackson Jaguars Opponents		NO 190 152 80 8 1 431 447	YDS 723 507 396 22 2 1,650	3 3 5 2 2 2	VG .8 .3 .0 .8 .0	LG 34 35 33 7 2 35 76	TD 8 2 3 0 0 13 9
RECEIVING McCardell Smith Mitchell Rison Jackson Stewart Brown Means Maston Griffith Hallock Jaguars Opponents		NO 85 83 52 34 33 30 17 7 6 5 1 <b>353</b> 291	YDS 1,129 1,244 575 458 486 177 141 45 54 53 5 4,367 3,551	1: 1: 1: 1: 1: 5 8 6 9 1: 5	VG 3.3 5.0 1.1 3.5 4.7 .9 .3 .4 .0 0.6 .0	LG 52 62 30 61t 58 21t 16 11t 17 18 5 62 63t	TD 3 7 1 2 3 2 0 1 0 0 0 19 24
INTERCEPTION Hudson Hardy Thomas Davis Brackens Hall Clark Washington Beasley Jaguars Opponents	<u>ONS</u>	NO 2 2 2 2 2 1 1 1 1 1 1 1 1 1 1 1 1 2 2	YDS 25 19 7 0 27 20 15 1 0 114 370	117 99 30 02: 20 119 110 00	VG 2.5 .5 .0 7.0 0.0 5.0 .0 .0 .8 8.5	LG 21 13 8 0 27 20 15 1 0 27 92t	TD 0 0 0 0 0 0 0 0 0 0 0 0
PUNTING Barker Jaguars Opponents	NO 69 <b>69</b> <b>71</b>	<u>YDS</u> 3,016 <b>3,016</b> <b>2,979</b>		NET 35.6 35.6 34.5		IN LG 16 62 16 62 19 70	<u>B</u> 0 0
PUNT RET. Hudson McCardell Thomas Jaguars Opponents		32 1 1	12 3 1 0 <b>13</b> 3	7DS 348 2 1 351 400	AVG 10.9 2.0 1.0 10.3 9.1	LG 60 2 1 60 40	TD 0 0 0 0 0
KICKOFF RET Jordan Brooks Bullard Jackson Bell Griffith Maston Jaguars Opponents	<u>[.</u>	NO 26 17 7 7 6 2 2 67 71	YDS 553 412 157 149 119 24 49 1,463 1,674	2: 2: 2: 1: 1: 2: 2: 2:	VG 1.3 4.2 2.4 1.3 9.8 2.0 4.5 1.8 3.6	LG 73 36 36 27 28 16 29 73 62	TD 0 0 0 0 0 0 0 0
2-POINT CON	IVER	SIONS:	Brunell	2. Mo	Carde	ll 2. Jac	kson

**2-POINT CONVERSIONS:** Brunell 2, McCardell 2, Jackson **Jaquars 5-6, Opponents 1-2** 

## STANDINGS: 5th, AFC CENTRAL

FGS	<u>1-19</u>	20-29	<u>30-39</u>	<u>40-49</u>	<u>50+</u>
Hollis	2/2	9/9	12/14	5/8	2/3
Jaguars	2/2	9/9	12/14	5/8	2/3
Opponents	0/0	16/16	5/7	5/10	0/1
1					

Hollis: (52G), (38G, 37G, 31N), (33G), (42N, 27G), (53G), (48N, 36G, 19G), (35G,40G), (), (), (23G, 33G, 24G), (40G), (29G, 41N, 34G), (25G, 46G, 40G, 39G, 39G, 20G), (51N, 34G, 38G, 31G), (36G, 19G, 39G), (23G, 26G, 22G, 42G)

**Opponents:** (486, 29G, 23G), (32G, 29G), (32G), (23G, 30G, 29G, 44N, 41G, 40G), (45N), (27G), (20G, 36N), (25G), (), (21G, 21G), (51N), (21G, 29G, 41G, 33G, 49N), (42B, 22G, 34G), (44N, 27G), (27G, 24G), (46G, 30N)

**SACKS:** Simmons 7.5, Brackens 7.0, Hardy 5.5, Smeenge 5.0, Lageman 4.5, Pritchett 2.0, Beasley 1.0, Jurkovic 1.0, Robinson 1.0, Davey 0.5, T. Davis 0.5, Hudson 0.5 **Jaguars 37, Opponents 50** 

TACKLES (Solo-Assists-Total): Robinson (67-98-165), Hardy (65-65-130), McManus (57-62-119), Washington (65-9-74), Jurkovic (39-33-72), Simmons (25-41-66), Brackens (43-22-65), T. Davis (40-25-65), Hudson (50-14-64), Lageman (46-16-64), Hall (42-18-60), Davey (26-34-60), Smeenge (20-23-43), Schwartz (20-22-42), Pritchett (17-22-39), Thomas (33-3-36), Massey (30-4-34), Beasley (25-6-31), Clark (15-1-16), Boyer (3-4-7), Frase (1-6-7), Logan (4-0-4), Brooks (4-0-4), Bell (2-1-3), A. Davis (0-2-2)

## USUAL STARTING LINEUP

## OFFENSE

QB	Mark Brunell (16)
RB	James Stewart (11)
	Natrone Means (4)
FB	Le'Shai Maston (8)
WR	Keenan McCardell (15)
WR	Andre Rison (9)
	Jimmy Smith (7)
TE	Derek Brown (14)
	Pete Mitchell (7)
LT	Tony Boselli (16)
LG	Ben Coleman (16)
C	Dave Widell (14)
RG	Brian DeMarco (9)
	Rich Tylski (7)
RT	Leon Searcy (16)
	- , ,

## DEFENSE

LL	Just Silleelige (10)
	Jeff Lageman (6)
LT	Don Davey (11)
RT	John Jurkovic (14)
RE	Clyde Simmons (13)
SLB	Kevin Hardy (15)
MLB	Tom McManus (11)
WLB	Eddie Robinson (15)
LCB	Aaron Beasley (5)
	Dave Thomas (5)
	Vinnie Clark (4)
RCB	Mickey Washington (16)
LS	Dana Hall (9)
	Travis Davis (7)
RS	Chris Hudson (16)

<u>ATT</u> 557 <u>CMP</u> 353 <u>LG</u> 62 **62** SK/YDS 50/257 63.4 <del>19</del> 84.0 4.367 Brunell 7.84 557 353 7.84 20 4,367 19 50/257 **Jaquars** 63.4 84.0 Opponents 509

HEAD	CO.	\ՐԱ. 1	MO	COL	СП1 ІЛ
TE/AU	LIU <i>P</i>	лип: Т	ПМ	LUU	BULIN

**RESULT** 

W, 28-27 W, 40-13

W. 30-21

L, 12-24

W. 21-13

W. 38-21

L, 22-26

L, 17-23 (OT)

ATT. 61,018 70,581

73,016

74,421 **67,128** 

69,150

64,464

57,011

RUSHING

Means

Stewart

Brunell

**OPPONENT** 

Baltimore

N.Y. Giants

Pittsburgh

Washington

Philadelphia

Cincinnati

Pittsburgh

Dallas

DATE

Aug. 31

Sept. 22

Sept. 28

Oct. 5

Oct. 12

Oct. 19

0ct. 26

**Opponents** 

SCORING

Hollis

Means

Stewart

McCardell

Mitchell

Smith

Jackson

Brunell

Hudson

Jones

Barlow

Brown

Hallock

Johnson

Jaguars

**Opponents** 

65

8 1

0

0

2 0

0 0

0

0

20 20

0 0 0 0

5 0 5 0

2 0 2

2 0

2 0

1

1

1

43

39 12 24 3

91

0

0

1

1 0

Λ

0

0

0

0

0

3

58

**PAT** 

 $4\overline{1/4}1$ 

98

41/41 31/36

31/32 17/25

FG <u>S</u> 0

31/36

318

134

54

12

6

6

Parker

Jaguars

Opponents

0 54

0 30

0 24

0 24

0 14

0 12

0

0 12

0

0 6

0

0 394

0

Sept. 7

at

at

at

RECORD: 11-5 (.688	ł)
--------------------	----

<u>N0</u>

244

136

48

**YDS** 823

555

257

<u>LG</u> 20 33

15

<u>AVG</u>

3.4

4.1

5.4

**TD** 9 8

2

## STANDINGS: 2ND, AFC CENTRAL

<u>FGS</u>	<u>1-19</u>	<u>20-29</u>	<u>30-39</u>	<u>40-49</u>	<u>50+</u>
Hollis	2/2	12/14	8/9	7/9	2/2
Jaguars	2/2	12/14	8/9	7/9	2/2
Opponents	1/1	3/3	9/12	4/8	0/1
	•	•	•	•	,

Hollis: (43N), (29G, 52G, 35N, 42G), (29N, 20G, 45G, 38N, 27G), (30G, 42G, 25G, 47G), (27N), (38G), (), (20G), (30G,30G, 37G), (52G), (23G), (21G, 35G, 29G, 25G), (41G, 42G, 31G, 29G, 22G), (44N), (19G, 47G), (19G, 23G)

31G), (33G)

SACKS: Simmons 8.5, Brackens 7.0, Smeenge 6.5, Lageman 5.0, Davey 3.0, Pritchett 3.0, Hardy 2.5, Wynn 2.5, Davis 2.0, Robinson 2.0, Boyer 1.5, Hamilton 1.0, Kopp 1.0, Tuaolo 1.0, Schwartz 0.5 Jaguars 48, Opponents 40

TACKLES (Solo-Assists-Total): Schwartz (69-96-165), TACKLES (Solo-Assists-Total): Schwartz (69-96-165), Robinson (70-91-161), T. Davis (88-28-116), Thomas (75-13-88), Hudson (61-19-80), Hardy (34-39-73), Simmons (31-40-71), Figures (60-3-63), Brackens (36-66-2), Wynn (25-35-60), Lageman (26-30-56), Smeenge (25-30-55), Davey (16-38-54), Pritchett (20-24-44), Boyer (27-16-43), Payne (13-19-32), Beasley (26-5-31), Tuaolo (12-14-26), Kopp (7-7-14), Hall (11-3-14), Devine (7-1-0), Jurkovic (4-2-0), White (3-3-6), Logan (5-0-5), Hamilton (2-1-3), Brooks (1-1-2), Parker (0-1-1) (0-1-1)

Nov. 2 Nov. 9 Nov. 16 Nov. 23 Nov. 30 Dec. 7 Dec. 14 Dec. 21	at at at at	Tenne Cincir Balti	essee as City essee nnati more England Ilo und	W, W, L, W, L, W,	30-24 24-10 17-9 26-31 29-27 20-26 20-14 20-9 17-42	27,208 70,444 70,070 55,158 63,712 73,446 41,231 40,032 74,481		
TOTAL FIR Rushing Passing Penalty 3rd Dow 3rd Dow 4th Dow 4th Dow POSSESSI TOTAL NE Average Total PL Average NET YARD Average Sacked/ Gross Ya Att./Coi Complet Had Int PUNTS/AN NET PUNTS PUNTS/AN NET PUNTS FUNBLES, TOUCHDO Rushing Passing Returns	vn: M vn Pc vn vn: M vn vn: M vn	ade/Att. lade/Att. VG. RDS Game Play SHING Game SSING Game Lost Pct. oted GE AVG. RDS	t.	822 55 33 11 11 33 22 444 33 500 666 666 11	GUARS 308 103 187 18 2/209 39,2 5/12 41.7 99:40 ,424 39.0 99.8 5,720 07.5 454 6/218 6/218 6/218 6/922 4/313 662.1 9 6/44.9 6/38.8 0/914 7/11 43 20 20 3	100 4 12: 5 33 5, 33 1 1 1, 4 4 8 3, 3, 6 6 7 3, 7 3, 9 9 9 9 9 9 9 9 9 9 9 9 9 9 9 9 9 9	0PP. 318 107 190 221 2/226 15.1 2/23 62.2 62.2 62.2 62.2 62.2 63.5 17.34 08.4 455 19.0 19.0 19.331 19.0 1	
BY PERIO Jaguars	<u>DS</u>	1 <u>1</u> 7	2 111	<u>3</u> 66	4 100	<u>0T</u>	PTS 394	

Johnson Hallock Jackson Matthews Shelton Jordan Barker Jaguars Opponents		10 4 3 1 6 1 1 454 455	34 21 14 10 4 2 0 1,720 1,734	1	3.4 5.3 4.7 10.0 0.7 2.0 0.0 3.8 3.8	25 111 133 100 2 2 0 333	t	1 0 0 0 0 0 0 20 12
RECEIVING McCardell Smith Stewart Mitchell Hallock Jackson Means Brown Jones Barlow Hall Moore Jaguars Opponents		NO 85 82 41 35 18 17 15 8 5 5 1 1 313 320	YDS 1,164 1,324 336 380 131 206 104 84 87 74 22 10 3,922 3,835	1 1 1 1 1 1 1 1	AVG 13.7 16.1 18.2 10.9 7.3 12.1 16.9 10.5 17.4 14.8 12.0 10	LG 60 75 40 33 45 21 26 29 22 10 <b>75</b>	t	TD 5 4 1 2 0 1 2 0 0 0 20 24
INTERCEPTIO Figures Hudson Thomas Davis Kopp Beasley Robinson Jaguars Opponents	<u>NS</u>	NO 5 3 2 1 1 1 1 1 1 1 4 9	YDS 48 26 34 23 9 5 0 145 184	1 2	9.6 8.7 17.0 23.0 9.0 5.0 0.0	23 23 23 23 23 9 5 0 <b>32</b> 47		TD 0 0 0 0 0 0 0 0 0 0
PUNTING Barker Jaguars Opponents	NO 66 <b>65</b> 73	<u>YDS</u> 2,964 <b>2,964</b> <b>3,060</b>	44.9	38.3 38.3 34.	8 8 <b>8 8</b>	IN 27 27 20	LG 64 <b>64</b> <b>72</b>	<u>B</u> 0 0 1

	44.9	38.8 38.8 34.4	8 <b>8</b> <b>7</b>	27 27 20	64 <b>64</b> <b>72</b>	0 0 1
36	16 4	12 <b>12</b>	AVG 11.4 11.4 8.3	5 5	2 <b>2</b>	TD 0 0 0
<u>NO</u>	<b>YDS</b>					<u>TD</u>
32	653	20	).4	38		0
10	267	26	5.7	921	t	1
10	236	23	3.6	39		0
2	17	8	.5	12		0
1	9	9	.0	9		0
1	6	6	.0	6		0
1	36	36	0.0	36		0
	2,964 2,964 3,060 NO 36 36 29 NO 32 10 10 2 1	2,964 44.9 2,964 44.9 3,060 41.9  NO FC Y 36 36 16 4 29 7 2  NO 2567 10 236 2 17 1 9 1 6	2,964 44.9 38.8 2,964 44.9 38.8 3,060 41.9 34.4 NO FC 412 36 16 412 29 7 241 NO 236 23 10 236 23 10 236 23 17 8 1 9 9 1 6 6	2,964 44.9 38.8 8 2,964 44.9 38.8 8 3,060 41.9 34.4 7  NO FC YDS 412 11.4 36 16 412 11.4 29 7 241 8.3  NO YDS 20.4 10 267 26.7 10 236 23.6 2 17 8.5 1 9 9.0 1 6 6.0	2,964         44.9         38.8         8         27           2,964         44.9         38.8         8         27           3,060         41.9         34.4         7         20           NO         FC         YDS         AVG         L         11.4         5           36         16         412         11.4         5           29         7         241         8.3         2           NO         YDS         AVG         LG         38           10         267         26.7         92         92           10         236         23.6         39           2         17         8.5         12           1         9         9.0         9           1         6         6.0         6	NO         FC         YDS         AVG         LG           32         653         20.4         38.8         8.27         64           30         60         41.9         38.8         8.27         64           33,060         41.9         38.4         7.20         72           NO         16         412         11.4         52           29         7.241         8.3         25           NO         YDS         AVG         LG           32         653         20.4         38           10         267         26.7         92t           10         236         23.6         39           2         17         8.5         12           1         9         9.0         9           1         6         6.0         6

1,233

9.0

21.3

0

1

92t

2-POINT CONVERSIONS: Jackson Jaguars 1-2, Opponents 1-6

58

## **USUAL STARTING LINEUP**

## **OFFENSE**

QB RB	Mark Brunell (14) Natrone Means (11)
	James Stewart (5)
FB	Ty Hallock (7)
WR	Keenan McCardell (16)
WR	Jimmy Smith (16)
TE	Pete Mitchell (12)
	Derek Brown (8)
ΙT	Tony Boselli (12)

Tony Boselli (12) Ben Coleman (12) LG Dave Widell (12) C Michael Cheever (4)

Rich Tylski (11) Brian DeMarco (5) Leon Searcy (16)

## **DEFENSE**

Jeff Lageman (16) Renaldo Wynn (8) Kelvin Pritchett (5)

Don Davey (10) Seth Payne (5) Clyde Simmons (13)

Kevin Hardy (11) Bryan Schwartz (16) WLB Eddie Robinson (13)

Dave Thomas (9) LCB Aaron Beasley (7)

Deon Figures (9) Dave Thomas (7)

Travis Davis (16)

Chris Hudson (16)

**CMP PASSING PCT YDS** YDS/ATT SK/YDS Brunell 435 264 60.7 3,281 7.54 18 75 33/189 91.2 Matthews 26 65.0 275 6.88 43 1/0 84.9 28 22 78.6 344 12.29 2 40 6/29 111.9 Johnson 100.0 22 Ó/0 Barker 1 22 22.0 118.8 504 313 3,922 7.78 20 9 75 40/218 92.0 Jaguars 62.1 48/331 Opponents 532

HEAD	COA	CII.	TOM	COLL	CHILIN
пг АП	1411/2	1411	1 1 1 1 1 1 1	14111	II

W, 24-23

W, 21-16

3,343

463/269

58.1 12

85/45.0

85/38.5 121/898

18/8

47

19

24

<u>3</u> 81

47 19 24 4 45/45 21/26 0 392 36 9 23 4 30/30 30/35 0 338

3,768

577/325 56.3

13

78/43.5

78/34.0

109/953

25/17

36

9

23

392

**OPPONENT** 

Kansas City

Chicago

DATE

Sept. 6

Sept. 13

Gross Yards

Att./Comp.

Completion Pct.

Had Intercepted

PUNTS/AVERAGE

NET PUNTING AVG.

PENALTIES/YARDS

Rushing

Passing

Returns **BY PERIODS** 

Jaguars

Jaguars Opponents 36

FUMBLES/BALL LOST TOUCHDOWNS

## RECORD: 11-5 (.688) vnc

AV.C

16

TD

ΝО

DIICHTNG

ATT.

55,614

69,821

## STANDINGS: 1st, AFC CENTRAL

Sept. 20 Baltimore	W, 24-10	67,069	Brunell	49	192	3.9	18	0
Sept. 27 at Tennessee	W, 27-22	34,656	Banks	26	140	5.4	51	1
Oct. 12 Miami	W, 28-21	74,051	Jones	39	121	3.1	21	0
Oct. 18 at Buffalo	L, 16-17	77,635	Shelton	30	95	3.2	16	1
Oct. 25 at Denver	L, 24-37	75,217	Quinn	11	77	7.0	17	1
Nov. 1 at Baltimore	W, 45-19	68,915	Howard	7	16	2.3	5	0
Nov. 8 Cincinnati	W, 24-11	67,040	Whitted	3	13	4.3	16	0
Nov. 15 Tampa Bay	W, 29-24	72,974	Martin	5	8	1.6	6	0
Nov. 22 at Pittsburgh	L, 15-30	59,124	Jaquars	487	2,102	4.3	77t	19
Nov. 29 at Cincinnati	W, 34-17	55,432	Opponents	450	2,000	4.4	61	9
Dec. 6 Detroit	W, 37-22	70,717			•			
Dec. 13 Tennessee	L, 13-16	65,657	RECEIVING	NO	YDS	AVG	LG	TD
Dec. 20 at Minnesota	L, 10-50	64,363	Smith	78	1,182	15.2	72t	8
Dec. 28 Pittsburgh	W, 21-3	74,143	McCardell	64	892	13.9	67t	6
Jan. 3 New England	W, 25-10	71,139	Taylor	44	421	9.6	78t	3 2
Jan. 10 at N.Y. Jets	L, 24-34	78,817	Mitchell	38	363	9.6	38	2
			Barlow	11	168	15.3	31	0
	<b>JAGUARS</b>	OPP.	Shelton	10	79	7.9	19	0
TOTAL FIRST DOWNS	287	309	Jones	8	90	11.3	31t	4
Rushing	111	108	Stewart	6	42	7.0	19	1
Passing	153	178	Banks	4	20	5.0	10	0
Penalty	23	23	Whitted	2	61	30.5	55	0
3rd Down: Made/Att	94/220	81/222	Jones	1	9	9.0	9	0
3rd Down Pct.	42.7	36.5	Moore	1	9	9.0	9	0
4th Down: Made/Att	4/8	10/20	Crockett	1	4	4.0	4	0
4th Down Pct.	50.0	50.0	Howard	1	3	3.0	3	0
POSSESSION AVG.	28:59	31:01	Jaguars	269	3,343	12.4	78t	24
TOTAL NET YARDS	5,214	5,559	Opponents	325	3,768	11.6	79t	23
Avg. Per Game	325.9	347.4						
Total Plays	989	1,057	INTERCEPTIONS	<u>NO</u>	<u>YDS</u>	<u>AVG</u>	<u>LG</u>	<u>TD</u>
Avg. Per Play	5.3	5.3	Beasley	3	35	11.7	34	0
NET YARDS RUSHING	2,102	2,000	Hudson	3	10	3.3	8	0
Avg. Per Game	131.4	125.0	Hardy	2	40	20.0	24	0
Total Rushes	487	450	Davis	2	34	17.0	34	0
NET YARDS PASSING	3,112	3,559	Devine	1	0	0.0	0	0
Avg. Per Game	194.5	222.4	Figures	1	0	0.0	0	0
Sacked/Yards Lost	39/231	30/209	Thomas	1	0	0.0	0	0

<u>FGS</u>	<u>1-19</u>	20-29	<u>30-39</u>	<u>40-49</u>	<u>50+</u>
Hollis	1/1	8/10	8/9	4/5	0/1
Jaguars	1/1	8/10	8/9	4/5	0/1
Opponents	1/1	7/7	12/12	7/11	3/4
• •	,	,	•	•	,

**Hollis:** (23G) (37N, 21N) (34G, 25B) (18G, 36G) (45N) (35G, 23G, 27G) (45G, 51N) (33G) (39G) (31G, 27G, 34G) () (23G, 47G) (44G, 43G, 30G) (21G, 29G) (25G) ()

**Opponents:** (45G, 35G, 42N, 19G) (36G, 43G, 29G) (25G) (34G, 32G, 32G) (54N) (24G) (31G, 63G, 32G) () (50G) (34G) (38G, 29G, 41G) (42N, 30G) (47N, 34G, 24G, 45G) (28G, 30G, 41G) (48G, 53G, 44G) (47N, 24G)

SACKS: Smeenge 7.5, Paup 6.5, Brackens 3.5, Pritchett 3.0, White 3.0, Smith 2.0, Hardy 1.5, Boyer 1.0, Wynn 1.0, Davis 0.5, Jurkovic 0.5 Jaguars 30, Opponents 39

TACKLES (Solo-Assists-Total): Hardy (100-86-186), Schwartz (49-64-113), Paup (56-50-106), Darius (61-44-105), Beasley (70-16-86), Thomas (51-18-69), Smeenge (24-42-66), T. Davis (44-20-64), Hudson (44-20-64), Jurkovic (23-38-61), Wynn (25-33-58), McManus (17-32-49), Brackens (26-22-48), Figures (37-9-46), White (18-20-38), Pritchett (23-14-37), Logan (16-13-29), Boyer (11-15-26), F. Smith (9-17-26), Curry (4-11-15), Payne (5-8-13), Mason (5-4-9), Hamilton (2-3-5), Settles (3-1-4), McElmurry (2-1-3), Threats (1-1-2), Devine (1-0-1)

## **USUAL STARTING LINEUP**

## **OFFENSE**

QB	Mark Brunell (14)
RB	Fred Taylor (12)
FB	Daimon Shelton (8)
WR	Keenan McCardell (15)
WR	Jimmy Smith (15)`´
TE	Pete Mitchell (16)
	Damon Jones (7)
LT	Tony Boselli (15)
LG	Ben Coleman (15)
C	Quentin Neujahr (16)
RG	Brian DeMarco (8)
	Rich Tylski (7)
RT	Leon Šearcy (15)

## **DEFENSE**

LŁ	Joel Smeenge (14)
LT	John Jurkovic (9)
	Kelvin Pritchett (5)
RT	John Jurkovic (7)
	Kelvin Pritchett (4)
	Renaldo Wynn (4)
RE	Tony Brackens (8)
	Renaldo Wynn (7)
SLB	Bryce Paup (16)
MLB	Bryan Schwartz (12)
	Tom McManus (4)
WLB	Kevin Hardy (16)
LCB	Aaron Beasley (15)
RCB	Dave Thomas (12)
	Deon Figures (4)
LS	Donovin Darius (13)
RS	Chris Hudson (13)
I/O	Cillis Huusuli (13)

Opponents		42	13	8	53	105	ŏ	338
<b>SCORING</b>	TD	<u>RU</u>	<u>PA</u>	<u>RT</u>	PAT	FG		<u>TP</u>
Hollis	0	0	0	0	45/4	$5 \ 21/2$	26 0	108
Taylor	17	14	3	0			0	102
Smith	8	0	8	0			0	48
McCardell	6	0	6	0			0	38
Jones	4	0	4	0			0	24
Stewart	3	2	1	0			0	18
Mitchell	2	0	2	0			0	12
Banks	1	1	0	0			0	6
Barlow	1	0	0	1			0	6
Beasley	1	0	0	1			0	6
Darius	1	0	0	1			0	6
Quinn	1	1	0	0			0	6
Shelton	1	1	0	0			0	6
Whitted	1	0	0	1			0	6

 $\frac{1}{100}$   $\frac{2}{127}$ 

RUSHING Taylor Stewart Brunell Banks Jones Shelton Quinn Howard Whitted Martin Jaguars Opponents	NO 264 53 49 26 39 30 11 7 3 5 487 450	YDS 1,223 217 192 140 121 95 77 16 13 8 2,102 2,000	AVG 4.6 4.1 3.9 5.4 3.1 3.2 7.0 2.3 4.3 1.6 4.3 4.4	21 16 177t 30 18 51 21 16 17 5 16 6 77t 61	TD 14 2 0 1 0 1 1 0 0 0 1 9
RECEIVING Smith McCardell Taylor Mitchell Barlow Shelton Jones Stewart Banks Whitted Jones Moore Crockett Howard Jaguars Opponents	NO 78 64 44 38 11 10 8 6 4 2 1 1 1 2 6 3 25	YDS 1,182 892 421 363 168 79 90 42 20 61 9 9 4 3 3,343 3,768	AVG 15.2 13.9 9.6 9.6 15.3 7.9 11.3 7.0 5.0 30.5 9.0 4.0 3.0 12.4 11.6	26 72t 67t 78t 38 31 19 31t 19 10 55 9 9 4 3 78t 79t	TD 8 6 3 2 0 0 4 1 0 0 0 0 0 24 23
INTERCEPTIONS Beasley Hudson Hardy Davis Devine Figures Thomas Jaguars Opponents	NO 3 3 2 2 1 1 1 1 13 12	YDS 35 10 40 34 0 0 0 119 216	AVG 11.7 3.3 20.0 17.0 0.0 0.0 9.2 18.0	LG 34 8 24 34 0 0 0 34 78t	TD 0 0 0 0 0 0 0 0 0 0 0
PUNTING 85 Barker 85 Jaguars 85 Opponents 78	3,824 <b>3,824</b>	45.0	NET TB 38.5 11 38.5 11 34.0 8	IN LG 28 65 28 65 17 67	<u>B</u> 0 0
PUNT RET. Barlow Logan Jaguars Opponents	NO 43 2 45 40	14 5 0 2 14 5	DS     AVG       55     12.9       26     13.0       81     12.9       32     8.3	<u>LG</u> 85t 17 <b>85t</b> <b>25</b>	TD 1 0 1 0
KICKOFF RET. Barlow Logan Banks Jones Mitchell Fordham Jones McCardell Sadowski Moore Jaguars Opponents	NO 30 18 5 2 2 1 1 1 0 61 76	YDS 747 414 133 -1 27 0 21 15 0 10 1,366 1,858	AVG 24.9 23.0 26.6 5 13.5 0.0 21.0 15.0 0.0  22.4 24.4	EG 91 53 65 0 14 0 21 15 0 10 91 88t	TD 0 0 0 0 0 0 0 0 0 0 0 0 0

<u>YDS</u> YDS/ATT SK/YDS Brunell 354 208 58.8 2,601 78t 28/172 7.35 64 34 53.1 387 6.05 3 9/49 62.4 Martin 45 27 60.0 355 7.89 0 67t 2/10 99.8 **Jaguars** 269 58.1 78t 39/231 Opponents 577 30/209

2-POINT CONVERSIONS: McCardell Jaguars 1-2, Opponents 1-6

## **HEAD COACH: TOM COUGHLIN**

## RECORD: 14-2 (.688)

## STANDINGS: 1st, AFC CENTRAL

RUSHING J. Stewart Taylor Brunell	<u>N0</u> 249 159 47	<u>YDS</u> 931 732 208	AVG 3.7 4.6 4.4	<u>LG</u> 44t 52 15	TD 13 6 1	FGS Hollis Jaguars Opponents	1-19 0/0 0/0 0/0	20-29 12/13 12/13 3/3	30-39 8/9 8/9 5/6	40-49 10/15 10/15 8/8	50+ 1/1 1/1 1/1
Banks	23	82	3.6	21	0						
Howard	13	55	4.2	22	0	Hollis: (41G,	32G,50G	,42G) (36	5G,40G,31	1G,49N)	(42G)
Mack	7	40	5.7	19	0	(27G,41G) (3	2G,44G,	21G) (20	G,36G,24	G) (43G	,21G)
Fiedler	13	26	2.0	15	0	(27G,48B,240	i,34G)	(28G,28G)	,41N)	(45G,32G	) ()
Whitted	1	9	9.0	9	0	(25G,32G) (49	G,23G) (	49N,41G,	48N) () (	34N,27G,	28N)´

**Opponents:** (42G) () (44G,48G) (48G) (33G,42G) () (29G) () (23G) (52G,39N) (46G,31G,33G) (40G,38G) (40G) () (30G,20G) ()

**SACKS:** Brackens 12.0, Hardy 10.5, Walker 10.0, Smeenge 5.0, Boyer 4.0, Lake 3.5, L. Smith 3.0, Marts 2.0, Beasley 1.5, Payne 1.5, Wynn 1.5, Paup 1.0, Curry 0.5 Jaguars 57, Opponents 36

TACKLES (Solo-Assists-Total): Hardy (87-66-153), Darius (68-47-115), Marts (66-46-112), Bryant (64-14-78), Brackens (47-29-76), Lake (56-15-71), Walker (34-37-71), Beasley (55-12-67), Payne (20-40-60), Smeenge (28-28-56), Paup (23-29-52), Boyer (23-20-43), Wynn (9-28-37), McElmurry (21-7-28), L. Smith (10-14-24), Thomas (12-3-15), Curry (4-6-10), McManus (5-4-9), Leroy (2-6-8), R. Stewart (3-5-8), Ulpshaw (4-4-8) Leroy (2-6-8), R. Stewart (3-5-8), Upshaw (4-4-8), Schwartz (3-3-6)

DATE		OPPONENT	RESULT	ATT.
Sept. 12		San Francisco	W, 41-3	68,678
Sept. 19	at	Carolina	W, 22-20	64,261
Sept. 26		Tennessee	L, 19-20	61,502
Oct. 3	at	Pittsburgh	W, 17-3	57,308
Oct. 11	at	N.Y. Jets	W, 16-6	78,216
Oct. 17		Cleveland	W, 24-7	62,047
Oct. 31	at	Cincinnati	W, 41-10	49,138
Nov. 7	at	Atlanta	W, 30-7	68,466
Nov. 14		Baltimore	W, 6-3	67,391
Nov. 21		New Orleans	W, 41-23	69,772
Nov. 28	at	Baltimore	W, 30-23	68,428
Dec. 2		Pittsburgh	W, 20-6	68,806
Dec. 13		Denver	W, 27-24	71,357
Dec. 19	at	Cleveland	W, 24-14	72,038
Dec. 26	at	Tennessee	L, 14-41	66,641
Jan. 2		Cincinnati	W, 24-7	70,532
Jan. 15		Miami	W, 62-7	75,173
Jan. 23		Tennessee	L, 14-33	75,206
			JAGUARS	OPP.
TOTAL FIR	RST D	OWNS	331	248
Rushing			116	72
Passing	'		194	159
Donalty			21	17

Juli. 23	Tellilessee	L, 14-33	75,200
TOTAL FIRST	T DOWNS	JAGUARS 331	<u>OPP.</u> 248
Rushing		116	72
Passing		194	159
Penalty		21	17
	: Made/Att	92/230	72/215
3rd Down		40.0	33.5
	: Made/Att	5/10	5/20
4th Down		50.0	25.0
POSSESSION		31:57	28:03
TOTAL NET '		5,586	4,334
Avg. Per (		349.1	270.9
Total Play		1,085	951
Avg. Per F		5.1	4.6
NET YARDS		2,091	1,444
Avg. Per (		130.7	90.3
Total Rush		514	373
NET YARDS	PASSING	3,495	2,890
Avg. Per (		218.4	180.6
Sacked/Ya	ırds Lost	36/221	57/373
Gross Yard		3,716	3,263
Att./Comp		535/320	521/291
Completio		59.8	55.9
Had Inter	cepted	11	19
PUNTS/AVE		78/41.8	96/41.4
NET PUNTIN		78/36.9	96/34.5
PENALTIES/		90/755	93/728
FUMBLES/B		18/7	31/11
TOUCHDOW	NS	42	24

TOUCHDOWNS Rushing

Passing

Returns **BY PERIODS** 

BY PERIODS Jaguars Opponents	<u>1</u> 61 44		2 109 81		3 103 40	<u>4</u> 123 52	0T 0 0	PTS 396 217	
SCORING	<u>TD</u>	RU	<u>PA</u>	RT	<u>PAT</u>	FG	<u>S</u>	<u>TP</u>	
Hollis	0	0	0	0	37/37	31/3		130	
J. Stewart	13	13	0	0			0	78	
J. Smith	6	0	6	0			0	38	
F. Taylor	6	6	0	0			0	36	
McCardell	5	0	5	0			0	32	
Jones	4	0	4	0			0	24	
Beasley	2	0	0	2			0	12	
Brady	1	0	1	0			0	8	
Brunell	1	1	0	0			0	8	
Barlow	1	0	0	1			0	6	
Brackens	1	0	0	1			0	6	
Craft	1	0	0	1			0	6	
Whitted	1	0	0	1			0	6	
Team	0	0	0	0			2	4	
Smeenge	0	0	0	0			1	2	
Jaguars	42	20	16	6	37/37	31/3		396	
Opponents	24	6	18	Ö	22/22	17/1		217	

20

16

6

18

Taylor Brunell Banks Howard Mack Fiedler Whitted Barker Shelton Jaguars Opponents	:	159 47 23 13 7 13 1 1 1 514		732 208 82 55 40 26 9 6 2 2,09	1	44 44 33 44 55 22 96 62 4		5 1! 2: 2: 1! 9 6 2 <b>5</b> :	2 5 1 2 9 5 5	6 1 0 0 0 0 0 0 0 0 <b>20</b>
RECEIVING J. Smith McCardell Brady J. Stewart Jones Barlow Banks Shelton Taylor Howard Wiegert Jaguars Opponents	3	NO 116 78 32 21 19 16 14 12 10 1 1 320 291	:	YDS 1,63 891 346 108 221 202 137 87 83 8 -3 3,71	6 	14 10 55 11 12 9 77 8 8 8 -3	VG 4.1 1.4 0.8 3.1 1.6 2.6 1.8 3.3 3.0 3.0 1.6	65 65 66 65 65	2 2 2 2 2 2 2 2 2 2 2 2 2 2 2 2 2 2 2 2	TD 6 5 1 0 4 0 0 0 0 0 16 18
INTERCEPTION Beasley Darius Thomas Brackens Bryant McElmurry Marts Boyer Jaguars Opponents		NO 6 4 2 2 2 1 1 1 19 11		YDS 200 37 36 16 0 26 10 5 330 149	)	3: 9 18 8 0 2: 10 5	VG 3.3 8.0 8.0 9.0 6.0 9.0 7.4 3.5	29 30 16 0 20 10 5 <b>93</b>	it 9 5 6 5 7 7	TD 2 0 0 1 0 0 0 0 0 0 0
Barker Jaguars	78	YDS 3,260 <b>3,26</b> 0 <b>3,97</b> 0	) )	41.8 41.8 41.8 41.4	3	NET 36.9 <b>36.9</b> <b>34.5</b>	6 <b>6</b>	32 <b>32</b>	<u>LG</u> 83 <b>83</b> <b>75</b>	B 0 0 1
PUNT RET. Barlow McCardell Logan Jaguars Opponents	3	10 88 6 1 55	1: 4: 0 2: 1:	7 ) 1	4	DS 14 1 7 62 59	10.9 6.8 7.0 10.3 7.0	3 7	LG 74t 19 7 7 74t 36	TD 1 0 0 1 0

KICKOFF RET. Barlow Whitted Mack Banks Jackson McCardell Chamblin Logan Shelton Jones	NO	YDS	AVG	LG	TD
	19	396	20.8	56	0
	8	187	23.4	98t	1
	6	112	18.7	32	0
	5	78	15.6	20	0
	3	58	19.3	23	0
	2	19	9.5	10	0
	1	6	6.0	6	0
	1	25	25.0	25	0
	1	0	0.0	0	0
	_	ū	19.2 23.0	98t 66	•

2-POINT CONVERSIONS: Brady, Brunell, McCardell, Smith Jaguars 4-5, Opponents 0-2

## **USUAL STARTING LINEUP**

## **OFFENSE**

QB	Mark Brunell (15)
RB	Fred Taylor (9)
	James Štewart (7)
FB	Daimon Shelton (9)
WR	Keenan McCardell (15)
WR	Jimmy Smith (16)`
TE	Kyle Brady (12)
	Damon Jones (8)
LT	Tony Boselli (16)
LG	Ben Coleman (12)
C	John Wade (16)
RG	Zach Wiegert (12)
	Rich Tylski (8) ´
RT	Leon Šearcy (16)

## **DEFENSE**

LE	Renaldo Wynn (10)
	Joel Smeenge (7)
LT	Gary Walker (16)
RT	Seth Payne (16)
RE	Tony Brackens (15)
SLB	Bryce Paup (14)
MLB	Lonnie Marts (16)
WLB	Kevin Hardy (16)
LCB	Fernando Bryant (16)
RCB	Aaron Beasley (16)
SS	Donovin Darius (16)
FS	Carnell Lake (16)

**PASSING PCT YDS** YDS/ATT <u>LG</u> 259 58.7 3,060 6.94 62 29/174 82.0 Brunell Fiedler 94 61 64.9 656 6.98 2 25t 7/47 83.5 Jaguars 320 3,716 6.95 36/221 Opponents 521

## **HEAD COACH: TOM COUGHLIN**

Lindsey

Whitted

Brunell

Howard

Mack

Stith

Soward

Jaguars

Opponents 39

A. Johnson

## RECORD: 7-9 (.438)

## STANDINGS: 4th, AFC CENTRAL

DATE Sept. 3 Sept. 10 Sept. 17 Sept. 25 Oct. 1 Oct. 8 Oct. 16 Oct. 22 Oct. 29 Nov. 12 Nov. 19 Nov. 26 Dec. 3 Dec. 10 Dec. 17	at at at at at at	OPPO Cleve Balti Cinci India Pitts Balti Tenn Wash Dalla Seatt Pitts Tenn Cleve Arizo Cinci	eland more innat inapo burgh more essee ingto is ile burg essee eland	ti olis n e on h e	W, L, W, L, L, L, W, 23 L, W, W, W,	27-7 36-39 13-0 14-43 13-24 10-15 13-27 16-35 -17 (01 21-28 34-24 16-13 48-0 44-10	72 64 45 66 66 67 67 68 50 65 50 55	ATT. 2,418 8,843 5,653 6,816 4,351 5,194 8,498 9,061 3,554 8,063 0,925 5,454 1,262 1,262	RUSHING F. Taylor Brunell Mack A. Johnson Stith Howard Soward J. Williams Shelton Dukes Quinn Martin Jaguars Opponents		NO 292 48 54 28 20 21 3 2 2 2 2 7 481 436	YDS 1,399 2366 1455 112 55 52 28 8 3 2 6 2,03 1,68	9 4 4 2 2 4 2 2 9 4 1 1 1 1 2 4	VG .8 .9 .7 .0 .8 .5 .3 .0 .5 .0 .9 .2	LG 71 16 14 19 12 9t 20 4 2 -1 2 <b>71</b>		TD 12 2 1 1 1 1 0 0 0 0 0 18 14
TOTAL FIRST DOWNS Rushing Passing Penalty Third Down: Made /Att. Third Down Pct. Fourth Down Pct. Fourth Down Pct. FOURTH DOWN PCT. TOTAL NET YARDS Average per Game				100 3 5 3	25-28 GUARS 318 109 193 16 00/235 42.6 6/14 85.7 1:32 ,690 55.6	74 3 4 5 28 4,	77,924 RECEIVING McCardell J. Smith Brady F. Taylor Soward Whitted 74/203 A. Johnson 36.5 Shelton Howard Barlow Jones 4,845 Jaguars 302.8 Opponent:			94 91 64 36 14 13 12 4 3 1 1 333 258	YDS 1,20 1,21 729 240 154 137 153 48 26 28 12 3,94 3,40	7 12 3 13 11 6 6 11 12 12 8 28 12 7 11	VG 2.8 3.3 1.4 .7 1.0 0.5 2.8 2.0 .7 3.0 2.0 1.9	LG 674 65 36 19 45 374 48 16 13 28 12 674	t t	5 8 3 2 1 3 0 0 0 0 2 2 23	
Total Plays Average Per Play NET YARDS RUSHING Average per Game Total Rushes NET YARDS PASSING Average per Game Sacked/Yards Lost Gross Yards Attempts/Completions Completion Pct. Had Intercepted PUNTS/AVERAGE NET PUNTING AVERAGE PENALTIES/YARDS FUMBLES/BALLS LOST			2 1 3 5 5 4 7 79 95	,080 5.3 ,032 27.0 481 ,658 28.6 4/289 ,947 5/333 51.1 15 /41.9 /34.3 4/703	1, 1, 1, 3, 1, 40 3, 45 5 90, 90, 96	934 5.2 685 685 95.3 436 160 97.5 /247 ,407 8/258 6.3 12 /42.5 /37.0 /814	INTERCEPTI R. Stewart Darius Logan Beasley Boyer Nickerson Brackens Bryant Hardy Jaguars Opponents PUNTING Barker	<u>N0</u> 76	NO 2 2 2 1 1 1 1 1 1 1 1 1 1 1 1 1 1 1 1		18 13 7 39 12 10 7 0 0 12 13 NET	VG 3.5 3.0 .0 9.0 2.0 0.0 .0 .0 2.1 3.5	LG 24 21 14 39 12 10 7 0 0 <b>39</b> 43	<u>LG</u> 65	TD 0 0 0 0 0 0 0 0 0 0 0 0 0 0 0		
Rushing Passing Returns  BY PERIO Jaguars Opponent  SCORING Hollis F. Taylor	WNS  DS  as 1	1 69 59 59 0 0	2 14 88 <u>PA</u> 0 2	2 3 RT 0 0	3 74 61 PA1 33/3	40 18 22 0 4 76 119	0T 6 0 26 0	39 14 23 2 PTS 367 327 TP 105 84	Lindsey Jaguars Opponents PUNT RET. Barlow Soward McCardell Jaguars Opponents KICKOFF RE	3 79 90	3,822 <u>NO</u> 29 14 3 46 38 <u>NO</u>	39.0 1 41.9 2 42.5 FC 14 5 0 19 7	34.3 37.0 YDS 200 108 25 333 478	8 6.9 7.7 8.3 <b>7.2</b> 12.6	2 1 2 2 8 LG		0 0 1 <u>TD</u> 0 0 0 0 1
J. Smith McCardell Brady Lindsey		8 0 5 0 3 0	8 5 3 0	0 0 0	5/5	5 5/	0 0 0 7 0	48 30 20 20	Stith Barlow Mack Soward		33 11 6 4	785 224 104 93	20	3.8 ).4 7.3	47 27 35 28		0 0 0

0

0

0 6

0 6

0

1 327

18

12

6

6

367

5/7 0 20

38/38 29/33 0

36/36 17/24

Soward

Whitted

Fordham

Jaguars

Lerov

J. Williams

**Opponents** 

FGS	1-19	20-29	30-39	40-49	<u>50+</u>
Hollis	0/0	6/7	8/8	7/8	3/3
Lindsey	2/2	0/0	1/3	2/2	0/0
Jaguars	2/2	6/7	9/11	9/10	3/3
Opponents	2/2	6/7	4/5	5/10	0/0
Opponents	2/2	6//	4/5	5/10	0/0

Hollis: (50G,25G) (36G, 45G, 48G, 34G, 48G) () () () () (23G, 45G) (23G,33G, 51G) (42G, 49B) () (36G, 33G) (27G, 20G, 38G) (40G, 24G) (36G, 50G, 40G) (28N) (36G) Lindsey: (30G, 33N, 19G) () (19G, 48G) (49G, 31N)

**Opponents:** () (44G) (44N, 47N) (41G, 22G) (19G) (47G, 32G, 43G, 21G, 24G) (26G, 44N, 28G) () (19G) () (40G, 42N) (30G, 38G, 28Ń) () (47N, 32G) (27G) (39N)

SACKS: Brackens 7.5, Smeenge 6.0, Beasley 5.0, Walker 5.0, Boyer 3.5, Wynn 3.5, Hardy 3.0, Payne 2.0, Darius 1.0, Logan 1.0, Nickerson 1.0, Spicer 1.0, Meier 0.5 Jaguars 40, Opponents 54

TACKLES (Solo-Assists-Total): Hardy (88-61-149), Darius (80-32-112), Slaughter (45-63-108), Brackens (47-31-78), Nickerson (34-41-75), Payne (32-42-74), Walker (30-38-68), Logan (50-11-61), Bryant (42-15-57), Wynn (26-29-55), Beasley (45-8-53), Boyer (21-24-45), R. Stewart (28-11-39), Smeenge (13-18-31), L. Smith (11-19-30), Craft (24-5-29), Storz (10-15-25), K. Thomas (17-3-20), Meier (11-6-17), Marts (5-9-14), Leroy (5-8-13), Clark (3-3-6), Spicer (2-2-4), Swift (0-1-1)

## **USUAL STARTING LINEUP**

## **OFFENSE**

QB RB	Mark Brunell (16) Fred Taylor (13)
FB	Daimon Shelton (9)
WR	Keenan McCardell (16)
WR	Jimmy Smith (14)
TE	Kyle Brady (16)
LT	Tony Boselli (16)
LG	Brad Meester (16)
C	Jeff Smith (12)
RG	Brenden Stài (16)
RT	Zach Wiegert (8)
	Todd Fordham (8)

## **DEFENSE** Renaldo Wynn (14)

LL	Kenatuo wynn (14)
LT	Gary Walker (14)
RT	Seth Payne (16)
RE	Tony Brackens (16)
SLB	Kevin Hardy (6)
	Lonnie Marts (2)
MLB	T.J. Slaughter (7)
	Hardy Nickerson (4)
WLB	Kevin Hardy (10)
	Brant Boyer (4)
LCB	Fernando Bryant (14)
RCB	Aaron Beasley (14)
SS	Donovin Darius (16)
FS	Rayna Stewart (9)
	Mike Logan (7) ´

**PASSING CMP** PCT YDS YDS/ATT INT LG SK/YDS RTG 54/289 0/0 512 20 67t 311 60.7 3,640 7.1 14 84.0 Brunell 33 22 66.7 307 9.30 65t 104.0 Martin 333 22 54/289 545 61.1 3,947 7.24 15 67t 85.2 Jaguars 40/247 Opponents 458 258 56.3 3,407 7.44 12 77t

93

67

50

0

0

1,323

1,523

62

2-POINT CONVERSIONS: Brady

Jaguars 1-1, Opponents 2-3

23.3

16.8

25.0

0.0

0.0

21.3

20.9

0

0

0

0

0

0

0

47

5/5

0 0

0 0

0

0

1 0 0

0

40 18 22 0

14 23 2

## **HEAD COACH: TOM COUGHLIN**

DATE Sept. 9 Sept. 23 Sept. 30 Oct. 7	-1	OPPONENT Pittsburgh Tennessee Cleveland • Seattle	RESULT W, 21-3 W, 13-6 L, 14-23	<u>ATT.</u> 63,785 65,994 57,875
Oct. 18	at	Buffalo •	L, 15-24 L, 10-13	54,524 58,893
Oct. 28	at	Baltimore	L, 17-18	69,439
Nov. 4	at	Tennessee	L, 24-28	68,798
Nov. 11		Cincinnati	W, 30-13	57,161
Nov. 18	at	Pittsburgh	L, 7-20	62,644
Nov. 25		Baltimore	L, 21-24	53,530
Dec. 3		Green Bay	L, 21-28	66,908
Dec. 9	at	Cincinnati	W, 14-10	44,920
Dec. 16	at	Cleveland	W, 15-10	72,818
<b>Dec. 23</b> Dec. 30	at	Minnesota Kansas City •	<b>W, 33-3</b> L, 26-30	<b>64,150</b> 59,396
Jan. 6	at	Chicago	L, 13-33	66,944

### TV blackout

TOTAL FIRST DOWNS Rushing Passing Penalty Third Down: Made /Att. Third Down Pct. Fourth Down Pct. Fourth Down Pct. POSSESSION AVG. TOTAL NET YARDS Average per Game Total Plays Average Per Play NET YARDS RUSHING Average per Game Total Rushes NET YARDS PASSING Average per Game Sacked/Yards Lost Gross Yards Attempts/Completions Completion Pct. Had Intercepted PUNTS/AVERAGE NET PUNTING AVERAGE PENALTIES/YARDS FUMBLES/BALLS LOST TOUCHDOWNS Rushing			3AGUA 289 85 181 23 70/19 35,4 25,0 28:0 4,84 302. 969 5.0 1,60 1,60 3,72 3,24 202. 63/4;3,67 534/3 60.1 14 82/43 82/3;3 97/7;29/1 34 11 20 3	98 884 4 2 2 2 2 2 1 1 1 3 3 6 8 8 3 6 8 8 1 1 0 9 2 1 3 6 1 1 0 9 2 1 3 1 0 1 0 9 2 1 3 1 0 1 0 9 2 1 3 1 0 1 0 9 2 1 3 1 0 1 0 1 0 1 0 1 0 1 0 1 0 1 0 1 0	OPP. 300 89 193 18 87/227 38.3 5/18 27.8 31:59 5,070 316.9 1,056 4.8 1,611 100.7 469 3,459 216.2 43/298 3,757 544/354 65.1 12 83/40.5 83.35.0 96/834 28/12 30 15 13	
BY PERIODS Jaguars Opponents	<u>1</u> 49 43	<u>2</u> 83 89	90 7	4 <u>0T</u> 72 0 79 0	PTS 294 286	
SCORING Hollis Mack J. Smith McCardell Joseph Brady Battles Beasley Brunell D. Jones Moreau Brackens Holmes Jaguars Opponents	TD RU 0 0 10 9 8 0 6 0 3 0 2 0 1 0 1 1 0 0 1 1 1 0 0 0 34 11 30 15	PA RT 0 0 0 1 0 8 0 6 0 2 1 2 0 0 1 0 1 0 0 1 0 0 0 0 0 0 0 0 0 20 3 13 2	PAT 29/31 1/1 30/32 28/28	0/0 18/28	S TP 0 83 0 60 0 48 0 38 0 12 0 6 0 6 0 6 0 6 0 6 0 6 2 2 94 0 286	

## RECORD- 6-10 (375)

	KŁl	JUKU:	P-10	(.37	(5)			
RUSHING Mack Joseph Brunell Taylor Quinn Moreau Gibson Whitted Hanson Smith Jaguars Opponents		NO 213 68 39 30 8 8 2 1 2 1 372 469	YDS 877 294 224 116 42 27 19 4 0 -3 1,600 1,611		1 3 7 9 3 4 5 0 0 .0	LG 54 27 38 24 27 14 18 4 0 -3 54		TD 9 0 1 0 0 1 0 0 1 1 1 1 1 1 1 1 1 1 1 1 1
RECEIVING Smith McCardell Brady Mack Dawkins Joseph Jones Washington Whitted Gibson F. Taylor Jaguars Opponents		NO 112 93 36 23 20 18 8 5 2 2 2 321 354	YDS 1,373 1,110 386 165 234 183 140 36 17 13 13 3,670 3,757	11 10 7. 11 10 17 7. 8. 6. 6.	.3 .9 .7 2 .7 .2 .5 5 5	LG 35t 45 20t 25 28 29t 40 12 10 9 11 45	t	TD 8 6 2 1 0 2 1 0 0 0 0 20 13
INTERCEPTIC Nickerson Beasley Battles Craft Darius McCree Jaguars Opponents	<u>ONS</u>	NO 3 3 2 2 1 1 1 12 14	YDS 4 0 26 4 39 10 83 299	AV 1. 0. 13 2. 39 10 6. 21	3 0 .0 0 .0 .0	2 0 26 4 39 10 39		TD 0 0 0 0 0 0 0 0
PUNTING Hanson Jaguars Opponents	NO 82 82 83	YDS 3,577 <b>3,577</b> <b>3,35</b> 9	43.6	NET 37.1 37.1 35.0	TB 12 12 12 6	IN 24 24 31	<u>LG</u> 59 <b>59</b> <b>68</b>	<u>B</u> 0 0 0
PUNT RET. Gibson Jaguars Opponents		NO 38 38 38 38	22 22	<u>/DS</u> 333 <b>333</b> 2 <b>95</b>	AVG 8.8 <b>8.8</b> <b>7.8</b>	2	. <u>G</u> !4 !4 :3	TD 0 0 0
KICKOFF RET Gibson Joseph Ross Mack Meier Boyd Price Spicer Jaguars Opponents		NO 26 17 8 2 2 1 1 1 58 65	YDS 511 428 150 49 14 0 4 8 1,164 1,266	19	.7 .2 .8 .5 0 0 0	LG 35 951 26 31 8 0 4 8 951 49	t t	TD 0 1 0 0 0 0 0 0 0 1 0
2-POINT CONVERSIONS: McCardell								

## 2-POINT CONVERSIONS: McCardell Jaguars 1-2, Opponents 0-2

## STANDINGS: 5th, AFC CENTRAL

FGS	1-19	20-29	30-39	40-49	50+
Hollis	0/0	4/5	8/11	6/11	0/1
Jaguars	0/0	4/5	8/11	6/11	0/1
Opponents	0/0	11/12	4/5	10/15	1/3

Hollis: (22N) (35G, 37N, 39G) (42N) (32G, 48G 52N 48G) (41G) (40G) (38G) () (47N) (38N) (34G, 30G, 42N) (44N) (43G, 46G, 37G) (39G, 23G 21G, 21G) (28G, 42N) (36B)

**Opponents:** (41G) (47N, 22G, 43G) (35G, 28G, 30G) (40N, 25G) (41N, 39N, 30G, 46G) (49G, 28G) (51N, 46N) (26G, 52G) (48G, 28G) (41G, 41N) (52N, 29B) (47G) (29G) (32G) (47G, 40G, 29G) (47G, 23G, 25G, 22G)

SACKS: Brackens 11.0, Walker 7.5, Hardy 5.5, Payne 5.0, Wynn 5.0, K. Thomas 3.0, Spicer 2.0, Battles 1.0, McCree 1.0, Slaughter 1.0, Westmoreland 1.0 Jaguars 43, Opponents 63

TACKLES (Solo-Assists-Total): Nickerson (102-128-230), Darius (74-25-99), Hardy (61-37-98), Slaughter (50-42-92), Payne (46-40-86), Wynn (40-35-75), Walker (42-31-73), Brackens (41-30-71), Battles (50-14-64), Stroud (24-38-62), McCree (36-22-58), Bryant (50-6-56), Craft (48-8-56), Clark (20-28-48), K. Thomas (42-5-47), E. Thomas (15-29-44), Beasley (36-6-42), Spicer (22-19-41), Westmoreland (17-19-36), Meier (12-9-21), Posey (5-8-13), Tuipala (7-5-12), Wheeler (10-1-11), L. Smith (3-5-8), Boyd (2-2-4)

## USUAL STARTING LINEUP

## **OFFENSE**

QB	Mark Brunell (15)
RB	Stacey Mack (11)
FB	Patrick Washington (
WR	Keenan McCardell (16
WR	Jimmy Smith (16)
TE	Kyle Brady (16)
LT	Todd Fordham (12)
	Tony Boselli (3)
LG	Brad Meester (16)
C	Jeff Smith (16)
RG	Zach Wiegert (16)
RT	Maurice Williams (16)

## DEFENSE

LE LT RT RE SLB	Renaldo Wynn (16) Gary Walker (16) Seth Payne (16) Tony Brackens (12) Kevin Hardy (9)
MLB	Jeff Posey (5)
	Hardy Nickerson (14)
WLB	T.J. Slaughter (6)
	Edward Thomas (4)
LCB	Fernando Bryant (9)
	Jason Craft (4) `´
RCB	Aaron Beasley (12)
SS	Donovin Darius (11)
	Ainsley Battles (5)
FS	Marlon McCree (10)
13	
	Ainsley Battles (6)

**PASSING PCT** <u>YDS</u> YDS/ATT Brunell 289 61.1 3,309 7.00 19 13 44 57/387 84.1 61 32 52.5 361 5.92 45 6/43 69.1 534 321 60.1 3,670 6.87 20 14 45 63/430 82.4 Jaguars Opponents 544 6.91

#### **HEAD COACH: TOM COUGHLIN**

,670 ,005
,804
,173
,721
,337
,665
,711
,204
,260
,267
<b>,092</b> ,033 ,755

#### • TV blackout

• IV blac	kout	
TOTAL FIRST DOWNS Rushing Passing Penalty Third Down: Made /Att. Third Down Pct. Fourth Down Pct. Fourth Down Pct. Fourth Down Pct. TOTAL NET YARDS Average per Game Total Plays Average Per Play NET YARDS RUSHING Average per Game Total Rushes NET YARDS PASSING Average per Game Sacked/Yards Lost Gross Yards Attempts/Completions Completion Pct. Had Intercepted PUNTS/AVERAGE NET PUNTING AVERAGE PENALTIES/YARDS FUMBLES/BALLS LOST TOUCHDOWNS Rushing Passing Returns	JAGUARS 275 105 156 14 71/207 34.3 18/26 69.2 28:39 4,851 303.2 959 5.1 2,089 130.6 566 2,762 172.6 42/257 3,019 462/268 58.0 9 81/44.2 81/37.6 89/685 12/6 38 19 18	0PP. 324 112 188 24 83/212 39.2 11/20 55.0 31:21 5,335 333.4 1,042 5.1 2,071 129.4 487 3,264 204.0 36/224 3,488 519/314 60.5 14 65/38.7 65/32.1 96/717 20/13 35 24 19 2
BY PERIODS         1         2           Jaguars         41         102           Opponents         47         100	$\begin{array}{ccc} \frac{3}{72} & \frac{4}{113} \\ 74 & 94 \end{array}$	0T PTS 0 328 0 315
SCORING TD RU PA RT 9 9 0 0	PAT FG	<u>S</u> <u>TP</u> 54

0 0

0

0

0 0 0 0

0 0 0 0

0 0 0 0

0 0 0

0 0 0

38 19 18

орронен	163	
2-POINT	COI	٧V

52

35

24 22

12

0

0 44

0

0

0

0 12

0 12

0 12

0

0

8/12

5/9 0 28

5/5

11/11

13/13

7/7

2/2

#### RECORD: 6-10 (375)

	KŁL	JUKU:	R-IN	(.37	(5)		
RUSHING Taylor Mack Brunell Garrard Smith Johnson Jaguars Opponents		NO 287 98 43 25 1 1 455 487	YDS 1,314 436 207 139 2 -9 2089 2071	4. 4. 4. 5. 2. -0 4.	6 4 8 6 0 .9	LG 63t 23 27 41t 2 -9 63t 44t	TD 8 9 0 2 0 0 19 14
RECEIVING J. Smith Taylor Shaw Brady Mitchell Mack Johnson Lockett Luzar Washington Jaguars Opponents		NO 80 49 44 43 25 11 9 5 1 1 268 314	YDS 1,027 408 525 461 246 79 187 76 5 3,019 3,488		.8 3 .9 .7 8 2 .8 .2 0 0	LG 47 72 48 42t 45 12 79t 35 5 79t 60t	TD 7 0 1 4 2 0 2 2 0 0 18 19
INTERCEPTION McCree Craft Bryant Ayodele Clark Battles Darius Jaguars Opponents	<u>ONS</u>	NO 6 3 1 1 1 1 1 1 1 1 9	YDS 129 0 26 22 7 6 3 193 141	AV 21 0. 26 22 7. 6. 3. 13	.5 0 .0 .0 0 0	LG 53 0 26 22 7 6 3 53 40t	TD 0 0 0 0 0 0 0 0 0 0
PUNTING Hanson Jaguars Opponents	NO 81 81 65	YDS 3,583 <b>3,583</b> <b>2,518</b>	44.2	NET 37.6 37.6 37.6 32.1	TB 10 10 6	27 6 27 6	<u>.G</u> <u>B</u> 54 0 54 0 55 1
PUNT RET. Shaw Charlton Craft Gibson Jaguars Opponents		NO 25 1 1 28 39	17 3 0 0 0 0 17 3	0 1 0	AVG 12.4 0.0 1.0 0.0 11.1 8.7	LG 69t 0 1 0 <b>69</b> t 43	0 0 0 0 t <b>1</b>
KICKOFF RET Joseph Mack Charlton Washington Shaw Lockett Luzar Redmond Spicer Tuipala Jaguars Opponents	•	NO 27 13 10 5 3 1 1 1 1 1 62 73	YDS 562 234 236 35 53 -2 0 32 12 3 1,323 1,523	AV 20 19 23 7. 17 -2 0. 32 12 3. 21	.8 .5 .6 0 .7 .0 0 .0 .0	LG 53 54 32 11 22 -2 0 32 12 3 47 66	TD 0 0 0 0 0 0 0 0 0 0 0

#### VERSIONS: Taylor 2, Smith Jaguars 3-5, Opponents 2-3

#### STANDINGS: 5th, AFC SOUTH

FGS	<u>1-19</u>	20-29	<u>30-39</u>	<u>40-49</u>	<u>50+</u>
Seder	0/0	4/4	2/3	2/4	0/1
Epstein	0/0	3/3	2/3	0/2	0/1
Boyd	0/0	3/3	2/2	0/0	0/0
Cunningham	0/0	1/1	0/0	0/0	0/0
Jaguars	0/0	11/11	6/8	2/6	0/2
Opponents	2/2	7/7	7/12	5/11	2/2

22G) () (24G) (32G, 23G)

Opponents: (33B) (25G, 38G, 39G) (46G) (31G) (40G, 26G, 33G, 32N) (46N, 30G) (45N, 43G, 45G) (41N, 37N, 27G) (49N) () (33N) (25G, 29G, 30G, 46G, 33G, 50G) (42N, 36B) (51G, 18G, 25G) (46N) (19G, 27G)

SACKS: Henderson 6.5, Stroud 6.5, Coleman 5.0, Spicer 4.0, Ayodele 3.0, Clark 2.0, Meier 2.0, Brackens 1.0, Charlton 1.0, Darius 1.0, McCree 1.0, Rainer 1.0, L. Smith 1.0, Westmoreland 1.0 Jaguars 36, Opponents 42

TACKLES (Solo-Assists-Total): Rainer (87-101-188), Clark (73-79-152), Darius (74-42-116), Ayodele (51-57-108, Slaughter (47-59-106), McCree (63-22-85), Stroud (40-39-79), Henderson (59-20-79), Bryant (61-6-67), Craft (55-11-66), Westmoreland (26-38-65), Coleman (27-27-54), Spicer (28-17-45), Smith (16-20-36), Meier (20-12-32), Battles (19-6-25), Thomas (23-1-24), Charlton (22-2-24), Brackens (8-8-16), Tuipala (1-4-5), Boyd (3-1-4), Bean (1-0-1), Colinet (1-0-1), Combs (0-1-1), Mills (0-1-1) 1), Mills (0-1-1)

#### **USUAL STARTING LINEUP**

#### **OFFENSE**

WR	Jimmy Smith (16)
LT	Zach Wiegert (5)
	Mike Pearson (11)
LG	Brad Meester (16)
C	John Wade (16)
RG	Chris Naeole (16)
RT	Maurice Williams (5)
	Todd Fordham (9) '
TE	Kyle Brady (16)
WR	Patrick Johnson (6)
	Bobby Shaw (10)
QB	Mark Brunell (15)
RB	Fred Taylor (16)
FB/TE	
,	Patrick Washington (3)

#### DEFENSE

LE	Marco Coleman (16)
DT	Marcus Stroud (16)
DT	John Henderson (13)
RE	Tony Brackens (5)
	Rob Meier (7)
	Paul Spicer (4)
SLB	Danny Clark (12)
MLB	Wali Řainer (14)
WLB	T.J. Slaughter (11)
LCB	Fernando Bryant (16)
RCB	Jason Craft (16)
SS	Donovin Darius (16)
FS	Marlon McCree (16)

**PASSING YDS** SK/YDS RTG **CMP** YDS/ATT <u>LG</u> 79t <u>INT</u> 416 245 58.9 2,788 17 Brunell 6.70 34/210 85.7 2 Garrard 46 23 50.0 231 5.02 1 22 7/40 53.8 Johnson 0 Λ 0.00 0 0.00 0 0 0 1/7 0.0 42/257 462 3,019 79t 82.5 Jaguars 268 58.0 6.53 18 Opponents 519 60.5 3,488 6.72 60t 36/224 81.5

Taylor

Smith

Seder

Brady

Boyd

Garrard

Johnson

Lockett

Mitchell

Shaw Cunningham

Meier

**Jaguars** Opponents 35

Epstein

HEVD	CUVCH:	IVCK	NFI	DIU
TIF /AII	1411/21417	41/A14R	HIFT	KIII

DATE		<u>OPPONENT</u>	<u>RESULT</u>	ATT.
Sept. 7	at	Carolina	L, 23-24	72,134
Sept. 14		Buffalo •	L, 17-38	58,613
Sept. 21	at	Indianapolis	L, 13-23	55,770
Sept. 28	at	Houston	L, 20-24	70,041
Oct. 5		San Diego •	W, 27-21	48,954
Oct. 12		Miami	L, 10-24	66,437
Oct. 26		Tennessee •	L, 17-30	55,918
Nov. 2	at	Baltimore	L, 17-24	69,486
Nov. 9		Indianapolis •	W, 28-23	45,037
Nov. 16	at	Tennessee	L, 3-10	68,809
Nov. 23	at	N.Y. Jets	L, 10-13	77,614
Nov. 30		Tampa Bay	W, 17-10	60,543
Dec. 7		Houston •	W, 27-0	43,363
Dec. 14	at	New England	L, 13-27	68,436
Dec. 21		New Orleans •	W, 20-19	49,207
Dec. 28	at	Atlanta	L, 14-21	70,266

TV blackout

TOTAL FIRST DOWNS Rushing Passing Penalty Third Down: Made/Att. Third Down Pct. Fourth Down Pct. Fourth Down Pct. Fourth Down Pct. TOTAL NET YARDS Average per Game Total Plays Average Per Play NET YARDS RUSHING Average per Game Total Rushes NET YARDS PASSING Average per Game Sacked/Yards Lost Gross Yards Atts/Completions Completion Pct. Had Intercepted PUNTS/AVERAGE NET PUNTING AVE. PENALTIES/YARDS FUMBLES/BALLS LOST TOUCHDOWNS Rushing Passing Returns	JAGUARS 305 118 163 24 80/216 37.0 13/26 50.0 30:09 5,358 334.9 1,024 5,2 2,073 129.6 481 3,285 205.3 28/136 3,421 515/303 58.8 17 69/41.3 69/33.5 108/895 27/14 31 13 17 1	0PP. 276 84 172 20 92/218 42.2 7/14 50.0 29:51 4,657 291.1 976 4.8 1,406 87.9 442 3,251 203.2 24/134 3,385 510/303 59.4 15 75/44.0 75/34.1 103/881 26/12 37 12 23 2

	35	81		57		08	Ö		331
TD	RU	PA	RT					<u>S</u>	<u>TP</u>
0	0	0	0	30/3	30	20/	33	0	90
7	6	1	0					0	42
4	0	4	0					0	24
3	0	3	0					0	18
3	2	1	0					0	18
2	0	2	0					0	12
2	2	0	0					0	12
2	0	2	0					0	12
1	0	1	0					0	6
1	0	0	1					0	6
1	0	1	0					0	6
1	1	0	0					0	6
1	1	0	0					0	6
1	1	0	0					0	6
1	0	1	0					0	6
	TD 0 7 4 3 3 2 2 2 1 1 1 1 1 1 1 1	85 TD RU 0 0 4 0 3 0 2 2 0 2 2 2 2 0 1 0 1 0 1 1 1 1 1 1	85 81 TD RU PA 0 0 0 7 6 0 4 0 4 3 0 3 3 2 1 2 0 2 2 2 2 2 2 2 1 0 1 1 0 0 1 1 0 1 1 0 1 1 0	RU     PA     RT       0     0     0     0       7     0     0     0     0       4     0     4     0     0       3     0     3     0     0       2     0     2     0     0       2     0     2     0     0       2     0     2     0     0       1     0     1     0     1       1     0     0     1     1       1     1     0     0     1       1     1     0     0     0       1     1     0     0     0       1     1     0     0     0	85 81 57  TD RU PA RT 30/3  0 0 0 0 0  4 0 4 0  3 0 3 0  2 1 0  2 0 2 0  2 0 2 0  2 0 2 0  1 0 1 0  1 0 1 0  1 1 0 0  1 1 0 0  1 1 0 0  1 1 0 0  1 1 0 0  1 1 0 0	85 81 57 1  TD RU PA RT 30/30  4 0 4 0 3 0 3 0 3 2 1 0 2 0 2 0 2 2 0 2 0 2 2 0 2 0 1 0 1 0 1 0 1 0 1 1 0 0 1 1 0 0 1 1 0 0 1 1 0 0 1 1 0 0 1 1 0 0 1 1 0 0	85         81         57         108           TD         RU         PA         RT         PAT         FO           0         0         0         0         30/30         20/           7         6         1         0         20/           4         0         4         0         3         0         3         0         3         0         3         0         3         0         3         0         2         0         2         0         2         0         2         0         2         0         2         0         2         0         2         0         2         0         2         0         2         0         1         0         1         0         1         0         1         0         0         1         1         0         0         1         1         0         0         1         1         0         0         1         1         0         0         1         1         0         0         1         1         0         0         1         1         0         0         1         1         0         0         1         1	85 81 57 108 0  TD RU PA RT PAT 20/33  7 6 1 0 4 0 4 0 3 0 3 0 3 2 1 0 2 0 2 0 2 0 2 0 2 0 2 0 2 0 2 0 1 0 1 0 1 0 0 1 1 0 0 0 1 1 0 0 1 1 0 0 1 1 0 0 1 1 0 0 1 1 0 0	RU         PA         RT         PAT         FG         S           0         0         0         0         30/30         20/33         0           7         6         1         0         0         0         0         0           3         0         3         0         0         0         0         0         0           3         2         1         0

31 13 17 1 30/30 20/33 0 276 37 12 23 2 33/34 24/27 1 331

**BY PERIODS** 

Lewis

Jaguars Opp.

RECORD: 5-11 (.313)

RUSHING Taylor Toefield Fuamatu-Ma'afala Leftwich Brunell M. Edwards Allen Lewis T. Edwards Jaguars Opponents	NO 345 53 35 25 8 7 4 1 3 481 442	YDS 1,572 212 144 108 19 13 8 6 -9 2,073 1,406	AVG 4.6 4.0 4.1 4.3 2.4 1.9 2.0 6.0 -3.0 4.3 3.2	LG 62 30 18 18 12 3 6 6 4 62 29t	TD 6 2 1 2 1 0 0 0 13 12
RECEIVING Smith Taylor T. Edwards M. Edwards Brady Johnson Hankton Hatchette Toefield Wrighster Stokes Allen Lewis Redmond Luzar Fuamatu-Ma'afala Jaguars Opponents	NO 54 48 35 31 29 17 17 15 14 13 6 4 3 3 1 303 303	YDS 805 370 487 226 281 253 166 203 105 150 116 60 100 67 30 2 3,421 3,385	AVG 14.9 7.7 13.9 7.3 9.7 14.9 9.8 13.5 7.5 11.5 8.9 10.0 25.0 22.3 10.0 2.0 11.3 11.2	LG 67 60t 84t 32 28 22 45 16 30 22 31 65t 29 21 2 84t 75t	TD 4 1 3 0 1 1 0 2 1 2 0 1 1 0 0 0 17 23
INTERCEPTIONS Peterson Craft Ayodele Mathis Cooper Brackens Darius Trapp Spicer Bryant Jaguars Opponents	NO 3 2 2 2 1 1 1 1 1 1 1 1 1 1	YDS 8 29 15 0 12 4 4 4 2 0 78 198	AVG 2.7 14.5 7.5 0.0 12.0 4.0 4.0 4.0 2.0 0.0 5.2 11.6	LG 7 21 13 0 12 4 4 4 2 0 21 52	TD 0 0 0 0 0 0 0 0 0 0 0
PUNTING NO Royals 45 Hanson 23 Jaguars 69 Opponents 75	YDS 1,852 1,001 2,853 3,077	AVG 41.2 43.5 41.3 41.0	NET TB 34.8 5 31.1 1 33.5 6 34.1 7	IN LG 9 51 4 58 13 58 24 58	<u>B</u> 0 1 <b>1</b> 0
PUNT RET. Allen Lewis Mathis Jaguars Opponents	27 5 2	15 3 0 4 3 <b>18 3</b>	DS     AVG       124     12.0       45     9.0       7     3.5       76     11.1       20     10.5	LG 52 14 6 <b>52</b> 40	TD 0 0 0 0 0
KICKOFF RET. Allen Toefield Lewis M. Edwards Redmond T. Edwards Brady	NO 41 14 6 2 1 1	YDS 831 272 111 44 21 20 10	AVG 20.3 19.4 18.5 22.0 21.0 20.0 10.0	LG 61 35 26 24 21 20	TD 0 0 0 0 0

#### STANDINGS: 3RD, AFC SOUTH

<u>FGS</u> Marler	<u>1-19</u> 0/0	<b>20-29</b> 10/11	30-39 4/8	<b>40-49</b> 5/12	<b>50+</b> 1/2
Jaguars	0/0	10/11	4/8	5/12	1/2
Opponents	0/0	8/8	9/9	6/8	1/2

Marler: (40G, 55B) (48N, 44G) (46N, 49G, 41N, 37G) (29G, 20G) (53G, 27G) (20G, 31N) (49G) (24G) () (44N, 39G) (36N, 23G) (46N, 28G, 41N) (35G, 41N, 28G) (24G, 23G, 34N) (43G, 35G, 21B) (30B)

**Opponents:** (496) (276) (466, 36G, 29G) (48G, 50N) () (51G) (43G, 43G, 33G) (23G, 32G, 23G) (27G, 26G, 27G) (33G, 48N) (36G, 35G) (47G, 45N) () (22G, 31G) (33G, 38G) ()

**SACKS:** Brackens 6.0, Stroud 4.5, Douglas 3.5, Henderson 3.5, Meier 1.5, Ayodele 1.0, Barnes 1.0, Peterson 1.0, Slaughter 1.0, Thomas 1.0 Jaguars 24, Opponents 28

TACKLES (Solo-Assists-Total): Peterson (87-80-167), Ayodele (97-53-150), Darius (65-53-118), Stroud (82-19-101), Mathis (72-19-91), Henderson (60-17-77), Cooper (37-37-74), Clark (38-35-73), Bryant (59-12-71), Brackens (41-12-53), Spicer (24-13-37), Douglas (27-4-31), Craft (25-5-30), Meier (25-5-30), Slaughter (14-11-25), Barnes (13-2-15), Thomas (7-5-12), A. Mitchell (7-3-10), K. Mitchell (3-7-10), Trapp (3-2-5), Leonard (4-0-4), McCree (0-2-2), Franklin (1-0-1), Adams (0-1-1)

#### **USUAL STARTING LINEUP**

#### **OFFENSE**

QB	Byron Leftwich (13)
	Mark Brunell (3)
RB	Fred Taylor (16)
FB	Marc Edwards (16)
WR	Jimmy Smith (12)
	Matthew Hatchette (4)
WR	Troy Edwards (11)
	J.J. Stokes (3)
TE	Kyle Brady (15)
LT	Mike Pearson (16)
LG	Vince Manuwai (14)
	Jamar Nesbit (2)
C	Brad Meester (16)
RG	Chris Naeole (16)
RT	Maurice Williams (16)
	` '

#### **DEFENSE**

LE	iony Brackens (15)
DT	Marcus Stroud (16)
DT	John Henderson (16)
RE	Hugh Douglas (16)
OLB	Akin Ayodele (16)
MLB	Mike Peterson (16)
OLB	Danny Clark (9) ´
	T.J. Šlaughter (3)
	Keith Mitchell (2)
LCB	Fernando Bryant (16)
RCB	Rashean Mathis (10)
	Jason Craft (6) ` ´
FS	Deke Cooper (10)
	Rashean Mathis (6)
SS	Donovin Darius (16)
	` '

SK/YDS 19/90 9/46 0/0 0/0 <u>YDS</u> 2,819 484 **PASSING** 239 54 9 **PCT** 57.2 65.9 YDS/ATT INT 16 0 **RTG** 73.0 89.7 <u>LG</u> 84t 65t 418 82 6.74 5.90 7.17 Leftwich Brunell 86 32 0 28 32 0 75.0 50.0 16.00 95.8 Toefield Royals Jaguars 515 303 3,421 3,385 6.64 17 15 84t 28/136 76.0 Opponents 24/134

1,227 2-POINT CONVERSIONS: Jaguars 0-1, Opponents 1-3

58

7.0

19.6

0

Mathis

#### HEAD COACH: JACK DEL RIO

DATE Sept. 12 Sept. 19	at	OPPONENT Buffalo Denver •	<u>RESULT</u> W, 13-10 W, 7-6	ATT. 72,389 69,127
Sept. 26	at	Tennessee	W, 15-12	68,932
Oct. 3		Indianapolis	L, 17-24	73,114
Oct. 10	at	San Diego	L, 21-34	52,101
Oct. 17		Kansas City	<ul> <li>W, 22-16</li> </ul>	66,413
Oct. 24	at	Indianapolis	W, 27-24	56,615
0ct. 31	at	Houston	L, 6-20	70,502
Nov. 14		Detroit •	W, 23-17 (OT)	66,431
Nov. 21		Tennessee •	L, 15-18	69,703
Nov. 28	at	Minnesota	L, 16-27	64,004
Dec. 5		Pittsburgh	L, 16-17	76,877
Dec. 12		Chicago •	W, 22-3	67,572
Dec. 19	at	Green Bay	W, 28-25	70,437
Dec. 26		Houston •	L, 0-21	66,227
Jan. 2	at	<b>Oakland</b>	W, 13-6	41,112

TV blackout

		• IV	שומו	Kout			
TOTAL FIRST DOWNS Rushing Passing Penalty Third Down: Made /Att. Third Down Pct. Fourth Parks Average Per Flay Fourth Fourt			2 8 8 9 3 80/ 3 6 10/ 5 5 300 5 5,0 311 9 9 5,1 4 3 3,1 19 9 32/ 3 7,3 513/ 5 13,8 4/ 109/ 23,2 2 9 11	JARS 779 88 1610 10 10 10 10 10 10 10 10 10 10 10 10 1	2 1 1 844 4 4 5 5 5 5 5 5 3 3 6 9 1 1 1 2 2 1 3 7 3 3 4 9 9 6 6 7 4 4 7 4 4 1 1 8 3 0 0 1 1 1 1 1 1 1 1 1 1 1 1 1 1 1 1 1	PP. 290 83 181 26 /205 1.0 /10 0.0 9:32 134 20.9 0.72 5.3 777 11.1 438 /217 7/306 16 /44.1 /35.1 7 18 6	
BY PERIODS Jaguars Opponents	<u>1</u> 35 61	<u>2</u> 75 86	5	<u>3</u> 56 34	<u>4</u> 89 99	<u>0T</u> 6 0	PTS 261 280
Scoring Scobee J. Smith G. Jones Taylor Wilford Hankton Leftwich R. Williams B. Jones Brady T. Edwards FuMafala Garrard Toefield Wrighster Favors D. Smith Jaguars Opponents	TD RI 0 0 0 6 0 3 3 2 2 0 2 2 1 0 1 0 1 1 1 1 1 1 1 0 0 0 0 26 9 31 7	PA 0 6 0 1 2 2 0 1 1 1 1 0 0 0 17 18	RT 0 0 0 0 0 0 0 0 0 0 0 0 0 0 0 0 0 0 0	PAT 21/21 21/21 27/28	· 24/	31 0 0 0 0 0 0 0 0 0 0 0 0 0 0 0 0 0 0 0	TP 93 36 18 18 14 12 12 10 8 6 6 6 6 6 2 2 261 280

#### RECORD: 9-7 (.563)

KE	LUKU	3-1	(.203/		
RUSHING Taylor Toefield G. Jones Leftwich Garrard Fuamatu-Ma'afala T. Edwards Jaguars Opponents	NO 260 51 62 39 12 20 2 446 438	YDS 1,224 169 162 148 76 69 2 1,850 1,777	AVG 4.7 3.3 2.6 3.8 6.3 3.5 1.0 4.1 4.1	LG 46 16 12 17 12 10 2 46 47	TD 2 0 3 2 1 1 0 9 7
RECEIVING Smith T. Edwards Taylor Toefield Williams Wilford Yoder Brady Wrighster Hankton M. Edwards B. Jones Fuamatu-Ma'afala G. Jones Allen Lewis Leftwich Jaguars Opponents	NO 74 50 36 28 27 19 14 14 10 9 7 6 4 3 2 1 1 305 306	YDS 1,172 533 345 151 268 271 157 103 69 81 41 84 19 13 8 4 -7 3,315 3,574	AVG 15.8 10.7 9.6 5.4 9.9 14.3 11.2 7.4 6.9 9.0 5.9 14.5 4.8 4.3 4.0 4.0 -7.0 10.9 11.7	LG 65 36 64t 16 26 46 56 21 12 14t 15 26t 8 9 5 4 -7 65 54	TD 6 1 1 1 1 2 0 0 1 1 2 0 0 0 0 0 0 0 17 18
INTERCEPTIONS Darius Mathis Grant Washington Cooper D. Smith Jaguars Opponents	NO 5 5 2 2 1 1 16 11	YDS 80 42 4 0 0 126 163	AVG 16.0 8.4 2.0 0.0 0.0 7.9 14.8	LG 37 21 4 0 0 0 37 43t	TD 0 0 0 0 0 0 0 0 0
PUNTING NO Hanson 84 Jaguars 84 Opponents 74	YDS 3,592 3,592 3,265	42.8	NET TB 35.5 9 35.5 9 35.1 13	IN LG 28 69 28 69 19 80	<u>B</u> 0 0
PUNT RET. Lewis Allen T. Edwards Mathis Jaguars Opponents	NO 23 15 3 1 42 38	7 2 2 1 1 2 0 10 4	DS         AVG           27         9.9           44         9.6           26         8.7           8         8.0           05         9.6           29         11.3	LG 50 32 14 8 <b>50</b> 83t	TD 0 0 0 0 0 0
KICKOFF RET. Lewis T. Edwards Allen G. Jones Toefield Brady M. Edwards Jaguars Opponents	NO 21 15 11 5 3 1 1 5 <b>7</b> 50	YDS 386 335 210 90 43 15 8 1,087 995	AVG 18.4 22.3 19.1 18.0 14.3 15.0 8.0 19.1 19.9	LG 26 45 25 23 19 15 8 45 52	TD 0 0 0 0 0 0 0 0 0 0 0 0 0 0 0 0 0 0 0

**2-POINT CONVERSIONS:** R. Williams 2, B. Jones, Wilford **Jaguars 4-4, Opponents 2-3** 

#### STANDINGS: 2ND, AFC SOUTH

<u>FGS</u>	<u>1-19</u>	<u> 20-29</u>	<u>30-39</u>	<u>40-49</u>	<u>50+</u>
Scobee	0/0	10/10	8/11	5/7	1/3
Jaguars	0/0	10/10	8/11	5/7	1/3
Opponents	0/0	9/9	7/10	5/8	0/1
	•		•		

**Scobee:** (25G, 27G) ( ) ( ) (35N, 48G, 42G, 22G) ( ) (51N) (26G, 32G, 26G, 53G) (44G, 49N, 36G) (31G) (35G, 48G, 44N) (33G, 32G, 42G) (32N, 20G, 29G, 36G, 60N) (30G, 25G) ( ) (31N) (26G, 22G)

**Opponents:** (42N, 25G) (44G, 22G, 51N) (26G, 40G) (46G) (21G, 28G) (31G, 42N) (34G) (38G, 21G) (32N, 21G) (41G) (25G, 33G) (37G) (47N, 42G) (35G, 31N) (34B) (35G, 27G)

**SACKS:** Favors 5.5, Henderson 5.5, Peterson 5.0, Stroud 4.5, McCray 3.5, Gildon 3.0, Ayodele 2.0, D. Smith 2.0, Barnes 1.0, Cooper 1.0, Grant 1.0, Patterson 1.0, Meier 0.5, Ransom 0.5

Jaguars 37, Opponents 32

**TACKLES (Solo-Assists-Total):** Peterson (102-76-178), Ayodele (82-49-131), Darius (78-47-125), Henderson (78-20-98), Washington (65-21-86), Grant (63-21-84), Stroud (63-17-80), D. Smith (43-35-78), Mathis (54-17-71), Favors (27-12-39), Cooper (23-12-35), Meier (21-12-33), McCray (21-6-27), Bolden (22-3-25), Hendricks (13-10-23), Gildon (16-3-19), Thomas (14-2-16), Ransom (9-7-16), Barnes (5-5-10), Patterson (2-6-8), Spicer (5-2-7), Blade (4-1-5), Green (2-0-0), Maddox (1-0-1)

#### **USUAL STARTING LINEUP**

#### OFFENSE

QB	Byron Leftwich (14)
RB	Fred Taylor (14)
FB	Marc Eďwards (5)
	Greg Jones (3)
WR	Jimmy Smith (16)
WR	Reggie William's (15)
TE	Kyle Brady (8)
	Todd Yoder (8)
	George Wrighster (3)
LT	Ephraim Salaam (12)
	Mike Pearson (4)`
LG	Vince Manuwai (16)
C	Brad Meester (16)
RG	Chris Naeole (16)
RT	Maurice Williams (16)

#### DEFENSE

LE	Rob Meier (8)
	Bobby McCray (7)
	Paul Špicer (Ž)
DT	Marcus Stroud (16)
DT	John Henderson (16)
RE	Greg Favors (11) '
	Lionel Barnes (3)
OLB	Akin Ayodele (16)
MLB	Mike Peterson`(16)
OLB	Daryl Smith (13)
LCB	Rashean Mathis (16)
RCB	Dewayne Washington (16
FS	Deon Grant (16)
SS	Donovin Darius (16)

SK/YDS 25/114 6/35 **PASSING CMP PCT** YDS YDS/ATT <u>ATT</u> <u>LG</u> 65 Leftwich 441 72 267 60.5 2.941 6.67 15 10 1 82.2 71.2 374 2 52.8 5.19 36t Garrard 38 1/7 **32/156** Toefield 0 0 0.00 0 0.00 0 0 0 0.0 513 305 3,315 65 59.5 6.46 17 11 80.7 Jaquars Opponents 497 37/217 7.19 82.0

HEAD		СЦ. 1/	L VO	NCI D	חוו
TE/AU	LUA	LN: 4/	ALK I	JEL K	Ш

'		D COACIII C	MON DEE MIC	•
<u>DATE</u>		<u>OPPONENT</u>	<b>RESULT</b>	ATT.
Sept. 11		Seattle	W, 26-14	65,204
Sept. 18	at	Indianapolis	L, 3-10	56,460
Sept. 25	at	N.Y. Jets	W, 26-20 (OT)	77,422
0ct. 2		Denver	L, 7-20	66,045
Oct. 9		Cincinnati	W, 23-20	66,137
Oct. 16	at	Pittsburgh	W, 23-17 (OT)	63,891
0ct. 30	at	St. Louis	L, 21-24	65,251
Nov. 6		Houston	W, 21-14	64,613
Nov. 13		Baltimore	W, 30-3	66,107
Nov. 20	at	Tennessee	W, 31-28	69,149
Nov. 27	at	Arizona	W, 24-17	37,198
Dec. 4	at	Cleveland	W, 20-14	70,941
Dec. 11		Indianapolis	L, 18-26	67,164
Dec. 18		San Francisc		64,764
Dec. 24	at	Houston	W, 38-20	70,025
Jan. 1		Tennessee	W, 40-13	65,485
Jan. 7	at	New England	L, 3-28	68,756
			JAGUARS	OPP.
TOTAL FIF	RST D	OWNS	301	273
Rushino	I		97	79
Passing	•		170	158
Penalty			34	36
Third D	own:	Made /Att.	93/225	67/205
Third D			<i>4</i> 13	32 7

Third Down: Made /Att.	93/225	67/205
Third Down Pct.	41.3	32.7
Fourth Down: Made/Att.	4/10	4/14
Fourth Down Pct.	40.0	28.6
POSSESSION AVG.	31:33	28:27
TOTAL NET YARDS	5,149	4,655
Average per Game	321.8	290.9
Total Plays	1,021	963
Average Per Play	5.0	4.8
NET YARDS RUSHING	1,959	1,709
Average per Game	122.4	106.8
Total Rushes	502	44
NET YARDS PASSING	3,190	2,946
Average per Game	199.4	184.1
Sacked/Yards Lost	32/162	47/277
Gross Yards	3,352	3,223
Attempts/Completions	487/283	482/285
Completion Pct.	58.1	59.1
Had Intercepted	6	19
PUNTS/AVERAGE	83/42.4	88/42.8
NET PUNTING AVERAGE	83/36.9	88/36.7
PENALTIES/YARDS	121/1006	130/1055
FUMBLES/BALLS LOST	27/11	21/9
TOUCHDOWNS	42	30
Rushing	18	4
Passing	21	22
Returns	3	4

Opponents		30	11				)	269
SCORING	TD	RU	PA	RT	PAT	FG	<u>S</u>	<u>TP</u>
Scobee	0	0	0	0	38/39	23/30	0	107
Wilford	7	0	7	0			0	42
Smith	6	0	6	0			0	36
M. Jones	5	0	5	0			0	30
G. Jones	4	4	0	0			0	24
Toefield	4	4	0	0			0	24
Garrard	3	3	0	0			0	20
Taylor	3	3	0	0			0	18
Leftwich	2	2	0	0			0	12
Wimbush	2	1	0	1			0	12
Wrighster	2	0	2	0			0	12
Brady	1	0	1	0			0	6
Mathis	1	0	0	1			0	6
Pearman	1	1	0	0			0	6
Peterson	1	0	0	1			0	6
Jaguars Opponents	42 30	18 4	21 22	3 4	38/39 29/30	23/30 20/27	0	381 269

**BY PERIODS** 

#### RECORD: 12-4 (.750)

KEI	JUKU:	12-4	\./2	)U/		
	NO 194 151 31 39 36 31 12 3 2 3 502 434		4. 3. 5. 3. 2. 4. 4. 1. 0.	1 8 5 8 9 2 3 0 5 3	LG 71t 27 28 45 32t 9 25 7 10 3 71t 51	4 3 1 4 2 0 1 0 0
	NO 70 41 36 35 32 18 13 13 10 5 3 3 1 283 285		144 166 122 122 7.8.9.6.5.16	.6 .6 .7 .7 .7 .7 .7 .0 .0 .8	LG 45t 39 42 41 19 33 27 13 10 6 41 11 8 -1 45t 83t	7 5 0 0 1 2 0 0 0 0 0 0 0 0 2 2 2 2 2 2 2 3 2 3 4 3 4 3 4 3 4 3 4 3
<u>ONS</u>	NO 5 4 3 2 1 1 19 6	YDS 79 18 54 29 4 0 0 184 90	15 4. 18 9. 2. 0. 9.	.8 5 .0 7 0 0 <b>7</b>	LG 41t 14 26t 29 4 0 0 41t 37	0 1 0 0 0
NO 82 82 88	3,517	42.9	NET 36.9 36.9 36.7	TB 11 11 6	IN 33 33 22	LG B 74 1 74 1 75 1
	NO 49 3 1 53 29	15 4 0 0 15 4	6 -1	8.4 2.0	<u>L</u> (2) 6 -1 <b>2</b> <b>7</b> 2	4 0 5 0 1 0 <b>4 0</b>
	<u>0NS</u> 82 82	NO 194 151 31 39 36 31 12 3 2 3 502 434 NO 70 41 36 35 32 18 13 10 5 3 2 88 3 1 1 2 88 3 1 1 2 88 1 3 1 3 4 1 3 4 1 4 1 4 1 4 1 4 1 4 1 4 4 4 4 4 4 4 4 4 4 4 4 4	NO         YDS           194         787           151         575           31         172           39         149           36         142           31         67           12         51           3         1           2         3           3         1           502         1,959           434         1,709           NO         YDS           70         1,023           41         681           36         432           35         245           32         240           18         157           13         120           13         83           10         65           5         26           3         3,52           285         3,223           20NS         NO         YDS           5         79           4         18           3         54           3         29           2         4           1         0           19         184 <td>NO         YDS         AV           194         787         4.           151         575         3.           31         172         5.           39         149         3.           36         142         3.           31         67         2.           12         51         4.           2         3         1         0.           502         1,959         AV           70         1,023         14           41         681         16         36         432         12           35         445         12         32         240         7.         18         157         8.         12           35         445         12         32         240         7.         18         157         8.         13         120         9.         13         83         6.         6.         5.         3         49         16         3         17         5.         3         49         16         3         17         5.         3         15         5.         1.         -1         283         3,352         11         1         &lt;</td> <td>NO         YDS         AVG           194         787         4.1           151         575         3.8           31         172         5.5           39         149         3.8           36         142         3.9           31         67         2.2           12         51         4.3           3         12         4.0           2         3         1.5           3         1         0.3           502         1,959         3.9           434         1,709         3.9           MO         YDS         AVG           70         1,023         14.6           41         681         16.6           36         432         12.0           35         445         12.7           32         240         7.5           18         157         8.7           13         120         9.2           13         83         6.4           10         65         6.5           2         3         49         16.3           3         17         5.7</td> <td>NO         YDS         AVG         LG           194         787         4.1         71t           151         575         3.8         27           31         172         5.5         28           39         149         3.8         45           36         142         3.9         32t           31         67         2.2         9           12         51         4.3         25           3         12         4.0         7           2         3         1.5         10           3         1         0.3         3           502         1,959         3.9         71t           434         1,709         3.9         51           NO         YDS         AVG         LG           70         1,023         14.6         45t           41         681         16.6         39           36         432         12.0         42           35         445         12.7         41           32         240         7.5         19           18         157         8.7         33           &lt;</td>	NO         YDS         AV           194         787         4.           151         575         3.           31         172         5.           39         149         3.           36         142         3.           31         67         2.           12         51         4.           2         3         1         0.           502         1,959         AV           70         1,023         14           41         681         16         36         432         12           35         445         12         32         240         7.         18         157         8.         12           35         445         12         32         240         7.         18         157         8.         13         120         9.         13         83         6.         6.         5.         3         49         16         3         17         5.         3         49         16         3         17         5.         3         15         5.         1.         -1         283         3,352         11         1         <	NO         YDS         AVG           194         787         4.1           151         575         3.8           31         172         5.5           39         149         3.8           36         142         3.9           31         67         2.2           12         51         4.3           3         12         4.0           2         3         1.5           3         1         0.3           502         1,959         3.9           434         1,709         3.9           MO         YDS         AVG           70         1,023         14.6           41         681         16.6           36         432         12.0           35         445         12.7           32         240         7.5           18         157         8.7           13         120         9.2           13         83         6.4           10         65         6.5           2         3         49         16.3           3         17         5.7	NO         YDS         AVG         LG           194         787         4.1         71t           151         575         3.8         27           31         172         5.5         28           39         149         3.8         45           36         142         3.9         32t           31         67         2.2         9           12         51         4.3         25           3         12         4.0         7           2         3         1.5         10           3         1         0.3         3           502         1,959         3.9         71t           434         1,709         3.9         51           NO         YDS         AVG         LG           70         1,023         14.6         45t           41         681         16.6         39           36         432         12.0         42           35         445         12.7         41           32         240         7.5         19           18         157         8.7         33           <

## 2-POINT CONVERSIONS: Garrard Jaguars 1-1, Opponents 0-0

#### STANDINGS: 2ND, AFC SOUTH

FGS	1-19	20-29	30-39	40-49	50+
Scobee	0/0	9/9	7/8	5/10	2/3
Jaguars	0/0	9/9	7/8	5/10	2/3
Opponents	0/0	2/2	8/10	9/14	1/1
* *					

**Scobee:** (23G, 41G, 43N, 29G, 41G) (42N, 28G) (32G, 40G) ( ) (32G, 51G, 53G) (23G) (49N, 44N) ( ) (48G, 33G, 26G) (31G) (30G, 38N) (24G, 29G) (27G) (52N, 32G) (40N, 26G) (46G, 38G)

**Opponents:** ( ) (41G) (35G, 25G) (41N, 46B, 33G, 42G) (31G, 48G) (29G, 46N) (41G) ( ) (41G) ( ) (43N, 42G) (34N) (40G, 34G, 38G, 46G) (35G, 47G, 33G) (37G, 53G, 38N, 48N) ( )

**SACKS:** Hayward 8.5, Spicer 7.5, Peterson 6.0, Meier 6.0, McCray 5.5, D. Smith 4.0, Henderson 3.0, Ayodele 2.5, Grant 1.5, Stroud 1.0, Maddox 1.0, Cousin 0.5 **Jaguars 47, Opponents 32** 

TACKLES (Solo-Assists-Total): Peterson (104-86-190), D. Smith (68-49-117), Ayodele (62-38-100), Grant (69-21-90), Henderson (62-21-83), Cooper (52-28-80), Wright (50-28-78), Mathis (46-24-70), Stroud (42-24-66), Spicer (43-13-56), Cousin (31-25-56), Hayward (39-10-49), Meier (35-12-47), Sensabaugh (21-10-31), McCray (20-3-23), Wiley (7-4-11), Darius (6-2-8), Thomas (5-2-7), Gilbert (4-3-7), Favors (1-4-5), Richardson (3-1-4), Maddox (3-1-4), Starks (3-1-4), Winborn (2-0-2), Roberson (1-1-2), Davis (1-0-1), Sorensen (1-0-1), Chase (0-1-1)

#### **USUAL STARTING LINEUP**

#### **OFFENSE**

QB	Byron Leftwich (11)
	David Garrard (5)
RB	Fred Taylor (11)
	LaBrandon Toefield (2)
FB	Greg Jones (13)
WR	Jimmy Smith (16)
WR	Reggie Williams (7)
	Ernest Wilford (8)
TE	Kyle Brady (14)
	George Wrighster (6)
LT	Khalif Barnes (12)
	Mike Pearson (2)
	Ephraim Salaam (2)
LG	Vince Manuwai (16)
C	Brad Meester (12)
	Dennis Norman (4)
RG	Chris Naeole (15)
RT	Maurice Williams (16)

#### DEFENSE

LE DT DT RE OLB MLB OLB LCB RCB DB FS	Reggie Hayward (15) Marcus Stroud (16) John Henderson (15) Paul Spicer (14) Akin Ayodele (11) Mike Peterson (16) Daryl Smith (16) Rashean Mathis (16) Kenny Wright (16) Terry Cousin (5) Deon Grant (16)
SS	Donovin Darius (2)
	Deke Cooper (12)
	Gerald Sensabaugh (2)

<u>TD</u> 15 <u>LG</u> 45t **PASSING** YDS/ATT 5 Leftwich 302 175 57.9 2,123 7.03 23/110 89.3 98 58.3 1,117 6.65 37 8/45 83.9 Garrard 168 57.1 7.14 1/7 Gray M. Jones 14 8 100 0 26 119.0 4.00 0 0 0/0 3 66.7 12 6 74.3 487 283 58.1 3,352 6.88 21 45t 32/162 88.4 Jaguars 6 Opponents 482 6.69 83t 47/277

#### **HEAD COACH: JACK DEL RIO**

DATE		OPPONENT	RESULT	ATT.
Sept. 10		Dallas	W, 24-17	67,164
Sept. 18		Pittsburgh	W, 9-0	67,164
Sept. 24	at	Indianapolis	L, 14-21	57,041
0ct. 1	at	Washington	L, 30-36 (OT)	89,450
Oct. 8		N.Y. Jets	W, 41-0	66,604
Oct. 22	at	Houston	L, 7-27	70,035
Oct. 29	at	Philadelphia	W, 13-6	69,249
Nov. 5		Tennessee	W, 37-7	66,524
Nov. 12		Houston	L, 10-13	65,918
Nov. 20		N.Y. Giants	W, 26-10	67,164
Nov. 26	at	Buffalo	L, 24-27	63,608
Dec. 3	at	Miami	W. 24-10	73,160
Dec. 10		Indianapolis	W, 44-17	67,164
Dec. 17	at	Tennessee	L, 17-24	69,143
Dec. 24		New England	L, 21-24	67,164
Dec. 31	at	Kansas City	L, 30-35	77,500
			,	,
			JAGUARS	OPP.
TOTAL FIR	RST D	OWNS	293	259
Rushing	ı		127	94
Passing			147	143
Penalty			19	22
		Made /Att.	85/217	63/227

Rushing	127	94
Passing	147	143
Penalty	19	22
Third Ďown: Made /Att.	85/217	63/227
Third Down Pct.	39.2	36.6
Fourth Down: Made/Att.	7/14	4/14
Fourth Down Pct.	50.0	28.6
POSSESSION AVG.	32:11	27:49
TOTAL NET YARDS	5,423	4,538
Average per Game	338.9	283.6
Total Plays	989	978
Average Per Play	5.5	4.6
NET YARDS RUSHING	2,541	1,460
Average per Game	158.8	91.3
Total Rushes	513	420
NET YARDS PASSING	2,882	3,078
Average per Game	180.1	192.4
Sacked/Yards Lost	30/178	35/200
Gross Yards	3,060	3,278
Att./Completions	446/266	523/294
Completion Pct.	59.6	56.2
Had Intercepted	14	20
PUNTS/AVERAGE	73/40.0	90/41.4
NET PUNTING AVE.	73/33.4	90/35.8
PENALTIES/YARDS	97/806	80/684
FUMBLES/BALLS LOST	16/9	12/4
TOUCHDOWNS	42	32
Rushing	23	14
Passing	17	12
Returns	2	6

BY PERIODS Jaguars Opponents		<u>1</u> 72 51	2 11 64	2		107 (	<u>T</u> ) 5	PTS 371 274
SCORING Scobee Jones-Drew Taylor M. Jones R. Williams Wrighster Gray Leftwich Wilford Lewis	TD 0 16 6 4 4 3 2 2 2	RU 0 13 5 0 0 0 2 2 0 0	PA 0 2 1 4 4 3 0 0 2 1	RT 0 1 0 0 0 0 0 0 0 0 0 0 0 0	<b>PAT</b> 41/41	<b>FG</b> 26/32	<u>\$</u> 000000000000000000000000000000000000	TP 119 96 36 24 24 18 12 12 12 6
Pearman Starks Jaguars Opponents	1 42 32	1 0 <b>23</b> <b>14</b>	0 17 12	0 1 <b>2</b> <b>6</b>	41/41 31/31	26/32 17/24	0 0 0	6 6 <b>371</b> <b>274</b>

#### **RECORD: 8-8 (.500)**

I.	FOOIND		1.000/		
RUSHING Taylor Jones-Drew Garrard Pearman Leftwich R. Williams Gray Toefield Alexis Wimbush M. Jones Jaguars Opponents	NO 231 166 47 19 25 7 2 10 3 1 2 513 420	YDS 1,146 941 250 89 41 33 26 22 5 3 -15 2,541 1,460	AVG 5.0 5.7 5.3 4.7 1.6 4.7 13.0 2.2 1.7 3.0 -7.5 <b>5.0</b> <b>3.5</b>	LG 76 74t 20 12 7 10 17t 12 3 3 -6 76 40	TD 5 13 0 1 2 0 2 0 0 0 0 23 14
RECEIVING R. Williams Jones-Drew M. Jones Wrighster Wilford Taylor Lewis Hankton Brady Wimbush Pearman Jaguars Opponents	NO 52 46 41 39 36 23 13 5 5 4 2 266 294	YDS 616 436 643 353 524 242 126 48 37 23 12 3,060 3,278	AVG 11.8 9.5 15.7 9.1 14.6 10.5 9.7 9.6 7.4 5.8 6.0 11.5 11.1	LG 48 51t 49 23 41 36 31 15 13 9 7 51t 68t	1D 4 2 4 3 2 1 1 0 0 0 17 12
INTERCEPTIONS Mathis Grant Sensabaugh Starks Cousin Peterson Greisen D. Smith B. Williams Webb Ingram Jaguars Opponents	5 NO 8 2 2 2 1 1 1 1 1 1 1 1 20 14	YDS 146 25 8 55 16 15 6 4 4 1 0 280 222	AVG 18.3 12.5 4.0 55.0 16.0 15.0 6.0 4.0 4.0 1.0 0.0 14.0 15.9	LG 555 24 8 55t 16 15 6 4 4 1 0 55t 83t	TD 0 0 0 1 0 0 0 0 0 0 1 2
PUNTING North Hanson 7. Jaguars 7. Opponents 9.	2,920 3 <b>2,82</b> 0	40.0	NET TB 33.4 7 22.4 7 35.8 7	IN LG 20 58 20 58 25 73	<u>B</u> 1 1 2
PUNT RET. Pearman C. Owens Mathis Jones-Drew Toefield Jaguars Opponents	NO 32 9 2 1 1 45 29	16 2 5 5 1 0 1 0 22 3	DS         AVG           83         8.8           66         6.2           9         4.5           13         13.0           0         0.0           61         8.0           43         11.8	0 <b>29</b>	TD 0 0 0 0 0 0 0
KICKOFF RET. Jones-Drew Wimbush Brady Pearman Collier M. Owens Toefield Jaguars Opponents	NO 31 8 4 3 1 1 4 9 60	YDS 860 181 18 56 8 4 9 1,136 1,262	AVG 27.7 22.6 4.5 18.7 8.0 4.0 9.0 23.2 21.0	LG 93t 33 9 22 8 4 9 93t 70	TD 1 0 0 0 0 0 0 0 1 0
2-POINT CONVERSIONS: Jaguars 0-1, Opponents 0-0					

#### STANDINGS: 3RD, AFC SOUTH

FGS	1-19	20-29	30-39	40-49	50+
Scobee	0/0	5/6	7/7	14/18	0/1
Jaguars	0/0	5/6	7/7	14/18	0/1
Opponents.	0/0	7/7	3/6	7/10	0/1
• •	,	,	,	,	,

**Scobee:** (35G, 49N) (31G, 32G, 42G) (24N, 49N) (46G, 43G, 41G) (43G, 40G) ( ) (40G, 27G) (47G, 21G, 39G) (44G) (39G, 24G, 23G, 48G) (42N, 27G) (48G) (48N, 48G, 34G, 46G) (43G) (53N) (33G)

**Opponents:** (32G, 36N) ( ) ( ) (44G, 37G, 37G) ( ) (38N, 43G, 21G) (25G, 28G) ( ) (25G, 32N, 52N, 28G) (40G) (21G, 42G) (42N, 42G) (41G) (44N, 27G) (48G, 49N) ( )

**SACKS:** McCray 10, Meier 5, Henderson 3.5, Spicer 3, Smith 3, Stroud 2.5, Hawkins 2, Pettway 2, Ingram 1.5, McDaniel 1, Gilbert 1, Stanley 0.5

Jaguars 35, Opponents 30

TACKLES (Solo-Assists-Total): Smith (107-63-170), Ingram (67-50-117), Grant (61-24-85), Greisen (48-34-82), Mathis (54-17-71), Henderson (52-12-64), Williams (47-16-63), Darius (47-13-60), Spicer (47-12-59), McCray (42-7-49), Sensabaugh (33-14-47), Peterson (27-20-47), Meier (37-8-45), Cousin (30-12-42), Stroud (31-3-34), Starks (14-13-27), McDaniel (15-6-21), Wieby (14-5-19), Webb (13-3-16), Gilbert (12-4-16), Hawkins (7-1-8), Iwuh (4-3-7), Pettway (5-0-5), Fudge (5-0-5), Stanley (3-1-4), Cordova (3-0-3), Sorensen (2-0-2), Hayward (1-1-0)

#### **USUAL STARTING LINEUP**

#### **OFFENSE**

QB	Byron Leftwich (6)
RB FB WR	David Garrard (10) Fred Taylor (15) Derrick Wimbush (6) Reggie Williams (14)
WR	Ernest Wilford (12)
TE	Matt Jones (4)
TE	Kyle Brady (14) George Wrighster (10) Marcedes Lewis (3)
LT	Khalif Barnes (15)
LG	Vince Manuwai (16)
C	Brad Meester (16)
RG RT	Chris Naeole (16) Maurice Williams (16)
	` '

#### **DEFENSE**

DE	Reggie Hayward (1) Bobby McCray (12)
DT	Marcus Stroud (11)
DT	Rob Meier (8) John Henderson (16)
DE	Paul Spicer (16)
OLB	Nick Greisen (10)
	Clint Ingram (11)
MLB	Mike Peterson (5)
OLB	Daryl Smith (16)´
LCB	Rashean Mathis (16)
RCB	Brian Williams (15)
DB	Terry Cousin (4)
FS	Deon Grant (16)
SS	Donovin Darius (10)
	Gerald Sensabaugh (7

**PASSING YDS** YDS/ATT Garrard 145 60.2 1,735 49 20/119 80.5 Leftwich 183 108 59.0 1,159 6.33 51t 9/48 79.0 Gray 22 13 59.1 166 7.55 0 0 32 1/11 82.8 M. Jones 0 0 0 0 Ó/0 3,060 80.0 Jaguars 446 266 59.6 6.86 17 14 51t 30/178 Opponents 523 56.2 3,278 6.27 68t 35/200

HEAD COACH: J	ACK DEL RIO		RECORD:	: 11-5 (	.688)			STANDINGS: 2nd, AFC SOUTH
Sept. 9 Sept. 16 Sept. 23 Oct. 7 Oct. 14 Oct. 22 Oct. 28 Nov. 4 Nov. 11 Nov. 18 Nov. 15 Nov. 25 Dec. 2 OPPONENT Tennessee Atlanta • Denver At Mansas City Houston • Indianapolis Tampa Bay New Orleans New Orleans San Diego Buffalo • Indianapolis	L, 10-13 65 W, 13-7 61 W, 23-14 76 W, 17-7 76 W, 37-17 63 L, 7-29 67 W, 24-23 65 L, 24-41 70 W, 28-13 69 W, 24-17 66 W, 36-14 64	TI. RUSHING 1,437 Taylor 1,821 Jones-Drew 1,463 Garrard 1,917 G. Jones 1,715 Gray 1,164 Northcutt 1,133 Toefield 1,009 R. Williams 1,143 Podlesh 1,732 Jaguars 1,546 Opponents	NO 223 167 49 42 19 6 13 1 2 522 390	YDS 1,202 768 185 119 57 27 27 8 -2 2,391 1,605	AVG 5.4 4.6 3.8 2.8 3. 4.5 2.1 8.0 -1.0 4.6 4.1	LG 80t 57t 19 11 15 8 7 8 0 80t 42	TD 5 9 1 2 0 0 1 0 0 18 12	FGS 1-19 20-29 30-39 40-49 50+ Scobee 0/0 6/6 3/3 3/4 0/0 Carney 2/2 3/3 3/3 1/3 0/0 Jaguars 2/2 9/9 6/6 4/7 0/0 Opponents 0/0 5/6 7/8 6/8 0/1  Scobee: (22G) () () () () () () () () (48G) (46G, 33G, 22G, 23G, 20G) (46N, 47G) (21G, 20G, 33G) (36G) () ()  Jaguars: (22G) (35G, 27G) (19G, 27G, 18G) (20G, 48N) (42N, 37G) () (41G) (30G) () (48G) (46G, 33G, 22G, 23G, 20G) (46N, 47G) (21G, 20G, 33G) (36G) () ()
Dec. 9 Carolina Dec. 16 at Pittsburgh Dec. 30 at Houston Jan. 5 at Pittsburgh Jan. 12 at New England  • TV blace	W, 37-6 W, 29-22 W, 49-11 L, 28-42 W, 31-29 L, 20-31 68	,090 RECEIVING ,793 Wilford ,905 Northcutt Jones-Drew ,629 R. Williams Lewis M. Jones Wrighster	NO 45 44 40 38 37 24	YDS 518 601 407 629 391 317 123	AVG 11.5 13.7 10.2 16.6 10.6 13.2 7.2	LG 35 55t 43 80t 25 48 36	TD 3 4 0 10 2 4 1	Opponents: (20G, 31G) (43N, 26N), ( ) (31N) (20G, 35G, 33G) (36G, 20G) (44G, 22G, 42G) (46G, 43N, 52N, 34G) (36G, 49G) (23G) ( ) ( ) (49G, 39G) ( ) (41G) ( )  SACKS: Spicer 7.5, Meier 4, Hawkins 3.5, Hayward 3.5, McCray 3, Stroud 3, Henderson 2, Peterson 2, Smith 1.5, Cousin 1, Durant 1, Ingram 1, Mincey 1, Nelson 1
TOTAL FIRST DOWNS Rushing Passing Penalty Third Down: Made/Att. Third Down Pct. Fourth Down Pct. Fourth Down Pct.	328 28 127 9 180 18 21 1 100/219 80/ 45.7 39 19/33 11/ 57.6 47	G. Jones Estandia Taylor Angulo Broussard Smolko Toefield Jaguars Opponents	11 9 8 4 1 288 319	99 136 58 81 126 5 4 3,495 3,660	9.0 15.1 6.4 10.1 31.5 5.0 4.0 12.1 11.5	27 30 18 22 56 5 4 <b>80t</b> <b>58t</b>	2 0 0 1 1 0 0 28 20	Pettway 1, TEAM 1 Jaguars 37, Opponents 31  TACKLES (Solo-Assists-Total): Knight (95-37-132), Smith (79-38-117), Peterson (71-45-116), Nelson (57- 25-82), Durant (50-20-70), B. Williams (50-20-70), Mathis (47-20-67), Cousin (41-24-65), Ingram (41-24- 65), Spicer (36-14-50), Henderson (38-11-49), Meier (21-16-37), Stroud (24-11-35), Hayward (23-1-24), McCray (19-5-24), Glenn (13-6-19), Iwuh (10-7-17),
POSSESSION AVG. TOTAL NET YARDS Average per Game Total Plays Average Per Play NET YARDS RUSHING Average per Game Total Rushes	5,719 5,0 357.4 31: 1,022 97 5.6 5. 2,391 1,6 149.4 100 522 39	152 INTERCEPTIO 3.4 Nelson 70 Knight 8. Williams 10.3 Ingram Glenn Mathis Peterson	NS NO 5 4 3 1 1 1 1 1 1	YDS 76 31 10 39 28 23 12	AVG 15.2 7.8 3.3 39.0 28.0 23.0 12.0	LG 37 15 6 39t 28t 23 12	TD 0 0 0 1 1 0 0	Starks (11-5-16), Landri (12-2-14), Hawkins (11-2-13), Mincey (7-5-12), Fudge (7-3-10), Jackson (8-0-8), Sensabaugh (4-4-8), Pettway (4-3-7), Thompson (6-0-6), Thomas (2-3-5), McDaniel (4-0-4), Orr (2-1-3)  USUAL STARTING LINEUP  OFFENSE
NET YARDS PASSING Average per Game Sacked/Yards Lost Gross Yards Att./Completions Completion Pct. Had Intercepted PUNTS/AVERAGE NET PUNTING AVE.	208.0 21: 31/167 37/ 3,495 3,6 469/288 543/ 61.4 58 8 2 54/41.6 66/4	Cousin   Starks   Durant   Fudge   Jaguars   Opponents     Opponents     Opponents     Opponents   O	1 1 1 20 8 NO YDS			9 7 2 0 39t 75t	0 0 0 2 1	QB David Garrard (12) Quinn Gray (4)  RB Fred Taylor (15) FB Greg Jones (11) WR Ernest Wilford (14) WR Dennis Northcutt (11) Reggie Williams (6)
PENALTIES/YARDS FUMBLES/BALLS LOST TOUCHDOWNS Rushing Passing Returns  BY PERIODS 1 2	76/594 82/ 18/13 20/ 50 3 18 1 28 2	700 Jaguars Opponents 20 PUNT RET. Northcutt Jones-Drew Hawkins	NO 26 3 1	9 41.6 3 8 43.5 3 FC YD 13 24 0 28 0 0	57.3 4 S AVG 0 9.2 9.3 0.0	24 70 <u>LG</u> 37 17 0	<b>TD</b> 0 0 0 0	TE Marcedes Lewis (16) TE George Wrighster (6) LT Khalif Barnes (14) LG Vince Manuwai (15) C Brad Meester (11) Dennis Norman (5) RG Chris Naeole (8) Maurice Williams (10)
Jaguars   92   108     Opponents   47   104     SCORING   TD   RU   PA   RT     Scobee   0   0   0   0     Jones-Drew   10   9   0   1     Williams   10   0   10   0		411 304 C. Owens Starks Jaguars Opponents  KICKOFF RET.		0 0 1 0 0 56 14 32 4 21 YDS	0.0 5 4 10.1 8 7.8 <u>AVG</u>	0 0 56 <b>56</b> <b>24</b>	0 0 0 0 0	RT Tony Pashos (15)  DEFENSE  LE Reggie Hayward (10)  Bobby McCray (9)  DT Marcus Stroud (9)  Rob Meier (9)
Carney 0 0 0 0 0 Taylor 5 5 0 0 0 G. Jones 4 2 2 2 0 M. Jones 4 0 4 0 Wilford 3 0 3 0 Lewis 2 0 2 0 Garrard 1 1 0 0 Angulo Broussard 1 0 1 0 Glenn 1 0 0	20/21 9/11 0 0 0 0 0 0 0 0 0 0 0	47 C. Owens 24 Toefield 24 Wrighster 18 Landri 25 Smolko 6 Jaguars 6 Opponents	31 5 5 3 2 1 1 1 49 67	811 94 81 57 35 20 0 12 1,110 1,323	26.2 18.8 16.2 19.0 17.5 20.0 0.0 12.0 22.7 19.7	100t 31 22 26 29 20 0 12 100t 104t	1 0 0 0 0 0 0 0 1 2	DT John Henderson (15)  RE Paul Spicer (12)  OLB Clint Ingram (11)  Justin Durant (8)  MLB Mike Peterson (10)  OLB Daryl Smith (15)  LCB Rashean Mathis (14)  RCB Brian Williams (14)  Aaron Glenn (4)  FS Reggie Nelson (15)  SS Sammy Knight (15)
Ingram 1 0 0 1 D. Smith 1 0 0 1 Toefield 1 1 0 0 Wrighster 1 0 1 0 Jaguars 50 18 28 4 Opponents 35 12 20 3	0 0 0 0 46/48 21/24 0 32/32 18/23 1	6 6 6 6 6 411 Garrard Gray Jaguars 1-2,	Opponent	S 3-3  CMP F 208 6 80 5 288 6	PCT YE 4.0 2,5 5.6 98 1.4 3,4 8.7 3,6	7 86 6 <b>95 7</b>	5/ATT .72 .85 .45 .74	Gerald Sensabaugh (2)

HEAD	$\mathbf{c}$	ш. п	A C V	NC1 I	חוח
ПГАП	1411 <i>1</i> 214	ID: 41/	AI4N	IIFI I	KIII

**RESULT** 

L, 10-17

13

67/43.3

67/36.9

104/813

23/11

17

15

3

4

67/43.0 67/36.8

80/691

15.4

41

14 25

PTS

<u>0T</u>

**PASSING** 

535

2

537

335

0

335

297

62.6

0.0

62.4

63.9

Garrard

Lemon

**Jaguars** 

Opponents 465

ATT.

69,143

**OPPONENT** 

Tennessee

DATE Sept. 7

#### RECORD: 5-11 (.313)

#### STANDINGS: 4TH, AFC SOUTH

Sept. 14		Buffalo	L, 16-20	65,167	Taylor	143	556	3.9	34	1
Sept. 21	at	Indianapolis	W, 23-21	65,938	Garrard	73	322	4.4	24	2
Sept. 28			V, 30-27 (OT)	64,061	0wens	2	43	21.5	41t	2
0ct. 5		Pittsburgh	L, 21-26	65,908	G. Jones	2	13	6.5	13	0
Oct. 12	at	Denver	W, 24-17	75,674	Northcutt	1	9	9.0	9	0
Oct. 26		Cleveland	L, 17-23	64,775	Washington	4	9	2.3	6	0
Nov. 2	at	Cincinnati	L, 19-21	64,238	Williamson	1	1	1.0	1	0
Nov. 9	at	Detroit	W, 38-14	52,631	Williams	1	0	0.0	0	0
Nov. 16		Tennessee	L, 14-24	65,258	Lemon	2	-3	-1.5	-1	0
Nov. 23		Minnesota	L, 12-30	65,064	Jaguars	426	1,774	4.2	46t	17
Dec. 1	at	Houston	L, 17-30	70,809	Opponents	428	1,709	4.0	40t	14
Dec. 7	at	Chicago	L, 10-23	61,736						
Dec. 14		Green Bay	W, 20-16	65,457	RECEIVING	NO	YDS	AVG	<u>LG</u>	TD
Dec. 18		Indianapolis	L, 24-31	65,648	M. Jones	65	761	11.7	35	2
Dec. 28	at	Baltimore	L, 7-27	71,366	Jones-Drew	62	565	9.1	26	2
					Northcutt	44	545	12.4	41	2
			<u>JAGUARS</u>	<u>OPP.</u>	Lewis	41	489	11.9	30t	2
TOTAL FIR		OWNS	312	289	Williams	37	364	9.8	32	3
Rushing			107	98	Walker	16	217	13.6	32	0
Passing			183	166	Taylor	16	98	6.1	17	0
Penalty			22	25	G. Jones	13	116	8.9	22	1
		Made/Att.	87/213	82/200	Porter	11	181	16.5	33	1
Third Do			40.8	41.0	Estandia	10	113	11.3	23	0
		: Made/Att.	14/24	5/11	Angulo	8	63	7.9	17	0
Fourth (			58.3	45.5	Williamson	5	30	6.0	10t	1
POSSESSI			31:22	28:38	Wrighster	5 2 2	35	17.5	27	0
TOTAL NET			5,106	5,295	0wens		17	8.5	10	0
Average		Game	319.1	330.9	Pearman	1	23	23.0	23t	1
Total Pl			1,005	922	Washington	1	9	9.0	9	0
Average			5.1	5.7	Garrard	1	-6	-6.0	-6	0
NET YARD			1,774	1,709	Jaguars	335	3,620	10.8	41	15
Average			110.9	106.8	Opponents	297	3,777	12.7	56t	25
Total Ru			426	428						
NET YARD			3,332	3,586	INTERCEPTIONS	NO	YDS	AVG	LG	<u>TD</u> 2
Average			208.3	224.1	Mathis	4	151	37.8	72t	
Sacked/		Lost	42/288	29/191	Sensabaugh	4	38	9.5	23	0
Gross Ya			3,620	3,777	Williams	2	31	15.5	27	0
Att./Cor			537/335	465/297	Nelson	2	0	0.0	0	0
Complet	non l	ct.	62.4	63.9	Harvey	1	0	0.0	0	0

<u>FGS</u> Scobee	<u>1-19</u> 0/0	<u>20-29</u>	30-39 3/6	<b>40-49</b> 5/7	<u>50+</u>
Jaguars	0/0	7/7	3/6	5/7	4/5
Opponents	0/0	9/9	10/12	6/7	2/2

**Scobee:** (37N, 27G) (28G, 50G, 39G) (26G, 21G, 51G) (46G, 40G, 37G) ( ) (48G) (38B, 53G) (52G, 26G) (34G) ( ) (21G, 46N, 38N) (43N, 29G) (42G) (51N) (44G) ( )

**Opponents:** (476) (21G, 45G) () (27G, 47G) (38G, 23G) (39G) (32G, 20G, 42G) () (33B) (32G) (54G, 32G, 22G) (38G, 50G, 20G) (22G, 36G, 35G) (22G, 23G, 38G) (30N, 45G) (32G, 48N, 41G)

**SACKS:** Hayward 4.5, Harvey 3.5, Spicer 3.5, Groves 2.5, Smith 2.5, Henderson 2.0, Ingram 2.0, Landri 2.0, Meier 2.0, Kennedy 1.0, Mathis 1.0, Mincey 1.0, Peterson 1.0, McDaniel 0.5 Jaguars 29, Opponents 42

**TACKLES (Solo-Assists-Total):** Peterson (88-51-139), Smith (89-41-130), Durant (81-32-113), B. Williams 5mith (89-41-130), burdint (81-32-113), B. Wittdins (78-11-90), Sensabaugh (70-12-82), Ingram (38-34-72), Nelson (45-19-64), Henderson (37-16-53), Spicer (34-16-50), Meier (31-14-45), Harvey (23-12-35), Mathis (33-0-33), Hayward (24-7-31), Florence (24-2-26), Landri (12-11-23), McDaniel (15-7-22), Prioleau (15-3-18), Groves (12-5-17), T. Williams (15-0-15), Kennedy (4-4-8), Witherspoon (7-0-7), Mincey (3-3-6), Twuh (0-2-2) Iwuh (0-2-2)

#### **USUAL STARTING LINEUP**

#### **OFFENSE**

ΩR

David Garrard (16)

Fred Taylor (13)

.,,	Maurica James Draw (2)
	Maurice Jones-Drew (3)
FB	Greg Jones (7)
WR	Reggie Williams (11)
	Jerry Porter (6)
WR	Matt Jones (10)
VVIX	
	Troy Williamson (2)
TE	Marcedes Lewis (15)
TE	Richard Angulo (7)
	Greq Estandia (2)
LT	Khalif Barnes (16)
LG	Vince Manuwai (1)
	Uche Nwaneri (15)
C.	Brad Meester (10)
•	Dennis Norman (6)
D.C	
RG	Maurice Williams (1)
	Milford Brown (4)
	Tutan Reyes (3)
	Dennis Norman (8)
	Denins Norman (0)

#### DEFENSE

Tony Pashos (16)

	Tony McDaniel (3)
DT	Rob Meier (15)
DE	Reggie Hayward (13)
OLB	Daryl Smith (8)
	Clint Ingram (8)
MLB	Mike Peterson (10)
	Daryl Smith (6)
OLB	Clint Ingram (4)
	Justin Durant (12)
CB	Rashean Mathis (12)
	William James (1)
CB	Drayton Florence (8)
	Brian Williams (11)
FS	Reggie Nelson (13)
	Gerald Sensabaugh (3)
CC	Drian Williams (E)

Jaguars Opponents		58 01	88 10				3 0	302 367
SCORING Scobee Jones-Drew Owens Williams Garrard M. Jones Lewis Mathis Northcutt G. Jones Pearman Porter Taylor Williamson Jaguars Opponents	TD 0 14 3 3 2 2 2 2 1 1 1 1 1 35 41	RU 0 12 2 0 0 0 0 0 0 0 0 1 0 17 17 14	PA 0 2 0 3 0 2 2 0 2 1 1 1 0 1 15 25	RT 0 0 1 0 0 0 0 0 0 0 0 0 0 0 0 0 0 0 0	PAT 33/33 33/33 40/40	<u>FG</u> 19/25 19/25 27/30	\$\overline{S}\$ 0 0 0 0 0 0 0 0 0 0 0 0 0 0 0 0 0 0 0	TP 90 84 18 12 12 12 12 6 6 6 6 6 6 8 302 367

2

1

Had Intercepted

PUNTS/AVERAGE

**NET PÚNTING AVE.** 

PENALTIES/YARDS

TOUCHDÓWNS

Rushing

Passing

Returns **BY PERIODS** 

FUMBLES/BALLS LOST

RUSHING Jones-Drew Taylor Garrard Owens G. Jones Northcutt Washington Williamson Williams Lemon Jaguars Opponents	NO 197 143 73 2 2 1 4 1 1 2 426 428	YDS 824 556 322 43 13 9 1 0 -3 1,774 1,709	AVG 4.2 3.9 4.4 21.5 6.5 9.0 2.3 1.0 0.0 -1.5 4.2 4.0	46t 34 24 41t 13 9 6 1 0 -1 46t 40t	TD 12 1 2 2 0 0 0 0 0 0 17 14
RECEIVING M. Jones Jones-Drew Northcutt Lewis Williams Walker Taylor G. Jones Porter Estandia Angulo Williamson Wrighster Owens Pearman Washington Garrard Jaguars Opponents	NO 65 62 44 41 37 16 16 13 11 10 8 5 2 2 1 1 1 335 297	YDS 761 565 545 489 364 217 98 116 181 113 63 30 35 17 23 9 -6 3,620 3,777	AVG 11.7 9.1 12.4 11.9 9.8 13.6 6.1 8.9 16.5 11.3 7.9 6.0 17.5 23.0 9.0 -6.0 10.8 12.7	LG 35 26 41 30t 32 32 17 22 33 23 17 10t 27 10 23t 9 -6 41 56t	TD 2 2 2 2 3 0 0 1 1 0 0 1 0 1 5 25
INTERCEPTIONS Mathis Sensabaugh Williams Nelson Harvey Jaguars	NO 4 4 2 2 1 13	YDS 151 38 31 0 0	AVG 37.8 9.5 15.5 0.0 0.0 16.9	LG 72t 23 27 0 0	TD 2 0 0 0 0 2
Opponents	13	181	13.9	42	1
_ •		AVG N 43.6 3 43.2 3 43.3 3			1 B 0 0 0
PUNTING NO Weatherford 21 Podlesh 46 Jaguars 67	YDS 915 1,989 2,904 2,878 NO 17 7 5 29	AVG N 43.6 3 43.2 3 43.3 3	13.9 NET TB 7.7 3 6.6 5 6.9 8 6.8 7 S AVG 2 11.3 9.9 4 2.8 5 9.5	42 <u>IN</u> <u>LG</u> 2 57 12 60 14 60	1 B 0 0 0
PUNTING Veatherford Podlesh 46 Jaguars 67 Opponents 67  PUNT RET. Witherspoon Jones-Drew Northcutt Jaguars	YDS 915 1,989 2,904 2,878 NO 17 7 5 29	AVG 43.6 3 43.2 3 43.0 3 FC 9 192 1 69 7 14 17 275	13.9 NET TB 7.7 3 6.6 5 6.9 8 6.8 7 S AVG 2 11.3 9.9 4 2.8 5 9.5	12	1 <u>B</u> 0 0 0 0 0 0 0 0

**YDS** 

3,620

0

3,620

3,777

YDS/ATT

6.77

0.00

6.74

15

0

13 41

0 0 SK/YDS

42/288

0/0

42/288

29/191

81.7

39.6

81.4

#### DE Paul Spicer (10) Derrick Harvey (9) John Henderson (14)

וט	KOD Meier (15)
DE	Reggie Hayward (13)
OLB	Daryl Smith (8) `´
	Clint Ingram (8)
MLB	Mike Peterson (10)
	Daryl Smith (6)
OLB	Clint Ingram (4)
	Justin Durant (12)
CB	Rashean Mathis (12)
	William James (1)
CB	Drayton Florence (8)
	Brian Williams (11)
FS	Reggie Nelson (13)
	Gerald Sensabaugh (3)
SS	Brian Williams (5)

Gerald Sensabaugh (10)

#### **HEAD COACH: JACK DEL RIO**

<b>OPPONENT</b>	RESULT	ATT.
Indianapolis	L, 12-14	65,757
Arizona •	L, 17-31	46,520
Houston	W, 31-24	70,083
Tennessee •	W, 37-17	49,014
Seattle	L, 0-41	67,228
St. Louis • V	V, 23-20 (OT)	42,088
Tennessee	L, 13-30	69,143
Kansas City •	W, 24-21	45,546
N.Y. Jets	W, 24-22	76,313
Buffalo •	W, 18-15	47,757
San Francisco	L, 3-20	69,732
Houston •	W, 23-18	42,079
Miami ●	L, 10-14	60,457
Indianapolis	L, 31-35	63,753
New England	L, 7-35	68,756
Cleveland	L, 17-23	66,935
	Indianapolis Arizona • Houston Tennessee • Seattle St. Louis • Tennessee Kansas City • N.Y. Jets Buffalo • San Francisco Houston • Miami • Indianapolis New England	Indianapolis

TV Blackout

• TV Blac	ckout			
TOTAL FIRST DOWNS Rushing Passing Penalty 3rd Down: Made/Att 3rd Down Pct. 4th Down Pct. 4th Down Pct. 4th Down Pct. TOTAL NET YARDS Avg. Per Game Total Plays Avg. Per Play Net Yards Rushing Avg. Per Game Total Rushes NET YARDS PASSING Avg. Per Game Sacked/Yards Lost Gross Yards Attempts/Completions Completion Pct. Had Intercepted PUNTS/AVERAGE NET PUNTING AVG. PENALTIES/YARDS FUMBLES/BALL LOST TOUCHDOWNS Rushing Passing Returns	JAGUARS 300 114 170 16 102/226 45.1% 12/21 57.1% 30:08 5,385 336.6 1010 5.3 2,029 126.8 447 3,356 209.8 44/243 3,599 519/315 60.7% 10 72/41.9 72/38.3 70/542 26/13 34 19 15 0	OPP. 307 100 191 16 94/209 45.0% 12/17 70.6% 29:52 5,637 352.3 982 5.7 1,863 116.4 458 3,774 235.9 14/79 3,853 510/345 67.6% 15 62/44.9 62/39.5 64/498 22/10 44 12 28		
BY PERIODS         1         2           Jaguars         48         113           Opponents         69         157	$\frac{3}{46}$ $\frac{4}{80}$ 75 79	0T PTS 3 290 0 380		
SCORING         TD         RU         PA         RT           Jones-Drew         16         15         1         0           Scobee         0         0         0         0           Sims-Walker         7         0         7         0           Garrard         3         3         0         0           Lewis         2         0         2         0           Miller         2         0         2         0           Hughes         1         0         1         0           Jennings         1         1         0         0           Thomas         1         0         1         0           Jaguars         34         19         15         0           Opponents         44         12         28         4	PAT 0/0 0/0 30/31 18/28 0/0 0/0 0/0 0/0 0/0 0/0 0/0 0/0 0/0 0/0 0/0 0/0 0/0 0/0 0/0 0/0 0/0 0/0 30/31 18/23 38/38 24/23	0 42 0 20 0 12 0 12 0 6 0 6 0 6 0 6		

#### RECORD: 7-9 (.438)

RUSHING Jones-Drew Garrard Jennings M. Thomas G. Jones Miller Owens Jaguars Opponents	NO 312 77 39 12 4 1 2 447 458	YDS 1,391 323 202 86 23 3 1 2,029 1,863	AVG 4.5 4.2 5.2 7.2 5.8 3.0 0.5 4.5 4.1	LG 80t 30 28t 22 11 3 3 80t 89t	TD 15 3 1 0 0 0 0 19 12
RECEIVING Sims-Walker Jones-Drew Holt M. Thomas Lewis Miller Jennings Wilford Dillard Hughes G. Jones Williamson Potter Jaguars Opponents	NO 63 53 51 48 32 21 16 11 6 5 3 3 1 315 345	YDS 869 374 722 453 518 212 101 123 106 70 14 34 3 3,599 3,853	AVG 13.8 7.1 14.2 9.4 16.2 10.1 6.3 11.2 17.7 14.0 2.8 11.3 3.0 11.4 11.2	LG 61t 19 63 28 47 62 14 30 33 35t 9 13 3 63 98t	TD 7 1 0 1 2 2 0 0 1 0 0 0 15 28
INTERCEPTIONS D. Cox Mathis A. Smith G. Alexander Groves Durant Considine D. Smith Jaguars Opponents	NO 4 3 2 2 1 1 1 1 1 15 10	YDS 6 46 34 23 37 27 25 10 208 234	AVG 1.5 15.3 17.0 11.5 37.0 27.0 25.0 10.0 13.9 23.4	LG 6 29 30 22 37 27 25 10 37 56	TD 0 0 0 0 0 0 0 0 0 0 0 0
PUNTING NO Podlesh 72 Jaguars 72 Opponents 62	YDS 3,017 3,017 2,78	7 41.9 3 <b>7 41.9 3</b>	NET TB 88.3 5 88.3 5 9.5 5	IN LG 23 64 23 64 21 70	0 <b>0</b>
PUNT RET. M. Thomas Witherspoon Jones-Drew Hughes Middleton Starks Jaguars Opponents	NO 14 7 2 2 1 1 27 38	FC 4 11. 3 78 0 19 0 18 0 0 0 7 7 23 15	8 8.4 8 11.1 9.5 9.0 0.0 0.0 8.6	LG 44 42 12 11 0 0 44 13	TD 0 0 0 0 0 0 0
KICKOFF RET. M. Thomas Witherspoon Jones-Drew Jennings Owens Underwood Miller Ellison Wilford Jaguars Opponents 2-POINT CONVE	NO 26 24 4 3 3 2 2 1 1 66 47	YDS 644 568 102 56 49 38 19 16 0 1,492 1,069	AVG 24.8 23.7 25.5 18.7 16.3 19.0 9.5 16.0 0.0 22.6 22.7	LG 43 42 30 24 29 24 16 16 0 43 93t	TD 0 0 0 0 0 0 0 0 0 0 0 0 0 0
2-POINT CONVE Jaguars 1-3, Op					

#### STANDINGS: 4th, AFC SOUTH

FGS 1-19	20-29	<u>30-39</u>	<u>40-49</u>	<u>50+</u>
Scobee 0/0	7/8	4/4	3/7	4/9
Jaguars 0/0	7/8	4/4	3/7	4/9
Opponents 0/0	12/12	4/5	7/8	1/3

Scobee: (24G, 46G, 63N) (30G, 46B) (52G) (22G, 50G, 55N, 33G) ( ) (58N, 36G) ( ) (53N, 27G) (49N, 21G) (29G) (40N, 32G, 21N) (51G, 46G, 24G) (25G) (50G, 57N) ( ) (47G, 43N)

**Opponents:** (52N) (45G, 48N) (27G) (29G) (47G, 27G) (52G, 27G) (48G, 25G, 45G) (45G, 21G, 56N) (32G, 37G, 40G) (26G, 28G, 22G) (46G, 27G) (32G) (38N) ( ) ( ) (27G, 21G, 33G)

SACKS: Henderson 3.0, Harvey 2.0, Knighton 1.5, D. Smith 1.5, Ingram 1.0, Stanley 1.0, Hayward 1.0, Durant 1.0, Ellison 1.0, Landri 1.0

Jaguars 14.0, Opponents 44.0

**TACKLES (Solo-Assists-Total):** D. Smith (101-49-150), Durant (90-45-135), Ingram (47-30-77), Nelson (60-17-77), Cox (56-20-76), Harvey (37-32-69), Henderson (27-33-60), Alexander (39-19-58), Allen (35-23-58), Knighton (29-24-53), Mathis (28-12-40), Iwuh (26-12-38), Considine (24-12-36), Brackenridge (23-11-34), Groves (22-12-34), Ellison (16-12-28), A. Smith (21-7-28), Stanley (17-7-24), Landri (8-7-15), Russell (6-8-14), Ju. Williams (6-4-10), B. Smith (4-5-9), Starks (4-3-7), Middleton (7-0-7), Navarre (3-2-5), Hayward (2-1-3), Harrington (1-0-1), Peterson (0-1-1)

#### **USUAL STARTING LINEUP**

#### OFFENSE

QB	David Garrard (16)
RB	Maurice Jones-Drew (16)
FB	Greg Jones (7)
WR	Mike Sims-Walker (14)
	Mike Thomas (4) `´
WR	Torry Holt (12)
TE	Marcedes Lèwis (15)
	Ernest Wilford (7)
LT	Eugene Monroe (13)
	Tra Thomas (3)
LG	Vince Manuwai (16)
C	Brad Meester (16)
RG	Uche Nwaneri`(13)
	Maurice Williams (3)
RT	Eben Britton (15)`´
	Maurice Williams (1)

#### DEFENSE

DE	Derrick Harvey (16)
DT	John Henderson (15)
	Atiyyah Ellison (2)
DT	Terrance Knighton (16)
DE	Quentin Groves (7)
	Atiyyah Ellison (4)
OLB	Daryl Smith (16)
MLB	Justin Durant (13)
OLB	Clint Ingram (12)
CB	Rashean Mathis (10)
	Tryon Brackenridge (5)
CB	Derek Cox (16)
FS	Reggie Nelson (14)
	Anthony Smith (2)
SS	Sean Considine (6)
	Gerald Alexander (10)

**PASSING CMP YDS** YDS/ATT <u>ATT</u> TD INT LG SK/YDS RTG Garrard 516 314 60.9 3,597 7.0 15 10 63 42/236 83.5 2/7 **44/243** McCown 3 1 33.3 0.7 0 0 42.4 519 3,599 315 **Jaguars** 60.7 6.9 15 10 63 83.2 Opponents 510 345 67.6 3,853 7.6 28 15 98t 14/79 96.0

#### **HEAD COACH: JACK DEL RIO**

DATE		OPPONENT	RESULT	ATT.
Sept. 12		Denver	W, 24-17	63,636
Sept. 19	at	San Diego	L, 13-38	62,691
Sept. 26		Philadelphia	L, 3-28	63,256
Oct. 3		Indianapolis	W, 31-28	63,111
Oct. 10	at	Buffalo	W, 36-26	58,304
Oct. 18		Tennessee	L, 3-30	63,625
Oct. 24	at	Kansas City	L, 20-42	69,105
Oct. 31	at	Dallas	W, 35-17	81,395
Nov. 14		Houston	W, 31-24	62,340
Nov. 21		Cleveland	W, 24-20	62,254
Nov. 28	at	N.Y. Giants	L, 20-24	78,533
Dec. 5	at	Tennessee	W, 17-6	69,143
Dec. 12		<b>Oakland</b>	W, 38-31	62,570
Dec. 18	at	Indianapolis	L, 24-34	67,147
Dec. 26		Washington	L, 17-20 (OT)	63,470
Jan. 2	at	Houston	L, 17-34	71,023

Jan. 2 at Houston	L, 17-34	71,023
TOTAL FIRST DOWNS Rushing Passing Penalty 3rd Down: Made/Att 3rd Down Pct. 4th Down: Made/Att 4th Down Pct. POSSESSION AVG. TOTAL NET YARDS Avg. Per Game Total Plays Avg. Per Play Net Yards Rushing Avg. Per Game Total Rushes NET YARDS PASSING	JAGUARS 330 148 161 21 81/203 39.9% 16/25 64.0% 31:43 5,460 341.3 1019 5.4 2,395 149.7 512 3,065	OPP. 316 98 197 21 78/189 41.3% 8/18 44.4% 28:17 5,949 371.8 948 6.3 1,945 121.6 416 4,004
Avg. Per Game Sacked/Yards Lost Gross Yards Attempts/Completions Completion Pct. Had Intercepted PUNTS/AVERAGE NET PUNTING AVG. PENALTIES/YARDS FUMBLES/BALL LOST TOUCHDOWNS	38/291 3,356 469/291 62.0% 21 57/43.8 57/39.2 83/675 23/12	250.3 26/189 4,193 506/329 65.0% 13 64/42.4 64/36.5 85/748 12/5 50
Rushing Passing Returns  BY PERIODS 1 2	14 26 1	19 28 3

Jaguars Opponents		43 38	12 92	-	86 102	95 134	3	353 419
SCORING Scobee Lewis Jones-Drew Sims-Walker Garrard Thomas Jennings J. Hill Miller Osgood	TD 0 10 7 7 5 5 4 1 1	RU 0 0 5 0 5 0 4 0 0 0 14	PA 0 10 2 7 0 4 0 1 1	RT 0 0 0 0 0 1 0 0 0 0 0 0	PAT 41/41 0/0 0/0 0/0 0/0 0/0 0/0 0/0 0/0 0/0	FG 22/28 0/0 0/0 0/0 0/0 0/0 0/0 0/0 0/0 0/0 0/	\$\frac{\sigma}{0}\$ 0 0 0 0 0 0 0 0 0 0 0 0 0 0 0 0 0 0	TP 107 60 42 42 30 30 24 6 6 6 353
Jaguars Opponents	41 50	19	26 28	3	41/41 48/48	22/28 23/25	3 0	419

#### **RECORD: 8-8 (.500)**

RUSHING Jones-Drew Jennings Garrard Karim M. Thomas Edwards Miller Bouman G. Jones McCown Jaguars Opponents	NO 299 84 66 35 12 9 2 2 2 1 512 416	YDS 1,324 459 279 160 114 34 9 8 4 4 2,395 1,945	AVG 4.4 5.5 4.2 4.6 9.5 3.8 4.5 4.0 2.0 4.0 4.7 4.7	LG 37 74t 25t 15 33 14 8 6 3 4 74t 70	TD 5 4 5 0 0 0 0 0 0 14 19
RECEIVING M. Thomas Lewis Sims-Walker Jones-Drew Jennings Miller J. Hill G. Jones Underwood Osgood Potter Karim Bolen Wilford Jaguars Opponents	NO 66 58 43 34 26 20 11 11 8 6 3 3 1 1 291 329	YDS 820 700 562 317 223 216 248 47 111 60 24 10 15 3 3,356 4,193	AVG 12.4 12.1 13.1 9.3 8.6 10.8 22.5 4.3 13.9 10.0 8.0 3.3 15.0 3.0 11.5 12.7	EG 50t 42t 39 75 525 52t 48t 12 22 24t 10 7 15 3 75 67t	TD 4 10 7 2 0 1 1 0 0 0 0 0 0 26 28
INTERCEPTIONS D. Cox A. Smith Mathis Greene D. Smith Carey Middleton D. Jones Considine Knighton Jaguars Opponents	NO 4 1 1 1 1 1 1 1 1 1 1 1 1 1 1 1 1 1 1	YDS 14 47 24 8 8 7 2 0 -2 -3 105 263	AVG 3.5 47.0 24.0 8.0 7.0 2.0 0.0 -2.0 -3.0 8.1 12.5	LG 14 47 24 8 8 7 2 0 -2 -3 47 38	TD 0 0 0 0 0 0 0 0 0 0 0 0
PUNTING 57 Podlesh 57 Jaguars 57 Opponents 64	2,496 <b>2,496</b>	43.8 43.8	NET TB 39.2 7 39.2 7 36.5 1	IN LG 26 63 26 63 16 66	B 0 0 1
PUNT RET. M. Thomas Brackenridge Osgood Mathis Jaguars Opponents	NO 34 1 1 0 36 19	FC 7 35 0 1 0 0 1 0 0 8 35 15 12	10.5 1.0 0.0  10.0	LG 78t 1 0  78t 13	TD 1 0 0 0 1 0
KICKOFF RET. Karim Underwood Bolen J. Hill Miller Owens Potter Wilford Jaguars Opponents	NO 50 24 1 1 1 1 1 80 59	YDS 1,248 561 5 30 22 22 15 0 1,903 1,266	AVG 25.0 23.4 5.0 30.0 22.0 22.0 15.0 0.0 23.8 21.5	LG 65 53 5 30 22 22 15 0 <b>65</b> 46	TD 0 0 0 0 0 0 0 0 0 0

#### STANDINGS: 2ND, AFC SOUTH

<u>FGS</u>	<u>1-19</u>	<u>20-29</u>	<u>30-39</u>	<u>40-49</u>	<u>50+</u>
Scobee	2/2	3/3	6/7	9/14	2/2
Jaguars	2/2	3/3	6/7	9/14	2/2
Opponents	0/0	9/9	10/10	3/3	1/3
			•		-

**Scobee:** (45G) (44G, 48G) (51G) (59G) (49G, 49G, 34G, 40G, 46G) (33G) (35G, 18G) ( ) (38G, 39N, 43N) (47G) (22G, 42G) (26G, 49B, 48N) (19G) (22G) (44N, 34G) (39G, 46N)

**Opponents:** (54 G) (41G) ( ) ( ) (29G, 22G) (26G, 33G, 36G) ( ) (34G) (24G) (51N, 38G, 51N, 41G) (22G, 29G, 28G) (37G, 30G) (26G) (34G, 37G) (48G, 31G) (26G, 33G)

SACKS: Mincey 5.0, Kampman 4.0, Knighton 4.0, Alualu 3.5, D. Smith 3.5, Harvey 2.5, Hart 1.5, Considine 1.0, Middleton 1.0

Jaguars 26.0, Opponents 38.0

**TACKLES (Solo-Assists-Total):** D. Smith (109-47-156), Morrison (87-54-141), Durant (71-28-99), Knighton (52-32-84), Alualu (50-27-77), Greene (44-33-77), Mincey (41-28-69), Mathis (36-23-59), Kampman (34-21-55), Allen (38-16-54), Considine (33-19-52), D. Cox (36-16-52), Carey (29-22-51), Middleton (26-16-42), Harvey (16-18-34), Lane (20-13-33), D. Jones (22-5-27), Douzable (13-14-27), A. Smith (13-3-16), G. Alexander (6-9-15), Hart (9-4-13), Mosley (2-4-6), Brackenridge (4-0-4), Cohen (3-0-3), Morgan (2-1-3), Hamlin (2-1-3), Bowen (1-0-1)

#### USUAL STARTING LINEUP

#### OFFENSE

QB	David Garrard (14)
RB	Maurice Jones-Drew (14)
	Rashad Jennings (3) (
FB	Greg Jones (13)
WR	Mike Sims-Walker (13)
	Kassim Osgood (3)
WR	Mike Thomas (11)
TE	Marcedes Lewis (16)
	Zach Miller (5)
LT	Eugene Monroe (15)
LG	Vince Manuwai (11)
	Justin Smiley (5)
C	Brad Meester (16)
RG	Uche Nwaneri`(16)
RT	Jordan Black (9)
	Eben Britton (7)

#### DEFENSE

Aaron Vamaman (0)

DΕ

DΕ	Aaron Kampman (8)
	Jeremy Mincey (8)
DT	Terrance Knighton (16)
DT	Tyson Alualu (16) `´
DE	Austen Lane (9)
	Derrick Harvey (7)
OLB	Daryl Smith (16)
MLB	Kirk Morrison (16)
OLB	Justin Durant (9)
	Russell Allen (4)
CB	Rashean Mathis´(16)
CB	Derek Cox (11)
	David Jones (5)
FS	Don Carey (1Ò)
	Gerald Alexander (3)
	Sean Considine (3)
SS	Courtney Greene (11)
	Anthony Smith (3)

**PASSING** <u>ATT</u> <u>LG</u> 75 366 266 64.5 2,734 7.5 15 33/253 Garrard Edwards 49 26 53.1 280 5.7 44 4/32 51.4 52.9 29 1/6 Bouman 18 222 6.5 19 57.9 120 6.3 25 0/0 McCown 11 76.6 Jones-Drew 0/0 1 0 0.0 0 0.0 0 0 0.0 469 291 62.0 3,356 75 38/291 **Jaquars** 7.2 26 21 83.4 Opponents 506 4,193

2-POINT CONVERSIONS: Jaguars 0-0, Opponents 1-2

#### HEAD COACH: JACK DEL RIO (11 GAMES), MEL TUCKER (5 GAMES)

Sept. 26 a cot. 2 cot. 9 cot. 16 a cot. 24 cot. 30 a cot. 13 cot. 20 c	opponent Tennessee at N.Y. Jets at Carolina New Orleans Cincinnati Pittsburgh Baltimore at Houston Indianapolis at Cleveland Houston San Diego Tampa Bay Atlanta at Tennessee Indianapolis				W, 1 L, 1 L, 1 L, 2 L, 1 W, L, 1 W, L, 1 L, 1 W, 4 L, 1	SULT 16-14 3-32 0-16 0-23 20-30 3-17 12-7 4-24 17-3 0-14 4-38 4-41 7-23 19-13	ATT. 61,619 78,834 71,704 62,471 61,799 62,934 62,976 71,412 64,619 63,498 62,004 62,743 62,562 68,856 69,143 62,481	
				2 1 1 33 6, 35 30 4, 25 1, 4 2, 469 51 99/ 77/ 27	W, 19-13  JAGUARS 251 103 122 26 81/241 33.6% 6/17 35.3% 30:02 4,149 259.3 1,002 4,1 1,970 123.1 489 2,179 136.2 44/331 2,510 469/240 51.2% 15 99/41.9 99/36.5 77/680 27/8 25 9 12			
BY PERIODS Jaguars Opponents		<u>1</u> 44 83	10 10	0	3 33 64	<u>4</u> 66 79	<u>0T</u> 0 0	PTS 243 329
SCORING Scobee Jones-Drew Hill West Cloherty Collins Dillard Jones Miller Potter Shorts Thomas Youboty Jaguars Opponents	TD 0 11 3 2 1 1 1 1 1 1 1 2 5 3 7	RU 0 8 0 0 0 0 0 0 0 0 0 0 0 0 0 9 14	PA 0 3 3 2 0 0 1 0 1 0 1 1 0 12 21	RT 0 0 0 0 1 1 0 0 0 1 4 2	PAT 24/24 0/00 0/00 0/00 0/00 0/00 0/00 0/0	0/ 0/ 0/ 0/ 0/ 0/ 0/ 0/ 0/ 0/ 4 23/	25	93 66 18 12 6 6 6 6 6 6 6 6 6 6 243

#### RECORD: 5-11 (.313)

RUSHING Jones-Drew Jennings Garrard Karim M. Thomas Edwards Miller Bouman G. Jones McCown Jaguars Opponents	NO 299 84 66 35 12 9 2 2 2 1 512 416	YDS 1,324 459 279 160 114 34 9 8 4 4 2,395 1,945	AVG 4.4 5.5 4.2 4.6 9.5 3.8 4.5 4.0 2.0 4.7 4.7	LG 37 74t 25t 15 33 14 8 6 3 4 74t 70	TD 5 4 5 0 0 0 0 0 14 19
RECEIVING M. Thomas Lewis Sims-Walker Jones-Drew Jennings Miller J. Hill G. Jones Underwood Osgood Potter Karim Bolen Wilford Jaguars Opponents	NO 66 58 43 34 26 20 11 11 8 6 3 1 1 291 329	YDS 820 700 562 317 223 216 248 47 111 60 24 10 15 3 3,356 4,193	AVG 12.4 12.1 13.1 9.3 8.6 10.8 22.5 4.3 13.9 10.0 8.0 3.3 15.0 3.0 11.5 12.7	LG 50t 42t 39 75 25 52t 48t 12 22 24t 10 7 15 3 <b>75</b>	TD 4 10 7 2 0 1 1 0 0 0 0 0 26 28
INTERCEPTIONS D. Cox A. Smith Mathis Greene D. Smith Carey Middleton D. Jones Considine Knighton Jaguars Opponents	NO 4 1 1 1 1 1 1 1 1 1 1 1 1 1 1 1 1 1 1	YDS 14 47 24 8 8 7 2 0 -2 -3 105 263	AVG 3.5 47.0 24.0 8.0 8.0 7.0 2.0 0.0 -2.0 -3.0 8.1 12.5	LG 14 47 24 8 8 7 2 0 -2 -3 47 38	TD 0 0 0 0 0 0 0 0 0 0 0
PUNTING NO Podlesh 57 Jaguars 57 Opponents 64	<u>YDS</u> 2,496 <b>2,496</b> <b>2,71</b> 4	43.8	NET TB 39.2 7 39.2 7 36.5 1	<u>IN</u> <u>LG</u> 26 63 <b>26 63 16 66</b>	B 0 0 1
PUNT RET. M. Thomas Brackenridge Osgood Mathis Jaguars Opponents	NO 34 1 1 0 36 19	7 35 0 3 0 0 1 0 8 35	OS     AVG       58     10.5       1     1.0       0     0.0       0        59     10.0       23     6.5	LG 78t 1 0  78t 13	TD 1 0 0 0 1 0
KICKOFF RET. Karim Underwood Bolen J. Hill Miller Owens Potter Wilford Jaguars Opponents	NO 50 24 1 1 1 1 1 1 1 80 59	YDS 1,248 561 5 30 22 22 15 0 1,903 1,266	AVG 25.0 23.4 5.0 30.0 22.0 22.0 15.0 0.0 23.8 21.5	LG 65 53 5 30 22 22 15 0 65 46	TD 0 0 0 0 0 0 0 0 0

#### STANDINGS: 3RD, AFC SOUTH

FGS	1-19	20-29	30-39	40-49	50+
Scobee	1/1	5/5	5/5	7/8	5/6
Jaguars	1/1	5/5	5/5	7/8	5/6
Opponents	0/0	5/5	10/11	4/6	3/7

**Scobee:** (48G, 21G, 45G) (55G) (53G) (31G) (19G, 20G) (46G, 45G) (54G, 54G, 22G, 51G) () (44G, 45N) (42G) (21G, 55N, 35G) () () () (39G) (25G, 32G, 47G, 39G)

**Opponents:** (67N) (38G, 45G, 23G) (35G, 32G) (53N, 38G, 39G, 21G, 50N) (47G) (21G, 46N) (52N) (46N, 39G) (42G) (38N) (53G, 33G) (29G) () (33G, 31G) (51G, 51G, 35G) (48G, 20G)

SACKS: Mincey 8.0, Roth 3.5, D. Smith 3.5, Alualu 2.5, Chick 2.5, Coleman 2.0, Posluszny 2.0, Douzable 1.0, Lane 1.0, Lowery 1.0, Mosley 1.0, Session 1.0, Allen 0.5, Collins 0.5, Landry 0.5, Selvie 0.5

Jaguars 31.0, Opponents 44.0

TACKLES (Solo-Assists-Total): Posluszny (132-60-192), D. Smith (125-41-166), Landry (69-46-115), Mincey (61-40-101), Alualu (43-38-81), Allen (51-25-76), Knighton (38-23-61), Douzable (35-26-61), Mosley (30-20-50), Lowery (31-16-47), Session (35-9-44), Coleman (32-12-44), Roth (29-14-43), Mathis (27-9-36), Middleton (22-11-33), Youboty (24-5-29), Prosinski (7-12-19), Rutland (10-8-18), Lane (7-9-16), Cox (12-4-16), Collins (7-8-15), Owusu-Ansah (9-5-14), Chick (8-1-9), Trent (4-4-8), Greene (5-2-7), Selvie (3-1-4), Kampman (1-1-2), Franklin (0-3-3), D. Jones (1-0-1), Brown (1-0-1)

#### USUAL STARTING LINEUP

#### OFFENSE

QB	Blaine Gabbert (14)
RB	Maurice Jones-Drew (16)
FB	Greg Jones (9)
WR	Mike Thomas (13)
WR	Jason Hill (10)
	Jarett Dillard (5)
TE	Marcedes Lewis (15)
	Zach Potter (7) `´
LT	Eugene Monroé (14)
LG	Will Rackley (14)
C	Brad Meester (16)
RG	Uche Nwaneri (16)
RT	Guy Whimper (15)
	- , , ,

#### **DEFENSE**

DE	Jeremy Mincey (16)
DT	Terrance Knighton (13
וט	C.J. Mosley (3)
DT	Tyson Alualu (16)
DE	Matt Roth (9)
	Leger Douzable (6)
OLB	Daryl Smith (16)
MLB	Paul Posluszny (16)
OLB	Clint Session (6)
	Russell Allen (6)
CB	Rashean Mathis (9)
	William Middleton (6)
CB	Derek Cox (6)
	Ashton Youboty (5)
FS	Dwight Lowery (11)
SS	Dawan Landry (16)
33	Dawaii Lanuty (10)

SK/YDS PASSING CMP PCT YDS YDS/ATT INT LG Gabbert 413 210 50.8 2,214 5.4 12 11 74t 40/293 65.4 L. McCown 30 53.6 296 5.3 0 26 4/38 39.0 469 240 51.2 2,510 12 74t 44/331 Opponents 513 3,554 80t 31/213

2-POINT CONVERSIONS: Jaguars 0-0, Opponents 1-2

#### **HEAD COACH: MIKE MULARKEY**

**RESULT** 

ATT.

**OPPONENT** 

DATE

Sept. 9 Sept. 16 Sept. 23 Sept. 30 Oct. 21 Oct. 28 Nov. 4 Nov. 8 Nov. 18 Nov. 25 Dec. 2 Dec. 9 Dec. 16 Dec. 23 Dec. 30	B at Indianapolis Cincinnati Chicago at Oakland at Green Bay Detroit Indianapolis					26 (OT 7-27 22-17 10-27 3-41 26 (OT 15-24 14-31 10-27 43 (OT 24-19 14-34 10-17 3-24 16-23 20-38	63666666666666666666666666666666666666	56,607 62,907 63,536 63,030 67,012 51,634 70,464 63,050 63,272 71,676 63,323 53,971 67,027 53,667 70,251 69,143		
TOTAL FIR: Rushing Passing Penalty 3rd Dow 4th Dow 4th Dow POSSESSIO TOTAL NET Avg. Per Total Pla Avg. Per NET YARDS Avg. Per Sacked/ Gross Ya Attempt: Completi Had Inte PUNTS/AV NET PUNTI PENALTIES FUMBLES/ TOUCHDOV Rushing Passing Returns	644 298 8 8 30 2 2 2 4 4 2 9 5 5 5 6 5 6 6 9 2 9 4 1 1 1 2 1 2 1 2 1 2 1 2 1 2 1 2 1 2 1 2	#UARS 1269 76 157 36 /216 1.6% /26 1.6% /28 99.3 99.3 99.3 99.4 8369 5.6 8419 13.7 /327 746 6/328 5.0% 17 /47.3 0.4 //955 0/9 26 5	899 411 444 333 666 388 11 1 1 1 2 2 2 2 2 2 2 2 2 2 2 2 2 2	0PP. 364 133 194 37 89/215 41.4% 4/9 44.4% 32:31 6088 380.5 1100 5.5 2256 141.0 545 3832 239.5 20/128 3960 535/341 63.7% 12 68/46.0 39.8 101/820 17/11 48 19 21						
BY PERIOD Jaguars Opponents		<u>1</u> 50 66	<u>2</u> 71 134	4	3 43 87	<u>4</u> 88 142	<u>0T</u> 3 15	PTS 255 444		
SCORING Scobee Shorts Blackmon Lewis Jennings Jones-Drev Owens Harris Whimper Henne Shipley Spurlock Jaguars Opponents	0 7 5 4 2 2 1 1 1 1 1 1 26		PA 0 7 5 4 0 1 0 0 1 1 20 21		PAT 18/1 0/0 0/0 0/0 0/0 0/0 0/0 0/0 0/0 0/0 18/1 46/4	9 25/ 0/ 0/ 0/ 0/ 0/ 0/ 0/ 0/ 0/ 9 25/	28 0 0 0 0 1 0 0 0 1 0 0 0 1 0 0 0 1 0 0 0 0	42 32 24 14 12 8 6 6 6		

#### **RECORD: 2-14 (.125)**

	IVL	DOILD.		т \.	12				
RUSHING Jones-Drew Jennings Owens Parmele Murphy Toston Henne Gabbert Blackmon Jones Todman Thomas Shorts Jaguars Opponents		NO 86 101 42 40 23 17 19 18 2 5 3 1 1 1 358 545	YDS 414 283 209 143 92 74 64 56 23 8 8 -1 -4 1369 2256		4. 2. 5. 3. 4. 4. 3. 3. 111 1. 21 -4	8 8 0 6 0 4 4 1 .5 6 7 .0 8	LG 59t 21 32 28 14 14 15 10 12 4 6 -1 -4 59t 53	t	TD 1 2 1 0 0 0 0 1 0 0 0 0 0 0 0 0 0 0 0 0
RECEIVING Blackmon Shorts Lewis Robinson Shipley Jennings Spurlock Jones-Drew Thomas Jones Elliott Owens Parmele Toston Clemons Whimper Potter Stanback Ta'ufo'ou Todman Henne Jaguars Opponents		NO 64 55 52 24 23 19 14 14 13 11 10 8 7 3 3 2 2 1 1 1 1 1 3 3 3 2 4 3 3 3 3 4 1 1 1 1 1 1 1 1 1 1 1 1 1 1	YDS 865 979 540 252 244 130 121 86 80 64 108 113 60 41 41 11 6 6 5 0 -6 3744 3960		AV 13 17 10 10 6. 8. 6. 5. 10 14 8. 13 5. 3. 6. 5. 10 11 11	-5 -8 -4 -5 -6 -8 -6 -7 -7 -5 0 0 0 0 0 -4	LG 81th 80th 26 32 36 26 22 13 10 22 53 26 21 17 10 4 6 5 0 -6 81 59		TD 5 7 4 0 0 1 0 0 0 0 0 0 0 0 0 0 0 0 0 0 0 0
INTERCEPTION Cox Posluszny Landry Lowery Bosworth Prosinski Harris Jaguars Opponents	<u>S</u>	NO 4 3 1 1 1 1 1 1 1 1 7	YDS 18 20 47 21 10 6 0 122 400		AV 4. 6. 47 21 10 6. 0. <b>10</b> <b>23</b>	5 7 .0 .0 .0 .0 0	LG 16 13 21 21 10 4 0 21 79	t	TD 0 0 0 0 0 0 0 0 5
PUNTING Anger Jaguars Opponents	NO 91 <b>91</b> <b>67</b>	<u>YDS</u> 4353 <b>4353</b> <b>3131</b>	AVG 47.8 <b>47.3</b> <b>46.0</b>	<u>NI</u> 40 <b>40</b> <b>40</b>	.8 . <b>8</b>	<u>TB</u> 5 <b>5 7</b>	IN 31 31 20	LG 73 <b>73</b> <b>65</b>	<u>B</u> 1 1
PUNT RET. Shipley Thomas Spurlock Cosby Ross Jones-Drew Jaguars Opponents		NO 10 8 6 5 3 2 34 40	FC 1 1 4 4 3 0 13 29	YDS 75 56 51 46 16 4 248 495		AVG 7.5 7.0 8.5 9.2 5.3 2.0 7.3 12.4	1 2 1	. <u>G</u> .5 .8 .8 .5 .6 .4 <b>28</b>	TD 0 0 0 0 0 0 0 0
KICKOFF RET. Jennings Parmele Spurlock Shipley Murphy Cosby Todman Toston Thomas Potter Selvie Jaguars Opponents		NO 10 10 6 6 5 5 4 3 2 1 1 5 3 3 9	YDS 241 233 118 117 118 99 78 65 34 11 0		AV 24 23 19 19 23 19 21 17 11 0. 21 25	.1 .3 .7 .5 .6 .8 .5 .7 .0 .0	29 38 24 24 32 32 24 25 20 11 0 38 55		TD 0 0 0 0 0 0 0 0 0 0 0 0 0 0 0 0 0 0 0

#### STANDINGS: 4th, AFC SOUTH

FGS	1-19	20-29	30-39	40-49	50+
Scobee	1/1	4/4	8/8	11/13	1/2
Team	1/1	4/4	8/8	11/13	1/2
<b>Opponents</b>	0/0	7/7	17/19	9/12	3/5
			•		•

**Scobee:** (19G, 26G, 47G) () (44G, 47G, 26G) (21G) (31G) (50G, 40G, 45G) (38G, 22G, 32G) (44N, 40G) (43G, 40G, 33G) (41G) (36G) (31G, 55N) (37G) (41G, 43N, 35G, 42G) ()

**Opponents:** (20G, 42G, 55G, 38G) (31G, 37G) (36N, 37G) (35G, 35G) (32G, 31G) (21G, 33G, 31G, 64N, 40G) (32N, 25G) (47N, 42G) (31G, 41G) (42G, 50N, 27G, 47N, 25G) (38G, 42N, 40G, 39G, 33G) (29G, 50G) (44G) (53G, 30G, 31G) (25G, 49G, 38G) (48G)

**SACKS:** T. Alualu 3.5, J. Mincey 3.0, C. Mosley 2.5, T. Knighton 2.0, P. Posluszny 2.0, A. Lane 2.0, J. Babin 1.5, M. Harris 1.0, A. Branch 1.0, G. Selvie 1.0, R. Allen 0.5 **Jaguars 20.0, Opponents 50.0** 

**TACKLES (Solo-Assists-Total):** Posluszny (152-79-231), Allen (137-64-201), Landry (90-86-176), Alualu (36-46-82), Mosley (44-36-80), Mincey (43-31-74), Prosinski (44-22-66), Ross (45-20-65), Harris (44-18-62), Knighton (31-30-61), Cox (49-10-59), Lane (27-27-54), Bosworth (32-21-53), Lowery (28-25-53), Stanford (15-21-36), Selvie (13-17-30), Mathis (15-9-24), Branch (9-11-20), Middleton (10-8-18), Babin (8-9-17), D'A. Smith (8-4-12), D. Smith (4-6-10), Rutland (4-6-10), Chick (2-6-8), Pendleton (2-2-4), Morgan (2-0-2)

#### **USUAL STARTING LINEUP**

#### **OFFENSE**

Blaine Gabbert (9) Chad Henne (6)

QB

RB	Maurice Jone's-Drew (5)
	Rashad Jennings (5)
FB	Greg Jones (4)
WR	Justin Blackmon (15)
WR	Cecil Shorts III (9)
	Laurent Robinson (4)
TE	Marcedes Lewis (15)
LT	Eugene Monroe (16)
LG	Mike Brewster (7)
	Eben Britton (5)
	Austin Pasztor (3)
С	Brad Meester (16)
RG	Uche Nwaneri (15)
RT	Cameron Bradfield (12)

#### DEFENSE

Guy Whimper (4)

Jaramy Mincay (11)

DΕ	Jeremy Minicey (11)
	Jason Babin (4)
DT	Tyson Alualu (15)
DT	C.J. Mosley (12)
	Terrance Knighton (4)
DE	Austin Lane (7)
D_	Jeremy Mincey (5)
01.5	
OLB	Kyle Bosworth (5)
	Julian Stanford (6)
MLB	Paul Posluszny (16)
OLB	Russell Allen (16)
CB	Derek Cox (11)
CD	
	William Middleton (3)
CB	Aaron Ross (6)
	Rashean Mathis (4)
	Mike Harris (4)
FC	
FS	Dwight Lowery (9)
	Dwight Lowery (9) Chris Prosinski (7)
SS	Dawan Landry (16)
-	24.14.1 24.14.1y (10)

<u>YDS</u> **PASSING CMP** INT SK/YDS 28/169 22/158 Henne 308 166 53.9 2,084 6.8 11 11 81t 72.2 77.3 Gabbert 278 162 58.3 1,662 6.0 q 6 80t 328 56.0 3,746 20 17 Team 586 6.4 81t 50/327 Opponents 535 341 63.7 3,960 20/128

2-POINT CONVERSIONS: Jaguars 3-7, Opponents: 1-1

#### **HEAD COACH: GUS BRADLEY**

DATE Sept. 8		OPPONENT Kansas City	RESULT L, 2-28	<u>ATT.</u> 59,416
Sept. 15	at	Oakland <sup>°</sup>	L, 9-19	49,400
Sept. 22	at	Seattle	L, 17-45	68,087
Sept. 29		Indianapolis	L, 3-37	59,695
0ct. 6	at	St. Louis	L, 20-34	54,266
0ct. 13	at	Denver	L, 19-35	76,862
0ct. 20		San Diego	L, 6-24	59,550
Oct. 27		S.F. (London)	L, 10-42	83,559
Nov. 10	at	Tennessee	W, 29-27	69,143
Nov. 17		Arizona	L, 14-27	59,862
Nov. 24	at	Houston	W, 13-6	71,659
Dec. 1	at	Cleveland	W, 32-28	69,654
Dec. 5		Houston	W, 27-20	60,414
Dec. 15		Buffalo	L, 20-27	60,085
Dec. 22		Tennessee	L, 16-20	60,559
Dec. 29	at	Indianapolis	L, 10-30	66,008

<sup>\*</sup> Wembley Stadium in London, U.K.

Wellib	icy Staul	uiii iii Lo	iluoli, o	.1			
TOTAL FIRST DOV	/NS		<u>GUARS</u> 271	3	<u>PP.</u> 353		
Rushing			71		121		
Passing			176		200		
Penalty	/***	7.	24	0.0	32		
3rd Down: Made	e/Att		)/225		/226		
3rd Down Pct.	/		1.1%		2.5%		
4th Down: Mad	e/Att		3/30		/12		
4th Down Pct.			3.3%		5.0%		
POSSESSION AVG			7:22		2:38		
TOTAL NET YARDS			,701		,070		
Avg. Per Game			93.8		79.4		
Total Plays		1	,020		,089		
Avg. Per Play			4.6		5.6		
NET YARDS RUSH	ING		,260		2,108		
Avg. Per Game			78.8		131.8		
Total Rushes			378		507		
NET YARDS PASS	ING		,441		3,962		
Avg. Per Game			15.1		247.6		
Sacked/Yards Lo	ost		0/310		./225		
Gross Yards			,751		,187		
Attempts/Comp			2/349		551/354		
Completion Pct		5	9.0%	64	64.2%		
Had Intercepte	d		21		11		
PUNTS/AVERAGE			/45.7		/43.0		
NET PUNTING AV			40.5		8.8		
PENALTIES/YARD	S	96	5/797		/729		
FUMBLES/BALL L	.OST	1	18/6	2	7/10		
TOUCHDOWNS		25		53			
Rushing		7		20			
Passing		16		29			
Returns			2		4		
Jaguars 7	<u>1 2</u> 0 66 07 139	3 50 102	<u>4</u> 61 101	<u>0T</u> 0 0	PTS 247 449		

opponents	1	07	/ 139		102 101 0		U	449
SCORING	<u>TD</u>	RU	PA	RT	PAT	FG	<u>s</u>	TP
Scobee	0	0	0	0	22/23	23/25	0	91
Jones-Drew	5	5	0	0	0/0	0/0	0	30
M. Lewis	4	0	4	0	0/0	0/0	0	24
C. Shorts	3	0	3	0	0/0	0/0	0	18
Todman	3	2	1	0	0/0	0/0	0	18
Harbor	2	0	2	0	0/0	0/0	0	12
M. Brown	2	0	2	0	0/0	0/0	0	12
Noble	1	0	1	0	0/0	0/0	0	6
J. Blackmon	1	0	1	0	0/0	0/0	0	6
Sanders	1	0	1	0	0/0	0/0	0	6
K. Taylor	1	0	1	0	0/0	0/0	0	6
W. Blackmon	1	0	0	1	0/0	0/0	0	6
Posluszny	1	0	0	1	0/0	0/0	0	6
J. Thomas	0	0	0	0	0/0	0/0	0	2
Jaguars	25	7	16	2	22/23	23/25	0	247

Opponents 53 20 29 4 53/53 26/29 0 449

#### RECORD: 4-12 (.250)

KLUUND. 4 12 1.230/									
RUSHING Jones-Drew Todman Henne Robinson Gabbert Forsett Sanders Ta'ufo'ou Anger Blackmon Burton Jaguars Opponents	NO 234 76 27 20 9 6 2 1 1 1 378 507	803 256 77 66 32 31 4 1 0 -1 -9 1260 2108	AVG 3.4 3.4 2.9 3.3 3.6 5.2 2.0 1.0 0.0 -1.0 -9.0 3.3 4.2	LG 48 33 14 24 7 10 4 1 0 -1 -9 48 50	TD 5 2 0 0 0 0 0 0 0 0 0 7 20				
RECEIVING Shorts Sanders Jones-Drew M. Brown J. Blackmon Lewis Harbor Taylor Forsett Todman Ta'ufo'ou Burton Reisner Ebert Noble Thomas Meester Jaguars Opponents	NO 666 511 433 322 255 224 19 155 114 100 8 5 3 2 2 1 349 354	YDS 777 484 314 446 415 359 292 189 82 116 40 76 40 18 63 31 9 3751 4187	AVG 11.8 9.5 7.3 13.9 14.4 12.2 9.9 5.5 8.3 4.0 9.5 8.0 6.0 31.5 15.5 9.0 10.7 11.8	EG 59 51 17 43 67t 41 31 17 14 30 11 22 16 8 62t 18 9 67t 95t	TD 3 1 0 2 1 4 2 1 0 0 0 0 0 0 1 0 0 1 0 0 0 1 0 0 0 0 0 0 0 0 0 0 0 0 0				
INTERCEPTIONS Posluszny Hayes Gratz Ball Cyprien R. Davis W. Blackmon Jaguars Opponents	NO 2 2 2 2 1 1 1 1 11 21	YDS 69 39 20 8 27 8 1 172 355	AVG 34.5 19.5 10.0 4.0 27.0 8.0 1.0 <b>15.6</b> <b>16.9</b>	LG 59t 28 17 8 27 8 1 59t 82t	TD 1 0 0 0 0 0 0 1 3				
PUNTING         NO           Anger         95           Jaguars         95           Opponents         75	YDS 4338 <b>4338</b> <b>3268</b>		NET TB 40.5 8 40.5 8 39.3 7	IN LG 31 61 31 61 19 65	<u>B</u> 0 0				
PUNT RET. Sanders W. Blackmon Jaguars Opponents	NO 25 5 <b>30</b> 47	16 1 5 <b>21 1</b>	DS         AVG           40         5.6           2         0.4           42         4.7           30         7.0	LG 17 5 17 38	TD 0 0 0 0				
KICKOFF RET. Todman Burton D. Robinson Sanders K. Taylor Forsett Ta'ufo'ou Jaguars Opponents	NO 26 4 3 2 1 1 41 25	YDS 712 99 88 75 60 21 5 1060 509	AVG 27.4 24.8 22.0 25.0 30.0 21.0 5.0 25.9 20.4	LG 59 32 27 31 43 21 5 59 47	TD 0 0 0 0 0 0 0 0 0 0 0 0 0 0 0 0 0 0 0				

#### STANDINGS: 3RD, AFC SOUTH

FGS	1-19	20-29	30-39	40-49	50+
J.Scobee	0/0	3/3	12/12	4/5	4/5
Jaguars	0/0	3/3	12/12	4/5	4/5
Opponents	0/0	10/10	9/10	6/6	1/3

**Scobee:** () (27G) (33G) (53G) (48G, 34G) (50G, 30G) (30G, 23G) (38G) (32G, 44G) (60N) (30G, 49N, 53G) (44G, 36G, 25G) (40G, 39G) (32G, 55G) (36G) (37G)

**Opponents:** () (35N, 46G, 30G, 29G, 29G) (21G) (22G, 46G, 28G) (32G, 37G) () (20G) () (39G, 37G) (21G, 32G) (49G, 20G) (53N) (34G, 31G) (42G, 54N, 40G) (45G, 52G) (23G, 26G, 39G)

**SACKS:** J. Babin 7.5, A. Branch 6.0, S. Marks 4.0, P. Posluszny 3.0, J. Mincey 2.0, T. Alualu 1.5, J. Cyprien 1.0, G. Hayes 1.0, R. Allen 1.0, W. Blackmon 1.0, W. Guy 1.0, R. Davis 1.0, A Jones 0.5, B. Deaderick 0.5 **Jaguars 31.0, Opponents 50.0** 

TACKLES (Solo-Assists-Total): P. Posluszny (121, 40, 161), J. Cyprien (82, 16, 98), G. Hayes (59, 16, 78), R. Allen (45, 18, 63), J. Evans (43, 11, 54), A. Ball (41, 6, 47), T. Alualu (34, 10, 44), J. Babin (30, 10, 40), W. Blackmon (30, 10, 40), A. Branch (30, 7, 37), M. Harris (28, 6, 34), S. Marks (28, 5, 33), D. Gratz (26, 6, 32), R. Miller (20, 5, 25), W. Guy (18, 6, 24), J. Thomas (12, 5, 17), J. Mincey (7, 7, 14), B. Deaderick (8, 1, 9), A. Jones (8, 1, 9), L. Reynolds (7, 2, 9), C. Pronsinski (5, 2, 7), J. Lotulelei (5, 2, 7), D. Lowery (4, 2, 6), D. McCray (3, 2, 5), R. Davis (4, 0, 4), K. Love (1, 3, 4), J. Miller (2, 0, 2), D. Nevis (1, 1, 2)

#### **USUAL STARTING LINEUP**

#### **OFFENSE**

QB	Chad Henne (13)
	Blaine Gabbert (3)
RB	
	Maurice Jones-Drew (15)
FB	Will Ta'ufo'ou (7)
	Clay Harbor, TÈ (4)
WR	Cecil Shorts III (13)
WR	Mike Brown (6)
	Justin Blackmon (4)
TE	Marcedes Lewis (11)
LT	Cameron Bradfield (11)
LG	Will Rackley (11) `´
C	Brad Meester (16)
RG	Uche Nwaneri (16)
RT	Austin Pasztor (12)

#### DEFENSE

105	T AL L (4.6)
LDE	Tyson Alualu (16)
DT	Roy Miller (14)
DT	Sen'Derrick Marks (16)
LEO	Jason Babin (16) `´
OLB	Geno Hayes (14)
MLB	Paul Posľuszny (15)
OLB	Russell Allen (12)
LCB	Dwayne Gratz (8)
	Will Blackmon (8)
RCB	Alan Ball (15)
FS	Josh Evans (11)
SS	Johnathan Cyprien (15)
22	Johnachan Cyphen (15)

**PASSING CMP PCT YDS** YDS/ATT <u>INT</u> SK/YDS RTG C.Henne 503 305 60.6 3,241 6.4 14 62t 38/243 76.5 **B.**Gabbert 86 48.8 481 5.6 67t 12/67 36.0 A.Sanders 1 1 100.0 21 21.0 0 21t 0/0 158.3 M.Jones-Drew 1 100.0 8 8.0 0 8t 0/0 139.6 D.Robinson 0 0.0 0 0.0 0 0 0 0/0 39.6 592 349 59.0 3,751 6.3 21 67t 50/310 71.9 Jaguars Opponents 551 64.2 31/225

2-POINT CONVERSIONS: Jaquars: 0-2, Opponents: 0-0

#### **HEAD COACH: GUS BRADLEY**

DATE		<b>OPPONENT</b>	RESULT	ATT.
Sept. 7	at	Philadelphia	L, 17-34	69,596
Sept. 14	at	Washington	L, 10-41	80,037
Sept. 21		Indianapolis	L, 17-44	60,601
Sept. 28	at	San Diego	L, 14-33	56,553
0ct. 5		Pittsburgh	L, 9-17	66,198
Oct. 12	at	Tennessee	L, 14-16	69,143
Oct. 19		Cleveland	W, 24-6	61,341
Oct. 26		Miami	L, 13-27	65,633
Nov. 2	at	Cincinnati	L, 23-33	60,057
Nov. 9		Dallas*	L, 17-31	83,603
Nov. 23	at	Indianapolis	L, 3-23	64,328
Nov. 30		N.Y. Giants	W, 25-24	64,687
Dec. 7		Houston	L, 13-27	61,070
Dec. 14	at	Baltimore	L, 12-20	70,801
Dec. 18		Tennessee	W, 21-13	61,202
Dec. 28	at	Houston	L, 17-23	71,777

<sup>\*</sup> Wembley Stadium in London, U.K.

TOTAL FIRST Rushing Passing Penalty 3rd Down: 3rd Down: 4th Down: 4th Down Possession TOTAL NET Y Avg. Per Ga Total Plays Avg. Per Ga Total Rushe NET YARDS F Avg. Per Ga Sacked/Yard Gross Yards Att./Comple Completion Had Interce PUNTS/AVEN PENALTIES/P FUMBLES/B TOUCHDOWN Rushing Passing Returns	Made/ct. Made/ct. Made/ct. AVG. AVG. ARDS me ay VUSHI me ds Los Pct. AGE GrARDS AGE GrARDS LLL LU	Att  NG  G		699 699 699 699 699 699 699 699 699	6UARS 271 86 154 31 //216 11.9 //61.8 7:11 634 89.6 94.7 633 0001 87.6 //450 4/450 4/450 4/50 187.6 //39.6 //39.6 //573 5/8 9 15 15 18 18 18 18 18 18 18 18 18 18	3 1 1 2 2 2 1 1 2 2 2 5 1 1 1 1 2 2 2 5 1 1 1 1	PP. 130 107 107 107 108 17236 17236 1736 174 170 100 102:49 170 170 170 170 170 170 170 170 170 170
BY PERIODS Jaguars Opponents	<u>1</u> 60 63	5 14	9	<u>3</u> 46 86	<u>4</u> 84 115	<u>0T</u> 0 0	PTS 249 412
Scoring Scobee Hurns D. Robinson A. Robinson Gerhart Johnson Lewis Todman Colvin Gratz Harbor Jacobs Lee Shorts Thomas Jaguars	0 6 4 2 2 2 2 2 1 1 1 1 1	PA 0 0 0 6 4 0 0 2 2 0 0 2 1 1 0 0 0 0 1 1 0 1 1 0 0 0 9 15	RT 0 0 0 0 0 0 0 0 0 0 0 0 0 1 1 1 3 3 5	<u>PAT</u> 23/2	3 2 <u>0</u> /	26 0 0 0 0 0 0 0 0 0 0 0 0 0 0 0	TP 83 36 24 14 12 12 12 12 6 6 6 6 6 6 249

#### RECORD: 3-13 (.231)

	ΝL	COKD	. טונ	J \.Z	או נ			
RUSHING D. Robinson Bortles Gerhart Todman Johnson Henne Lee Jaguars Opponents		NO 135 56 101 32 29 4 3 360 499	YDS 582 419 326 186 86 25 9 1633 2033	3. 5. 3. 6. 3. <b>4.</b>	.3 .5 .2 .8 .0 .3 .0	23 62 20 12 5 <b>62</b>	t t	TD 4 0 2 1 2 0 0 9 15
RECEIVING Shorts Hurns A. Robinson Lee Harbor Todman D. Robinson Gerhart Lewis Brown Ta'ufo'ou Sanders Jacobs Jensen Johnson Jaguars Opponents		NO 53 51 48 37 26 25 23 20 18 7 7 6 2 1 1 325 355	YDS 557 677 548 422 289 198 124 186 206 88 81 55 16 8 -4 3451 4174	111 111 7. 5. 9. 111 122 111 9. 8. 8.	.5 .3 .4 .4 .1 .9 .4 .6 .6 .2	LG 533 633 544 377 59 266 633 177 266 244 144 8 -4 637 73	t t	TD 1 6 2 1 1 1 0 0 2 0 0 0 1 0 0 1 5 2 4
INTERCEPTIO Thomas Gratz T. Smith Ball Martin Jaguars Opponents	<u>INS</u>	NO 2 1 1 1 1 6 18	YDS 10 55 15 0 0 80 346	A\ 5. 55 15 0. 0. 13	.0 .0 .0 .0	10 55 15 0 0 <b>55</b> 81	t <b>t</b>	TD 0 1 0 0 0 1 4
PUNTING Anger Jaguars Opponents	NO 94 <b>94</b> <b>75</b>	YDS 4464 <b>4464</b> 3559		NET 39.6 <b>39.6</b> <b>41.5</b>	TB 10 10 9	IN 25 <b>25</b> <b>37</b>	<u>LG</u> 69 <b>69</b> <b>69</b>	<u>B</u> 2 2 0
PUNT RET. Sanders Brown Jaguars Opponents		NO 32 5 <b>37</b> <b>52</b>	10 5 <b>15</b>	YDS 227 37 264 464	7.1 7.4 <b>7.1</b> 8.9	1	.G 23 13 23 27	TD 0 0 0 0
KICKOFF RET Todman Davis Alualu Brown Sanders Jaguars Opponents	•	NO 38 2 1 1 43 22	YDS 972 22 12 11 16 1033 516	11 16	.6 .0 .0 .0	LG 40 15 12 11 16 40 50		TD 0 0 0 0 0 0 0
2-POINT CONVERSIONS: Allen Robinson								

## Jaguars: 1-4, Opponents: 0-0

#### STANDINGS: 3RD, AFC SOUTH

FGS	1-19	20-29	30-39	40-49	50+
Scobee	0/0	3/3	7/8	7/9	3/6
Jaguars	0/0	3/3	7/8	7/9	3/6
Opponents	0/0	11/11	8/8	9/11	3/5

**Scobee:** (49G, 50N, 36B), (36G), (41G), (43G, 35G, 36G), (55B), (30G), (48B, 30G, 40G), (25G), (), (28G), (28G, 43G), (33G, 37G), (53G, 45G, 53G, 42N, 45G), (), (53G, 51N)

23G), ()

**SACKS:** S. Marks 8.5, C. Clemons 8, R. Davis 6.5, A. Branch 3, A. Jones 3, C. Smith 3, T. Alualu 2, G. Hayes 2, P. Posluszny 2, T. Smith 2, W. Blackmon 1, R. Bryant 1, W. Guy 1, Z. Hood 1, R. Miller 1 Jaguars 45.0, Opponents 71.0

TACKLES (Solo-Assists-Total): J. Cyprien (77, 34, 111), TACKLES (Solo-Assists-Total): J. Cyprien (77, 34, 111), T. Smith (68, 31, 99), J. Evans (62, 28, 90), J. Thomas (47, 34, 81), P. Posluszny (47, 22, 69), D. Gratz (39, 16, 55), G. Hayes (34, 17, 51), D. McCray (40, 7, 47), S. Marks (34, 10, 44), A. Jones (23, 16, 39), C. Clemons (27, 9, 36), R. Miller (21, 10, 31), T. Alualu (13, 17, 30), W. Blackmon (21, 7, 28), A. Colvin (21, 4, 25), Z. Hood (17, 7, 24), R. Bryant (15, 8, 23), A. Ball (18, 4, 22), A. Branch (12, 6, 18), R. Davis (12, 3, 15), S. Martin (11, 3, 14), W. Guy (10, 4, 14), L. Reynolds (9, 4, 13), D. Watson (3, 5, 8), C. Smith (3, 2, 5), J. George (2, 1, 31), C. Prosinski (2, 0, 2) 3), C. Prosinski (2, 0, 2)

#### **USUAL STARTING LINEUP**

#### OFFENSE

QB	Blake Bortles (13)
RB	Chad Henne (3) Denard Robinson (8
FB	Toby Gerhart (6) Will Ta'ufo'ou (4)
WR	Cecil Shorts III (12)
WR	Allen Robinson (7)
	Margise Lee (6)
TE	Marcedes Lewis (8)
	Clay Harbor (6) `´
LT	Luke Joeckel (16)
LG	Zane Beadles (16)
C	Luke Bowanko (14)
RG	Brandon Linder (15)
RT	Austin Pasztor (8)
	Sam Young (6)

#### **DEFENSE**

Red Bryant (16)

LDL	Red Bryant (10)
DT	Roy Miller (14)
DT	Sen'Derrick Marks (16)
LE0	Chris Clemons (16)
OLB	Geno Hayes (11)
MLB	J.T. Thomas (9)
	Paul Posluszny (7)
OLB	Telvin Smith (4)
	Will Blackmon, CB (4)
LCB	Demetrius McCray (12)
RCB	Dwayne Gratz (9)
	Alan Ball (7)
FS	Josh Evans (12)
SS	Johnathan Cyprien (15)

**PASSING** <u>PCT</u> **YDS** YDS/ATT **Bortles** 475 280 58.9 2,908 6.12 17 63t 55/345 Henne 78 53.8 492 6.31 16/105 80.7 Shorts 100.0 32 16.00 0 23t Ó/0 158.3 100.0 19 19.00 0 19 0/0 118.8 D. Robinson 1 0.0 0 0.00 0 0/0 39.6 557 58.3 71/450 Jaguars Opponents 541 65.6 45/275 4,174

Opponents 45 15 24 6 45/45 31/35 2 412

#### **HEAD COACH: GUS BRADLEY**

DATE Sept. 13 Sept. 20 Sept. 27 Oct. 4 Oct. 11 Oct. 18 Oct. 25 Nov. 8 Nov. 15 Nov. 19 Nov. 29 Dec. 6 Dec. 13	at at at at at	OPPONENT Carolina Miami New England Indianapolis Tampa Bay Houston Buffalo* N.Y. Jets Baltimore Tennessee San Diego Tennessee Indianapolis	RESULT L, 9-20 W, 23-20 L, 17-51 L, 13-16 (OT) L, 31-38 L, 20-31 W, 34-31 L, 23-28 W, 22-20 W, 19-13 L, 25-31 L, 39-42 W, 51-16	ATT. 60,733 <b>65,443</b> 66,829 65,609 58,085 <b>84,021</b> 78,160 <b>70,837</b> <b>60,121</b> 59,477 57,355 <b>62,372</b>
	at at at		,	,

<sup>\*</sup> Wembley Stadium in London II K

* Wembley Stadium	* Wembley Stadium in London, U.K.							
TOTAL FIRST DOWNS Rushing Passing Penalty 3rd Down: Made/Att 3rd Down Pct. 4th Down: Made/Att 4th Down Pct. POSSESSION AVG. TOTAL NET YARDS Avg. Per Game Total Plays Avg. Per Play NET YARDS RUSHING Avg. Per Game Total Rushes NET YARDS PASSING Avg. Per Game Sacked/Yards Lost	JAGUARS         OPP.           313         362           69         102           215         222           29         38           72/205         105/227           35.1%         46.3%           8/15         6/12           53.3%         50.0%           27:34         32:26           5581         6000           348.8         375.0           1012         1102           5.5         5.4           1473         1709           92.1         106.8           354         464           4108         4291           256.8         268.2           51/320         36/237							
NET YARDS RUSHING Avg. Per Game Total Rushes NET YARDS PASSING Avg. Per Game	1473 92.1 354 4108 256.8 51/320 4428 607/355 58.5% 18 80/46.3 39.5 105/880 25/10 44 5	1709 106.8 464 4291 268.2						
SCORING         TD         RU         PA         RT           Myers         0         0         0         0           A. Robinson         14         0         14         0           Hurns         10         0         10         0	PAT FG 32/39 26/30	<u>S</u> <u>TP</u>						

0 30

0 18

ŏ

Ö

0

0 6

18 0

12

8

6

6

6

#### RECORD: 5-11 (.313)

RUSHING Yeldon Bortles D. Robinson Gray Gerhart Lee Pierce Washington Grant Alualu Jaguars Opponents	NO 182 52 67 14 20 5 6 1 6 1 354 464	YDS 740 310 266 54 44 38 11 8 2 0 1473 1709	AVG 4.1 6.0 4.0 3.9 2.2 7.6 1.8 8.0 0.3 0.0 4.2 3.7	LG 45 28 31 23 6 12 4 8 11 0 45 87t	TD 2 2 1 0 0 0 0 0 0 5 15	
RECEIVING A. Robinson Hurns Thomas Yeldon Walters D. Robinson Greene Lewis Lee Harbor Gerhart Pierce Alualu Grant Jacobs Gray Jaguars Opponents	NO 80 64 46 36 32 21 19 16 15 14 3 3 2 2 1 1 3 5 5 3 9 9	YDS 1400 1031 455 279 368 164 93 226 191 149 23 7 19 13 6 4 4428 4528	AVG 17.5 16.1 9.9 7.8 11.5 7.8 4.9 14.1 12.7 10.6 7.7 2.3 9.5 6.0 4.0 12.5 11.6	90t 80t 34 67 31 16 18 45 30 26 8 6 16 8 6 4 90t 71t	TD 14 10 5 1 1 0 2 0 1 1 0 0 0 0 0 0 0 0 0 0 0 0 0	
INTERCEPTIONS House Posluszny Cyprien T. Smith Jaguars Opponents	NO 4 3 1 1 9 18	YDS 21 25 48 26 120 283	<b>AVG</b> 5.3 8.3 48.0 26.0 <b>13.3 15.7</b>	LG 15 19 48 26t 48 84	TD 0 0 0 1 1 4	
PUNTING NO Anger 80 Jaguars 80 Opponents 72	3700 3700	46.3	NET TB 39.5 4 39.5 4 36.9 7	IN LG 26 63 26 63 23 63	B 0 0 1	
PUNT RET. Greene Walters Marshall Jaguars Opponents	NO 18 8 5 31 45	8 3 7 3 1 3 <b>16 3</b>	DS         AVG           01         16.7           30         3.8           30         6.0           61         11.6           62         10.3	<u>LG</u> 73t 14 20 <b>73t</b> <b>58</b>	TD 1 0 0 1 0	
KICKOFF RET. Marshall Grant Walters D. Robinson Banyard Jones Jaguars Opponents	NO 13 8 4 2 2 2 31 23	YDS 346 220 80 54 21 0 721 553	AVG 26.6 27.5 20.0 27.0 10.5 0.0 23.3 24.0	LG 36 42 28 31 13 0 42 54	TD 0 0 0 0 0 0 0 0	
2-POINT CONVERSIONS: Harbor						

#### STANDINGS: 3RD, AFC SOUTH

FGS	1-19	20-29	30-39	40-49	50+
J.Myers	0/0	9/10	8/8	6/8	3/4
Team	0/0	9/10	8/8	6/8	3/4
<b>Opponents</b>	0/0	7/8	8/8	12/14	3/8

**Myers:** (22), 44WR, (27, 58, 28), (40), (20, 32), 53WR, 48WL, (31), (45, 39, 35), (21, 45), 26B, (53), (31, 32, 20, 36), (22, 51, 27, 28), (46), (42), (43, 34)

**Opponents:** (43), 53WL, (47), 43B, (48, 41), 42WL, (46, 20, 46), (54, 32, 27), (35, 45, 47), (41), (31, 38, 26), 58WR, (47, 49), 53WL, (28), (25, 21, 32), (34, 33, 46), (37), 52WL, 28B, (29, 51), 50WL, (51)

SACKS: J. Odrick 5.5, A. Branch 4.0, A. Colvin 4.0, R. Miller 4.0, R. Davis 3.5, C. Clemons 3.0, T. Smith 2.5, T. Alualu 2.0, A. Jones 2.0, S. Brown 1.5, D. Skuta 1.5, P. Posluszny 1.0, M. Bennett 0.5, C. Smith 0.5, P. Thompson 0.5

Jaguars 36.0, Opponents 50.0

TACKLES (Solo-Assists-Total): Posluszny (103-30-133), T. Smith (99-29-128), Cyprien (77-30-107), Colvin (60-13-73), House (49-11-60), Evans (36-16-52), Miller (22-18-40), Skuta (31-6-37), Brown (29-7-36), Odrick (23-6-29), Gratz (21-6-27), Alualu (18-8-26), Branch (18-6-24), McCray (17-4-21), Pullard (13-6-19), Armbrister (11-7-18), Jones (8-9-17), Clemons (13-1-14), Sample (8-5-13), C. Smith (8-2-10), Bennett (7-3-10), Marshall (6-4-10), Thompson (6-2-8), Davis (5-2-7), Tripp (5-2-7), Marks (4-2-6) 7), Tripp (5-2-7), Marks (4-2-6)

#### **USUAL STARTING LINEUP**

#### **OFFENSE**

QB	Blake Bortles (16)
RB	T.J. Yeldon (12) Denard Robinson (3)
WR	Allen Robinson (1̀6)
WR	Allen Hurns (15)
TE	Julius Thomas (10)
TE	Marcedes Lewis (16)
LT	Luke Joeckel (14)
LG	Zane Beadles (16)
C	Stefen Wisniewski (16)
RG	A.J. Cann (13)
	Brandon Lindér (3)
RT	Jermey Parnell (15)

#### **DEFENSE**

LDE	Jared Odrick (16)
DT	Tyson Alualu (13)
DT	Roy Miller III (16)
LE0	Andre Branch (9)
	Chris Clemons (7)
WLB	Telvin Smith (14)
MLB	Paul Posluszny (14)
OTT0	Dan Skuta (8)
LCB	Davon House (15)
RCB	Aaron Colvin (15)
DB	Demetrius McCray (3)
FS	Josh Evans (11)
	Sergio Brown (4)
SS	Sergio Brown (4) Jonathan Cyprien (14
	• , ,

**PASSING YDS** 606 355 58.6 35 90t 51/320 88.2 **B.**Bortles 4,428 7.3 18 **B.**Walters 0 0.0 0 0.0 0 0 0 Ó/0 39.6 1 607 355 58.5 4,428 7.3 18 90t 51/320 88.1 Team Opponents 602

Jaguars: 1-5, Opponents: 2-3

0 5 0

0

0 0

1 0 0

0 0

0

1 0 0

1 0 1

1

0 0

1

0 Jaguars 44 5 35 4 32/39 26/30 0 376 Opponents 51 15 29 7 48/48 30/38 2 448

**Thomas** 

Greene

Yeldon

**Bortles** 

Harbor

T. Smith

Branch

Clemons

Walters

Lee

D. Robinson 1

#### HEAD COACH: GUS BRADLEY (14 GAMES), DOUG MARRONE (2 GAMES)

DATE Sept. 11 Sept. 18 Sept. 25	at	OPPONENT Green Bay San Diego Baltimore	RESULT L, 23-27 L, 14-28 L, 17-19	ATT. 63,179 52,165 60,127
Oct. 2		Indianapolis*	W, 30-27	83,764
Oct. 16	at	Chicago	W, 17-16	61,054
Oct. 23		Oakland	L, 16-33	62,614
Oct. 27	at	Tennessee	L, 22-36	61,619
Nov. 6	at	Kansas City	L, 14-19	73,294
Nov. 13		Houston	L, 21-24	62,091
Nov. 20	at	Detroit	L, 19-26	61,486
Nov. 27	at	Buffalo	L, 21-28	67,486
Dec. 4		Denver	L, 10-20	63,075
Dec. 11		Minnesota	L, 16-25	62,701
Dec. 18	at	Houston	L, 20-21	71,803
Dec. 24		Tennessee	W, 38-17	59,621
Jan. 1	at	Indianapolis	L, 20-24	65,160
	* Wer	nbley Stadium i	n London, U.K.	

TOTAL FIRST DOWNS Rushing Passing Penalty 3rd Down: Made/Att 3rd Down Pct. 4th Down: Made/Att 4th Down Pct. POSSESSION AVG. TOTAL NET YARDS	JAGUARS 321 75 207 39 78/221 35.3% 7/16 43.8% 29:09 5,359	0PP. 305 93 174 38 83/224 37.1% 6/13 46.2% 30:51 5,147
Avg. Per Game Total Plays Avg. Per Play NET YARDS RUSHING Avg. Per Game Total Rushes NET YARDS PASSING Avg. Per Game	334.9 1,052 5.1 <b>1,631</b> 101.9 392 <b>3,728</b> 233.0	321.7 1,030 5.0 <b>1,703</b> 106.4 446 <b>3,444</b> 215.3
Sacked/Yards Lost Gross Yards Attempts/Completions Completion Pct. Had Intercepted PUNTS/AVERAGE NET PUNTING AVG. PENALTIES/YARDS FUMBLES/BALL LOST TOUCHDOWNS Rushing Passing Returns	34/197 3,925 626/369 58.9% 16 77/46.6 77/39.5 129/1178 23/13 34 8 24 2	33/183 3,627 551/345 62.6% 7 82/46.0 82/42.6 101/948 18/6 41 17 20

BY PERIODS Jaguars Opponents	į	<u>1</u> 51 57	90 13	)		<u><b>4</b></u> 113 110	<u>OT</u> - -	PTS 318 400
SCORING	TD	RU	PA	<u>RT</u>	PAT	FG	S	TP
Myers	0	0	0	0	29/32	27/34	<u>S</u>	110
A. Robinson	6	0	6	0	,	,	0	38
Bortles	4	3	1	0			0	26
Lee	4	0	3	1			0	24
Thomas	4	0	4	0			0	24
Hurns	3	0	3	0			0	18
Ivory	3	3	0	0			0	18
Grant	2	1	1	0			0	12
Walters	2	0	2	0			0	12
Yeldon	2	1	1	0			0	12
Benn	1	0	1	0			0	6
Koyack	1	0	1	0			0	6
Lewis	1	0	1	0			0	6
Ramsey	1	0	0	1			0	6
Jaguars	34	8	24	2	29/32	27/34	0	318
Opponents	41	17	20	4	36/40	38/41	1	400

#### RECORD: 3-13 (.188)

RUSHING Yeldon Ivory Bortles Grant D. Robinson Lee Hill Banyard Richardson Wynn Walters Henne Jaguars Opponents	NO 130 117 58 32 41 6 2 2 2 2 1 1 392 446	YDS 465 439 359 164 144 35 11 7 7 5 4 -2 1,631 1,703	AVG 3.6 3.8 6.2 5.1 3.5 5.5 3.5 3.5 4.0 -2.0 4.2 3.8	LG 16 42 27 57t 9 11 7 7 6 7 4 -2 57t 7	TD 1 3 3 1 0 0 0 0 0 0 8 17	
RECEIVING A. Robinson Lee Yeldon Hurns Thomas Walters Ivory Lewis Koyack Sterling Benn Greene Grant D. Robinson Ellis Bortles Wynn Washington Jaguars Opponents	NO 73 63 50 35 30 24 20 20 19 12 5 5 4 3 3 1 1 1 369 345	YDS 883 851 312 477 281 231 186 169 161 110 116 32 35 22 11 20 19 9 3,925 3,627	AVG 12.1 13.5 6.2 13.6 9.4 9.6 9.3 8.5 9.2 23.2 6.4 8.8 7.3 3.7 20.0 19.0 9.9 10.6 10.5	LG 42 51 17 42t 24 23 37 17 17 51t 9 15t 11 6 20t 19 9 51t 64t	TD 6 3 1 3 4 2 0 1 1 0 0 1 0 0 0 24 20	
INTERCEPTIONS Ramsey T. Smith Gipson Ngakoue Posluszny Jaguars Opponents	NO 2 2 1 1 7 16	YDS 65 0 30 9 0 104 308	AVG 32.5 0.0 30.0 0.0 0.0 14.9 19.3	LG 35 0 30 9 0 35 51t	TD 1 0 0 0 0 1 3	
PUNTING NO Nortman 77 Jaguars 77 Opponents 82	3,589 <b>3,58</b> 9	46.6	NET TB 39.5 8 39.5 8 42.6 3	IN LG 27 78 27 78 33 61	B 0 0 1	
PUNT RET. Greene Walters Lee Jaguars Opponents	NO 21 17 2 40 31	5 11 16 8 3 24 2	DS     AVG       31     6.2       66     5.1       3     1.5       20     5.5       89     12.5	LG 42 14 3 42 57	TD 0 0 0 0 0	
KICKOFF RET. Lee Grant Benn Walters D. Robinson C.Smith Jaguars Opponents	NO 18 13 2 2 1 1 37 13	YDS 545 268 16 39 13 0 881 273	AVG 30.3 20.6 8.0 19.5 13.0 0.0 23.8 21.0	LG 100t 32 16 23 13 0 100t 53	TD 1 0 0 0 0 1 0 0	
2-POINT CONVERSIONS: Jaguars 2-2, Opponents 1-1						

#### STANDINGS: 4TH, AFC SOUTH

<u>FGs</u> Myers	<u>1-19</u> 0/0	<b>20-29</b> 7/7	30-39 3/4	40-49 10/11	<u>50+</u>
Jaguars	0/0	7/7	3/4	10/11	
Opponents	0/0	10/10	10/10	13/15	

Myers: (26G,39G,50G) (54N) (49G,52B) (22G,46G,49G) (30G) (23G,37G,44G) () (54N) (54G, 44G) (27G, 52G) () (47G) (45G,55G,24G,41N,61B) (26G,50G) (29G,48G,56G,50G) (47G,30N,54N,41G)

**Opponents:** (25G, 20G) (25G) (43G,42G,37G,53G) (53G,49G) (36G,24G,36G) (49N,50N,51N) (27G,43G) (32G,41G) (43G,32G,40G,46G) (39G,45G,43G, 27G) (42G) (48N,45G)

SACKS: Ngakoue 8.0, Jackson 6.5, Fowler Jr. 4.0, Marks 3.5, Alualu 2.5, Posluszny 1.5, Colvin 1.0, Cyprien 1.0, Day 1.0, Odrick 1.0, C. Smith 1.0, T. Smith 1.0, Jack 0.5, Johnson 0.5

Jaguars 33.0, Opponents 34.0

TACKLES (Solo-Assists-Total): Posluszny (97-36-133), Cyprien (96-30-126), T. Smith (98-20-118), Ramsey (55-10-65), Amukamara (46-3-49), Gipson (34-7-41), Alualu (28-8-36), Jackson (28-5-33), Jones (26-6-32), Fowler (23-9-32), Ngakoue (20-3-23), Marks (18-4-22), Colvin (18-4-22), Jack (16-6-22), Skuta (15-3-18), House (13-3-16), Odrick (9-3-12), Miller (10-0-10), Johnson (5-4-9), Day (6-2-8), Gratz (5-0-5), Thompson (3-2-5), Pullard (3-2-5), C. Smith (4-0-4), Ash (1-3-4), Wilson (2-0-2)

#### **USUAL STARTING LINEUP**

#### **OFFENSE**

QB RB	Blake Bortles (16) Yeldon (13)
WR	Allen Robinson (16)
WR	Allen Hurns (11)
	Margise Lee (6)
TE	Marcedes Lewis (10)
	Ben Koyack (7)
	Julius Ťhomas (6)
LT	Kelvin Beachum (15)
LG	Patrick Omameh (7)
C	Brandon Linder (14)
RG	A.J. Cann (16) `´
RT	Jermey Parnell (16)

#### DEFENSE

DT	Abry Jones (9)
	Roy Miller III (6)
DT	Malik Jackson (16)
DE	Tyson Alualu (10)
	Jared Odrick (6)
LE0	Yannick Ngakòue (15)
WLB	Telvin Smith (16)
MLB	Paul Posluszny (16)
OTT0	Myles Jack (10)
LCB	Prince Amukamara (12)
RCB	Jalen Ramsey (16) `´
FS	Tashaun Gipson (16)
SS	Jonathan Cyprien (16)
	31 ( /

**PASSING** YDS/ATT <u>INT</u> 23 51t Bortles 625 368 58.9 3,905 6.25 16 34/197 78.8 0/0 Lee 1 100.0 20 20.0 1 0 20t 158.3 626 369 3925 34/197 79.5 Jaguars 58.9 6.27 24 16 51t 33/183 Opponents 551 3,627 6.58 88.5

#### **HEAD COACH: DOUG MARRONE**

DATE		OPPONENT	RESULT	ATT.
Sept. 10	at	Houston	W, 29-7	71,710
Sept. 17		Tennessee	L, 16-37	61,709
Sept. 24		Baltimore*	W, 44-7	84,592
0ct. 1	at	New York Jets	L, 20-23 (OT)	77,562
Oct. 8	at	Pittsburgh	W, 30-9`	66,237
0ct. 15		L.A. Rams	L, 17-27	56,232
Oct. 22	at	Indianapolis	W, 27-0	63,104
Nov. 5		Cincinnati	W, 23-7	60,720
Nov. 12		L.A. Chargers	W, 20-17 (OT)	60,835
Nov. 19	at	Cleveland	W, 19-7	57,003
Nov. 26	at	Arizona	L, 24-27	63,891
Dec. 3		Indianapolis	W, 30-10	61,207
Dec. 10		Seattle	W, 30-24	64,431
Dec. 17		Houston	W, 45-7	64,701
Dec. 24	at	San Francisco	L, 33-44	70,133
Dec. 31	at	Tennessee	L, 10-15	65,501
Jan. 7		Buffalo	W, 10-7	69,442
Jan. 14	at	Pittsburgh	W, 45-42	64,524
Jan. 21	at	New England	L, 20-24	65,878
	* Wer	nbley Stadium	in London, U.K.	

	<b>JAGUARS</b>	OPP.
TOTAL FIRST DOWNS	332	257
Rushing	101	91
Passing	193	143
Penalty	38	23
3rd Down: Made/Att	85/227	74/220
3rd Down Pct.	37 <b>.</b> 4%	33.6%
4th Down: Made/Att	10/13	6/13
4th Down Pct.	76.9%	46.2%
Possession Avg.	31:47	28:13
Total Net Yards	5855	4578
Avg. Per Game	365.9	286.1
Total Plays	1078	993
Avg. Per Play	5.4	4.6
NET YARDS RUSHING	2262	1860
Avg. Per Game	141.4	116.3
Total Rushes	527	429
NET YARDS PASSING	3593	2718
Avg. Per Game	224.6	169.9
Sacked/Yards Lost	24/123	55/356
Gross Ýards	3716	3074
Attempts/Completions	527/316	509/289
Completion Pct.	60.0%	56.8%
Had Intercepted	13	21
PUNTS/AVERAGE	88/43.6	100/45.6
NET PÚNTING AVG.	38.9	40.7
PENALTIES/YARDS	112/936	112/1,050
FUMBLES/BALL LOST	24/10	25/12
TOUCHDOWNS	47	29
Rushing	18	9
Passing	21	17
Returns	8	3

Passing Returns						1			17 3
BY PERIODS Team Opponents	8	<u>1</u> 34 43	2 11 68	3	<u>3</u> 104 81	<u>4</u> 113 73	<u>0</u> .	<u>r</u>	PTS 417 268
ECORING Lambo Fournette Myers Lewis Lee Bohanon Mickens Cole Hurns Smith Bortles Ivory Grant Yeldon Team Opponents	TD 0 10 0 5 3 3 3 2 2 2 2 2 47 29	RU 0 9 0 0 0 0 0 0 0 0 2 1 2 2 <b>1</b> 2 2 <b>18</b>	PA 0 1 0 5 3 1 2 3 2 0 0 1 0 0 21 17	RT 0 0 0 0 0 0 0 0 0 0 0 0 0 0 0 0 8 3	PAT 22/24 15/17 15/17 37/41 26/28	11/	'20 '15	\$\overline{\sigma}\$000000000000000000000000000000000000	TP 79 60 48 32 20 18 18 12 12 12 12 12 12 12 417 268

#### RECORD: 10-6 (.625)

RUSHING Fournette Ivory Bortles Yeldon Grant Lee Bohanon Henne Jaguars Opponents	NO 268 112 57 49 30 1 5 5 5 5 7 429	YDS 1040 382 322 253 248 17 5 -5 2262 1860	AVG 3.9 3.4 5.6 5.2 8.3 17.0 1.0 -1.0 4.3 4.3	90t 34 28 58t 58 17 3 -1 90t 75t	TD 9 1 2 2 2 0 2 0 18 9
RECEIVING Lee Cole Hurns Fournette Yeldon Westbrook Lewis Ivory O'Shaughnessy Mickens Bohanon Koyack Grant Strong Robinson Benn Pinkard McCaffrey Jaguars Opponents	NO 56 42 39 36 30 27 24 21 14 6 6 5 3 3 1 1 1 1 316 289	YDS 702 748 484 302 224 339 318 175 149 77 43 38 41 38 17 12 5 4 3716 3074	AVG 12.5 17.8 12.4 8.4 7.5 12.6 13.3 8.3 10.6 12.8 7.2 7.6 13.7 12.7 17.0 12.0 5.0 4.0 11.8 10.6	LG 45 75t 50 28 20 29 37 29 29 41 14 21 28 19 17 12 5 4 75t 74t	TD 3 3 2 1 0 1 5 1 1 2 1 0 0 0 1 0 0 0 1 0 0 0 0 0 0 0 0 0 0 0 0 0
INTERCEPTIONS Bouye Gipson Church Ramsey Smith Jaguars Opponents	NO 6 4 4 4 3 21 13	YDS 70 83 51 34 56 294 181	AVG 11.7 20.8 12.8 8.5 18.7 14.0 13.9	LG 51 67 51t 18 28t <b>67</b> <b>50t</b>	TD 0 0 1 0 1 2 1
PUNTING         NO           Nortman         87           Jaguars         87           Opponents         100	YDS 3835 3835 4555	43.6	NET TB 38.9 9 38.9 9 40.7 8	IN LG 29 65 29 65 38 70	1 1
PUNT RET. Mickens Lee Westbrook McCaffrey Grant Cole Jaguars Opponents	NO 27 5 1 0 0 34 30	19 28 6 1 0 1 4 0 1 0 1 0 30 32		LG 72 7 19 0 6 0 <b>72</b> 46	TD 1 0 0 0 0 0 1 0
KICKOFF RET. Grant Cole Mickens Myrick Bohanon Jaguars Opponents	NO 19 2 2 1 1 25 40	YDS 473 26 20 18 14 551 817	AVG 24.9 13.0 10.0 18.0 14.0 22.0 20.4	LG 68 14 20 18 14 68 103t	TD 0 0 0 0 0 0 0 0
			2-6 Onn		1_1

#### 2-POINT CONVERSIONS: Jaguars 3-6, Opponents 1-1

<u>PASSING</u>	<u>ATT</u>	<u>CMP</u>	PCT	<u>YDS</u>	YDS/ATT	<u>TD</u>	<u>INT</u>	<u>LG</u>	SK/YDS	<u>RT0</u>
Bortles	523	315	60.2	3687	7.05	21	13	75t	24/123	84.
Henne	2	0	0.0	0	0.00	0	0		0/0	39.
Nortman	1	1	100.0	29	29.00	0	0	29	0/0	118.
<b>Jaguars</b>	<b>527</b>	<b>316</b>	<b>60.0</b>	<b>3716</b>	<b>7.05</b>	<b>21</b>	<b>13</b>	<b>75t</b>	<b>24/123</b>	<b>84.</b>
Opponents	509	289	56.8	3074	6.04	17	21	74t	55/356	68.

### STANDINGS: 1ST, AFC SOUTH

FGs	<u>1-19</u>	20-29	<u>30-39</u>	40-49	<u>50+</u>
Lambo Myers	0/ 0 0/ 0	2/ 2 4/ 4	11/ 11 2/ 3	4/ 5 5/ 5	2/2 0/3
Team	0/ 0	6/6	13/ 14	9/ 10	2/5
Opponents	0/ 0	9/9	4/5	6/ 7	3/3

**Myers:** (42G, 25G, 39N, 38G) (43G) (23G, 45G, 29G) (30G, 52N, 22G) (30G) (47G) (54N, 41G, 54N)

**Lambo**: (426, 336), (326, 566, 256), (346, 306), (386, 41N, 396), (436), (306, 236, 396), (386, 516, 326), (386), (456), (416)

**Opponents:** (), (40G, 41G, 26G), (), (45G, 45N, 26G, 41G), (29G, 34G, 20G), (56G, 29G), (), (), (50G), (), (34G, 42G, 48G, 57G), (27G), (38N, 28G), (), (27G), (25G, 39G, 38G)

SACKS: Campbell 14.5, Ngakoue 12.0, Jackson 8.0, Fowler 8.0, Jack 2.0, Church 1.5, Ankou 1.5, McCray 1.5, Posluszny 1.5, Jones 1.0, Day 1.0, Dareus 1.0, Smith 1.0, Brown 0.5

#### Jaguars 55.0, Opponents 24.0

**TACKLES (Solo-Assists-Total):** Smith (76-26-102), Jack (66-24-90), Church 56-16-72), Campbell (47-20-67), Gipson 53-11-64), Ramsey (52-11-63), Posluszny (42-18-60), Bouye (53-3-56), Colvin (37-7-44), Jackson (30-9-39), Jones (24-7-31), Ngakoue (24-6-30), Dareus (19-2-21), Fowler (18-3-21), Smoot (11-4-15), Ankou (8-7-15), Brown (7-3-10)

#### USUAL STARTING LINEUP

#### OFFENSE

QB	Blake Bortles (16)
FB	Tommy Bohanon (9)
RB	Leonard Fournette (13)
WR	Marqise Lee (14)
WR	Allen Hurns (8)
	Keelan Cole (6)
	Dede Westbrook (5)
TE	Marcedes Lewis (16)
LT	Cam Robinson (15)
LG	Patrick Omameĥ (13)
C	Brandon Linder (12)
RG	A.J. Cann (15) `´
RT	Jermey Parnell (13)

#### DEFENSE

DE	Yannick Ngakoue (16
DT	Abry Jones (15)
DT	Malik Jackson (16)
DE	Calais Campbell (16)
WLB	Telvin Smith (16)
MLB	Paul Posluszny (11)
SLB	Myles Jack (16)
LCB	Jalen Ramsey (16)
FS	Tashaun Gipson (16)
SS	Barry Church (16)
RCB	A.J. Bouye (16)



#### 1996 AFC WILD CARD PLAYOFF

JAGUARS 30, BILLS 27 DECEMBER 28, 1996 • RICH STADIUM

JACKSONVILLE JAGUARS (10-7) 10 10 30 BUFFALO BILLS (10-7) 14 3 3 7 27

The Jaguars won their first-ever playoff game with a come-from-behind victory over Buffalo and became the first road team to win a postseason game at Rich Stadium. RB Natrone Means rushed for 175 yards and a touchdown, and K Mike Hollis kicked three field goals, the game-winner with 3:07 to play. Buffalo jumped out to a 7-0 lead, but DE Clyde Simmons intercepted QB Jim Kelly and ran 20 yards for a score to tie the game. Simmons also had two sacks. Buffalo took a 27-20 lead early in the fourth quarter, but QB Mark Brunell found WR Jimmy Smith for a 2-yard TD pass to tie the score, and CB Aaron Beasley recovered a fumble prior to Hollis' field goal.

TEAM	QTR	TIME	SCORING PLAY	TEAM STATS	JAX	BUF
Buf.	1	11:30	Thomas 7 pass from Kelly (Christie kick)	First Downs	18	19
Jax.	1	6:26	Simmons 20 interception return (Hollis kick)	Total Yards	409	308
Buf.	1		Thomas 2 run (Christie kick)	Rushing Yards	184	92
Jax.	1	0:10	Hollis 27 field goal	Passing Yards	225	216
Jax.	2	3:45	Means 30 run (Hollis kick)	Att-Comp-Int	33-18-2	36-22-1
Buf.	2	1:56	Christie 33 field goal	Third Downs	7-17	5-15
Buf.	3	10:20	Christie 47 field goal	Fourth Downs	1-1	0-1
Jax.	3	2:45	Hollis 24 field goal	Punts-Avg.	5-50.6	5-43.2
Buf.	4	14:17	Burris 38 interception return (Christie kick)		0-0	4-2
Jax.	4	8:40	Smith 2 pass from Brunell (Hollis kick)	Penalties-Yards	6-42	6-39
Jax.	4	3:07	Hollis 45 field goal	Possession	33:06	26:54

Attendance: 70,213 • Temperature: 49 degrees

RUSHING: Jaguars - Means 31-175 (1 TD), Brunell 3-9, Stewart 1-0, Bills - Thomas 14-50 (1 TD), Kelly 4-18, Holmes 9-10, Tasker 1-9, Tindale 1-5

PASSING: Jaguars - Brunell 33-18-239, 1 TD, 2 INTs, Bills - Kelly 32-21-239, 1 TD, 1 INT,

Collins 4-1-7, 0 TD, 0 INT RECEIVING: Jaguars - Smith 5-58 (1 TD), McCardell 4-76, Mitchell 3-64, Maston 2-21, Jackson

1-11, Brown 1-8, Stewart 1-5, Means 1-(-4), Bills - Early 9-122, Reed 3-32, Tasker 3-30, Johnson 3-27, Thomas 3-24, Holmes 1-11

SACKS: Jaguars 3 (Simmons 2, Brackens 1), Bills 2 (Covington 1, White 1) INTERCEPTIONS: Jaguars 1 (Simmons [TD]), Bills 2 (Burris [TD], Smith)



#### 1996 AFC DIVISIONAL PLAYOFF

**JAGUARS 30, BRONCOS 27** JANUARY 4, 1997 • MILE HIGH STADIUM

JACKSONVILLE JAGUARS (11-7) DENVER BRONCOS (13-4) 12 0

The Jaquars won their seventh straight game as they shocked the football world with their upset victory over the 13-3 Broncos. After falling behind 12-0, the Jaquars scored on their next six possessions, all on drives of 50 yards and longer, taking a 30-20 lead. Denver had not lost at home all season and had not lost a playoff game at Mile High Stadium since 1984. RB Natrone Means rushed for 140 yards, and QB Mark Brunell threw TD passes to WR Keenan McCardell and WR Jimmy Smith. The Jaguars dominated in yards, first downs and time of possession.

TEAM	QTR	TIMES	CORING PLAY	TEAM STATS	JAX	DEN
Den.	1	6:22	Hebron 1 run (Elam kick blocked)	First Downs	22	21
Den.	1	0:33	Sharpe 18 pass from Elway (run failed)	Total Yards	443	351
Jax.	2	11:15	Hollis 46 field goal	Rushing Yards	203	126
Jax.	2	2:58	Means 8 run (Hollis kick)	Passing Yards	240	225
Jax.	2	0:10	Hollis 42 field goal	Att-Comp-Int	29-18-0	38-25-0
Jax.	3	8:51	McCardell 31 pass from Brunell (Hollis kick)	Third Downs	8-15	6-12
Jax.	4	10:51	Hollis 22 field goal	Fourth Downs	0-0	1-1
Den.	4	7:37	Davis 2 run (Davis run)	Punts-Avg.	3-39.7	5-42.6
Jax.	4	3:39	Smith 16 pass from Brunell (Hollis kick)	Fumbles-Lost	0-0	1-0
Den.	4	1:50	McCaffrey 15 pass from Elway (Elam kick)	Penalties-Yards	3-18	8-64
				Possession	32:24	27:36

Attendance: 75,678 • Temperature: 46 degrees

RUSHING: Jaguars - Means 21-140 (1 TD), Brunell 7-44, Stewart 8-19, Broncos - Davis 14-91 (1 TD), Elway 5-30, Hebron 2-5 (1 TD)

PASSING: Jaguars - Brunell 29-18-245, 2 TD, 0 INT, Broncos - Elway 38-25-226, 2 TD, 0 INT RECEIVING: Jaguars - McCardell 5-59 (1 TD), Means 4-46, Smith 3-71 (1 TD), Jackson 3-35, Mitchell 2-9, Stewart 1-25, Broncos - Davis 7-24, Miller 5-67, McCaffrey 5-54 (1 TD), Craver 3-17, Sharpe 2-31 (1 TD), Carswell 2-18, R.Smith 1-15

SACKS: Jaguars 1 (Robinson 1), Broncos 2 (Aldridge 1, Williams 1)

INTERCEPTIONS: Jaguars 0, Broncos 0



#### 1996 AFC CHAMPIONSHIP

PATRIOTS 20, JAGUARS 6 JANUARY 12, 1997 • FOXBORO STADIUM

JACKSONVILLE JAGUARS (11-8) **NEW ENGLAND PATRIOTS (13-5)** 

In just their second season, the Jaguars' saw their hopes of reaching the Super Bowl end in the AFC Championship game on a cold night in New England. The game began ominously for Jacksonville on its first series, when P Bryan Barker fielded a high snap and was tackled at the Jaguars' four-yard line. The Patriots scored a touchdown two plays later. Mistakes haunted the Jaguars throughout the game, with a total of four turnovers - three on their last four possessions - including an end zone interception and a fumble that was returned for a touchdown.

TEAM	QTR	TIME	SCORING PLAY	TEAM STATS	JAX	NE
NE	1	12:34	Martin 1 run (Vinatieri kick)	First Downs	18	13
Jax.	2	10:33	Hollis 32 field goal	Total Yards	289	234
NE	2	7:23	Vinatieri 29 field goal	Rushing Yards	101	73
NE	2	0:00	Vinatieri 20 field goal	Passing Yards	188	161
Jax.	3	2:37	Hollis 28 field goal	Att-Comp-Int	38-20-2	33-20-1
NE	4	2:24	Smith 47 fumble return (Vinatieri kick)	Third Downs	5-14	2-13
				Fourth Downs	0-2	1-2
				Punts-Avg.	5-36.4	6-39.7
				Fumbles-Lost	3-2	2-1
				Penalties-Yards	4-23	2-5
				Possession	34:43	25:17

Attendance: 60,190 • Temperature: 27 degrees

RUSHING: Jaguars - Means 19-43, Stewart 7-40, Brunell 6-34, Barker 1-(-16), Patriots - Martin 19-59 (1 TD), Meggett 3-9, Bledsoe 1-4, Byars 1-1

PASSING: Jaguars - Brunell 38-20-190, 0 TD, 2 INTs, Patriots - Bledsoe 33-20-178, 0 TD,1 INT RECEIVING: Jaguars - Mitchell 7-63, McCardell 6-62, Smith 3-45, Stewart 2-8, Brown 1-10, Barlow 1-2, Patriots - Glenn 5-33, Jefferson 4-91, Byars 4-16, Martin 3-18, Meggett 3-15,

SACKS: Jaguars 2 (Davey 1, Simmons 0.5, Robinson 0.5), Patriots 1 (Slade 1) INTERCEPTIONS: Jaquars 1 (Beasley), Patriots 2 (Bruschi, Clay)



#### 1997 AFC WILD CARD PLAYOFF

**BRONCOS 42, JAGUARS 17** DECEMBER 27, 1997 • MILE HIGH STADIUM

JACKSONVILLE JAGUARS (11-6) 7 10 0 0 DENVER BRONCOS (13-4) 14 0 21

The Jaguars returned to the site of their historic playoff upset over Denver a year earlier, but the outcome was not to be the same. The Broncos took a 21-0 lead early in the second quarter; however, the Jaguars closed the gap to 21-17 in the third quarter with a blocked punt returned for a touchdown and looked to make a rally. On the next series the defense forced a fumble, but the Jaguars could not capitalize as a fumbled snap at the Denver 16-yard line ended the Jaguars' momentum. The Broncos rolled up 511 yards on offense, 310 of them on the ground, and scored five rushing touchdowns in the game. The Jaquars held the ball for just 19:01, their lowest time

TEAM	QTR	TIME	SCORING PLAY	TEAM STATS	JAX	DEN
Den.	1	7:39	Davis 2 run (Elam kick)	First Downs	14	28
Den.	1	2:37	Smith 43 pass from Elway (Elam kick)	Total Yards	237	511
Den.	2	10:46	Davis 5 run (Elam kick)	Rushing Yards	50	310
Jax.	2	5:09	Means 1 run (Hollis kick)	Passing Yards	187	201
Jax.	3	13:33	Hollis 38 field goal	Att-Comp-Int	32-18-1	24-16-0
Jax.	3	9:16	Davis 29 blocked punt return (Hollis kick)	Third Downs	3-10	12-16
Den.	4	13:21	Loville 25 run (Elam kick)	Fourth Downs	0-1	1-1
Den.	4	3:43	Loville 8 run (Elam kick)	Punts-Avg.	4-29.5	3-33.0
Den.	4	1:11	Hebron 6 run (Elam kick)	Fumbles-Lost	1-1	3-2
				Penalties-Yards	9-54	9-94
				Possession	19:01	40:59

Attendance: 74,481 • Temperature: 27 degrees

RUSHING: Jaguars - Means 10-40 (1 TD), Stewart 1-6, Brunell 3-4, Broncos - Davis 31-184 (2 TD), Loville 11-103 (2 TD), Hebron 6-23 (1 TD), Elway 1-0

PASSING: Jaguars - Brunell 32-18-203, 0 TD, 1 INT, Broncos - Elway 24-16-223, 1 TD, 0 INT RECEIVING: Jaguars - McCardell 6-55, Smith 6-55, Stewart 3-46, Jones 1-37, Mitchell 1-7, Means 1-3, Broncos - Davis 4-11, Smith 3-99 (1 TD), McCaffrey 2-33, Green 2-32, Sharpe 2-29, Griffith 2-9, Loville 1-10

SACKS: Jaquars 3 (Simmons 2, Hudson 1), Broncos 3 (Gordon 1, Price 1, Tanuvasa 1)

INTERCEPTIONS: Jaguars 0, Broncos 1 (Gordon)



#### 1998 AFC WILD CARD PLAYOFF

**JAGUARS 25, PATRIOTS 10** JANUARY 3, 1999 • ALLTEL STADIUM

**NEW ENGLAND PATRIOTS (9-8)** n 10 JACKSONVILLE JAGUARS (12-5) 6 0 13 25 6

The Jaguars hosted their first-ever home playoff game and defeated the Patriots to advance to the divisional playoffs. QB Mark Brunell returned as the starter after missing nearly three games with a high-ankle sprain. For the Patriots, QB Scott Zolak started for the injured QB Drew Bledsoe. The Patriots did not score on their eight first-half possessions. The Jaguars took advantage and scored on two K Mike Hollis field goals and a 13-yard run by RB Fred Taylor. New England scored 10 points before the Jaguars bounced back with 13 in the fourth quarter. Taylor's 162 yards rushing were the second-most in a postseason game in Jaguars' history, and his 33 attempts were the most. Hollis' four field goals without a miss extended his streak of consecutive field goals in the postseason to 12 and broke his postseason single-game record.

TEAM	QTR	TIME	SCORING PLAY	TEAM STATS	NE	JAX
Jax.	1	8:57	Hollis 35 field goal	First Downs	14	17
Jax.	1	2:01	Hollis 24 field goal	Total Yards	206	308
Jax.	2	5:58	Taylor 13 run (2-point run failed)	Rushing Yards	35	160
N.E.	3	4:27	Edwards 1 run (Vinatieri kick)	Passing Yards	171	148
N.E.	4	14:48	Vinatieri 27 field goal	Att-Comp-Int	44-21-1	34-14-0
Jax.	4	12:24	Smith 37 pass from Brunell (Hollis kick)	Third Downs	5-15	7-18
Jax.	4	5:52	Hollis 34 field goal	Fourth Downs	0-1	0-1
Jax.	4	1:44	Hollis 21 field goal	Punts-Avg.	8-47.3	6-44.8
				Fumbles-Lost	4-2	2-0
				Penalties-Yards	6-50	4-35
				Possession	28:00	32:00

Attendance: 71,139 • Temperature: 60 degrees

RUSHING: Jaguars - Taylor 33-162 (1 TD), Brunell 4- (-2), Patriots - Edwards 17-28 (1 TD), Shaw 1-4, Carter 1-3

PASSING: Jaguars - Brunell 34-14-161, 1 TD, 0 INT, Patriots - Zolak 44-21-190, 0 TD, 1 INT RECEIVING: Jaguars - McCardell 6-72, Smith 5-56 (1 TD), Mitchell 1-22, D. Jones 1-8, Shelton 1-3, Patriots - Brown 4-46, Jefferson 4-30, Simmons 3-42, Edwards 3-33, Cullors 2-17, Coates 2-10, Carter 2-3, Purnell 1-9

SACKS: Jaguars 2 (Smeenge 1, Brackens 1), Patriots 2 (Spires 2)

INTERCEPTIONS: Jaguars 1 (Hudson), Patriots 0



#### 1998 AFC DIVISIONAL PLAYOFF

JETS 34, JAGUARS 24 JANUARY 10, 1999 • GIANTS STADIUM

JACKSONVILLE JAGUARS (12-6) NEW YORK JETS (13-4) 10 14

The Jaguars' season ended in 26 degree temperatures in New York, with the Jets jumping out to a 17-0 lead and coasting to the win. Jacksonville's only first-half score was a 52-yard pass from QB Mark Brunell to WR Jimmy Smith on the final play. The Jaguars couldn't stop New York's WR Keyshawn Johnson, who scored both rushing and receiving and also intercepted a pass. With the score 31-24 late in the fourth quarter, Brunell, who threw three TDs and three interceptions, had a chance to tie the game late after a S Donovin Darius interception of QB Vinny Testaverde in the end zone. But the Jaguars went 3-and-out and the Jets added a field goal for their final points. Smith caught two TD passes and became the first Jaguar to have 100 receiving yards in a playoff game.

TEAM	QTR	TIME	SCORING PLAY	TEAM STATS	JAX	NYJ
NYJ	1	10:26	Johnson 21 pass from Testaverde (Hall kick)	First Downs	14	29
NYJ	2	10:35	Hall 52 field goal	Total Yards	251	429
NYJ	2	0:33	Johnson 10 run (Hall kick)	Rushing Yards	95	151
Jax.	2	0:00	Smith 52 pass from Brunell (Hollis kick)	Passing Yards	156	278
NYJ	3	9:13	Martin 1 run (Hall kick)	Att-Comp-Int	31-12-3	36-24-1
Jax.	3	8:08	McCardell 3 pass from Brunell (Hollis kick)	Third Downs	4-12	10-14
NYJ	3	2:16	Martin 1 run (Hall kick)	Fourth Downs	1-2	0-0
Jax.	4	9:58	Smith 19 pass from Brunell (Hollis kick)	Punts-Avg.	3-37.0	2-34.5
Jax.	4	6:38	Hollis 37 field goal	Fumbles-Lost	1-1	2-2
NYJ	4	0:24	Hall 30 field goal	Penalties-Yards	3-25	5-38
				Possession	20.44	30.16

Attendance: 78,817 • Temperature: 26 degrees

RUSHING: Jaquars - Taylor 20-86, Brunell 2-9, Jets - Martin 36-124 (2 TD), Johnson 2-28 (1 TD),

PASSING: Jaguars - Brunell 31-12-156, 3 TDs, 3 INTs, Jets - Testaverde 36-24-284, 1 TD, 1 INT RECEIVING: Jaguars - Smith 5-104 (2 TD), McCardell 4-32 (1 TD), Mitchell 2-13, Banks 1-7, Jets - Johnson 9-121 (1 TD), Martin 6-58, Chrebet 4-45, Byars 2-11, Ward 1-18, Brady 1-17,

SACKS: Jaguars 1 (Hardy 1, Curry 1), Jets 0

INTERCEPTIONS: Jaguars 1 (Darius), Jets 3 (Brown, Johnson, Smith)



#### 1999 AFC DIVISIONAL PLAYOFF

**JAGUARS 62, DOLPHINS 7** JANUARY 15, 2000 • ALLTEL STADIUM

MIAMI DOLPHINS (10-8) JACKSONVILLE JAGUARS (15-2) 24

Scoring on their first five possessions, the Jaguars advanced to their second AFC Championship game in four seasons with a record-setting defeat of Miami, in what would be QB **Dan Marino's** final game. The 62 points scored were the second-most in NFL postseason history and the most scored in an AFC playoff game, and the 55-point margin of victory was the second-largest in NFL postseason history. QB Mark Brunell returned to action after missing the season finale with a knee injury. RB **Fred Taylor** ran 90 yards for a touchdown, the longest in NFL postseason history. The 41 points in the first half also tied the NFL postseason record. QB Jay Fiedler connected with WR **Jimmy Smith** for a 70-yard touchdown to take a 48-7 lead. The Jaguars scored twice more in the game, on a touchdown catch by WR **Alvis Whitted** and a five-yard run by RB **Chris** Howard. The 62 points scored were the Jaguars' most ever.

TEAM	QTR	TIME	SCORING PLAY	TEAM STATS	MIA	JAX
Jax.	1	10:32	Smith 8 pass from Brunell (Hollis kick)	First Downs	10	21
Jax.	1	6:19	Hollis 45 field goal	Total Yards	131	520
Jax.	1	3:46	Taylor 90 run (Hollis kick)	Rushing Yards	21	257
Jax.	1	3:21	Brackens 16 fumble return (Hollis kick)	Passing Yards	110	263
Jax.	2	14:48	Taylor 39 pass from Brunell (Hollis kick)	Att-Comp-Int	41-16-2	20-12-1
Jax.	2	12:05	Stewart 25 run (Hollis kick)	Third Downs	2-13	8-16
Jax.	2	1:51	Hollis 28 field goal	Fourth Downs	0-2	0-0
Mia.	2	0:03	Gadsden 20 pass from Marino (Mare kick)	Punts-Avg.	9-39.6	5-39.0
Jax.	3	12:03	Smith 70 pass from Fiedler (Hollis kick)	Fumbles-Lost	6-5	1-1
Jax.	3	6:19	Whitted 38 pass from Fiedler (Hollis kick)	Penalties-Yards	9-88	7-51
Jax.	4	10:37	Howard 5 run (Hollis kick)	Possession	24:37	35:23

Attendance: 75,173 • Temperature: 57 degrees

RUSHING: Jaguars - Taylor 18-135 (1 TD), Stewart 11-62 (1 TD), Howard 15-54 (1 TD), Brunell 1-6, Shelton 1-0, Dolphins - Denson 6-10, Pritchett 2-10, Johnson 8-9, Hutton 1-(-8), Marino 1-0

PASSING: Jaguars - Brunell 9-5-105, 2 TDs, 0 INT; Fiedler 11-7-172, 2 TDs, 1 INT; Quinn 0-0-0, Dolphins - Marino 25-11-95, 1 TD, 2 INTs; Huard 16-5-46, 0 TD, 0 INT

**RECEIVING:** Jaguars - Smith 5-136 (2 TD), McCardell 4-52, Taylor 1-39 (1 TD), Whitted 1-38 (1 TD), Shelton 1-12, Dolphins - Gadsden 6-62 (1 TD), Konrad 3-30, McDuffie 2-19, Pritchett 2-7, Johnson 2-11, Drayton 1-2

SACKS: Jaquars 5 (Walker 2, Brackens 1, Leroy 1, Marts 1), Dolphins 2 (Bowens 1, Mixon 1) INTERCEPTIONS: Jaguars 1 (Beasley), Dolphins 1 (Jackson)



#### 1999 AFC CHAMPIONSHIP

TITANS 33, JAGUARS 14 JANUARY 23, 2000 • ALLTEL STADIUM

TENNESSEE TITANS (16-3) JACKSONVILLE JAGÙARS (15-3)

The Jaguars' season came to a sudden end, as Tennessee defeated Jacksonville for the third time in the season. A record crowd of 75,206 saw the Jaguars get off to a fast start, with TE **Kyle Brady** scoring a touchdown on a seven-yard pass from QB **Mark Brunell**. The Titans responded with a nine-yard touchdown catch by WR **Yancey Thigpen**. Then the Jaguars took a 14-7 lead on a 33-yard TD run by RB **James Stewart**. But WR **Reggie Barlow** fumbled a punt that was recovered by the Titans and converted into a 34-yard field goal. The second half was all Tennessee, as the Titans scored 23 unanswered points and shut out the Jaguars. The Titans got a one-yard touchdown run by Steve McNair. Then came a safety of Mark Brunell, and on the free kick WR Derrick Mason returned the ball 80 yards for a touchdown. The Jaguars could not recover, as they had three turnovers in the last 16 minutes of the game. Tennessee scored once in the fourth quarter for the 33-14 final score.

TEAM	QTR	TIME	SCORING PLAY	TEAM STATS	TEN	JAX
Jax.	1	11:20	Brady 7 pass from Brunell (Hollis kick)	First Downs	17	20
Ten.	1	5:30	Thigpen 9 pass from McNair (Hollis kick)	Total Yards	289	360
Jax.	2	4:36	Stewart 33 run (Hollis kick)	Rushing Yards	177	144
Ten.	2	0:20	Del Greco 34 field goal	Passing Yards	112	216
Ten.	3	9:24	McNair 1 run (Del Greco kick)	Att-Comp-Int	23-14-1	38-14-2
Ten.	3	5:13	Brunell sacked by Evans and Fisk for safety	Third Downs	3-10	3-10
Ten.	3	4:56	Mason 80 free kick return (Del Greco kick)	Fourth Downs	0-0	0-2
Ten.	4	6:59	McNair 1 run (Del Greco kick)	Punts-Avg.	5-39.8	3-45.3
				Fumbles-Lost	5-3	5-4
				Penalties-Yards	5-39	9-100
				Possession	31:36	28:24

Attendance: 75.206 • Temperature: 68 degrees

RUSHING: Jaquars - Taylor 19-110, Stewart 3-35 (1 TD), Brunell 1-(-1), Titans - McNair 9-91 (2 TD), George 25-86

PASSING: Jaguars - Brunell 38-19-226, 1 TD, 2 INTs, Titans - McNair 23-14-112, 1 TD, 1 INT RECEIVING: Jaguars - McCardell 6-67, Smith 5-92, Brady 5-44 (1 TD), Taylor 2-16, Jones 1-7, Titans - Harris 3-33, George 3-19, Byrd 2-19, Thigpen 2-16 (1 TD), Wycheck 2-12, Dyson 1-12,

SACKS: Jaguars 1 (Brackens 1), Titans 3 (Bishop 1, Holmes 1, Evans 0.5, Fisk 0.5)

INTERCEPTIONS: Jaguars 1 (Bryant), Titans 2 (Mitchell, Robertson)



#### 2005 AFC WILD CARD PLAYOFF

PATRIOTS 28, JAGUARS 3

JANUARY 7, 2006 • GILLETTE STADIUM

JACKSONVILLE JAGUARS (12-5) **NEW ENGLAND PATRIOTS (11-6)** 14

The Jaguars returned to the postseason for the first time since 1999 but saw their season end at New England with a 28-3 loss to the Patriots. The first quarter ended scoreless as both teams punted on their first two possessions. The Jaguars stopped the Patriots on downs on fourthand-10 to end the quarter. The Patriots began the scoring with a six-play, 37-yard drive that was capped off with an 11-yard touchdown pass from QB Tom Brady to WR Troy Brown. The Jaguars next drive was thwarted after 33 yards when RB Alvin Pearman lost a fumble at the Patriots' 44-yard line. After two punts, the Jaguars scored their only points on a K Josh Scobee 36-yard field goal with 1:05 remaining in the half. The Patriots erupted with back-to-back touchdown drives to start the second half. Each drive ended with Brady touchdown passes, the first to WR David Givens for three yards and the second for 63 yards to TE Benjamin Watson. On the Jaguars ensuing drive, QB Byron Leftwich was intercepted on fourth-and-five by DB Asante Samuel, who returned the pick 73 yards for a touchdown. QB David Garrard replaced Leftwich for the final three drives which ended with a 41-yard missed field goal and two turnovers on downs.

TEAM	QTR	TIME	SCORING PLAY	TEAM STATS	JAX	NE
N.E.	2	12:08	Brown 11 pass from Brady (Vinatieri kick)	First Downs	15	17
Jax.	2	1:05	Scobee 36 field goal	Total Yards	292	307
N.E.	3	7:13	Givens 3 pass from Brady (Vinatieri kick)	Rushing Yards	87	118
N.E.	3	3:03	Watson 63 pass from Brady (Vinatieri kick)	Passing Yards	205	189
N.E.	4	14:46	Samuel 73 interception return (Vinatieri kick)	Att-Comp-Int	39-21-1	27-15-0
				Third Downs	1-12	7-14
				Fourth Downs	1-4	0-1
				Punts-Avg.	5-41.8	5-39.2
				Fumbles-Lost	2-1	4-0
				Penalties-Yard	s 8-40	4-32
				Possession	29:34	30:28

Attendance: 68,756 • Temperature: 24 degrees

RUSHING: Jaguars - Leftwich 3-26, Taylor 8-24, G. Jones 2-15, Garrard 2-14, Pearman 2-8, Patriots - Faulk 6-51, Dillon 17-40, Davis 1-13, Brady 2-9, Pass 1-6, Cassel 1-(-1)

PASSING: Jaquars - Leftwich 31-18-179, 0 TDs, 1 INT; Garrard 8-3-68, 0 TDs, 0 INTs, Patriots -Brady 27-15-201, 3 TDs, 0 INTs

RECEIVING: Jaguars - M. Jones 6-94, Williams 4-56, Wilford 4-53, J. Smith 3-30, Taylor 3-13, Brady 1-1, Patriots - Watson 5-91 (1 TD), Faulk 4-45, Branch 2-3, Dillon 1-12, Brown 1-11 (1 TD), Givens 1-3 (1 TD), Davis 1-3

SACKS: Jaguars 4 (Smith 1, Peterson 1, Hayward 1, Meier 1), Patriots 6 (McGinest 4.5, Colvin1, Sevmour0.5)

INTERCEPTIONS: Jaguars 0, Patriots 1 (Samuel [TD])



#### 2007 AFC WILD CARD PLAYOFF

**JAGUARS 31, STEELERS 29** JANUARY 5, 2008 • HEINZ FIELD

JACKSONVILLE JAGUARS (12-5) PITTSBURGH STEELERS (10-7)

The Jaquars got their first playoff win since the 1999 season and their first under head coach Jack Del Rio with a 31-29 victory, marking the first team to win twice in Pittsburgh in one season. The Jaguars held an 18-point lead at the start of the fourth quarter but trailed by one with six minutes to play. The Jaguars forced the Steelers to punt and QB David Garrard ran for 32 yards on fourthand-two with less than two minutes remaining. Four plays later K Josh Scobee hit the game-winning field goal from 25 yards. DE Bobby McCray sacked QB Ben Roethlisberger on the Steelers' next play and forced a fumble that was recovered by DT Derek Landri to seal the win.

TEAMQTRTIME		RTIME	SCORING PLAY	TEAM STATS	JAX	PIT		
	Pit.	1	10:03	Davenport 1 run (Reed kick)	First Downs	14	24	
	Jax.	1	9:39	Taylor 1 run (Scobee kick)	Total Yards	239	340	
	Jax.	2	10:19	Mathis 63 int. (Scobee kick)	Rushing Yards	135	43	
	Jax.	2	8:34	Jones-Drew 43 pass from Garrard (Scobee kick)	Passing Yards	104	297	
	Pit.	3	9:24	Reed 28 field goal	Att-Comp-Int	21-9-2	42-29-3	
	Jax.	3	4:39	Jones-Drew 10 run (Scobee kick)	Third Downs	4-11	7-14	
	Pit.	4	14:53	Holmes 37 pass from Roethlisberger(Reed kick)	Fourth Downs	1-1	1-1	
	Pit.	4	10:25	Miller 14 pass from Roethlisberger(Reed kick)	Punts-Avg.	4-50.0	4-44.3	
	Pit.	4	6:21	Davenport 1 run (pass failed)	Fumbles-Lost	0-0	1-1	
	Jax.	4	0:37	Scobee 25 field goal	Penalties-Yards	6-40	5-50	
					Possession	27:01	32:59	

Attendance: 63,629 • Temperature: 39 degrees

RUSHING: Jaguars - Garrard 5-58, Taylor 16-48 (1 TD), Jones-Drew 8-29 (1 TD), Steelers -Davenport 16-25 (2 TDs), Roethlisberger 4-13, Davis 3-3, Russell 3-2

PASSING: Jaguars - Garrard 21-9-140, 1 TD, 2 INTs, Steelers - Roethlisberger 42-29-337, 2 TDs, 3 INTs RECEIVING: Jaguars - Wilford 2-39, Williams 2-23, Lewis 2-16, Jones-Drew 1-43 (1 TD), Northcutt 1-17, Taylor 1-2, Steelers - Ward 10-135, Miller 8-85 (1 TD), Holmes 3-49 (1 TD), Davenport 2-23, Davis 2-14, Wilson 1-10, Washington 1-8, Spaeth 1-7, Russell 1-6

SACKS: Jaguars 6 (Mincey 1, McCray 1, Meier 1, Landri 1, Henderson 1, Spicer 1), Steelers 4 (Woodley 2, Harrison 1.5, Farrior 0.5)

INTERCEPTIONS: Jaguars 3 (Mathis 2 [TD], Landri), Steelers 2 (Farrior, Taylor)



#### 2007 AFC DIVISIONAL PLAYOFF

PATRIOTS 31, JAGUARS 20 JANUARY 12, 2008 • GILLETTE STADIUM

**JACKSONVILLE JAGUARS (12-6)** 3 20 NEW ENGLAND PATRIOTS (17-0) 31

The Jaquars ended their playoff run with a 31-20 loss to the Patriots at Gillette Stadium. The undefeated Patriots improved to 17-0 with the win. The Jaguars finished the first half with a 14-14 tie, but were outscored 14-3 in the third quarter by the Patriots. QB David Garrard led the Jaguars with two touchdowns but two costly drops in the endzone in the second half led to two Jaquars field goal.

TEAM QTR TIME		TIME	SCORING PLAY	TEAM STATS	JAX	NE
Jax.	1	10:50	M.Jones 8 pass from Garrard (Scobee kick)	First Downs	22	24
N.E.	1	5:01	Watson 3 pass from Brady (Gostkowski kick)	Total Yards	350	403
N.E.	2	14:57	Maroney 1 run (Gostkowski kick)	Rushing Yards	80	145
Jax.	2	7:46	Wilford 6 pass from Garrard (Scobee kick)	Passing Yards	270	258
N.E.	3	8:49	Welker 6 pass from Brady (Gostkowski kick)	Att-Comp-Int	33-22-1	28-26-0
Jax.	3	4:04	Scobee 39 field goad	Third Downs	4-10	6-10
N.E.	3	0:49	Watson 9 pass from Brady (Gostkowski kick)	Fourth Downs	2-3	1-1
Jax.	4	9:44	Scobee 25 field goal	Punts-Avg.	1-50.0	1-30.0
N.E.	4	6:39	Gostkowski 35 field goal	Fumbles-Lost	2-1	0-0
				Penalties-Yards	5-42	6-74
				Possession	27:18	32:42

Attendance: 68,756 • Temperature: 37 degrees

RUSHING: Jaguars - Taylor 13-47, Jones-Drew 6-19, Garrard 3-14, Patriots - Maroney 22-122 (1 TD), Welker 1-13, Faulk 4-9, Brady 2-1

PASSING: Jaguars - Garrard 33-22-278, 2 TDs, 1 INT, Patriots - Brady 28-26-262, 3 TDs, 0 INTs RECEIVING: Jaquars - Jones-Drew 6-49, Lewis 4-74, Northcutt 4-42, M. Jones 3-48 (1 TD), Wilford 2-21 (1 TD), Williams 1-25, G. Jones 1-12, Smolko 1-7, Patriots - Welker 9-54 (1 TD), Faulk 5-36, Stallworth 3-68, Gaffney 3-26, Maroney 2-40, Watson 2-12 (2 TDs), Moss 1-14,

SACKS: Jaguars 1 (Henderson 1), Patriots 1 (Warren 1) INTERCEPTIONS: Jaguars 0, Patriots 1 (Harrison)



#### 2017 AFC WILD CARD PLAYOFF

JAGUARS 10. BILLS 3 JANUARY 7, 2018 • EVERBANK FIELD

**BUFFALO BILLS (9-8)** JACKSONVILLE JAGUARS (11-6) 0

Playing in their first postseason game since the 2007 season - and their first at home since the 1999 season – the Jaguars won a gritty AFC Wild Card playoff game on the strength of their stingy defense. In a game that featured 17 punts, field position was key. The first three possessions by each team ended with a punt before the Jaguars got the first turnover of the day on CB Aaron Colvin's interception of QB Tyrod Taylor at the Buffalo 35 early in the second quarter. Unable to capitalize, Jacksonville punted again and Buffalo then put together its longest drive of the day, covering 71 yards in 18 plays and eating up 8:06 with K Stephen Hauschka's 31-yard field goal giving the Bills a 3-0 lead. On that drive the Bills had a 4th-and-1 from the 3-yard line but a neutral zone infraction gave them 1st-and-goal at the one. The Jacksonville defense, with the help of an offensive pass interference penalty, backed the Bills up to the 13 to force the field goal. The Jaguars' last possession of the quarter covered 27 yards in 6 plays with K **Josh Lambo** kicking a 44-yard field goal to tie it at the half. The Jaguars' best drive of the day came in the 3rd quarter when they methodically marched 86 yards in 15 plays – 12 runs and 3 passes – and used up 8:52, with QB Blake Bortles throwing a 1-yard touchdown pass to the back of the end zone to TE Ben Koyack on 4th-and-goal.

TEAM	QTR	TIME	SCORING PLAY	TEAM STATS	BUF	JAX
Buf	2	1:49	S. Hauschka 31 yd. Field Goal	First Downs	20	15
Jax.	2	0:02	Lambo 44 yd. Field Goal	Total Yards	263	230
Jax	3	0:42	Koyack 1 yd. pass from Bortles (Lambo)	Rushing Yards	130	155
				Passing Yards	133	75
				Att-Comp-Int	40-18-2	23-12-0
				Third Downs	7-18	2-12
				Fourth Downs	1-1	1-1
				Punts-Avg.	8-43.4	9-44.3
				Fumbles-Lost	1-0	3-0
				Penalties-Yard	s 5-52	5-34
				Possession	32:37	27:23

Attendance: 69,442 • Temperature: 53 degrees

RUSHING: Jaguars - B. Bortles 10-88, L. Fournette 21-57, M. Lee 1-5, C. Grant 1-3, C. Ivory 1-2 Bills - L. McCoy 19-75, T. Taylor 7-27, M. Tolbert 4-15, D. Thompson 1-9, N. Peterman 1-4 PASSING: Jaguars - Bortles 12-23-87 (TD) Bills - Taylor 17-37-134 (INT); Peterman 1-3-14 (INT) RECEIVING: Jaguars - D. Westbrook 5-48, L. Fournette 3-21, M. Lewis 3-17, B. Koyack 1-1 Bills L. McCoy 6-44, C. Clay 3-15, D. Thompson 2-23, N. O'Leary 2-22, Z. Jones 2-20, M. Tolbert 1-10, K. Benjamin 1-9, L. Thomas 1-5

SACKS: Jaguars - 2.0 (M. Jackson, M. Jack) Bills - 2.0 (L. Alexander, L. Johnson)

INTERCEPTIONS: Jaguars 2 (A. Colvin, J. Ramsey), Bills 0



#### **2017 AFC DIVISIONAL PLAYOFF**

JAGUARS 45, STEELERS 42 JANUARY 14, 2018 • HEINZ FIELD

The Jaguars advanced to the AFC Championship game with a thrilling 45-42 win in Pittsburgh after storming out to an early 21-0 lead. In a game which saw Jacksonville lead by 14 points five times, the Steelers kept coming back as QB Ben Roethlisberger threw for 469 yards and five touchdowns, including 311 yards and 3 TDs in the second half. The Jaguars converted a 4th-and-1 to cap their first drive with a touchdown, a 1-yard run by RB **Leonard Fournette**, before extending the lead to 14-0 on Fournette's 17-yard run. The Steelers went for it on 4th-and-1 on their ensuing drive and were stopped at the Jacksonville 25. The Jaguars then marched 75 yards in 11 plays with RB **T.J. Yeldon** giving them a 21-0 lead on a 4-yard run. LB **Telvin Smith** scored the Jaguars' next points, running 50 yards with a fumble forced when DE Yannick Ngakoue sacked Roethlisberger. Roethlisberger's touchdown passes of 23 yards to WR Antonio Brown and 36 yards to WR Martavis Bryant made it 28-14 at the half. The Steelers got within 7 on their initial drive of the third quarter, marching 77 yards in 10 plays with RB Le'Veon Bell catching a 19-yard scoring pass. In the fourth quarter Fournette's 3-yard touchdown run made it a 14-point game again at 35-21, but Pittsburgh responded with touchdowns on its final three possessions. They trailed by 7 at 42-35 with 2:18 remaining, but the Jaquars then recovered the onside kick to set up K Josh Lambo's 45-yard field goal which made it 45-35 with 1:45 left. Pittsburgh then drove 75 yards in 10 plays and scored on the game's final play.

TEAM	QTF	RTIME	SCORING PLAY	TEAM STATS	JAX	PIT
Jax	1	10:40	Fournette 1 yd. run (Lambo kick)	First Downs	22	28
Jax	1	5:26	Fournette 18 yd. run (Lambo)	Total Yards	378	545
Jax	2	11:31	Yeldon 4 yd. run (Lambo)	Rushing Yards	164	83
Pit	2	8:20	Brown 23 yd. pass from Roethlisberger (Boswell)	Passing Yards	214	462
Jax	2	2:20	Smith 50 yd. fumble return (Lambo)	Att-Comp-Int	26-14-0	58-37-1
Pit	2	0:25	Bryant 36 yd. pass from Roethlisberger (Boswell)	Third Downs	8-14	7-16
Pit	3	9:09	Bell 19 yd. pass from Roethlisberger (Boswell)	Fourth Downs	1-1	4-6
Jax	4	10:34	Fournette 3 yd. run (Lambo kick)	Punts-Avg.	4-32.8	2-39.5
Pit	4	9:05	Brown 43 yd. pass from Roethlisberger (Boswell)	Fumbles-Lost	1-0	1-1
Jax	4	4:19	Bohanon 14 yd. pass from Bortles (Lambo)	Penalties-Yard	s 3-40	3-45
Pit	4	2:18	Bell 8 yd. run (Boswell kick)	Possession	28:50	31:10
Jax	4	1:45	Lambo 45 yd. Field Goal			
Pit	4	0:01	Smith-Schuster 4 yd. pass from Roethlisberger (Boswe	ell)		

#### Attendance: 64,524 • Temperature: 18 degrees

RUSHING: Jaguars - L. Fournette 25-109, B. Bortles 5-35, T. Yeldon 5-20 Steelers - L. Bell 16-67, B. Roethlisberger 2-16

PASSING: Jaguars - Bortles 14-26-214 (TD) Steelers - Roethlisberger 37-58-469 (5 TDs, INT) RECEIVING: Jaguars - T. Yeldon 3-57, M. Lee 3-28, L. Fournette 2-10, K. Cole 1-45, B. Koyack 1-21, J. O'Shaughnessy 1-19, T. Bohanon 1-14, A. Hurns 1-12, D. Westbrook 1-8 Steelers - V. McDonald 10-112, L. Bell 9-88, A. Brown 7-132, E. Rogers 5-42, J. Smith-Schuster 3-5, M. Bryant 2-78, J. James 1-12

SACKS: Jaguars - 2.0 (M. Dareus 1.0, Y. Ngakoue 1.0) Steelers - 0

INTERCEPTIONS: Jaguars - 1 (M. Jack) Steelers - 0

	AGUARS ALL-TIME PLAYI	OFF LEADERS	
Category	Player	Number	Games
Pass Attempts	Mark Brunell	244	8
Passing Yards	Mark Burnell	1,525	8
Passing TDs	Mark Brunell	10	8
Rushing Attempts	Fred Taylor	127	7
Rushing Yards	Fred Taylor	612	7
Rushing TDs	Leonard Fournette	4	3
Receptions	Keenan McCardell	41	8
Receiving Yards	Jimmy Smith	647	9
Receiving TDs	Jimmy Smith	7	9
Tackles	Kevin Hardy	72	8
Solo Tackles	Kevin Hardy	58	8
Sacks	Tony Brackens	4	7
Interceptions	Aaron Beasley	3	8
Passes Defensed	Aaron Beasley	7	8
Forced Fumbles	Tony Brackens	3	7
	Kevin Hardy	3	8
Points	Mike Hollis	70	8



#### POSTSEASON NOTE TO KNOW

Despite appearing in just three postseason contests, RB **Leonard Fournette** holds the team record for career rushing TDs in the playoffs (four) and scrimmage TDs in a single postseason game (three).



#### **2017 AFC CHAMPIONSHIP**

PATRIOTS 24, JAGUARS 20 JANUARY 21, 2018 • GILLETTE STADIUM

JACKSONVILLE JAGUARS (12-7) 0 14 3 3 - 20 NEW ENGLAND PATRIOTS (15-3) 3 7 0 14 - 24

The Jaguars led for most of the game including a 10-point lead in the fourth quarter, but two touchdown passes from QB **Tom Brady** to WR **Danny Amendola** in the final nine minutes gave the Patriots their third Super Bowl berth in four years. New England scored on its opening series with **Stephen Gostkowski's** 31-yard field goal capping a 10-play drive. After punting on their initial series, the Jaguars put together back-to-back long touchdown drives, marching 76 yards in 7 plays and 77 in 10 to go up 14-3 on a QB **Blake Bortles** to TE **Marcedes Lewis** 4-yard pass and a RB **Leonard Fournette** 4-yard run. Near the end of the half the Patriots drove 85 yards in 6 plays to make it 14-10 on RB **James White's** 1-yard touchdown run. The Jaguars got the ball to start the second half and they extended their lead to 17-10 with K **Josh Lambo's** 54-yard field goal capping a 9-play drive. They added to the lead at 20-10 with another Lambo field goal — this time from 43 yards — at the start of the fourth quarter. Brady converted a 3rd-and-18 pass to Amendola and the duo then combined for a 14-yard completion to set up Amendola's 9-yard touchdown catch at the back of the end zone. Brady and Amendola teamed up again on a 4-yard touchdown pass with 2:48 left. The Jaguars' final drive ended with a failed 4th-and-15 at the New England 43, and New England then got one first down and ran out the clock. Myles Jack wasn't down.

TEAM	QTR	TIME	SCORING PLAY	TEAM STATS	JAX	NE
N.E.	1	9:21	Gostkowski 31 yd. Field Goal	First Downs	22	22
Jax	2	14:15	Lewis 4 yd. pass from Bortles (Lambo kick)	Total Yards	374	344
Jax	2	7:06	Fournette 4 yd. run (Lambo)	Rushing Yards	101	46
N.E.	2	0:55	White 1 yd. run (Gostkowski)	Passing Yards	273	298
Jax	3	10:23	Lambo 54 yd. Field Goal	Att-Comp-Int	36-23-0	39-27-0
Jax	4	14:52	Lambo 43 yd. Field Goal	Third Downs	6-15	3-12
N.E.	4	8:44	Amendola 9 yd. pass from Brady (Gostkowski)	Fourth Downs	0-1	1-1
N.E.	4	2:48	Amendola 4 yd. pass from Brady (Gostkowski)	Punts-Avg.	6-42.5	6-41.7
				Fumbles-Lost	1-0	1-1
				Penalties-Yards	6-98	1-10
				Possession	35:08	24:52

Attendance: 65,878 • Temperature: 48 degrees

RUSHING: Jaguars - L. Fournette 24-76, T. Yeldon 5-25, C. Grant 1-2, B. Bortles 2--2 Patriots - D. Lewis 9-34, R. Burkhead 1-5, J. White 304, D. Amendola 1-3, T. Brady 5-0

PASSING: Jaguars - Bortles 23-36-293 (TD) Patriots - Brady 26-38-290 (2 TDs), Amendola 1-1-20 RECEIVING: Jaguars - A. Hurns 6-80, M. Lee 4-41, C. Grant 3-59, K. Cole 2-37, L. Fournette 2-13, T. Yeldon 2-6, D. Westbrook 1-29, T. Bohanon 1-20, M. Lewis 1-4, J. O'Shaughnessy 1-4 Patriots - D. Amendola 7-84, D. Lewis 7-32, B. Cooks 6-100, J. White 3-22, C. Hogan 2-20, P. Dorsett 1-31, R. Gronkowski 1-21

**SACKS:** Jaguars - 3.0 (D. Fowler 2.0, M. Dareus 1.0) Patriots - 3.0 (K. Van Noy 1.0, T. Flowers 1.0, P. Chung 1.0)

INTERCEPTIONS: Jaguars 0, Patriots 0



#### OVERALL PLAYOFF APPEARANCES



Seasons the Jaguars made the NFL Playoffs: 7 (1996, 1997, 1998, 1999, 2005, 2007 and 2017)

Total games in the NFL Playoffs: 14 (7-7)



DATE	OPPONENT	RESULT	SCORE
12/28/1996	at Buffalo	WIN	30-27
12/27/1997	at Denver	LOSS	17-42
1/03/1999	vs. NEW ENGLAND	WIN	25-10
1/07/2006	at New England	LOSS	3-28
1/05/2008	at Pittsburgh	WIN	31-29
1/07/2018	vs. Buffalo	WIN	10-3

Appearances in the AFC WILD CARD ROUND: 6 4-2

Appearances in the AFC DIVISIONAL ROUND: 5 3-2



DATE	OPPONENT	RESULT	SCORE
1/04/1997	at Denver	WIN	30-27
1/10/1999	at N.Y. Jets	LOSS	24-34
1/15/2000	vs. MIAMI	WIN	62-7
1/12/2008	at New England	LOSS	20-31
1/14/2018	at Pittsburgh	WIN	45-42

Appearances in the AFC CHAMPIONSHIP GAME: 3 0-3



DATE	OPPONENT	RESULT	SCORI
1/12/1997	at New England	LOSS	6-20
1/23/2000	vs. TENNESSEE	LOSS	14-33
1/21/2018	at New England	LOSS	20-24

## ATTENDANCE & WEATHER RECORDS

# 

<u>rear</u>	<u>Home Total (Average)</u>	<u> Koad Total (Average)</u>	<u>iotal (Average)</u>
2017*	514,427 (64,303)	535,141 (66,893)	1,049,568 (65,598)
2016*	517,172 (64,467)	514,067 (64,258)	1,031,239 (64,492)
2015*	514,268 (64,284)	542,243 (67,781)	1,056,511 (66,032)
2014*	524,335 (65,541)	542,292 (67,786)	1,066,627 (66,664)
2013*	503,140 (62,892)	525,079 (65,634)	1,028,219 (64,263)
2012	519,872 (64,984)	490,698 (61,337)	1,010,570 (63,160)
2011	498,655 (62,331)	551,000 (68,875)	1,049,655 (65,603)
2010	504,262 (63,033)	557,341 (69,688)	1,061,603 (66,351)
2009	397,214 (49,652)	553,947 (69,243)	951,161 (59,448) <sup>°</sup>
2008	522,778 (65,347)	531,535 (66,442)	1,054,313 (65,895)
2007	522,261 (65,283)	544,420 (68,053)	1,066,681 (66,668)
2006	534,866 (66,858)	569,186 (71,148)	1,104,052 (69,003)
2005	525,519 (65,690)	512,337 (64,042)	1,037,856 (64,866)
2004	555,464 (69,433)	496,092 (62,012)	1,051,556 (65,722)
2003	449,700 (56,213)	552,556 (69,070)	1,002,256 (62,641)
2002	450,216 (56,277)	525,010 (65,626)	975,226 (60,952)
2001	483,542 (60,443)	504,237 (63,030)	987,779 (61,736)
2000	482,510 (60,314)	509,447 (53,681)	991,957 (61,997)
1999	540,805 (67,601)	524,545 (65,568)	1,065,350 (66,584)
1998	561,472 (70,184)	490,956 (61,370)	1,052,428 (65,777)
1997	557,547 (69,693)	420,543 (52,568)	978,090 (61,130) °
1996	533,533 (66,692)	382,383 (47,798)	915,916 (57,245)
1995	554,814 (69,352)	467,619 (58,452)	1,022,433 (63,902)

<sup>\*</sup> Includes home game at Wembley Stadium in London, U.K.

#### **EXTREME CONDITIONS**

	WARMEST GAMES						
<u>Rk.</u> 1.	<u>Date</u> Sept. 11, 2016		<u>Opponent</u> Green Bay Packers	<b><u>Result</u></b> L, 23-27	<u>Temp.</u> 90		
3.	Sept. 12, 2010 Sept. 26, 2010		Denver Broncos Philadelphia Eagles	W, 24-17 L, 3-28	90 89		
4.	Oct. 7, 2012 Sept. 16, 2007		Chicago Bears Atlanta Falcons	L, 3-41 W, 13-7	88 88		
8.	Sept. 20, 1998 Sept. 6, 1998 Sept. 11, 2011	at at	Tennessee Titans Chicago Bears Tennessee Titans	W, 27-22 W, 24-23 W, 16-14	88 88 87		
0.	Oct. 6, 2002 Sept. 29, 2002 Sept. 8, 1996		Philadelphia Eagles New York Jets Houston Texans	W, 28-25 W, 28-3 L, 27-34	87 87 87		

#### **COLDEST GAMES**

Rk.	<u>Date</u>		Opponent	Result	Temp.
1.	Dec. 17, 2000	at	Cincinnati Bengals	L, 14-17	9
2.	Dec. 19, 2004	at	Green Bay Packers	W, 28-25	12
3.	Jan. 3, 2010	at	Cleveland Browns	L, 17-23	16
4.	Jan. 14, 2018*	at	Pittsburgh Steelers	W, 45-42	18
5.	Dec. 7, 2008	at	Chicago Bears	L, 10-23	19
6.	Dec. 31, 2017	at	Tennessee Titans	L, 10-15	23
	Dec. 23, 2000	at	New York Giants	L, 25-28	23
8.	Jan. 7, 2006	at	New England Patriots	L, 3-28	24
9.	Dec. 14, 2003	at	New England Patriots	L, 13-27	25
10.	Jan. 10, 1999*	at	New York Jets	L, 24-34	26

<sup>\*</sup> Postseason game (All degrees in Fahrenheit)

#### PROTECTING THE 'BANK

The Jaguars engineered peak performances in nine home games (regular season and postseason) during the 2017 season. Jacksonville's +96 point differential in 2017 home games led the NFL and the Jaguars went 4-0 in front of their four largest home crowds – Baltimore (84,592, London), Buffalo (69,442), Houston (64,701) and Seattle (64,431).

#### REGULAR SEASON/POSTSEASON POINT DIFFERENTIAL (HOME GAMES)

Rk.	<u>Team</u>	<u>Games</u>	<u>Differential</u>
1.	Philadelphia	10	+158
2.	Minnesota	9	+103
3.	Jacksonville	9	+96

"The Seattle game; I think Tom [Coughlin] and Doug [Marrone] will tell you that if we didn't have the crowd pushing us on, they put us over the edge. A key lesson for me is I don't want to go back to when we don't have a home-field advantage. That means no tarps, that means fans cheering the Jags on. I think it is a vital, vital competitive advantage."

- Jaguars Owner Shad Khan on the importance of home-field advantage

## CHARLES THE

#### SINGLE-GAME ATTENDANCE RECORDS

The Jaguars have played at TIAA Bank Field, previously known as EverBank Field (2010-17), Jacksonville Municipal Stadium (1995-96, 2007-09) and Alltel Stadium (1997-2006), since the franchise's inaugural season in 1995. The stadium originally opened with a seating capacity of 73,000, which later expanded to 76,867. Since 2014, the Jaguars removed more than 12,000 seats as part of renovations to install a pool deck, end zone cabanas and upgraded club suites, reducing the stadium capacity for NFL games to 64,341. The largest crowd ever at TIAA Bank Field was 85,413 for an NCAA football game between Florida State and Alabama on Sept. 29, 2007. The current capacity for Jaguars games is 67,814.

#### HOME ATTENDANCE RECORDS

Rk.	<u>Date</u>	<u>Opponent</u>	<u>Result</u>	<b>Attendance</b>
1.	Dec. 5, 2004	Pittsburgh Steelers	L, 16-17	76,877
2.	Jan. 23, 2000*	Tennessee Titans	L, 14-33	75,206
3.	Jan. 15, 2000*	Miami Dolphins	W, 62-7	75,173
4.	Dec. 28, 1998	Pittsburgh Steelers	W, 21-3	74,143
5.	Oct. 12, 1998	Miami Dolphins	W, 28-21	74,051
6.	Dec. 7, 1997	New England Patriots	L, 20-26	73,446
7.	Oct. 3, 2004	Indianapolis Colts	L, 17-24	73,114
8.	Sept. 22, 1997	Pittsburgh Steelers	W, 30-21	73,016
9.	Sept. 1, 1995	Houston Oilers	L, 3-10	72,363
10.	Nov. 15, 1998	Tampa Bay Buccaneers	W, 29-24	72,974

#### **ROAD ATTENDANCE RECORDS**

Rk. 1. 2. 3. 4. 5. 6. 7.	Date Oct. 1, 2006 Oct. 31, 2010 Sept. 14, 2014 Sept. 19, 2011 Jan. 10, 1999* Nov. 28, 2010 Nov. 3, 2002 Oct. 11, 1999	Opponent Washington Redskins Dallas Cowboys Washington Redskins New York Jets New York Jets New York Giants New York Giants New York Jets New York Jets	Result L, 30-36 (0T) W, 35-17 L, 10-41 L, 3-32 L, 24-34 L, 20-24 L, 17-24 W, 16-6	89,450 81,395 80,037 78,834 78,817 78,533 78,337 78,216
9.	Nov. 8, 2015	New York Jets	L, 23-28	78,160
10.	Sept. 15, 2002	Kansas City Chiefs	W, 23-16	77,934

<sup>\*</sup> Postseason game

#### INTERNATIONAL SERIES CROWDS

In 2007, the NFL International Series commenced with teams playing regular season games at Wembley Stadium in London, U.K. Jacksonville, which has participated in the International Series annually since 2013, has posted three of the top eight NFL crowds at Wembley Stadium, including the venue's largest attendance for such an event on Sep. 24, 2017 vs. Baltimore (84,592).

#### NFL INTERNATIONAL SERIES ATTENDANCE RECORDS

<u>Rk.</u> 1.	<u>Date</u> Sept. 24, 2017	<u>Matchup/Result</u> Jacksonville 44, Baltimore 7	Attendance 84,592
2.	Oct. 25, 2009	New England 35, Tampa Bay 7	84,254
3.	Oct. 25, 2015	Jacksonville 34, Buffalo 31	84,021
4.	Oct. 28, 2012	New England 45, St. Louis 7	84,004
5	Oct 4 2015	N Y Jets 27 Miami 14	83 986



Jaguars RB **Corey Grant** produced the longest rush of his career (58 yards) on a fake punt vs. Baltimore at Wembley Stadium in a 44-7 victory. The game was the sixth-largest victory (+37) in Jaguars history and marked the largest attendance of any game (84,592) in the NFL International Series.

## **PRIME-TIME GAMES**

DOING THE DV	nav.	
PRIME TIME BY I	JAY	
SUNDAY NIGHT (5-6) 9/24/95 vs. Green Bay (TNT) 12/15/96 vs. Seattle (ESPN) 12/20/98 at Minnesota (ESPN) 11/21/99 vs. New Orleans (ESPN) 10/8/00 vs. Baltimore (ESPN) 11/19/00 at Pittsburgh (ESPN) 11/3/02 at New York Giants (ESPN) 11/30/03 vs. Tampa Bay (ESPN) 12/5/04 vs. Pittsburgh (ESPN) 10/9/05 vs. Cincinnati (ESPN) 10/5/08 vs. Pittsburgh (NBC)	L W L W L W L	14-24 20-13 10-50 41-23 10-15 34-24 17-24 17-10 16-17 23-20 21-26
THURSDAY NIGHT (4-6) 12/02/99 vs. Pittsburgh (ESPN) 10/18/01 vs. Buffalo (ESPN) 12/18/08 vs. Indianapolis (NFL Network) 12/17/09 vs. Indianapolis (NFL Network) 12/15/11 at Atlanta (NFL Network) 11/08/12 vs. Indianapolis (NFL Network) 12/05/13 vs. Houston (NFL Network) 12/18/14 vs. Tennessee (NFL Network) 11/19/15 vs. Tennessee (NFL Network) 10/27/16 at Tennessee (NFL Network)	W L L L W W W	20-6 10-13 24-31 31-35 14-41 10-27 27-20 21-13 19-13 22-36
MONDAY NIGHT (8-7) 9/22/97 vs. Pittsburgh (ABC) 10/12/98 vs. Miami (ABC) 12/28/98 vs. Pittsburgh (ABC) 10/11/99 at New York Jets (ABC) 12/13/99 vs. Denver (ABC) 9/25/00 at Indianapolis (ABC) 10/16/00 at Tennessee (ABC) 12/3/01 vs. Green Bay (ABC) 9/18/06 vs. Pittsburgh (ESPN) 11/20/06 vs. New York Giants (ESPN) 10/22/07 vs. Indianapolis (ESPN) 12/1/08 at Houston (ESPN) 10/18/10 vs. Tennessee (ESPN) 10/24/11 vs. Baltimore (ESPN) 12/5/11 vs. San Diego (ESPN)	W W W W L L W W L	30-21 28-21 21-3 16-6 27-24 14-43 13-27 21-28 9-0 26-10 7-29 17-30 3-30 12-7 14-38

#### PRIME TIME 2018

For the first time since the 2011 season, the Jaguars will play multiple games in the nation's spotlight. Jacksonville will host Pittsburgh on Sunday Night Football on Nov. 18 and travel to Tennessee for a Week 14 matchup vs. the Titans.

#### **2018 PRIME-TIME GAMES**

<u>Date</u>	<u>Opponent</u>	<u>Network</u>	<u>Time</u>
10/18 (Sun.)	Pittsburgh	NBC	8:20 P.M.
12/06 (Thurs.)	Tennessee	Fox - NFL Network	8:20 P.M.

#### 2018 SCHEDULE NOTES

- The Jaguars will play five games outside of the 1 p.m. ET window for the first time since 2010.
- Jacksonville's 2018 regular season slate will begin with a trip to New York to
  play the Giants. The Jaguars are 12-11 on Kickoff Weekend and are looking for
  their second consecutive Week 1 victory after defeating Houston, 29-7, in
  Week 1 of 2017.
- The game against the Giants will also mark Executive Vice President of Football
  Operations Tom Coughlin's first time facing his former team since re-joining
  the Jaguars in 2017.
- Head Coach Doug Marrone will also travel to a familiar place as the Jaguars will play on the road at Buffalo for the first time since 2016, and the first time since Marrone was named the Jaguars head coach on Jan. 9, 2017.
- The Jaguars will face the NFC East for the first time since 2014. Jacksonville's overall record against opponents in the NFC East is 10-13, including a 1-3 record in 2017.
- Jacksonville will host the defending Super Bowl champions, Philadelphia, at London's historical Wembley Stadium on Oct. 28. The Week 9 tilt marks the 11th time the Jaguars will face the defending Super Bowl champion, as the franchise has posted a 3-3 record in home games against the previous season's title holders.

## 

#### **JAGUARS IN PRIME TIME**

Jacksonville has played in 36 nationally-televised prime-time games in the franchise's 23-season history, posting a 17-19 (.472) record in prime-time contests.

In prime-time matchups, the Jaguars have gone **15-12** (.556) at home and **2-7** (.222) on the road. Jacksonville has played eight of its last 10 and 16 of its last 19 primetime contests at TIAA Bank Field.

The Jaguars own an **8-7** (.533) record on Monday Night Football, a **5-6** (.455) record on Sunday Night Football and a **4-6** (.400) record on Thursday Night Football.

Date		Opponent	Network	Result
Oct. 27, 2016	at	Tennessee Titans*	NFL Network	L, 22-36
Nov. 19, 2015		Tennessee Titans*	NFL Network	W, 19-13
Dec. 18, 2014		Tennessee Titans*	NFL Network	W, 21-13
Dec. 5, 2013		Houston Texans*	NFL Network	W, 27-20
Nov. 8, 2012		Indianapolis Colts*	NFL Network	L, 10-27
Dec. 15, 2011	at	Atlanta Falcons*	NFL Network	L, 14-41
Dec. 5, 2011		San Diego	ESPN	L, 14-38
Oct. 24, 2011		Baltimore Ravens	ESPN	Ŵ, 12-7
Oct. 18, 2010		Tennessee Titans	ESPN	L, 3-30
Dec. 17, 2009		Indianapolis Colts*	NFL Network	L, 31-35
Dec. 18, 2008		Indianapolis Colts*	NFL Network	L, 24-31
Dec. 1, 2008	at	Houston Texans	ESPN	L, 17-30
Oct. 5, 2008		Pittsburgh Steelers #	NBC	L, 21-26
Oct. 22, 2007		Indianapolis Colts	ESPN	L, 7-29
Nov. 20, 2006		New York Giants	ESPN	W, 26-10
Sept. 18, 2006		Pittsburgh Steelers	ESPN	W, 9-0
Oct. 9, 2005		Cincinnati Bengals #	ESPN	W, 23-20
Dec. 5, 2004		Pittsburgh Steelers #	ESPN	L, 16-17
Nov. 30, 2003		Tampa Bay Buccaneers #	ESPN	W, 17-10
Nov. 3, 2002	at	New York Giants #	ESPN	L, 17-24
Dec. 3, 2001		Green Bay Packers	ABC	L, 21-28
Oct. 18, 2001		Buffalo Bills*	ESPN	L, 10-13
Nov. 19, 2000	at	Pittsburgh Steelers #	ESPN	W, 34-24
Oct. 16, 2000	at	Tennessee Titans	ABC	L, 13-27
Oct. 8, 2000		Baltimore Ravens #	ESPN	L, 10-15
Sept. 25, 2000	at	Indianapolis Colts	ABC	L, 14-43
Dec. 13, 1999		Denver Broncos	ABC	W, 27-24
Dec. 2, 1999		Pittsburgh Steelers*	ESPN	W, 20-6
Nov. 21, 1999		New Orleans Saints #	ESPN	W, 41-23
Oct. 11, 1999	at	New York Jets	ABC	W, 16-6
Dec. 28, 1998		Pittsburgh Steelers	ABC	W, 21-3
Dec. 20, 1998	at	Minnesota Vikings #	ESPN	L, 10-50
Oct. 12, 1998		Miami Dolphins	ABC	W, 28-21
Sept. 22, 1997		Pittsburgh Steelers	ABC	W, 30-21
Dec. 15, 1996		Seattle Seahawks #	ESPN	W, 20-13
Sept. 24, 1995		Green Bay Packers #	TNT	L, 14-24

**BOLD:** Monday night game
\* Thursday night game
# Sunday night game

	DDIME TI	ME YEAR-BY-YE <i>i</i>	D
YEAR	SEASON RECORD	PRIME TIME	NETWORK
1995	4-12	1	TNT
1996	9-7	1	ESPN
1997	11-5	1	ABC
1998	11-5	3	ESPN, ABC (2)
1999	14-2	4	ESPN (2), ABČ (2)
2000	7-9	4	ABC (2), ESPN (2)
2001	6-10	2	EŠPŇ, ABC `´
2002	6-10	1	ESPN
2003	5-11	1	ESPN
2004	9-7	1	ESPN
2005	12-4	1	ESPN
2006	8-8	2	ESPN (2)
2007	11-5	1	ESPŇ ´
2008	5-11		NBC, ESPN, NFL Network
2009	7-9	3 1	NFL Network
2010	8-8	1	ESPN
2011	5-11	3	ESPN (2), NFL Network
2012	2-14	ĺ	NFL Network
2013	4-12	1	NFL Network
2014	3-13	1	NFL Network
2015	5-11	1	NFL Network
2016	3-13	1	NFL Network
2017	10-6	0	

## **OVERTIME APPEARANCES**

#### **OVERTIME GAMES** LOCATION WON TOSS LOST TOSS HOME 0 5 ROAD 0 **TOTALS** 0 10

#### September 22, 1996 — at New England 28, Jacksonville 25

After spotting New England a 22-0 lead, the Jaguars rallied in the second half, scoring three touchdowns on 51-, 41- and 61-yard completions from QB Mark Brunell and a K Mike Hollis field goal, to tie the score at 25-25. The Patriots had the only possession in overtime and won on a 40-yard field goal by K Adam Vinatieri.

#### November 24, 1996 — Jacksonville 28, at Baltimore 25

The Ravens led 25-10 going into the fourth quarter. After a touchdown pass from QB Mark Brunell to TE Pete Mitchell, the defense recovered a fumble at the Ravens' 19-yard line. Brunell found WR Willie Jackson six plays later, and Brunell ran in for the two-point conversion to tie the game at 25-25 with 1:24 remaining. The Jaguars won the toss, but were forced to punt. The Ravens fumbled, and Jacksonville drove down the field, with K Mike Hollis winning the game with a 34-yard field goal.

October 26, 1997 — at Pittsburgh 23, Jacksonville 17
The Jaguars took a 10-0 lead into the second half, but Pittsburgh came back to take a 14-10 fourth-quarter lead. After a QB Mark Brunell TD pass to TE Pete Mitchell, the Jaguars took a 17-14 lead. The Steelers scored on a 19-yard field goal at the end of the fourth quarter to tie the game 17-17. The Steelers won the toss and scored on a 17-yard shovel pass from QB Kordell Stewart to RB Jerome Bettis.

#### October 29, 2000 — Jacksonville 23, at Dallas 17

The Jaguars ended a five-game losing streak with a 23-17 overtime road victory over the Cowboys, with WR Alvis Whitted scoring on a 37-yard pass from QB Mark **Brunell** on the first series of overtime for his second touchdown of the game. Brunell threw for three TDs and tied a team record for passing accuracy, as he completed 20 of 24 passes. TE **Kyle Brady** caught 10 of those passes for 134 yards, as he eclipsed the 100-yard mark for the second straight week.

November 14, 2004 — at Jacksonville 23, Detroit 17

The Jaguars continued their dramatic play with a 23-17 overtime win over the Detroit Lions at ALLTEL Stadium. QB David Garrard started his first game since 2002 in place of injured QB Byron Leftwich and led the team with 198 yards passing and two touchdowns. WR Jimmy Smith caught the game-winning 36-yard touchdown pass from Garrard in overtime. The Lions erased a 17-3 fourth-quarter lead with two WR Eddie Drummond touchdown returns.

September 25, 2005 — Jacksonville 26, at New York Jets 20
The Jaguars defeated the New York Jets 26-20 on a game-winning 36-yard touchdown pass from QB Byron Leftwich to WR Jimmy Smith at the Meadowlands. Both teams began the overtime with interceptions and after forcing the Jets to punt on their third drive, Leftwich threw 36 yards for the game-winner.

#### October 16, 2005 — Jacksonville 23, at Pittsburgh 17

The Jaguars defeated the Steelers 23-17 in Pittsburgh on a dramatic 41-yard interception return for a touchdown by CB **Rashean Mathis** in overtime. The Steelers won the toss and WR Quincy Morgan returned the kickoff 74 yards. On third down QB Tommy Maddox fumbled the snap and DE Reggie Hayward recovered the ball. The Jaguars stalled on offense and P Chris Hanson recorded his team record-tying ninth punt of the game. Two plays later Mathis ended the game with his interception.

#### October 1, 2006 — at Washington 36, Jacksonville 30

Jacksonville erased a 10-point deficit in the fourth quarter to force overtime, but Washington scored on the opening possession of the extra period on a 68-yard touchdown reception by WR Santana Moss from QB Mark Brunell to claim a 36-30 win at FedExField.

#### September 28, 2008 — at Jacksonville 30, Houston 27

The Jaguars and Texans both scored 10 points in the fourth quarter to force over-time, but the Jaguars won the toss and QB **David Garrard** drove the Jaguars 51 yards in six plays and K **Josh Scobee** connected on a 37-yard field goal for the game winner.

October 18, 2009 — at Jacksonville 23, St. Louis 20
The Jaguars won the toss in overtime and never gave the football up in a 23-20 victory over the Rams. Starting from the 20-yard line, QB **David Garrard** engineered a 13 play, 62-yard drive, which included a mixture of passes and runs to set up the 36-yard game-winning field goal by K **Josh Scobee**.

December 26, 2010 — Washington 20, at Jacksonville 17

The Jaguars got the ball first, but they began at their own 11 following a miscue on the kickoff return. On third down QB David Garrard's pass was intercepted by CB Kevin Barnes at Jacksonville's 22, and three plays later K Graham Gano hit the game-winner from 31 yards.

September 9, 2012 — at Minnesota 26, Jacksonville 23
After the Jaguars took a 23-20 lead with 20 seconds left, Minnesota took advantage of a short kickoff to start at its 31-yard line with 14 seconds remaining. QB **Christian Ponder** completed passes for 26 and 6 yards to reach the Jacksonville 37, from where K **Blair Walsh** booted a 55-yard field goal to tie it at 23-23 as time expired in regulation. In overtime the Vikings used eight plays to go 55 yards, setting up Walsh's fourth field goal from 38 yards. The Vikings defense then held as the Jaguars failed to convert a first down.

#### October 21, 2012 — at Oakland 26, Jacksonville 23

For the second time in six games the Jaguars suffered a heart-breaking overtime loss on the road. In overtime, the Jaguars had the first possession, and on third down QB Chad Henne completed a pass to WR Cecil Shorts who fumbled and the Raiders recovered at the Jacksonville 21. From there, K Sebastian Janikowski kicked a 40-yard field goal to win the game.

#### November 18, 2012 — at Houston 43, Jacksonville 37

In overtime, Houston won the coin toss and took 14 plays to set up K Shayne Graham's third field goal, from 25 yards. The Jaquars responded with an 11-play, 53-yard drive capped by K Josh Scobee's third field goal that followed a 4th-and-10 conversion and a 28-yard run by RB Jalen Parmele to the Houston six. With the score tied at 37-37 CB Derek Cox intercepted QB Matt Schaub on the next series to set the Jaguars up at the Houston 47, but this time the Jaguars' 4th-and-10 conversion failed. Two plays later Schaub hit WR Andre Johnson with a short pass that he took 48 yards for the game-winner 12:59 into the overtime period.

#### October 4, 2015 — at Indianapolis 16, Jacksonville 13

The Jaguars took a 13-10 lead into the second half, but Indianapolis scored a 32-yard field goal during the third quarter to tie the game 13-13. After a punt by both teams in overtime, the Jaguars drove to the Colts' 30-yard line, but K Jason Myers missed a 48-yard FG try on fourth-and-eight with 8:18 remaining in the first overtime period. Six plays later, K Adam Vinatieri kicked the game-winning 27-yard FG to seal the 16-13 victory.

#### October 1, 2017 — at New York Jets 23, Jacksonville 20

The Jaguars lost in overtime on the road against the New York Jets. In overtime, both tems punted on their first two possessions. The Jaguars' third series began at their own 3 after a 70-yard punt and a penalty, and when they were forced to punt the ball back to New York, the Jets got possession at the Jaguars 25-yard line following another penalty. From there it took just four plays for K **Chandler Catanzaro** to kick a 41-yard game-winner with 32 seconds left in overtime.

November 12, 2017 — at Jacksonville 20, Los Angeles Chargers 17
The Jaguars defeated the Los Angeles Chargers 20-17 on a game-winning 30-yard field goal by K Josh Lambo at TIAA Bank Field. The Jagurs got first possession but were forced to punt. Taking over at their own 10, the Chargers ran two plays before QB Philip Rivers was intercepted by CB A.J. Bouye, who returned the pick 51 yards to the Los Angeles 2. A taunting penalty backed them up to the 17, from where Lambo kicked the game-winner.



The Jaguars celebrate K Josh Lambo's game-winner vs. the Chargers in their most recent overtime contest (Nov. 12, 2017).



# RECORD BOOK

## YEARLY STATISTICS

	*				YEARLY 1	EAM OFFEN	SE					E SA
YEAR	Yd/G	Yd/Ply	RnYd/G	Yd/Rsh	PsYd/G	NYd/At	3rdCv%	4thCv%	RZEFF	G2GEFF	TOP	PS/G
2017	365.9*	5.43	141.4	4.29	232.3	6.52	37.4	76.9*	64.0*	85.7*	31:47	26.1*
2016	334.9	5.1	101.9	4.16	233.0	5.65	35.3	43.8	60.0	79.0	29:09	19.9
2015	348.8	5.51	92.1	4.16	256.8	6.24	35.1	43.3	53.7	72.4	27:52	23.5
2014	289.6	4.69	102.1	4.54	187.6	4.78	31.9	36.8	40.6	66.7	27:11	15.6
2013	293.8	4.61	78.8	3.33	215.1	5.36	31.1	43.3	43.9	50.0	27:22	15.4
2012	299.3	4.82	85.6	3.82	213.7	5.38	29.6	30.8	44.4	66.7	28:01	15.9
2011	259.3	4.14	123.1	4.03	136.2	4.25	33.6	35.3	48.6	50.0	30:01	22.1
2010	341.3	5.36	149.7	4.68	191.6	6.05	39.9	64.0	63.0	77.8	31:48	22.1
2009	336.6	5.33	126.8	4.54	209.8	5.96	45.1*	57.1	51.1	66.7	30:21	18.1
2008	319.1	5.08	110.9	4.16	208.3	5.75	40.8	58.9	55.6	69.2	31:29	18.9
2007	357.4	5.60*	149.4	4.58	208.0	6.66	45.7	57.6	56.9	65.6	32:07	23.9
2006	338.9	5.48	158.8*	4.95*	180.1	6.05	39.2	50.0	57.7	72.0	32:14*	22.3
2005	321.8	5.04	122.4	3.90	199.4	6.15	41.3	40.0	59.2	72.2	31:52	22.6
2004	313.1	5.05	115.6	4.15	197.4	5.80	36.9	55.6	42.2	58.8	30:38	16.3
2003	334.9	5.23	129.6	4.31	205.3	6.05	37.0	50.0	44.4	66.7	30:09	17.3
2002	303.2	5.06	130.6	4.59	172.6	5.48	34.3	69.2	54.9	73.1	28:38	20.5
2001	302.5	4.99	100.0	4.30	202.5	5.43	35.4	24.0	50.0	72.7	28:01	18.4
2000	355.6	5.27	127.0	4.22	228.6	6.11	42.6	35.7	47.4	65.5	31:32	22.9
1999	349.1	5.15	130.7	4.07	218.4	6.12	40.0	50.0	46.0	63.9	31:57	24.8
1998	325.9	5.27	131.4	4.32	194.5	6.20	42.7	50.0			28:59	24.5
1997	339.0	5.43	107.5	3.79	231.5	6.81*	39.2	41.7			29:40	24.6
1996	360.0	5.55	103.1	3.83	256.9*	6.77	41.8	62.5			31:18	20.3
1995	280.9	4.67	106.6	4.16	174.4	5.05	36.1	40.0			28:37	17.2

**BOLD:** Led the NFL \*: Franchise Record

#### THE RUNNING COMMITTEE

The Jaguars 141.4 rushing yards per game led the NFL in 2017, marking the first time Jacksonville finished first in this category.

## RUSHING YARDS PER GAME 2017, NFL

<u>Rk</u>	<u>Team</u>	Rush Yds/Gm
1.	Jacksonville	141.4
2.	Dallas	135.6
3.	Philadelphia	132.2
4.	Carolina	131.4
5.	New Orleans	129.4

#### INTERCEPTION PERCEPTION

The Jaguars totaled a team-record 21 INTs in 2017 and were the only team in the NFL to have four players with at least four INTs. Jacksonville also led the league in net pasing yards allowed per game (170.3).

## MOST INTS IN A SEASON JAGUARS HISTORY

Rank	Year	INTs
1.	2017	21
2.	2007	20
	2006	20
4.	2005	19
	1999	19

					YEARLY 1	EAM DEFEN	SE				•	(E)
YEAR	Yd/G	Yd/Ply	RnYd/G	Yd/Rsh	PsYd/G	NYd/At	3rdCv%	4thCv%	RZEFF	G2GEFF	TOP	PS/G
2017	286.1	4.61	116.3	4.34	170.3*	4.82*	33.6	46.2	39.3	61.5	28:13	16.8
2016	321.7	5.0	106.4	3.82	215.3	5.90	37.1	46.2	55.6	68.8	30:51	25.0
2015	375.0	5.44	106.8	3.68*	268.2	6.73	46.3	50.0	61.4	75.0	32:47	28.0
2014	370.8	5.47	127.1	4.07	243.7	6.65	42.8	40.0	48.2	63.6	32:48	25.8
2013	379.4	5.57	131.8	4.16	247.6	6.81	42.5	75.0	60.0	72.2	32:35	28.1
2012	380.5	5.54	141.0	4.14	239.5	6.90	41.4	44.4	43.0	75.7	33:12	27.8
2011	313.0	5.12	104.2	3.83	208.8	6.14	36.2	44.4	55.8	76.2	29:58	20.6
2010	371.8	6.28	121.6	4.68	250.3	7.53	41.3	44.4	54.4	83.3	28:22	26.2
2009	352.3	5.74	116.4	4.07	235.9	7.20	45.0	70.6	55.8	64.0	30:04	23.8
2008	330.9	5.74	106.8	3.99	224.1	7.26	41.0	45.5	58.5	67.6	28:44	22.9
2007	313.8	5.18	100.3	4.12	213.5	5.89	39.8	47.8	55.6	64.0	27:52*	19.0
2006	283.6	4.64	91.3	3.48	192.4	5.52	36.7	28.6	43.8	61.1	27:52	17.1
2005	290.9	4.83	106.8	3.94	184.1	5.57	32.7	28.6	52.8	73.3	28:44	16.8
2004	320.9	5.28	111.1	4.06	209.8	6.29	41.0	50.0	38.3*	45.5*	29:41	17.5
2003	291.1	4.77	87.9	3.18	203.2	6.09	42.2	50.0	52.3	78.9	29:49	20.7
2002	333.4	5.12	129.4	4.25	204.0	5.88	39.2	55.0	49.1	76.9	31:21	19.7
2001	316.9	4.80	100.7	3.43	216.2	5.89	38.3	27.8*	50.0	65.4	31:58	17.9
2000	302.8	5.19	105.3	3.86	197.5	6.35	36.5	50.0	65.0	72.7	28:28	20.4
1999	270.9*	4.56*	90.3*	3.87	180.6	5.00	33.3*	25.0	50.0	78.6	28:03	13.6*
1998	347.4	5.26	125.0	4.44	222.4	5.86	36.5	50.0			31:01	21.0
1997	327.4	5.06	108.4	3.81	219.0	6.04	45.1	52.2			30:20	19.8
1996	317.8	5.13	111.3	3.98	206.5	6.06	44.1	37.5			28:42	20.8
1995	344.7	5.35	125.2	3.97	219.5	6.68	48.2	62.5			31:23	25.3

**BOLD:** Led the NFL \*: Franchise Record

(A)		YEARLY PASSING						
EAR	COMPLETIONS	PASS ATTEMPTS	COMPLETION %	PASSING YARDS				
017	Blake Bortles315	Blake Bortles523	Blake Bortles60.	Blake Bortles				
016	Blake Bortles	Blake Bortles625	Blake Bortles58.9					
015	Blake Bortles355	Blake Bortles606						
014	Blake Bortles280	Blake Bortles475	Blake Bortles58.9	Blake Bortles2,9				
013	Chad Henne305	Chad Henne503	Chad Henne60.0	Chad Henne3,2				
012	Chad Henne166	Chad Henne308						
011	Blaine Gabbert210	Blaine Gabbert413	Blaine Gabbert50.8	Blaine Gabbert2,2				
010	David Garrard266	David Garrard366	David Garrard64.					
009	David Garrard314	David Garrard516	David Garrard60.9	David Garrard3,5				
800	David Garrard335	David Garrard535						
007	David Garrard208	David Garrard325		2414 24144				
006	David Garrard145	David Garrard241	David Garrard60.	247.4				
005	Byron Leftwich175	Byron Leftwich302						
004	Byron Leftwich267	Byron Leftwich441		- <b>j</b> ,				
003	Byron Leftwich239	Byron Leftwich418		-3,-				
002	Mark Brunell245	Mark Brunell416						
001	Mark Brunell289	Mark Brunell473						
000	Mark Brunell311	Mark Brunell512						
99	Mark Brunell259	Mark Brunell441						
98	Mark Brunell 208	Mark Brunell						
97	Mark Brunell	Mark Brunell						
96	Mark Brunell	Mark Brunell557						
95	Mark Brunell201	Mark Brunell346	Mark Brunett	Mark Brunell2,2				
AR	PASSING TDs	INTERCEPTIONS	PASSER RATING	SACKS				
17	Blake Bortles21	Blake Bortles	Blake Bortles84.					
16	Blake Bortles23	Blake Bortles	Blake Bortles78.					
15	Blake Bortles35	Blake Bortles 18	Blake Bortles88.					
14	Blake Bortles11	Blake Bortles	Blake Bortles69.					
13	Chad Henne	Chad Henne 14	Chad Henne76.	5 Chad Henne				
12	Chad Henne 11	Chad Henne 11	Blaine Gabbert77.					
11	Blaine Gabbert 12	Blaine Gabbert 11	Blaine Gabbert65.					
10	David Garrard	David Garrard	David Garrard90.					
009	David Garrard	David Garrard 10	David Garrard83.					
800	David Garrard	David Garrard	David Garrard81.					
07	David Garrard	Quinn Gray5	David Garrard102.					
006	David Garrard	David Garrard9	David Garrard80.					
005	Byron Leftwich	Byron Leftwich5	Byron Leftwich89.					
04	Byron Leftwich	Byron Leftwich	Byron Leftwich82.					
03	Byron Leftwich	Byron Leftwich	Byron Leftwich73.					
02	Mark Brunell	Mark Brunell	Mark Brunell85.					
01	Mark Brunell 19	Mark Brunell	Mark Brunell84.					
000	Mark Brunell	Mark Brunell	Mark Brunell84.					
99 98	Mark Brunell	Mark Brunell9 Mark Brunell9	Mark Brunell82. Mark Brunell89.					
98 97	Mark Brunell	Mark Brunell	Mark Brunell91.					
97 96	Mark Brunell	Mark Brunell						
95	Mark Brunell	Steve Beuerlein/Mark Brunell	Mark Brunell84.					
93	riaik Diulieu			o mark brunett				
		BOLD: Led the NFL • (min.						
		YEARLY RUSHING	i LEADERS	\$2 m				
AR	RUSH ATTEMPTS	RUSHING YARDS	YARDS/RUSH ATTEMPT	RUSHING TDs				
17	Leonard Fournette268	Leonard Fournette1,040	Blake Bortles5.					
16	T.J. Yeldon130	T.J. Yeldon465	Blake Bortles					
15	T.J. Yeldon	T.J. Yeldon740	Blake Bortles					
14	Denard Robinson	Denard Robinson582	Blake Bortles7.					
13	Maurice Jones-Drew234	Maurice Jones Drew	Maurice Jones Drew					
12	Rashad Jennings	Maurice Jones-Drew	Maurice Jones-Drew					
11	Maurice Jones Draw 343	Maurice Jones Drew	Maurice Jones-Drew4.					
10	Maurice Jones-Drew299 Maurice Jones-Drew312	Maurice Jones Drew 1,324	Rashad Jennings5. Maurice Jones-Drew4.					
09 08		Maurice Jones-Drew						
	Maurice Jones-Drew	Maurice Jones-Drew824	David Garrard 4.					
07	Fred Taylor	Fred Taylor 1,202	Fred Taylor5. Maurice Jones-Drew5.					
06 05	Fred Taylor 231	Fred Taylor	Fred Taylor					
04	Fred Taylor	Fred Taylor787 Fred Taylor1,224						
03	Fred Taylor	Fred Taylor	Fred Taylor					
02	Fred Taylor	Fred Taylor						
01	Stacey Mack	Stacey Mack	Elvis Joseph					
	Fred Taylor292	Fred Taylor		8 Fred Taylor				
00	TIEU Idvioi	rieu iavioi		U 1164 14VIVI				

**BOLD:** Led the NFL • (min. 50 rush attempts)

James Štewart ......931 

 Fred Taylor
 1,223

 Natrone Means
 823

 James Stewart
 723

Fred Taylor ... 4.8
Fred Taylor ... 4.6
Fred Taylor ... 4.6
James Stewart ... 4.1

Mark Brunell......5.0

Fred Taylor.....292 James Štewart ......249

James Stewart ......190

James Stewart ......137

1997

 Fred Taylor
 12

 James Stewart
 13

 Fred Taylor
 14

 Natrone Means
 9

 James Stewart
 8

E		YEARLY RECEIVING	G LEADERS	
YEAR	RECEPTIONS	RECEIVING YARDS	YARDS/RECEPTION	RECEIVING TDs
2017 2016 2015 2014 2013 2012 2011 2010 2009 2008 2007 2006 2005 2004 2003 2002 2001 2000 1999 1998 1997 1995	Marqise Lee	Keelan Cole         748           Allen Robinson         883           Allen Robinson         1,400           Allen Hurns         677           Cecil Shorts III         777           Cecil Shorts III         979           Marcedes Lewis         460           Mike Thomas         820           Mike Sims-Walker         869           Matt Jones         761           Reggie Williams         629           Matt Jones         643           Jimmy Smith         1,023           Jimmy Smith         1,172           Jimmy Smith         1,027           Jimmy Smith         1,373           Jimmy Smith         1,213           Jimmy Smith         1,213           Jimmy Smith         1,182           Jimmy Smith         1,182           Jimmy Smith         1,244           Willie Jackson         589	Allen Hurns       13.6         Allen Robinson       17.5         Allen Hurns       13.3         Mike Brown       13.9         Cecil Shorts III       17.8         Marcedes Lewis       11.8         Mike Sims-Walker       13.1         Marcedes Lewis       16.2         Dennis Northcutt       12.4         Reggie Williams       16.6         Matt Jones       15.7         Ernest Wilford       16.6         Jimmy Smith       15.8         Jimmy Smith       14.9         Jimmy Smith       12.8         Jimmy Smith       12.3         Jimmy Smith       13.3         Jimmy Smith       14.1         Jimmy Smith       14.1         Jimmy Smith       15.0         Jimmy Smith       16.1         Jimmy Smith       15.0	Marcedes Lewis       5         Allen Robinson       6         Allen Robinson       14         Allen Hurns       6         Marcedes Lewis       4         Cecil Shorts III       7         Jason Hil/Maurice Jones-Drew       3         Marcedes Lewis       10         Mike Sims-Walker       7         Reggie Williams       3         Reggie Williams       10         Matt Jones/Reggie Williams       4         Ernest Wilford       7         Jimmy Smith       6         Jimmy Smith       4         Jimmy Smith       8         Jimmy Smith       7         Jimmy Smith       7

		<b>BOLD:</b> Led the NFL ● (mi	n. 30 receptions)	
Œ		YEARLY DEFENSIV	E LEADERS	
YEAR	TACKLES	SACKS	SACK YARDS	FORCED FUMBLES
2017	Telvin Smith102	Calais Campbell14.5	Calais Campbell96.0	Yannick Ngakoue6
2016	Paul Posluszny133	Yannick Ngakoue8.0	Yannick Ngakoue45.0	Yannick Ngakoue4
2015	Paul Posluszny133	Jared Odrick 5.5	Aaron Colvin40.0	Andre Branch/Telvin Smith2
2014	Jonathan Cyprien111	Sen'Derrick Marks 8.5	Chris Clemons53.0	Chris Clemons4
2013	Paul Posluszny161	Jason Babin 7.5	Jason Babin55.0	Jason Babin3
2012	Paul Posluszny231	Tyson Alualu 3.5	C.J. Mosley26.5	Several players tied2
2011	Paul Posluszny192	Jeremy Mincey 8.0	Jeremy Mincey53.5	Jeremy Mincey4
2010	Daryl Smith156	Jeremy Mincey 5.0	Jeremy Mincey35.0	Several players tied1
2009	Daryl Smith	John Henderson	John Henderson16.0	Gerald Alexander/Daryl Smith3
2008	Mike Peterson	Reggie Hayward 4.5	Reggie Hayward34.5	Reggie Hayward2
2007	Sammy Knight	Paul Spicer	Paul Spicer48.5	Paul Spicer
2006	Daryl Smith	Bobby McCray10.0	Bobby McCray59.0	Bobby McCray/Scott Starks
2005	Mike Peterson	Reggie Hayward	Mike Peterson	Akin Ayodele4
2004	Mike Peterson	Greg Favors/John Henderson 5.5 Tony Brackens 6.0	Tony Brackens35.0	Several players tied
2003	Wali Rainer	John Henderson/Marcus Stroud 6.5	Marcus Stroud54.5	Marcus Stroud
2001	Hardy Nickerson230	Tony Brackens11.0	Tony Brackens74.0	Tony Brackens5
2000	Kevin Hardy149	Tony Brackens	Joel Smeenge46.0	Several players tied
1999	Kevin Hardy153	Tony Brackens	Tony Brackens93.5	Tony Brackens8
1998	Kevin Hardy	Joel Smeenge	Tony Brackens	Dave Thomas
1997	Bryan Schwartz	Clyde Simmons		Tony Brackens5
1996	Eddie Robinson165	Clyde Simmons 7.5		Tony Brackens5
1995	Bryan Schwartz161	Joel Smeenge 4.0		Joel Smeenge4
				occi omecnige
YEAR	FUMBLE RECOVERIES	INTERCEPTIONS	PASSES DEFENSED	TACKLES FOR LOSS
		INTERCEPTIONS	PASSES DEFENSED	TACKLES FOR LOSS
2017	Several players tied2	INTERCEPTIONS A.J. Bouye	PASSES DEFENSED A.J. Bouye	TACKLES FOR LOSS Calais Campbell
	Several players tied	INTERCEPTIONS  A.J. Bouye	PASSES DEFENSED           A.J. Bouye         18           Jalen Ramsey         14	TACKLES FOR LOSS  Calais Campbell
2017 2016	Several players tied2	INTERCEPTIONS A.J. Bouye	PASSES DEFENSED           A.J. Bouye         18           Jalen Ramsey         14           Davon House         23	TACKLES FOR LOSS Calais Campbell
2017 2016 2015	Several players tied	INTERCEPTIONS  A.J. Bouye	PASSES DEFENSED         A.J. Bouye       18         Jalen Ramsey       14         Davon House       23         Dwayne Gratz       8	TACKLES FOR LOSS  Calais Campbell
2017 2016 2015 2014	Several players tied	INTERCEPTIONS  A.J. Bouye	PASSES DEFENSED         A.J. Bouye       18         Jalen Ramsey       14         Davon House       23         Dwayne Gratz       8	TACKLES FOR LOSS  Calais Campbell
2017 2016 2015 2014 2013	Several players tied	INTERCEPTIONS  A.J. Bouye	PASSES DEFENSED         A.J. Bouye       18         Jalen Ramsey       14         Davon House       23         Dwayne Gratz       8         Alan Ball       14         Derek Cox       11         Drew Coleman/Paul Posluszny       9	TACKLES FOR LOSS  Calais Campbell
2017 2016 2015 2014 2013 2012	Several players tied         2           Several players tied         1           Several players tied         1           Several players tied         2           Sen'Derrick Marks         3           C.J. Mosley         3	INTERCEPTIONS  A.J. Bouye	PASSES DEFENSED         A.J. Bouye       18         Jalen Ramsey       14         Davon House       23         Dwayne Gratz       8         Alan Ball       14         Derek Cox       11         Drew Coleman/Paul Posluszny       9         Derek Cox       8	TACKLES FOR LOSS  Calais Campbell
2017 2016 2015 2014 2013 2012 2011 2010 2009	Several players tied	INTERCEPTIONS  A.J. Bouye	PASSES DEFENSED         A.J. Bouye       18         Jalen Ramsey       14         Davon House       23         Dwayne Gratz       8         Alan Ball       14         Derek Cox       11         Drew Coleman/Paul Posluszny       9         Derek Cox       8         Derek Cox       11	TACKLES FOR LOSS  Calais Campbell
2017 2016 2015 2014 2013 2012 2011 2010 2009 2008	Several players tied	INTERCEPTIONS  A.J. Bouye 6 Telvin Smith/Jalen Ramsey 2 Davon House 4 J.T. Thomas 2 Several players tied 2 Derek Cox 4 Several players tied 2 Derek Cox 4 Several players tied 2 Derek Cox 4 Rashean Mathis/Gerald Sensabaugh 4	PASSES DEFENSED         A.J. Bouye       18         Jalen Ramsey       14         Davon House       23         Dwayne Gratz       8         Alan Ball       14         Derek Cox       11         Drew Coleman/Paul Posluszny       9         Derek Cox       8         Derek Cox       11         Brian Williams       10	TACKLES FOR LOSS  Calais Campbell
2017 2016 2015 2014 2013 2012 2011 2010 2009 2008 2007	Several players tied	INTERCEPTIONS  A.J. Bouye 6 Telvin Smith/Jalen Ramsey 2 Davon House 4 J.T. Thomas 2 Several players tied 2 Derek Cox 4 Several players tied 2 Derek Cox 4 Derek Cox 4 Rashean Mathis/Gerald Sensabaugh 4 Reggie Nelson 5	PASSES DEFENSED         A.J. Bouye       18         Jalen Ramsey       14         Davon House       23         Dwayne Gratz       8         Alan Ball       14         Derek Cox       11         Drew Coleman/Paul Posluszny       9         Derek Cox       8         Derek Cox       11         Brian Williams       10         Sammy Knight/Reggie Nelson       11	TACKLES FOR LOSS  Calais Campbell
2017 2016 2015 2014 2013 2012 2011 2010 2009 2008 2007 2006	Several players tied	INTERCEPTIONS  A.J. Bouye	PASSES DEFENSED         A.J. Bouye       18         Jalen Ramsey       14         Davon House       23         Dwayne Gratz       8         Alan Ball       14         Derek Cox       11         Drew Coleman/Paul Posluszny       9         Derek Cox       8         Derek Cox       11         Brian Williams       10         Sammy Knight/Reggie Nelson       11         Rashean Mathis       21	TACKLES FOR LOSS  Calais Campbell
2017 2016 2015 2014 2013 2012 2011 2010 2009 2008 2007 2006 2005	Several players tied	INTERCEPTIONS  A.J. Bouye	PASSES DEFENSED         A.J. Bouye       18         Jalen Ramsey       14         Davon House       23         Dwayne Gratz       8         Alan Ball       14         Derek Cox       11         Drew Coleman/Paul Posluszny       9         Derek Cox       8         Derek Cox       11         Brian Williams       10         Sammy Knight/Reggie Nelson       11         Rashean Mathis       21         Rashean Mathis       15	TACKLES FOR LOSS  Calais Campbell
2017 2016 2015 2014 2013 2012 2011 2010 2009 2008 2007 2006 2005 2004	Several players tied	INTERCEPTIONS  A.J. Bouye	PASSES DEFENSED         A.J. Bouye       18         Jalen Ramsey       14         Davon House       23         Dwayne Gratz       8         Alan Ball       14         Derek Cox       11         Drew Coleman/Paul Posluszny       9         Derek Cox       8         Derek Cox       11         Brian Williams       10         Sammy Knight/Reggie Nelson       11         Rashean Mathis       21         Rashean Mathis       15         Rashean Mathis       21	TACKLES FOR LOSS  Calais Campbell
2017 2016 2015 2014 2013 2012 2011 2009 2008 2007 2006 2005 2004 2003	Several players tied         2           Several players tied         1           Several players tied         2           Sen'Derrick Marks         3           C.J. Mosley         3           Several players tied         1           Several players tied         1           Daryl Smith         2           Several players tied         1           Daryl Smith         2           Several players tied         1           Deveral players tied         1           Several players tied         1           Donovin Darius         4           Akin Ayodele         3	INTERCEPTIONS  A.J. Bouye 6 Telvin Smith/Jalen Ramsey 2 Davon House 4 J.T. Thomas 2 Several players tied 2 Derek Cox 4 Several players tied 2 Derek Cox 4 Several players tied 5 Derek Cox 5 Derek Cox 4 Rashean Mathis/Gerald Sensabaugh 4 Reggie Nelson 5 Rashean Mathis 8 Rashean Mathis 5 Donovin Darius/Rashean Mathis 5 Mike Peterson 3	PASSES DEFENSED         A.J. Bouye       18         Jalen Ramsey       14         Davon House       23         Dwayne Gratz       8         Alan Ball       14         Derek Cox       11         Drew Coleman/Paul Posluszny       9         Derek Cox       11         Brian Williams       10         Sammy Knight/Reggie Nelson       11         Rashean Mathis       21         Rashean Mathis       21         Rashean Mathis       10         Rashean Mathis       10	TACKLES FOR LOSS  Calais Campbell
2017 2016 2015 2014 2013 2012 2011 2010 2009 2008 2007 2006 2005 2004 2003 2002	Several players tied         2           Several players tied         1           Several players tied         2           Sen'Derrick Marks         3           C.J. Mosley         3           Several players tied         1           Several players tied         1           Daryl Smith         2           Several players tied         1           Daryl Smith         2           Several players tied         1           Several players tied         1           Several players tied         1           Donovin Darius         4           Akin Ayodele         3           Several players tied         2	INTERCEPTIONS  A.J. Bouye	PASSES DEFENSED         A.J. Bouye       18         Jalen Ramsey       14         Davon House       23         Dwayne Gratz       8         Alan Ball       14         Derek Cox       11         Drew Coleman/Paul Posluszny       9         Derek Cox       8         Derek Cox       11         Brian Williams       10         Sammy Knight/Reggie Nelson       11         Rashean Mathis       21         Rashean Mathis       21         Rashean Mathis       15         Rashean Mathis       10         Fernando Bryant       12	TACKLES FOR LOSS  Calais Campbell
2017 2016 2015 2014 2013 2012 2011 2010 2009 2008 2007 2006 2005 2004 2004 2004 2004 2004 2005 2001	Several players tied         2           Several players tied         1           Several players tied         1           Several players tied         2           Sen'Derrick Marks         3           C.J. Mosley         3           Several players tied         1           Several players tied         1           Daryl Smith         2           Several players tied         1           Daryl Smith         2           Several players tied         1           Several players tied         1           Several players tied         1           Donovin Darius         4           Akin Ayodele         3           Several players tied         2           Ainsley Battles         2	INTERCEPTIONS  A.J. Bouye	PASSES DEFENSED         A.J. Bouye       18         Jalen Ramsey       14         Davon House       23         Dwayne Gratz       8         Alan Ball       14         Derek Cox       11         Drew Coleman/Paul Posluszny       9         Derek Cox       8         Derek Cox       11         Brian Williams       10         Sammy Knight/Reggie Nelson       11         Rashean Mathis       21         Rashean Mathis       21         Rashean Mathis       21         Rashean Mathis       10         Fernando Bryant       12         Jason Craft       11	TACKLES FOR LOSS  Calais Campbell
2017 2016 2015 2014 2013 2012 2011 2010 2009 2008 2007 2006 2005 2004 2003 2002 2001 2000	Several players tied         2           Several players tied         1           Several players tied         2           Sen Derrick Marks         3           C.J. Mosley         3           Several players tied         1           Several players tied         1           Daryl Smith         2           Several players tied         1           Daryl Smith         2           Several players tied         1           Several players tied         1           Several players tied         1           Akin Ayodele         3           Several players tied         2           Ainsley Battles         2           Larry Smith         3	INTERCEPTIONS  A.J. Bouye	PASSES DEFENSED         A.J. Bouye       18         Jalen Ramsey       14         Davon House       23         Dwayne Gratz       8         Alan Ball       14         Derek Cox       11         Drew Coleman/Paul Posluszny       9         Derek Cox       8         Derek Cox       11         Brian Williams       10         Sammy Knight/Reggie Nelson       11         Rashean Mathis       21         Rashean Mathis       21         Rashean Mathis       21         Rashean Mathis       10         Fernando Bryant       12         Jason Craft       11         Aaron Beasley       14	TACKLES FOR LOSS  Calais Campbell
2017 2016 2015 2014 2013 2012 2011 2009 2008 2007 2006 2005 2004 2003 2002 2001 2000 1999	Several players tied         2           Several players tied         1           Several players tied         2           Sen'Derrick Marks         3           C.J. Mosley         3           Several players tied         1           Several players tied         1           Daryl Smith         2           Several players tied         1           Daryl Smith         2           Several players tied         1           Several players tied         1           Several players tied         1           Donovin Darius         4           Akin Ayodele         3           Several players tied         2           Ainsley Battles         2           Larry Smith         3           Fernando Bryant         3	INTERCEPTIONS  A.J. Bouye	PASSES DEFENSED         A.J. Bouye       18         Jalen Ramsey       14         Davon House       23         Dwayne Gratz       8         Alan Ball       14         Derek Cox       11         Drew Coleman/Paul Posluszny       9         Derek Cox       8         Derek Cox       11         Brian Williams       10         Sammy Knight/Reggie Nelson       11         Rashean Mathis       21         Rashean Mathis       21         Rashean Mathis       15         Rashean Mathis       10         Fernando Bryant       12         Jason Craft       11         Aaron Beasley       14         Aaron Beasley       18	TACKLES FOR LOSS  Calais Campbell
2017 2016 2015 2014 2013 2012 2011 2009 2008 2007 2006 2005 2004 2003 2002 2001 2009 1999 1998	Several players tied         2           Several players tied         1           Several players tied         2           Sen'Derrick Marks         3           C.J. Mosley         3           Several players tied         1           Several players tied         1           Daryl Smith         2           Several players tied         1           Daryl Smith         2           Several players tied         1           Donorin Darius         4           Akin Ayodele         3           Several players tied         2           Ainsley Battles         2           Larry Smith         3           Fernando Bryant         3           Bryan Schwartz         4	INTERCEPTIONS  A.J. Bouye 6 Telvin Smith/Jalen Ramsey 2 Davon House 4 J.T. Thomas 2 Several players tied 2 Derek Cox 4 Several players tied 2 Derek Cox 4 Rashean Mathis/Gerald Sensabaugh 4 Reggie Nelson 5 Rashean Mathis 8 Rashean Mathis 8 Rashean Mathis 5 Mike Peterson 3 Marlon McCree 6 Aaron Beasley/Hardy Nickerson 3 Several players tied 6 Aaron Beasley 6	PASSES DEFENSED         A.J. Bouye       18         Jalen Ramsey       14         Davon House       23         Dwayne Gratz       8         Alan Ball       14         Derek Cox       11         Drew Coleman/Paul Posluszny       9         Derek Cox       8         Derek Cox       11         Brian Williams       10         Sammy Knight/Reggie Nelson       11         Rashean Mathis       21         Rashean Mathis       21         Rashean Mathis       21         Rashean Mathis       10         Fernando Bryant       12         Jason Craft       11         Aaron Beasley       14         Aaron Beasley       18         Aaron Beasley       18	TACKLES FOR LOSS  Calais Campbell
2017 2016 2015 2014 2013 2012 2011 2009 2008 2007 2006 2005 2004 2003 2002 2001 2009 1999 1998 1997	Several players tied         2           Several players tied         1           Several players tied         2           Sen'Derrick Marks         3           C.J. Mosley         3           Several players tied         1           Several players tied         1           Daryl Smith         2           Several players tied         1           Daryl Smith         2           Several players tied         1           Donovin Darius         4           Akin Ayodele         3           Several players tied         2           Ainsley Battles         2           Larry Smith         3           Fernando Bryant         3           Bryan Schwartz         4           Travis Davis         3	INTERCEPTIONS  A.J. Bouye 6 Telvin Smith/Jalen Ramsey 2 Davon House 4 J.T. Thomas 2 Several players tied 2 Derek Cox 4 Several players tied 2 Derek Cox 4 Rashean Mathis/Gerald Sensabaugh 4 Reggie Nelson 5 Rashean Mathis 5 Donovin Darius/Rashean Mathis 5 Mike Peterson 3 Marlon McCree 6 Aaron Beasley/Hardy Nickerson 3 Several players tied 2 Aaron Beasley 6 Aaron Beasley 5 Deon Figures 5	PASSES DEFENSED         A.J. Bouye       18         Jalen Ramsey       14         Davon House       23         Dwayne Gratz       8         Alan Ball       14         Derek Cox       11         Drew Coleman/Paul Posluszny       9         Derek Cox       8         Derek Cox       11         Brian Williams       10         Sammy Knight/Reggie Nelson       11         Rashean Mathis       21         Rashean Mathis       15         Rashean Mathis       10         Fernando Bryant       12         Jason Craft       11         Aaron Beasley       14         Aaron Beasley       18         Dave Thomas       16	TACKLES FOR LOSS  Calais Campbell
2017 2016 2015 2014 2013 2012 2011 2010 2009 2008 2007 2006 2005 2004 2003 2002 2001 2000 1999 1998 1997 1996	Several players tied         2           Several players tied         1           Several players tied         2           Sen Derrick Marks         3           C.J. Mosley         3           Several players tied         1           Several players tied         1           Daryl Smith         2           Several players tied         1           Daryl Smith         2           Several players tied         1           Several players tied         1           Several players tied         1           Several players tied         2           Akin Ayodele         3           Several players tied         2           Ainsley Battles         2           Larry Smith         3           Fernando Bryant         3           Bryan Schwartz         4           Travis Davis         3           Tony Brackens         3	INTERCEPTIONS  A.J. Bouye	PASSES DEFENSED         A.J. Bouye       18         Jalen Ramsey       14         Davon House       23         Dwayne Gratz       8         Alan Ball       14         Derek Cox       11         Drew Coleman/Paul Posluszny       9         Derek Cox       8         Derek Cox       11         Brian Williams       10         Sammy Knight/Reggie Nelson       11         Rashean Mathis       21         Rashean Mathis       15         Rashean Mathis       10         Fernando Bryant       12         Jason Craft       11         Aaron Beasley       14         Aaron Beasley       18         Aaron Beasley       18         Dave Thomas       16         Tony Brackens/Mickey Washington       10	TACKLES FOR LOSS  Calais Campbell
2017 2016 2015 2014 2013 2012 2011 2009 2008 2007 2006 2005 2004 2003 2002 2001 2000 1999 1998 1997	Several players tied         2           Several players tied         1           Several players tied         2           Sen'Derrick Marks         3           C.J. Mosley         3           Several players tied         1           Several players tied         1           Daryl Smith         2           Several players tied         1           Daryl Smith         2           Several players tied         1           Donovin Darius         4           Akin Ayodele         3           Several players tied         2           Ainsley Battles         2           Larry Smith         3           Fernando Bryant         3           Bryan Schwartz         4           Travis Davis         3	INTERCEPTIONS  A.J. Bouye 6 Telvin Smith/Jalen Ramsey 2 Davon House 4 J.T. Thomas 2 Several players tied 2 Derek Cox 4 Several players tied 2 Derek Cox 4 Rashean Mathis/Gerald Sensabaugh 4 Reggie Nelson 5 Rashean Mathis 5 Donovin Darius/Rashean Mathis 5 Mike Peterson 3 Marlon McCree 6 Aaron Beasley/Hardy Nickerson 3 Several players tied 2 Aaron Beasley 6 Aaron Beasley 5 Deon Figures 5	PASSES DEFENSED         A.J. Bouye       18         Jalen Ramsey       14         Davon House       23         Dwayne Gratz       8         Alan Ball       14         Derek Cox       11         Drew Coleman/Paul Posluszny       9         Derek Cox       8         Derek Cox       11         Brian Williams       10         Sammy Knight/Reggie Nelson       11         Rashean Mathis       21         Rashean Mathis       15         Rashean Mathis       10         Fernando Bryant       12         Jason Craft       11         Aaron Beasley       14         Aaron Beasley       18         Dave Thomas       16         Tony Brackens/Mickey Washington       10         Mickey Washington       15	TACKLES FOR LOSS  Calais Campbell

<b>THE</b>		YEARLY KICKING	LEADERS					
YEAR	FIELD GOALS MADE	FIELD GOAL ATTEMPTS	FIELD GOAL %	LONGEST FG MADE				
2017	Josh Lambo	Josh Lambo	Josh Lambo95.0	Josh Lambo 56				
2016	Jason Myers	Jason Myers	Jason Myers	Jason Myers				
2015	Jason Myers	Jason Myers	Jason Myers86.7	Jason Myers 58				
2014	Josh Scobee	Josh Scobee	Josh Scobee76.9	Josh Scobee 53				
2013	Josh Scobee	Josh Scobee	Josh Scobee92.0	Josh Scobee				
2012	Josh Scobee	Josh Scobee	Josh Scobee89.3	Josh Scobee50				
2011	Josh Scobee	Josh Scobee	Josh Scobee	Josh Scobee				
2010	Josh Scobee         22           Josh Scobee         18	Josh Scobee	Josh scobee	Josh Scobee				
2008	Josh Scobee	Josh Scobee	Josh Scobee	Josh Scobee				
2007	Josh Scobee	Josh Scobee	Josh Scobee	Josh Scobee				
2006	Josh Scobee	Josh Scobee	Josh Scobee81.3	Josh Scobee				
2005	Josh Scobee	Josh Scobee	Josh Scobee76.7	Josh Scobee 53				
2004	Josh Scobee	Josh Scobee	Josh Scobee77.4	Josh Scobee53				
2003	Seth Marler 20	Seth Marler	Seth Marler60.6	Seth Marler 53				
2002	Tim Seder8	Tim Seder	Tim Seder	Tim Seder				
2001	Mike Hollis	Mike Hollis	Mike Hollis	Mike Hollis				
1999	Mike Hollis	Mike Hollis	Mike Hollis	Mike Hollis				
1998	Miek Hollis	Mike Hollis	Mike Hollis80.8	Mike Hollis				
1997	Mike Hollis	Miek Hollis	Mike Hollis86.1	Mike Hollis				
1996	Mike Hollis30	Mike Hollis	Mike Hollis83.3	Mike Hollis53				
1995	Mike Hollis20	Mike Hollis	Mike Hollis74.1	Mike Hollis53				
YEAR	EXTRA-POINTS MADE	EXTRA-POINT ATTEMPTS	EXTRA-POINT %	POINTS				
2017	Josh Lambo	Josh Lambo	Josh Lambo91.7 Jason Myers90.6	Josh Lambo				
2016 2015	Jason Myers	Jason Myers	Jason Myers82.1	Jason Myers				
2013	Josh Scobee	Josh Scobee	Josh Scobee	Josh Scobee				
2013	Josh Scobee	Josh Scobee	Josh Scobee95.7	Josh Scobee				
2012	Josh Scobee	Josh Scobee	Josh Scobee94.7	Josh Scobee				
2011	Josh Scobee	Josh Scobee	Josh Scobee100.0	Josh Scobee				
2010	Josh Scobee	Josh Scobee41	Josh Scobee100.0	Josh Scobee107				
2009	Josh Scobee30	Josh Scobee	Josh Scobee96.8	Josh Scobee				
2008	Josh Scobee	Josh Scobee	Josh Scobee	Josh Scobee				
2007	Josh Scobee	Josh Scobee	Josh Scobee	Josh Scobee				
2005	Josh Scobee41	Josh Scobee	Josh Scobee	Josh Scobee				
2004	Josh Scobee	Josh Scobee	Josh Scobee	Josh Scobee				
2003	Josh Scobee	Seth Marler 30	Seth Marler100.0	Seth Marler90				
2002	Seth Marler 30	Hayden Epstein	Hayden Epstein/Danny Boyd100.0	Tim Seder 35				
2001	Hayden Epstein	Mike Hollis31	Mike Hollis93.5	Mike Hollis83				
2000	Mike Hollis	Mike Hollis	Mike Hollis	Mike Hollis105				
1999 1998	Mike Hollis	Mike Hollis	Mike Hollis 100.0	Mike Hollis130 Mike Hollis108				
1998	Mike Hollis	Mike Hollis	Mike Hollis	Mike Hollis				
1996	Mike Hollis	Mike Hollis	Mike Hollis100.0	Mike Hollis				
1995	Mike Hollis	Mike Hollis	Mike Hollis96.4	Mike Hollis87				
		<b>BOLD:</b> Led the NFL ● (min.	10 FG/XP attempts)					
æ		YEARLY PUNTING	LEADERS	En A				
YEAR	PUNTS	PUNT YARDS	GROSS PUNT AVG.	NET PUNT AVG.				
2017	Brad Nortman87	Brad Nortman3,835	Brad Nortman44.1	Brad Nortman38.9				
2016	Brad Nortman77	Brad Nortman3,589	Brad Nortman46.6	Brad Nortman39.5				
2015	Bryan Anger 80	Bryan Anger3,700	Bryan Anger46.3	Bryan Anger39.5				
2014	Bryan Anger	Bryan Anger	Bryan Anger 47.5	Bryan Anger39.6				
2013	Bryan Anger95	Bryan Anger 4,338	Bryan Anger45.7	Bryan Anger				
2012	Bryan Anger91 Nick Harris72	Bryan Anger	Bryan Anger	Bryan Anger				
2011	Adam Podlesh	Nick Harris	Nick Harris42.7 Adam Podlesh43.8	Nick Harris				
2010	Adam Podlesh	Adam Podlesh3,017	Adam Podlesh41.9	Adam Podlesh				
2008	Adam Podlesh	Adam Podlesh	Adam Podlesh43.2	Adam Podlesh36.6				
2007	Adam Podlesh54	Adam Podlesh2,249	Adam Podlesh41.7	Adam Podlesh36.9				
2006	Chris Hanson72	Chris Hanson2,920	Chris Hanson40.6	Chris Hanson33.4				
2005	Chris Hanson 82	Chris Hanson3,517	Chris Hanson42.9	Chris Hanson36.9				
2004	Chris Hanson	Chris Hanson3,592	Chris Hanson	Chris Hanson35.5				
2003	Mark Royals	Mark Royals	Mark Royals41.2	Mark Royals34.8				
2002	Chris Hanson	Chris Hanson	Chris Hanson	Chris Hanson				
2001	Bryan Barker	Bryan Barker	Bryan Barker42.0	Bryan Barker34.4				
1999	Bryan Barker 78	Bryan Barker	Bryan Barker41.8	Bryan Barker				
1998	Bryan Barker 85	Bryan Barker	Bryan Barker45.0	Bryan Barker38.5				
	Bryan Barker 66	Bryan Barker	Bryan Barker44.9	Bryan Barker38.8				
1997								
1997 1996 1995	Bryan Barker	Bryan Barker	Bryan Barker	Bryan Barker				

**BOLD:** Led the NFL • (min. 25 punts)

#### 0 YEARLY KICK RETURN LEADERS KICK RETURN YARDS YEAR KICK RETURNS KICK RETURN AVG. Corey Grant......24.9 2017 Corey Grant......473 2016 Marqise Lee......18 Margise Lee......545 2015 2014 Jordan Todman ......38 Jordan Todman ...... 972 Jordan Todman ...... 27.4 2013 Jordan Todman ......26 Jordan Todman ...... 712 2012 Rashad Jennings/Jalen Parmele ......10 Rashad Jennings......24.1 2011 Deji Karim......27 Deji Karim......24.2 2010 Deji Karim.....50 2009 Mike Thomas ...... 644 2008 Brian Witherspoon ......52 Maurice Jones-Drew......21.6 Maurice Jones-Drew.....31 Maurice Jones-Drew......811 2007 2006 Maurice Jones-Drew......31 Maurice Jones-Drew......860 2005 Derrick Wimbush ......39 Maurice Jones-Drew......27.7 2004 2003 David Allen ......41 David Allen ...... 831 2002 Elvis Joseph......27 Elvis Joseph ...... 562 Damon Gibson ......26 Damon Gibson ...... 511 Elvis Joseph......25.2 2001 2000 Shyrone Stith .......33 Shyrone Stith ...... 785 Shyrone Stith ...... 23.8 1999 Reggie Barlow ......30 Reggie Barlow ...... 747 1998 Willie Jackson ......32 Willie Jackson ...... 653 Willie Jackson ...... 20.4 1997

**BOLD:** Led the NFL • (min. 15 kick returns)

#### YEARLY PUNT RETURN LEADERS

Randy Jordan ...... 553

Jimmy Smith......540



Randy Jordan ...... 21.3

Jimmy Smith......22.5

YEAR	PUNT RETURNS	PUNT RETURN YARDS	PUNT RETURN AVG.
2017	Jaydon Mickens27	Jaydon Mickens	Jaydon Mickens
2016	Rashad Greene Sr21	Rashad Greene Sr	Rashad Greene Sr6.2
2015	Rashad Greene Sr	Rashad Greene301	Rashad Greene Sr16.7
2014	Ace Sanders32	Ace Sanders 227	Ace Sanders7.1
2013	Ace Sanders25	Ace Sanders 140	Ace Sanders5.6
2012	Jordan Shipley10	Jordan Shipley75	Jordan Shipley7.5
2011	Mike Thomas19	Mike Thomas88	Mike Thomas4.6
2010	Mike Thomas34	Mike Thomas 358	Mike Thomas
2009	Mike Thomas14	Mike Thomas 118	Mike Thomas8.4
2008	Brian Witherspoon17	Brian Witherspoon	Brian Witherspoon11.3
2007	Dennis Northcutt26	Dennis Northcutt240	Dennis Northcutt9.2
2006	Alvin Pearman32	Alvin Pearman	Alvin Pearman8.8
2005	Alvin Pearman49	Alvin Pearman410	Alvin Pearman8.4
2004	Jermaine Lewis23	Jermaine Lewis	Jermaine Lewis
2003	David Allen27	David Allen 324	David Allen 12.0
2002	Bobby Shaw25	Bobby Shaw 310	Bobby Shaw
2001	Damon Gibson38	Damon Gibson 333	Damon Gibson8.8
2000	Reggie Barlow29	Reggie Barlow 200	Reggie Barlow6.9
1999	Reggie Barlow38	Reggie Barlow414	Reggie Barlow 10.9
1998	Reggie Barlow43	Reggie Barlow555	Reggie Barlow 12.9
1997	Reggie Barlow36	Reggie Barlow412	Reggie Barlow 11.4
1996	Chris Hudson32	Chris Hudson348	Chris Hudson10.9
1995	Desmond Howard24	Desmond Howard246	Desmond Howard 10.3

BOLD: Led the NFL • (min. 15 punt returns)

### CE NA

1996

#### RUN ROOKIE, RUN

Randy Jordan ......26

Jimmy Smith.....24

RB **Leonard Fournette**, who totaled 1,040 rushing yards in 2017, joined former RB **Fred Taylor** (1998) as the only rookes in franchise history to rush for at least 1,000 yards in a single season. Fournette also became just the third Jaguars player in franchise history to rush for at least 1,000 yards in a season, joining Taylor, who accomplished the feat seven times, and RB **Maurice Jones-Drew**, who accomplished the feat three times.

#### MOST RUSHING YARDS IN A SEASON BY A ROOKIE, FRANCHISE HISTORY

Rk.	<u>Player</u>	<u>Year</u>	<u>Yards</u>
1.	Fred Taylor	1998	1,223
2.	Leonard Fournette	2017	1,040
3.	Maurice Jones-Drew	2006	941

#### CAMPBELL BREAKS SACK RECORD

In 2017, DL **Calais Campbell** totaled 14.5 sacks. He now owns the franchise single-season sack record, which was previously set by **Tony Brackens** (12.0) in 1999. Campbell's 14.5 sacks in 2017, the second-most in the NFL and the most in his 10-year NFL career, topped his previous career high of 9.0 in 2013. Teammate **Yannick Ngakoue** tied for second in franchise history and tied for fifth in the NFL in 2017 with 12.0 sacks. Ngakoue and Campbell were the only teammates in the top 10 this season.

#### MOST SACKS BY A PLAYER IN A SEASON IN FRANCHISE HISTORY

Rk. 1. 2.	Player Calais Campbell (2017) Yannick Ngakoue (2017) Tony Brackens (1999)	Sacks 14.5 12.0 12.0
4.	Tony Brackens (2001)	11.0
5.	Kevin Hardy (1999)	10.5

AL-TIME RECORD   SPECIAL COURTS   SECOND   SPECIAL COURTS   SECOND   SPECIAL COURTS   SECOND   SECON		ALL-TIME TI	EAM SPLITS	
Regard   Second   S		ALL-TIME RECORDS		RECORDS BY TIME ZONE
Regard   Second   S	All-Time Record (Regular Season & Playoffs)		BST/AMT	
Commons	Regular Season Record	165-203 (.448)	Eastern Time Zone	136-142 (.489)
Petersean Record   -7, 1/500     -7, 1/500	on Road	65-119 (.353)		
Second ox, AEC Opponents   STANCE OFFINANTS   14   15   15   15   15   15   15   15	Postseason Record	7-7 (.500)		
Secord v. AFC Opponents	ат ноте on Road	4-6 (.400)		VENUE SPLITS
Record vs. Aff Copponents   127-150   688   1319		` '	Grass Surface	
Strong	- 1 170 o	•	Artificial Turf Surface	25-58 (.301)
SORRIG SPULS  at Home			Dome	13-28 (.317)
Secring   First   14-59 (672)   20   20   21   20   20   20   20   20	on_Road	53-85 (.384)		SCORING SPLITS
at filme			Scoring First	114-56 (.672)
at Home	on Road	7-15 (.318)	at Home	70-24 (.745)
vs. AFC South	at Home	8-9 (.470)		
at Home			at Home	
v. A.F. West 19-24 (441) on Reard vs. NFC Opponents 29-34 (568) Record vs. NFC Opponents 38-3 (471) on Reard vs. NFC East 11-13 (488) on Reard vs. NFC North 9-10 (372) on Reard vs. NFC North 9-10 (372) on Reard vs. NFC South 9-10 (372) on Reard vs. NFC South 9-10 (372) on Reard vs. NFC North 9-10 (3	at Home	23-25 (.479)	Scoring 20-Plus Points	134-61 (.687)
at Home	on Roadvs. AFC West	15-33 (.312)	at Homeon Road	84-22 (.792) 50-38 ( 568)
Record vs. NFC Opponents   33-53 (477)   at Home.   52-51 (577)   at Home.   52-51 (578)   at	at Home	13-10 (.565)	Scoring Less Than 20 Points	40-151 (.209)
at Home				
vs. NFC East. 11-13 (4-88) at Home. 8-6 (650) As Home. 9-10 (375) at Home. 9-10 (375)	at Home	26-19 (.577)	Allowing 20-Plus Points	51-168 (.232)
at Hone	vs. NFC East	11-13 (.458)	on Road	
vs. NFC North			Allowing Less Than 20 Points	123-46 (.727)
on Road	vs. NFC North	6-10 (.375)	on Road	46-26 (.638)
vs. NY, South. 6-10 (375) at Home. 5-3 (525) vs. NY, West 111 (488) at Home. 8-8-4 (660) on Road. 9-3-9 (250)    vs. AFC CENTRAL/AFC SOUTH   Record vs. Own Division 77-81 (487)   vs. AFC CENTRAL/AFC SOUTH   Record vs. Own Division 77-81 (487)   vs. AFC CENTRAL/AFC SOUTH   Record vs. Own Division 77-81 (487)   vs. AFC CENTRAL/AFC SOUTH   Record vs. Own Division 77-81 (487)   vs. AFC CENTRAL/AFC SOUTH   Record vs. Own Division 77-81 (487)   vs. AFC CENTRAL/AFC SOUTH   Record vs. Own Division 77-81 (487)   vs. AFC CENTRAL/AFC SOUTH   Record vs. Own Division 77-81 (487)   vs. AFC CENTRAL/AFC SOUTH   Record vs. Own Division 77-81 (487)   vs. AFC CENTRAL/AFC SOUTH   Record vs. Own Division 77-81 (487)   vs. AFC CENTRAL/AFC SOUTH   Record vs. Own Division 77-81 (487)   vs. AFC CENTRAL/AFC SOUTH   Record vs. Own Division 77-81 (487)   vs. AFC CENTRAL/AFC SOUTH   Record vs. Own Division 77-81 (487)   vs. AFC CENTRAL/AFC SOUTH   Record vs. Own Division 77-81 (487)   vs. AFC CENTRAL/AFC SOUTH   Record vs. Own Division 77-81 (487)   vs. AFC CENTRAL/AFC SOUTH   Record vs. Own Division 77-81 (487)   vs. AFC CENTRAL/AFC SOUTH   Record vs. Own Division 77-81 (487)   vs. AFC CENTRAL/AFC SOUTH   Record vs. Own Division 77-81 (487)   vs. AFC CENTRAL/AFC SOUTH   Record vs. Own Division 77-81 (487)   vs. AFC CENTRAL/AFC SOUTH   Record vs. Own Division 77-81 (487)   vs. AFC CENTRAL/AFC SOUTH   Record vs. Own Division 77-81 (487)   vs. AFC CENTRAL/AFC SOUTH   Record vs. Own Division 77-81 (487)   vs. AFC CENTRAL/AFC SOUTH   Record vs. Own Division 77-81 (487)   vs. AFC CENTRAL/AFC SOUTH   Record vs. Own Division 77-81 (487)   vs. AFC CENTRAL/AFC SOUTH   Record vs. Own Division 77-81 (487)   vs. AFC CENTRAL/AFC SOUTH   Record vs. Own Division 77-81 (487)   vs. AFC CENTRAL/AFC SOUTH   Record vs. Own Division 77-81 (487)   vs. AFC CENTRAL/AFC SOUTH   Record vs. Own Division 77-81 (487)   vs. AFC CENTRAL/AFC SOUTH   Record vs. Own Division 77-81 (487)   vs. AFC CENTRAL/AFC SOUTH   Record vs. Own Division 77-81 (487)   vs. AFC CENTRAL/AFC			Games Decided by < 7 Points	89-193 (.316)
on Road. 1.1 (225) vs. HF West	vs. NFC South	6-10 (.375)	on Road	38-114 (.250)
vs. NF. West 1.1-13 (-588) at home	at Homeon Road	5-3 (.625) 1-7 ( 125)	Games Decided by < 3 Points	40-188 (.175) 23-77 ( 230)
Tariled after 1st Quarter   41-122 (252)	vs. NFC West	11-13 (.458)	on Road	17-111 (.133)
Led at Halftime				
Time		` ,	Led at Halftime	114-30 (.792)
vs. AFC Central (1995-2001)			Tied at Halftime	
at Home	Record vs. Own Division			
Value	at Home	22-9 (.710)	Overtime Games	8-9 (.470)
## Home.	vs. AFC South (2002-present)		at Homeon Road	4-1 (.800) 4-8 (.333)
Record in August	at Home	23-25 (.479)		. ,
Record in August	OII ROdu	, ,		
Record in August		RECORDS BY MONTH		
On Road	Record in August	1-0 (1.000)	on Road	5-5 (.500)
Record in September				
on Road	Record in September	34-45` (.430)	Record During Season's First Half (Games 1-8)	77-106 (.421)
Record in October	on Road		on Road	
Record in November	Record in October	36-55 (.396)	Record During Season's Second Half (Games 9-16)	88-92 (.489)
at Home	on Road	17-31 (.354)	on Road	
No.				COIN-TOSS RESULTS
at Home	on Road	18-27`(.40)	Was Cain Tana (since 1000)	
on Road			at Home	
at Home	on Road	15-31 (.484)	on Road	
RECORDS BY GAME DAY           Record on Monday at Home	at Home	3-0 (1.000)	at Home	
Record on Monday	on Road	1-5`(.167)	on Road	27-52 (.341)
at Home		RECORDS BY GAME DAY		MISCELLANEOUS
at Home	Record on Monday	8-7 (.533)	Positive Turnover Ratio	113-43 (.774)
Record on Thursday	at Home	7-4 (.636)	Negative Turnover Ratio	17-121 (.123)
on Road			Time of Possession > 30:00	115-77 (.598)
Record on Saturday   2-2 (.50)   at Home   1-0 (.1000)   no Road   1-2 (.333)   Record on Sunday   151-188 (.445)   at Home   88-76 (.536)   on Road   88-71 (.536)   on Road   88-71 (.545)   on Road   88-71 (.545)   on Road   88-71 (.545)   on Road   88-71 (.545)   on Road   63-112 (.360)   Night Games   17-20 (.459)   at Home   15-13 (.556)   on Road   2-7 (.536)   on Road   2-7 (.536)   on Road   2-7 (.536)   on Road   2-7 (.536)	at Home	4-4 (.500)		
on Road	Record on Saturday	2-2` (.50)	Have 100-Yard Rusher	64-30 (.680)
Record on Sunday 151-188 (.445) at Home 88-76 (.536) on Road 63-112 (.360)    DAY & NIGHT SPLITS			Have Two 100-Yard Receiver	
Day Games         148-183 (.447)           at Home         85-71 (.545)           on Road         63-112 (.360)           Night Games         17-20 (.459)           at Home         15-13 (.556)           on Road         2-7 (.536)	Record on Sunday	151-188 (.445)		(1,02)
DAY & NIGHT SPLITS       Day Games     148-183 (.447)       at Home     85-71 (.545)       on Road     63-112 (.360)       Night Games     17-20 (.459)       at Home     15-13 (.556)       on Road     2-7 (.536)	on Road	63-76 (.536)		
Day Games     148-183 (.447)       at Home     85-71 (.545)       on Road     63-112 (.360)       Night Games     17-20 (.459)       at Home     15-13 (.556)       on Road     2-7 (.536)		,		
åt Home       85-71 (.545)         on Road       63-112 (.360)         Night Games       17-20 (.459)         at Home       15-13 (.556)         on Road       2-7 (.536)	Day Games	148-183 (.447)		
at Home	ăt Home	85-71 (.545)		
at Home	Night Games.	17-20 (.459)		
	on Road	2-7 (.556)		

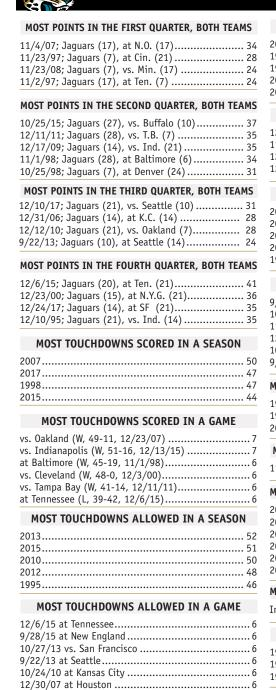
# RECORD WHEN...

95	96	97	98	99 00	01	02	03 (	04 0!	5 06	07	08	09	10	11	12	13	14	15	16	17	Total	Post
	W-L			<u>W-L</u> <u>W</u> -									W-L						<u>W-L</u>			W-L
Play at home 2-6	7-1	7-1	7-1						2 6-2		2-6	5-3	5-3	4-4	1-7	1-7	3-5				100-83	
Play on the road 2-6 Play on grass field 3-8	2-6	4-4 10-2	4-4	7-1 3- 10-2 5-					2 2-6 ·2 8-6		3-5	2-6	3-5 6-6		1-7 1-12	3-5	0-8	3 1-7 0 4-7			65-115 137-15	
Play on grass field 3-8 Play on artificial field 1-4	1-4	1-3	2-3	4-0 2-					·2 0-0 2 0-2		2-10		2-2	1-3	1-12	0-3		0 4-7 1-4			27-51	
Play in a dome 1-1	1-2	1-3	0-1	1-0 0-							2-1		1-1	1-2	0-1	1-2	0-3		0-2		13-25	1-3
Score first 4-1		8-2	8-2	9-1 5-					1 5-2				4-0	4-3	1-5	3-4					113-55	3-3
Opponent scores first 0-11		3-3	3-3	5-1 2-							2-9	2-7	4-8	1-8	1-9	1-8		2-9			51-146	
Score on first poss. 4-3	6-1	6-2	3-2	5-0 3-	1 2-2	3-0	0-2 3	3-0 6-	0 5-1	6-2	3-2	7-2	5-1	1-1	1-3	3-0	0-3	2-1	0-1	4-3	78-34	4-2
Score 20+ points 3-4	8-3	10-3	11-1	11-0 5-	3 3-4	6-3	4-2 5	5-1 11-	1 6-4	9-3	5-2	6-1	7-3	1-1	2-4	3-2	3-1	. 4-5	1-4	9-3	133-58	3 6-3
Score fewer than 20 pts. 1-8	1-4	1-2	0-4	3-2 2-	6 3-6	0-7	1-9 4	-6 1-	3 2-4	2-2	0-9	1-8	1-5	4-10	0-10	1-10	0-1	1 1-5	1-6	1-3	31-140	1-4
Allow 20+ points 1-9	3-4	5-5	5-3	4-2 1-	7 0-8	3 2-9		2-5 4-	3 0-7	2-4	2-10		5-8	0-8	0-13	3-11				1-4	50-164	4-7
Allow fewer than 20 pts. 3-3	6-3	6-0		10-0 6-					1 8-1		3-1			5-3	2-1	1-1		1-1			112-34	
Game decided by <7 pts. 3-5	7-5	4-4	5-2	4-1 2-							4-6	5-3	2-2	3-5	2-3	2-1		4-5		2-3	84-89	
Game decided by <3 pts. 2-2		2-0	1-2	3-1 1-					1 0-3		2-1	1-1	2.1	1-1	1 2	1-0	1-1			0.0	33-33	
Lead after 1st quarter 4-2 Trail after 1st quarter 0-8	6-0 3-3	7-2 2-2	8-2 2-3	6-1 4- 3-1 2-					0 4-2 2 3-3		2-3 3-3	3-1 4-5	3-1 2-7	4-0 1-8	1-3 1-6	3-4 0-7	2-5	2-1 2-9			98-38 41-122	
Trail after 1st quarter 0-8 Lead at halftime 4-1	3-3 4-0	10-1	7-1							10-1		5-0		1-0 4-1	1-0	0-7 4-1		2-9			114-30	
Trail at halftime 0-9	4-6	0-4	3-3	3-1 0-							2-9	2-9	1-7	0-7							35-148	
Tied at halftime 0-2		1-0	1-1						1 2-1	- '	1-0		3-0	1-3	0-3	0-1		1-0			16-23	
Lead after 3rd quarter 2-1	6-1			11-1 7-					 2 7-0	9-0	3-2	4-1			1-1	3-1	2-2	2-2		9-0	127-30	
•	3-5	1-4	2-3	2-1 0-	5 1-6	0-7			2 0-8		1-9	2-8	1-6	0-8	1-11	1-11					26-156	
Goes into overtime	1-1	0-1		1-	0		1	L-0 2-	0 0-1		1-0	1-0	0-1		0-3			0-1		1-1	8-9	
Have + turnover ratio 3-3	5-1	7-2	7-2	9-0 6-	2 3-3	5-3	2-2 7	7-0 8-	2 6-1	9-1	4-2	5-2	6-0	4-3	2-3	4-2	1-4	2-2	1-1	8-1	113-43	8 6-1
Have - turnover ratio 0-7	0-5	1-3	1-3	2-2 1-	7 2-5	0-3			2 1-5	1-3	0-6	2-4	2-8	0-5	0-6	8-0	0-8	1-9	1-8	2-3	19-119	9 0-5
Turnover ratio is even 1-2	4-1	3-0	3-0	3-0	1-2				0 1-2		1-3	0-2		1-3	0-5	0-2	2-1				33-40	
Have 30:00+ T.O.P 2-5	6-5	8-1		11-1 6-					2 8-3		4-6	7-1		5-4	0-6	2-2	1-4				17-78	
Have < 30:00 T.O.P 2-7	3-2	3-4	7-4	3-1 1-	4 2-9	2-7			2 0-5	3-3	1-5	8-0	3-2	0-7	2-8	2-10	2-9	3-9	2-6	2-3	50-125	3-5
Have 30:00 T.O.P	1 1	1.0	7 1	F 0 F	, , ,			L-0	1 2 2	<i>c</i> 1	2.0	2.2	6.0	2 2	1.0	1 1	1 1	1 1	0.1	г 1	1-0	г 1
Have 100-yard rusher Have 300 net passing yds.	1-1 2-2	1-0 4-0	7-1 1-0	5-0 5- 3-0 0-		2-3 1-0			1 3-3 0-1	0-1	2-0 0-1	2-2 2-0	6-2 1-0	3-3	1-0 0-2	1-1 0-1	1-1	. 1-1 1-5			64-30 19-21	5-1
Have a 100-yd. receiver 0-2		6-2		4-2 5-				2-2 3-					2-1	0-1			0-4	3-7			43-59	1-1
Have two 100-yd. receivers	1-1	0-1		3-0 0-					, , ,	0 2	1 3	1-0		0 1	1 3	0 2	0 7	0-2			6-7	
In August	1-0	٠-		5 0 0	- 0 -							- 0						0 -			1-0	
In September 0-4	2-3	2-1	4-0	2-1 2-	2 2-1	2-1	0-4 3	3-0 2-	1 2-1	2-1	2-2	1-2	1-2	1-2	1-3	0-4	0-4	1-2	0-3	2-1	36-45	
In October 3-2	1-3	2-2	1-2	4-0 1-	4 0-3	3 1-3	1-2 2	2-3 2-	2 2-2	3-1	1-2	2-1	3-2	1-4	0-3	0-4	1-3	1-3	2-2	2-2	36-55	
In November 0-3	2-1	4-1	4-1				2-3 1	-2 4-			1-3	3-2	2-1		1-3	3-1	1-3	2-2			48-42	
In December 1-3	4-0	2-1	2-2	3-1 2-					1 2-3	3-2	1-4	1-3	2-2		0-5	1-3	1-3	1-3		3-2	41-55	
In January				1-0	0-1	L	1	l-0 1-	0			0-1	0-1	1-0				0-1			4-4	6-6
95 W-L	96 W-I	97 W₋I		99 00 <u>V-L W-L</u>	01 W-I	02 W_I	03 04 W_I W_		06 W-I	07 W₋I	08 W_I	09 W₋I	10 W_I	11 W_I				15 W_I		17 N_I	Total W-L	Post W-L
On Saturday	VV-L	VV-L	0-1		VV-L	VV-L	1-		VV-L	VV-L	VV-L		0-1	VV-L	VV-L	<u> </u>			1-0	<u> </u>	4-2	W-L
3	1-0	0-1			0-1	1-0	0-1 1-			0-1			٠-					5-6	- 0		1-3	
On Monday night				2-0 0-2					2-0	0-1	0-1		0-1	1-1							8-7	
On Thursday night			1	1-0	0-1						0-1	0-1		0-1	0-1	1-0	1-0	1-0	0-1		4-6	
Kickoff is 9:30 a.m.																	0-1	0-1	1-0	1-0	2-0	2-2
•				3-5										4-9	2-10 3	3-10 2	2-12	2-10	1-9	8-2 1	13-139	5-2
Kickoff is 4:00/:05/:15/:25 1-3				2-1 3-1																1-4	30-42	
Kickoff is 8:00/:20/:25/:35 0-1	1-0			2-0 1-1		0-1	1-0 0-	1 1-0	2-0	0-1	0-3	0-1	0-1	1-2	0-1	1-0	1-0	1-0	0-1		14-16	1-2
Kickoff is 9:00		1-0	2	2-0 0-2	0-1																3-3	
*All Times Eastern	02	0	3	04 (	)5	06	07	08	0	9	10	11	1	2	13	1	4	15	16	17	Tota	ıl
	W-L					W-L	W-L	W-L			W-L	W-L			W-L	W-		W-L	W-L			
vs. AFC South Teams	1-5				<u>-2</u>	2-4	2-4	2-4			3-3	3-3	2-		3-3	1-		2-4	1-2	4-2		
vs. AFC North Teams	1-3	0-	-1	0-1 4	-0	1-0	1-0	0-4	0	-1	1-0	1-3	0-	·1	1-0	1-	3	1-0	0-1	4-0	16-1	.8
vs. AFC East Teams	1-0		-4	1-0 1	-0	2-2	1-0	0-1	2		1-0	0-1	0-	-4	0-1	0-		2-2	0-1	0-1		
vs. AFC West Teams	1-0			3-1 0	-1	0-1	4-0	1-0	1	-0	2-2	0-1	0-	-1	0-4	0-	1	0-1	0-4	1-0		
vs. NFC South Teams		2-	-2				3-1					1-3						0-4			6-10	
vs. NFC North Teams				3-1		2.4		2-2			4.0		0-	-4			2		1-3		6-10	
vs. NFC East Teams	2-2			•	1	3-1			4		1-3				0 /	1-	3			1 2	7-9	
vs. NFC West Teams				3	-1				1	-3					0-4					1-3	5-1	T

2018 JACKSONVILLE JAGUARS

	WING / LOCGES	
	WINS / LOSSES	
REGULAR SEASON RECORD	MOST CONSECUTIVE ROAD WINS	MOST CONSECUTIVE ROAD LOSSES
165-203	9/19/99 through 12/19/997	12/29/13 through 11/8/15 1
	11/20/05 through 12/25/05	10/29/95 through 11/17/96
HOME RECORD	12/14/97 through 9/27/984	12/29/02 through 12/28/03
100-84	MOST CONSECUTIVE LOSSES	MOST CONSECUTIVE ROAD LOSSES
ROAD RECORD	12/3/12 through 10/27/13	12/29/13 through 11/8/15 1
	10/23/16 through 12/18/169 9/30/12 through 11/18/127	10/29/95 through 11/17/96
65-119	10/29/95 through 12/17/957	12/29/02 tillough 12/28/03
MOST CONSECUTIVE WINS	12/22/02 through 9/28/036	POSTSEASON RECORD
10/3/99 through 12/19/9911	MOST CONSECUTIVE HOME LOSSES	7-7
11/24/96 through 9/22/978		
	12/9/12 through 11/17/13	HOME POSTSEASON RECORD
MOST CONSECUTIVE HOME WINS	10/23/16 through 12/11/164	3 - 1
9/29/96 through 11/30/97	10/5/08 through 11/23/084	
10/17/99 through 9/17/007	12/1/02 through 9/14/034	AWAY POSTSEASON RECORD
12/18/05 through 11/5/06	10/1/00 through 11/12/00	4-6
9/13/98 through 12/6/986	10/15/95 through 12/10/954	
	SCORING	
MOST POINTS SCORED IN A SEASON	MOST POINTS SCORED - SECOND HALF	MOST POINTS ALLOWED IN A GAME
	vs. Cleveland (W, 48-0, 12/3/00)	9/28/15 at New England
2017	vs. Seattle (W, 30-24, 12/10/17)27	12/20/98 at Minnesota 50
1999	vs. New Orleans (W, 41-23, 11/21/99)24	11/12/95 vs. Seattle
1997394	at Pittsburgh (W, 30-9, 10/8/17)	09/22/13 at Seattle
MOST DOINTS SCORED IN A CAME	at Arizona (L, 24-27, 11/26/17)	MOST POINTS ALLOWED IN FIRST QUARTER
MOST POINTS SCORED IN A GAME	vs. Oakland (W, 49-11, 12/23/07)	Cincinnati, 11/23/9721
12/13/15 vs. Indianapolis	FEWEST POINTS SCORED IN A SEASON	Indianapolis, 12/29/13
12/3/00 vs. Cleveland		Minnesota, 11/23/08
12/17/17 vs. Houston	2011	New Orleans, 11/4/07
11/1/98 at Baltimore	2012	MOST POINTS ALLOWED IN SECOND QUARTER
MOST POINTS SCORED - FIRST QUARTER	2004	Denver, 10/25/98
vs. Philadelphia (W, 38-21, 10/12/97)	1995275	at Tennessee, 10/27/1624
at New Orleans (L, 24-41, 11/4/07)	FEWEST POINTS SCORED IN A GAME	Detroit, 11/4/1221
vs. Tennessee (W, 40-13, 1/1/06)		New England, 12/27/09
at Tennessee (W, 30-24, 11/2/97)	10/11/09 at Seattle	Baltimore, 12/28/08
at Baltimore (L, 36-39, 9/10/00)	12/17/95 at Detroit	Houston, 12/30/07
MOST POINTS SCORED - SECOND QUARTER	9/8/13 vs. Kansas City	
at Baltimore (W, 45-19, 11/1/98)	12 times, last 9/29/13 vs. Ind	MOST POINTS ALLOWED IN THIRD QUARTER
vs. Tampa Bay (W, 41-14, 12/11/11)	FEWEST POINTS ALLOWED IN A SEASON	at New England, 9/27/15
vs. Buffalo (W, 34-31, 10/25/15)		at Tennessee, 12/17/06
vs. Houston (W, 45-7, 12/17/17)	1999217	at Indianapotis, 9/21/03
vs. Pittsburgh (W, 21-3, 9/9/01)	2017	MOST POINTS ALLOWED IN FOURTH QUARTER
MOST POINTS SCORED - THIRD QUARTER	2006274	Chicago, 10/7/12
vs. Seattle (W, 30-24, 12/10/17)	FEWEST POINTS ALLOWED IN A GAME	Minnesota, 12/28/98
vs. Cleveland (W, 48-0, 12/3/00)21	at Indianapolis (W, 27-0, 10/22/17)0	MOST POINTS IN A GAME, BOTH TEAMS
vs. Tennessee (W, 37-7, 11/5/06)	vs. New York Jets (W, 41-0, 10/8/06)0	·
at Pittsburgh (W, 34-24, 11/19/00)	vs. Pittsburgh (W, 9-0, 9/18/06)0	12/6/15; Jaguars (39), at Tennessee (42)
MOST POINTS SCORED - FOURTH QUARTER	vs. Houston (W, 27-0, 12/7/03)	12/24/17: Jaguars (33) at San Francisco (44) 77
	vs. Cleveland (W, 48-0, 12/3/00)	11/12/95; Jaguars (30), vs. Seattle (47) 77
at Baltimore (W, 30-23, 11/28/99)	10 times, last on 11/13/11 at Indianapolis	9/10/00; Jaguars (36), at Baltimore (39)
/s. Houston (W, 37-17, 10/14/07)		FEWEST POINTS IN A GAME, BOTH TEAMS
at Houston (W, 38-20, 12/24/05)21	MOST POINTS ALLOWED IN A SEASON	11/14/99; Jaguars (6), vs. Baltimore (3)9
vs. Indianapolis (L, 31-41, 12/10/95)	2013	9/18/06; Jaguars (9), vs. Pittsburgh (0)9
MOST POINTS SCORED - FIRST HALF	2015	9/3/95; Jaguars (3), vs. Houston (10)
at Baltimore (W, 45-19, 11/1/98)	2010	9/17/00; Jaguars (13), vs. Cincinnati (0)
vs. Houston (W, 45-7, 12/17/17)	1995404	11/16/03; Jaguars (3), at Ten. (10)
7s. Tampa Bay (W, 41-14, 12/11/11)	2012383	9/19/04; Jaguars (7), vs. Denver (6)

**SCORING** 



MOST EXTRA POINTS SCORED IN A SEASON	
20074	6
9984	
9974	
006	
MOST EXTRA POINTS SCORED IN A GAME	
2/23/07 vs. Oakland	
.1/1/98 at Baltimore	
2/13/15 vs. Indianapolis	6
MOST EXTRA POINTS ALLOWED IN A SEASON	
0135	2
0104	
015	
995	
MOST EXTRA POINTS ALLOWED IN A GAME	-
1/22/13 at Seattle	6
0/27/13 vs. San Francisco	6
1/12/95 vs. Seattle	6
2/30/07 at Houston	
0/24/10 at Kansas City	6
/28/15 at New England	_
OST TWO-POINT CONVERSIONS SCORED IN A SEASO	
996	
999	
MOST TWO-POINT CONVERSIONS SCORED IN A GAME	
1/28/99 at Baltimore	
OST TWO-POINT CONVERSIONS ALLOWED IN A SEASON	N
007	
000	
0002 0004	
009	
010	
OST TWO-POINT CONVERSIONS ALLOWED IN A SEASON	
n 22 games	1
MOST FIELD GOALS SCORED IN A SEASON	
997	
996	
MOST FIELD GOALS SCORED IN A GAME	
0/10/10 at Buffalo	
1/25/07 vs. Buffalo	
/10/00 at Baltimore	
1/30/97 vs. Baltimore	
MOST FIELD GOALS ALLOWED IN A SEASON	
2016	8

12/1/02 vs. Pittsburgh       6         9/22/96 at New England       5         10/8/00 vs. Baltimore       5
MOST DEFENSIVE TDS IN A SEASON
2017       7         1999       3         2007       3         1998       2         2001       2         2005       2         2008       2         2011       2         2013       2         2015       2
MOST DEFENSIVE TDS IN A GAME
10/8/17 at Pittsburgh       2         11/30/14 vs. New York Giants       2         10/25/15 vs. Buffalo       2         27 times, last 11/26/17 at Arizona       1
MOST OPPONENT DEFENSIVE TDS IN A SEASON
2015       7         2014       6         2012       5         1996       4         2004       4         2013       4
MOST OPPONENT DEFENSIVE TDS IN A SEASON
12/17/06 at Tennessee       3         11/15/98 at Pittsburgh       2         10/7/12 vs. Chicago       2         12/30/12 at Tennessee       2         11/20/16 at Detroit       2
MOST SPECIAL TEAMS TDS IN A SEASON
1999       3         1995       2         1997       2         1998       2         2011       2
MOST SPECIAL TEAMS TDS IN A GAME
12/3/95 at Denver
MOST OPPONENT SPECIAL TEAMS TDS IN A SEASON
2006       3         2000       2         2004       2         2005       2         2007       2         2009       2         2012       2
MOST OPPONENT SPECIAL TEAMS TDS IN A SEASON
11/14/04 vs. Detroit

12/30/12 at Tennessee ...... 2

MOST FIELD GOALS ALLOWED IN A GAME

**2018 JACKSONVILLE JAGUARS** 

12/20/98 at Minnesota......6

	SLUKING	
LARGEST MARGIN OF VICTORY	MOST CONSECUTIVE SHUTOUT QUARTERS BY DEFENSE	SHORTEST SCORING DRIVE (YARDS)
12/3/00 vs. Cleveland (48-0)       48         10/8/06 vs. New York Jets (41-0)       41         12/17/17 vs. Houston       38         12/23/07 vs. Oakland (49-11)       38         9/12/99 vs. San Francisco (41-3)       38         LARGEST MARGIN OF DEFEAT	11/30/03 vs. TB (2) & 12/7/03 vs. HOU (4)	1/1/12 vs. Indianapolis (4 plays, FG)
12/17/95 at Detroit (0-44)	LONGEST SCORING DRIVE (YARDS)	12/1/13 at Cleveland (1 play, FG)
10/11/09 at Seattle (0-41)	10/31/99 at Cincinnati (9 plays, TD)	SHORTEST SCORING DRIVE (TIME)
MOST CONSECUTIVE QUARTERS SCORED  12/2/07 at Ind. to 12/30/07 at Hou	12/5/04 vs. Pittsburgh (9 plays, FG)	9/8/96 vs. Hou. (1 play, 3 yards, TD)
10/3/99 at Pit. to 11/7/99 at Atl	LONGEST SCORING DRIVE (PLAYS)	11/25/07 vs. Buf. (1 play, 17 yd, TD)
MOST CONSECUTIVE QUARTERS ALLOWING POINTS	12/16/07 at Pit. (74 yards, TD)	12/3/00 vs. Cle. (1 play, 8 yards, TD)0:06
9/11/11 at Ten. to 10/9/11 vs. Cin	10/20/13 vs. SD (68 yards, FG)       18         12/22/02 vs. Ten. (85 yards, TD)       18         9/23/07 at Denver (80 yards, TD)       18         10/7/07 at K.C. (77 yards, FG)       18         9/21/08 at Ind. (82 yards, FG)       18         11/20/11 at Cle. (92 yards, TD)       18         9 times, last 9/9/12 at Min. (77 yards, FG)       17	
MOST CONSECUTIVE QUARTERS HELD SCORELESS	LONGEST SCORING DRIVE (TIME)	c c
12/26/04 vs. Hou. (4) & 1/2/05 at 0ak. (1)	9/23/07 at Den (18 plays, 80 yds, TD)	15
	POSSESSION / FIRST DOWNS	
HIGHEST TIME OF POSSESSION	MOST FIRST DOWNS SEASON	MOST FIRST DOWNS ALLOWED SEASON
12/17/06 at Tennessee       44:22         10/18/09 vs. St. Louis       42:12         11/14/04 vs. Detroit       41:44	2017       332         1999       331         2010       330         2007       328	2012.       364         2015.       362         2013.       353         2014.       330
HIGHEST OPPONENT TIME OF POSSESSION	MOST FIRST DOWNS GAME	MOST FIRST DOWNS ALLOWED GAME
9/6/12 vs. Houston       43:17         11/18/12 at Houston       41:40         11/1/09 at Tennessee       41:35	10/20/96 at St. Louis	11/18/12 at Houston       39         9/28/15 at New England       35         9/14/14 at Washington       32
LOWEST TIME OF POSSESSION	FEWEST FIRST DOWNS SEASON	11/4/07 at New Orleans 32 10/2/11 vs. New Orleans 30
9/6/12 vs. Houston	2011251	12/27/15 at New Orleans

FEWEST FIRST DOWNS -- GAME

12/26/04 vs. Houston ...... 6

9/19/04 vs. Denver......8 9/14/14 at Washington......8 12/18/16 at Houston ......9 11/14/99 vs. Baltimore......9 9/16/12 vs. Houston......9

SHORTEST SCORING DRIVE (YARDS)
1/1/12 vs. Indianapolis (4 plays, FG)10 9/10/95 at Cincinnati (5 plays, FG)7 10/24/11 vs. Baltimore (4 plays, FG)3 11/5/06 vs. Tennessee (4 plays, FG)2 10/1/06 at Washington (4 plays, FG)1 9/6/98 at Chicago (2 plays, FG) 0 12/1/13 at Cleveland (1 play, FG) 0
SHORTEST SCORING DRIVE (TIME)
9/8/96 vs. Hou. (1 play, 3 yards, TD)
MOST FIRST DOWNS ALLOWED SEASON
2012364
2015
2013
2014330

FEWEST FIRST DOWNS ALLOWED -- SEASON

LOWEST OPPONENT TIME OF POSSESSION

E S	


## FIRST DOWNS



FEWEST FIRST DOWNS ALLOWED GAME
12/3/00 vs. Cleveland
12/17/06 at Tennessee
11/5/17 vs. Cincinnati
MOST FIRST DOWNS, BOTH TEAMS GAME
12/24/17, Jaguars (32), at San Francisco (26) 58
11/18/12, Jaguars (17), at Houston (39) (0T) 56
11/24/96, Jaguars (23), at Baltimore (29) (0T) 52 11/21/99, Jaguars (30), vs. New Orleans (21) 51
FEWEST FIRST DOWNS, BOTH TEAMS GAME
,
11/28/99, Jaguars (9), vs. Baltimore (13)
9/3/95, Jaguars (10), Houston (14)
MOST FIRST DOWNS RUSHING SEASON
2010
2007
2003118
MOST FIRST DOWNS, PENALTY GAME
12/5/13 vs. Houston
112/2/12 at Buffalo7
11/15/15 at Baltimore
6 times, last: 12/24/175
FEWEST FIRST DOWNS, PENALTY SEASON
2002
2009
2000
1997
FEWEST FIRST DOWNS, PENALTY GAME
80 times, last: 12/31/17 at Tennessee0
MOST FIRST DOWNS RUSHING, OPPONENT SEASON
2012
1995
2013121
MOST FIRST DOWNS RUSHING, OPPONENT GAME
9/16/12 vs. Houston
9/9/07 vs. Tennessee
10/27/13 vs. San Francisco
12/1/02 vs. Pittsburgh
FEWEST FIRST DOWNS RUSHING, OPPONENT SEASON
199972
2011
2005 70

MOST FIRST DOWNS RUSHING GAME	
2/5/10 at Tennessee	1
2/10/06 vs. Indianapolis	1
2/11 at Houston	1
/28/10 at New York Giants	4
2/3/00 vs. Cleveland	
0/18/09 vs. St. Louis	
2/10/00 vs. Arizona	- 1
FEWEST FIRST DOWNS RUSHING SEASON	
015	
01371	
01675	
01276	
FEWEST FIRST DOWNS RUSHING GAME	
/29/13 vs. Indianapolis	)
1 times, last: 11/20/16 at Detroit	
MOST FIRST DOWNS PASSING SEASON	
2015215	j
2016207	
.996208	
194	ŀ
FEWEST FIRST DOWNS RUSHING, OPPONENT GAME	
times, last: 9/20/15/ vs. Miami	-
MOST FIRST DOWNS PASSING, OPPONENT SEASON	١
201522	2
201420	0
201320	0
201219	4
MOST FIRST DOWNS PASSING, OPPONENT GAME	
11/18/12 at Houston	
11/4/07 at New Orleans	
10/3/10 vs. Indianapolis	3
9/21/14 vs. Indianapolis	
-,,	_
FEWEST FIRST DOWNS PASSING, OPPONENT SEASO	N
201714	43
200614	43
	44
200014	58
2000     12       2005     15	<b>E</b>
2005	
FEWEST FIRST DOWNS PASSING, OPPONENT — GAM	
FEWEST FIRST DOWNS PASSING, OPPONENT GAM 12/3/00 vs. Cleveland	. 0
FEWEST FIRST DOWNS PASSING, OPPONENT — GAM	. 0
FEWEST FIRST DOWNS PASSING, OPPONENT GAM 12/3/00 vs. Cleveland	. 0
FEWEST FIRST DOWNS PASSING, OPPONENT GAM 12/3/00 vs. Cleveland	. 0 . 3 <b>ON</b>
FEWEST FIRST DOWNS PASSING, OPPONENT — GAM 12/3/00 vs. Cleveland	. 0 . 3 <b>ON</b>
FEWEST FIRST DOWNS PASSING, OPPONENT — GAM 12/3/00 vs. Cleveland	. 0 . 3 <b>ON</b> 38
FEWEST FIRST DOWNS PASSING, OPPONENT — GAM 12/3/00 vs. Cleveland	. 0 . 3 <b>ON</b> 38 38
FEWEST FIRST DOWNS PASSING, OPPONENT — GAM 12/3/00 vs. Cleveland	. 0 . 3 ON 38 38

MOST FIRST DOWNS PASSING GA	AME
10/20/96 at St. Louis	20 20
FEWEST FIRST DOWNS PASSING SI	EASON
2011 2006 1998	147
FEWEST FIRST DOWNS RUSHING	GAME
12/26/04 vs. Houston	3 3
MOST FIRST DOWNS, PENALTY S	EASON
2016	38
2005	34
MOST FIRST DOWNS BY PENALTY, OPPONEN	
	NT GAME
MOST FIRST DOWNS BY PENALTY, OPPONEN 9/10/17 at Houston 10/28/12 at Green Bay 10/16/05 at Pittsburgh 9/29/96 vs. Carolina	NT GAME
MOST FIRST DOWNS BY PENALTY, OPPONEN 9/10/17 at Houston	NT GAME
MOST FIRST DOWNS BY PENALTY, OPPONEN 9/10/17 at Houston 10/28/12 at Green Bay 10/16/05 at Pittsburgh 9/29/96 vs. Carolina 6 times, last: 10/2/16 vs. Indianapolis FEWEST FIRST DOWNS BY PENALTY, OPPONEN 2007	NT GAME



	TOTAL NET YARDS	
MOST NET YARDS GAINED SEASON	MOST NET YARDS ALLOWED SEASON	MOST NET YARDS GAINED, BOTH TEAMS SEASON
2017 5,855	2012	201511,583
1996		201011,409
2007	2015	200911,022
2000 5,690		2012
MOST NET YARDS GAINED GAME	MOST NET YARDS ALLOWED GAME	MOST NET YARDS GAINED, BOTH TEAMS GAME
10/20/96 at St. Louis538	11/10/12 at Hauston	1,111, 11/18/12 Jaguars (458), at Houston (653
9/20/98 vs. Baltimore519	11/18/12 at Houston	949, 12/27/15 Jaguars (412) at New Orleans (537
10/22/17 at Indianapolis518	11/4/07	970, 11/4/07 Jaguars (432) at New Orleans (538
FEWEST NET YARDS GAINED SEASON	9/25/00	907, 12/1/96 Jaguars (422) vs. Cincinnati (485
2011		FEMERA MET VARRO CATMER ROTH TEAMS CEACOL
1995	FEWEST NET YARDS ALLOWED SEASON	FEWEST NET YARDS GAINED, BOTH TEAMS SEASOI
2014 4,634	4000	2011
2013	1999 4,334	2005
1,701	2000	20019,91
	2017	
FEWEST NET YARDS GAINED GAME	4,055	FEWEST NET YARDS GAINED, BOTH TEAMS GAME
9/16/12 vs. Houston	FEWEST NET YARDS ALLOWED GAME	351, 10/24/11 Jaguars (205) vs. Baltimore (146
12/26/04 vs. Houston	LEWEST HET TAKES ALLOWED GAPIL	374, 11/14/99 Jaguars (132) vs. Baltimore (242
11/14/99 vs. Baltimore	12/3/00 vs. Cleveland 53	386, 9/3/95 Jaguars (140), vs. Houston (246
9/3/95 vs. Houston146	12/17/06 at Tennessee	
	12/7/03 vs. Houston	
	PASSING	
MOST NET YARDS PASSING SEASON	FEWEST NET YARDS PASSING ALLOWED SEASON	MOST GROSS YARDS PASSING SEASON
19964,110	2017	2015
20154,108	1999	19964,367
1997	2005	2000
	2006	
MOST NET YARDS PASSING GAME	FEWERT NET VANDS DASSING ALLOWED. CAME	MOST GROSS YARDS PASSING GAME
10/20/96 at St. Louis	FEWEST NET YARDS PASSING ALLOWED GAME	9/22/96 at New England (OT)432
9/22/96 at New England (OT)	12/3/00 vs. Cleveland9	10/20/96 at St. Louis
9/10/00 at Baltimore	10/8/06 vs. New York Jets	9/10/00 at Baltimore
	9/24/17 vs. Baltimore	· ·
FEWEST NET YARDS PASSING SEASON	MOST NET VADDS DASSING DOTH TEAMS CEASON	FEWEST GROSS YARDS PASSING SEASON
2011	MOST NET YARDS PASSING, BOTH TEAMS SEASON	2011
2002	2015	2002
19952,790	1996	2006
	2013	
FEWEST NET YARDS PASSING GAME	MOST NET YARDS PASSING, BOTH TEAMS GAME	FEWEST GROSS YARDS PASSING GAME
12/26/04 vs. Houston	MOST MET TANDS FASSING, DUTH TEAMS GAME	12/26/04 vs. Houston 54
9/3/95 vs. Houston	876, 11/18/12 Jaguars (372), at Houston (504)	9/3/95 vs. Houston
9/26/10 vs. Philadelphia	779, 11/4/07 Jaguars (344), at New Orleans (435)	12/8/02 vs. Cleveland
9/16/12 vs. Houston	749, 12/27/15 Jaguars (347), at New Orleans (402)	
	669, 12/1/96 Jaguars (356), vs. Cincinnati (313)	MOST GROSS YARDS PASSING ALLOWED SEASON
MOST NET YARDS PASSING ALLOWED SEASON	FEWEST NET YARDS PASSING, BOTH TEAMS SEASON	20154,528
2015	2011 5,520	2010
2010	2006	2013
2013	2002	2012
2014	FEWEST NET YARDS PASSING, BOTH TEAMS GAME	MOST GROSS YARDS PASSING ALLOWED GAME
MOST NET YARDS PASSING ALLOWED GAME		11/18/12 at Houston52
11/19/12 at Houston 50/	125, 9/3/95 Jaguars (45), vs. Houston (80)	11/4/07 at New Orleans
11/18/12 at Houston	145, 12/26/04 Jaguars (31), vs. Houston (114)	9/25/00 at Indianapolis
9/25/00 at Indianapolis	176, 10/8/06 Jaguars (131), New York Jets (45)	11/17/13 vs. Arizona41
11/4/07 at New Orleans		12/27/15 at New Orleans
16/6//13 dt New Unedis402		, , 1

	PASSING	
FEWEST GROSS YARDS PASSING ALLOWED SEASON	MOST PASS COMPLETIONS GAME	MOST INTERCEPTIONS THROWN SEASON
2005	10/20/96 at St. Louis	201321
1999	10/10/06 at Sam Diego	201021
2006	10/27/16 at Tennessee	199620
		201518
FEWEST GROSS YARDS PASSING ALLOWED GAME	FEWEST PASS COMPLETIONS SEASON	201418
12/3/00 vs. Cleveland	FEWEST PASS COMPLETIONS SEASON	MOST INTERCEPTIONS THROWN GAME
10/8/06 vs. New York Jets	2011240	
12/7/03 vs. Houston	2006	10/20/96 at Tennessee
	2002	9/18/11 at New York Jets
		11/21/10 vs. Cleveland
MOST PASSING ATTEMPTS SEASON	FEWEST PASS COMPLETIONS GAME	9/19/10 at San Diego
2016	10/13/02 at Tennessee7	12/17/95 at Detroit
2005	10/28/07 at Tampa Bay7	12/17/95 at Detioit
2013592	3 times, last: 10/8/17 at Pittsburgh8	FEMILES INTERCEPTIONS THROWN CEACON
2012586		FEWEST INTERCEPTIONS THROWN SEASON
	MOST PASS COMPLETIONS, OPPONENT SEASON	2005
MOST PASSING ATTEMPTS GAME		2007
	2015	2002
11/6/16 at Kansas City 54	2014	1997
10/10/04 at San Diego	2013	
10/18/15 vs. Houston	2001	FEWEST INTERCEPTIONS THROWN GAME
10/20/96 at St. Louis	MOST PASS COMPLETIONS, OPPONENT GAME	162 times, last: 12/18/17 vs. Houston
FEWEST PASSING ATTEMPTS SEASON		
	11/18/12 at Houston	MOST INTERCEPTIONS THROWN, OPPONENT SEASON
2006446	11/4/07 at New Orleans	
2002462	10/31/10 at Dallas	20172
1998463	5 times, last: 10/1/17 at New York Jets	20132
		20102
FEWEST PASSING ATTEMPTS GAME	FEWEST PASS COMPLETIONS, OPPONENT SEASON	1996
	2000	2014
10/13/02 at Tennessee	2005	
12/10/06 vs. Indianapolis	2017	MOST INTERCEPTIONS THROWN, OPPONENT GAMI
12/8/02 vs. Cleveland	2017209	10/8/17 at Pittsburgh
	FEWERT DACK COMPLETIONS OPPONENT CAME	10/31/10 at Dallas
MOST PASSING ATTEMPTS, OPPONENT SEASON	FEWEST PASS COMPLETIONS, OPPONENT GAME	19 times, last: 12/10/17 vs. Seattle
2015	1/3/10 at Cleveland7	
1998	12/3/00 vs. Cleveland	FEWERT INTERCEPTIONS TUROWN OPPONENT CEACO
2013	11/17/96 at Pittsburgh7	FEWEST INTERCEPTIONS THROWN, OPPONENT SEASO
2001	12/18/05 vs. San Francisco	2014
	12/17/06 at Tennessee 8	2016
MOST PASSING ATTEMPTS, OPPONENT GAME	, , ,	2015
MOST PASSING ATTEMPTS, OFFUNENT GAME	MOST TOUCHDOWN PASSES SEASON	2013
12/5/13 vs. Houston		
10/8/17 at Pittsburgh 55	201535	MOST TIMES SACKED SEASON
11/18/12 at Houston 55	2007	
11/10/02 vs. Washington51	2010	2014
	199824	20016
FEWEST PASSING ATTEMPTS, OPPONENT SEASON		19955
	MOST TOUCHDOWN PASSES GAME	20155
2000458	12/6/15 at lennessee 5	
2008465	8 times lacte 0/2//17 vs Raltimore /	MOST TIMES SACKED GAME
2005482		0/1//1/ at Washington
	MOST TOUCHDOWN PASSES, OPPONENT SEASON	9/14/14 at Washington
FEWEST PASSING ATTEMPTS, OPPONENT GAME	PIOST TOOCHDOWN PASSES, OFF ONE IN SEASON	12/16/01 at Cleveland
	201529	12/9/01 at Cincinnati
1/3/10 at Cleveland	LU1J	10 times, last: 11/30/14 vs. New York Giants
12/17/06 at Tennessee		10 times, water 11/30/17 va. New TOTA CIGHES
3 times, last: 10/1/00 vs. Pittsburgh 16	200728	MOST TIMES SACKED, OPPONENT SEASON
MOST PASS COMPLETIONS SEASON	MOST TOUCHDOWN PASSES, OPPONENT GAME	1999
	·	2017
2016	1L/L0/JJ at 1cillicide	1997
2015	3/ 10/ 00 at battimore	2005
1996355	<sup>3</sup> 11/18/12 at Houston5	

	PASSING	
MOST TIMES SACKED, OPPONENT GAME	FEWEST TIMES SACKED, OPPONENT SEASON	${\tt MOST\ CONSECUTIVE\ GAMES\ WITH\ A\ PASSING\ TD,\ OPPONENT}$
9/10/17 at Houston	2009	9/8/96 vs. Houston - 12/22/96 vs. Seattle 15
10/22/17 at Indianapolis	1995	9/20/98 vs. Baltimore - 12/20/98 at Minnesota 13
11/7/99 at Atlanta9	2012	12/16/07 at Pittsburgh - 11/16/08 vs. Tennessee 13
9/16/07 vs. Atlanta		
11/9/08 at Detroit	FEWEST TIMES SACKED, OPPONENT GAME	${\it MOST300-YARDPASSINGGAMESBYANINDIVIDUAL-SEASON}$
FEWEST TIMES SACKED SEASON	62 times, last: 11/12/17 vs. Los Angeles Chargers0	2015
0047		2016
2017	MOST CONSECUTIVE GAMES WITH A PASSING TD	4
2006	0/40/45	MOCT 200 VARD DACCTAIC CAMES BY AN INDIVIDUAL
2007	9/13/15 vs. Carolina - 12/27/15 at New Orleans 15	MOST 300-YARD PASSING GAMES BY AN INDIVIDUAL, OPPONENT — SEASON
2007	9/10/95 at Cincinnati - 12/10/95 vs. Indianapolis 13	
	10/22/00 at Washington - 9/9/01 vs. Pittsburgh 10	20155
FEWEST TIMES SACKED GAME	10/28/07 at Tampa Bay - 12/30/07 at Houston 10	20105
FEWEST TIMES SACKED GAME		20134
26 times, last: 12/10/17 vs. Seattle0		
	DUGUING	
	RUSHING	
MOST RUSHING YARDS SEASON	FEWEST RUSHING YARDS ALLOWED GAME	FEWEST RUSHING ATTEMPTS SEASON
2006	10/7/07 at Kansas City10	2015
2010	11/20/16 at Detroit	2012
2007	11/17/13 vs. Arizona	2001
	11/20/06 vs. New York Giants	2013
MOST DUSUING VADDS CAME	9/18/06 vs. Pittsburgh	2013
MOST RUSHING YARDS GAME	9/ 10/00 vs. 1 lttsburgi120	
12/10/06 vs. Indianapolis375	MOST RUSHING YARDS, BOTH TEAMS SEASON	FEWEST RUSHING ATTEMPTS GAME
12/5/10 at Tennessee	MOST ROSHING TARDS, BOTH TEAMS SEASON	9/14/14 at Washington10
10/14/07 vs. Houston244	2010	9/22/96 at New England (OT)11
12/3/00 vs. Cleveland244	2002	10/26/03 vs. Tennessee
	2017	10/2/05 vs. Denver
FEWEST RUSHING YARDS SEASON	1998	10/ 2/ 03 73. DETTERMINE
TEWEST ROSHING TARDS SEASON	·	MOST RUSHING ATTEMPTS, OPPONENT SEASON
2013	MOST RUSHING YARDS, BOTH TEAMS GAME	MOST ROSHING ATTEMPTS, OFF ONEMT SEASON
2012	MOST ROSHING MRDS, DOTH TEAMS GAME	2012545
2015	11/1/09, Jaguars (217), at Tennessee (305)522	2013507
2001	10/1/17, Jaguars (175), at New York Jets (256)431	1995504
	10/30/05, Jaguars (221), at St. Louis (200)421	2002487
FEWEST RUSHING YARDS GAME	12/10/06, Jaguars (375) vs. Indianapolis (34)409	
10/2/05 vs. Denver	FEWEST RUSHING YARDS, BOTH TEAMS SEASON	MOST RUSHING ATTEMPTS, OPPONENT GAME
9/14/14 at Washington25	TEWEST ROSHING TARDS, BOTH TEAMS SEASON	1/3/10 at Cleveland49
10/1/00 vs. Pittsburgh	2015	11/1/09 at Tennessee
9/29/96 at New England (OT)29	2001	9/9/07 vs. Tennessee
	2016	9/ 9/ 07 V3. Territessee
MOST RUSHING YARDS ALLOWED SEASON	2013	FEWEST RUSHING ATTEMPTS, OPPONENT SEASON
2012	EEWEST DISCUING VADDS DOTH TEAMS CAME	1999
2013	FEWEST RUSHING YARDS, BOTH TEAMS GAME	2007
2002	11/17/13, Jaguars (32), vs. Arizona (14)46	2010
2014	12/3/01, Jaguars (62), vs. Green Bay (37)99	2010410
	11/20/05, Jaguars (49), at Tennessee (63)112	FEWEST RUSHING ATTEMPTS, OPPONENT GAME
MOST RUSHING YARDS ALLOWED GAME	12/9/01, Jaguars (62), at Cincinnati (60)	10/7/07 at Kansas City
11/1/09 at Tennessee	MOCT DISCUTAGE ATTEMPTS COLOCIO	10/7/07 at Ransas City
9/9/07 vs. Tennessee	MOST RUSHING ATTEMPTS SEASON	11/7/99 at Atlanta
10/1/17 at New York Jets	2017527	
11/12/95 vs. Seattle	2007	10/5/03 vs. San Diego
11/ 12/ 37 vs. Jeaule240	1999	9/11/11 vs. Tennessee
	2006	
FEWEST RUSHING YARDS ALLOWED SEASON		HIGHEST RUSHING AVERAGE SEASON
2003	MOST RUSHING ATTEMPTS GAME	2006
1999	12/5/10 at Tennessee 53	20104.68

	RUSHING	
HIGHEST RUSHING AVERAGE GAME	MOST TOUCHDOWNS SCORED RUSHING, OPPONENT - GAME	HIGHEST RUSHING AVERAGE, OPPONENT SEASO
11/1/09, 16 attempts, 217 yards	9/28/15 at New England 4	20104.6
10/14/07, 26 attempts, 244 yards	10/27/13 vs. San Francisco 4	1998
12/10/06, 43 attempts, 375 yards8.93	11/12/95 vs. Seattle	20174.3
	11/4/12 vs. Detroit	20024.2
LOWEST RUSHING AVERAGE SEASON	13 times, last: 9/17/17 vs. Tennessee	
2013	MOST 100-YARD RUSHING GAMES, INDIVIDUAL - SEASON	HIGHEST RUSHING AVERAGE, OPPONENT GAM
1997	92000	9/15/13 at Oakland, 34 attempts, 226 yards6.6
1996	8	10/6/02 vs. Philadelphia, 30 attempts. 199 yards6.6
2012	72003, 2006, 2007, 2010	12/23/07 vs. Oakland, 17 attempts, 111 yards6.5
LOWEST RUSHING AVG., OPPONENT - GAME	MOST 100-YARD RUSHING GAMES, OPPONENT - SEASON	10/7/12 vs. Chicago, 33 attempts, 214 yards
11/17/13 vs. Arizona	61998	LOWEST RUSHING AVERAGE, OPPONENT SEASO
11/20/16 at Detroit	52002, 2010	2003
10/7/07 at K.C1.00	MOST CONSECUTIVE GAMES WITH A RUSHING TD	2001
11/8/15 at N.Y. Jets1.00		2006
MOST TOUCHDOWNS SCORED RUSHING - SEASON	11/21/99 vs. N.O 9/3/00 at CLE	LOWEST RUSHING AVERAGE GAME
23	9/8/02 vs. IND - 10/27/02 vs. HOU	10/2/05 vs. Denver, 11 attempts, 12 yards
201997, 1999	11/11/07 at TEN - 12/23/07 vs. OAK	9/22/97 vs. Pittsburgh, 26 attempts, 40 yards 1.5
191998, 2002, 2009	MOST CONSECUTIVE GAMES WITH A RUSHING TD, OPPONENT	11/20/05 at Tennessee, 30 attempts, 49 yards
MOST TOUCHDOWNS SCORED RUSHING, OPPONENT - SEASON	10/28/01 at BAL - 12/9/01 at CIN	
202013	11/17/02 vs. WAS - 12/29/02 at IND7	
192010, 2012 171995		
	RECEPTIONS	
	KLOLI HUNG	SU.
MOST RECEPTIONS - SEASON	FEWEST RECEPTIONS - GAME	MOST RECEIVING YARDS, OPPONENT - GAME
2016369	10/13/02 at Tennessee	11/18/12 at Houston527
2015355	10/28/07 at Tampa Bay 7	11 // /07 at Naw Orleans //E
		11/4/07 at New Orleans
1996	10/8/17 at Pittsburgh 8	9/25/00 at Indianapolis440
2013349	10/8/17 at Pittsburgh       8         12/10/06 vs. Indianapolis       8	, ,
2013	10/8/17 at Pittsburgh       8         12/10/06 vs. Indianapolis       8         9/19/04 vs. Denver       8	9/25/00 at Indianapolis       .440         11/17/13 vs. Arizona       .419         9/21/14 vs. Indianapolis       .390
2013	10/8/17 at Pittsburgh       8         12/10/06 vs. Indianapolis       8         9/19/04 vs. Denver       8         FEWEST RECEPTIONS, OPPONENT - SEASON	9/25/00 at Indianapolis
2013	10/8/17 at Pittsburgh	9/25/00 at Indianapolis
2013	10/8/17 at Pittsburgh	9/25/00 at Indianapolis
2013	10/8/17 at Pittsburgh	9/25/00 at Indianapolis
2013	10/8/17 at Pittsburgh	9/25/00 at Indianapolis
2013	10/8/17 at Pittsburgh 8 12/10/06 vs. Indianapolis 8 9/19/04 vs. Denver 8  FEWEST RECEPTIONS, OPPONENT - SEASON 2000 258 2005 285 1996, 1999 291  FEWEST RECEPTIONS, OPPONENT - GAME	9/25/00 at Indianapolis
2013	10/8/17 at Pittsburgh 8 12/10/06 vs. Indianapolis 8 9/19/04 vs. Denver 8  FEWEST RECEPTIONS, OPPONENT - SEASON  2000 258 2005 285 1996, 1999 291  FEWEST RECEPTIONS, OPPONENT - GAME  11/17/96 at Pittsburgh 7 12/3/00 vs. Cleveland 7	9/25/00 at Indianapolis
2013	10/8/17 at Pittsburgh 8 12/10/06 vs. Indianapolis 8 9/19/04 vs. Denver 8  FEWEST RECEPTIONS, OPPONENT - SEASON  2000 258 2005 285 1996, 1999 291  FEWEST RECEPTIONS, OPPONENT - GAME  11/17/96 at Pittsburgh 7 12/3/00 vs. Cleveland 7 1/3/10 at Cleveland 7	9/25/00 at Indianapolis
2013	10/8/17 at Pittsburgh 8 12/10/06 vs. Indianapolis 8 9/19/04 vs. Denver 8  FEWEST RECEPTIONS, OPPONENT - SEASON  2000 258 2005 285 1996, 1999 291  FEWEST RECEPTIONS, OPPONENT - GAME  11/17/96 at Pittsburgh 7 12/3/00 vs. Cleveland 7 1/3/10 at Cleveland 7 12/18/05 vs. San Francisco 8	9/25/00 at Indianapolis
2013	10/8/17 at Pittsburgh 8 12/10/06 vs. Indianapolis 8 9/19/04 vs. Denver 8  FEWEST RECEPTIONS, OPPONENT - SEASON  2000 258 2005 285 1996, 1999 291  FEWEST RECEPTIONS, OPPONENT - GAME  11/17/96 at Pittsburgh 7 12/3/00 vs. Cleveland 7 1/3/10 at Cleveland 7	9/25/00 at Indianapolis
2013	10/8/17 at Pittsburgh 8 12/10/06 vs. Indianapolis 8 9/19/04 vs. Denver 8  FEWEST RECEPTIONS, OPPONENT - SEASON  2000 258 2005 285 1996, 1999 291  FEWEST RECEPTIONS, OPPONENT - GAME  11/17/96 at Pittsburgh 7 12/3/00 vs. Cleveland 7 1/3/10 at Cleveland 7 12/18/05 vs. San Francisco 8	9/25/00 at Indianapolis
2013	10/8/17 at Pittsburgh 8 12/10/06 vs. Indianapolis 8 9/19/04 vs. Denver 8  FEWEST RECEPTIONS, OPPONENT - SEASON  2000 258 2005 285 1996, 1999 291  FEWEST RECEPTIONS, OPPONENT - GAME  11/17/96 at Pittsburgh 7 12/3/00 vs. Cleveland 7 12/3/10 at Cleveland 7 12/18/05 vs. San Francisco 8 12/17/06 at Tennessee 8	9/25/00 at Indianapolis
2013	10/8/17 at Pittsburgh 8 12/10/06 vs. Indianapolis 8 9/19/04 vs. Denver 8  FEWEST RECEPTIONS, OPPONENT - SEASON  2000 258 2005 285 1996, 1999 291  FEWEST RECEPTIONS, OPPONENT - GAME  11/17/96 at Pittsburgh 7 12/3/00 vs. Cleveland 7 12/3/10 at Cleveland 7 12/18/05 vs. San Francisco 8 12/17/06 at Tennessee 8	9/25/00 at Indianapolis
2013	10/8/17 at Pittsburgh 8 12/10/06 vs. Indianapolis 8 9/19/04 vs. Denver 8  FEWEST RECEPTIONS, OPPONENT - SEASON  2000 258 2005 285 1996, 1999 291  FEWEST RECEPTIONS, OPPONENT - GAME  11/17/96 at Pittsburgh 7 12/3/00 vs. Cleveland 7 12/3/10 at Cleveland 7 12/18/05 vs. San Francisco 8 12/17/06 at Tennessee 8  MOST RECEIVING YARDS - SEASON  2015 4,428 1996 4,367 2000 3,947	9/25/00 at Indianapolis
2013	10/8/17 at Pittsburgh 8 12/10/06 vs. Indianapolis 8 9/19/04 vs. Denver 8  FEWEST RECEPTIONS, OPPONENT - SEASON  2000 258 2005 285 1996, 1999 291  FEWEST RECEPTIONS, OPPONENT - GAME  11/17/96 at Pittsburgh 7 12/3/00 vs. Cleveland 7 12/18/05 vs. San Francisco 8 12/17/06 at Tennessee 8  MOST RECEIVING YARDS - SEASON  2015 4,428 1996 4,367	9/25/00 at Indianapolis
2013	10/8/17 at Pittsburgh 8 12/10/06 vs. Indianapolis 8 9/19/04 vs. Denver 8  FEWEST RECEPTIONS, OPPONENT - SEASON  2000 258 2005 285 1996, 1999 291  FEWEST RECEPTIONS, OPPONENT - GAME  11/17/96 at Pittsburgh 7 12/3/00 vs. Cleveland 7 1/3/10 at Cleveland 7 12/18/05 vs. San Francisco 8 12/17/06 at Tennessee 8  MOST RECEIVING YARDS - SEASON  2015 4,428 1996 4,367 2000 3,947 1997 3,922	9/25/00 at Indianapolis
2013	10/8/17 at Pittsburgh 8 12/10/06 vs. Indianapolis 8 9/19/04 vs. Denver 8  FEWEST RECEPTIONS, OPPONENT - SEASON  2000 258 2005 285 1996, 1999 291  FEWEST RECEPTIONS, OPPONENT - GAME  11/17/96 at Pittsburgh 7 12/3/00 vs. Cleveland 7 12/3/10 at Cleveland 7 12/18/05 vs. San Francisco 8 12/17/06 at Tennessee 8  MOST RECEIVING YARDS - SEASON  2015 4,428 1996 4,367 2000 3,947 1997 3,922	9/25/00 at Indianapolis
2013	10/8/17 at Pittsburgh 8 12/10/06 vs. Indianapolis 8 9/19/04 vs. Denver 8  FEWEST RECEPTIONS, OPPONENT - SEASON  2000 258 2005 285 1996, 1999 291  FEWEST RECEPTIONS, OPPONENT - GAME  11/17/96 at Pittsburgh 7 12/3/00 vs. Cleveland 7 12/3/10 at Cleveland 7 12/18/05 vs. San Francisco 8 12/17/06 at Tennessee 8  MOST RECEIVING YARDS - SEASON  2015 4,428 1996 4,367 2000 3,947 1997 3,922  MOST RECEIVING YARDS - GAME  9/22/96 at New England (0T) 432	9/25/00 at Indianapolis
2013	10/8/17 at Pittsburgh 8 12/10/06 vs. Indianapolis 8 9/19/04 vs. Denver 8  FEWEST RECEPTIONS, OPPONENT - SEASON  2000 258 2005 285 1996, 1999 291  FEWEST RECEPTIONS, OPPONENT - GAME  11/17/96 at Pittsburgh 7 12/3/00 vs. Cleveland 7 12/18/05 vs. San Francisco 8 12/17/06 at Tennessee 8  MOST RECEIVING YARDS - SEASON  2015 4,428 1996 4,367 2000 3,947 1997 3,922  MOST RECEIVING YARDS - GAME  9/22/96 at New England (0T) 432 10/20/96 at St. Louis 421	9/25/00 at Indianapolis
2013	10/8/17 at Pittsburgh 8 12/10/06 vs. Indianapolis 8 9/19/04 vs. Denver 8  FEWEST RECEPTIONS, OPPONENT - SEASON  2000 258 2005 285 1996, 1999 291  FEWEST RECEPTIONS, OPPONENT - GAME  11/17/96 at Pittsburgh 7 12/3/00 vs. Cleveland 7 12/3/10 at Cleveland 7 12/18/05 vs. San Francisco 8 12/17/06 at Tennessee 8  MOST RECEIVING YARDS - SEASON  2015 4,428 1996 4,367 2000 3,947 1997 3,922  MOST RECEIVING YARDS - GAME  9/22/96 at New England (OT) 432 10/20/96 at St. Louis 421 9/10/00 at Baltimore 386	9/25/00 at Indianapolis
2013	10/8/17 at Pittsburgh 8 12/10/06 vs. Indianapolis 8 9/19/04 vs. Denver 8  FEWEST RECEPTIONS, OPPONENT - SEASON  2000 258 2005 285 1996, 1999 291  FEWEST RECEPTIONS, OPPONENT - GAME  11/17/96 at Pittsburgh 7 12/3/00 vs. Cleveland 7 12/18/05 vs. San Francisco 8 12/17/06 at Tennessee 8  MOST RECEIVING YARDS - SEASON  2015 4,428 1996 4,367 2000 3,947 1997 3,922  MOST RECEIVING YARDS - GAME  9/22/96 at New England (0T) 432 10/20/96 at St. Louis 421 9/10/00 at Baltimore 386  MOST RECEIVING YARDS, OPPONENT - SEASON	9/25/00 at Indianapolis
2013	10/8/17 at Pittsburgh 8 12/10/06 vs. Indianapolis 8 9/19/04 vs. Denver 8  FEWEST RECEPTIONS, OPPONENT - SEASON  2000 258 2005 285 1996, 1999 291  FEWEST RECEPTIONS, OPPONENT - GAME  11/17/96 at Pittsburgh 7 12/3/00 vs. Cleveland 7 12/3/10 at Cleveland 7 12/18/05 vs. San Francisco 8 12/17/06 at Tennessee 8  MOST RECEIVING YARDS - SEASON  2015 4,428 1996 4,367 2000 3,947 1997 3,922  MOST RECEIVING YARDS - GAME  9/22/96 at New England (OT) 432 10/20/96 at St. Louis 421 9/10/00 at Baltimore 386  MOST RECEIVING YARDS, OPPONENT - SEASON  2015 386  MOST RECEIVING YARDS, OPPONENT - SEASON	9/25/00 at Indianapolis
2013	10/8/17 at Pittsburgh 8 12/10/06 vs. Indianapolis 8 9/19/04 vs. Denver 8  FEWEST RECEPTIONS, OPPONENT - SEASON  2000 258 2005 285 1996, 1999 291  FEWEST RECEPTIONS, OPPONENT - GAME  11/17/96 at Pittsburgh 7 12/3/00 vs. Cleveland 7 12/18/05 vs. San Francisco 8 12/17/06 at Tennessee 8  MOST RECEIVING YARDS - SEASON  2015 4,428 1996 4,367 2000 3,947 1997 3,922  MOST RECEIVING YARDS - GAME  9/22/96 at New England (0T) 432 10/20/96 at St. Louis 421 9/10/00 at Baltimore 386  MOST RECEIVING YARDS, OPPONENT - SEASON	9/25/00 at Indianapolis

	RECEPTIONS	
MOST RECEIVING TOUCHDOWNS - GAME	MOST RECEIVING TOUCHDOWNS, OPPONENT - GAME	HIGHEST RECEIVING AVERAGE, OPPONENT - SEASON
12/6/15 at Tennessee	12/26/99 at Tennessee	2000
MOST RECEIVING TOUCHDOWNS, OPPONENT - SEASON	9/22/13 at Seattle	HIGHEST RECEIVING AVERAGE, OPPONENT - GAME
2013, 2015       29         1995, 2009, 2010       28         2008       25	HIGHEST RECEIVING AVERAGE - SEASON  1997, 2015	11/16/97 vs. Tennessee
MOST RECEIVING TOUCHDOWNS, OPPONENT - GAME	HIGHEST RECEIVING AVERAGE - GAME	MOST 100-YARD RECEIVING GAMES BY AN INDIVIDUAL - SEASON
12/26/99 at Tennessee       5         9/10/00 at Baltimore       5         11/18/12 at Houston       5         9/22/13 at Seattle       5	11/9/97 vs. Kansas City       22.1         11/18/12 at Houston       21.0         12/28/98 vs. Pittsburgh       19.2	1999, 2000
	PUNTING	
MOST PUNTS - SEASON	MOST PUNTS, OPPONENT - SEASON	MOST PUNTS, BOTH TEAMS - GAME
2011	2017       100         1999       96         2006, 2000       90	9/8/13 (Jax: 11, K.C.: 10)
2012	MOST PUNTS, OPPONENT - GAME	FEWEST PUNTS, BOTH TEAMS - SEASON
MOST PUNTS - GAME         9/8/13 vs. Kansas City	12/3/00 vs. Cleveland       12         12/17/17 vs. Houston       11         12/4/16       11         Five times, last: 11/12/17 vs. LAC       10	2007 (Jax: 54, Opp.: 66)
10 times, last: 11/19/17 at Oakland	FEWEST PUNTS, OPPONENT - GAME	10/15/95 (Jax: 1, Chi: 1)
FEWEST PUNTS - SEASON  2007	9/28/15 at New England	10/14/07 (Jax: 0, Hou: 2)       2         12/2/07 (Jax: 0, Ind: 2)       2         9/19/10 (Jax: 0, S.D.: 2)       2
1997	9/28/15 at New England	HIGHEST PUNTING AVERAGE - SEASON
FEWEST PUNTS - GAME 10/20/96 at St. Louis	Eight times, last: 12/11/16 vs. Minnesota1	2012
10/14/07 vs. Houston       0         12/2/07 at Indianapolis       0         9/19/10 at San Diego       0         10/10/10 at Buffalo       0	MOST PUNTING YARDS, OPPONENT - SEASON 2017	2014
MOST PUNTING YARDS - SEASON	MOST PUNTING YARDS, OPPONENT - GAME	2012
2014	12/17/17 vs. Houston	2014
20114,147		HIGHEST PUNTING AVERAGE - GAME
FEWEST PUNTING YARDS - GAME           10/10/10 at Buffalo         0           9/19/10 at San Diego         0           12/2/07 at Indianapolis         0	FEWEST PUNTING YARDS, OPPONENT - SEASON           2002	9/11/16 vs. Green Bay       62.5         9/21/08 vs. Indianapolis       60.0         12/23/12 vs. New England       56.3         10/19/97 at Dallas       53.8
10/14/07 vs. Houston 0	FEWEST PUNTING YARDS, OPPONENT - GAME	HIGHEST PUNTING AVERAGE, OPPONENT - SEASON
10/20/96 at St. Louis0	12/17/95 at Detroit	9/11/16 vs. Green Bay
	2017 (Jax: 88, Opp: 100)       188         2011 (Jax: 99, Opp.: 89)       188         1999 (Jax: 78, Opp.: 96)       174         2013 (Jax: 95, Opp.: 76)       171	10/19/97 at Dallas
		10/ L3/ 10 VS. Variana

	PUNT AND KICKOFF RETURNS	
MOST KICKOFF RETURNS - SEASON	HIGHEST KICKOFF RETURN AVERAGE - GAME	MOST PUNT RETURN YARDS - SEASON
2010	11/4/07 at New Orleans	1998581
1995, 2008	10/10/10 at Buffalo36.3	1999
1996, 2003	11/17/14 vs. Arizona36.0	2005415
MOST KICKOFF RETURNS - GAME	MOST KICKOFF RETURNS, OPPONENT - GAME	HIGHEST PUNT RETURN AVERAGE - SEASON
12/17/95 at Detroit9		199812.9
12/1/02 vs. Pittsburgh 8	9/10/00 at Baltimore	199711.4
11/12/95 vs. Seattle	12/3/00 vs. Cleveland	200211.1
MOST KICKOFF RETURN YARDS - SEASON	10/10/10 at Buffalo	200311.1
2010	MOST KICKOFF RETURN YARDS, OPPONENT - SEASON	HIGHEST PUNT RETURN AVERAGE - GAME
2008		12/19/10 at Indianapolis24.8
1995	1,858	9/24/95 vs. Green Bay20.5
MOST KICKOFF RETURN YARDS - GAME	1997	10/6/96 at New Orleans17.5
	MOST KICKOFF RETURN YARDS, OPPONENT - GAME	MOST PUNT RETURNS, OPPONENT - SEASON
10/25/98 at Denver       223         12/17/95 at Detroit       209	12/30/07 at Houston234	201452
12/26/99 at Tennessee	12/10/00 vs. Arizona213	2011
12/20/33 at lennessee130	10/10/10 at Buffalo201	2013
HIGHEST KICKOFF RETURN AVERAGE - SEASON	MOST TOUCHDOWNS, KICKOFF RETURN, OPPONENT - GAME	
201325.9		MOST PUNT RETURNS, OPPONENT - GAME
200523.9	12/30/07 at Houston	11/27/11 vs. Houston
201023.8	12/10/95 vs. Indianapolis	9/8/13 vs. Kansas City7
	9/6/98 at Chicago	9/14/14 at Washington
MOST TOUCHDOWNS, KICKOFF RETURN - GAME	12/23/00 at N.Y. Giants	MOST BUILT BETURN VARRS ORBONENT STASON
12/3/95 at Denver	12/17/09 at Indianapolis	MOST PUNT RETURN YARDS, OPPONENT - SEASON
12/7/97 vs. New England	10/15/17 vs. L.A. Rams	2012495
12/26/99 at Tennessee	· ·	2000478
11/18/01 at Pittsburgh1	MOST PUNT RETURNS - SEASON	2014464
11/27/05 at Arizona 1	200553	MAGE BUILD DEFUENCE ARROUNDS CAME
12/10/06 vs. Indianapolis	2000	MOST PUNT RETURN YARDS, OPPONENT - GAME
11/4/07 at New Orleans	1998	11/14/04 vs. Detroit199
12/18/16 at Houston	2006	12/30/12 at Tennessee
MOST KICKOFF RETURNS, OPPONENT - SEASON	199945	11/26/06 at Buffalo104
	MOST PUNT RETURNS - GAME	HIGHEST PUNT RETURN AVG., OPPONENT - SEASON
1997		
1998	11/12/17 vs. L.A. Chargers7	2000
2000	12/26/10 vs. Washington	2006
MOST KICKOFF RETURNS, OPPONENT - GAME	12/18/05 vs. San Francisco	200011.0
·	12/13/05 vs. Baltimore	HIGHEST PUNT RETURN AVG., OPPONENT - GAME
1997	12/3/00 vs. cleveland	11/14/04 vs. Detroit
1998		10/16/05 at Pittsburgh
2000		9/23/01 vs. Tennessee
		5/15/01 v3. remessee
	INTERCEPTIONS	
	INTERCEPTIONS	
MOST INTERCEPTIONS - SEASON	MOST INTERCEPTIONS, OPPONENT - GAME	MOST INTERCEPTION RETURN YARDS - GAME
201721	10/20/96 at St. Louis5	11/5/06 vs. Tennessee110
2006, 2007	9/18/11 at N.Y. Jets	10/8/17 at Pittsburgh103
1999, 2005	11/21/10 vs. Cleveland	9/12/99 vs. San Francisco
MOST INTERCEPTIONS - GAME	9/19/10 at San Diego	MOST INTERCEPTION RETURN YARDS, OPPONENT - SEASON
10/8/17 at Pittsburgh5	11/12/00 vs. Houston 4 12/17/95 at Detroit	2012400
10/31/10 at Dallas		1996
20 times, last: 10/19/14 vs. Cleveland	MOST INTERCEPTION RETURN YARDS - SEASON	2013355
MOST INTERCEPTIONS, OPPONENT - SEASON	1999330 2017294	MOST INTERCEPTION RETURN YARDS, OPPONENT - GAME
2010, 201321		10/20/96 at St. Louis
1996		10/20/90 at 3t. Louis
2014, 2015		12/30/12 at Tennessee142



# INTERCEPTIONS



MOST INTERCEPTIONS RETURNED FOR A TD	- SEASON
1999 2005, 2007, 2008, 2017	
MOST INTERCEPTIONS RETURNED FOR A TI	D - GAME
10/8/17 at Pittsburgh	

MOST INTERCEPTIONS RETURNED FOR A TD, OPPONEN	T - SEASON
2012	5
2014, 2015	4
MOST INTERCEPTIONS RETURNED FOR A TD, OPPONEN	T - GAME
10/26/14 vs. Miami	2
12/30/12 at Tennessee	2
10/7/12 at Chicago	2
12/17/06 at Tennessee	
11/22/98 at Pittsburgh	
29 times, last: 12/4/16 vs. Denver	1



# SACKS



MOST SACKS SEASON	
	5
MOST SACKS - GAME	
10/22/17 at Indianapolis	)
MOST SACKS OPPONENT - SEASON	
2014	3

MOST SACKS, OPPONENT	' - GAME
9/14/14 at Washington	8
12/14/14 at Baltimore	8
MOST SACK YARDS - SE	
1999 2017 1997	356
MOST SACK YARDS - G	AME
10/22/17 at Indianapolis 11/7/99 at Atlanta	

MOST SACK YARDS, OPPONENT - SE	ASON .
2012 1996	
2013	35
MOST SACK YARDS, OPPONENT - G	AME
MUSI SACK TARDS, OPPUNENT - G	AME
10/25/98 at Denver	7
·	7

# E S

# **PENALTIES**



MOST PENALTIES - SEASON	
2016     129       1996     129	
MOST PENALTIES - GAME	
9/22/96 at New England (0T)       1         10/13/96 at N.Y. Jets       1         10/2/05 vs. Denver       1	
FEWEST PENALTIES - SEASON	
2009     70       2014     73       2007     76	
FEWEST PENALTIES - GAME	
12/1/02 vs. Pittsburgh	
MOST YARDS PENALIZED - SEASON	
2016	
MOST YARDS PENALIZED - GAME	
9/22/96 at New England	

FEWEST YARDS PENALIZED -	SFASON
20092014	542
FEWEST YARDS PENALIZED -	GAME
12/1/02 vs. Pittsburgh 12/22/96 vs. Atlanta	
MOST PENALTIES, OPPONENT -	SEASON
2005 2004	
MOST PENALTIES, OPPONENT	- GAME
1/1/06 vs. Tennessee	14 14
FEWEST PENALTIES, OPPONENTS	- SEASON
2009 2006, 20082007	80

FEWEST PENALTIES, OPPONENTS -	GAME
11/19/17 at Cleveland	0 0
MOST YARDS PENALIZED, OPPONENT -	SEASON
2005	989
MOST YARDS PENALIZED, OPPONENT	- GAME
12/5/13 vs. Houston	149
FEWEST YARDS PENALIZED, OPPONENT	- SEASON
2009 2007	
FEWEST YARDS PENALIZED, OPPONENT	Γ - GAME
12/14/97 at Buffalo	0

	SERVICE	
SEASONS	GAMES PLAYED	CONSECUTIVE GAMES PLAYED
Brad Meester (2000-13)	Brad Meester (2000-13)209	Joe Zelenka (2001-08)128
Marcedes Lewis (2006-17)	Jimmy Smith (1995-2005)	Josh Scobee (2007-14)
Josh Scobee (2004-14)	Marcedes Lewis (2006-17)	Tyson Alualu (2010-15)
	Josh Scobee (2004-14)	Bryan Barker (1995-2000)
Fred Taylor (1998-2008)	Fred Taylor (1998-2008)140	Brad Meester (2000-05)
Jimmy Smith (1995-2005)	Rob Meier (2000-08)	Brad Meester (2008-13)
Rashean Mathis (2003-12)	Rashean Mathis (2003-12)	Jimmy Smith (1995-2000)
Rob Meier (2000-08)	Joe Zelenka (2001-08)	Marcus Stroud (2001-06)
Greg Jones (2004-12)9	Daryl Smith (2004-12)	John Henderson (2002-06)
Daryl Smith (2004-12)9	John Henderson (2002-09)	Mike Hollis (1995-2000)
David Garrard (2002-10)9	Joint Henderson (2002-09)124	Mike Hottis (1993-2000)
Maurice Williams (2001-09)9		
Paul Spicer (2000-08)9	GAMES STARTED	CONSECUTIVE GAMES STARTED
Donovin Darius (1998-2006)9	Brad Meester (2000-13)209	Brad Meester (Sept. 3, 2000-Dec. 4, 2005) 92
Mark Brunell (1995-2003)9	Marcedes Lewis (2006-17)	Brad Meester (Oct. 26, 2008-Dec. 22, 2013)
Maurice Jones-Drew (2006-13)8	Jimmy Smith (1995-2005)150	Rashean Mathis (Sept. 7, 2003-Nov. 25, 2007) 74
Vince Manuwai (2003-10)8	Fred Taylor (1998-2008)	Vince Manuwai (Nov. 30, 2003-Dec. 23, 2007) 68
John Henderson (2002-09)8	Rashean Mathis (2003-12)129	Marcus Stroud (Sept. 8, 2002-Oct. 1, 2006) 68
Joe Zelenka (2001-08)8	Daryl Smith (2004-12)124	Tyson Alualu (Sept. 12, 2011-Dec. 29, 2013) 64
Kyle Brady (1999-2006)8	John Henderson (2002-09)	Maurice Williams (Sept. 7, 2003-Dec. 31, 2006) 64
Tony Brackens (1996-2003)8	Mark Brunell (1995-2003)	Chris Naeole (Sept. 8, 2002-Dec. 24, 2005)
Tony Boselli (1995-2001)7	Donovin Darius (1998-2006)115	Uche Nwaneri (Oct. 4, 2009-Dec. 23, 2012)
Mike Hollis (1995-2001)7	Kyle Brady (1999-2006)110	Kevin Hardy (Dec. 21, 1997-Nov. 18, 2001) 58
	Ryte Blady (1999-2000)110	Reviii Haidy (Dec. 21, 1997-Nov. 16, 2001)
	SCORING	
S. A. A.		
POINTS	CONSECUTIVE GAMES SCORING	TOUCHDOWNS
Josh Scobee (2004-14)1,022	Mike Hollis (Dec. 24, 1995-Sept. 10, 2000) 67	Maurice Jones-Drew (2006-13)81
Mike Hollis (1995-2001)764	Josh Scobee (Jan. 2, 2005-Oct. 4, 2009)	Fred Taylor (1998-2008)70
Maurice Jones-Drew (2006-13)486	Josh Scobee (Oct. 18, 2009-Oct. 28, 2012) 50	Jimmy Smith (1995-2005)69
Fred Taylor (1998-2008)424	Jason Myers (Sept. 13, 2015-0ct. 15, 2017) 38	James Stewart (1995-99)
Jimmy Smith (1995-2005)418	Josh Scobee (Sept. 15, 2013-Dec. 28, 2014) 31	Marcedes Lewis (2006-17)
Jason Myers (2015-17)268	Mike Hollis (Oct. 16, 2000-Dec. 30, 2001)	Keenan McCardell (1996-2001)
James Stewart (1995-99)228	Seth Marler (Sept. 7, 2003-Dec. 28, 2003) 16	Allen Robinson (2014-17)
Marcedes Lewis (2006-17)200	Josh Scobee (Sept. 12-Dec. 19, 2004)	Allen Hurns (2014-17)
Keenan McCardell (1996-2001)190	Mike Hollis (Sept. 3-Dec. 10, 1995)	Stacey Mack (1999-2002)
Stacey Mack (1999-2002)120	JOSH LAMBO (Oct. 22 - Dec. 31, 2017)10	Reggie Williams (2004-08)
	Several players tied8	David Garrard (2002-10)
CONSECUTIVE GAMES SCORING TD	FIELD GOALS MADE	CONSECUTIVE FIELD GOALS MADE
Fred Taylor (Sept. 20-Nov. 22, 1998)8		3h Ch (N 07, 2014 N (, 2010)
Maurice Jones-Drew (Nov. 12-Dec. 31, 2006)8	Josh Scobee (2004-14)235	Josh Scobee (Nov. 27, 2011-Nov. 4, 2012)
Allen Hurns (Sept. 27-Nov. 15, 2015)7	Mike Hollis (1995-2001)175	Mike Hollis (Nov. 1, 1998-Sept. 19, 1999)
Fred Taylor (Nov. 12-Dec. 23, 2000)7	Jason Myers (2015-17) 64	Jason Myers (Nov. 15, 2015-Sept. 11, 2016)16
LEONARD FOURNETTE (Sept. 10-Oct. 15, 2017)6	Seth Marler (2003)	Mike Hollis (Oct. 12-Nov. 30, 1997)
Allen Robinson (Nov. 29-Dec. 27, 2015)5	JOSH LAMBO (2017)19	Josh Scobee (Sept. 11-Nov. 13, 2011)
Maurice Jones-Drew (Oct. 18-Nov. 22, 2009)5	John Carney (2007)9	
Maurice Jones-Drew (Nov. 4-Dec. 2, 2007)5	Tim Seder (2002)8	Josh Scobee (Dec. 23, 2012-Nov. 10, 2013)
Marcedes Lewis (Dec. 1-22, 2013)4	Danny Boyd (2002)	Josh Scobee (Sept. 12-Nov. 14, 2010)
Several players tied4	Hayden Epstein (2002)5	Mike Hollis (Sept. 3-Oct. 29, 2000)
	Steve Lindsey (1999-2000)5	
CONSECUTIVE GAMES SCORING FG	Richie Cunningham (2002)	LONGEST FIELD GOALS
Josh Scobee (Nov. 14, 2010-0ct. 24, 2011)	FIELD GOAL PERCENTAGE (MIN. 25 FGA)	Josh Scobee (Oct. 3, 2010 vs. Ind.)
Josh Scobee (Oct. 29, 2006-Dec. 16, 2007)		Jason Myers (Sept. 20, 2015 vs. Mia.) 58
JOSH LAMBO (Oct. 22 - Dec. 31, 2017)10	Jason Myers (2015-17)81.0	JOSH LAMBO (NOV. 5, 2017 VS. CIN.)56
Mike Hollis (Sept. 12-Nov. 21, 1999)	Josh Scobee (2004-14)80.8	Jason Myers (Dec. 24, 2016 vs. Ten.) 56
Josh Scobee (Nov. 24, 2013-Sept. 21, 2014)9	Mike Hollis (1995-2001)80.6	Josh Scobee (Dec. 15, 2013 vs. Buf.) 55
Josh Scobee (Sept. 15-Nov. 10, 2013)	Seth Marler (2003)60.6	Josh Scobee (Sept. 18, 2011 at NYJ) 55
Josh Scobee (Jan. 3-Oct. 24, 2010)		Jason Myers (Nov. 13, 2016 vs. Hou.)
Josh Scobee (Nov. 13, 2005-Jan. 1, 2006)	EXTRA POINTS MADE	Josh Scobee (Oct. 24, 2011 vs. Bal.) 54
Seth Marler (Sept. 7-Nov. 2, 2003)		
Mike Hollis (Dec. 24, 1995-Oct. 13, 1996)	Josh Scobee (2004-14)317	CONSECUTIVE EXTRA POINTS MADE
, , , , , , , , , , , , , , , , , , , ,	Mike Hollis (1995-2001)239	
EVED A DOINT DEDCENTAGE (MINI OF VO.)	Jason Myers (2015-17)	Mike Hollis (Oct. 22, 1995-Dec. 9, 2001)220
EXTRA-POINT PERCENTAGE (MIN. 25 XPA)	Seth Marler (2003)	Josh Scobee (Nov. 8, 2009-Jan. 1, 2012)
Seth Marler (2003)100.0	JOSH LAMBO (2017)22	Josh Scobee (Dec. 16, 2007-Nov. 1, 2009) 58
Mike Hollis (1995-2001)98.8	John Carney (2007)	Josh Scobee (Sept. 10, 2007-Nov. 1, 2009)
Josh Scobee (2004-14)98.4	Hayden Epstein (2002)	Josh Scobee (Sept. 16, 2006-Dec. 16, 2007)
Jason Myers (2015-17) 86.4	Tim Seder (2002) 11	39 Joseph 10, 2012-Dec. 22, 2013/

Danny Boyd (2002) ......7 Steve Lindsey (1999-2000)......5 Richie Cunningham (2002) ......2

Jason Myers (2015-17) ......86.4

Seth Marler (Sept. 7-Dec. 28, 2003)......30


**PASSING** 





# PASSING YARDS Mark Brunell (1995-2003) ...... 25,698 Steve Beuerlein (1995) ......952 Jonathan Quinn (1998-2001)......748

CONSECUTIVE PASS COMPLETIONS	
David Garrard (Nov. 14-21, 2010)  Byron Leftwich (Oct. 17-24, 2004)  Mark Brunell (Sept. 7, 2003 at Car.)	15
Mark Brunell (Oct. 6, 1996 at N.O.)	



# LONGEST PASS COMPLETIONS

BLAKE BORTLES (Dec. 27, 2015 at N.O.)	84t 80t 80t 79t 78t 75
AVG. GAIN PER ATTEMPT (MIN. 200 ATTEMP	TS)
Mark Brunell (1995-2003)  David Garrard (2002-10)  Quinn Gray (2005-07)  Byron Leftwich (2003-06)  BLAKE BORTLES (2014-17)  Steve Beuerlein (1995)	7.02 6.96 6.73 <b>6.70</b>

Jonathan Quinn (1998-2001)......5.98 Blaine Gabbert (2011-13)......5.61

PASS ATTEMPTS	
Mark Brunell (1995-2003)	3,616
David Garrard (2002-10)	2,281
BLAKE BORTLÈS (2014-17)	2,229
Byron Leftwich (2003-06)	
Chad Henne (2012-17)	891
Plaine Cabbort (2011 12)	777

Javiu Gairaiu (2002-10)	4,40
BLAKE BORTLÈS (2014-17)	2,22
Byron Leftwich (2003-06)	1,34
Chad Henne (2012-17)	89
Blaine Gabbert (2011-13)	
Quinn Gray (2005-07)	
Steve Beuerlein (1995)	14
Jonathan Quinn (1998-2001)	
Jay Fiedler (1999)	9
· , ,	

# TOUCHDOWN PASSES

Mark Brunell (1995-2003)	144
BLAKE BORTLES (2014-17)	
David Garrard (2002-10)	89
Byron Leftwich (2003-06)	51
Chad Henne (2012-17)	27
Blaine Gabbert (2011-13)	22
Quinn Gray (2005-07)	12
Jamie Martin (1998-2000)	4
Steve Beuerlein (1995)	
Jonathan Quinn (1998-2001)	3

## INTERCEPTIONS THROWN

Mark Brunell (1995-2003)	86
BLAKE BORTLES (2014-17)	64
David Garrard (2002-10)	54
Byron Leftwich (2003-06)	36
Chad Henne (2012-17)	
Blaine Gabbert (2011-13)	24
Steve Beuerlein (1995)	
Quinn Gray (2005-07)	5
Luke McCown (2009-11)	4
Jonathan Quinn (1998-2001)	4
	_

# INTERCEPTION % (MIN. 125 ATTEMPTS)

Pavid Garrard (2002-10)	2.37
Mark Brunell (1995-2003)	
Syron Leftwich (2003-06)	
Quinn Gray (2005-07)	
BLAKE BORTLES (2014-17)	
had Henne (2012-17)	2.92
Slaine Gabbert (2011-13)	3.09
, ,	

# LONGEST PASSING TOUCHDOWNS

BLAKE BORTLES (Dec. 27, 2015 at N.O.)	. 90
Byron Leftwich (Sept. 28, 2003 at Hou.)	. 84
Chad Henne (Nov. 18, 2012 at Hou.)	. 81
BLAKE BORTLES (Dec. 13, 2015 vs. Ind.)	. 80
Blaine Gabbert (Sept. 23, 2012 at Ind.)	. 80
Quinn Gray (Nov. 4, 2007 at N.O.)	. 80
Mark Brunell (Sept. 15, 2002 at K.C.)	. 79
Mark Brunell (Nov. 1, 1998 at Bal.)	. 78
BLAKE BORTLES (Dec. 10, 2017 vs. Seattle)	

# **300-YARD PASSING GAMES**

Mark Brunell (1995-2003)	22
BLAKE BORTLES (2014-17)	16
David Garrard (2002-10)	6
Chad Henne (2012-17)	5
Byron Leftwich (2003-06)	4
Quinn Gray (2003-07)	2

# **400-YARD PASSING GAMES**

ark	Brunell	(1995-2003)	

PASS	COL	ΜР	I FT	าก	NS
. , , , , ,	CO.				

Mark Brunell (1995-2003)	2,184
David Garrard (2002-10)	1,406
BLAKE BORTLÈS (2014-17)	
Byron Leftwich (2003-06)	
Cȟad Henne (2012-17)	
Blaine Gabbert (2011-13)	
Quinn Gray (2005-07)	
Steve Beuerlein (1995)	71
Jonathan Quinn (1998-2001)	
Jay Fiedler (1999)	61

# **CONSECUTIVE GAMES WITH TD PASS**

DI-I D	4.5
Blake Bortles (Sept. 13-Dec. 27, 2015)	It
Mark Brunell (Oct. 7, 2001-Sept. 15, 2002)	14
Byron Leftwich (Nov. 30, 2003-Oct. 24, 2004)	12
BLAKE BORTLES (Sept. 11-Nov. 27, 2016)	11
Mark Brunell (Oct. 22-Dec. 23, 2000)	9
David Garrard (Dec. 17, 2006-Oct. 14, 2007)	
Byron Leftwich (Sept. 25-Nov. 20, 2005)	8
Mark Brunell (Oct. 19-Dec. 7, 1997)	8
Mark Brunell (Sept. 17-Nov. 12, 1995)	
Two players tied	

## **CONSECUTIVE GAMES WITH NO INTS**

David Garrard (Sept. 9-Nov. 25, 200)	7) 8
David Garrard (Dec. 11, 2005-Nov. 5	, 2006) 6
Mark Brunell (Oct. 11-Nov. 14, 1999	) 5
Mark Brunell (Dec. 1, 1996-Sept. 22	, , 1997)5
Several players tied	

# **CONSECUTIVE PASSES WITH NO INTS**

David Garrard (Sept. 9-Nov. 25, 2007)	209
David Garrard (Dec. 4, 2005-Nov. 12, 2006)	
Mark Brunell (Nov. 24, 1996-Sept. 28, 1997)	
David Garrard (Nov. 22-Dec. 17, 2009)	
Mark Brunell (Oct. 3-Nov. 21, 1999)	

# PASSER RATING (MIN. 200 ATTEMPTS)

David Garrard (2002-10)	85.8
Mark Brunell (1995-2003)	85.4
BLAKE BORTLES (2014-17)	
Byron Leftwich (2003-06)	
Chad Henne (2012-17)	
Blaine Gabbert (2011-13)	

# COMPLETION % (MIN. 125 ATTEMPTS)

David Garrard (2002-10)	61.6
Mark Brunell (1995-2003)	60.40
BLAKE BORTLES (2014-17)	59.10
Byron Leftwich (2003-06)	
Chad Henne (2012-17)	
Quinn Gray (2005-07)	56.13
Blaine Gabbert (2011-13)	53.28
Jonathan Quinn (1998-2001)	52.80
Steve Beuerlein (1995)	50.00
,	





# RUSHING RUSHING ATTEMPTS



KUSHING TAKUS	
Fred Taylor (1998-2008)	11,271
Maurice Jones-Drew (2006-13)	
James Stewart (1995-99)	2,951
Mark Brunell (1995-2003)	
David Garrard (2002-10)	1,746
Stacey Mack (1999-2002)	1,498
T.J. YELDON (2015-17)	1,458
Natrone Means (1996-97)	
Denard Robinson (2013-16)	
LEONARD FOURNETTE (2017)	1,040

# **CONSECUTIVE GAMES WITH RUSHING TD**

Maurice Jones-Drew (Nov. 12-Dec. 31, 2006) Maurice Jones-Drew (Oct. 18-Nov. 22, 2009) Maurice Jones-Drew (Nov. 11-Dec. 2, 2007) Fred Taylor (Dec. 3-23, 2000)	5
Tieu laytoi (bec. 5-25, 2000)	••• 4
Fred Taylor (Dec. 13, 1999-Jan. 2, 2000)	4
James Stewart (Nov. 21-Dec. 13, 1999)	4
Fred Taylor (Nov. 1-22, 1998)	4
Natrone Means (Nov. 9-30, 1997)	



## Fred Taylor (1998-2008)...... 2,428 Natrone Means (1996-97)......396 David Garrard (2002-10)......380 Stacey Mack (1999-2002)......372 T.J. YELDON (2015-17) ...... 361

# RUSHING AVERAGE (MIN. 100 ATTEMPTS)

Greg Jones (2004-12)......270 

BLAKE BORTLES (2014-17)	6.32
Mark Brunell (1995-2003)	5.17
Fred Taylor (1998-2008)	
David Garrard (2002-10)	
Maurice Jones-Drew (2006-13)	
Rashad Jennings (2009-12)	
Jordan Todman (2012-14)	4.05
Stacey Mack (1999-2002)	4.03
Denard Robinson (2013-16)	

## LONGEST RUNS FROM SCRIMMAGE

LEONARD FOURNETTE (Oct. 8, 2017 at Pit.)	90t
Maurice Jones-Drew (Nov. 1, 2009 at Ten.)	
Fred Taylor (Dec. 9, 2007 vs. Car.)	80t
Maurice Jones-Drew (Nov. 1, 2009 at Ten.)	79t
Fred Taylor (Oct. 12, 1998 vs. Mia.)	77t
Fred Taylor (Oct. 14, 2007 vs. Hou.)	76
Fred Taylor (Dec. 10, 2006 vs. Ind.)	76
LEONARD FOURNETTE (Oct. 15, 2017 vs. LAR)	75t

# LONGEST RUSHING TDs

LEONARD FOURNETTE (Oct. 8, 2017 at Pit.)	90
Maurice Jones-Drew (Nov. 1, 2009 at Ten.)	
Fred Taylor (Dec. 9, 2007 vs. Car.)	80
Maurice Jones-Drew (Nov. 1, 2009 at Ten.)	79
Fred Taylor (Oct. 12, 1998 vs. Mia.)	7
LEONARD FOURNETTE (Oct. 15, 2017 vs. LAR)	75

# **RUSHING TOUCHDOWNS**

Maurice Jones-Drew (2006-13)	68
Fred Taylor (1998-2008)	
James Stewart (1995-99)	
Stacey Mack (1999-2002)	
David Garrard (2002-10)	
Mark Brunell (1995-2003)	
Natrone Means (1996-97)	
Greg Jones (2004-12)	
LEONARD FOURNETTE (2017)	
Byron Leftwich (2003-06)	
Several players tied	

## **200-YARD RUSHING GAMES**

Fred 7	Taylor	(1998-2008)	)	 ••

# **100-YARD RUSHING GAMES**

Fred Taylor (1998-2008)	
James Stewart (1995-99)	
LEONARD FOURNETTE (2017)	
T.J. YELDON (2015-17)	
Stacey Mack (1999-2002)	
Denard Robinson (2013-16)	
Rashad Jennings (2009-12)	
Greg Jones (2004-12)	

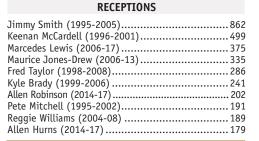
# **CONSECUTIVE 100-YARD GAMES**

Fred Taylor (Oct. 16-Dec. 17, 2000)
Maurice Jones-Drew (Oct. 31-Dec. 12, 2010)
Fred Taylor (Nov. 25-Dec. 23, 2007)
Maurice Jones-Drew (Dec. 15, 2011-Jan. 1, 2012)
Fred Taylor (Nov. 14-28, 2004)
Fred Taylor (Nov. 23-Dec. 7, 2003)
Stacey Mack (Dec. 16-30, 2001)





# RECEIVING



# **CONSECUTIVE GAMES WITH RECEPTION**

Jimmy Smith (Oct. 29, 1995-Dec. 17, 2000)	8
Jimmy Smith (Sept. 9, 2001-Jan. 1, 2006)	7
Maurice Jones-Drew (Dec. 10, 2006-Dec. 19, 2010)	6
Keenan McCardell (Dec. 28, 1998-Jan. 6, 2002)	4
Keenan McCardell (Sept. 1, 1996-Dec. 13, 1998)	4
Allen Robinson (Sept. 7, 2014-Sept. 10, 2017)	4
Allen Hurns (Sept. 7, 2014-Oct. 27, 2016)	3
Marcedes Lewis (Sept. 12, 2010-Sept. 9, 2012)	3
Ernest Wilford (Dec. 26, 2004-Dec. 3, 2006)	3

## RECEIVING YARDS

Keenan McCardell (1996-2001)
Marcedes Lewis (2006-16) 4,502
Maurice Jones-Drew (2006-13)
Allen Robinson (2014-17)
Allen Hurns (2014-17)
Kyle Brady (1999-2006)
Fred Taylor (1998-2008)
Cecil Shorts III (2011-14)
Reggie Williams (2004-08) 2,322
Matt Jones (2005-08)

## **CONSECUTIVE GAMES WITH REC. TD**

Allen Hurns (Sept. 27-Nov. 15, 2015)	7
Allen Robinson (Nov. 29-Dec. 27, 2015)	5
Julius Thomas (Nov. 19-Dec. 13, 2015)	4
Marcedes Lewis (Dec. 1-22, 2013)	4
Cecil Shorts III (Nov. 8-Dec. 2, 2012)	4
Reggie Williams (Dec. 9-30, 2007)	4
Several players tied	3

\*An active streak

## RECEIVING TOUCHDOWNS

Jimmy Smith (1995-2005)	67
Marcedes Lewis (2006-17)	33
Keenan McCardell (1996-2001)	
Allen Robinson (2014-17)	22
Allen Hurns (2014-17)	
Reggie Williams (2004-08)	
Ernest Wilford (2004-10)	15
Matt Jones (2005-08)	15
Mike Sims-Walker (2008-11)	14
Kyle Brady (1999-2006)	

# YARDS PER RECEPTION (MIN. 100 RECEPTIONS)

Jimmy Smith (1995-2005)	14.25
Allen Hurns (2014-17)	14.10
Allen Robinson (2014-17)	14.10
Ernest Wilford (2004-10)	13.86
Mike Sims-Walker (2008-11)	
Cecil Shorts III (2011-14)	13.31
Matt Jones (2005-08)	12.97
Keenan McCardell (1996-2001)	12.81
MARQISE LEE (2014-17)	12.70



# RECEIVING

**200-YARD RECEIVING GAMES** 





-	
	J.
-	_
	Ji
-69	K
-70	A A
- 0	Ce
1	M M
	Ji
	Se
-	
-	
	A Tr
	l Ir

Jimmy Smith (1995-2005)	•••••
100-YARD RECEIVING GAMES	
Jimmy Smith (1995-2005) Keenan McCardell (1996-2001) Allen Robinson (2014-17) Allen Hurns (2014-17)	1
Cecil Shorts III (2011-14)	
LONGEST RECEPTIONS	
Allen Robinson (Dec. 27, 2015 at N.O.)  Troy Edwards (Sept. 28, 2003 at Hou.)  Justin Blackmon (Nov. 18, 2012 at Hou.)  Allen Hurns (Dec. 13, 2015 vs. IND.)  Cecil Shorts III (Sept. 23, 2012 at Ind.)	84 81 80
Reggie Williams (Nov. 4, 2007 at N.O.) Patrick Johnson (Sept. 15, 2002 at K.C.)	

CONSECUTIVE 100-YARD GAMES	
Jimmy Smith (Oct. 24-Nov. 14, 2004)	
Jimmy Smith (Dec. 19, 1999-Jan. 2, 2000)	
Jimmy Smith (Nov. 21-Dec. 2, 1999)	ک د
Jimmy Smith (Nov. 29-Dec. 13, 1998)	
Jimmy Smith (Nov. 9-23, 1997)	ر 3
Jimmy Smith (Aug. 31-Sept. 22, 1997)	3
Several players tied	2
LONGEST RECEIVING TDs	
Allen Robinson (Dec. 27, 2015 at N.O.)	90
Troy Edwards (Sept. 28, 2003 at Hou.)	84
Justin Blackmon (Nov. 18, 2012 at Hou.)	
Allen Hurns (Dec. 13, 2015 vs. Ind.)	80
Cecil Shorts III (Sept. 23, 2012 at Ind.)	
Reggie Williams (Nov. 4, 2007 at N.O.)	80
Patrick Johnson (Sept. 15, 2002 at K.C.)	79



PUNTS

# YARDAGE SCRIMMAGE YARDS Fred Taylor (1998-2008)......13,632 Jimmy Smith (1995-2005).....12,286 Maurice Jones-Drew (2006-13) 10,944 Keenan McCardell (1996-2001) 6,393 Marcedes Lewis (2006-17) 4,502 Allen Robinson (2014-17) 2,848 Allen Hurns (2014-17) 2,631 Reggie Williams (2004-08) ...... 2,366

Fred Taylor (1998-2008)	
Marcedes Lewis (2006-17)	13,11 12,87 6,49 4,50 3,79 3,68 3,27 2,84



# **PUNTING**



Chris Hanson (2001-06)	424
Bryan Anger (2012-15)	360
Adam Podlesh (2007-10)	229
Brad Nortman (2016-17)	164
Nick Harris (2011)	72
Mark Royals (2003)	45
Matt Turk (2011)	27
Steve Weatherford (2008)	21
LONGEST DUNTS	
LONGEST PUNTS	
Bryan Barker (Oct. 11, 1999 at N.Y. Jets)	83
Brad Nortman (Oct. 2, 2016 vs. Ind.)	78
Adam Podlesh (Oct. 28, 2007 at T.B.)	76
Chris Hanson (Nov. 20, 2005 at Ten.)	74
Bryan Anger (Oct. 4, 2012 vs. Det.)	73
Bryan Anger (Dec. 14, 2014 at Bal.)	69
Chris Hanson (Sept. 12, 2004 at Buf.)	69
Brad Nortman (Dec. 18, 2016 at Hou.)	
Brad Nortman (Sept. 11, 2016 vs. G.B.) Bryan Anger (Nov. 30, 2014 vs. N.Y. Giants)	0/
Brad Nortman (Dec. 17, 2017 vs. Hou.)	00
Brad Nortman (Sept. 11, 2016 vs. G.B.)	65
Bryan Anger (Sept. 23, 2012 at Ind.)	66
Bryan Anger (Dec. 23, 2012 vs. N.E.)	65
Bryan Anger (Nov. 25, 2012 vs. Ten.)	65
Bryan Anger (Oct. 7, 2012 vs. Chi.)	65
Matt Turk (Sept. 11, 2011 vs. Ten.)	

Bryan Barker (1995-2000) ...... 456

PUNT YARDS	
Bryan Barker (1995-2000)	19.84
Chris Hanson (2001-06)	
Bryan Anger (2012-15)	
Adam Podlesh (2007-10)	
Brad Nortman (2016-17)	
Nick Harris (2011)	
Mark Royals (2003)	
Matt Turk (2011)	1.07
Steve Weatherford (2008)	
INSIDE THE 20 (MIN. 100 PU	INTS)
Bryan Barker (1995-2000)	15
Chris Hanson (2001-06)	
Bryan Anger (2011-15)	
Adam Podlesh (2007-10)	
	a)

1	NO	9	-
DIN.	LS		
0			Ú

GROSS AVERAGE (MIN. 100 P	PUNTS)
Bryan Anger (2012-15)	
NET AVERAGE (MIN. 100 PU	NTS)
Bryan Anger (2012-15)	39.2 37.8
CONSECUTIVE PUNTS WITHOU	IT BLOCK

FEWEST TOUCHBACKS (MIN. 100 PUNTS)	
Brad Nortman (2016-17)	1
Adam Podlesh (2007-10)	
Bryan Anger (2012-15)	
Bryan Barker (1995-2000)	4

KICKOFF RETURNS	
Maurice Jones-Drew (2006-13)	79
Deji Karim (2010-11)	77
Brian Witherspoon (2008-09)	76
Reggie Barlow (1996-2000)	70
Jordan Todman (2012-14)	68
Willie Jackson (1995-97) David Allen (2003-04)	58 52
Derrick Wimbush (2005-06)	32 47
Elvis Joseph (2001-02)	44
COREY GRANT (2015-17)	40
LANCECT MICHAEL DETURNS	
LONGEST KICKOFF RETURNS	
MARQISE LEE (Dec. 18, 2016 at Hou.)	
Maurice Jones-Drew (Nov. 4, 2007 at N.O.)	100t
Alvis Whitted (Dec. 26, 1999 at Ten.)	98t
Elvis Joseph (Nov. 18, 2001 at Pit.) Maurice Jones-Drew (Dec. 10, 2006 vs. Ind.)	85t
Reggie Barlow (Dec. 7, 1997 vs. N.E.)	02+
Reggie Bailow (Dec. 7, 1997 VS. N.L.)	921
PUNT RETURN YARDS	
Reggie Barlow (1996-2000)	1.581
Alvin Pearman (2005-08)	693
Mike Thomas (2009-12)	620
David Allen (2003-04)	468
RASHAD GREENE SR. (2015-17)	
Ace Sanders (2013-14)	
Chris Hudson (1995-98)	348

pe	
	I Oka

 Damon Gibson (2001-02)
 333

 Bobby Shaw (2002)
 310

 JAYDON MICKENS (2017)
 287

# RETURNS KICKOFF RETURN YARDS

Maurice Jones-Drew (2006-12)	2.054
Deji Karim (2010-11)	
Brian Witherspoon (2008-09)	
Jordan Todman (2012-14)	
Reggie Barlow (1996-2000)	1,634
Willie Jackson (1995-97)	1,206
Derrick Wimbush (2005-06)	1,136
David Allen (2003-04)	
Elvis Joseph (2001-02)	990
COREY GRANT (2015-17)	961

# KICK RETURN AVERAGE (MIN. 50 RETURNS)

Maurice Jones-Drew (2006-13)	26.00
Jordan Todman (2012-14)	25.91
Deji Karim (2010-11)	24.68
COREY GRANT (2015-17)	
Brian Witherspoon (2008-09)	
Reggie Barlow (1996-2000)	
Willie Jackson (1995-97)	20.79
Wittie Odekson (1999 97)	20.7

# PUNT RETURN AVERAGE (MIN. 25 RETURNS)

Bobby Shaw (2002)	12.40
David Allen (2003-04)	11.14
RASHAD GRÈENE SR. (2015-17)	11.08
Chris Hudson (1995-98)	
Reggie Barlow (1996-2000)	10.83
JAYDON MICKENS (2017)	10.30
Jermaine Lewis (2003-04)	
Alvin Pearman (2005-08)	8.56
Damon Gibson (2001-02)	8.54
Mike Thomas (2009-12)	8.27

# **PUNT RETURN TOUCHDOWNS**

Reggie Barlow (1996-2000)	2
IAYDON MICKENS (2017)	1
RASHAD GREENE (2015-17)	1
Mike Thomas (2009-12)	
3obby Shaw (2002)	

# KICKOFF RETURN TOUCHDOWNS

Maurice Jones-Drew (2006-11)	2
MARQISE LEE (2014-2017)	1
Derrick Wimbush (2005-06)	
Jimmy Smith (1995-2005)	
Elvis Joseph (2001-02)	1
Alvis Whitted (1998-2001)	
Reggie Barlow (1996-2000)	
,	



# **PUNT RETURNS**

Reggie Barlow (1996-2000)1	14
Alvin Pearman (2005-08)	
Mike Thomas (2009-12)	7
Ace Sanders (2013-14)	5
David Allen (2003-04)	42
RASHAD GREENE SR. (2015-17)	4(
Damon Gibson (2001-02)	39
Chris Hudson (1995-98)	32
Dennis Northcutt (2007-08)	31
JAYDON MICKENS (2017)	28
Jermaine Lewis (2003-04)	28

## LONGEST PUNT RETURNS

Reggie Barlow (Sept. 13, 1998 vs. K.C.)	
Mike Thomas (Dec. 18, 2010 at Ind.)	
RASHAD GREENE SR. (Dec. 13, 2015 vs. Ind.) JAYDON MICKENS (Dec. 10, 2017 vs. Sea.)	
Bobby Shaw (Oct. 6, 2002 vs. Phi.)	691
JAYDON MICKENS (Nov. 5, 2017 vs. Cin.)	631



# DEFENSE

# **INTERCEPTIONS**

Rashean Mathis (2003-12)       30         Aaron Beasley (1996-2001)       15         Donovin Darius (1998-2006)       14         Derek Cox (2009-12)       12         Paul Posluszny (2011-17)       11         Mike Peterson (2003-08)       8         Chris Hudson (1995-98)       8         TELVIN SMITH (2014-17)       7         Reggie Nelson (2007-09)       7         Deon Grant (2004-06)       7         Marlon McCree (2001-03)       7	
Marlon McCree (2001-03)	
LONGEST INTERCEPTION RETURNS	

LUNGEST THIERCEPTION KETOKNS	
Aaron Beasley (Sept. 12, 1999 vs. S.F.)	93
Rashean Mathis (Oct. 5, 2008 vs. Pit.)	72
TASHAUN GIPSON (Sept. 10, 2017 at Hou.)	6
Rashean Mathis (Sept. 21, 2008 at Ind.)	61
Paul Posluszny (Oct. 13, 2013 at Den.)	59
Dwayne Gratz (Dec. 28, 2014 at Hou.)	55
Rashean Mathis (Nov. 5, 2006 vs. Ten.)	5
Scott Starks (Nov. 5, 2006 vs. Top.)	

# **CONSECUTIVE GAMES WITH INT**

Brian Williams (Oct. 14-Nov. 11, 2007)	
JALEN RAMSEY (Dec. 18-24, 2016)	2
Geno Hayes (Dec. 5-15, 2013)	. 2
Derek Cox (Oct. 7-21, 2012)	
Morgan Trent (Dec. 24, 2011-Jan. 1, 2012)	
Rashean Mathis (Dec. 31, 2006-Sept. 9, 2007)	. 2
Gerald Sensabaugh (Dec. 3-10, 2006)	. 2
Rashean Mathis (Sept. 10-18, 2006)	. 2
Rashean Mathis (Oct. 16-30, 2005)	. 2
Donovin Darius (Nov. 21-28, 2004)	. 2
Mike Peterson (Nov. 23-30, 2003)	. 2
Marlon McCree (Dec. 1-8, 2002)	. 2
Marlon McCree (Nov. 10-17, 2002)	. 2
Donovin Darius (Oct. 31-Nov. 7, 1999)	. 2
Chris Hudson (Sept. 20-27, 1998)	. 2
Chris Hudson (Nov. 2-9, 1997)	. 2
James Williams (Nov. 26-Dec. 3, 1995)	2

# INTs RETURNED FOR TOUCHDOWN

Rashean Mathis (2003-12)	)3
TELVIN SMITH (2014-17	)2
Aaron Beasley (1996-200)	.)2
	1







# DEFENSE



SACKS
Tony Brackens (1996-2003)       55.0         Joel Smeenge (1995-2000)       34.0         John Henderson (2002-09)       29.0         Paul Spicer (2001-08)       28.5         Kevin Hardy (1996-2001)       28.5         Gary Walker (1999-2001)       22.5         Marcus Stroud (2001-07)       22.0
CONSECUTIVE GAMES WITH SACK
Tony Brackens (Nov. 11-Dec. 30, 2001)

Tony Brackens (Sept. 22-Oct. 12, 1997)......4

IACKLLS	
Daryl Smith (2004-12)	1,089
Paul Posluszny (2011-17)	
Oonovin Darius (1998-2006)	858
Nike Peterson (2003-08)	837
Kevin Hardy (1996-2001)	789
ohn Henderson (2002-09)	563
Rashean Mathis (2003-12)	554
Akin Ayodele (2002-05)	489

**TAKEAWAYS** 

Donovin Darius (1998-2006)...... 20 



# **FUMBLES**



	G.

FUMBLES
Mark Brunell (1995-2003) 51
David Garrard (2002-10)
BLAKE BORTLES (2014-17)38
Fred Taylor (1998-2008)
Byron Leftwich (2003-06)
Maurice Jones-Drew (2006-13)
Blaine Gabbert (2011-13) 21
FUMBLES LOST
David Garrard (2002-10)
Mark Brunell (1995-2003) 18
BLAKE BORTLES (2014-17)16
Fred Taylor (1998-2008) 12
Fred Taylor (1998-2008)
Fred Taylor (1998-2008)
Fred Taylor (1998-2008)
Fred Taylor (1998-2008)       12         Maurice Jones-Drew (2006-13)       10         Byron Leftwich (2003-06)       10

. 0.15225 2051
David Garrard (2002-10)       2:         Mark Brunell (1995-2003)       18         BLAKE BORTLES (2014-17)       10         Fred Taylor (1998-2008)       12         Maurice Jones-Drew (2006-13)       10         Byron Leftwich (2003-06)       10
LONGEST FUMBLE RECOVERY RETURNS
Aaron Beasley (Nov. 8, 1998 vs. Cin.)

FORCED FUMBLES	
Tony Brackens (1996-2003)	
OPPONENT FUMBLE RECOVE	RIES
Tony Brackens (1996-2003)	6 6



# BLOCKS



BLUCKED FIELD GUALS	
Marcus Stroud (2001-07)	
Tyson Alualu (2010-16)	
Chris Clemons (2014-15)       1         Rashean Mathis (2003-10)       1	
John Henderson (2002-09)1	

BLOCKED	<b>PUNTS</b>
---------	--------------

Onovin Darius (1998-2006)	2
lave Thomas (1995-99)	
	_

# **BLOCKED FIELD GOAL RETURNS**

.hrıs	Нι	udsor	ı (Sept.	22,	199	/	VS.	P1t.	)		• • • •	•••	 1
1icke	ey '	Wash	ington	(Dec	. 1,	1	996	VS.	Cin.	)	••••	•••	 1

# **BLOCKED EXTRA POINTS**

IELVIN SMITH (Dec. 31, 2017 at Ien.)	1
JALEN MYRICK (Dec. 24, 2017 at S.F.)	
Sen'Derrick Marks (Nov. 20, 2016 at Det.)	
Tony Brackens (Oct. 5, 1997 vs. Cin.)	
Clyde Simmons (Sept. 22, 1996 at N.E.)	

RIOCKED	PIINT	RFTII	RNS

Mike Harris (Dec. 30, 2012 at Ten.)	. 1
Zach Potter (Dec. 15, 2011 at Atl.)	. 1
Alvis Whitted (Nov. 1, 1998 at Bal.)	. 1
Jimmy Smith (Dec. 3, 1995 at Den.)	. 1

SCORING

POINTS	
Mike Hollis (1997) Mike Hollis (1999) Josh Scobee (2006) Mike Hollis (1996) Jason Myers (2016) Jason Myers (2015) Mike Hollis (1998) Josh Scobee (2010) Josh Scobee (2005)	
FIELD GOAL % (MIN. 25 A	TTEMPTS)
Mike Hollis (2000) Josh Scobee (2013) Josh Scobee (2011) Josh Scobee (2012) Jason Myers (2015) Mike Hollis (1997) Mike Hollis (1996) Mike Hollis (1999) Josh Scobee (2006) Mike Hollis (1998)	92.3 92.0 92.0 89.3 86.7 86.1 83.3 81.6
PASSING YARDS	
BLAKE BORTLES (2016)	3,687 3,640 3,620 3,597 3,309 3,281
TOUCHDOWN PASS	
BLAKE BORTLES (2015)  BLAKE BORTLES (2016)  David Garrard (2010)  BLAKE BORTLES (2017)  Mark Brunell (2000)  Mark Brunell (1998)  Mark Brunell (2001)  Mark Brunell (1996)  David Garrard (2007)  Mark Brunell (1997)	35 23 22 21 20 20 20 19
COMPLETION % (MIN. 300	ATTEMPTS)
David Garrard (2010) David Garrard (2007) Mark Brunell (1996) David Garrard (2008) Mark Brunell (2001) David Garrard (2009) Mark Brunell (2000) Mark Brunell (1997) Chad Henne (2013)	

TOUCHDOWNS					
Fred Taylor (1998) 1	7				
Maurice Jones-Drew (2009) 1					
Maurice Jones-Drew (2006) 1	6				
Allen Robinson (2015)					
Maurice Jones-Drew (2008) 1					
Fred Taylor (2000) 1	4				
James Stewart (1999) 1					
Maurice Jones-Drew (2011) 1	1				
Several players tied1	0				
	_				



FIELD GOALS	
Mike Hollis (1999)	
Mike Hollis (1997)	3
Mike Hollis (1996)	3
Jason Myers (2016)	
Jason Myers (2015)	2
Josh Scobee (2006)	
Josh Scobee (2012)	2
Josh Scobee (2000)	2
Mike Hollis (2000)	2
EXTRA POINTS	

EXTRA POINTS	
Mike Hollis (1998)	4
Josh Scobee (2010)	4
Josh Scobee (2006)	
Mike Hollis (1997)	
Josh Scobee (2005)	
Mike Hollis (1999)	
Josh Scobee (2008)	3
Mike Hollis (2000)	3
Jason Myers (2015)	
Several players tied	3

PASS ATTEMPTS		
BLAKE BORTLES (2016)	625	
BLAKE BORTLES (2015)	606	
Mark Brunell (1996)	557	
David Garrard (2008)		
BLAKE BORTLES (2017)	523	
David Garrard (2009)		
Mark Brunell (2000)	512	
Chad Henne (2013)	503	
BLAKE BORTLES (2014)		
Mark Brunell (2001)	473	

INTERCEPTIONS	
Mark Brunell (1996)	20
LAKE BORTLES (2015)	18
LAKE BORTLES (2014)	
LAKE BORTLES (2016)	
yron Leftwich (2003)	
avid Garrard (2010)	
had Henne (2013)	
1ark Brunell (200ó)	14
LAKE BORTLES (2017)	13
avid Garrard (2008)	

Mark Brunell (2001)	13	
PASSER RATING (MIN. 300 ATTEMPTS	)	
David Garrard (2007)  Mark Brunell (1997)  David Garrard (2010)  Mark Brunell (1998)  Byron Leftwich (2005)  BLAKE BORTLES (2015)  Mark Brunell (2002)  BLAKE BORTLES (2017)  Mark Brunell (2001)	91.2 90.8 89.9 89.3 88.2 85.7	
300-YARD PASSING GAMES		
Blake Bortles (2015)	6 5	

PASS COMPLETIONS		
BLAKE BORTLES (2016)	368	
BLAKE BORTLES (2015)	355	
Mark Brunell (1996)		
David Garrard (2008)		
BLAKE BORTLES (2017)	315	
David Garrard (2009)	314	
ما المالية Aark Brunell (2000)	311	
Chad Henne (2013)		
Mark Brunell (2001)	289	
BLAKE BORTLES (2014)	280	

INTERCEPTION % (MIN. 300 ATTEMPTS)	
David Garrard (2007)	0.9
Mark Brunell (1997)	
Byron Leftwich (2005)	1.60
Mark Brunell (2002)	1.68
David Garrard (2009)	1.94
Mark Brunell (1995)	2.02
Mark Brunell (1999)	2.04
Byron Leftwich (2004)	2.2
David Garrard (2008)	2.4

AVG. GAIN PER ATTEMPT (MIN. 300 ATTEMPT	rs)
Mark Brunell (1996) *Led NFL*	
David Garrard (2007)	7.72
Mark Brunell (1997)	7.54
David Garrard (2010)	7.47
Mark Brunell (1998)	7.35
BLAKE BORTLES (2015)	7.31
Mark Brunell (2000)	7.11
BLAKE BORTLES (2017)	
Byron Leftwich (2005)	7.03
Mark Brunell (2001)	

400-YARD PASSING GAMES

A CO

# RUSHING



RUSHING YARDS		
Maurice Jones-Drew (2011) *Led NFL*		
J , ,,		

KUSHING ALIEMPIS	
red Taylor (2003)laurice Jones-Drew (2011)laurice Jones-Drew (2009)laurice Jones-Drew (2010)	343 312 299
red Taylor (2000)red Taylor (2002)	
EONARD FOURNETTE (2017)	268
red Taylor (1998) red Taylor (2004) ames Stewart (1999)	264 260

RUSHING TOUCHDOWNS	
Maurice Jones-Drew (2009)	15
red Taylor (1998)	14
Maurice Jones-Drew (2006)	13
ames Stewart (1999)	
Maurice Jones-Drew (2008)	
red Taylor (2000)	12
EONARD FOURNETTE (2017)	9
Maurice Jones-Drew (2007)	
tacey Mack (2002)	
itacey Mack (2001)	9
latrone Means (1997)	9

RUSHING AVERAGE (MIN. 150 ATTEMPTS)	
Maurice Jones-Drew (2006) Fred Taylor (2007) Fred Taylor (2006) Fred Taylor (2000) Fred Taylor (2004) Maurice Jones-Drew (2011) Fred Taylor (1998) Maurice Jones-Drew (2007) Fred Taylor (1999) Fred Taylor (2002)	5.39 4.96 4.71 4.68 4.60 4.60

red	Taylor (2000)	1
	CANADA AND AND AND AND AND AND AND AND AN	

**200-YARD RUSHING GAMES** 

TOO-TAKD KOSHING GAMES	
Fred Taylor (2000)	9
Maurice Jones-Drew (2010)	
Fred Taylor (2003)	
Maurice Jones-Drew (2011)	
Fred Taylor (1998)	6
LEONARD FOURNETTE (2017)	5
Maurice Jones-Drew (2009)	5
Fred Taylor (2007)	5
Fred Taylor (2004)	
Fred Taylor (2002)	
Fred Taylor (2006)	4
-	



# RECEIVING

RECEIVING VARDS



KECEPITUNS	
Jimmy Smith (1999) *Led NFL*	
Jimmy Smith (2001)	
Keenan McCardell (2000) Keenan McCardell (2001)	
Jimmy Smith (2000)	
Keenan McCardell (1997)	85
Keenan McCardell (1996)	
Jimmy Smith (1996)	
Jimmy Smith (1997) Several players tied	
, ,	

KECELVING IMMES	
Jimmy Smith (1999)	1,636
Allen Robinson (2015)	
Jimmy Smith (2001)	1,373
Jimmy Smith (1997)	1,324
Jimmy Smith (1996)	
Jimmy Smith (2000)	1,213
Keenan McCardell (2000)	1,207
Jimmy Smith (1998)	1,182
Jimmy Smith (2004)	1,172
Keenan McCardell (1997)	1,164
Keenan McCardell (1996)	1,129
Keenan McCardell (2001)	1,110
Allen Hurns (2015)	
Jimmy Smith (2002)	1,027
Jimmy Smith (2005)	1,023

YARDS PER RECEPTION	(MIN. 50 RECEPTIONS)
Cecil Shorts III (2012)	17.80
Allen Robinson (2015)	
Jimmy Smith (1997)	16.1
Allen Hurns (2015)	16.13
Jimmy Smith (2004)	15.84
Jimmy Smith (1998)	15.1
Jimmy Smith (1996)	14.99

# RECEIVING TOUCHDOWNS Allen Robinson (2015) \*Led NFL\* 14 Allen Hurns (2015). 10 Marcedes Lewis (2010) 10 Reggie Williams (2007) 10 Jimmy Smith (2001) 8 Jimmy Smith (2000) 8 Jimmy Smith (1998) 8

 200-YARD RECEIVING GAMES

 Justin Blackmon (2012)
 1

 Jimmy Smith (2000)
 1

100-YARD RECEIVING GAMES	
Jimmy Smith (1999)	
Allen Robinson (2015)	
Jimmy Smith (2001)	
Jimmy Smith (1997)	
Keenan McCardell (2000)	5
Jimmy Smith (2000)	5
Jimmy Smith (1998)	5





# YARDAGE

SCRIMMAGE TARDS	
Maurice Jones-Drew (2011)	1.980
red Taylor (2003)	
Maurice Jones-Drew (2009)	
red Taylor (2002)	1,722
red Taylor (1998)	1,644
Maurice Jones-Drew (2010)	1,641
red Taylor (2000)	1,639
limmy Smith (1999)	1,636
red Taylor (2004)	
Allen Robinson (2015)	1,400

ALL-PURPOSE YARDS	
Maurice Jones-Drew (2006)	2,250
Maurice Jones-Drew (2007)	
Maurice Jones-Drew (2011)	
Fred Taylor (2003)	1,942
Maurice Jones-Drew (2009)	1,881
Maurice Jones-Drew (2008)	1,739
Fred Taylor (2002)	1,722
Fred Taylor (1998)	1,653
Maurice Jones-Drew (2010)	1,641
Fred Taylor (2000)	1,638





# **PUNTING**



Bryan Anger (2013)       95         Bryan Anger (2014)       92         Bryan Anger (2012)       91         Bryan Anger (2012)       92
Brad Nortman (2017)       87         Bryan Barker (1998)       85         Chris Hanson (2004)       84         Chris Hanson (2006)       97
Chris Hanson (2005)       82         Chris Hanson (2001)       83         Bryan Barker (1995)       82         Chris Hanson (2002)       81
INSIDE THE 20 (MIN. 50 PUNTS)
Chris Hanson (2005)       33         Bryan Barker (1999)       32         Bryan Anger (2013)       31         Bryan Anger (2012)       31         Brad Nortman (2017)       29         Bryan Barker (2000)       29

TOUCHBACKS (MIN. 50 PUNTS) Adam Podlesh (2007) ......2 Bryan Anger (2015)......4 Several players tied......5

**PUNTS** 

JRGURES CONTROL OF THE PROPERTY OF THE PROPERT

GROSS AVERAGE (MIN. 50 PU	NTS)
Bryan Anger (2012) *NFL rookie record*	47.8
Bryan Anger (2014)	47.
Brad Nortman (2016)	
Bryan Anger (2015)	
Bryan Anger (2013)	
Bryan Barker (1998)	
Bryan Barker (1997)	

NET AVERAGE (MIN. 50 PUNTS)	
Bryan Anger (2012) *NFL rookie record*	40.8
Bryan Anger (2013)	40.!
Bryan Anger (2014)	
Brad Nortman (2016)	
Brad Nortman (2017)	
Bryan Anger (2015)	39.
Adam Podlesh (2010)	39.2

THE STATE OF THE S	

# RETURNS

KICKOFF RETURNS	
Brian Witherspoon (2008)	
Deji Karim (2010)	
David Allen (2003)	41
Derrick Wimbush (2005)	39
Jordan Todman (2014)	38
Shyrone Stith (2000)	
Willie Jackson (1997)	32
Maurice Jones-Drew (2007)	
Maurice Jones-Drew (2006)	31
Reggie Barlow (1998)	30

KICKOFF RETURN YARDS	
Brian Witherspoon (2008)	1,25
Deji Karim (2010)	1,24
Jordan Todman (2014)	97
Derrick Wimbush (2005)	95
Maurice Jones-Drew (2006)	86
David Allen (2003)	83
Maurice Jones-Drew (2007)	81
Shyrone Stith (2000)	78
Reggie Barlow (1998)	
Jordan Todman (2013)	

KTCKOLL KELOKU LOOCHDOMU2	
MARQISE LEE (2016)	. 1
Maurice Jones-Drew (2007)	
Several players tied	
	_

Several players tred
PUNT RETURNS
Alvin Pearman (2005)
Reggie Barlow (1998)
Damon Gibson (2001)
Reggie Barlow (1999)
Reggie Barlow (1997)
Mike Thomas (2010)
Ace Sanders (2014)
Chris Hudson (2006)
Chris Hudson (1996)
Reggie Barlow (2000)
neggie barton (2000)

KETUKNS)
27.74
27.38
26.16
25.58
24.96
24.90
24.90
24.77

Chris Hudson (2006)	32
Chris Hudson (1996)	32
Reggie Barlow (2000)	
PUNT RETURN AVERAGE (MI	N. 15 RETURNS)
RASHAD GREENE SR. (2015)	16.72
Reggie Barlow (1998)	
Bobby Shaw (2002)	12.40
David Allen (2003)	
Reggie Barlow (1997)	11.44
Brian Witherspoon (2008)	11.29
Reggie Barlow (1999)	
Chris Hudson (1996)	
Mike Thomas (2010)	

PUNT RETURN YARDS		
Reggie Barlow (1998)	55	
Reggie Barlow (1999)		
Reggie Barlow (1997)	41	
Alvin Pearman (2005)	41	
Mike Thomas (2010)	35	
Chris Hudson (1996)	34	
Damon Gibson (2001)		
David Allen (2003)	32	
Bobby Shaw (2002)	31	
Rashad Greene (2015)		
PLINT RETURN TOUCHDOWNS		

PUNT RETURN TOUCHDOWNS	
JAYDON MICKENS (2017)	
RASHAD GREENE SR. (2015)	
Mike Thomas (2010)	
Bobby Shaw (2002)	
Reggie Barlow (1999)	
Reggie Barlow (1998)	••••



# DEFENSE

JAYDON MICKENS (2017) ...... 10.30



INTERCEPTIONS	
Rashean Mathis (2006)	
Marlon McCree (2002)	
Aaron Beasley (1999)	
Reggie Nelson (2007)	
Rashean Mathis (2005)	5
Donovin Darius (2004)	
Rashean Mathis (2004)	
Deon Figures (1997)	5
Several players tied	4

INTS RETURNED FOR TOUCHDOWN	
Rashean Mathis (2008)	2
Aaron Beasley (1999)	2
Several players tied	
SACKS	
CALAIS CAMPBELL (2017)	14.5
YANNICK NGAKOUE (2017)	
Tony Brackens (1999)	
Tony Brackens (2001)	11.0
Kevin Hardy (1999)	
Bobby McCray (2006)	10.0
Gary Walker (1999)	10.0

TACKLES	
PAUL POSLUSZNY (2012)	231
Hardy Nickerson (2001)	230
Russell Allen (2012)	
PAUL POSLUSZNY (2011)	192
Mike Peterson (2005)	
Wali Rainer (2002)	188
Kevin Hardy (1998)	186
Mike Peterson (2004)	



# **DEFENSE & FUMBLES**



TAKEAWAYS	
Donovin Darius (2004)	8 6
FORCED FUMBLES	
Tony Brackens (1999)  YANNICK NGAKOUE (2017)  Tony Brackens (1997)	6

FUMBLES	
BLAKE BORTLES (2015)	14
Blaine Gabbert (2011)	
David Garrard (2009)	
Mark Brunell (1996)	
David Garrard (2010)	
Byron Leftwich (2003)	
OPPONENT FUMBLE RECOVERIES	

FUMBLES LOST	
David Garrard (2009)	
Byron Leftwich (2003)	6
Blake Bortles (2015)	
David Garrard (2010)	
Several players tieu	3

# **SINGLE-GAME RECORDS**



# SCORING



POINTS	
James Stewart (Oct. 12, 1997 vs. Phi.)	30
Maurice Jones-Drew (Dec. 11, 2011 vs. T.B.)	24
Fred Taylor (Nov. 19, 2000 at Pit.)	
Several players tied	18

# FIELD GOALS Josh Scobee (Oct. 10, 2010 at Buf.) 5 Josh Scobee (Nov. 25, 2007 vs. Buf.) 5 Mike Hollis (Sept. 10, 2000 at Bal.) 5 Mike Hollis (Dec. 1, 1996 vs. Cin.) 5 Several players tied 4

# TOUCHDOWNS

James Stewart (Oct. 12, 1997 vs. Phi.)	. 5
Maurice Jones-Drew (Dec. 11, 2011 vs. T.B.)	
Fred Taylor (Nov. 19, 2000 at Pit.)	
Several players tied	

# 





# **PASSING**



# Mark Brunell (Sept. 22, 1996 at N.E.) 432 Mark Brunell (Oct. 20, 1996 at STL) 421 Mark Brunell (Sept. 10, 2000 at Bal.) 386 BLAKE BORTLES (Dec. 24, 2017 at S.F.) 382 BLAKE BORTLES (Nov. 8, 2015 at NYJ) 381 Mark Brunell (Sept. 20, 1998 vs. Bal.) 376 BLAKE BORTLES (Dec. 27, 2015 at N.O.) 368 Byron Leftwich (Oct. 10, 2004 at S.D.) 357 Mark Brunell (Dec. 1, 1996 vs. Cin.) 356 Chad Henne (Nov. 18, 2012 at Hou.) 354 Quinn Gray (Nov. 4, 2007 at N.O.) 354 Mark Brunell (Nov. 10, 1996 vs. Bal.) 354

**PASSING YARDS** 

# PASSING TDs

BLAKE BORTLES (Dec. 6, 2015 at Ten.) BLAKE BORTLES (Sept. 24, 2017 vs. Bal.)	
BLAKE BORTLES (Oct. 11, 2015 at T.B.)	
Chad Henne (Nov. 18, 2012 at Hou.)	4
David Garrard (Oct. 31, 2010 at Dal.)	4
Quinn Gray (Dec. 30, 2007 at Hou.)	4
Mark Brunell (Nov. 29, 1998 at Cin.)	4
Several players tied	3

# PASS ATTEMPTS

BLAKE BORTLES (Oct. 27, 2016 vs. Ten.)	54
Byron Leftwich (Oct. 10, 2004 at S.D.)	
BLAKE BORTLES (Oct. 18, 2015 vs. Hou.)	53
Mark Brunell (Oct. 20, 1996 at STL)	52
BLAKE BORTLES (Nov. 12, 2017 vs. LAC)	
Chad Henne (Dec. 29, 2013 at Ind.)	51
Chad Henne (Dec. 23, 2012 vs. N.E.)	51
BLAKE BORTLES (Dec. 24, 2017 at S.F.)	
BLAKE BORTLES (Oct. 4, 2015 at Ind.)	
Mark Brunell (Sept. 10, 2000 at Bal.)	

# **INTERCEPTIONS**

Mark Brunell (Oct. 20, 1996 at STL)	5
uke McCown (Sept. 18, 2011 at NYJ)	
David Garrard (Sept. 19, 2010 at S.D.)	
David Garrard (Nov. 12, 2006 vs. Hou.)	
Several players tied	3

## AVG. GAIN PER ATTEMPT (MIN. 20 ATTEMPTS)

avid Garrard (Oct. 21, 2010 at Dal.)	12.38
ob Johnson (Aug. 31, 1997 at Bal.)	12.25
yron Leftwich (Oct. 5, 2003 vs. S.D.)	12.00
lark Brunell (Nov. 1, 1998 at Bal.)	11.85
Nark Brunell (Nov. 21, 1999 vs. N.O.)	11.70
lark Brunell (Sept. 22, 1996 at N.E.)	11.08

# PASS COMPLETIONS

Mark Brunell (Oct. 20, 1996 at STL)	
Byron Leftwich (Oct. 10, 2004 at S.D.)	36
BLAKE BORTLES (Oct. 27, 2016 at Ten.)	
BLAKE BORTLES (Dec. 24, 2017 at S.F.)	
BLAKE BORTLES (Oct. 12, 2014 at Ten.)	
BLAKE BORTLES (Nov. 13, 2016 vs. Hou.)	
BLAKE BORTLES (Nov. 29, 2015 vs. S.D.)	
BLAKE BORTLES (Oct. 18, 2015 vs. Hou.)	
Chad Henne (Dec. 29, 2013 at Ind.)	
David Garrard (Oct. 18, 2009 vs. STL)	
Mark Brunell (Oct. 15, 1995 vs. Chi.)	

# COMPLETION % (MIN. 20 ATTEMPTS)

Mark Brunell (Sept. 7, 2003 at Car.)	85.2
Mark Brunell (Oct. 29, 2000 at Dal.)	83.3
Rob Johnson (Aug. 31, 1997 at Bal.)	83.3
David Garrard (Dec. 2, 2007 at Ind.)	82.8
David Garrard (Oct. 31, 2010 at Dal.)	81.0
David Garrard (Oct. 10, 2010 at Buf.)	80.0
Mark Brunell (Oct. 6, 1996 at N.O.)	80.0

# **SINGLE-GAME RECORDS**



# RUSHING

RUSHING ATTEMPTS



RUSHING YARDS	
Fred Taylor (Nov. 19, 2000 at Pit.)	234
Fred Taylor (Dec. 21, 2003 vs. N.O.)	
Maurice Jones-Drew (Dec. 5, 2010 at Ten.)	
Fred Taylor (Dec. 6, 1998 vs. Det.)	
LEONARD FOURNETTE (Oct. 8, 2017 at Pit.)	181
Fred Taylor (Dec. 3, 2000 vs. Cle.)	181
Maurice Jones-Drew (Sept. 23, 2012 at Ind.)	177
Maurice Jones-Drew (Nov. 1, 2009 at Ten.)	177
Maurice Jones-Drew (Jan. 1, 2012 vs. Ind.)	169
Maurice Jones-Drew (Dec. 10, 2006 vs. Ind.)	166
RUSHING TOUCHDOWNS	
James Chauset (Oct. 12, 1007 Db.; )	-

# Maurice Jones-Drew (Oct. 18, 2009 vs. STL) ........... 33

Fred Taylor (Nov. 23, 2003 at NYJ)...... 32 Fred Taylor (Dec. 17, 2000 at Cin.) ...... 32 Maurice Jones-Drew (Dec. 5, 2010 at Ten.)...... 31 

RUSHING AVERAGE (MIN. 10 ATTEMPTS) Maurice Jones-Drew (Dec. 10, 2006 vs. Ind.)..... 11.07 Maurice Jones-Drew (Oct. 14, 2007 vs. Hou.) ..... 10.42



# James Stewart (Oct. 12, 1997 vs. Phi.)....................... 5 Maurice Jones-Drew (Oct. 18, 2009 vs. STL) .................. 3

Maurice Jones-Drew (Sept. 27, 2009 at Hou.0 ......... 3  Fred Taylor (Oct. 31, 1999 at Cin.).....8.53 Maurice Jones-Drew (Sept. 24, 2006 at Ind.)......7.92 Stacey Mack (Dec. 30, 2001 vs. K.C.) ........................7.81 Fred Taylor (Nov. 19, 2000 at Pit.)......7.80 

# RECEIVING & YARDAGE



# **RECEPTIONS**

# Keenan McCardell (Oct. 20, 1996 at STL)...... 16 Justin Blackmon (Oct. 13, 2013 at Den.) ...... 14 Allen Hurns (Oct. 4, 2015 at Ind.) ...... 11 Keenan McCardell (Dec. 23, 2000 at NYG) ...... 11

Marcedes Lewis (Sept. 24, 2017 vs. Bal.)	. 3
Allen Robinson (Dec. 6, 2015 at Ten.)	
Jimmy Smith (Sept. 10, 2000 at Bal.)	
Several players tied	
pereint pungers eren inneren i	• -

# YARDS PER RECEPTION (MIN. 4 RECEPTIONS)

Justin Blackmon (Nov. 18, 2012 at Hou.)	33.
Ernest Wilford (Dec. 24, 2005 a tHou.)	29.
Andre Rison (Sept. 22, 1996 at N.E.)	
Jimmy Smith (Nov. 9, 1997 vs. K.C.)	

# RECEIVING YARDS

Jimmy Smith (Sept. 10, 2000 at Bal.)	291
Justin Blackmon (Nov. 18, 2012 at Hou.)	236
Keenan McCardell (Oct. 20, 1996 at STL	232
Jimmy Smith (Nov. 21, 1999 vs. N.O.)	220
Justin Blackmon (Oct. 13, 2013 at Den.)	190
KEELAN COLE (Dec. 17, 2017 vs. Hou.)	
Jimmy Smith (Jan. 2, 2000 vs. Cin.)	165
Jimmy Smith (Sept. 22, 1997 vs. Pit.)	164
Jimmy Smith (Dec. 1, 1996 vs. Cin.)	162
Pete Mitchell (Nov. 19, 1995 at T.B.)	16

# SCRIMMAGE YARDS

limmy Smith (Sept. 10, 2000 at Bal.)	291
red Taylor (Nov. 19, 2000 at Pit.)	248
red Taylor (Sept. 29, 2002 vs. NÝJ)	237
lustin Blackmon (Nov. 18, 2012 at Hou.)	236
Keenan McCardell (Oct. 20, 1996 at STL)	232
red Taylor (Dec. 21, 2003 at N.O.)	225
Maurice Jones-Drew (Nov. 21, 2010 vs. Cle.)	220
limmy Smith (Nov. 21, 1999 vs. N.O.)	220
red Taylor (Sept. 20, 1998 vs. Bal.)	213
red Taylor (Dec. 6, 1998 vs. Det.)	206



# **ALL-PURPOSE YARDS**

Maurice Jones-Drew (Dec. 10, 2006 vs. Ind.)	30
Jimmy Smith (Sept. 10, 2000 at Bal.)	29
Maurice Jones-Drew (Oct. 14, 2007 vs. Hou.)	260
Fred Taylor (Nov. 19, 2000 at Pit.)	
Maurice Jones-Drew (Sept. 24, 2006 at Ind.)	24
Fred Taylor (Sept. 29, 2002 vs. NYJ)	
Justin Blackmon (Nov. 18, 2012 at Hou.)	236
Keenan McCardell (Oct. 20, 1996 at STL)	23
Fred Taylor (Dec. 21, 2003 vs. N.O.)	22
Several players tied	220

# PUNTING





# **PUNTS**

Bryan Anger (Sept. 8, 2013 vs. K.C.)	. 11
Adam Podlesh (Nov. 16, 2008 vs. Ten.)	
Brad Nortman (Nov. 19, 2017 at Cle.)	
Brad Nortman (Nov. 12, 2017 vs. LAC)	9
Bryan Anger (Oct. 21, 2012 at Oak.)	9
Bryan Anger (Sept. 16, 2012 vs. Hou.)	9
Nick Harris (Dec. 24, 2011 at Ten.)	9
Nick Harris (Nov. 27, 2011 vs. Hou.)	9
Chris Hanson (Oct. 16, 2005 at Pit.)	9
Chris Hanson (Sept. 19, 2004 vs. Den.)	9
Bryan Barker (Sept. 25, 2000 at Ind.)	9
Bryan Barker (Nov. 14, 1999 vs Bal.)	9
Bryan Barker (Oct. 29, 1995 at Pit.)	9

## **PUNTS INSIDE 20**

Bryan Barker (Nov. 14, 1999	vs. Bal.) 8
Bryan Anger (Nov. 17, 2013 v	vs. Ari.) 6
Bryan Barker (Oct. 3, 1999 v	s. Pit.) 6

# GROSS AVERAGE (MIN. 4 PUNTS)

Bryan A	Anger (Dec. 23, 2012 vs. N.E.)	56.3
Bryan A	Anger (Oct. 11, 2015 at T.B.)	55.3
BRAD N	NORTMAN (Oct. 16, 2016 at Chi.)	55.0
Bryan B	Barker (Oct. 19, 1997 at Dal.)	53.8
BŘAD N	NORTMAN (Oct. 2, 2016 vs. Ind.)	53.6
Bryan A	Anger (Sept. 9, 2012 at Min.)	53.5
Bryan A	Anger (Sept. 23, 2012 at Ind.)	53.5

# **NET AVERAGE** (MIN. 4 PUNTS)

BRAD NORTMAN (Oct. 16, 2016 at Chi.)	52.
Bryan Anger (Nov. 4, 2012 vs. Det.)	
Adam Podlesh (Dec. 23, 2007 vs. Oak.)	
Chris Hanson (Nov. 10, 2002 vs. Was.)	
Bryan Anger (Dec. 26, 2012 at Mia.)	

# **SINGLE-GAME RECORDS**



# RETURNS



KICKOFF RETURNS	KICKU	)FF	KEI	UK	NS
-----------------	-------	-----	-----	----	----

Deji Karim (Oct. 18, 2010 vs. len.)	
Jermaine Lewis (Oct. 10, 2004 at S.D.)7	
Curtis Marsh (Nov. 12, 1995 vs. Sea.)	
Several players tied6	

## KICKOFF RETURN AVERAGE (MIN. 3 RETURNS)

Maurice Jones-Drew (Nov. 4, 2007 at N.O.)	47.33
Derrick Wimbush (Nov. 27, 2005 at Ari.)	46.00
Brian Witherspoon (Sept. 7, 2008 at Ten.)	41.33
Randy Jordan (Oct. 13, 1996 vs. NYJ)	39.67
Tiquan Underwood (Sept. 12, 2010 vs. Den.)	) 38.33



# KICKOFF RETURN YARDS

Reggie Barlow (Oct. 25, 1998 at Den.)	206
Jordan Todman (Sept. 28, 2014 at S.D.)	174
Jordan Todman (Nov. 2, 2014 at Cin.)	173
Curtis Marsh (Nov. 12, 1995 vs. Sea.)	169
Deji Karim (Oct. 18, 2010 vs. Ten.)	168
Reggie Barlow (Dec. 7, 1997 vs. N.E.)	157
Rashad Jennings (Nov. 18, 2012 at Hou.)	149
David Allen (Dec. 14, 2003 at N.E.)	147
Alvis Whitted (Dec. 26, 1999 at Ten.)	147
Mike Thomas (Nov. 1, 2009 at Ten.)	146

# **PUNT RETURNS**

Alvin Pearman (Dec. 18, 2005 vs. S.F.)	7
Alvin Pearman (Nov. 13, 2005 vs. Bal.)	7
Ace Sanders (Nov. 17, 2013 vs. Ari.)	6
Mike Thomas (Oct. 24, 2011 vs. Bal.)	
David Allen (Dec. 7, 2003 vs. Hou.)	6
Reggie Barlow (Dec. 3, 2000 vs. Cle.)	
R. Jay Soward (Oct. 8, 2000 vs. Bal.)	6
Reggie Barlow (Nov. 14, 1999 vs. Bal.)	6
Reggie Barlow (Sept. 20, 1998 vs. Bal.)	6
Several players tied	

## **PUNT RETURN TDs**

# KICKOFF RETURN TDs

MARQISE LEE (Dec. 18, 2016 at Hou.)	1
Maurice Jones-Drew (Nov. 4, 2007 at N.O.)	
Maurice Jones-Drew (Dec. 10, 2006 vs. Ind.)	
Derrick Wimbush (Nov. 27, 2005 at Ari.)	
Elvis Joseph (Nov. 18, 2001 at Pit.)	
Alvis Whitted (Dec. 26, 1999 at Ten.)	
Reggie Barlow (Dec. 7, 1997 vs. N.E.)	
,	

## **PUNT RETURN YARDS**

Reggie Barlow (Sept. 13, 1998 vs. K.C.)	
Mike Thomas (Dec. 19, 2010 at Ind.)	
JAYDON MICKENS (Dec. 10, 2017 vs. Sea.)	. 82
Desmond Howard (Sept. 24, 1995 vs. G.B.)	. 82
Reggie Barlow (Sept. 20, 1998 vs. Bal.)	. 81
Reggie Barlow (Nov. 21, 1999 vs. N.O.)	. 80
Reggie Barlow (Nov. 23, 1997 at Cin.)	. 79
Jermaine Lewis (Sept. 19, 2004 vs. Den.)	. 78
RASHAD GREENE SR. (Nov. 19, 2015 vs. Ten.)	.76
Reggie Barlow (Nov. 2, 1997 at Ten.)	. 76
Several players tied	. 73

# PUNT RETURN YARD AVG.

Reggie Barlow (Sept. 13, 1998 vs. K.C.)	44.6
Reggie Barlow (Nov. 23, 1997 at Cin.)	26.3
Reggie Barlow (Nov. 2, 1997 at Ten.)	25.3
Mike Thomas (Dec. 19, 2010 at Ind.)	24.7
Reggie Barlow (Nov. 29, 1998 at Cin.)	23.00
Brian Witherspoon (Nov. 29, 2009 at S.F.)	21.0
Desmond Howard (Sept. 24, 1995 vs. G.B.)	20.5
Dennis Northcutt (Dec. 9, 2007 vs. Car.)	20.00



# DEFENSE, FUMBLES & BLOCKS

# INTs RETURNED FOR TOUCHDOWN

A.J. BOUYE (Dec. 10, 2017 vs. Sea.)	2
TASHAUN GIPSON (Oct. 8, 2017 at Pit.)	
Davon House (Nov. 15, 2015 at Bal.)	
Derek Cox (Oct. 31, 2010 at Dal.)	
Rashean Mathis (Nov. 5, 2006 vs. Ten.)	
Rashean Mathis (Sept. 18, 2006 vs. Pit.)	
Terry Cousin (Nov. 13, 2005 vs. Bal.)	2
Rashean Mathis (Oct. 30, 2005 at STL)	
Donovin Darius (Jan. 2, 2005 at Oak.)	2
Rashean Mathis (Dec. 19, 2004 at G.B.)	2
Marlon McCree (Sept. 15, 2002 at K.C.)	
Rayna Stewart (Sept. 10, 2000 at Bal.)	2
Aaron Beasley (Sept. 12, 1999 vs. S.F.)	
Deon Figures (Aug. 31, 1997 at Bal.)	
Several players tied	

**INTERCEPTIONS** 

# **TAKEAWAYS**

Darren Carrington (Oct. 1, 1995 at Hou.).....3

# FORCED FUMBLES

## **OPPONENT FUMBLE RECOVERIES**

 Telvin Smith (Nov. 23, 2014 at Ind.)
 2

 Tony Brackens (Sept. 29, 1996 vs. Car.)
 2

 Darren Carrington (Oct. 1, 1995 at Hou.)
 2

# NRRY CHIERCIA (0-4 0 2017 -+ B+1)

BARRY CHURCH (Oct. 8, 2017 at Pit.)1
TELVIN SMITH (Oct. 8, 2017 at Pit.)1
JALEN RAMSEY (Dec. 24, 2016 vs. Ten.)1
TELVIN SMITH (Oct. 25, 2015 vs. Buf.)
Dwayne Gratz (Dec. 28, 2014 at Hou.)
Paul Posluszny (Oct. 13, 2013 at Den.)
Rashean Mathis (Sept. 21, 2008 at Ind.)
Rashean Mathis (Oct. 5, 2008 vs. Pit.)
Clint Ingram (Dec. 9, 2007 vs. Car.)
Aaron Glenn (Oct. 28, 2007 at T.B.)
Scott Starks (Nov. 5, 2006 vs. Ten.)
Mike Peterson (Nov. 13, 2005 vs. Bal.)
Rashean Mathis (Oct. 16, 2005 at Pit.)
Tony Brackens (Nov. 28, 1999 at Bal.)
Aaron Beasley (Sept. 26, 1999 vs. Ten.)
Aaron Beasley (Sept. 12, 1999 vs. S.F.)
Mickey Washington (Oct. 22, 1995 at Cle.)

# **BLOCKED PUNTS**

	52001125 1 01115	
На	n Skuta (Jan. 1, 2017 at IND)	1
J. Mi	Thomas (Sept. 8, 2013 vs. K.C.)	1
Ka	ssim Osgood (Dec. 15, 2011 at Atl.)	1
	shad Jennings (Sept. 19, 2010 at S.D.)	
	rge Cordova (Dec. 10, 2006 vs. Ind.)	
	rald Sensabaugh (Oct. 8, 2006 vs. NYJ)	
	rrick Wimbush (Oct. 9, 2005 vs. Cin.)	
	c Westmoreland (Oct. 27, 2002 vs. Hou.)	
	novin Darius (Sept. 10, 2001 vs. Pit.) novin Darius (Oct. 1, 2000 vs. Pit.)	
	ve Thomas (Nov. 14, 1999 vs. Bal.)	
Alv	vis Whitted (Nov. 1, 1998 at Bal.)	1
Da	ve Thomas (Oct. 12, 1997 vs. Phi.)	1
Mi	ke Dumas (Dec. 3, 1995 at Den.)	1
	, , , , , , , , , , , , , , , , , , , ,	

# SACKS

CALAIS CAMPBELL (Sept. 10, 2017 at Hou.) .	4.0
Chris Clemons (Nov. 23, 2014 at Ind.)	
Paul Spicer (Sept. 25, 2005 at NYJ)	3.0
John Henderson (Oct. 6, 2002 vs. Phi.)	
Kelvin Prichett (Oct. 5, 1997 vs. Cin.)	
, , , , , , , , , , , , , , , , , , , ,	

# **TACKLES**

II   N'   (N 05 0004 D   )	
Hardy Nickerson (Nov. 25, 2001 vs. Bal.)	. 2:
Russell Allen (Sept. 16, 2012 vs. Hou.)	. 22
Wali Rainer (Oct. 13, 2002 at Ten.)	. 22
T.J. Slaughter (Nov. 25, 2001 vs. Bal.)	. 22
Paul Posluszny (Dec. 19, 2012 at Mia.)	. 21
Bryan Schwartz (Dec. 17, 1995 at Det.)	
Russell Allen (Nov. 18, 2012 at Hou.)	. 20
Daryl Smith (Dec. 18, 2010 at Ind.)	
Kevin Hardy (Nov. 1, 1998 at Bal.)	. 20

# **BLOCKED FIELD GOALS**

Tyson Alualu (Dec. 27, 2015 at N.O.)
Chris Clemons (Sept. 13, 2015 vs. Car.)
Rashean Mathis (Oct. 2, 2005 vs. Den.)
John Henderson (Dec. 8, 2002 vs. Cle.)
Marcus Stroud (Sept. 8, 2002 vs. Ind.)
Marcus Stroud (Dec. 3, 2001 vs. G.B.)
Clyde Simmons (Sept. 22, 1997 vs. Pit.)
Clyde Simmons (Dec. 1, 1996 vs. Cin.)

**2018 JACKSONVILLE JAGUARS** 

# **ROOKIE RECORDS**

	P
Fred Taylor (1998) Maurice Jones-Dr Josh Scobee (2008) Seth Marler (2000) LEONARD FOURM Allen Hurns (2011) Justin Blackmon Willie Jackson (11) Matt Jones (2005) Hayden Epstein (11)	3) (2) (3) (4) (4) (5)
DA.	_
PA	
BLAKE BORTLES Byron Leftwich (I BLAKE BORTLES Byron Leftwich (I Byron Leftwich (I BLAKE BORTLES BLAKE BORTLES Byron Leftwich (I BLAKE BORTLES	0 ( De 0 ( ) Se No
PASS	C
Blake Bortles (2 Byron Leftwich (; Blaine Gabbert (2 Jonathan Quinn David Garrard (20 Rob Johnson (19 Matt Jones (2005 LaBrandon Toefie Ace Sanders (201	2( 2( (1 0( 9) 5)
PA	5
Byron Leftwich (i Blaine Gabbert (i BLAKE BORTLES	20

CORING & PASSING	Š
ORING & PASSINI	C
RING & PASSING	0
ING & PASSINI	R
NG & PASSINI	П
G & PASSINI	١
& PASSINI	G
PASSINI	R
ASSINI	P
SSINI	į
SINI	S
M	S
M	
	I
ŀ	ŀ



DOINTS (SEASON)	
POINTS (SEASON)	
Fred Taylor (1998)	102
Maurice Jones-Drew (2006)	96
Josh Scobee (2004)	93
Seth Marler (2003)	90
LEONARD FOURNÉTTE (2017)	79
Allen Hurns (2014)	36
Justin Blackmon (2012)	32
Willie Jackson (1995)	32
Matt Jones (2005)	
Hayden Epstein (2002)	
PASSING YARDS (GAME)	
BLAKE BORTLES (Oct. 12, 2014 at Ten.)	336
Byron Leftwich (Oct. 5, 2003 vs. S.D.)	
BLAKE BORTLES (Nov. 9, 2014 vs. Dal.)	
Byron Leftwich (Dec. 14, 2003)	
Byron Leftwich (Oct. 12, 2003)	
BLAKE BORTLES (Sept. 28, 2014 at S.D.)	
BLAKE BORTLES (Nov. 2, 2014 at Cin.)	247
Byron Leftwich (Sept. 28, 2003 at Hou.)	
D     (1   1   (N   20   2000 T.D.)	

TOUCHDOWNS (SEASON)	
Fred Taylor (1998)	17
Maurice Jones-Drew (2006)	
LEONARD FOURNETTE (2017)	
Allen Hurns (2014)	6
Matt Jones (2005)	5
Justin Blackmon (2012)	5
Greg Jones (2004)	3
LaBrandon Toefield (2003)	
Elvis Joseph (2001)	3
James Stewart (1995)	3

PASSING YARDS (SEASO	N)
LAKE BORTLES (2014)	2,908
yron Leftwich (2003)	
ľaine Gabbert (2011)	
onathan Quinn`(1998)	
avid Garrard (2002)	
aBrandon Toefield (2003)	32
ob Johnson (1995)	24
ce Sanders (2013)	21
latt Jones (2005)	12

PASSING YARDS (GAME)	
BLAKE BORTLES (Oct. 12, 2014 at Ten.)	33
Byron Leftwich (Oct. 5, 2003 vs. S.D.)	33
BLAKE BORTLES (Nov. 9, 2014 vs. Dal.)	29
Byron Leftwich (Dec. 14, 2003)	
Byron Leftwich (Oct. 12, 2003)	25
BLAKE BORTLES (Sept. 28, 2014 at S.D.)	25
BLAKE BORTLES (Nov. 2, 2014 at Cin.)	
Byron Leftwich (Sept. 28, 2003 at Hou.)	23
Byron Leftwich (Nov. 30, 2003 vs. T.B.)	22
BLAKE BORTLES (Sept. 21, 2014 vs. Ind.)	22

PASS ATTEMPTS (SEAS	ON)
BLAKE BORTLES (2014)	475
Byron Leftwich (2003)	418
Blaine Gabbert (2011)	
Jonathan Quinn`(1998)	64
David Garrard (2002)	
Rob Johnson (1995)	7
Matt Jones (2005)	3
LaBrandon Toefieĺd (2003)	2
Ace Sanders (2013)	

PASS ATTEMPTS (GAME)	
BLAKE BORTLES (Oct. 12, 2014 at Ten.)	46
Byron Leftwich (Oct. 12, 2003 vs. Mia.)	42
Blaine Gabbert (Dec. 24, 2011 at Ten.)	42
Blaine Gabbert (Oct. 2, 2011 vs. N.O.)	
Blaine Gabbert (Nov. 20, 2011 at Cle.)	
Byron Leftwich (Dec. 14, 2003 at N.E.)	
BLAKE BORTLES (Dec. 14, 2014 at Bal.)	
BLAKE BORTLES (Dec. 7, 2014 vs. Hou.)	
BLAKE BORTLES (Nov. 9, 2014 vs. Dal.)	37
BLAKE BORTLES (Sept. 28, 2014 at S.D.)	

PASS COMPLETIONS (SEAS	50N)
Blake Bortles (2014)	280
Byron Leftwich (2003)	
Bľaine Gabbert (2011)	210
Jonathan Quinn (1998)	
David Garrard (2002)	23
Rob Johnson (1995)	
Matt Jones (2005)	2
LaBrandon Toefield (2003)	
Ace Sanders (2013)	1

PASS COMPLETIONS (GAME)	
BLAKE BORTLES (Oct. 12, 2014 at Ten.)	32
BLAKE BORTLES (Sept. 28, 2014 at S.D.)	29
Byron Leftwich (Oct. 12, 2003 vs. Mia.)	24
BLAKE BORTLES (Nov. 9, 2014 vs. Dal.)	22
BLAKE BORTLES (Nov. 2, 2014 at Cin.)	22
BLAKE BORTLES (Oct. 5, 2014 vs. Pit.)	
Blaine Gabbert (Nov. 20, 2011 at Cle.)	
Byron Leftwich (Nov. 2, 2003 at Bal.)	22
Several players tied	

PASSING TDs (GAME)



PASSING TDs (SEASON)	
Byron Leftwich (2003)	
BLAKE BORTLES (2014)11	
Jonathan Quinn (1998)2	
David Garrard (2002) 1	
Ace Sanders (2013)	

INTERCEPTIONS (SEASON)

 BLAKE BORTLES (2014)
 17

 Byron Leftwich (2003)
 16

 Blaine Gabbert (2011)
 11

 Jonathan Quinn (1998)
 3

 Parid Garrard (2003)
 3

Rob Johnson (1995)......1

BLAKE BORTLES (Nov. 2, 2014 at Cin.)	2
BLAKE BORTLES (Sept. 21, 2014 vs. Ind.)	2
Blaine Gabbert (Dec. 11, 2011 vs. T.B.)	2
Blaine Gabbert (Dec. 5, 2011 vs. S.D.)	2
Byron Leftwich (Oct. 5, 2003 vs. S.D.)	2
Byron Leftwich (Nov. 30, 2003 vs. T.B.)	2
Several players tied	1

INTERCEPTIONS (GAME)	
BLAKE BORTLES (Oct. 19, 2014 vs. Cle.)	3
Byron Leftwich (Oct. 12, 2003 vs. Mia.)	
Byron Leftwich (Sept. 28, 2003 at Hou.)	
Several players tied	



# RUSHING



RUSHING YARDS (SEASON)	
red Taylor (1998)	
Maurice Jones-Drew (2006)	
T.J. YELDON (2015)	74
James Stewart (1995)	
BLAKE BORTLES (2014)	
Elvis Joseph (2001)	
aBrandon Toefield (2003)	
Rashad Jennings (2009)	
Greg Jones (2004)	16
Deji Karim (2010)	16

RUSHING YARDS (GAME)	
Fred Taylor (Dec. 6, 1998 vs. Det.)	181
Maurice Jones-Drew (Dec. 24, 2006 vs. N.E.) LEONARD FOURNETTE (Oct. 15, 2017 vs. LAR)	.131 <b>13</b> 0
Fred Taylor (Nov. 15, 1998 vs. T.B.) Fred Taylor (Sept. 20, 1998 vs. Bal.) Fred Taylor (Nov. 8, 1998 vs. Cin.)	.128
Fred Taylor (Sept. 27, 1998 at Ten.)	.116

RUSHING ATTEMPTS (SEASON)	
EONARD FOURNETTE (2017)	268
red Taylor (2003)	
.J. YELDON (2015)	182
Naurice Jones-Drew (2006)	166
ames Stewart (1995)	137
lvis Joseph (2001)	68
Greg Jones (2004)	62
BLAKE BORTLES (2014)	56
aBrandon Toefield (2003)	53
Blaine Gabbert (2011)	48

# **ROOKIE RECORDS**



# RUSHING



RUSHING ATTEMPTS (GAME)	
Fred Taylor (Dec. 6, 1998 vs. Det.)	. 32
LEONARD FOURNETTE (Oct. 8, 2017 at Pit.)	. 28
LEONARD FOURNETTE (Nov. 19, 2017 at Cle.)	. 28
Fred Taylor (Nov. 8, 1998 vs. Cin.)	. 27
LEONARD FOURNETTE (Sept. 10, 2017 at Hou.)	. 26
Maurice Jones-Drew (Dec. 17, 2006 at Ten.)	. 25
Fred Taylor (Sept. 27, 1998 at Ten.)	. 25
T.J. Yeldon (Sept. 20, 2015 vs. Mia.)	. 25
LEONARD FOURNETTE (Dec. 10, 2017 vs. Sea.)	. 24
LEONARD FOURNETTE (Oct. 1, 2017 at NYJ)	.24
Fred Taylor (Dec. 20, 1998 at Min.)	
Fred Taylor (Sept. 20, 1998 vs. Bal.)	. 23

RUSHING IDS (SEASON)	
Fred Taylor (1998)	14
Maurice Jones-Drew (2006)	13
LEONARD FOURNETTE (2017)	9
Greg Jones (2004)	
T.J. Yeldon (2015)	2
Storm Johnson (2014)	
Byron Leftwich (2003)	2
LaBrandon Toefield (2003)	
David Garrard (2002)	
James Stewart (1995)	
• •	

RUSHING IDS (GAME)	
Fred Taylor (Nov. 15, 1998 vs. T.B.)	. 3
LEONARD FOURNETTE (Oct. 8, 2017)	
Maurice Jones-Drew (Dec. 24, 2006 vs. N.E.)	
Maurice Jones-Drew (Dec. 10, 2006 vs. Ind.)	. 2
Maurice Jones-Drew (Oct. 8, 2006 vs. NYJ)	. 2
David Garrard (Oct. 13, 2002 at Ten.)	. 2
Fred Taylor (Oct. 12, 1998 vs. Mia.)	
Fred Taylor (Dec. 6, 1998 vs. Det.)	. 2
Several players tied	. 1



# RECEIVING & YARDAGE

RECEPTIONS (GAME)



RECEPTIONS (SEASON)
Justin Blackmon (2012)       64         Willie Jackson (1995)       53         Allen Hurns (2014)       51         Ace Sanders (2013)       51         Allen Robinson (2014)       48         Mike Thomas (2009)       48         Maurice Jones-Drew (2006)       46         Fred Taylor (1998)       44         KEELAN COLE (2017)       42         Pete Mitchell (1995)       41

` '	
Pete Mitchell (Nov. 19, 1995 at T.B.) 1	
Fred Taylor (Sept. 20, 1998 vs. Bal.)	9
Allen Robinson (Oct. 12, 2014 at Ten.)	8
Ace Sanders (Dec. 1, 2013 at Cle.)	8
Ace Sanders (Nov. 17, 2013 vs. Ari.)	8
Zach Miller (Jan. 3, 2010 at Cle.)	8
Several players tied	7
YARDS/REC. (SEASON) (MIN. 25 RECEPTIONS)	

Justin Blackmon (2012)	86
KEELAN COLE (2017)	
Allen Hurns (2014)	67
Willie Jackson (1995)	
Allen Robinson (2014)	
Pete Mitchell (1995)	52
Ace Sanders (2013)	
Mike Thomas (2009)	
Maurice Jones-Drew (2006)	43
Matt Jones (2005)	
YARDS/REC. (GAME) (MIN. 4 RECEPTIONS)	

**RECEIVING YARDS (SEASON)** 

RECEIVING TDs (SEASON)	
Allen Hurns (2014)	6
Justin Blackmon (2012)	
Matt Jones (2005)	5
Willie Jackson (1995)	5
KEELAN COLE (2017)	
Fred Taylor (1998)	3
Several playèrs tiéd	2
CCDTHILLAGE VARRC (CEACON)	

, , , , , , , , , , , , , , , , , , , ,	
KEELAN COLE (2017)	17.80
Justin Blackmon (2012)	
Allen Hurns (2014)	
Pete Mitchell (1995)	12.85
Matt Jones (2005)	12.00
Allen Robinson (2014)	11.42
MARQISE LEE (2014)	11.41
Villie Jackson (1995)	
Reggie Williams (2004)	9.93
red Taylor (1998)	
Ace Sanders (2013)	9.49
ALL-PURPOSE YARDS (SEASON)	)

Justin Blackmon (Nov. 18, 2012 at Hou.) 33. Allen Hurns (Sept. 7, 2014 at Phi.) 27. KEELAN COLE (Dec. 17, 2017 vs. Hou.) 28. Matt Jones (Nov. 13, 2005 vs. Bal.) 23. Willie Jackson (Dec. 24, 1995 vs. Cle.) 20. T.J. YELDON (Dec. 6, 2015 at Ten.) 19.
Willie Jackson (Dec. 24, 1995 vs. Ćle.) 20.
Willie Jackson (Dec. 10, 1995 vs. Ind.) 18. Allen Robinson (Sept. 14, 2014 at Was.) 18.

SCRIMMAGE YARDS (SEASON)	
red Taylor (1998)	1,37 1,34 1,01 88
James Stewart (1995)	

ce Sanders (2013)	9.49
ALL-PURPOSE YARDS (SEASO	ON)
Maurice Jones-Drew (2006) red Taylor (1998) Brian Witherspoon (2008) Deji Karim (2010)	1,65 1,44 1,41
EONARD FOURNETTE (2017)	1,30

100-YARD RECEIVING GAMES (SEASON)
KEELAN COLE (2017)
Allen Hurns (2014)
Justin Blackmon (2012)
Matt Jones (2005)
Pete Mitchell (1995)

 TACKLES (SEASON)

 Bryan Schwartz (1995)
 161

 Kevin Hardy (1996)
 130

 Clint Ingram (2006)
 117



# DEFENSE





SACKS (S	SEASON)
----------	---------

(,	
ANNICK NGAKOUE (2016)	8.0
Tony Brackens (1996)	
John Henderson (2002)	6.5
Kevin Hardy (1996)	
「yson Alualu (201ó)	3.5
Derrick Harvey (2008)	3.5
Bobby McCray (2004)	3.5
Chris Smith (2014)	3.0
Akin Ayodele (2002)	3.0
arry Smith (1999)	

# 

TACKLES (GAME)						
Bryan	Schwartz Schwartz Schwartz	Dec.	24,	1995	vs. Cle	.)

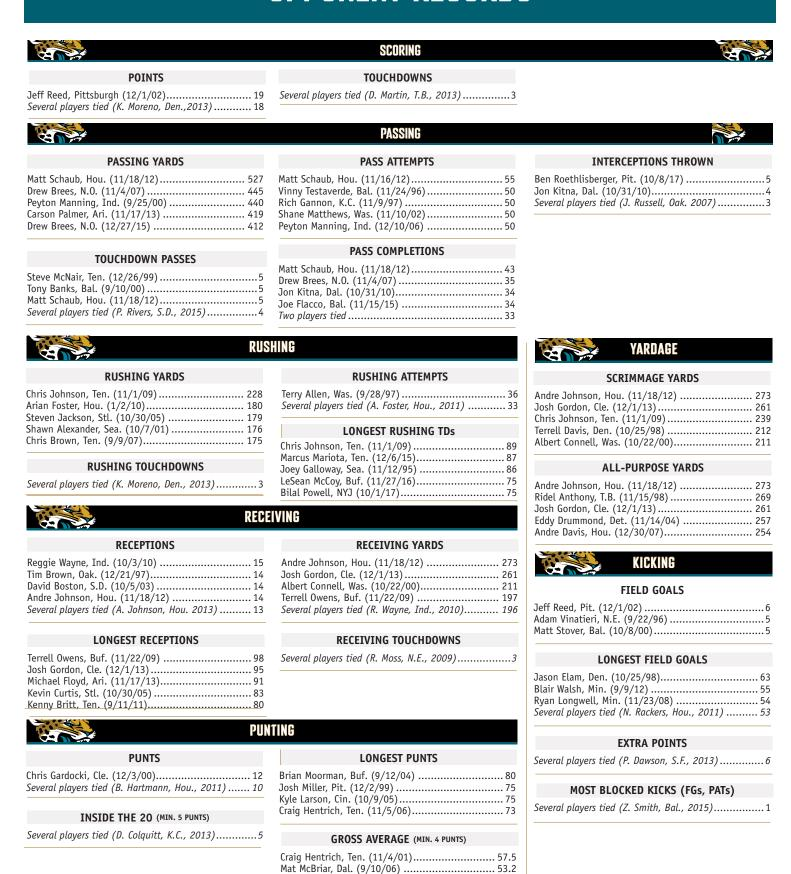
INTERCEPTIONS	(SEASON)

Reggie Nelson (2007)	5
Derek Cox (2009)	4
Several players tied	2

# TAKEAWAYS (SEASON)

Derek Cox (2009)	5
Reggie Nelson (2007)	5
Fernando Bryant (1999)	

# **OPPONENT RECORDS**



Josh Miller, Pit. (12/2/99) ...... 52.7

# **OPPONENT RECORDS**

To the second	XXXXX

# DEFENSE



	SACKS
F	
(	Connor Barwin, Hou. (11/27/11)4.0
J	ohn Abraham, Atl. (12/15/11)
V	Vhitney Mercilus, Hou. (1/3/16)3.5

# **TACKLES** Keith Brooking, Atl. (12/28/03) 15 Jonathan Joseph, Cin. (11/2/08) 15 Jerod Mayo, N.E. (12/27/09) 15

# INTERCEPTIONS Samari Rolle, Ten. (12/26/99).....3 Several players tied (M.Williams, NYJ, 2015) ......2

LONGEST INTERCEPTION RETURN TDs	
Anthony Henry, Cle. (12/16/01)	97t
Anthony Parker, Stl. (10/20/96)	92t
Adam Jones, Ten. (12/17/06)	83t
Matt Giordano, Stl. (10/6/12)	82t



# RETURNS



PUNT RETURNS	
Jacoby Jones, Hou. (11/27/11)	7
	_

# **PUNT RETURN YARDS**

Eddie Drummond, Det. (11/14/04)	199
Darius Reynaud, Ten. (12/30/12)	160
Jacoby Jones, Hou. (11/27/11)	116
Roscoe Parrish, Buf. (11/26/06)	

# LONGEST PUNT RETURNS

Eddie Drummond, Det. (11/14/04)	83
Peter Warrick, Cin. (12/17/00)	
Terrence Wilkins, Ind. (9/24/06)	
Roscoe Parrish, Buf. (11/26/06)	

## KICKOFF RETURNS

MarTey Jenkins, Ari. (12/10/00)	8
Nate Jacquet, Min. (12/23/01)	
Justin Miller, NYJ (10/8/06)	

# KICKOFF RETURN YARDS

Andre Davis, Hou. (12/30/07)	234
Glyn Milburn, Chi. (9/6/98)	197
Adam Jones, Ten. (11/20/05)	196

# LONGEST KICKOFF RETURNS

Andre Davis, Hou. (12/30/07)	104
Pharoh Cooper, LAR (10/15/17)	
Andre Davis, Hou. (12/30/07)	
Aaron Bailey, Ind. (12/10/95)	
Chad Simpson, Ind. (12/17/09)	
chaa 5111p3011, 111a. (12/11/05)	•••••



	SCORING	
CAREER POINTS	CAREER TOUCHDOWNS	CAREER EXTRA POINTS MADE
Mike Hollis (1996-99)	Jimmy Smith (1996-99, 2005)	Mike Hollis (1995-99)
Jimmy Smith (1996-99, 2005)	LEONARD FOURNETTE (2017)4	JOSH LAMBO (2017)
LEONARD FOURNETTE (2017)24	Fred Taylor (1998-99, 2005, 2007)4	Josh Scobee (2005, 2007)
Fred Taylor (1998-99, 2005, 2007)	Natrone Means (1996-97)3	EXTRA POINTS MADE IN A GAME
Natrone Means (1996-97)	CAREER FIELD GOALS MADE	Mike Hollis (Jan. 15, 2000 vs. Mia)
JOSH LAMBO (2017)	Mike Hollis (1996-99)	JOSH LAMBO (Jan. 14, 2017 at Pit.)
POINTS IN A GAME	<b>JOSH LAMBO (2017)</b>	Josh Scobee (Jan. 5, 2008 at Pit)
LEONARD FOURNETTE (Jan. 14, 2018 at Pit.)18	FIELD GOALS MADE IN A GAME	CONSECUTIVE EXTRA POINTS
Mike Hollis (Jan. 15, 2000 vs. Mia)		Mike Hollis (1995-99)2
Mike Hollis (Dec. 28, 1996 at Buf)	Mike Hollis (Jan. 3, 1999 vs. N.E.)	JOSH LAMBÒ (2017)
Mike Hollis (Jan. 4, 1997 at Den)	Mike Hollis (Jan. 4, 1997 at Den)3	SERVICE
Jimmy Smith (Jan. 10, 1999 at NYJ)	CONSECUTIVE GAMES SCORING A FIELD GOAL	SERVICE
Jimmy Smith (Jan. 15, 2000 vs. Mia)		GAMES PLAYED
Maurice Jones-Drew (Jan. 5, 2008 at Pit)	Mike Hollis (Dec. 28, 1996-Jan. 15, 2000)	
CONSECUTIVE GAMES SCORING	Josh Scobee (Jan. 7, 2006-Jan. 12, 2008)	Jimmy Smith (1996-99, 2005) Bryan Barker (1999-99)
	CONCECUTIVE FIELD COALS MADE	Reggie Barlow (1996-99)
Mike Hollis (Dec. 28, 1996-Jan. 10, 1999)	CONSECUTIVE FIELD GOALS MADE	Aaron Beasley (1996-99)
Jimmy Smith (Jan. 3, 1999-Jan. 15, 2000)	Mike Hollis (Dec. 28, 1996-Jan. 15, 2000)	Mark Brunell (1996-99)
Josh Scobee (Jan. 7, 2006-Jan. 12, 2008)	JOSH LAMBO (Jan. 7 - Jan. 21, 2018)4	Ben Coleman (1996-99)
CONSECUTIVE GAMES SCORING A TD	HIGHEST FIELD GOAL PERCENTAGE	Mike Hollis (1996-99)
Jimmy Smith (Jan. 3, 1999-Jan. 15, 2000)	JOSH LAMBO (2017)100.0	Keenan McCardell (1996-99)
LEONARD FOURNETTE (Jan. 14 - Jan. 21, 2018)2	Mike Hollis (1996-99)88.9	Leon Searcy (1996-99)
Natrone Means (Dec. 28, 1996-Jan. 4, 1997)2	Josh Scobee (2005, 2007)66.7	GAMES STARTED
Jimmy Smith (Dec. 28, 1996-Jan. 4, 1997)	LONGEST FIELD GOALS	Jimmy Smith(1996-99, 2005)
TOUCHDOWNS IN A GAME	JOSH LAMBO (Jan. 21, 2018 at N.E.)54	Mark Brunell (1996-99)
	Mike Hollis (Jan. 4, 1997 at Den)	Ben Coleman (1996-99)
LEONARD FOURNETTE (Jan. 14, 2018 at Pit.)3  Jimmy Smith (Jan. 10, 1999 at NYJ)	<b>JOSH LAMBO (Jan. 14, 2018 at Pit.)45</b> Mike Hollis (Dec. 28, 1996 at Buf)	Keenan McCardell (1996-99)
Jimmy Smith (Jan. 15, 2000 vs. Mia)	Mike Hollis (Jan. 1, 2000 vs. Mia)	Leon Searcy (1996-99) Kevin Hardy (1996-99)
Fred Taylor (Jan. 15, 2000 vs. Mia)	JOSH LAMBO (Jan. 7, 2018 vs. BUF)44	Reviii Hailuy (1990-99)
Fred Taylor (Jan. 15, 2000 vs. Mia)		keviii naiuy (1990-99)
	JOSH LAMBO (Jan. 7, 2018 vs. BUF)44	reviii naiuy (1990-99)
Maurice Jones-Drew (Jan. 5, 2008 vs. Pit)	JOSH LAMBO (Jan. 7, 2018 vs. BUF)44 JOSH LAMBO (Jan. 21, 2018 at N.E.)43	CAREER INTERCEPTIONS THROWN
Maurice Jones-Drew (Jan. 5, 2008 vs. Pit)	JOSH LAMBO (Jan. 7, 2018 vs. BUF)	
CAREER PASSING YARDS  Mark Brunell (1996-99)	JOSH LAMBO (Jan. 7, 2018 vs. BUF)	CAREER INTERCEPTIONS THROWN  Mark Brunell (1996-99)
Maurice Jones-Drew (Jan. 5, 2008 vs. Pit)         CAREER PASSING YARDS         Mark Brunell (1996-99)       1,525         BLAKE BORTLES (2017)       594         David Garrard (2005, 2007)       486	JOSH LAMBO (Jan. 7, 2018 vs. BUF)	CAREER INTERCEPTIONS THROWN  Mark Brunell (1996-99)
CAREER PASSING YARDS         Mark Brunell (1996-99)       1,525         BLAKE BORTLES (2017)       594         David Garrard (2005, 2007)       486         Bryon Leftwich (2005)       179	JOSH LAMBO (Jan. 7, 2018 vs. BUF)	CAREER INTERCEPTIONS THROWN  Mark Brunell (1996-99)
CAREER PASSING YARDS         Mark Brunell (1996-99)       1,525         BLAKE BORTLES (2017)       594         David Garrard (2005, 2007)       486         Bryon Leftwich (2005)       179         PASSING YARDS IN A GAME	JOSH LAMBO (Jan. 7, 2018 vs. BUF)	CAREER INTERCEPTIONS THROWN  Mark Brunell (1996-99)
Maurice Jones-Drew (Jan. 5, 2008 vs. Pit)         CAREER PASSING YARDS         Mark Brunell (1996-99)       1,525         BLAKE BORTLES (2017)       594         David Garrard (2005, 2007)       486         Bryon Leftwich (2005)       179         PASSING YARDS IN A GAME         BLAKE BORTLES (Jan. 21, 2018 at N.E.)       293	JOSH LAMBO (Jan. 7, 2018 vs. BUF)	CAREER INTERCEPTIONS THROWN  Mark Brunell (1996-99)
Maurice Jones-Drew (Jan. 5, 2008 vs. Pit)         CAREER PASSING YARDS         Mark Brunell (1996-99)       1,525         BLAKE BORTLES (2017)       594         David Garrard (2005, 2007)       486         Bryon Leftwich (2005)       179         PASSING YARDS IN A GAME         BLAKE BORTLES (Jan. 21, 2018 at N.E.)       293         David Garrard (Jan. 12, 2008 at N.E.)       278	JOSH LAMBO (Jan. 7, 2018 vs. BUF)	CAREER INTERCEPTIONS THROWN  Mark Brunell (1996-99)
Maurice Jones-Drew (Jan. 5, 2008 vs. Pit)         CAREER PASSING YARDS         Mark Brunell (1996-99)       1,525         BLAKE BORTLES (2017)       594         David Garrard (2005, 2007)       486         Bryon Leftwich (2005)       179         PASSING YARDS IN A GAME         BLAKE BORTLES (Jan. 21, 2018 at N.E.)       293	JOSH LAMBO (Jan. 7, 2018 vs. BUF)	CAREER INTERCEPTIONS THROWN  Mark Brunell (1996-99)
CAREER PASSING YARDS         Mark Brunell (1996-99)       1,525         BLAKE BORTLES (2017)       594         David Garrard (2005, 2007)       486         Bryon Leftwich (2005)       179         PASSING YARDS IN A GAME         BLAKE BORTLES (Jan. 21, 2018 at N.E.)       293         David Garrard (Jan. 12, 2008 at N.E.)       278         Mark Brunell (Jan. 4, 1997 at Den)       245         Mark Brunell (Dec. 28, 1996 at Buf)       239         Mark Brunell (Jan. 23, 2000 vs. Ten)       226	JOSH LAMBO (Jan. 7, 2018 vs. BUF)	CAREER INTERCEPTIONS THROWN  Mark Brunell (1996-99) 10 David Garrard (2005, 2007) 13 Bryon Leftwich (2005) 14 Jay Fiedler (1999) 15  INTERCEPTIONS THROWN IN A GAME  Mark Brunell (Jan. 10, 1999 at NYJ) 16 Mark Brunell (Dec. 28, 1996 at Buf) 17 Mark Brunell (Jan. 12, 1997 at N.E.) 17 Mark Brunell (Jan. 23, 2000 vs. Ten) 18
CAREER PASSING YARDS         Mark Brunell (1996-99)       1,525         BLAKE BORTLES (2017)       594         David Garrard (2005, 2007)       486         Bryon Leftwich (2005)       179         PASSING YARDS IN A GAME         BLAKE BORTLES (Jan. 21, 2018 at N.E.)       293         David Garrard (Jan. 12, 2008 at N.E.)       278         Mark Brunell (Jan. 4, 1997 at Den)       245         Mark Brunell (Dec. 28, 1996 at Buf)       239	JOSH LAMBO (Jan. 7, 2018 vs. BUF)	CAREER INTERCEPTIONS THROWN  Mark Brunell (1996-99) 10  David Garrard (2005, 2007) 15  Bryon Leftwich (2005) 17  INTERCEPTIONS THROWN IN A GAME  Mark Brunell (Jan. 10, 1999 at NYJ) 16  Mark Brunell (Dec. 28, 1996 at Buf) 17  Mark Brunell (Jan. 12, 1997 at N.E.) 17  Mark Brunell (Jan. 23, 2000 vs. Ten) 17  David Garrard (Jan. 5, 2008 at Pit) 18
CAREER PASSING YARDS         Mark Brunell (1996-99)       1,525         BLAKE BORTLES (2017)       594         David Garrard (2005, 2007)       486         Bryon Leftwich (2005)       179         PASSING YARDS IN A GAME         BLAKE BORTLES (Jan. 21, 2018 at N.E.)       293         David Garrard (Jan. 12, 2008 at N.E.)       278         Mark Brunell (Jan. 4, 1997 at Den)       245         Mark Brunell (Dec. 28, 1996 at Buf)       239         Mark Brunell (Jan. 23, 2000 vs. Ten)       226	SAME	CAREER INTERCEPTIONS THROWN  Mark Brunell (1996-99)
CAREER PASSING YARDS         Mark Brunell (1996-99)       1,525         BLAKE BORTLES (2017)       594         David Garrard (2005, 2007)       486         Bryon Leftwich (2005)       179         PASSING YARDS IN A GAME         BLAKE BORTLES (Jan. 21, 2018 at N.E.)       293         David Garrard (Jan. 12, 2008 at N.E.)       278         Mark Brunell (Jan. 4, 1997 at Den)       245         Mark Brunell (Dec. 28, 1996 at Buf)       239         Mark Brunell (Jan. 23, 2000 vs. Ten)       226         BLAKE BORTLES (Jan. 14, 2018 at Pit.)       214	JOSH LAMBO (Jan. 7, 2018 vs. BUF)	CAREER INTERCEPTIONS THROWN  Mark Brunell (1996-99)
CAREER PASSING YARDS  Mark Brunell (1996-99) 1,525 BLAKE BORTLES (2017) 594 David Garrard (2005, 2007) 486 Bryon Leftwich (2005) 179  PASSING YARDS IN A GAME  BLAKE BORTLES (Jan. 21, 2018 at N.E.) 293 David Garrard (Jan. 12, 2008 at N.E.) 278 Mark Brunell (Jan. 4, 1997 at Den) 245 Mark Brunell (Dec. 28, 1996 at Buf) 239 Mark Brunell (Jan. 23, 2000 vs. Ten) 226 BLAKE BORTLES (Jan. 14, 2018 at Pit.) 214  CAREER PASS ATTEMPTS  Mark Brunell (1996-99) 244 BLAKE BORTLES (2017) 85	SAME	CAREER INTERCEPTIONS THROWN  Mark Brunell (1996-99)
CAREER PASSING YARDS         Mark Brunell (1996-99)       1,525         BLAKE BORTLES (2017)       594         David Garrard (2005, 2007)       486         Bryon Leftwich (2005)       179         PASSING YARDS IN A GAME         BLAKE BORTLES (Jan. 21, 2018 at N.E.)       293         David Garrard (Jan. 12, 2008 at N.E.)       278         Mark Brunell (Jan. 4, 1997 at Den)       245         Mark Brunell (Dec. 28, 1996 at Buf)       239         Mark Brunell (Jan. 23, 2000 vs. Ten)       226         BLAKE BORTLES (Jan. 14, 2018 at Pit.)       214         CAREER PASS ATTEMPTS         Mark Brunell (1996-99)       244         BLAKE BORTLES (2017)       85         David Garrard (2005, 2007)       62	SAME	CAREER INTERCEPTIONS THROWN  Mark Brunell (1996-99)
CAREER PASSING YARDS  Mark Brunell (1996-99)	CAREER PASS COMPLETIONS   124	CAREER INTERCEPTIONS THROWN  Mark Brunell (1996-99)
CAREER PASSING YARDS  Mark Brunell (1996-99) 1,525 BLAKE BORTLES (2017) 594 David Garrard (2005, 2007) 486 Bryon Leftwich (2005) 179  PASSING YARDS IN A GAME  BLAKE BORTLES (Jan. 21, 2018 at N.E.) 293 David Garrard (Jan. 12, 2008 at N.E.) 278 Mark Brunell (Jan. 4, 1997 at Den) 245 Mark Brunell (Jan. 23, 2000 vs. Ten) 226 BLAKE BORTLES (Jan. 14, 2018 at Pit.) 214  CAREER PASS ATTEMPTS  Mark Brunell (1996-99) 244 BLAKE BORTLES (2017) 85 David Garrard (2005, 2007) 62 Bryon Leftwich (2005) 31 Jay Fiedler (1999) 11	CAREER PASS COMPLETIONS   124	CAREER INTERCEPTIONS THROWN  Mark Brunell (1996-99)
CAREER PASSING YARDS  Mark Brunell (1996-99) 1,525  BLAKE BORTLES (2017) 594  David Garrard (2005, 2007) 486  Bryon Leftwich (2005) 179  PASSING YARDS IN A GAME  BLAKE BORTLES (Jan. 21, 2018 at N.E.) 293  David Garrard (Jan. 12, 2008 at N.E.) 278  Mark Brunell (Jan. 4, 1997 at Den) 245  Mark Brunell (Dec. 28, 1996 at Buf) 239  Mark Brunell (Jan. 23, 2000 vs. Ten) 226  BLAKE BORTLES (Jan. 14, 2018 at Pit.) 214  CAREER PASS ATTEMPTS  Mark Brunell (1996-99) 244  BLAKE BORTLES (2017) 85  David Garrard (2005, 2007) 62  Bryon Leftwich (2005) 31  Jay Fiedler (1999) 11	CAREER PASS COMPLETIONS   124	CAREER INTERCEPTIONS THROWN  Mark Brunell (1996-99)
CAREER PASSING YARDS  Mark Brunell (1996-99) 1,525 BLAKE BORTLES (2017) 594 David Garrard (2005, 2007) 486 Bryon Leftwich (2005) 179  PASSING YARDS IN A GAME  BLAKE BORTLES (Jan. 21, 2018 at N.E.) 293 David Garrard (Jan. 12, 2008 at N.E.) 278 Mark Brunell (Jan. 4, 1997 at Den) 245 Mark Brunell (Jan. 23, 2000 vs. Ten) 226 BLAKE BORTLES (Jan. 14, 2018 at Pit.) 214  CAREER PASS ATTEMPTS  Mark Brunell (1996-99) 244 BLAKE BORTLES (2017) 85 David Garrard (2005, 2007) 62 Bryon Leftwich (2005) 31 Jay Fiedler (1999) 11  PASS ATTEMPTS IN A GAME  Mark Brunell (Jan. 12, 1997 at N.E.) 38	JOSH LAMBO (Jan. 7, 2018 vs. BUF)	CAREER INTERCEPTIONS THROWN  Mark Brunell (1996-99)
CAREER PASSING YARDS  Mark Brunell (1996-99) 1,525  BLAKE BORTLES (2017) 594  David Garrard (2005, 2007) 486  Bryon Leftwich (2005) 179  PASSING YARDS IN A GAME  BLAKE BORTLES (Jan. 21, 2018 at N.E.) 293  David Garrard (Jan. 12, 2008 at N.E.) 278  Mark Brunell (Jan. 4, 1997 at Den) 245  Mark Brunell (Jan. 23, 2000 vs. Ten) 226  BLAKE BORTLES (Jan. 14, 2018 at Pit.) 214  CAREER PASS ATTEMPTS  Mark Brunell (1996-99) 244  BLAKE BORTLES (2017) 85  David Garrard (2005, 2007) 62  Bryon Leftwich (2005) 31  Jay Fiedler (1999) 11  PASS ATTEMPTS IN A GAME  Mark Brunell (Jan. 12, 1997 at N.E.) 38  Mark Brunell (Jan. 12, 1997 at N.E.) 38  Mark Brunell (Jan. 23, 2000 vs. Ten) 38	CAREER PASS COMPLETIONS   124	CAREER INTERCEPTIONS THROWN  Mark Brunell (1996-99)
CAREER PASSING YARDS  Mark Brunell (1996-99) 1,525 BLAKE BORTLES (2017) 594 David Garrard (2005, 2007) 486 Bryon Leftwich (2005) 179  PASSING YARDS IN A GAME  BLAKE BORTLES (Jan. 21, 2018 at N.E.) 293 David Garrard (Jan. 12, 2008 at N.E.) 278 Mark Brunell (Jan. 4, 1997 at Den) 245 Mark Brunell (Jan. 23, 2000 vs. Ten) 226 BLAKE BORTLES (Jan. 14, 2018 at Pit.) 214  CAREER PASS ATTEMPTS  Mark Brunell (1996-99) 244 BLAKE BORTLES (2017) 85 David Garrard (2005, 2007) 62 Bryon Leftwich (2005) 31 Jay Fiedler (1999) 11  PASS ATTEMPTS IN A GAME  Mark Brunell (Jan. 12, 1997 at N.E.) 38	CAREER PASS COMPLETIONS   124	CAREER INTERCEPTIONS THROWN  Mark Brunell (1996-99)
CAREER PASSING YARDS  Mark Brunell (1996-99) 1,525 BLAKE BORTLES (2017) 594 David Garrard (2005, 2007) 486 Bryon Leftwich (2005) 179  PASSING YARDS IN A GAME  BLAKE BORTLES (Jan. 21, 2018 at N.E.) 293 David Garrard (Jan. 12, 2008 at N.E.) 278 Mark Brunell (Jan. 4, 1997 at Den) 245 Mark Brunell (Jan. 23, 2000 vs. Ten) 226 BLAKE BORTLES (Jan. 14, 2018 at Pit.) 214  CAREER PASS ATTEMPTS  Mark Brunell (1996-99) 244 BLAKE BORTLES (2017) 85 David Garrard (2005, 2007) 62 Bryon Leftwich (2005) 31 Jay Fiedler (1999) 11  PASS ATTEMPTS IN A GAME  Mark Brunell (Jan. 12, 1997 at N.E.) 38 Mark Brunell (Jan. 23, 2000 vs. Ten) 38 Mark Brunell (Jan. 21, 2018 at N.E.) 38 Mark Brunell (Jan. 12, 1997 at N.E.) 38 Mark Brunell (Jan. 23, 2000 vs. Ten) 38 BLAKE BORTLES (Jan. 21, 2018 at N.E.) 36 Mark Brunell (Jan. 3, 1999 vs. N.E.) 34	CAREER PASS COMPLETIONS   124	CAREER INTERCEPTIONS THROWN  Mark Brunell (1996-99)
CAREER PASSING YARDS  Mark Brunell (1996-99) 1,525  BLAKE BORTLES (2017) 594  David Garrard (2005, 2007) 486  Bryon Leftwich (2005) 179  PASSING YARDS IN A GAME  BLAKE BORTLES (Jan. 21, 2018 at N.E.) 293  David Garrard (Jan. 12, 2008 at N.E.) 278  Mark Brunell (Jan. 4, 1997 at Den) 245  Mark Brunell (Dec. 28, 1996 at Buf) 239  Mark Brunell (Jan. 23, 2000 vs. Ten) 226  BLAKE BORTLES (Jan. 14, 2018 at Pit.) 214  CAREER PASS ATTEMPTS  Mark Brunell (1996-99) 244  BLAKE BORTLES (2017) 85  David Garrard (2005, 2007) 62  Bryon Leftwich (2005) 31  Jay Fiedler (1999) 11  PASS ATTEMPTS IN A GAME  Mark Brunell (Jan. 12, 1997 at N.E.) 38  Mark Brunell (Jan. 23, 2000 vs. Ten) 38  Mark Brunell (Jan. 21, 2018 at N.E.) 36  Mark Brunell (Jan. 21, 2018 at N.E.) 36  Mark Brunell (Jan. 3, 1999 vs. N.E.) 34  AVG. GAIN PER ATTEMPT (MIN. 15 ATTEMPTS)	DOSH LAMBO (Jan. 7, 2018 vs. BUF)	CAREER INTERCEPTIONS THROWN  Mark Brunell (1996-99)
CAREER PASSING YARDS  Mark Brunell (1996-99) 1,525 BLAKE BORTLES (2017) 594 David Garrard (2005, 2007) 486 Bryon Leftwich (2005) 179  PASSING YARDS IN A GAME  BLAKE BORTLES (Jan. 21, 2018 at N.E.) 293 David Garrard (Jan. 12, 2008 at N.E.) 278 Mark Brunell (Jan. 4, 1997 at Den) 245 Mark Brunell (Jan. 23, 2000 vs. Ten) 226 BLAKE BORTLES (Jan. 14, 2018 at Pit.) 214  CAREER PASS ATTEMPTS  Mark Brunell (1996-99) 244 BLAKE BORTLES (2017) 85 David Garrard (2005, 2007) 62 Bryon Leftwich (2005) 31 Jay Fiedler (1999) 11  PASS ATTEMPTS IN A GAME  Mark Brunell (Jan. 12, 1997 at N.E.) 38 Mark Brunell (Jan. 23, 2000 vs. Ten) 38 Mark Brunell (Jan. 21, 2018 at N.E.) 38 Mark Brunell (Jan. 12, 1997 at N.E.) 38 Mark Brunell (Jan. 23, 2000 vs. Ten) 38 BLAKE BORTLES (Jan. 21, 2018 at N.E.) 36 Mark Brunell (Jan. 3, 1999 vs. N.E.) 34	CAREER PASS COMPLETIONS   124	CAREER INTERCEPTIONS THROWN  Mark Brunell (1996-99)
CAREER PASSING YARDS         Mark Brunell (1996-99)       1,525         BLAKE BORTLES (2017)       594         David Garrard (2005, 2007)       486         Bryon Leftwich (2005)       179         PASSING YARDS IN A GAME         BLAKE BORTLES (Jan. 21, 2018 at N.E.)       293         David Garrard (Jan. 12, 2008 at N.E.)       278         Mark Brunell (Jan. 4, 1997 at Den)       245         Mark Brunell (Jan. 23, 2000 vs. Ten)       226         BLAKE BORTLES (Jan. 14, 2018 at Pit.)       214         CAREER PASS ATTEMPTS         Mark Brunell (1996-99)       244         BLAKE BORTLES (2017)       85         David Garrard (2005, 2007)       62         Bryon Leftwich (2005)       31         Jay Fiedler (1999)       11         PASS ATTEMPTS IN A GAME         Mark Brunell (Jan. 12, 1997 at N.E.)       38         Mark Brunell (Jan. 23, 2000 vs Ten)       38         BLAKE BORTLES (Jan. 21, 2018 at N.E.)       36         Mark Brunell (Jan. 3, 1999 vs. N.E.)       34         AVG. GAIN PER ATTEMPT (MIN. 15 ATTEMPTS) <td< td=""><td>  DOSH LAMBO (Jan. 7, 2018 vs. BUF)</td><td>CAREER INTERCEPTIONS THROWN  Mark Brunell (1996-99)</td></td<>	DOSH LAMBO (Jan. 7, 2018 vs. BUF)	CAREER INTERCEPTIONS THROWN  Mark Brunell (1996-99)
CAREER PASSING YARDS   1,525	CAREER PASS COMPLETIONS   124	CAREER INTERCEPTIONS THROWN  Mark Brunell (1996-99)

PAS	SING	YARDAGE
LONGEST PASSING TOUCHDOWNS	LONGEST PASS COMPLETIONS	SCRIMMAGE YARDS
Jay Fiedler (Jan. 15, 2000 vs. Mia)	Jay Fiedler (Jan. 15, 2000 vs. Mia)       70t         Mark Brunell (Jan. 10, 1999 at NYJ)       52t         Mark Brunell (Dec. 28, 1996 at Buf)       47         BLAKE BORTLES (Jan. 14, 2018 at Pit.)       45         Mark Brunell (Jan. 4, 1997 at Den)       44         David Garrard (Jan. 5, 2008 at Pit)       43t         BLAKE BORTLES (Jan. 14, 2018 at Pit.)       40	Fred Taylor (1998-99, 2005, 2007)
	RUSHING	
RUSHING YARDS	RUSHING TOUCHDOWNS	RUSHING AVERAGE (MIN. 20 ATTEMPTS)
Fred Taylor (1998-99, 2005, 2007)	LEONARD FOURNETTE (2017)	James Stewart (1996-99)
Natrone Means (Dec. 28, 1996 at Buf.)		Fred Taylor (Jan. 15, 2000 vs. Mia.)
	RECEIVING	
RECEPTIONS	RECEIVING YARDS	RECEIVING TOUCHDOWNS
Keenan McCardell (1996-99)	Jimmy Smith (1996-99, 2005)       647         Keenan McCardell (1996-99)       475         Pete Mitchell (1996-98)       178	Jimmy Smith (1996-99, 2005)
RECEPTIONS IN A GAME	RECEIVING YARDS IN A GAME	Jimmy Smith (Jan. 10, 1999 at NYJ)
Pete Mitchell (Jan. 12, 1997 at N.E.)       7         Allen Hurns (Jan. 21, 2018 at N.E.)       6         Keenan McCardell (Dec. 12, 1997 at N.E.)       6         Keenan McCardell (Dec. 27, 1997 at Den)       6         Jimmy Smith (Dec. 27, 1997 at Den)       6         Keenan McCardell (Jan. 3, 1999 vs. N.E.)       6	Jimmy Smith (Jan. 15, 2000 vs. Mia)       136         Jimmy Smith (Jan. 10, 1999 at NYJ)       104         Matt Jones (Jan. 7, 2006 at N.E.)       94         Jimmy Smith (Jan. 23, 2000 vs. Ten)       92         ALLEN HURNS (Jan. 21, 2018 at N.E.)       80	Jimmy Smith (Jan. 15, 2000 vs. Mia)
Keenan McCardell (Jan. 23, 2000 vs. Ten) 6	YARDS PER RECEPTION (MIN. 10 RECEPTIONS)	LONGEST TOUCHDOWN RECEPTIONS
Matt Jones (Jan. 7, 2006 at N.E.)	Jimmy Smith (1996-99, 2005)       16.2         Keenan McCardell (1996-99)       11.6         Pete Mitchell (1996-98)       11.1         YARDS PER RECEPTION IN A GAME (MIN. 4 RECEPTIONS)         Jimmy Smith (Jan. 15, 2000 vs. Mia)       27.2	Jimmy Smith (Jan. 15, 2000 vs. Mia)
LONGEST RECEPTIONS	Jimmy Smith (Jan. 10, 1999 at NYJ)	

 Jimmy Smith (Jan. 15, 2000 vs. Mia)
 .70t

 Jimmy Smith (Jan. 10, 1999 at NYJ)
 .52t

 Pete Mitchell (Dec. 28, 1996 at Buf)
 .47

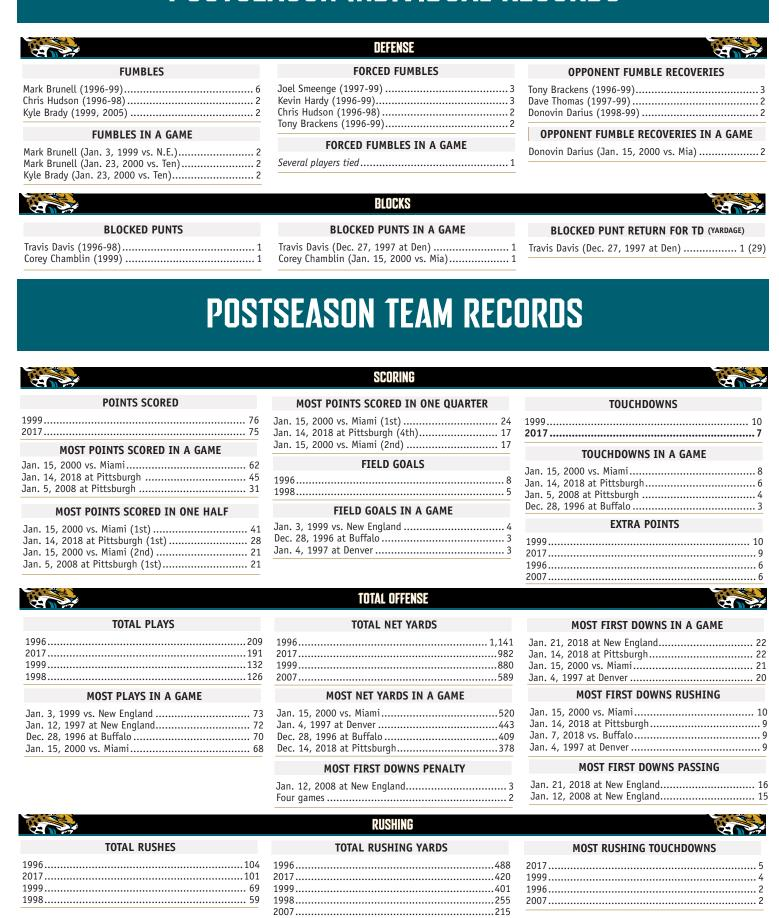
 Jimmy Smith (Jan. 4, 1997 at Den)
 .44

 Maurice Jones-Drew (Jan. 5, 2008 at Pit)
 .43t

 Matt Jones (Jan. 7, 2006 at N.E.)
 .41

 Fred Taylor (Jan. 15, 2000 vs. Mia)
 .39t

	DUNTING	- Contraction of the Contraction
	PUNTING	
PUNTS	PUNTS IN A GAME	GROSS AVERAGE
Bryan Barker (1996-99)34	Brad Nortman (Jan. 7, 2018 vs. Buf.)9	Adam Podlesh (2007)
Brad Nortman (2017)19	Brad Nortman (Jan. 21, 2018 at N.E.)6	Chris Hanson (2005)
Chris Hanson (2005)5	Bryan Barker (Jan. 3, 1999 vs. N.E.)6	Biau Nottiliali (2017)
Adam Podlesh (2007)5	PUNT YARDS	GROSS AVERAGE IN A GAME (MIN. 4 PUNTS)
LONGEST PUNTS	Bryan Barker (1996-99)	Bryan Barker (Dec. 28, 1996 at Buf.) 50.6
Brad Nortman (Jan. 7, 2018 vs. Buf.)	Brad Nortman (2017)         785           Adam Podlesh (2007)         250	Adam Podlesh (Jan. 5, 2008 at Pit.)50.0
Bryan Barker (Dec. 28, 1996 at Buf.)	Chris Hanson (2005)	Bryan Barker (Jan. 3, 1999 vs. N.E.)
NET AVERAGE	INSIDE THE 20	CONSECUTIVE PUNTS WITHOUT BLOCK
Adam Podlesh (2007)	Brad Nortman (2017)	Bryan Barker (1996-99)34
Brad Nortman (2017)	Bryan Barker (1996-99) 7	
Chris Hanson (2005)	Chris Hanson (2005)	FEWEST TOUCHBACKS (MIN. 5 PUNTS)
NET AVERAGE IN A GAME (MIN. 4 PUNTS)	Adam Podlesh (2007)	Brad Nortman (2017)
	INSIDE THE 20 IN A GAME	Bryan Barker (1996-99)
Bryan Barker (Dec. 28, 1996 at Buf.)	Brad Nortman (Jan. 21, 2018 at N.E.)	
Brad Nortman (Jan. 7, 2018 vs. Buf.)	Brad Nortman (Jan. 14, 2018 at Pit.)	
	RETURNS	
PUNT RETURNS	PUNT RETURN YARDS	PUNT RETURN AVG. IN A GAME (MIN. 3 RETURNS)
Reggie Barlow (1996-99)	Reggie Barlow (1996-99)       132         Dennis Northcutt (2007)       31	Dennis Northcutt (Jan. 5, 2008 vs. Pit) 10.3
Chris Hudson (1996-98)	Chris Hudson (1996-98)	Reggie Barlow (Jan. 3, 1999 vs. N.E.)
PUNT RETURNS IN A GAME		reggie Bartow (Jan. 15, 2000 vs. Mia)
Reggie Barlow (Jan. 3, 1999 vs. N.E.)	PUNT RETURN YARDS IN A GAME	FAIR CATCHES IN A GAME
Reggie Barlow (Jan. 15, 2000 vs. Mia)	Reggie Barlow (Jan. 3, 1999 vs. N.E.)	DEDE WESTBROOK (Jan. 21, 2018 at N.E.)
	Dennis Northcutt (2007)31	<b>JAYDON MICKENS (Jan. 7, 2018 vs. Buf)2</b> Chris Hudson (Dec. 28, 1996 at Buf)
LONGEST PUNT RETURNS		Chris Hudson (Jan. 4, 1997 at Den)
Reggie Barlow (Jan. 15, 2000 vs. Mia)24	FAIR CATCHES	Reggie Barlow (Jan. 23, 2000 vs. Ten)2
Reggie Barlow (Jan. 3, 1999 vs. N.E.)	Chris Hudson (1996-98)4	VICKOLL BETTIEN AVEDACE (MAN E DETURNO)
- Country (can 3, 1333 vs. m.c.)	KICKOFF RETURN YARDS	KICKOFF RETURN AVERAGE (MIN. 5 RETURNS) Reggie Barlow (1996-99)
KICKOFF RETURNS	Reggie Barlow (1996-99)	Maurice Jones-Drew (2005, 2007)
Reggie Barlow (1996-99)	Bucky Brooks (1996)	KICKOFF RETURN AVG. IN A GAME (MIN. 3 RETURNS)
Bucky Brooks (1996)	,	Reggie Barlow (Dec. 27, 1997 at Den)
	KICKOFF RETURN YARDS IN A GAME	Reggie Barlow (Jan. 10, 1999 at NYJ)
KICKOFF RETURNS IN A GAME	Reggie Barlow (Dec. 27, 1997 at Den)	LONGEST KICKOFF RETURNS
Bucky Brooks (Jan. 4, 1997 at Den)	Dorrick Wimbuch (Jan 7 2006 at N É)	
Bucky Brooks (Jan. 12, 1997 at N.E.)	Maurice Jones-Drew (Jan. 5, 2008 at Pit)	Maurice Jones-Drew (Jan. 5, 2008 at Pit)
Derrick Wimbush (Jan. 7, 2006 at N.E.)4	PUNT RETURN AVERAGE (MIN. 5 RETURNS)	Reggie Bartow (Jan. 10, 1999 at Wo)
	Reggie Barlow (1996-99)	
	Chris Hudson (1996-98) 4.1	
	DEFENSE	
INTERCEPTIONS	LONGEST INTERCEPTION RETURNS	SACKS
Aaron Beasley (1996-99)	Rashean Mathis (Jan. 5, 2008 at Pit) 63t	Tony Brackens (1996-99)
Rashean Mathis (2005, 2007) 2	Clyde Simmons (Dec. 28, 1996 at Buf) 20t	Clyde Simmons (1996-97)
Several players tied1	Chris Hudson (Jan. 3, 1999 vs. N.E.)	MARCELL DAREÙS (2017)
INTERCEPTIONS IN A GAME	INTERCEPTIONS RETURNED FOR A TD	Joel Smeenge (1997-99)
Aaron Beasley (Jan. 15, 2000 vs. Mia)	Rashean Mathis (Jan. 5, 2008 at Pit)	Gary Walker (1999)
Rashean Mathis (Jan. 5, 2008 at Pit)2	Clyde Simmons (Dec. 28, 1996 at Buf)	John Henderson (2007)
INTERCEPTION RETURN YARDS	SACKS IN A GAME	TACKLES
Rashean Mathis (2005, 2007)	DANTE FOWLER JR. (Jan. 21, 2018 at N.E.) 2.0	Kevin Hardy (1996-99)96
Aaron Beasley (1996-99) 20	Clyde Simmons (Dec. 28, 1996 at Buf) 2.0	Eddie Robinson (1996-97)
Clyde Simmons (1996-97)	Gary Walker (Jan. 15, 2000 vs. Mia)	<b>TELVIN SMITH (2017)</b>
INTERCEPTION RETURN YARDS IN A GAME	MOST CONSECUTIVE GAMES WITH A SACK	
Rashean Mathis (Jan. 5, 2008 at Pit)	Tony Brackens (Jan. 3, 1999 - Jan. 23, 2000) 3	TAKEAWAYS
Clyde Simmons (Dec. 28, 1996 at Buf)	Several players tied	Aaron Beasley (1996-99)
Cinis iluusuli (vali. J, 1333 VS. IV.L.)		Donovin Darius (1998-99)



# POSTSEASON TEAM RECORDS

	RUSHING	
MOST RUSHES IN A GAME	MOST RUSHING YARDS IN A GAME	HIGHEST AVERAGE GAIN PER RUSH (MIN. 20 ATTEMPTS)
Jan. 15, 2000 vs. Miami	Jan. 15, 2000 vs. Miami	Jan. 23, 2000 vs. Tennessee
Jan. 3, 1999 at New England 37	Jan. 4, 1997 at Denver203	Jan . 4, 1997 at Denver5.64
Jan. 4, 1997 at Denver	Dec. 28, 1996 at Buffalo184	Jan. 15, 2000 vs. Miami5.59
Jan. 14, 2018 at Pittsburgh	Jan. 14, 2018 at Pittsburgh164	Dec. 28, 1996 at Buffalo
Dec. 28, 1996 at Buffalo	MOST RUSHING TOUCHDOWNS IN A GAME	
	Jan. 14, 2018 at Pittsburgh4	
	Jan. 15, 2000 vs. Miami	
	PASSING	
TOTAL PASS ATTEMPTS	TOTAL PASS COMPLETIONS	TOUCHDOWN PASSES
1996100	1996	19995
201785	2017	19984
1998	1999	2017
1999 58	200731	19963
PASS ATTEMPTS IN A GAME	PASS COMPLETIONS IN A GAME	20073
		TOUCHDOWN PASSES IN A GAME
Jan. 7, 2006 at New England	Jan. 21, 2018 at New England	
Jan. 12, 1997 at New England	Jan. 12, 2008 at Pittsburgh	Jan. 15, 2000 vs. Miami
Jan. 23, 2000 vs. Tennessee       38         Jan. 21, 2018 at New England       36	Jan. 7, 2006 at New England       21         Jan. 12, 1997 at New England       20	Jan. 10, 1999 at New York Jets
<u> </u>		TOTAL INTERCEPTIONS THROWN
TOTAL PASSING YARDS	HIGHEST COMPLETION PERCENTAGE (MIN. 15 ATTEMPTS)	1996
1996674	Jan. 12, 2008 at Pittsburgh	1998
2017562	Jan. 21, 2018 at New England	1999
1999503	Jan. 4, 1997 at Denver02.1	2007
2007418	MOST TIMES SACKED	
PASSING YARDS IN A GAME	20056	INTERCEPTIONS THROWN IN A GAME
Jan. 21, 2018 at New England293	Several games 5	Jan. 10, 1999 at New York Jets
Jan. 12, 2008 at New England278		Several games2
Jan. 15, 2000 vs. Miami277	MOST TIMES SACKED IN A GAME	
Jan. 7, 2006 at New England247	Jan. 7, 2006 at New England 6 Jan. 5, 2008 at Pittsburgh 4	
	PUNTING	
		E S
TOTAL PUNTS	TOTAL PUNTING YARDS	GROSS PUNTING AVERAGE (MIN. 5 PUNTS)
2017	2017	2007
1996	1996	1996
19909	1990	201741.3
MOST PUNTS IN A GAME	MOST PUNTING YARDS IN A GAME	GROSS PUNTING AVERAGE IN A GAME (MIN. 3 PUNTS)
Jan. 7, 2018 vs. Buffalo9	Jan. 7, 2018 vs. Buffalo399	Dec. 28, 1996 at Buffalo50.6
Jan. 21, 2018 at New England9	Jan. 3, 1999 vs. New England269	Jan. 5, 2008 at Pittsburgh50.0
Jan. 3, 1999 vs. New England 6	Jan. 21, 2018 at New England255	Jan. 23, 2000 vs. Tennessee45.3
	RETURNS	
TOTAL PUNT RETURNS	TOTAL KICK RETURNS	MOST PUNT RETURN YARDS
1998	1996	1998
19998	2007	199950
19967	1998	200731
MOCT DUNT DETUDNO THE A CAME	19998	MOCT WALL DETURN WARRA
MOST PUNT RETURNS IN A GAME	MOST KICK RETURNS IN A GAME	MOST KICK RETURN YARDS
Jan. 3, 1999 vs. New England	Jan. 10, 1999 at New York Jets	1996243
Jan. 15, 2000 vs. Miami	Dec. 27, 1997 at Denver	1998224
Jan. 12, 1997 at New England4	Jan. 5, 2008 at Pittsburgh	2007203
MOST PUNT RETURN YARDS IN A GAME	Jan. 23, 2000 vs. Tennessee	HIGHEST KICK RETURN AVG. IN A GAME (MIN. 5 RETURNS)
Jan. 3, 1999 vs. New England	MOST KICK RETURN YARDS IN A GAME	
Jan. 15, 2000 vs. Miami	Dec. 27, 1997 at Denver166	Dec. 27, 1997 at Denver
Jan. 5, 2008 at Pittsburgh 31		Jan. 5, 2008 at Pittsburgh23.3
	Jan. 10, 1999 at New York Jets130	Ian 10 1000 at New York letc 22 4
LICUEST DIINT DETIIDN AND THE A CAME (MIN 2 DETUBLIC)	Jan. 10, 1999 at New York Jets	Jan. 10, 1999 at New York Jets
HIGHEST PUNT RETURN AVG. IN A GAME (MIN. 3 RETURNS) Jan. 5, 2008 at Pittsburgh		Jan. 10, 1999 at New York Jets

 Jan. 3, 1999 vs. New England
 10.3

 Jan. 15, 2000 vs. Miami
 8.8

# POSTSEASON TEAM RECORDS

	FUMBLES	
TOTAL JAGUAR FUMBLES	TOTAL JAGUAR FUMBLES LOST	MOST OPPONENT FUMBLES IN A GAME
19996	19995	Jan. 15, 2000 vs. Miami6
20175	<u>1996</u> 2	Jan. 23, 2000 vs. Tennessee
1996	MOST JAGUAR FUMBLES LOST IN A GAME	Dec. 28, 1996 at Buffalo
MOST JAGUAR FUMBLES IN A GAME	Jan. 23, 2000 vs. Tennessee	MOST OPPONENT FUMBLE RECOVERIES IN A GAME
Jan. 23, 2000 vs. Tennessee	Jan. 12, 1997 at New England2	Jan. 15, 2000 vs. Miami
Jan. 7, 2018 vs. Buffalo	Several games1	Several games
	OVERS	SCORING DEFENSE
TOTAL TAKEAWAYS	TOTAL GIVEAWAYS	FEWEST POINTS ALLOWED IN A GAME
199911	19998	Jan. 7, 2018 vs. Buffalo
1998	19966	Jan. 15, 2000 vs. Miami
19965		Jan. 3, 1999 vs. New England
MOST TAKEAWAYS IN A GAME	MOST GIVEAWAYS IN A GAME	Jan. 21, 2018 at New England24
Jan. 15, 2000 vs. Miami	Jan. 23, 2000 vs. Tennessee	Dec. 28, 1996 at Buffalo
Jan. 23, 2000 vs. Tennessee	Jan. 12, 1997 at New England	Jan. 4, 1997 at Denver27
ount of 2000 de l'itesburgh	TOTAL PETENOE	
	TOTAL DEFENSE	
FEWEST TOTAL PLAYS ALLOWED	FEWEST TOTAL YARDS ALLOWED	LOWEST AVERAGE YIELD PER PLAY IN A GAME
2005	2005	Jan. 15, 2000 vs. Miami
1999	1997	Jan. 12, 1997 at New England
2007132	1998635	FEWEST RUSHES ALLOWED
FEWEST TOTAL PLAYS ALLOWED IN A GAME	FEWEST TOTAL YARDS ALLOWED IN A GAME	2005
Jan. 12, 2008 at New England	Jan. 15, 2000 vs. Miami133	199749
Jan. 23, 2000 vs. Tennessee       58         Jan. 12, 1997 at New England       59	Jan. 3, 1999 vs. New England	1999
Jan. 7, 2006 at New England	Jan. 7, 2018 vs. Buffalo	
FEWEST RUSHING YARDS ALLOWED	FEWEST RUSHING YARDS ALLOWED IN A GAME	Jan. 15, 2000 vs. Miami
2005	Jan. 15, 2000 vs. Miami	Jan. 3, 1999 vs. New England
1998	Jan. 3, 1999 vs. New England	Jan. 4, 1997 at Denver 21
2007	Jan. 5, 2008 at New England	Jan. 12, 1997 at New England
1999200		LOWEST AVERAGE YIELD PER RUSH IN A GAME
FEWEST PASS ATTEMPTS ALLOWED	FEWEST COMPLETIONS ALLOWED	Jan. 15, 2000 vs. Miami
1997	2005	Jan. 3, 1999 vs. New England
1999	1999	
2007	199845	LOWEST COMPLETION PCT. IN A GAME (MIN. 20 ATTEMPTS)
FEWEST PASS ATTEMPTS ALLOWED IN A GAME	FEWEST COMPLETIONS ALLOWED IN A GAME	Jan. 15, 2000 vs. Miami
Jan. 23, 2000 vs. Tennessee	Jan. 23, 2000 vs. Tennessee	Jan. 7, 2006 at New England55.6
Dec. 27, 1997 at Denver	Jan. 7, 2006 at New England	MOST PASSES INTERCEPTED
Jan. 7, 2006 at New England	Dec. 27, 1997 vs. Denver	1999
	<u> </u>	20073
FEWEST PASSING YARDS ALLOWED	FEWEST PASSING YARDS ALLOWED	2017
2005	2005307 1999422	1998
1997	1997	MOST PASSES INTERCEPTED IN A GAME
2007	1998635	Jan. 5, 2008 at Pittsburgh
FEWEST PASSING YARDS ALLOWED IN A GAME	FEWEST PASSING YARDS ALLOWED IN A GAME	Jan. 7, 2018 vs. Buffalo2
Jan. 23, 2000 vs. Tennessee	Jan. 23, 2000 vs. Tennessee	Jan. 15, 2000 vs. Miami
Jan. 7, 2018 vs. Buffalo133	Jan. 7, 2018 vs. Buffalo134	MOST YARDS ON INTERCEPTION RETURNS IN A GAME
Jan. 15, 2000 vs. Miami	Jan. 15, 2000 vs. Miami	Jan. 7, 2006 at New England
Jan. 7, 2018 vs. Buffalo148	1/8	Jan. 10, 1999 at New York Jets 40
MOST SACKS	MOST SACKS IN A GAME	Dec. 28, 1996 at Buffalo
2017	Jan. 5, 2008 at Pittsburgh	MOST YARDS ON SACKS IN A GAME
2007	Jan. 15, 2000 vs. Miami	Jan. 5, 2008 at Pittsburgh
1999 6		Jan. 15, 2000 vs. Miami

270

**2018 JACKSONVILLE JAGUARS** 

# POSTSEASON TEAM RECORDS

FIRST	DOWNS
FEWEST OPPONENT FIRST DOWNS	FEW
2005	Jan. 19 Jan. 3, Jan. 5, Dec. 2
FEWEST OPPONENT FIRST DOWNS IN A GAME	FEW
Jan. 15, 2000 vs. Miami       6         Jan. 12, 1997 at New England       13         Jan. 3, 1999 vs. New England       14	Jan. 1
FEWEST OPP. PENALTY FIRST DOWNS IN A GAME	Jan. 1
JAN. 7, 2006 at New England	THE PERSON NAMED IN COLUMN TWO

FEWEST 0	DD DII	CUTNC	ETDCT	DUMNIC	TNI /	CAME
LEMESI O	rr. Ku	DITITIO	LTV21	CHIMOO	TIA 1	4 GAME

Jan. 15, 2000 vs. Miami	. 0
Jan. 3, 1999 vs. New England	
Jan. 5, 2008 at Pittsburgh	. 5
Dec. 28, 1996	

FEWEST OI	PP P	ASSTNG	FTRST	DOWNS	ΤΝ Δ	GAME
I LVV LJI OI		USSTIAN	1 11/21	DOWNS	TIJ V	OVILLE

Jan. 15, 2000	vs. Miami	(
	vs. Tennessee	
Jan. 12, 1997	at New England	

# **PUNTING**

MOST OPPONENT PUNTS IN A GAME	
Jan. 15, 2000 vs. Miami	8
Jan. 3, 1999 vs. New England	
Jan. 12, 1997 at New England	
Multiple games	
· ·	

# LOWEST OPPONENT PUNTING AVERAGE (MIN. 4 PUNTS)

Jan. 7, 2006 at New England	39.2
Jan. 12, 1997 at New England	39.7
Jan. 23, 2000 vs. Tennessee	
Jan. 4, 1997	



# **PENALTIES**

MOSI OPPONENT PENALITES IN A GAME	MOST OPPONENT PENALTY YARDS IN A GAME
Jan. 15, 2000 vs. Miami	Jan. 15, 2000 vs. Miami
Dec. 27, 1997 at Denver	,
Jan. 7, 2006 at New England8	Jan. 12, 2008 at New England 4
Jan. 5, 2008 at Pittsburgh 6	Dec. 28, 1996 at Buffalo 4



# PLAYS OF 30+ YARDS

	95	96	97	98	99	00	01	02	03	04	05	06	07	08	09	10	11	12	13	14	15	16	17	Total
Jimmy Smith	2	8	9	12	8	9	4	3	6	9	5													75
Fred Taylor				8	5	4		4	4	6	1	5	5	1										43
Maurice Jones-Drew												6	4	1	6	3	6	1	3					30
Keenan McCardell		5	7	3	2	5	4																	26
Marcedes Lewis												1		1	4	1	1		3	2	1	1	3	18
Allen Hurns																				5	5	4	2	16
Allen Robinson																					13	1		14
Ernest Wilford										3	5	3	2		1									14
Reggie Williams											2	6	3	2										13
Cecil Shorts III																		9	1	3				<u>13</u>
<u>Marqise Lee</u>																				5		4	3	12
Matt Jones											4	4	2	2										12
James Stewart	1	1_	4	1	3																			10
Keelan Cole																							9	<b>9</b>
Willie Jackson	3	5	1																					9
Justin Blackmon																		6	2					8
Kyle Brady					1	3		2			1				,	_								
Mike Sims-Walker														11	4	2					_			<u>7</u>
<b>T.J. Yeldon</b> Pete Mitchell	1	1	1	1				1													3		2	5
Dennis Northcutt	1_	1_	1	1				1_					2	3										<u>5</u>
Mike Thomas																3	2							<u> </u>
Denard Robinson																				3	1			4
Andre Rison		4																						4
Jason Hill		4														3	1	0	0					4
Chris Ivory																						2	1	3
Reggie Barlow				1	2																		-	<u> </u>
Damon Jones				1	1		1																	3
Mike Brown																			3					3
Montell Owens														1				2						3
Clay Harbor																			1	2				3
Jordan Todman																			2	1				3
Leonard Fournette																							2	3 2
Arrelious Benn																						2		2
Corey Grant																							2	2
Julius Thomas																					2			2
Rich Griffith	2																							
Curtis Marsh	2																							2 2 2
Mark Brunell		1					1																	2
<u>Tavian Banks</u>				1	1																			2
Alvis Whitted				11		1																		2
Anthony Johnson						2																		2
R. Jay Soward						2																		2
Patrick Johnson								2																2 2 2
Bobby Shaw								2																2
David Garrard								1							1									2
Matthew Hatchette									2															2
Troy Edwards									1	11														2
<u>LaBrandon Toefield</u> <u>George Wrighster</u>									11		1		1											2
									1															2
John Broussard													2	2										2 2
<u>Jerry Porter</u> Torry Holt															2									2
Zach Miller															1	1								2
Ace Sanders																			2					2
Jaydon Mickens																							1	1
Blake Bortles																				1				1
Bryan Walters																					1			<del>_</del>
Randy Jordan	1																							<u>_</u>
Natrone Means		1																						<u>_</u>
Stacey Mack							1																	1
Kevin Lockett								1																<u>+</u>
Jermaine Lewis									1															<u>_</u>
Marc Edwards									1															<u>+</u>
David Allen									1															<u>+</u>
Todd Yoder										1														1
Brian Jones											1													1
Alvin Pearman											1													1
Greg Estandia											-		1											1
Jarett Dillard															1									1
Nate Hughes															1									<u>†</u>
Rashad Jennings																1								1
Laurent Robinson																		1						1
Jordan Shipley																		1						<u>_</u>
Danny Noble																			1					<del></del>
Total	12	26	22	29	23	26	11	16	18	20	21	25	22	14	21	14	10	20	18	26	27	14	25	448
	_	-	_	-	-	-	_	-	-	-	_	_	_		_	-	-	-	-	-	-	-	-	

# PLAYS OF 30+ YARDS

	2017		6. 43	Chad Henne to Mike Brown	10-20-13 vs. San Diego
1. 62 Corey Grant run		9-24-17 vs. Baltimore	7. 32	Chad Henne to Mike Brown Chad Henne to Mike Brown	10-20-13 vs. San Diego 10-20-13 vs. San Diego
2. 35 Blake Bortles to Marqise Lee 3. 30 Blake Bortles to Marcedes Lewis		9-24-17 vs. Baltimore 9-24-17 vs. Baltimore	9. 30	Maurice Jones-Drew run	10-27-13 vs. San Francisco (London)
4. 31 Blake Bortles to Margise Lee		10-8-17 at Pittsburgh	10. 62	Chad Henne to Danny Noble Chad Henne to Ace Sanders	11-17-13 vs. Arizona 11-24-13 at Houston
5. 90 Leonard Fournette run 6. 75 Leonard Fournette run		10-8-17 at Pittsburgh 10-15-17 vs. L.A. Rams	12. 44	Maurice Jones-Drew run	11-24-13 at Houston
7. 58 T.J. Yeldon run		10-22-17 at Indianapolis	13. 48	Maurice Jones-Drew run Chad Henne to M. Lewis	12-5-13 vs. Houston 12-5-13 vs. Houston
8. 52 Blake Bortles to Keelan Cole 9. 50 Blake Bortles to Allen Hurns		10-22-17 at Indianapolis 10-22-17 at Indianapolis	15. 33	Jordan Todman run	12-15-13 vs. Houston 12-15-13 vs. Buffalo
10. 45 Blake Bortles to Margise Lee		10-22-17 at Indianapolis	16. 30	Chad Henne to Jordan Todman Chad Henne to M. Lewis	12-15-13 vs. Buffalo
11. 37 Blake Bortles to Marcedes Lewis 12. 34 Blake Bortles to Marqise Lee		11-5-17 vs. Cincinnati 11-5-17 vs. Cincinnati	18. 36	Chad Henne to M. Lewis	12-22-13 vs. Tennessee 12-29-13 at Indianapolis
13. 56 Corey Grant run (fake punt)		11-12-17 vs. L.A. Chargers		2012	
14. 36 Blake Bortles to Keelan Cole 15. 30 Blake Bortles to Allen Hurns		11-12-17 vs. L.A. Chargers 11-12-17 vs. L.A. Chargers	1. 39t	Blaine Gabbert to Cecil Shorts III	9-9-12 at Minnesota
16. 32 Blake Bortles to Keelan Cole		12-3-17 vs. Indianapolis	2. 32	Blaine Gabbert to Laurent Robinson	9-16-12 vs. Houston
17. 34 Chris Ivory run 18. 75 Blake Bortles to Keelan Cole		12-10-17 vs. Seattle 12-10-17 vs. Seattle	4. 80t	Maurice Jones-Drew run Blaine Gabbert to Cecil Shorts III	9-23-12 at Indianapolis 9-23-12 at Indianapolis
<ol><li>42 Blake Bortles to Keelan Cole</li></ol>		12-17-17 vs. Houston	5. 34	Blaine Gabbert to Cecil Shorts III	10-7-12 vs. Chicago
20. 31 Blake Bortles to Keelan Cole 21. 41 Blake Bortles to Jaydon Mickens		12-17-17 vs. Houston 12-17-17 vs. Houston	7. 36	Blaine Gabbert to Cecil Shorts III Blaine Gabbert to Justin Blackmon	10-21-12 at Oakland 10-28-12 at Green Bay
22. 73 Blake Bortles to Keelan Cole		12-17-17 vs. Houston	8. 35	Blaine Gabbert to Cecil Shorts III Blaine Gabbert to Cecil Shorts III	10-28-12 at Green Bay
23. 32 Blake Bortles to Keelan Cole 24. 45 Blake Bortles to Keelan Cole		12-24-17 at San Francisco 1-14-17 at Pittsburgh	10. 63	Chad Henne to Justin Blackmon	11-8-12 vs. Indianapolis 11-18-12 at Houston
25. 40 Blake Bortles to T.J. Yeldon		1-14-17 at Pittsburgh	11. 67t	Chad Henne to Cecil Shorts III Chad Henne to Justin Blackmon	11-18-12 at Houston 11-18-12 at Houston
	2016		13. 81t	Chad Henne to Justin Blackmon	11-18-12 at Houston
1. 37 Blake Bortles to Marcedes Lewis	_010	9-11-16 vs. Green Bay	14. 59t	Chad Henne to Cecil Shorts III Montell Owens run	11-25-12 vs. Tennessee 12-9-12 vs. New York Jets
2. 30 Blake Bortles to Allen Hurns 3. 38 Blake Bortles to Allen Hurns		9-11-16 vs. Green Bay 9-11-16 vs. Green Bay		Chad Henne to Justin Blackmon	12-9-12 vs. New York Jets 12-16-12 at Miami
4. 35 Blake Bortles to Allen Robinson		9-18-16 at San Diego		Chad Henne to Cecil Shorts III	12-16-12 at Miami
5. 42t Blake Bortles to Allen Hurns 6. 51t Blake Bortles to Arrelious Benn		10-2-16 vs. Indianapolis 10-16-16 at Chicago	19. 53	Chad Henne to Jordan Shipley Chad Henne to Montell Owens	12-23-12 vs. New England 12-23-12 vs. New England
7. 42 Chris Ivory run		10-23-16 vs. Oakland	20. 30t	Chad Henne to Justin Blackmon	12-30-12 at Tennessee
8. 39 Blake Bortles to Arrelious Benn 9. 38 Blake Bortles to Marqise Lee		10-23-16 vs. Oakland 10-23-16 vs. Oakland		2011	
10. 31 Blake Bortles to Allen Hurns		10-27-16 at Tennessee	1. 39	Maurice Jones-Drew run	9-25-11 at Carolina
11. 51 Blake Bortles to Marqise Lee 12. 42 Chris Ivory run		11-6-16 at Kansas City 11-6-16 at Kansas City	2. 36t 3. 47	Blaine Gabbert to Mike Thomas Blaine Gabbert to Mike Thomas	9-25-11 at Carolina 10-2-11 vs. New Orleans
13. 39 Blake Bortles to Margise Lee		12-11-16 vs. Minnesota	4. 41	Maurice Jones-Drew run	10-2-11 vs. New Orleans
14. 34 Blake Bortles to Margise Lee		12-11-16 vs. Minnesota	5. /4t 6. 31	Blaine Gabbert to Jason Hill Blaine Gabbert to Maurice Jones-Drew	10-9-11 vs. Cincinnati 11-27-11 vs. Houston
15. 37 Blake Bortles to Allen Robinson 16. 37 Blake Bortles to Chris Ivory		12-24-16 vs. Tennessee 12-24-16 vs. Tennessee	7. 48	Blaine Gabbert to Maurice Jones-Drew	12-5-11 vs. San Diego
17. 57 Corey Grant run 18. 42 Blake Bortles to Allen Robinson		1-1-17 at Indianapolis 1-1-17 at Indianapolis	8. 62 9. 43	Blaine Gabbert to Marcedes Lewis Maurice Jones-Drew run	12-11-11 vs. Tampa Bay 12-15-11 at Atlanta
16. 42 Blake Builles to Alteil Robinson	0045	1-1-1/ at illulaliapotis	10. 56	Maurice Jones-Drew run	1-1-12 vs. Indianapolis
1. 36 Blake Bortles to Allen Robinson	2015	9-20-15 vs. Miami	1. 33	<b>2010</b> Mike Thomas run	10-10-10 at Buffalo
2. 52t Blake Bortles to Allen Robinson		9-20-15 vs. Miami	2. 42t	David Garrard to Marcedes Lewis	10-31-10 at Dallas
3. 46 Blake Bortles to Allen Robinson		9-20-15 vs. Miami	3. 39 4 52t	David Garrard to Mike Sims-Walker David Garrard to Zach Miller	10-31-10 at Dallas 11-14-10 vs. Houston
4. 37 Blake Bortles to Allen Robinson 5. 59t Blake Bortles to Allen Hurns		9-27-15 at New England 9-27-15 at New England	5. 50t	David Garrard to Mike Thomas	11-14-10 vs. Houston
6. 48 Blake Bortles to Allen Robinson		10-4-15 at Indianapolis	6. 75 7 37	David Garrard to Maurice-Jones-Drew Maurice Jones-Drew run	11-21-10 vs. Cleveland 12-5-10 at Tennessee
7. 36T.J. Yeldon run 8. 59Blake Bortles to Allen Hurns		10-4-15 at Indianapolis 10-11-15 at Tampa Bay	8. 48t	David Garrard to Jason Hill	12-12-10 vs. Oakland
9. 31 Blake Bortles to Allen Hurns		10-25-15 vs. Buffalo 11-8-15 at New York Jets	9. /4t 10 30t	Rashad Jennings run Maurice Jones-Drew run	12-12-10 vs. Oakland 12-12-10 vs. Oakland
10. 45 T.J. Yeldon run 11. 44 Blake Bortles to Allen Robinson		11-8-15 at New York Jets	11. 39	David Garrard to Mike Thomas	12-18-10 at Indianapolis
12. 33 Blake Bortles to Allen Robinson		11-8-15 at New York Jets 11-8-15 at New York Jets	12. 31	David Garrard to Mike Sims-Walker David Garrard to Jason Hill	12-26-10 vs. Washington 12-26-10 vs. Washington
13. 30t Blake Bortles to Allen Hurns 14. 31 Blake Bortles to Bryan Walters		11-19-15 vs. Tennessee		Trent Edwards to Jason Hill	1-2-11 at Houston
15. 38 Blake Bortles to Allen Robinson 16. 34 Blake Bortles to Julius Thomas		11-19-15 vs. Tennessee 11-29-15 vs. San Diego		2009	
17. 31 Blake Bortles to Allen Robinson		12-6-15 at Tennessee		Maurice Jones-Drew run	9-20-09 vs. Arizona
18. 44 Blake Bortles to Allen Robinson 19. 67 Blake Bortles to T.J. Yeldon		12-6-15 at Tennessee 12-6-15 at Tennessee	3. 30	David Garrard to Mike Sims-Walker David Garrard run	9-20-09 vs. Arizona 9-28-09 at Houston
20. 30 Blake Bortles to Julius Thomas		12-13-15 vs. Indianapolis	4. 61t	Maurice Jones-Drew run	9-28-09 at Houston
21. 80t Blake Bortles to Allen Hurns 22. 31 Denard Robinson run		12-13-15 vs. Indianapolis 12-13-15 vs. Indianapolis	6. 41	David Garrard to Marcedes Lewis David Garrard to Torry Holt	10-4-09 vs. Tennessee 10-18-09 vs. St. Louis
23. 30 Blake Bortles to Margise Lee		12-20-15 vs. Atlanta	7. 35	David Garrard to Mike Sims-Walker	10-18-09 vs. St. Louis
24. 37 Blake Bortles to Allen Robinson 25. 90t Blake Bortles to Allen Robinson		12-27-15 at New Orleans	9. 79t	Maurice Jones-Drew run Maurice Jones-Drew run	11-1-09 at Tennessee 11-1-09 at Tennessee
26. 36 Blake Bortles to Allen Robinson		12-27-15 at New Orleans 1-3-16 at Houston		David Garrard to Jarett Dillard	11-8-09 vs. Kansas City
27. 45 Blake Bortles to Marcedes Lewis		1-3-16 at Houston	12. 45	David Garrard to Mike Sims-Walker David Garrard to Mike Sims-Walker	11-8-09 vs. Kansas City 11-8-09 vs. Kansas City
	2014	0.744 (1.714)	13. 33t	Maurice Jones-Drew run David Garrard to Marcedes Lewis	11-15-09 at New York Jets 11-15-09 at New York Jets
1. 34t Chad Henne to Allen Hurns 2. 46 Chad Henne to Allen Hurns		9-7-14 at Philadelphia 9-7-14 at Philadelphia	15. 35	David Garrard to Marcedes Lewis	11-22-09 vs. Buffalo
3. 63t Chad Henne to Marcedes Lewis		9-14-14 at Washington	16. 30	David Garrard to Ernest Wilford David Garrard to Marcedes Lewis	11-29-09 at San Francisco 12-6-09 vs. Houston
4. 54 Chad Henne to Allen Robinson		9-14-14 at Washington 9-21-14 vs. Indianapolis	18. 35t	David Garrard to Nate Hughes	12-6-09 vs. Houston
6. 44 Blake Bortles to Allen Hurns		9-28-14 at San Diego	19. 62	David Garrard to Zach Miller David Garrard to Torry Holt	12-6-09 vs. Houston 12-13-09 vs. Miami
7. 30 Blake Bortles to Clay Harbor 8. 59 Blake Bortles to Clay Harbor		9-28-14 at San Diego 10-12-14 at Tennessee	21. 30	Maurice Jones-Drew run	1-3-10 at Cleveland
4. 34. Blake Bortles to Allen Hurns 5. 63t. Blake Bortles to Allen Hurns 6. 44. Blake Bortles to Clay Harbor 8. 59. Blake Bortles to Clay Harbor 9. 31t. Blake Bortles to Allen Robinson		10-19-14 vs. Cleveland		2008	
10. 41 Denard Robinson run 11. 32 Blake Bortles run		10-26-14 vs. Miami 10-26-14 vs. Miami	1. 33	David Garrard to Matt Jones	9-7-08 at Tennessee
12. 48t Blake Bortles to Allen Robinson		10-26-14 vs. Miami	2. 34	Fred Taylor run Montell Owens run	9-21-08 at Indianapolis 9-28-08 vs. Houston
13. 39 Denard Robinson run 14. 40t Blake Bortles to Allen Hurns		11-2-14 at Cincinnati 11-2-14 at Cincinnati	4. 32	David Garrard to Mike Walker	10-5-08 vs.Pittsburgh
15. 32t Denard Robinson run		11-9-14 vs. Dallas	5. 46t	Maurice Jones-Drew run	10-12-08 at Denver 10-12-08 at Denver
16. 53 Blake Bortles to Cecil Shorts III 17. 32 Blake Bortles to Cecil Shorts III		11-9-14 vs. Dallas 11-9-14 vs. Dallas	7. 32	David Garrard to Marcedes Lewis David Garrard to Reggie Williams	10-26-08 vs. Cleveland
18 31 Rlake Bortles to Allen Robinson		11-9-14 vs. Dallas	8. 35	David Garrard to Matt Jones David Garrard to Jerry Porter	10-26-08 vs. Cleveland
19. 37 Blake Bortles to Margise Lee		11-23-14 at Indianapolis 11-30-14 vs. New York Giants	10. 30	David Garrard to Reggie Williams	11-2-08 at Cincinnati 11-23-08 vs. Minnesota
19. 37. Blake Bortles to Marqise Lee 20. 30. Blake Bortles to Marqise Lee 21. 31. Blake Bortles to Marqise Lee 22. 35. Blake Bortles to Marqise Lee		12-7-14 vs. Houston	11. 33	David Garrard to Jerry Porter David Garrard to Dennis Northcutt	12-1-08 at Houston
22. 35 Blake Bortles to Marcedes Lewis 23. 30 Blake Bortles to Cecil Shorts III		12-7-14 vs. Houston 12-14-14 at Baltimore	13. 35	David Garrard to Dennis Northcutt David Garrard to Dennis Northcutt David Garrard to Dennis Northcutt	12-14-08 vs. Green Bay 12-14-08 vs. Green Bay 12-14-08 vs. Green Bay
24. 33		12-18-14 vs. Tennessee	14. 30t	David Garrard to Dennis Northcutt	12-14-08 vs. Green Baý
25. 34 Blake Bortles to Marqise Lee 26. 62t Jordan Todman run		12-18-14 vs. Tennessee 12-18-14 vs. Tennessee			
Lo. old		12 10 17 V3. ICHHC33CC			

**Bold indicates playoffs** 

1. 30 ...... Chad Henne to Ace Sanders 2. 59 ..... Chad Henne to Cecil Shorts III 3. 31 ..... Blaine Gabbert to Clay Harbor 4. 67 .... Blaine Gabbert to J. Blackmon 5. 39 .... Chad Henne to J. Blackmon

2013

9-15-13 at Oakland 9-22-13 at Seattle 9-29-13 vs. Indianapolis 10-6-13 at St. Louis 10-6-13 at St. Louis

# LAST TIME IT HAPPENED



# OFFENSE

## TWO 100-YARD RUSHERS IN SAME GAME

**REGULAR SEASON** 

By Jaguars — R. Jennings (109 yards) & M. Jones-Drew (101 yards)

vs. Oakland, 12/12/10 By Opponents — None

POSTSEASON

By Jaguars - N/A

By Opponents — T. Davis (184 yards) & D. Loville (103 yards) of

Denver, 12/27/97

## 100 YARDS RECEIVING IN A HALF

REGULAR SEASON

By Jaguars — Keelan Cole vs. Houston (113 in 1st half), 12/17/17 By Opponents — Brandin Cooks of New Orleans (107 in 1st half),

12/27/15

**POSTSEASON** 

By Jaguars - N/A

By Opponents — N/A

## TWO 100-YARD RECEIVERS IN SAME GAME

**REGULAR SEASON** 

By Jaguars — A. Robinson (151 yards, TD) & A. Hurns (106 yards, 2

TDs) at New Orleans, 12/27/15

By Opponents — R. Matthews (115 yards) & J. Landry (110 yards) of Miami, 9/20/15

**POSTSEASON** 

By Jaguars - N/A

By Opponents — A. Brown (132) and V. McDonald (112) of Pittsburgh,

1/14/18

# THREE TOUCHDOWNS IN A GAME

REGULAR SEASON

By Jaguars — Marcedes Lewis (3 receiving) vs. Baltimore, 9/24/17 By Opponents — LaGarrette Blount (3 rushing) of New England,

9/28/15

**POSTSEASON** 

By Jaguars — Leonard Fournette (3 rushing) at Pittsburgh, 1/14/18

By Opponents — N/A

# FOUR TOUCHDOWNS IN A GAME

REGULAR SEASON

By Jaguars — Maurice Jones-Drew (2 rushing, 2 receiving) vs. Tampa

Bay, 12/11/11

By Opponents — None

**POSTSEASON** 

By Jaguars — N/A

By Opponents — N/A

## **30 COMPLETIONS IN A GAME**

**REGULAR SEASON** 

By Jaguars — Blake Bortles at San Francisco (32-of-50 passes), 12/24/17

By Opponents — Ben Roethlisberger of Pittsburgh (33-of-55 passes),

10/8/17

POSTSEASON

By Jaguars - N/A

By Opponents — Ben Roethlisberger of Pittsburgh (37-of-58 passes),

1/14/18

## THREE TOUCHDOWN PASSES

REGULAR SEASON

By Jaguars — Blake Bortles vs. Houston, 12/17/17

By Opponents — Philip Rivers of San Diego, 9/18/16

# OFFENSE

POSTSEASON

By Jaguars — Mark Brunell at New York Jets, 1/10/99

By Opponents — Ben Roethlisberger of Pittsburgh (5), 1/14/18

## FOUR TOUCHDOWN PASSES

REGULAR SEASON

By Jaquars — Blake Bortles vs. Baltimore, 9/24/17

By Opponents — Philip Rivers of San Diego, 9/18/16

**POSTSEASON** 

By Jaguars - N/A

By Opponents — Ben Roethlisberger of Pittsburgh (5), 1/14/18

## **FIVE TOUCHDOWN PASSES**

REGULAR SEASON

By Jaquars — Blake Bortles at Tennessee, 12/6/15

By Opponents — Drew Brees of New Orleans, 12/27/15

POSTSEASON

By Jaquars — N/A

By Opponents — Ben Roethlisberger of Pittsburgh, 1/14/18

# TWO TOUCHDOWN RECEPTIONS

REGULAR SEASON

By Jaguars — Jaydon Mickens vs. Houston, 12/17/17

By Opponents — Travis Benjamin of San Diego, 9/18/16

**POSTSEASON** 

By Jaguars — Jimmy Smith vs. Miami, 1/15/00

By Opponents — Danny Amendola of New England, 1/21/18

# THREE TOUCHDOWN RECEPTIONS

REGULAR SEASON

By Jaguars — Marcedes Lewis vs. Baltimore, 9/24/17

By Opponents — Randy Moss of New England, 12/27/09

**POSTSEASON** 

By Jaguars — N/A

By Opponents — N/A

## TWO TOUCHDOWNS RUSHING

REGULAR SEASON

By Jaguars — Tommy Bohanon vs. Houston, 12/17/17

By Opponents — LeSean McCoy of Buffalo, 11/27/16

**POSTSEASON** 

By Jaguars — Leonard Fournette (3) at Pittsburgh, 1/14/18

By Opponents — N. Davenport of Pittsburgh, 1/5/08

# THREE TOUCHDOWNS RUSHING

REGULAR SEASON

By Jaguars — Maurice Jones-Drew vs. St. Louis, 10/18/09

By Opponents — LeGarrette Blount of New England, 9/27/15

**POSTSEASON** 

By Jaguars — Leonard Fournette at Pittsburgh, 1/14/18

By Opponents — N/A

TD PASS BY NON-QB

By Jaguars — Marqise Lee (20 yards) vs. Tennessee, 12/24/16

By Opponents — Willie Davis (22 yards) of Tennessee Oilers, 11/16/97

POSTSEASON

By Jaguars — N/A

By Opponents — N/A

# LAST TIME IT HAPPENED



# DEFENSE

# INTERCEPTED PASS RETURNED FOR A TOUCHDOWN

REGULAR SEASON

By Jaguars — Barry Church (51 yards) at Pittsburgh, 10/8/17 By Opponents — Dontae Johnson of San Francisco (50 yards), 12/24/17

**POSTSEASON** 

By Jaguars — Rashean Mathis (63 yards) at Pittsburgh, 1/5/08 By Opponents — A. Samuel (73 yards) of New England, 1/7/06

## **FUMBLE RETURNED FOR A TOUCHDOWN**

REGULAR SEASON

By Jaguars — Calais Campbell (10 yards) at Arizona, 11/26/17 By Opponents — Wesley Woodyard (3 yards) of Tennessee, 12/6/15

By Jaguars — Telvin Smith (50 yards) at Pittsburgh, 1/14/18 By Opponents — 0. Smith (47 yards) of New England, 1/12/97

## TWO FORCED FUMBLES

REGULAR SEASON

By Jaguars — Yannick Ngakoue at Cleveland, 11/19/17 By Opponents — John Abraham of Atlanta, 12/15/11

By Jaguars - N/A

By Opponents — E. Robinson of Tennessee, 1/23/00

## TWO SACKS

REGULAR SEASON

By Jaguars — Calais Campbell (2.5) vs. Houston, 12/17/17 By Opponents — Marcell Dareus of Buffalo (2.0), 11/27/16

By Jaquars — G. Walker vs. Miami, 1/15/00

By Opponents — L. Woodley of Pittsburgh (2.0), 1/5/08

## THREE SACKS

**REGULAR SEASON** 

By Jaguars — Calais Campbell at Houston (4.0), 9/10/17

By Opponents — W. Mercilus (3.5) & J. Watt of Houston (3.0), 1/3/16

By Jaguars - N/A By Opponents — N/A

**FOUR SACKS** 

**REGULAR SEASON** 

By Jaguars — Calais Campbell at Houston (4.0), 9/10/17 By Opponents — Ryan Kerrigan of Washington (4.0), 9/14/14

By Jaguars - N/A By Opponents — N/A

## ONE INTERCEPTION

**REGULAR SEASON** 

By Jaguars — Barry Church at San Francisco, 12/24/17 By Opponents — D. Johnson, K. Williams, A. Witherspoon of San Francisco, 12/24/17

**POSTSEASON** 

By Jaguars — Myles Jack at Pittsburgh, 1/14/18 By Opponents — R. Harrison of New England, 1/12/08

## TWO INTERCEPTIONS

REGULAR SEASON

By Jaguars — A.J. Bouye vs. Seattle, 12/10/17

By Opponents — Tre Boston of Los Angeles Chargers, 11/12/17

# DEFENSE

**POSTSEASON** 

By Jaquars — Rashean Mathis at Pittsburgh, 1/5/08

By Opponents — N/A

## SAFETY

**REGULAR SEASON** 

By Jaguars — Holding penalty on Dallas' K. Wilber enforced in the end

By Opponents — J.J. Watt of Houston (Sacked QB B. Bortles in the end zone), 12/29/14

**POSTSEASON** 

By Jaquars — N/A

By Opponents — J. Evans & J. Fisk of Tennessee (Sacked QB M. Brunell in the end zone, 1/23/00)

# **FOUR PASSES DEFENSED**

**REGULAR SEASON** 

By Jaguars — Jalen Ramsey at Pittsburgh, 10/8/17 By Opponents — Johnathan Joseph of Houston, 1/3/16

**POSTSEASON** 

By Jaquars — N/A By Opponents — N/A



# SPECIAL TEAMS

# **FIVE FIELD GOALS**

**REGULAR SEASON** 

By Jaguars — Josh Scobee at Buffalo, 10/10/10 By Opponents — Jeff Reed of Pittsburgh, 12/1/02 (6)

**POSTSEASON** 

By Jaguars — N/A By Opponents — N/A

# 55-YARD FIELD GOAL

REGULAR SEASON

By Jaquars — Josh Lambo vs. Cincinnati (56 yards), 11/5/17 By Opponents — Phil Dawson of Arizona (57 yards), 11/26/17

POSTSEASON

By Jaguars — N/A

By Opponents — N/A

# **50-YARD FIELD GOAL**

**REGULAR SEASON** 

By Jaguars — Josh Lambo vs. Seattle (51 yards), 12/10/17 By Opponents — Phil Dawson of Arizona (57 yards), 11/26/17

**POSTSEASON** 

By Jaguars — Josh Lambo at New England (54 yards), 1/21/18 By Opponents — J. Hall of New York Jets (52 yards), 1/10/99

## GAME-WINNING FIELD GOAL

**REGULAR SEASON** 

By Jaguars — Josh Lambo vs. Los Angeles Chargers (30 yards in OT),

By Opponents — Phil Dawson of Arizona (57 yards at 0:01), 11/26/17

By Jaguars — Josh Scobee at Pittsburgh (25 yards at 0:37), 1/5/08

By Opponents — N/A

# LAST TIME IT HAPPENED



# SPECIAL TEAMS

## KICKOFF RETURN FOR A TOUCHDOWN

REGULAR SEASON

By Jaguars — Marqise Lee at Houston (100 yards), 12/18/16 By Opponents — Pharoh Cooper of Los Angeles Rams (103 yards), 10/15/17

**POSTSEASON** 

By Jaguars — N/ABy Opponents — N/A

## **PUNT RETURN FOR A TOUCHDOWN**

**REGULAR SEASON** 

By Jaguars — Jaydon Mickens vs. Cincinnati (63 yards), 11/5/17 By Opponents — Andre Roberts of Detroit (55 yards), 11/20/16

**POSTSEASON** 

By Jaguars — N/A
By Opponents — N/A

## **BLOCKED FIELD GOAL ATTEMPT**

REGULAR SEASON

By Jaguars — Tyson Alualu at New Orleans (Kai Forbath), 9/27/15 By Opponents — Linval Joseph of Minnesota (Jason Myers), 12/11/16

**POSTSEASON** 

By Jaguars — N/A By Opponents — N/A

## **BLOCKED FIELD GOAL RETURNED FOR A TOUCHDOWN**

**REGULAR SEASON** 

By Jaguars — Chris Hudson (58 yards) vs. Pittsburgh, 9/22/97 By Opponents — Antrel Rolle of Arizona (83 yards), 9/20/09

POSTSEASON

By Jaguars — N/A By Opponents — N/A

# **BLOCKED PUNT RETURNED FOR A TOUCHDOWN**

REGULAR SEASON

By Jaguars — Mike Harris (19 yards) at Tennessee, 12/30/12 By Opponents — Malcolm Brown (8 yards) of Los Angeles Rams, 10/15/17

**POSTSEASON** 

By Jaguars — T. Davis (29 yards) at Denver, 12/27/97 By Opponents — N/A

# **BLOCKED PUNT**

REGULAR SEASON

By Jaguars — Dan Skuta at Indianapolis (Pat McAfee), 1/1/17 By Opponents — Cory Littleton of Los Angeles Rams (Brad Nortman), 10/15/17

POSTSEASON

By Jaguars — T. Davis at Denver (T. Rouen), 12/27/97 By Opponents — N/A

# **BLOCKED EXTRA POINT**

REGILIAR SEASON

By Jaguars — Telvin Smith at Tennessee (Ryan Succop), 12/31/17 By Opponents — Corey Liuget of Los Angeles Chargers (Josh Lambo), 11/12/17)

POSTSEASON

By Jaguars — C. Simmons at Denver (J. Elam), 1/4/97 By Opponents — N/A

## **BLOCKED EXTRA POINT RETURNED FOR TWO POINTS**

REGULAR SEASON

By Jaguars — Aaron Colvin at San Francisco, 12/24/17 By Opponents — None

POSTSEASON

By Jaguars — N/A By Opponents — N/A

## MISSED EXTRA POINT

REGULAR SEASON

By Jaguars — Josh Lambo at San Francisco, 12/24/17 By Opponents — Kai Forbath of Minnesota, 12/11/16

**POSTSEASON** 

By Jaguars — N/A By Opponents — N/A

# TWO-POINT CONVERSION MADE

**REGULAR SEASON** 

By Jaguars — B. Bortles pass to B. Koyack at San Francisco, 12/24/17 By Opponents — B. Gabbert pass to L. Fitzgerald of Arizona, 11/26/17

POSTSEASON

By Jaguars — N/A

By Opponents — T. Davis run of Denver, 1/4/97

## TWO-POINT CONVERSION FAILED

**REGULAR SEASON** 

By Jaguars — Brad Nortman vs. Indianapolis (pass failed), 12/3/17 By Opponents — Joe Flacco of Baltimore (pass failed), 11/15/15

POSTSFASON

By Jaguars — Fred Taylor vs. New England (run failed), 1/3/99 By Opponents — B. Roethlisberger of Pittsburgh (pass failed), 1/5/08

# RECOVERED OWN ONSIDE KICK

REGULAR SEASON

By Jaguars — at San Francisco (L. McCray), 12/24/17 By Opponents — vs. Houston (Q. Demps), 12/27/11

POSTSEASON

By Jaguars — N/A By Opponents — N/A



# FRANCHISE FACTS

# TIAA BANK FIELD

# TIAA BANK FIELD



Since their inaugural season in 1995, the Jacksonville Jaguars have played their home games in downtown Jacksonville, Fla., at what is now known as TIAA Bank Field. In its life span, the stadium has been in an almost-perpetual state of evolution through innovation, brought on by the vision and leadership of the team's owner **Shad Khan**. Since January of 2012, Khan and the City of Jacksonville together have spent more than \$170 million improving the fan experience at TIAA Bank Field and constructing Daily's Place. It now boasts some of the most unique stadium assets in the country.

TIAA Bank Field is the proud home of two of the world's largest in-stadium video boards, which made their debuts in 2014. Each 362 feet wide and 60 feet high, the two massive end zone displays are wider than the length of a football field and turned on their sides would be taller than the Statue of Liberty.

In 2016, the US Assure Club at TIAA Bank Field underwent a complete transformation. The exclusive seating environments between the 25-yard lines offer guests premium experiences at Jaguars games and entertainment events at TIAA Bank Field. Both sides showcase an NFL first – all new walkout patios at the 50-yard-line. Fans can soak up the sunshine and connect with friends, family or clients while enjoying the best view of the game. The US Assure Club features include cushioned seating, upgraded food and beverage options and more than 220 video screens.

TIAA Bank Field also received a new south end zone tunnel in 2016, which gives fans the chance to get up close and personal with the team on the field during the game. This new tunnel was also step one in the evolution of the south end zone, serving as the connection point to the amphitheater at Daily's Place.

Here's what's new in 2018 at TIAA Bank Field:

# NEW NAME, STILL THE 'BANK

In June 2018, the Jaguars home stadium became known as TIAA Bank Field when EverBank became part of TIAA's retail financial services business. The Jaguars and TIAA Bank began a relationship in 2010, which was extended in 2012 to run through 2025. Fans in Duval County have affectionately nicknamed the stadium "The 'Bank", and on key defensive possessions, the video boards will encourage the crowd to "Lock Down The 'Bank!" With the stadium name change announcement, the Jaguars and TIAA Bank introduced the "One Team. One Home" initiative. The two organizations will each contribute \$1 million over the next five years to help build or repair homes in Northeast Florida.

## CAMP GRUNT STYLE SALUTES THE MILITARY

In recognition of the rich military traditions of Northeast Florida, the Jaguars and American apparel company Grunt Style announced the creation of Camp Grunt Style, a comprehensive military-inspired rebranding of the north deck at TIAA Bank Field, home to the world-famous Axalta Spa Cabanas. All in-game military recognitions, including the Hometown Hero and 4th quarter bell ringer, will be relocated to Camp Grunt Style. All visitors at TIAA Bank Field, regardless of seat location, are invited to visit Camp Grunt Style on game day to experience the biggest party in the stadium. Fans can compete to win Grunt Style apparel in "boot camp meets training camp" events.

# A NEW WAY TO "TAIL"GATE

The big cats will have some new furry friends cheering them on from TIAA Bank Field in 2018 with the introduction of Pet Paradise Park, the NFL's first in-stadium dog park. Located on the south Sky Patio, the park will welcome approximately 300 preselected dogs throughout the season. Participants include winners of the brand new DUUUVAL Dog of the Week fan sweepstakes, Pet Paradise customers and special guests from the Jacksonville Humane Society. Pet Paradise Park will feature a large artificial turf play area, a bone-shaped swimming pool, shady palm trees, a live internet camera and a veterinarian on call at all times.

# **FULL HOUSE FOR 2018**

Building upon the momentum of a season that featured an AFC South division championship, three straight home sellouts to conclude the 2017 regular season and a victory in the Jaguars' first home playoff game since 1999, the Jaguars announced in February the removal of the last two remaining tarps at TIAA Bank Field. For the first time since 2005, the team sold tickets across the entirety of TIAA Bank Field, removing the tarps that previously existed in the west upper deck. This allowed for an additional 3,501 low-priced seating options for fans, bringing TIAA Bank Field's official seating capacity to 67,814.



# FIRST COAST HURRICANE RELIEF

The Jaguars are taking the field in 2018 with a fresh look after unveiling brand new uniforms at the team's annual State of the Franchise presentation in April. Jaguars Owner **Shad Khan** described the uniforms as "no-nonsense, all business and unmistakably Jaguars."

The uniform features three jersey options (black, white, teal), three pants options (black, white, teal) and two sock options (standard, color rush teal). The Jaguars' new helmets feature a high-gloss black paint and "JAX" on the front 3-D bumper to honor the City of Jacksonville. Jaguars Executive Vice President of Football Operations **Tom Coughlin** wanted a "traditional, classic, distinctive National Football League uniform that could be related to."


"I wanted to see the return of tradition. I wanted to see the distinctiveness. I wanted the shiny black helmet with a beautiful Jaguars logo," said Tom Coughlin. "I wanted to be represented that way. Just exactly how I've explained it: the classic Jaguar uniform. To a player, the uniform means everything. Because when you put that uniform on, you not only represent your franchise, your team, your community; you represent your family. You represent your parents, your wife, your children, everything packed into one because your name is on the back of that uniform."





Jacksonville sold out their last three regular 2017 season home games, including a 30-24 win vs. Seattle on Dec. 10, 2017.

# DAILY'S PLACE





# DAILY'S PLACE

Capitalizing on the ever-expanding intersection of sports and entertainment, Jaguars Owner **Shad Khan** partnered with the City of Jacksonville to open Daily's Place in 2017. Representing a portion of a \$90 million shared investment in TIAA Bank Field, the state-of-the-art facility includes a 5,500-seat amphitheater and the Dream Finders Home Flex Field, the team's indoor practice facility. The first-ever amphitheater connected to an NFL stadium opened to rave reviews from artists, fans and Jaguars coaches and players last summer. Daily's Place is just one part of the Jaguars' ambitious vision for the future of Downtown Jacksonville.



# A NEW SOUND IN DOWNTOWN

Since its inaugural show on May 27 through the end of 2017, Daily's Place welcomed more than 200,000 attendees to Downtown Jacksonville for events and concerts. The new amphitheater hosted 32 shows and 165,000 concert-goers for acts as varied as Dave Matthews and Tim Reynolds, Zac Brown Band, Diana Ross, Santana, Future and Kings of Leon. In 2018, the venue is continuing to diversify its lineup, having already hosted its first EDM act in ODESZA, new Christian groups like Skillet and two more rap artists in Post Malone and Logic. The entire calendar of upcoming acts is available online at <a href="https://www.dailysplace.com">www.dailysplace.com</a>.

Inspired by Radio City Music Hall, the unique, three-tiered, vertical design of the amphitheater at Daily's Place offers unparalleled sight lines from every seat in the venue. The last seat in the house is just 150 feet from the stage, giving every attendee an up-close-and-personal experience with every artist. Its connection to TIAA Bank Field gives attendees access to existing concessions and premium entertainment spaces on every level. The iconic Daily's Place roof that lights up the Jacksonville skyline ensures every seat is protected from the elements.



# DAILY'S PLACE PERFORMERS

Coming up in August and September 2018, Daily's Place will feature several notable performers, including **Wiz Khalifa** and **Dierks Bentley**.

PERFORMER	DATE	TIME
Ms. Lauryn Hill	August 2	6:30 p.m.
Counting Crows & +LIVE+	August 4	6:30 p.m.
0.A.R.	August 5	7:00 p.m.
311 & The Offspring	August 7	7:00 p.m.
Wiz Khalifa & Rae Sremmurd	August 15	6:00 p.m.
Jason Mraz with Brett Dennen	August 17	8:00 p.m.
Lindsey Stirling + Evanesence	August 20	7:00 p.m.
Jeff Beck and Paul Rodgers	August 23	7:00 p.m.
Deep Purple and Judas Priest	September 12	7:00 p.m.
Dierks Bentley	September 13	7:00 p.m.
Troye Sivan	September 26	7:30 p.m.



# PRACTICE MAKES PERFECT

The other half of Daily's Place is the 94,000-square foot Dream Finders Home Flex Field, which opened in July 2017 and has become an integral part of the Jaguars' ongoing training regimen. The flex field features a regulation size football field with over 20 feet of auxiliary space around the artificial playing surface. At its highest point along the 50-yard-line, the roof rises nearly 80 feet. Flanked on the north and south side by massive airplane hangar doors, the facility can be used independently or opened up to the amphitheater. When the doors are closed to the flex field, the space is climate-controlled.

In 2017, the Dream Finders Home Flex Field also welcomed 50,000 additional guests for 25 other non-musical events, such as the annual Florida-Georgia game and TaxSlayer Bowl festivities, MacKenzie's Run, the YMCA Fitness Explosion and the Jaquars Fan Entertainment Zone for seven regular season home games.

# **JAGUARS FOUNDATION**

Under the leadership of Jaguars Owner Shad Khan and his family, the Jaguars Foundation continues to be a national leader in professional sports philanthropy. Alongside Florida Blue, the official Jaguars Community Partner, the Foundation works closely with partners and donors to support local issues and programs that are important to our community's progress and well-being. Areas of focus include support for military, both active duty and veterans, health and fitness, youth football, education and women's health.

The Jaguars work diligently to help ensure that each home, child, veteran and organization has the necessary tools and resources to aid in their advancement. At the core of the Jaguars' mission, it is our responsibility to strive for excellence on the football field and in the field of life.

# **JAGUARS**



# 2017-18 FOUNDATION FAST FACTS

- \$3.1 million value of grants awarded to 291 nonprofits
- \$1 million funds raised via Foundation events
- 500 community appearances by Jaguars players, Jaxson de Ville and members of THE ROAR of the Jaguars 11,000 veterans served at the City of Jacksonville and Jacksonville Jaguars Veterans Resource and Reintegration Center
- 1,500 items donated to charity
- 13,000 youth participants in Play 60 programming 8,000 youth invited to Jaguars games via the Honor Rows program

# FIRST COAST HURRICANE RELIEF

On Sunday, September 10, 2017, as the Jaguars were wrapping up a win against division rival Houston, fans in Jacksonville were bracing for the impending impact of Hurricane Irma later that night. One of the strongest storms ever recorded in the Atlantic, the damage on the First Coast was catastrophic. The United Way of Northeast Florida responded quickly and activated the First Coast Relief Fund to help raise critical donations for those affected by the storms. The Jaguars donated \$1 million to the fund, and were joined by many corporate partners in bringing the total to \$2.8 million raised by the community in only a few short weeks. The Jaguars took it a step further by donating more than 5,000 tickets to the 2017 regular season home opener to those affected by the hurricane.



The Jaguars donated more than 5,000 tickets to people impacted by Hurricane Irma for their regular season home opener vs. Tennessee.

# SPECIAL GUESTS FOR THE PLAYOFFS

When the Jaguars celebrated their first home playoff game in nearly two decades in January 2018, the team hosted some special international guests. Owner Shad Khan and the Jaguars Foundation donated 500 tickets to the game to refugees from around the world who settled in Northeast Florida because of dangerous political climates or natural disasters in their own countries. Another 500 tickets were donated to displaced Puerto Ricans and their families in communities throughout Jaguars territory in North and Central Florida who were displaced by the devastating effects of Hurricane Maria. For both groups, the Jaguars Foundation provided courtesy transportation, a souvenir and a food and beverage voucher.



Jaquars Owner Shad Khan and the Jaquars foundation donated over 1,000 tickets for the team's first home playoff game in 18 years.

# **SALUTE TO SERVICE**

The military is synonymous with Jacksonville and the Jaguars proudly support the military community throughout the year and honor members of the armed services at every home game. The Jaguars are in the fifth year of a five-year, \$1 million commitment to the City of Jacksonville's Veterans Resource and Reintegration Center at City Hall. In 2018, the Jaguars Foundation and the City of Jacksonville also awarded \$50,000 to six veteran-serving organizations throughout the community to assist in their ongoing efforts to support military and veterans in Northeast Florida.

During each game, the Jaguars recognize a hometown hero and select a military bell ringer to kick off the fourth quarter. In partnership with UPS and the Greater Jacksonville Area USO, the Jaguars Foundation provides more than 100 tickets per game to local military families who have a loved one on deployment. In addition, the Jaguars provide over 1,600 discounted tickets to military veterans and their families for every game.

# **2017 SALUTE TO SERVICE NOMINEE**

DT Malik Jackson (pictured right) was nominated by the Jaguars for the NFL's Salute to Service Award in 2017. The Salute to Service Award, presented by USAA, acknowledges the exceptional efforts by members of the NFL community to honor and support U.S. service members, veterans and their families.



Jaguars DT Malik Jackson looks at unique military equipment with a servicewoman, while teammate DE Calais Campbell chats with a member of the armed forces.

"It's important to give back to the military because they sacrifice so much. These kids, they don't really ask for their parents to go away, but we understand the importance of having a safe country [and] being able to help the world, so for them to be able to sacrifice that, I just want to be able to give a little bit back to them."

- DT Malik Jackson on hosting a youth football camp for kids from First Coast military communities

**2018 JACKSONVILLE JAGUARS** 

# **JAGUARS IN THE COMMUNITY**

# PLAYERS IN THE COMMUNITY

Under the leadership of Executive Vice President of Football Operations **Tom Coughlin** and Head Coach **Doug Marrone**, commitment to the community is an essential part of the Jaguars' team culture. This past year alone, players have made direct contributions to the community through the Jaguars player fund in the amount of \$470,500 and have spent countless hours volunteering at school appearances, food drives, literacy events, home builds and military base visits.

In January 2018, the NFL announced a joint player and ownership commitment to social justice reforms. Jaguars Owner **Shad Khan** was appointed to the working group committee for this new initiative. The Let's Listen Together campaign will focus on criminal justice reform, police and community relations, and improvements to education and economic development.

Many players have taken it a step further and created their own charities and foundations that create positive change on the First Coast and beyond.



# MALIK JACKSON, DT

Through his foundation, Malik's Gifts, **Malik Jackson** works to serve at-risk youth, promote pet adoption and provide support to military families. This past year he committed \$5,000 to Jacksonville's Five Star Veterans Center and hosted a dinner for 50 honorees on Gold Star Wives Day. Jackson planned a private movie screening for 150 military children and their families during Salute to Service week. In June, he hosted 100 kids from Survivor Outreach Services for a football camp at Daily's Place.

# **BLAKE BORTLES, QB**

\* 2018 Jaguars Community Leader Award Recipient

Since 2016, **Blake Bortles**, in conjunction with the Blake Bortles Foundation, has been active in his support of children and adults with intellectual and developmental disabilities in addition to first responders in both Jacksonville and his hometown of Oviedo, Fla. During the offseason, Bortles hosted lunch for first responders in Jacksonville, attended the Best Buddies Friendship Walk in Jacksonville Beach and participated in the Jacksonville Fire Fighters Association Charity Softball Game. Bortles also hosted football camps at Oviedo High School and in Duval County in partnership with JaxPAL.



An 11-year NFL veteran, **Calais Campbell** joined the Jaguars in 2017 and immediately made an impact on the First Coast through his own CRC Foundation, an organization committed to cultivating critical life skills in young people. Last Christmas, he hosted 40 children from the Tiger Academy and the Johnson Family YMCA who each completed financial skills training. They were surprised with a \$200 holiday shopping spree for themselves and their families.

# A.J. BOUYE, CB

**A.J. Bouye** has been committed to making a difference in the lives of those affected by cancer. A member of the American Cancer Society's Athlete Council, Bouye lost his mother to breast and brain cancer when he was 15 months old. In November, the fifth-year cornerback surprised a local father and son whose family has been impacted by cancer with tickets to Super Bowl LII in Minnesota. In addition, the Tucker, Ga. native helped welcome more than 200 cancer survivors and their families at a private event at Velocity Air Sports during the NFL's Crucial Catch campaign.

# LEONARD FOURNETTE, RB

Jaguars second-year RB **Leonard Fournette** wasted no time getting to work in his new community during his rookie season in 2017. Following the devastating effects of multiple hurricanes in 2017, Fournette donated \$50,000 to relief efforts and assisted the American Red Cross by unloading supplies for residents in need in Northwest Jacksonville. Fournette also paid it forward by donating Jaguars gear and new Under Armour gold cleats to Boys and Girls Club of Northeast Florida's NFL Flag all-star team.

# TOMMY BOHANON, FB

\* 2018 Jaguars Sportsmanship & Courage Award

**Tommy Bohanon**, along with his wife, Katie, founded the Tommy Bohanon Foundation which is dedicated to supporting young athletes in reaching their highest potential on and off the field. For his efforts, Bohanon earned the Pop Warner Humanitarian Award at the 58th Annual All-American Scholars Banquet in Orlando in May. In addition to attending multiple hospital visits and charitable endeavors, Bohanon hosted his second annual free youth football camp in his hometown of Fort Myers, Fla. in June.













# THE ROAR AND JAXSON DE VILLE



THE ROAR, the Jacksonville Jaguars cheerleaders, are an integral part of the Jaguars entertainment package during all home games. Under the direction of Christy Stechman Zynda, these NFL cheerleaders captivate fans with their high-energy dance routines. When not on the playing field, they serve as goodwill ambassadors for the Jaguars and the NFL by participating in community, corporate and charitable events throughout Jacksonville and the surrounding areas. Members of THE ROAR have been featured in the Sports Illustrated Swimsuit Edition and in Maxim, and they have been featured in hundreds of television, radio, print and online interviews. All of this is in addition to the hours of rehearsal preparing for game performances and THE Jr. ROAR Cheerleader program and halftime show.

THE ROAR has traveled nationally and internationally to represent the Jaguars and the NFL. They have performed at Walt Disney World, Universal Orlando, Atlantis, Beaches Negril, Senior Bowl and at many events during Super Bowl week in several host cities. THE ROAR has entertained at NFL events in Mexico City and London. Our leading ladies also spend time entertaining our United States troops. Over the years, THE ROAR has visited many of the bases in the continental United States and the Walter Reed National Military Medical Center, along with bases in Greenland, Honduras, Curacao, Egypt, Bahrain, Afghanistan, Kuwait, Puerto Rico and the Andros Island.





	THE ROSTER		
Name	Occupation	Hometown	Year
Alison	Web Designer	St. Louis, Mo.	4
Allison	Technician Advisor	Jacksonville, Fla.	4
Amy	Hospital Program Coordinator	Jacksonville Beach, Fla.	4
April	Pharmacist	Jacksonville, Fla.	5
Belinda	Paralegal	Cocoa Beach, Fla.	2
Cristina	Theme Park Performer	Tampa, Fla.	1
Dominick	Dance Instructor	Chesapeake, Va.	2
Drianca	Elementary School Teacher	Jacksonville, Fla.	3
Emily	Research Analyst	Jacksonville, Fla.	4
Ginger	Vendor Manager	New Orleans, La.	4
Jada	Fitness Instructor & Food Blogger	Tampa, Fla.	2
Karen	Clinical Dietician	Eden Prarie, Minn.	1
Kayla	Authorization Coordinator	Jacksonville, Fla.	1
Kaylee	Digital Media Marketing	Jacksonville, Fla.	2
Keiko	Business Assistant	Tokyo, Japan	1
Kelston	Nursing Student	Lake City, Fla.	1
Kinsey	Recreational Specialists	Jacksonville, Fla.	1
Lindsay	Financial Advisor	Jacksonville, Fla.	5
Mandy	Communications & Events Specialist	Corpus Christi, Texas	2
Megan	Onboarding Administrator	St. Augustine, Fla.	3
Meredith	Business Assistant	Bonifay, Fla.	2
Nijah	Licensed Practical Nurse	Jacksonville, Fla.	3
Rachel	Legal Secretary	Fort Lauderdale, Fla.	3
Sandy	Student	Portland, Maine	1
Sara	Advertising Account Manager	Jacksonville, Fla.	1
Sarah	Physical Therapist	Jacksonville, Fla.	5
Tatum	Medical Assistant	Atlanta, Ga.	5
Taylor B.	Fitness Instructor	Austin, Texas	2
Taylor L	Mental Health	Gainesville, Fla.	1
Taylor W.	Marketing Director	Jacksonville, Fla.	1
Theresa	Project Coordinator	Orlando, Fla.	1
Tori	Chiropractic assistant	Jacksonville, Fla.	1
Winter	Legal Assistant	Jacksonville, Fla.	2







# **JAXSON DE VILLE**

NFL EXPERIENCE: 23rd season

HEIGHT: 8.5 paws (about 7 feet)

WEIGHT: 403 pounds (not a whisker more)

BIRTH DATE: November 30, 1993

**HOW ACQUIRED:** Was a stray cat found by Wayne Weaver during the construction of TIAA Bank Field and has never left, despite being asked multiple times.

FIRST APPEARANCE: August 18, 1996, Jaguars vs. 49ers preseason game

**COLLEGE:** Denied admission due to size, but got his MBA from an online college, which he uses quite often when he wants to sound important.

**SEASON:** Has never seen action in an NFL-sanctioned game ... Has played in several halftime games against some very Pop Warner teams (9- and 10-year olds) and has done quite well ... The league still refuses to make bigger helmets so he can play ... Due to that, he remains a starter at his All-Pro position, "Left Out!"

**STATS:** In 2017, completed his 22nd straight season as "The Self-Proclaimed GREATEST MASCOT TO EVER LIVE!" ... does any other stat matter?







# **BROADCAST INFORMATION**



# **JAGUARS BROADCASTING**

Stay up to date with Jaguars news through exclusive coverage, in-depth analysis and behind-the-scenes access by tuning in to Jaguars.com and our media partners, Action News Jax and 1010XL, throughout the week and on game day.



## JAGUARS TV

Jaguars TV programming, which includes preseason game broadcasts and ancillary programs, can be found on CBS47 and FOX30. In addition, almost every regular season game is broadcast on Action News.

Jaguars Preseason Game Day: Brian Sexton calls the play-by-play for the preseason games alongside former Jaguars RB Fred Taylor. Rounding out the broadcast team are Action News Jax Sports Director Brent Martineau and Digital Reporter and Host Ashlyn Sullivan reporting from the field.

**Jaguars All Access presented by Fields Auto Group:** Mondays, 7 p.m. on CBS47: Brent Martineau and former Jaguars defensive end **Jeff Lageman** break down the week's game with Jaguars DL Calais Campbell and a guest player. Tune in live to CBS47, jaguars.com or the Jaguars mobile app, or join the live audience at Mellow Mushroom in Avondale.

Jags Wired: Wednesdays, 7:30 p.m. on FOX30: Listen in on mic'd up players, sideline audio, postgame locker room speeches and more from that week's game.

TIAA Jaguars Weekend: Sundays at 10:30 a.m. on FOX30: Get ready for kickoff with analysis, feature stories and a trip inside the film room with the head coach.



From left-right: Frank Frangie, Rick Ballou, Jeff Lageman, Tony Boselli



**Brian Sexton** 



**Brent Martineau** Field Reporter



Fred Taylor Color Analyst



Ashlyn Sullivan Field Reporter

# **2018 PRESEASON TELEVISION AFFILIATES**

STATION	CITY	STATION	CITY
WJAX	Jacksonville (flagship)	WJHG	Panama City, Fla.
WFOX	Jacksonville (flagship)	WCTV	Tallahassee, Fla.
WRDQ	Orlando, Fla.	WTAT	Charleston, S.C.
WSAV	Savannah, Ga.	WSWG	Albany, Ga.
WJTC	Mobile, Ala.	WTVM	Columbus, Ga.
WTVY	Dothan, Ala.	WCOV	Montgomery/Selma, Ala.

# JAGUARS DIGITAL NETWORK AND SOCIAL MEDIA

Tune in daily to jaguars.com for a first-off-the-field look at the Jaguars throughout season. All live content is streamed on jaguars.com and the Jaguars mobile app, with content pushed to twitter, Facebook, YouTube, TuneIn and other team social

Jaguars Drive Time, Monday through Friday, 8:30 - 9:30 a.m.: Morning analysis by Brian Sexton and Ashlyn Sullivan. Head Coach Doug Marrone joins the broadcast

Jaguars Happy Hour, Tuesday and Wednesday, 4 - 5 p.m.: JP Shadrick offers an afternoon drive time breakdown of daily Jaguars news.

Jaguars Happy Hour, Monday and Thursday, 4 - 6 p.m.: JP Shadrick hosts your afternoon drive time breakdown of daily Jaguars news, which is also simulcast on 1010XL AM. He's joined each day by players, alumni and sports reporters for an in-depth look at all the game action. Daily guests include:

Monday - **Tony Boselli** and **Pete Prisco** Tuesday – **Josh Scobee** 

Wednesday - Malik Jackson

Thursday - Tony Boselli, Jeff Lageman and The Doug Marrone Show (5-6 p.m.)

## JAGUARS GAMEDAY

Jaguars games and official team radio programming air live on 1010 XL AM and 92.5 FM, the team's flagship radio partner. In addition, the games are simulcast on 99.9 Gator Country.

Jaguars Game Day: Frank Frangie, Jeff Lageman, Tony Boselli and Rick Ballou call the action as it happens live from the booth and on the sideline.

Publix Tailgate Show, Three hours before kickoff: Hear from players, coaches, and local and national talent with the latest Jaquars news and information right up to game time.

Countdown to Kickoff, One hour before kickoff: Final analysis and interviews across the Jaquars Radio Network.

Jaguars Postgame, Immediately following each game: Hear from the head coach immediately after the game as well as expert analysis from Jaguars great Fred

Scoreboard Show, One hour after each game: J.P. Shadrick and Mike Dempsey take your calls and reactions to the Jaguars game.



Jaguars Head Coach **Doug Marrone** has a show from 5-6 p.m. every Thursday.

# 2018 RADIO AFFILLIATES

WJXL 1010 AM/92.5 FM

Jacksonville (flagship)

					•
STATION	CITY	AM/FM	STATION	CITY	AM
WGNE*	Jacksonville, Fla.	99.99 FM	WAYX	Waycross, Ga.	96.3
WHOG	Daytona Beach, Fla.	92.1FM	WZBX	Statesboro, Ga.	106.
WDBO	Orlando, Fla.	96.5 FM/580 AM	WKBX	Kingsland, Ga.	106.
WNZF	Palm Coast, Fla.	1550 AM	WMCD	Savannah, Ga.	107.
WHFX	Brunswick, Ga.	107.7 FM	WMCD	Hilton Head, S.C.	107.
WIFO	Jesup, Ga.	105.5 FM			

<sup>\*</sup>Indicates simulcast

# **NFL SCHEDULE**

PRESEASON		E S		REGULAR SEASON			
Hall of Fame Weeken Thursday, August 2	<u>d</u>	<u>Week 1</u> Thursday, September 6		Week 5 (Bye Week: Chicago, Tampa	Bay)	Week 9 (Bye Week: Arizona, Cincin	nati
Chicago vs. Baltimore	8:00 PM	Atlanta at Philadelphia 8:2	20 PM	Thursday, October 4	-,	Indianapolis, <i>Jacksonville</i> ,	N.Y.
Week 1		Sunday, September 9 Buffalo at Baltimore 1:0	00 PM	Indianapolis at New England Sunday, October 7	8:20 PM	Giants, Philadelphia) <b>Thursday, November 1</b>	
Thursday, August 9		Pittsburgh at Cleveland 1:0	00 PM	Tennessee at Buffalo	1:00 PM		8:20 PI
Carolina at Buffalo Chicago at Cincinnati	7:00 PM 7:00 PM			N.Y. Giants at Carolina Miami at Cincinnati	1:00 PM 1:00 PM	Sunday, November 4 Pittsburgh at Baltimore	1:00 PI
New Orleans at Jacksonville				Baltimore at Cleveland	1:00 PM		1:00 PI
Tampa Bay at Miami	7:00 PM	Houston at New England 1:0	00 PM	Green Bay at Detroit	1:00 PM	Tampa Bay at Carolina	1:00 P
Cleveland at N.Y. Giants Pittsburgh at Philadelphia	7:00 PM 7:00 PM			Jacksonville at Kansas City Denver at N.Y. Jets	1:00 PM 1:00 PM		1:00 PI 1:00 PI
L.A. Rams at Baltimore	7:30 PM	Kansas City at L.A. Chargers 4:0	)5 PM	Atlanta at Pittsburgh	1:00 PM	Detroit at Minnesota	1:00 PA
Washington at New England Tennessee at Green Bay	7:30 PM 8:00 PM			Oakland at L.A. Chargers Minnesota at Philadelphia	4:05 PM 4:25 PM		1:00 PN 4:05 PN
Houston at Kansas City	8:30 PM			L.A. Rams at Seattle	4:25 PM		4:05 PI
	10:00 PM			Arizona at San Francisco	4:25 PM	L.A. Rams at New Orleans	4:25 PI
Dallas at San Francisco Friday, August 10	10:00 PM	Monday, September 10 N.Y. Jets at Detroit 7:10	10 PM	Dallas at Houston  Monday, October 8	8:20 PM	Green Bay at New England  Monday, November 5	8:20 PI
Atlanta at N.Y. Jets	7:30 PM			Washington at New Orleans	8:15 PM		8:15 PA
Detroit at Oakland  Saturday, August 11	10:30 PM	Week 2		Week 6		Week 10	
Minnesota at Denver	9:00 PM	Thursday, September 13		(Bye Week: Detroit, New Orl		(Bye Week: Baltimore, Den	ver,
L.A. Chargers at Arizona	10:00 PM		20 PM	Thursday, October 11 Philadelphia at N.Y. Giants	8:20 PM	Houston, Minnesota)	
Week 2		Sunday, September 16 Carolina at Atlanta 1:0	00 PM	Sunday, October 14	0.20 FM	Thursday, November 8 Carolina at Pittsburgh	8:20 PI
Thursday, August 16				Tampa Bay at Atlanta	1:00 PM	Sunday, November 11	4.00 DI
Philadelphia at New England Pittsburgh at Green Bay	7:30 PM 8:00 PM			Pittsburgh at Cincinnati L.A. Chargers at Cleveland	1:00 PM 1:00 PM		1:00 PI 1:00 PI
N.Y. Jets at Washington	8:00 PM	Miami at N.Y. Jets 1:0	00 PM	Buffalo at Houston	1:00 PM	Atlanta at Cleveland	1:00 PA
Friday, August 17 Kansas City at Atlanta	7:00 PM			Chicago at Miami Arizona at Minnesota	1:00 PM 1:00 PM	Miami at Green Bay  Jacksonville at Indianapolis	1:00 PI 1 <b>:00 P</b> I
N.Y. Giants at Detroit	7:00 PM	Houston at Tennessee 1:0	00 PM	Indianapolis at N.Y. Jets	1:00 PM		1:00 PI
Miami at Carolina Buffalo at Cleveland	7:30 PM 7:30 PM			Seattle at Oakland*	1:00 PM 1:00 PM		1:00 PI
Arizona at New Orleans	8:00 PM			Carolina at Washington L.A. Rams at Denver	4:05 PM		1:00 PI 1:00 PI
Saturday, August 18		Oakland at Denver 4:2	25 PM		<b>4:25 PM</b> 4:25 PM		4:05 PI
Jacksonville at Minnesota Oakland at L.A. Rams	<b>1:00 PM</b> 4:00 PM	New England at Jacksonville 4:25 N.Y. Giants at Dallas 8:20		Baltimore at Tennessee Kansas City at New England	4:25 PM 8:20 PM		4:25 PI 8:20 PI
Cincinnati at Dallas	7:00 PM	Monday, September 17		Monday, October 15		Monday, November 12	
San Francisco at Houston Tampa Bay at Tennessee	8:00 PM 8:0 PM	Seattle at Chicago 8:1	15 PM	San Francisco at Green Bay	8:15 PM	N.Y. Giants at San Francisco	8:15 PI
New England at Houston	8:00 PM	Week 3		Week 7		Week 11	
Chicago at Denver	9:05 PM 10:00 PM	Thursday, September 20 N.Y. Jets at Cleveland 8:20	20 PM	(Bye Week: Green Bay, Oak	land,	(Bye Week: Buffalo, Cleveland,	
	10:00 PM	Sunday, September 23	20 FM	Seattle, Pittsburgh) <b>Thursday, October 18</b>	}	New England, N.Y. Jets, San Fra Thursday, November 15	
Monday, August 20	0.00 PM	New Orleans at Atlanta 1:0		Denver at Arizona	8:20 PM		8:20 PI
Baltimore at Indianapolis	8:00 PM		00 PM 00 PM	Sunday, October 21 Tennessee at L.A. Chargers**	9:30 AM	Sunday, November 18 Dallas at Atlanta	1:00 PI
Week 3		N.Y. Giants at Houston 1:0	00 PM	New England at Chicago	1:00 PM	Cincinnati at Baltimore	1:00 PI
Thursday, August 23 Philadelphia at Cleveland	8:00 PM			Buffalo at Indianapolis  Houston at Jacksonville	1:00 PM 1:00 PM		1:00 PI 1:00 PI
Friday, August 24	0.00 111	Oakland at Miami 1:0	00 PM	Cincinnati at Kansas City	1:00 PM		1:00 PI
New England at Carolina	7:30 PM 7:30 PM			Detroit at Miami	1:00 PM 1:00 PM		1:00 PI 1:00 PI
N.Y. Giants at N.Y. Jets Denver at Washington	7:30 PM			Minnesota at N.Y. Jets Carolina at Philadelphia	1:00 PM		1:00 PI
Seattle at Minnesota	8:00 PM	L.A. Chargers at L.A. Rams 4:0	)5 PM	Cleveland at Tampa Bay	1:00 PM	Oakland at Arizona	4:05 PI
Detroit at Tampa Bay Green Bay at Oakland	8:00 PM 10:30 PM			New Orleans at Baltimore Dallas at Washington	4:05 PM 4:25 PM		4:05 PI <b>3:20 P</b> I
Šaturday, August 25		New England at Detroit 8:2		L.A. Rams at San Francisco	8:20 PM	Monday, November 19	1
Kansas City at Chicago Houston at L.A. Rams	1:00 PM 4:00 PM	Monday, September 25 Pittsburgh at Tampa Bay 8:1	15 PM	Monday, October 22 N.Y. Giants at Atlanta	8:15 PM	Kansas City at L.A. Rams****	8:15 P
Tennessee at Pittsburgh	4:00 PM	, , , , , , , , , , , , , , , , , , ,	13 111		0.15 111	Week 12	
San Francisco at Indianapolis Atlanta at Jacksonville	4:30 PM <b>7:00 PM</b>	Week 4 (Bye Week: Carolina, Washingto	nn)	Week 8 (Bye Week: Atlanta, Dallas,	Ι Λ	(Bye Week: Kansas City, L.A. Thursday, November 22	Rams)
Baltimore at Miami	7:00 PM	` Thursday, September 27	,	Chargers, Tennessee)			2:30 PI
	8:00 PM		20 PM	Thursday, October 25	8:20 PM		4:30 PI 8:20 PI
Sunday, August 26 Cincinnati at Buffalo	4:00 PM	Sunday, September 30 Cincinnati at Atlanta 1:0	00 PM	Miami at Houston Sunday, October 28	0.20 FM	Atlanta at New Orleans  Sunday, November 25	0.2U FI
Arizona at Dallas	8:00 PM	Tampa Bay at Chicago 1:0		Philadelphia at Jacksonville***		Oakland at Baltimore	1:00 P
Week 4				Baltimore at Carolina N.Y. Jets at Chicago	1:00 PM 1:00 PM		<b>1:00 PI</b> 1:00 PI
Thursday, August 30		Houston at Indianapolis 1:0	00 PM	Tampa Bay at Cincinnati	1:00 PM	Cleveland at Cincinnati	1:00 PI
Miami at Atlanta Indianapolis at Cincinnati	7:00 PM 7:00 PM			Seattle at Detroit Denver at Kansas City	1:00 PM 1:00 PM		1:00 PI 1:00 PI
Cleveland at Detroit	7:00 PM	Philadelphia at Tennessee 1:0	00 PM	Washington at N.Y. Giants	1:00 PM	N.Y. Giants at Philadelphia	1:00 PA
New England at N.Y. Giants N.Y. Jets at Philadelphia	7:00 PM 7:00 PM			Cleveland at Pittsburgh Indianapolis at Oakland	1:00 PM 4:05 PM	San Francisco at Tampa Bay Arizona at L.A. Chargers	1:00 PI 4:05 PI
Washington at Baltimore	7:30 PM	San Francisco at L.A. Chargers 4:2	25 PM	San Francisco at Arizona	4:25 PM		4:05 PI 4:25 PI
Carolina at Pittsburgh	7:30 PM	New Orleans at N.Y. Giants 4:2	25 PM	Green Bay at L.A. Rams	4:25 PM	Green Bay at Minnesota	8:20 PI
Jacksonville at Tampa Bay Buffalo at Chicago	<b>7:30 PM</b> 8:00 PM	Baltimore at Pittsburgh 8:20  Monday, October 1	20 PM	New Orleans at Minnesota  Monday,October 29	8:20 PM	Monday, November 26 Tennessee at Houston	8:15 PI
Dallas at Houston	8:00 PM		15 PM	New England at Buffalo	8:15 PM		

# **NFL SCHEDULE**



# REGULAR SEASON

Week 13	Week 16				
Thursday, November 2	Saturday, Dec. 22 or Sunday,	Dec. 23	3		
New Orleans at Dallas	8:20	PM	N.Y. Giants at Indianapolis	TB	D
Sunday, December 2			Baltimore at L.A. Chargers	TB	D
Baltimore at Atlanta	1:00	PM	Jacksonville at Miami	TB	D
Denver at Cincinatti	1:00	PM	Washington at Tennessee	TB	D
L.A. Rams at Detroit	1:00	PM	Sunday, December 23		
Arizona at Green Bay	1:00	PM	Atlanta at Carolina	1:00 PI	Μ
Cleveland at Houston	1:00	PM	Cincinnati at Cleveland	1:00 PI	Μ
Indianapolis at Jacksonville	1:00	PM	Tampa Bay at Dallas	1:00 PI	Μ
Buffalo at Miami	1:00	PM	Minnesota at Detroit	1:00 PI	Μ
Chicago at N.Y. Giants	1:00	PM	Buffalo at New England	1:00 PI	Μ
L.A. Chargers at Pittsburgh	1:00	PM	Green Bay at N.Y. Jets	1:00 PI	Μ
Carolina at Tampa Bay	1:00	PM	Houston at Philadelphia	1:00 PI	Μ
Kansas City at Oakland	4:05	PM	L.A. Rams at Arizona	4:05 PI	Μ
N.Y. Jets at Tennessee	4:05	PM	Chicago at San Francisco	4:05 PI	Μ
Minnesota at New England	4:25	PM	Pittsburgh at New Orleans	4:25 PI	Μ
San Francisco at Seattle	8:20	PM	Kansas Čity at Seattle	8:20 PI	Μ
Monday, December 3			Monday, December 24	i	
Washington at Philadelphia	8:15	PM	Denver at Oakland	8:15 PI	М

## Week 14 Thursday, December 6 Jacksonville at Tennessee 8 8:20 PM Sunday, December 9 N.Y. Jets at Buffalo 1:00 PM L.A. Rams at Chicago 1:00 PM Carolina at Cleveland 1:00 PM 1:00 PM Atlanta at Green Bay Indianapolis at Houston Baltimore at Kansas City New England at Miami 1:00 PM 1:00 PM 1:00 PM New Orleans at Tampa Bay 1:00 PM N.Y. Giants at Washington 1:00 PM 4:05 PM Cincinnati at L.A. Chargers 4:05 PM Denver at San Francisco Petroit at Arizona Philadelphia at Dallas Pittsburgh at Oakland Monday, December 10 4:25 PM 4:25 PM 8:20 PM Minnesota at Seattle 8:15 PM

Week 15
Thursday, December 13
L.A. Chargers at Kansas City 8 8:20 PM Saturday, December 15 4:30 PM Cleveland at Denver Houston at N.Y. Jets 4:30 PM Sunday, December 16 Arizona at Atlanta Tampa Bay at Baltimore Detroit at Buffalo 1:00 PM 1:00 PM 1:00 PM Green Bay at Chicago 1:00 PM 1:00 PM Oakland at Cincinnati Dallas at Indianapolis Washington at Jacksonville 1:00 PM 1:00 PM Miami at Minnesota 1:00 PM Tennessee at N.Y. Giants 1:00 PM Seattle at San Francisco 4:05 PM 4:25 PM New England at Pittsburgh Philadelphia at L.A. Rams Monday, December 17 New Orleans at Carolina 8:20 PM 8:15 PM

anta at carotina	1.00 111
cinnati at Cleveland	1:00 PM
ipa Bay at Dallas	1:00 PM
nesotă at Detroit	1:00 PM
falo at New England	1:00 PM
en Bay at N.Y. Jets	1:00 PM
ıston at Philadelphia	1:00 PM
. Rams at Arizona	4:05 PM
cago at San Francisco	4:05 PM
sburgh at New Orleans	4:25 PM
ısas Čity at Seattle	8:20 PM
Monday, December	24
iver at Oakland	8:15 PM

Week 17 Sunday, December 30 Cleveland at Baltimore 1:00 PM Miami at Buffalo 1:00 PM Detroit at Green Bay 1:00 PM Jacksonville at Houston 1:00 PM Oakland at Kansas City 1:00 PM Chicago at Minnesota N.Y. Jets at New England Carolina at New Orleans Dallas at N.Y. Giants 1:00 PM 1:00 PM 1:00 PM 1:00 PM Cincinnati at Pittsburgh Atlanta at Tampa Bay 1:00 PM 1:00 PM Indianapolis at Tennessee 1:00 PM 4:25 PM 4:25 PM Philadelphia at Washington L.A. Chargers at Denver San Francisco at L.A. Rams Arizona at Seattle 4:25 PM

# All times listed are in Eastern

\*Game played at Tottenham Hotspur \*\*Game played at Wembley Stadium \*\*\*Game played at Wembley Stadium \*\*\*\*Game played at Estadio Azteca



**Saturday, January 5** AFC Wild Card Playoffs NFC Wild Card Playoffs

**Sunday, January 6** AFC Wild Card Playoffs NFC Wild Card Playoffs

Saturday, January 12 AFC Divisional Playoffs NFC Divisional Playoffs

**Sunday, January 13** AFC Divisional Playoffs NFC Divisional Playoffs

Sunday, January 20 AFC Championship Game NFC Championship Game

Sunday, January 27 AFC-NFC Pro Bowl in Orlando

Sunday, February 3 Super Bowl LIII in Atlanta

