



JACKSONVILLE JAGUARS 2007 MEDIA GUIDE





Good health begins with you and your doctor.

Dedicated to your family's health, our network of primary care doctors are your own personal link to the entire Baptist Health system. For an office near you, visit us at **e-baptisthealth.com/primary** or call **904.202.CARE**.



Your circle of care starts here.





More than 27 **Baptist Primary Care**offices are conveniently
located throughout
Northeast Florida.



The official website of the NFL's Jacksonville Jaguars.

Schedule | Roster | Depth Chart | Tickets | FanShop

Team
Gameday
News
Tickets
Multimedia
History
Cheerleaders
Fanzone
Fan Services
Community
Foundation
Broadcasting
Jacksonville Municipal Stadium
Fan Shop
Contests/Promotions
Message Board
Jacksonville Municipal Stadium Fan Shop Contests/Promotions

Sat, Aug. 11

Sat, Aug. 18

Home > Gameday > 2007 Schedule

2007 PRESEASON SCHEDULE

vs. Tampa Bay Buccaneers

7:30 pm

1:00 pm

1:00 pm

1:00 pm

at Miami Dolphins 7:30 pm

Thurs, Aug. 23 at Green Bay Packers 8:00 pm

Thurs, Aug. 30 vs. Washington Redskins 7:30 pm



Sun, Sept. 9

Sun. Nov. 11

Sun, Dec. 2

2007 REGULAR SEASON SCHEDULE

Sun, Sept. 16 vs. Atlanta Falcons 1:00 pm

vs. Tennessee Titans

Sun, Sept. 23 at Denver Broncos 4:05 pm

Sun, Sept. 30 Bye Week

Sun, Oct. 7 at Kansas City Chiefs 1:00 pm
Sun, Oct. 14 vs. Houston Texans 1:00 pm

Mon, Oct. 22 vs. Indianapolis Colts 8:30 pm

Sun, Oct. 28 at. Tampa Bay Buccaneers 4:05 pm

Sun, Nov. 4 at New Orleans Saints 1:00 pm

at Tennessee Titans

at Indianapolis Colts

Sun, Nov. 18 vs. San Diego Chargers 1:00 pm

vs. our Diego Ghargers 1.00 pr

Sun, Nov. 25 vs. Buffalo Bills 1:00 pm

Sun, Dec. 9 PR vs. Carolina Panthers 1:00 pn

Sun, Dec. 9 vs. Carolina Panthers 1:00 pm

Sun, Dec. 16 🏟 at Pittsburgh Steelers 1:00 pm

Sun, Dec. 23 vs. Oakland Raiders 1:00 pm

Sun, Dec. 30 at Houston Texans 1:00 pm



FOR TICKETS

CALL 904.633.2000 OR LOG ON TO JAGUARS.COM TODAY!



JACKSONVILLE JAGUARS LTD.

One Stadium Place, Jacksonville, Florida 32202 ◆ (904) 633-6000 (904) 633-2000 (Tickets) ◆ (904) 633-6050 (Fax) ◆ www.jaguars.com



THE 2007 JACKSONVILLE JAGUARS MEDIA GUIDE

The 2007 Jacksonville Jaguars Media Guide was written by Hunter Robinson and Ryan Robinson

Editorial assistance by Dan Edwards, Alisa Abbott, Renzo Sheppard and Brian DeLettre

Photography by Harry Scull, Jr., Paul Figura and Juan Moore; Photo assistance by Dan Van Slyke and The PGA Tour

Design by Dalton Agency

Printed by Hartley Press, Jacksonville, Fla.

Copyright 2007 Jacksonville Jaguars Ltd.



TABLE OF CONTENTS

ALL-TIME RESULTS	Jaguars Draft Well on Day Two128
Home-Away Records	Jaguars in the Air69
Overtime Games	Jaguars Move Up in Record Books 82
Preseason	Jaguars Players Involvement136
Prime-Time Games	Jaguars Rank Among NFL Best (2004-06) 117
Regular Season	Jaguars Rookies Starting on Opening Day 138
Team-by-Team Series History 173	Jaguars Rushing Game Ranked Third141
Vs. AFC South	Jaguars Safeties Scored
Won-Loss Records	Jaguars Single-Season Leading Tacklers110
**************************************	Jaguars Special Teams Kamikazies 112
Attendance History	Jaguars Special Teams Scores
	Jaguars Starting Quarterbacks Records .77
DIOODADUIEO	Jaguars When (Part One)184
BIOGRAPHIES	Jaguars When (Part Two)206
Administration	Jones-Drew and the End Zone
Assistant Coaches	Leftwich's Top Games79
Del Rio, Jack	Leftwich's Touchdown Targets 133
Draft Choices	Most Games Played by Jaguars131
Rookie Free Agents	Pro Bowl Jaguars
Harris, James	Smith Making His Mark
Scouts	Stopping the Run
Veteran Players	Taylor Made for the Record Books 125
Weaver, Delores8	Taylor Rushed for 12th Most Yards Ever 122
Weaver, Wayne	Taylor Second Among Active Backs121
Vance, Paul	Top Home/Road Attendances
Dft Ch-i (All Tim)	Turnover Table (2006)
Draft Choices (All-Time)	Undrafted Rookies on Opening Day 51
Expansion Draft	Unsackable Jaguars109
Foundation	Why Jaguars134
Free Agent History	
Jaxson de Ville243	NFL Schedule (2007 Weekly)
Leaders (Career, Yearly)	Partners
Media Information249	Playoff Game Summaries (1996-99, 05) .202
ivieula iiiioiiiialioii	Preseason Television242
	Pronunciation Guide56
MISCELLANEOUS	Radio Broadcasters242
100 Yards Rushing and Receiving70	Radio Network242
Biggest Wins/Biggest Losses65	
Games Started by Rookies86	RECORDS
Hottest/Coldest Games50	Individual Records
Hard to Get on Board vs. Jaguars 53	Opponents Records
Henderson Up the Middle	Team Records
Important Dates96	
Jaguars All-Time Rookie Receivers	The ROAR245
Jaguars All-Time Scoring107	Rosters (2007)
Jaguars Blocked Field Goals66	Schedule (2007)
Jaguars Career Interception Leaders82	Staff Directory
Jaguars Career Sacks Leaders	Statistics (1995-2006)
Jaguars Defense Ranked Among Elite .113	Television Lineup243
Jaguars Defensive Scores116	Year-by-Year Statistics 177





STAFF DIRECTORY

EXECUTIVE

WAYNE WEAVER Chairman and Chief Executive Officer SANDY DODD Manager, Executive Office NANCY HOEY Executive Assistant, Executive Office

COACHING

JACK DEL BIO Head Coach

DAVE CAMPO Assistant Head Coach/Secondary MIKE TICE Assistant Head Coach/Tight Ends Offensive Coordinator DIRK KOETTER

MIKE SMITH Defensive Coordinator JOE DeCAMILLIS Special Teams Coordinator MARK ASANOVICH Strength and Conditioning Coach MARK DUFFNER Linebackers Coach

LES EBERT Assistant Strength and Conditioning Coach

RAY HAMILTON Defensive Line Coach ANDY HECK Offensive Line Coach

TED MONACHINO Assistant Defensive Line Coach TODD MONKEN Wide Receivers Coach KENNEDY POLA Running Backs Coach

ROBERT PRINCE Assistant Wide Receivers Coach

ALVIN REYNOLDS Defensive Backs Coach MIKE SHULA Quarterbacks Coach

TOM WILLIAMS Assistant Special Teams Coach DEVIN BONIK Assistant to Head Coach

VALARIE GARNER Executive Assistant to the Head Coach

PLAYER PERSONNEL

Vice President, Player Personnel JAMES HARRIS LORI MASON

Executive Assistant to Vice President, Player Personnel CHARLES BAILEY Director, Pro Personnel Assistant Director, Pro Personnel

LOUIS CLARK Assistant Director, Pro Personnel LARRY WRIGHT JR. GENE SMITH Director, College Scouting TERRY McDONOUGH Executive Scout, East Region

TIM MINGEY Executive Scout, Southeast Region ART PERKINS Executive Scout, West Region ANDY DENGLER Regional Scout, Midwest CHRIS DRIGGERS Regional Scout, Southwest KADAR HAMILTON Regional Scout, Northeast MARTY MILLER Regional Scout, West Coast

CHRIS PRESCOTT College/Pro Scout BLESTO Scout JASON DESJARLAIS

FOOTBALL OPERATIONS

PAUL VANCE Sr. Vice President, Football Operations/General Counsel

Administrative Assistant, College/Pro Scouting

PAM YONGE Exec. Assistant to Senior Vice President, Football Operations

SKIP RICHARDSON **FOOTBALL OPERATIONS**

DANA DESJARLAIS

Executive Director, Football Operations/Facilities TIM WALSH Director of Football Administration BAHATI VAN PELT Manager, Player Relations and Youth Football

LEONARD ELLIS Football Operations Assistant

FOOTBALL SUPPORT MICHAEL RYAN Head Athletic Trainer/Physical Therapist MIKE PERKINS Video Director

DREW HAMPTON Equipment Manager Assistant Athletic Trainer JOE SHEEHAN ANDRE' TUCKER Assistant Athletic Trainer ANDY WAGNER Video Assistant

BRETT GREENE Video Assistant

GEORGE PELLICER Assistant Equipment Manager CORY FANCHER Assistant Equipment Manager **GREG HANKTON** Assistant Equipment Manager DR. CARLOS TANDRON Head Team Physician

DR. DAVID MURRAY Chief Medical Officer

COMMUNICATIONS AND MEDIA

DAN EDWARDS Vice President, Communications and Media ALISA ABBOTT Executive Assistant to VP, Communications and Media

RYAN ROBINSON Manager, Communications

HUNTER ROBINSON Coordinator, Communications NYREE BOWEN Coordinator, Community Relations Senior Editor, jaguars.com VIC KETCHMAN

PRO PERSONNEL

COLLEGE SCOUTING

COMMUNICATIONS

INTERNET

COMMUNITY RELATIONS



BUSINESS DEVELOPMENT

ROB JOHNSON

TICKET SALES

MARKETING

FINANCE

FACILITIES

SPECIAL EVENTS

Senior Vice President, Business Development TIM CONNOLLY TERESA MICHAEL Exec. Asst. to Sr. VP. Business Development SCOTT LOFT Executive Director, Ticket Sales

TIM BISHKO Director, Ticket Operations NICOLA DRAKE

Manager, Fan Services
Sales Support and Special Projects Manager DANA JOHNSON STEVE LIVINGSTONE

Marketing Development Manager JIM SCOTT Ticket Operations Manager ERIC BRICKER Coordinator, Suite Services SHAWN BURNS Fan Services Executive MICHAEL CHLEBOVEC Fan Services Executive JEFF MIRANDA Fan Services Executive

DAVID PIKE Ticket Operations Representative

Senior Sales Executive GLEN FISHER BRIAN HOPKINS Senior Sales Executive MARK SHAINBROWN Senior Sales Executive ROBERT TILKA Senior Sales Executive **BRIAN FARMER** Sales Executive KAI MURRAY Sales Executive

RUSSELL RENDON Sales Executive WILL PARDEE Sales Operations Coordinator

TRACEY VAN SLYKE Admin. Assistant to Executive Director, Ticket Sales JENNIFER PERKINS Director, Marketing Coordinator, Marketing

KERRI SOLOMON Manager, Special Events ADAM LANE Special Events Video Producer **CURTIS DVORAK** Mascot Coordinator CHRISTY STECHMAN ZYNDA Manager, Cheerleading Program

KURT WISENBAUGH Promotions/Events Coordinator

CORPORATE SPONSORSHIP

MACKY WEAVER Executive Director, Corporate Sponsorship **ROLLIN ISBELL**

Manager, Media Sales

BILL HOUSTON Senior Account Executive, Corporate Sponsorship TIM McCARTHY Senior Account Executive, Corporate Sponsorship RHONDA SHIELDS Senior Account Executive, Media Sales **GARY HIATT** Senior Account Executive, Media Sales MATT WOODS Account Executive, Corporate Sponsorship ANNE COFER Account Coordinator, Corporate Sponsorship

NIKKI JACKSON Account Coordinator, Corporate Sponsorship Administrative Assistant, Corporate Sponsorship KIM JACKSON-SELVIG

STADIUM OPERATIONS/FINANCE

Sr. Vice President, Stadium Operations/Chief Financial **BILL PRESCOTT**

Officer KITTY CASH

Exec. Asst. to Sr. VP, Stadium Operations/CFO ANGELA GARRY Manager, Accounting

BRIAN D'ERRICO Assistant Controller KAREN AVERY Ticketing Accountant LESLIE McCULLOUGH Junior Accountant DERRA SHAFFER Accounts Payable Clerk

JESSE KNAPP Office Services

JIM ROLLINS Office Services/Telex Coordinator INFORMATION TECHNOLOGY BRUCE SWINDELL

Executive Director, Information Technology MIKE WEBB Manager, Technical Services and Support

SHANNON GRAY Programmer Analyst **GREG READ** Programmer Analyst JASON DEAN Help Desk Coordinator QUENTIN BULLOCK Help Desk Technician STEVE HALL Webmaster

MINDY HURST Administrative Assistant, Information Technology

HUMAN RESOURCES

DIANA GREENSTEIN Manager, Human Resources **BILLIE JO REYNOLDS** Human Resources Generalist

LISA SAHI-KIRAL Receptionist

SASHI BROWN Assistant General Counsel

RHONDA CHARLES Executive Assistant, Legal Department

JACKSONVILLE JAGUARS FOUNDATION

DELORES BARR WEAVER Chair and Chief Executive Officer

PETER RACINE Executive Director

ANGELA MEANS Administrative Assistant, Jaguars Foundation MARJORIE SABIO MARQUINEZ Program Officer

TAREK TARET Program Officer

BONITA DOLL Executive Assistant to Delores Barr Weaver



JAGUARS FOUNDATION



MISSION STATEMENT

Believing that youth represent the community's future, the Jacksonville Jaguars Foundation is committed to serving the greater Jacksonville area through strategic financial, networking and volunteer support benefiting economically and socially disadvantaged youth and families. By building upon our city's strengths, we seek to realize the positive potential of our young people in need. In doing so, we aim to serve as a model to other sports franchises.

FOUNDATION'S GRANT AWARDS TOP \$10 MILLION

When the Jaguars were named as the 30th franchise in 1993, the Weaver's vision was to give back to the community in a substantial manner. The Foundation was announced on September 14, 1994, and awarded its first grants in March of 1995, well before the team played its first game. In June of 2007, the Foundation reached a new milestone: its total grant making since 1995 topped \$10 million dollars. This level of giving is among the top few in professional sports. Through a fair and objective evaluation process, grants are allocated to serve the needs of economically and socially disadvantaged youth in Northeast Florida.

PROGRAMS:

STRAIGHT TALKTM: Straight Talk is a unique partnership with local media, the National Campaign to Prevent Teen Pregnancy and co-sponsor Blue Cross and Blue Shield of Florida to

help prevent teen pregnancy, HIV/AIDS and other sexually transmitted infections. Under the leadership of Foundation Chair and CEO, and Jaguars owner, Delores Barr Weaver; WJXT 4, WJCT PBS 7, WTLV ABC 12, WCWJ CW 17, WJXX ABC 25, WAWS FOX 30, WTEV CBS 47, Comcast Cable, The



Florida Times-Union / jacksonville.com, Clear Channel Outdoor and PRI Productions collaborate to produce an annual prime time television town hall forum, "Teens & Sex...the Real Truth." The show offers candid information on teens and sex and the consequences faced by sexually active teenagers. Broadcast each May (National Teen Pregnancy Prevention Month), the 2007 show was hosted by local broadcast personality Jennifer Candelino. Jaguars players Ernest Wilford and Joe Zelenka were featured along with ROAR member, Michelle, radio personality DJ Dr. Doom, a panel of experts including adolescent health expert Dr. Linda Dinerman and the Honorable Libby Senterfitt, Duval County District Court Judge; with a special performance by national recording artist Rodney "Yung Rod" Gibson. The Straight Talk program, in partnership with the Weaver Family Foundation, has also awarded more than \$1.6 million in grants to local programs specifically dealing with this issue. Information can be accessed at straighttalk.jacksonville.com created in partnership with The Florida-Times-Union/ Jacksonville.com.

HONOR ROWS®: In partnership with Reebok, this unique program, now in its 13th year, uses seats at Jaguars home games as incentives for youth ages 9 to 17 to set and achieve ambitious but realistic goals. Youth can earn their seat to a game if they achieve specific goals in the areas of academic improvement, personal behavior, volunteer community service, and

nutrition and physical fitness activities. In addition, all Honor Rows youth pledge to remain free from illegal drugs, alcohol and tobacco. Nearly 4,300 seats will be awarded in 2007 to more than 40 nonprofit agencies. A volunteer committee reviews all Honor Rows proposals. At the game, participants receive a meal, Honor Rows t-shirt and hat, and special recognition by the Weavers and fans. The United Way of HONORROWS



Northeast Florida mobilizes game-day volunteers who ensure the overall safety and enjoyment of the participants.

In addition to the Honor Rows, the Jaguars Foundation awards seats to other charitable organizations, including HabiJax for volunteer recognition; US Navy/Sailors Aweigh for youth, whose parents are on deployment; inner-city youth football associations; Ronald McDonald House guest families and others that meet Foundation guidelines for support. Each season, the Foundation allocates approximately 11,800 seats for charitable purposes with an in-kind value exceeding \$430,000.

THE OFFICIAL PLAYBOOKS® READING PROGRAM: Through a partnership with Pepsi, Reebok and local public libraries, this award winning innovative program inspires young people to read. The 2007-08 Official Playbooks booklet features Jaguars owners, players, Head Coach



and cheerleaders with books featuring cities from among the Jaguars 2007 season opponents, as well as books featuring the Jacksonville area. Youth can pick-up a copy of Playbooks during the football season at area public libraries. Playbooks can also be accessed year-round at jaguars.com. The Foundation also awards approximately \$300,000 in grants annually to pro-

grams that promote literacy. In addition, since 2003, through a partnership with the nonprofit FIRST BOOK, major book publishers and local co-sponsors, the Jaguars Foundation has distributed more than 450,000 new children's books into the homes of low-income families including 130,000 books in 2007.

CHILDHOOD OBESITY PREVENTION: In partnership with Baptist Health, the NFL, the American Heart Association (AHA), and the Duval County Public Schools, the Jaguars Foundation initiated a local effort in early 2007 to develop programs that address the risks of poor nutrition and lack of physical fitness which can lead to childhood obesity. Utilizing a fitness curriculum created by the NFL and the AHA entitled "What Moves U," and working with select local nonprofits and public schools, programs will offer both educational and hands-on activities designed to prevent and reduce the occurrence of childhood obesity.

ANTI-TOBACCO INITIATIVE: The team and the Foundation have taken a nationally recognized leadership position in the local and professional sports community against tobacco use. The signa-



ture "Jaguars Don't Smoke" logo, showing a vibrant Jaguar squashing a pack of cigarettes under its paw, appears on the scoreboard and signage throughout Jacksonville Municipal Stadium; Jaguars' publications and autograph cards; and on television. The stadium has never engaged in tobacco advertising or product sales. The Jaguars set an exceptional

precedent as the first team in the NFL to have tobacco advertising removed from their game-day program, since followed by the entire league.

AWARDS AND RECOGNITION: The Jaguars Foundation was the proud recipient of the 2006 Steve Patterson Sports Philanthropy Award from The Robert Wood Johnson Foundation and the Sports Philanthropy Project for outstanding leadership in philanthropy in professional sports, both for our work in Jacksonville and our leadership in guiding other professional teams in the development of grant making and other programs in their local markets. The Foundation's Straight Talk program received the Wilmer Shields Rich Bronze Award for Excellence in Communications (2005) by the Council on Foundations. The Jaguars Foundation was named Jacksonville's Outstanding Foundation in 2003 by the Association of Fundraising Professionals-Florida First Coast Chapter. Also in 2003, the Foundation received the Governor's Community Investment Award in recognition of its juvenile justice crime and youth violence prevention programs for youth. Other awards include: Florida Department of Education's Commissioner's Business Recognition Award (2001); Bridge Builder Award (1997); WTLV-12 Top of the Class Award (1996) for Playbooks; Governor's Community Investment Award (1996) for Honor Rows, and Grantmakers in Health Award (1996 and 1995). The Jaguars Foundation's innovative programs have been recognized in national media, including the January/February 2005 issue of FOUNDATION News and Commentary, as well as in articles in the New York Times, Forbes, Grantsmanship Center Magazine, St. Anthony Messenger, and on ESPN and the "Osgood File" radio program.

SPONSORS: The Jaguars Foundation's programs are supported in part by partnerships with Reebok, Blue Cross Blue Shield of Florida, Baptist Health, Pepsi and the Weaver Family Foundation.

For more information on the Jaguars Foundation programs and initiatives, log on to www.jaguars.com/foundation.

Jacksonville Jaguars Foundation
One Stadium Place
Jacksonville, FL 32202
633-KIDS • 633-LOVE (fax)
www.jaguars.com/foundation

DELORES BARR WEAVER CHAIR/CEO, JAGUARS FOUNDATION

Delores Barr Weaver, a native of Columbus, Georgia and co-owner/partner of the Jaguars, is a woman possessed by the opportunity to make a difference in her adopted hometown of Jacksonville. Delores has a sincere interest in many areas of need and through the Weaver Family Foundation, she and husband, Wayne, have supported the work of many local agencies. The Weavers have been married 52 years and have two children, Brad and Leigh, a seventeen-year-old granddaughter, Morgan and a four-year-old grandson, Nash. Leigh and her friend, Beau Gage, are the artists of TOUCHDOWN, the 16' long and 6' high bronze jaguar that stands outside the Crown Royal touchdown Club located on the west side of Jacksonville Municipal Stadium.

Delores is committed to helping families and young people in the Jacksonville community lead self-sufficient, meaningful lives. Under her leadership, all seven local television stations and their affiliates along with Comcast Cable, Cox Radio, Clear Channel Radio and Outdoor, as well as the local newspaper and their website Jacksonville.com, have joined in partnership to address the problem of teen pregnancy, AIDS, and increased male responsibility. Teen pregnancy is a major personal concern for Delores and is being addressed by the Foundation and local media in the effort to develop a quality prevention program for teens and to heighten awareness of adults in Jacksonville. The annual Straight Talk program is broadcast each May during National Teen Pregnancy Prevention Month. In addition, the Jaguars Foundation, in partnership with the Weaver Family Foundation, has also awarded in excess of \$1.7 million dollars in grants to local programs specifically addressing the issue of teen pregnancy and sexually transmitted disease.

When asked about being a member of the public speaking circuit, Delores laughs and says, "It is interesting to note that until November 30, 1993, no one seemed to care what I was interested in, what good work I might be doing or what I had to say." Then she gives the credit to the Jaguars who "open the doors and I must walk through as many as I can:" As to accomplishments, Delores is most proud of the Jaguars Foundation and the impact it has made on behalf of economically and socially disadvantaged children in the greater Jacksonville area. For Delores, the Foundation was a dream come true in September, 1994. In March 1995, six months before the Jaguars played their first game, grants to eight local agencies in the amount of \$140,000 were made and through June, 2007, the Foundation has allocated more than \$10.4 million in grants. When talking about the Foundation, she is quick to credit her Jaguars partners for their generous financial support and staff for their commitment to supporting programs that will have a long-term impact.

In addition to her concerns for Jacksonville's children, Delores has set a personal goal to help level the playing field of life for women and minorities. She is dedicated to eliminating sexism, racism and classism from the hearts, minds and vocabulary of our society.

Locally, Delores serves on the Governing Board of the USO Council, WJCT Foundation and she serves as Trustee Emeritus of the United Way of Northeast Florida. She also serves on the Advisory Boards of Ronald McDonald House, The Bridge of Northeast Florida, and the Cathedral Arts Project, Inc., the Honorary Board of Dreams Come True and WJCT Public Broadcasting. And as a very concerned citizen in regard to public education, she and husband, Wayne, have committed \$1.2 million to bring Teach for America to Jacksonville beginning in the 2008/09 school year. In addition and after a ten year tenure as a Board of Trustees member of the Community Foundation, she now serves on its Quality Education for All Committee. Delores is a staunch supporter of the four local domestic violence shelters: Betty Griffin House, Hubbard House, Micah's Place and Quigley House, as well as Planned Parenthood, and is a member of The International Women's Forum and the Women's Giving Alliance. She served as chair of the Delores Barr Weaver Golf Tournament benefiting HabiJax, Jacksonville's affiliate of Habitat for Humanity from 1996-2006. Since its inception in 1996, the tournament sponsored 65 houses, representing a cash contribution in excess of \$2.2 million.

Delores is the Founder of FRIENDS of HabiJax. Through the Florida Sales Tax Refund Program to build low-income housing, a total of 25 organizations are designated Charter Members of FRIENDS and together they have sponsored 148 houses with an additional 5 houses by other FRIENDS entities for a total of 153 houses. The golf tournament and FRIENDS have sponsored a total of 218 houses, representing a cash contribution to HabiJax in excess of \$7.9 million. Delores says, "We can build houses for children, but then we must pray they will have a family to make it a home." Under Delores' guidance, the Weaver Family Foundation has contributed over \$18.6 million to Jacksonville agencies and organizations, of which \$1.5M has been contributed to United Way of Northeast Florida and an additional \$500,000 is committed over the next two years. The Weavers also contributed \$1 million to United Way of America for designated programs directed toward Hürricane Katrina Relief.

Nationally, Delores is a member of the Governing Boards of NFL Charities, New York, Taste of the NFL/Hunger Related Events, Minnesota, the Dana-Farber Cancer Institute and the Dana-Farber Marathon Challenge, Boston, and a Founding Member of the Sports Philanthropy Project in New England. Delores and Wayne created the Claudia Adams Barr Program in Basic Cancer Research at the Dana-Farber in memory and honor of her mother who lost her battle with cancer in 1957. Delores refers to cancer as her only known enemy and believes the answer to cures, and the eventual elimination of that dreaded disease, will be found at the workbench of research. The Weavers were instrumental in creating the Marathon Challenge, which provides an opportunity for participants in the Boston Marathon to raise funds for the work of the Barr Program. Since its inception in 1990, the Challenge has raised over \$34 million.

And yes, Delores was a football fan long before the Jaguars; she has not missed a game in the twelve year franchise history, and readily admits she is both nervous and excited on game day. She knows the best is yet to come on both the field of life and the football field.

8

PETER RACINE EXEC. DIRECTOR. JAGUARS FOUNDATION

Prior to joining the Foundation in September of 2000, Peter Racine developed and administered programs for abused, neglected, homeless and runaway children, including eight years as Executive Director of the Northeast Florida Exchange Club Center for the Prevention of Child Abuse. From 1987 to 1992, as Executive Director for Covenant House in Honduras, Central America, he established programs for Honduran street children. Prior to that, he helped begin Covenant House programs in Houston and Toronto after working at their New York City site. Racine has partnered with various national and international initiatives, including. Community Partnerships for Protecting Children with the Edna McConnell Clark Foundation; Early Childhood Violence Prevention Project with the U.S. Centers for Disease Control and Prevention; Outreach to Urban



Street Children with the European Economic Community and the Sports Philanthropy Project with The Robert Wood Johnson Foundation.

Racine received his B.A. at Rutgers University in New Jersey, and his M.T.S. at Catholic Theological Union in Chicago. He, his spouse Kelly and daughter Miriam reside in Jacksonville.

MARJORIE SABIO MARQUINEZ PROGRAM OFFICER

Marjorie Sabio Marquinez has been with the Jaguars Foundation since its inception in 1994. She served as Coordinator of Grants and Special Programs prior to being named a Program Officer. Her responsibilities include management of Straight Talk, the Foundation's teen pregnancy prevention initiative which includes grant making and an annual televised forum; Playbooks, the reading program which includes contests and an annual publication; and, grant making and evaluation.



Marquinez graduated from Boston College, with a degree in English and a concentration in Communication in 1990. She and her husband Rodnie live in Jacksonville.

TAREK TABET PROGRAM OFFICER

Tarek Tabet joined the Jaguars Foundation as a Program Officer in 2001. His responsibilities include grantmaking and evaluation, as well as management of the Honor Rows and General Charitable Use seating programs. Before joining the Foundation, he served as Program Director and Community Planner at the Jacksonville Community Council Inc., where he managed the JCCI Forward initiative for emerging leaders.



Tabet was born in Beirut, Lebanon. He earned his B.S. from Syracuse University and a M.A. from Regent University. He and his wife, Ilona, have three boys, Wesley, Christian and Jonathan.

FOUNDATION BOARD — Delores Barr Weaver (Chair/CEO), Lawrence J. DuBow (Treasurer), Elizabeth P. Petway, J. Wayne Weaver and Peter M. Racine (ex officio).

COMMUNITY ADVISORY BOARD — The Honorable Brian Davis, Circuit Court Judge, Nassau County, Elizabeth Means, R.N., Vice President, Community Relations and Education (retired), Shands Jacksonville; Pamela Y. Paul, Community Volunteer; Melanie Patz, Vice President of Community Impact, United Way of Northeast Florida; and Nina Waters, President, The Community Foundation.


HONOR ROWS VOLUNTEER COMMITTEE — Keri Corey, Richard Feacher, Noah Henderson, J. Greg Hurst, William Keator, Janet Owens, Sashi Brown, Ken Reddick, and Matthew Schellenberg.

STRAIGHT TALK ADVISORY COMMITTEE — John Montgomery, M.D., Blue Cross Blue Shield of Florida; Isaac Delke, M.D., Shands; and Linda Dinerman, M.D.

FOUNDATION STAFF - Peter M. Racine (Executive Director), Angela Means (Administrative Assistant), Marjorie Sabio Marquinez (Program Officer), Tarek G. Tabet (Program Officer), and Bonita Doll (Executive Assistant to Delores Barr Weaver).




JAGUARS PARTNERS






















Under Wayne Weaver's leadership, the Jacksonville Jaguars organization established itself as the most successful expansion franchise in league history, with four playoff berths in the team's first five seasons. Adding two division titles and two appearances in the AFC Championship game, the franchise has proven competitive throughout its brief history. These achievements have been the result of Weaver's commitment to winning. One goal remains: a Super Bowl championship.

Over the past ten seasons, the Jaguars are tied for sixth in the league with an 89-71 (.556) regular season record. The only franchises ahead of them during that span are New England, Denver, Green Bay, Pittsburgh and Indianapolis. And in the last three years the Jaguars are tied for seventh in the league with a 29-19 mark.

In 2005, the team's 11th season, the Jaguars posted a 12-4 regular season record, which was the second-best in franchise history, and returned to the postseason after a five-year playoff drought.

"As an organization we have experienced success, but we are reminded every season how difficult it is to win in this league," Weaver says. "The challenge each year is to be better in every area and to win our division. We believe in what we're doing and we're committed to winning. We strive to represent Jacksonville with distinction, both on the playing field and in our community."

Weaver and his partners surprised the football world by winning an NFL expansion franchise for the city of Jacksonville on November 30, 1993. In 1994 Weaver presided over the building of one of the NFL's showpiece stadiums, and in the 1995 inaugural season his young team claimed four victories.

In 1996 Weaver saw his second-year dream team win seven consecutive late-

season games, including two playoff games in Buffalo and Denver, and advance to within one win of the Super Bowl. That year's playoff victory over the Broncos is regarded as one of pro football's biggest upsets ever.

The 1997 Jaguars won 11 games, more than any third-year NFL team had

"As an organization we have experienced success, but we are reminded every season how difficult it is to win in this league," Weaver says. "The challenge each year is to be better in every area and to win our division. We believe in what we're doing and we're committed to winning. We strive to represent Jacksonville with distinction, both on the playing field and in our community."

- Wayne Weaver

ever won, and in 1998 the Jaguars claimed their first AFC Central division title as the franchise hosted its first-ever home playoff game. In 1999 the Jaguars finished with the NFL's best record, a 14-2 regular season mark, as the team hosted the AFC Championship game in Jacksonville.

In 2000 Weaver led the effort to bring the Super Bowl to Jacksonville, as the city was selected in a vote of his fellow owners. In hosting Super Bowl XXXIX in Jacksonville on February 6, 2005, Weaver put an exclamation point on the first decade of NFL football in Jacksonville. The smallest city to host the league's crown jewel, Jacksonville saw its leaders and citizens rally together to create a successful and memorable Super Bowl experience.

A highly successful entrepreneur throughout his business career, Weaver





brought with him to Jacksonville great energy, enthusiasm and keen business acumen. He wanted a model football franchise and a team that would contend for the playoffs in a short time. Weaver serves as the Jaguars' chairman and chief executive officer, overseeing the day-to-day operations of the team while allowing his staff the autonomy to do its jobs. That's the Weaver way, and it has long proven to be a winning way.

But if football is his passion, Weaver also takes pride and joy in his other businesses. He is chairman and the Weaver family is majority owner of Shoe Carnival, Inc., one of the nation's fastestgrowing shoe retailers that is based in Evansville, Ind. He also serves as chairman and CEO of Liz Claiborne Shoes, a wholesale distributor to upscale department stores across the country that is headquartered in Jacksonville. Previously Weaver was co-owner, president and CEO of Nine West Group, Inc., the leading designer and marketer of women's footwear.

Throughout his business career,

Weaver has maintained a commitment to philanthropic endeavors. Since the awarding of the Jaguars franchise, Wayne and Delores Weaver have focused their charitable efforts through the Weaver Family Foundation and the Jaguars Foundation.

Weaver is a member of four NFL committees: Finance, Investment, Business Ventures, and Compensation. He is past chairman of the Fashion Footwear Association of New York, and also serves on the boards of Stein Mart, the Jacksonville Zoo and the Alliance for World Class Education.

Weaver was born on January 14, 1935 in Columbus, Ga. A high-school graduate, he rose through the ranks of Brown Group, Inc., a major St. Louis-based shoe company. After serving as senior vice president, he departed in 1978 to become president and CEO of Nine West.

Wayne and Delores live in Jacksonville. They have been married for 52 years and have a daughter Leigh, a son Bradley, and two grandchildren, Morgan and Nash.



Paul Vance has served as senior vice president of football operations since November, 2001 after serving as general counsel to the team since the inception of the Jaguars. He is one of 15 current staff members who joined the franchise in 1994. Vance is responsible for the Jaguars' salary cap strategy and player contract negotiations. He also oversees the team training, medical, video and equipment departments as well as team travel and logistics.

In 2002 he was credited with developing, with former Coach Tom Coughlin, the plan to solve the Jaguars salary cap problems for the 2002 season. The plan involved the drastic but necessary decision to offer Pro Bowl tackle Tony Boselli, Gary Walker and Seth Payne to the Houston Texans in the Expansion Draft, as well as the implementation of fiscal restraint in player contracts and acquisition for the 2002 and 2003 seasons.

Since taking over in 2001, Vance has been responsible for the negotiation of extensions to retain the many current veterans who form the core of the team. such as Rashean Mathis, Marcus Stroud, Fred Taylor, John Henderson, Vince Manuwai, Daryl Smith, Brad Meester, Maurice Williams, Chris Naeole, and Paul Spicer and contracts with free agents who joined the Jaguars, including Brian Reggie Hayward, Williams, Peterson and Tony Pashos. Notable rookies signed during this period include John Henderson, Byron Leftwich, Reggie Williams, Matt Jones, Marcedes Lewis and Maurice Jones-Drew.

After the coaching change was announced at the end of the 2002 season, Vance assisted owner Wayne Weaver in the identification and interview of prospective candidates. The process led to the signing of head coach Jack Del Rio and vice president of player personnel James Harris. Del Rio, Harris and Vance

have established a close working relationship that emphasizes consideration and balance of all coaching, player personnel and salary cap aspects in the player acquisition and roster building process.

Prior to joining the Jaguars, Vance had been in private practice for 21 years in Connecticut. While there, he represented Wayne Weaver during the expansion process. Since coming to Jacksonville, he has been of counsel with the Jacksonville office of Foley & Lardner, which serves as the primary law firm of the Jaguars.

He graduated from the University of Rochester in 1969 with a degree in economics. While at Rochester, he played varsity baseball and captained the school's basketball team. He received his J.D. in 1973 from Columbia, where he was a Harlan Fiske Stone Scholar.

Among his community activities, he is a member of the board and the executive committee of the Alliance for World-Class Education, a coalition of business and charitable interests formed to support efforts to improve public school education in Jacksonville. He also is currently a member of the Business Advisory Council of the University of North Florida's Coggin School of Business and the Advisory Board of Florida Coastal School of Law. He has previously served on the board and executive committee of Jacksonville's Museum of Science and History and of the MaliVai Washington Kids Foundation. He has also served as a member of the steering committee of Downtown Visions, Inc., which successfully organized a business improvement district in downtown Jacksonville.

A native of Buffalo, N.Y., Paul and his wife, Jane, live in Jacksonville. They have four children: daughters, Kerry and Jamie, and sons, Jordan and Derek.





Bill Prescott is the senior vice president, stadium operations/chief financial officer for the Jaguars. He is responsible for managing the Jaguars areas of Jacksonville Municipal Stadium as well as stadium concession operations on a year-round basis. Prescott serves as the liaison for the Jaguars and the City of Jacksonville on lease matters and SMG facility and game day operations issues.

Prescott oversaw the design and construction of the recent \$63 million renovation of Jacksonville Municipal Stadium. All of the renovations were completed in time for Super Bowl XXXIX, which was played on February 6, 2005.

As CFO, he oversees the financial operations and information technology of the team. Prescott interacts with the NFL on financial matters and works closely on league-wide revenue sharing issues. He also serves on an NFL committee to review the best practices of financial and

business operations.

Prescott is also responsible for the financial operations of other Wayne Weaver-related entities, such as the DAR Group, the Jacksonville Jaguars Foundation and the Weaver Family Foundation. He has been involved with the Jaguars since their inception and has also handled the Weavers' finances since 1980.

A native of the Bronx, N.Y., Prescott is a graduate of Pace University with a degree in accounting and a master's degree in taxation. He is a member of the American Institute of Certified Public Accountants. Prescott is the former chairman for the Mohawk District of the Boy Scouts of North Florida, an urban scouting program serving the at-risk youth of Jacksonville. Prescott was born May 7, 1956. He has two sons, Christopher and Michael. He and his wife, Kim, live in Ponte Vedra Beach.



Tim Connolly joined the Jaguars in March of 2003 when he took over responsibility for the Jaguars' Super Bowl XXXIX project, an initiative to help fund the capital improvements to the stadium for the 2005 Super Bowl. In October of 2004, Connolly was named senior vice president, business development and now directs the ticket sales/marketing, ticket operations/customer service, and the special events teams in addition to developing and sustaining new branding and business opportunities.

Connolly previously spent two years with the Minnesota Vikings and seven years with the Kansas City Chiefs. He served as executive vice president and general manager of the Vikings in 1998 and '99. In 1999, the Vikings sold the most season tickets in the franchise's 39-year history - 16,000 more than the previous season.

In Kansas City, Connolly served as the Chiefs' executive vice president and chief operating officer as a member of the team's front office from 1989 through 1995. By 1991 Arrowhead Stadium reached sold-out status, beginning a consecutive sell-out streak that has reached 100-plus games. By 1994 the Chiefs led the NFL in attendance, averaging almost 77.000 per game.

Connolly began his business career in 1971 with the IBM Corporation. In January of 1986 he was named president and CEO of Bell Atlantic's Cellular Phone Company.

Connolly is a 1971 graduate of George Washington University, is very active in the community and has served on several boards including the Ronald McDonald House (Washington, D.C.) and the Governors Small Business Advisory Board. He has three grown children Jenny, Brie and John, and resides with his wife, Nyunok in Jacksonville.



James Harris, named vice president of player personnel on January 23, 2003, is known as "Shack" to just about everyone familiar with him. Harris is responsible for all player acquisitions, including the annual college draft, free agency, undrafted player signings and the scouting and signing of players from other professional leagues.

Harris and his personnel staff, working closely with Jack Del Rio and the coaching staff, have made significant contributions to the Jaguars roster through the acquisition of several key players. This includes first-round draft picks Byron Leftwich, Reggie Williams, Matt Jones, Marcedes Lewis and Reggie Nelson; second round picks Rashean Mathis, Daryl Smith and Maurice Jones-Drew, as well as several key late-round selections and veteran free agents.

A veteran with over 30 years experience in the NFL, Harris played quarterback for 12 seasons before embarking on a personnel career that is now in its 20th year. His career began in 1987 as a scout for the Tampa Bay Buccaneers (1987-92). From 1993-96, Harris served as assistant general manager of the New York Jets. Named director of pro personnel for the Baltimore Ravens in 1997, he spent six years with the Ravens where he earned a Super Bowl ring with the Ravens' victory in Super Bowl XXXV in 2000.

As a player, Harris was a pioneer. He was one of a handful of blacks drafted at quarterback. In 1969, he was selected in the eighth round by Buffalo, where he played quarterback from 1969-71. His 12

seasons in the league included time with the Los Angeles Rams (1973-76) and San Diego Chargers (1977-81). During his stint with the Bills, Harris was the first black in league history to open a regular season as a starting quarterback. In 1976, Harris led the NFC with an 89.8 passer rating, highlighted by a 436-yard passing day against the Miami Dolphins that season. He was named MVP of the 1975 Pro Bowl after throwing for two TDs in a 14-13 victory over the AFC.

In May of 2003 and again in June of 2004, Sports Illustrated named Harris one of the top 50 most influential minorities in sports. In March of 2005, Harris was named one of the 50 most powerful blacks in Sports by Black Enterprise. He was awarded the Fritz Pollard Alliance's Paul "Tank" Younger award in March, 2006 for his outstanding efforts over the years to help level the playing field and improve life for minorities. Also, later that year, he founded the Shack Harris Doug Williams Foundation, a non-profit, taxexempt organization dedicated to creating opportunities for economically disadvantaged youth. In February 2007, he was featured along with other members of the Field Generals in ESPN's "Third and a Mile: The Trials and Triumphs of the Black Quarterback" by William Rhoden.

Harris' collegiate days were equally impressive. He was recruited and played for one of college football's greatest coaches, the legendary Eddie Robinson of Grambling State. In each of Harris' four seasons with the Tigers (1965-68), the team won or shared the SWAC title. He

was named MVP of the 1967 Orange Blossom Classic and was named Pittsburgh Courier Player of the Year in 1968.

A legendary athlete at Carroll High School in his hometown of Monroe, La., Harris received two-time All-State honors as quarterback of the Tigers. He also led Carroll to two undefeated seasons and a State Championship.

Harris earned a bachelor's degree in education and was subsequently nominated as a distinguished alumnus for his contributions to American society during his NFL career. He is an inductee of the SWAC Hall of Fame, the Grambling Athletic Hall of Fame and the Louisiana Sports Hall of Fame. He is a member of the Fritz Pollard Alliance and a founding member of the Field Generals: The African American Quarterbacks Club, a non-profit group founded by and composed of NFL greats dedicated to teaching and preserving the history of the African American quarterback.

He was born in Monroe, La. on July 20, 1947. He and his wife, Vickie, reside in Jacksonville.



Dan Edwards, the Jaguars' vice president of communications and media, is in his 14th year with the Jaguars and his 24th season in the NFL. He is responsible for overseeing all aspects of the Jaguars' communications division, which includes media relations, community relations, publications, broadcasting, and the team's web site, www.jaguars.com.

Edwards joined the Jaguars on May 4, 1994 following nine years with the Pittsburgh Steelers. In 2003 the organization's community relations department and Internet content were added to his responsibilities when he was promoted to vice president. He is one of 15 current staff members who have been with the franchise since 1994.

Previously he was the public relations director for the Steelers (1987-93) after beginning his career as a public relations intern in the NFL office. Edwards spent the 1984 football season working in publicity for the Miami Dolphins before join-

ing the Steelers in 1985. He has also worked for the NFL on its Super Bowl PR staff at 19 Super Bowls in addition to the 1990 Pro Bowl.

Prior to entering the NFL, Edwards worked in professional baseball as an administrative assistant with the Eugene (Ore.) Emeralds, a single-A affiliate of the Cincinnati Reds. He played football and baseball for Montgomery College (Md.) before transferring to the University of Oregon. Edwards received his undergraduate degree in business administration/management from the Lundquist College of Business at the University of Oregon in 1981, and a master's degree in sports administration/facility management from Ohio University in 1984.

Born January 15, 1959 in Denver, Edwards grew up in the Washington, D.C. area. He and his wife Tricia have four children: sons Christian and Preston and daughters Danielle and Victoria.



CELEBRATING OUR 31ST YEAR OF EXCELLENCE

- Largest Fleet in the State
- Group Charter Service
- Convention & Employee Shuttle Service
- Airport Transfers
- Extensively Trained Drivers & Staff
- Cellphone & GPS Equipped
- Audio & Video/DVD Equipment



"Where Quality & Service are #1"

3501 W. Beaver St., Jacksonville, FL 32254

Over the last three years the Jacksonville Jaquars are tied for seventh in regular season wins among the 32 National Football League teams. Their 29-19 mark during that time includes a 16-8 record at home. With Jack Del Rio as head coach, the Jacksonville defense ranks fourth in the league over the past four seasons in yards allowed (296.6 per game) and third in points allowed (16.1), while the offense is sixth in rushing yards (131.6) and third in fewest turnovers (93).

In 2006 Del Rio led the Jaguars to their third consecutive non-losing season at 8-8, despite losing 15 players to injured reserve. Nine key players missed a combined total of 100 games due to injury. The campaign included a 5-3 result against playoff teams and seven losses by seven points or less. Among the highlights were a franchiserecord 2,541 rushing yards, an average of 158.8 yards per game, and just 30 sacks allowed on offense. The defense posted the highest ranking in team history at second overall, contributed a team-record 20 interceptions, and posted two shutouts.

"This is a good football team that we have built, with a deep roster," Del Rio says about his 2007 squad. "This season we have several key veterans returning from injuries, coupled with a core of younger, talented players who have benefitted from gaining valuable playing time."

Del Rio was named the second head coach in Jaguars history on January 17, 2003. Now in his 22nd year in the NFL and his 11th in coaching, he has spent 25 seasons playing and coaching in college and professional football. During that time Del Rio has played for, coached with, and learned from some of the best coaches in all of football. He was recruited to play at Southern California by John Robinson, and in the NFL he played under Bum Phillips, Jim Mora, Frank Gansz, Jimmy Johnson and Dennis Green.

Among other notable coaches he teamed with during his 11-year playing career are Dom Capers, Dave Campo, Dave Wannstedt, Tony Dungy, Monte Kiffin, Tom Moore, Norv Turner, Butch Davis and Mike Tice. As an assistant coach for six seasons. Del Rio worked on the staffs of Hall of Famer Mike Ditka, Super Bowl winner Brian Billick, and Super Bowl participant John Fox. Among

those he was on coaching staffs with are Marvin Lewis and Mike Nolan.

Del Rio, 44, had the longest playing career among the league's eight current head coaches who also played in the NFL. His 11 seasons top Herman Edwards (10), Gary Kubiak (9), Ken Whisenhunt (9), Dick Jauron (8), Jeff Fisher (5), Tony Dungy (3) and Sean Payton (1).

This year Del Rio was appointed to serve as a member of the NFL Coaches Sub-committee to the powerful NFL Competition Committee. He has participated in many hours of committee meetings and discussions to help advance the game.

In 2005 the Jaguars won eight of their last nine regular season games, including four straight on the road, en route to a 12-4 record and a Wild Card playoff berth. Among the team's highlights was the league's sixth-ranked defense which was also sixth in points allowed, 19 defensive interceptions, and a first-place ranking in opponent starting field position. On offense the team increased scoring by 100 points over the previous year and had a teamrecord and NFL-low six interceptions thrown. The unit ranked fifth in the league in time of possession and second in turnovers.

Del Rio posted the team's first winning record in five seasons along with a secondplace finish in the division, the team's highest since 1999, in leading the Jaguars to a 9-7 mark in 2004. Among the notable achievements that year were first-ever road wins at The Coliseum, The RCA Dome and Lambeau Field. Despite losing several defensive ends to injury, the defense led the league in red zone efficiency and ranked seventh in scoring defense and 11th overall in yards allowed. The special teams, which ranked last in the NFL in 2003, made significant improvement in jumping 16 spots to rank 16th.

In taking over the Jaguars in 2003, Del Rio was the architect of a defense that improved to sixth overall in the NFL, and second against the run. He had inherited a team that had not been in the top 10 in total defense since 1999, ranking 20th in 2002. The defense allowed only one 100-vard rusher in 2003, while the offense allowed just 28 sacks, the fewest in team history, and Fred Taylor rushed for a team-record 1,572 yards

with Byron Leftwich starting 13 games as a rookie quarterback. The Jaguars' 5-11 record included six losses by seven points or less.

The impressive rise on defense was no coincidence since Del Rio was only one year removed from taking the Carolina Panthers defense from last in the league to second overall as defensive coordinator of the Panthers in 2002. Coming off a 1-15 season, the Panthers defense allowed 290.4 yards per game, led the NFL in fewest rushing yards per attempt, and ranked second in fewest yards per play, third down efficiency, and sacks. The Panthers allowed the fifthfewest points in the league, did not allow a 300-yard passer, and didn't yield a 100-yard rusher until the season finale.

From 1999 to 2001, Del Rio served as linebackers coach for the Baltimore Ravens, helping the team win Super Bowl XXXV over the New York Giants. For those three years, in which the Ravens finished second in total defense three times, Del Rio coached the Ravens' talented linebacker corps which featured Peter Boulware, Jamie Sharper and Ray Lewis, the NFL's Defensive Player of the Year in 2000 and the MVP of Super Bowl XXXV. During the Ravens' 2000 season the defense set the NFL 16-game record by allowing only 165 points and recording four shutouts, one shy of the post-1970 record. The group also led the NFL with 49 forced turnovers. The defense continued its domination in the playoffs, allowing just one touchdown in four games.

Del Rio began his coaching career in New Orleans under Ditka, spending two seasons as assistant strength coach in 1997 and linebackers coach in 1998.

Del Rio was drafted in the third round (68th overall) by the Saints in 1985, when he was named to the NFL's All-Rookie team and earned the Saints' Rookie of the Year award. Following two seasons in New Orleans, Del Rio played for the Kansas City Chiefs, Dallas Cowboys and Minnesota Vikings. He led the Vikings in tackles three straight years and played in the Pro Bowl following the 1994 season. An 11-year NFL veteran, Del Rio finished his career with 1,078 tackles, 12 quarterback sacks, 13 interceptions and more than 100 consecutive starts between 1989 and 1994. He went to the playoffs once with the Cowboys and three times with the Vikings.

Del Rio was a four-year starter from 1981 to '84 at Southern California, where he earned consensus All-America honors as a senior and was runner-up for the Lombardi Award. The Trojans were 30-15-1 during his four seasons, three times ranked among the top 15 teams in the country. He played in the 1982 Fiesta Bowl and was co-MVP of the 1985 Rose Bowl. He led the Trojans in tackles for a loss three years in a row and played in the East-West Shrine Game and the Japan Bowl. Del Rio finished his college career with 340 tackles, 58 tackles for loss, five fumble recoveries and one interception.

Drafted out of high school by the Toronto

Blue Jays in 1981, Del Rio batted .340 while playing catcher on Southern California's baseball team in 1983 and '84. He was a teammate of current Arizona Diamondbacks pitcher Randy Johnson and former major league slugger Mark McGwire.

Del Rio graduated from Hayward (Calif.) High School, where he played football, baseball and basketball. He holds a political science degree from the University of Kansas, which he earned while playing for the Chiefs. Born April 4, 1963 in Castro Valley, Calif., he and his wife, Linda, have three daughters, Lauren, Hope and Aubrey, and a son, Luke.

PHILANTHROPY: The Del Rio Family has been extremely active in Jacksonville since arriving in 2003. Together they have been instrumental in raising and distributing money for numerous organizations. The family supports the American Cancer Society and are members of The Laureate Society of Jacksonville, for those who give \$10,000 or more to the American Cancer Society.

The Del Rios raised funds for the Seamark Ranch through sales of the 2003 JagNet Cookbook, and through the 2004 Jack Del Rio Charity Golf Classic. They have also helped to raise money through the American Cancer Society Relay for Life and Freedom Alliance Fund. A list of organizations the family has supported includes Wolfson Children's Hospital, St. Jude Children's Hospital, St. Vincent's Hospital, Leukemia Lymphoma Society, Families First, The Salvation Army, Cystic Fibrosis, The Ronald McDonald House, Devereaux Day School, St. Catherine Laboure Manor, and Hubbard House.

In 2007 Del Rio was named to the prestigious University of North Florida Brooks College of Health Dean's Council, joining several executives from local companies. Del Rio participated in the 2006 Murray Brothers Caddyshack Charity Golf Tournament in St. Augustine to benefit St. Vincent's Foundation Mobile Health Outreach Ministry and Brave Kids.

In addition, Del Rio supports numerous charities in his hometown of Hayward, Calif., and New Orleans, La., where he spent time as a player and coach for the Saints. He served as the honorary chairman for a Hayward High Football Alumni Golf Tournament in June of 2007 to raise money for his alma mater's program. He is part of the Hayward High Football Alumni, Inc., a not-for-profit corporation founded by a group of former Hayward High School players for the purpose of supporting the academic and athletic development of the young men in the community.

CÓACHING BACKGROUND: College: Linebacker, Southern California 1981-84. Pro Career: Linebacker, New Orleans Saints 1985-86, Kansas City Chiefs 1987-88, Dallas Cowboys 1989-91, Minnesota Vikings, 1992-95. Pro coach: New Orleans Saints 1997-98, Baltimore Ravens 1999-2001, Carolina Panthers 2002, Jacksonville Jaguars (head coach) 2003-07





Dave Campo enters his third season as assistant head coach/secondary for the Jaguars. The Jaguars secondary helped the NFL's second-ranked defense set a franchise record with 20 interceptions in 2006, surpassing the previous record of 19 set in 2005.

Under Campo, the Jaguars rank tied for fourth in the NFL from 2005-06 with 39 interceptions. Rashean Mathis became the first Jaguars cornerback to be voted to the Pro Bowl as he ranked tied for third in the NFL with a team-record eight interceptions last year. The Jaguars had two-plus interceptions in seven of 16 games in 2006.

Campo was named assistant head coach/secondary for the Jaguars on February 17, 2005. Campo is a veteran of 18 years of NFL experience including three as a head coach. Prior to the Jaguars, he had spent the two previous seasons as the Cleveland Browns' defensive coordinator.

Before joining the Browns, Campo spent the previous 14 seasons with the Dallas Cowboys, including 11 seasons as an assistant and the last three as head coach from 2000 to 2002. During his tenure in Dallas, he helped the team win consecutive Super Bowl championships in 1992 and 1993 and again in 1995.

In Campo's first two seasons as head coach, the Cowboys defense finished third in the NFL in passing defense and the team finished fourth in total defense in 2001. From 2001 to '02, the Dallas defense ranked among the NFL's elite allowing teams to average 3.7-yards a rush and allowing only 22 rushing touchdowns in 32 games.

In four of the five years that Campo directed the Dallas defense as coordinator, the Cowboys finished the year ranked among the NFL's top 10 units, including a pair of top-three finishes.

Prior to becoming defensive coordinator on Jan. 24, 1995, Campo directed a secondary

that had grown into one of the team's deepest and most productive units. His 1994 squad led the NFL in pass defense and tied for fourth in the NFL with 22 interceptions. All-Pro strong safety Darren Woodson became the first Dallas defensive back to earn a starting Pro Bowl berth since Everson Walls.

Campo, 60, was hired by Dallas in 1989 after spending two years at the University of Miami as the secondary coach. At Miami, he helped the Hurricanes to a two-year record of 23-1 and the 1987 National Championship. Safety Bennie Blades was the 1987 Jim Thorpe Award winner before being selected with the third pick in the NFL draft by the Detroit Lions.

Campo began his career at his alma mater, Central Connecticut State, where he spent the 1971-72 seasons. He then moved to the University of Albany (1973), Bridgeport (1974), the University of Pittsburgh (1975), Washington State (1976), Boise State (1977-79), Oregon State (1980), Weber State (1981-82), Iowa State (1983) and Syracuse (1984-86). In addition to starring at defensive back in college, Campo twice earned All-East honors at shortstop at Central Connecticut State.

Campo has hosted an annual golf tournament in Hartford, Ct. to raise money for Focus on Kids, a charity that supplies eyeglasses for underprivileged children. Born July 18, 1947, he attended Robert E. Fitch High in Groton, Conn. He and his wife, Kay, have six children: Angie, Eric, Beckie, Tommy. Shelbie and Michael.

COACHING BACKGROUND: 1971-72. Conn. State Albany Bridgeport 1974. Pittsburgh 1975. Washington State 1976, Boise State 1977-79, Oregon State 1980. Weber State 1981-82. Iowa State 1983, Syracuse 1984-86, Miami 1987-88, Dallas Cowboys 1989-2002, Cleveland Browns 2003-04, Jacksonville Jaguars 2005-07



Mike Tice is in his second season with the Jaguars as assistant head coach and will also be responsible for the tight ends in 2007.

Tice joined the Jaguars on February 1, 2006 after spending 14 seasons with the Minnesota Vikings as a player and coach.

Tice, 48, has 25 years of experience in the NFL with 14 as a player and 11 in the coaching ranks. He previously served as head coach of the Vikings from 2002-05. The Vikings posted a winning record in three of four seasons under Tice including a playoff berth in 2004.

In Tice's first season with the Jaguars, the club ranked 10th in offense, the highest ranking since 2000. The Jaguars set a single-season franchise rushing record with 2,541 yards (158.8). In addition, the club set a franchise record with a 5.0-yard rushing average and 5.5 average per play.

The Vikings finished in the top 10 in the NFL for total offense in six of the nine seasons Tice was on the staff. The Vikings set a NFL record for most consecutive games with 300-plus yards of offense (2002-04) with 36.

Tice had been associated with the Vikings since 1992 when he played three seasons (1992-93, 1995) as a tight end. He served as tight ends coach for Minnesota in 1996 and offensive line coach from 1997-2001 before being promoted to head coach.

Tice led the Vikings to the playoffs in 2004 and their first road playoff victory in franchise history with a win at Green Bay. Tice joined Jerry Burns as the only coaches in club history to win their playoff debuts. The Vikings set a team record in 2004 for net yards (6,339) and passing yards (4,754). Daunte Culpepper set numerous club passing records and produced one of the finest seasons in NFL history by a quarterback.

The Vikings finished with a winning record in 2003 for the first time since 2000. The

Vikings led the NFL in offense for the first time in their history and sent four players to the Pro Bowl. In Tice's first season as head coach in 2002, the Vikings led the NFL in rushing for the first time in team history with 2,507 yards.

As an offensive line coach, Tice tutored five different players (Matt Birk, Jeff Christy, Randall McDaniel, Todd Steussie, Korey Stringer) to 10 Pro Bowl appearances. In 1998, the offensive line paved the way for a NFL-record 556 points and then-record 41 touchdown passes. Three offensive linemen from the Vikings started in the Pro Bowl in 1998, the first offensive line trio in club history ever selected to the Pro Bowl.

Tice had 107 receptions for 894 yards and 11 touchdowns in his 14-year career. In addition to playing for the Vikings, he spent 10 seasons with Seattle (1981-88, 1990-91) and one season with Washington (1989). Tice, who started 109 of 177 NFL games, played under legendary head coach Chuck Knox in his final eight seasons in Seattle. He originally retired following the 1993 season, but was signed by the Vikings in December of 1995 to help a tight end position decimated by injuries.

Tice was the recipient of the Byron "Whizzer" White Humanitarian Award in 1987. Tice played collegiately at Maryland where he started two seasons at quarterback. He was born February 2, 1959 in Bayshore, N.Y., and attended Central Islip High School in Long Island where he played for current Central Florida head coach George O'Leary. He and his wife Diane have two children, Adrienne and Nathan.

COACHING BACKGROUND: Minnesota Vikings 1996-2005, Jacksonville Jaguars 2006-07



Dirk Koetter was named offensive coordinator for the Jaguars on January 10, 2007. Koetter, known for his expertise of the passing offense, has 25 years of coaching experience and has spent the last nine seasons as a head coach at the collegiate level. He previously served as head coach at Arizona State from 2001-06 and at Boise State from 1998-2000.

Koetter led Arizona State to four bowl games in his six seasons, including a third straight bowl game in 2006. He finished with a 40-34 mark at Arizona State. While also serving as offensive coordinator, Koetter helped the Sun Devils average nearly 30 points per game over the last six seasons and the team was ranked in the top 20 in the nation in passing offense in five of his six seasons. Five of the six Sun Devil teams during Koetter's tenure produced a 1,000-yard receiver and the quarterback threw for 20 or more touchdown passes in five of six seasons.

Koetter molded Arizona State's all-time leading passer in Andrew Walter, its top career receiver in Derek Hagan and the top tight end in Sun Devils history in Zach Miller during his tenure. Walter, who played his final three seasons under Koetter, left as the Pac-10's career leader for touchdown passes with 85, surpassing John Elway who threw for 77 touchdowns while at Stanford from 1979-82. Hagan, who was a third-round pick of the Miami Dolphins in 2006, finished with a school-record 14 career 100-yard receiving games. Miller finished the 2006 season as the school's all-time leader in receptions and receiving yards for a tight end and was one of three finalists for the John Mackey Award.

In 2005, ASU finished second in the nation in total offense, averaging 519.1 yards per game and third in the nation with 373.4 passing yards per game. In 2004,

Koetter led ASU to a 9-3 record and thirdplace finish in the Pac-10. The Sun Devils defeated Purdue in the Sun Bowl and finished the season ranked 19th in the Associated Press Poll. After finishing 4-7 in his first season at ASU, Koetter directed the program to an 8-6 mark in 2002 and a berth in the Holiday Bowl.

Prior to taking over ASU, Koetter spent three seasons as head coach at Boise State where he compiled a 26-10 mark and two consecutive bowl appearances. He was a two-time Big West Coach of the Year honoree and two-time conference champion. He spent two years as the offensive coordinator at the University of Oregon (1996-97).

A native of Pocatello, Idaho, Koetter played four seasons at Idaho State where he was part of the program that won a Division I-AA national championship. Following his graduation, he became head coach at Highland High at age 23 where he compiled a career record of 19-4 and won the 1984 state championship.

He spent the 1985 season as offensive coordinator at San Francisco State and from 1986-88 as offensive coordinator and quarterbacks coach at the University of Texas El-Paso. Prior to taking over at Boise State, Koetter served as offensive coordinator/quarterbacks coach at Missouri from 1989-93 and offensive coordinator at Boston College (1994-95) and Oregon (1996-97).

Koetter, 47, and his wife, Kim, have two daughters, Kaylee and Kendra, and two sons, Derek and Davis.

COACHING BACKGROUND: San Francisco State 1985, UTEP 1986-88, Missouri 1989-93, Boston College 1994-95, Oregon 1996-97, Boise State (head coach) 1998-2000, Arizona State (head coach) 2001-06, Jacksonville Jaguars 2007



Mike Smith enters his fifth year as defensive coordinator for the Jaguars. The Jaguars rank among the NFL's best since Smith took over the defensive reins in 2003. The Jaguars rank 4th in overall defense (296.6), 3rd in offensive points allowed (16.1), 5th in rushing defense (99.3) and have allowed the third fewest rushing touchdowns (37) from 2003-06.

Smith was named the Jaguars' defensive coordinator on January 21, 2003. A veteran of 26 years of coaching, Smith, 48, has experience in one form or another with almost every position on defense and on special teams.

The Jaguars ranked second in total defense (283.6) in 2006, the highest ranking in team history. The defense set a franchise-record with 20 interceptions and finished with the second-fewest net yards allowed in team history. The defense was dominant at Jacksonville Municipal Stadium as they allowed a NFL-low 11 points per game including two shutouts in their eight home games.

Smith was forced to deal with numerous injuries on defense as three starters were placed on injured reserve in Reggie Hayward, Mike Peterson and Donovin Darius. Cornerback Rashean Mathis and defensive tackle John Henderson were voted to the Pro Bowl, the fourth consecutive year a defensive player has been honored. Defensive end Bobby McCray, who replaced Hayward on the line, led the team with a career-high 10 sacks, becoming only the fourth Jaguar in team history to have a least 10 sacks in a season. Linebacker Daryl Smith ranked third in the NFL and led the club with a career-high 170 tackles.

The Jaguars ranked sixth in total defense (290.5) in 2005 and led the NFL by allowing only four rushing touchdowns. Daryl Smith was named to the USA Today All-Joe Team, an award that goes to the players and coaches who have overachieved and are often overlooked. The Jaguars led NFL in 2004 in red zone efficiency and ranked seventh in scoring defense.

Prior to joining the Jaguars, Smith spent the previous four seasons with the Baltimore Ravens, helping them to their Super Bowl championship in 2000. The Ravens' 2000

defense set an NFL 16-game record by allowing only 165 points. From 1999 to 2001, Smith was the Ravens' defensive assistant/defensive line coach, and in 2002 he was the linebackers coach, replacing Jack Del Rio, who became defensive coordinator of the Carolina Panthers. In 2002, Smith coached All-Pro Ray Lewis and Pro Bowler Peter Boulware, who had his finest NFL season, and he was instrumental in the development of second-year pro Ed Hartwell, who made a team-leading 196 tackles.

A native of Daytona Beach, Smith had a 12-year stint at Tennessee Tech (1987-98), the last three as the defensive coordinator. He joined the Tennessee Tech staff as defensive line coach, then served as special teams coordinator from 1988 to '95. He tutored the line for nine seasons before being promoted to defensive coordinator and linebackers coach in 1996. With Smith as defensive coordinator, the Golden Eagles' defense finished in the top 10 in the nation in both 1997 and '98. In 1998, Smith was promoted to defensive coordinator/assistant head coach.

Before joining Tennessee Tech, Smith was the defensive line coach and recruiting coordinator at Morehead (Ky.) State. He served as a part-time assistant coach at San Diego State in 1982, and then spent the next three seasons (1983-85) coaching the Aztecs' linebackers. It was at San Diego State where he worked with Brian Billick, who brought him to Baltimore in 1999.

Smith played linebacker for the Winnipeg Blue Bombers of the CFL in 1982. He played collegiately at East Tennessee (1977-81), where he was named defensive MVP twice at linebacker. As a senior, he led the team with 186 tackles. Smith was a star athlete at Father Lopez High in Daytona Beach and earned All-State honors as a linebacker in 1975. He was born June 13, 1959 in Chicago. He and his wife, Julie, have a daughter, Logan (5/13/00), and live in Jacksonville.

COACHING BACKGROUND: San Diego State 1982-85, Morehead State 1986, Tennessee Tech 1987-98, Baltimore Ravens 1999-2002, Jacksonville Jaguars 2003-07





Joe DeCamillis is in his first season as the special teams coordinator. Jaguars' DeCamillis, who is known as one of NFL's top special teams coaches, has 19 years of NFL coaching experience and he has spent the past 14 seasons as a NFL special teams coach.

DeCamillis, 41, previously directed the special teams for the Atlanta Falcons from 1997-2006 with the last three seasons as special teams coordinator.

In DeCamillis' tenure, the Falcons punt coverage team allowed an NFL-low 6.1 yards per punt return and only one return for a touchdown. In addition, the Falcons had the third-most touchbacks (126), the secondmost kickoff returns for touchdowns (8) and second-most total return touchdowns (13) during that span. A player on DeCamillis' special teams returned either a punt or a kickoff for a touchdown in 12 of the last 13 seasons.

In 2006, the Falcons led the NFL as opponents had an average starting position of the 23.6-yard line. They ranked fourth in the NFL with 47 kickoff returns of 20-plus yards and second in allowing only 26 kickoff returns of

In 2005, the Falcons were one of four teams to be ranked in the NFL's top 10 in both kickoff coverage (1st) and punt coverage (8th). PK Todd Peterson made 18 consecutive field goals and had the secondhighest percentage in franchise history. PR Allen Rossum finished second in the NFL in punt returns in 2004 (12.4) and was named to the Pro Bowl. The Falcons special teams ranked second in the NFL for kickoff and punt return units in 2003.

Jay Feely set the franchise record for most field goals (32) and most points (138) in a season in 2002 while punter Chris Mohr led the NFL in net punting average (38.7) in the same season. DeCamillis' punt return unit in 1999 had only 26 punts returned against them for 119 yards, which was the lowest in the NFL and 10th-lowest in the league since 1978. His 1998 unit surrendered only 112 punt return yards, the seventh-lowest in the NFL in a single season since 1978.

DeCamillis spent four seasons (1993-96) as special teams coach with the New York Giants under Dan Reeves. In 1996 with the Giants, his special teams led the NFL with 32 punts downed inside the 20-yard line and the punt return unit ranked sixth in the NFL (11.4 avg.) with two touchdowns scored.

DeCamillis started his coaching career in Denver as defensive quality control and assistant special teams coach from 1988-92.

DeCamillis was an all-state quarterback and wrestler at Arvada (Co.) High School and went on to become an All-America wrestler at Wyoming. DeCamillis and his wife, Dana, have two daughters, Caitlin and Ashlev.

COACHING BACKGROUND: Broncos 1988-92, New York Giants 1993-96, Atlanta Falcons 1997-2006, Jacksonville Jaguars 2007

Mark Asanovich is in his fifth season as the strength and conditioning coach for the Jaguars and his 13th season as an NFL coach.

Asanovich, 48, oversees the Jaguars strength and conditioning program. The program emphasizes individual supervision of player workouts. It is his belief that players who are coached in the weightroom will develop better results. The cornerstone of the program is to "maximize physical potential and minimize physical injury."

With the support of Jaguars owner Wayne Weaver, Asanovich oversaw a \$300,000 renovation of the Jaguars weightroom before the 2003 offseason conditioning program.

"Wayne Weaver has given us the resources to win and Jack Del Rio and his staff have given us their support," Asanovich said. "The players have responded and given great effort."

Asanovich has an internship program beginning each March for college graduates interested in a career in strength and conditioning.

Asanovich has been a speaker for six consecutive years at the Strong-S seminar in Tokyo that is organized by the renowned Japanese trainer Tatsuya Okawa. Several Jaguars players accompany Asanovich on the trip each year where they speak at selected universities and other venues.

In 2002, Asanovich was the assistant strength and conditioning coach of the

Baltimore Ravens. He was the head strength and conditioning coach of the Tampa Bay Buccaneers from 1996 through 2001, working under former coach Tony Dungy.

Asanovich spent the 1995 season as assistant strength and conditioning coach for the Minnesota Vikings. From 1987 to '95, he was the strength and conditioning coach at Anoka High School (Minneapolis, Minn). In 1984, he began his coaching career as a graduate assistant coach at Ohio State, staying there two years. In 1986 he coached at The Citadel.

Asanovich has published several articles in his field of study and served as a member of the Minnesota Governor's Council on Health & Physical Fitness. He earned a bachelor's degree in education from St. Cloud State and a master's degree in exercise science from Ohio State.

Asanovich was born May 20, 1959 in Duluth, Minn. He played guard and line-backer at Duluth East High School and attended St. Cloud State. He and his wife, Allisen, have two daughters, Haley (8/25/00) and Gracie (11/1/02). They live in Orange Park.

COACHING BACKGROUND: Ohio State 1984-85, The Citadel 1986, Anoka High School (Minn.) 1987-95, Minnesota Vikings 1995, Tampa Bay Buccaneers 1996-2001, Baltimore Ravens 2002, Jacksonville Jaguars 2003-07







Mark Duffner is in his second season as the linebackers coach for the Jaguars. Duffner was named to the post on January 31, 2006 after spending the previous three seasons in the same capacity for the Green Bay Packers.

Duffner, 54, has more than 31 years of coaching experience, including 11 seasons as a college head coach. Under Duffner, Jaguars 2006 third-round pick Clint Ingram stepped into a starting role and ranked second on the team and fourth among all rookies with 117 tackles. Daryl Smith, who moved to the middle with the season-ending injury to Mike Peterson, ranked third in the NFL in 2006 with a career-high 170 tackles along with three sacks.

At Green Bay, Duffner played a major role in the development of 2003 first-round draft pick Nick Barnett. Green Bay's defense finished the 2005 season as the seventh ranked defense in the NFL (ranked No. 1 against the pass) and Barnett set the team record with 194 tackles (128 solo) and became the first Packer to lead the team in tackles for three consecutive seasons. In 2004, the Packers defense ranked first in the NFL in red zone defense, allowing only five conversions in 21 third down attempts (23.8 percent).

Duffner entered the NFL coaching ranks with the Cincinnati Bengals where he spent six seasons as linebackers coach (1997-2000) and defensive coordinator (2001-02). In 2001, the Bengals defense allowed the fewest points since 1989 and fewest yards per game since 1983. In addition, the defense set a franchise single-season record for sacks with 48 in 2001.

Prior to joining the Bengals staff, Duffner

was head coach at the University of Maryland from 1992-96. He posted a 20-35 overall record that included a 11-11 mark over his final two seasons, the school's best two-season record since 1984-85. Duffner helped the Terps achieve their first national ranking in nine years when the club ranked as high as No. 17 in 1995. In addition to the success on the field, Duffner improved Maryland's player graduation rate, with three classes in a row ranking among the nation's best (1994-96).

Duffner also served as head coach at The College of Holy Cross where he compiled a 60-5-1 mark that included two 11-0 seasons (1987 and 1991) during his six seasons. He was named national coach of the year five times while at Holy Cross and 'New England Coach of the Year' five times. The 1987 Holy Cross team was ranked No. 1 in the nation in Division I-AA by the Associated Press. Duffner initially served as defensive coordinator at the school from 1981-1985.

Duffner's coaching career began as a graduate assistant under Woody Hayes at Ohio State (1975-76) before serving as defensive coordinator at the University of Cincinnati (1977-80).

Duffner played collegiately at William & Mary and was later inducted into the school's Hall of Fame in 1990. He and his wife, Kathy, have three children: daughters Christina and Carolyn and son, John.

COACHING BACKGROUND: Ohio State 1975-76, Cincinnati 1977-80, Holy Cross (head coach 1986-91) 1981-91, Maryland (head coach) 1992-96, Cincinnati Bengals 1997-2002, Green Bay Packers 2003-05, Jacksonville Jaguars 2006-07





Les Ebert is in his fourth season as Jacksonville's assistant strength and conditioning coach. Ebert is responsible for assisting strength and conditioning coach Mark Asanovich in all areas of the club's strength and conditioning program, which emphasizes individual supervision of player workouts.

Ebert, 34, spent the 2003 season as a part-time assistant strength and conditioning coach in Jacksonville. Prior to joining the Jaguars, Ebert spent three seasons, from 1999 to 2001, as the assistant strength and conditioning coach with the Tampa Bay Buccaneers.

In his three seasons in Tampa Bay, Ebert helped establish arguably one of the fittest squads in the NFL. During his three-year span, the Buccaneers sent 21 players to the Pro Bowl including Warren Sapp, Derrick Brooks, John Lynch and Mike Alstott, who made three consecutive trips each. Each year the team got stronger as the year progressed. In the final nine games of the reg-

ular season from 1999 to 2001 the teams' record was 8-1, 7-2, and 6-3. Those finishes led to three consecutive playoff appearances.

Born October 1, 1972 in Brainerd, Minn., Ebert was strength and conditioning coach at Blaine (Minn.) High School in 1998. In 1997, Ebert served as the Buccaneers' season long strength and conditioning intern.

Ebert earned a bachelor's degree in physical education from the University of Minnesota-Duluth and a master's degree in physical education from Emporia State University (Kan.). Ebert is a certified member of the National Strength and Conditioning Association.

Ebert played center and defensive end at Centennial (Minn.) High School. He and his wife, Rebecca reside in Orange Park with their son, Matthew.

COACHING BACKGROUND: Tampa Bay Buccaneers 1999-2001, Jacksonville Jaguars 2004-07 Ray Hamilton is in his fifth season as the defensive line coach for the Jaguars and has established the defensive line as the cornerstone of the Jaguars' defense.

Defensive tackles Marcus Stroud and John Henderson anchor a defense that ranked second in the NFL in 2006. Stroud has started three Pro Bowls while Henderson earned Pro Bowl honors in 2004 and 2006.

Under Hamilton, defensive end Bobby McCray has developed into one of the AFC's premier pass rushers as he led the Jaguars with a career-high 10 sacks in 2006. The defensive front was forced to shuffle their rotation in 2006 due to injuries. Starting end Reggie Hayward was placed on injured reserve following the season-opener and Stroud missed five games with an ankle injury. Veteran Rob Meier, who plays both tackle and end, ranked second on the club with five sacks. The defensive line combined for 29.5 of the club's 35 sacks in 2006. The defense ranked fourth in the NFL in rushing yards allowed per game.

Hamilton is a longtime NFL veteran who played nine years for the New England Patriots and coached 16 years in the NFL before coming to Jacksonville in 2003. He joined the Jaguars after coaching the defensive line for Cleveland for two seasons. In his first season, the Browns tied for fourth in the AFC with 43 sacks. He spent three seasons as New England's line coach (1997-99) and then joined the Jets for the 2000 season. His 1998 defensive line tallied 25 of the team's 36 sacks, the seventh-best total in the NFL, and New England's 1997 defense registered 45 sacks.

Hamilton served a prior stint as defensive line coach with the Jets (1995-96), where he was instrumental in the development of defensive end Hugh Douglas, who was named the 1995 NFL Defensive Rookie of the Year. Hamilton spent the 1993 and '94 seasons as defensive line coach for the Los Angeles Raiders, where he helped develop Chester McGlockton and the front line of a defense that combined for 83 sacks in his

two seasons with the Raiders. In 1992, Hamilton was the defensive line coach at the University of Tennessee, following stints as defensive line coach with the Tampa Bay Buccaneers (1991) and head coach of the Bay State Titans (1990), a semipro team that featured defensive tackle Eric Swann, the sixth overall choice in the 1991 NFL draft.

Hamilton began his coaching career in 1985, spending five seasons as an assistant defensive line coach with New England. He helped the Patriots to their first AFC Championship title and a Super Bowl XX appearance in his first season as a New England coach.

Hamilton was a 14th-round draft choice by the Patriots and a fixture on New England's defensive line from 1973 to '81. He established a Patriots rookie record with seven sacks while starting every game in his first season. Known affectionately as "Sugar Bear" during his playing career, he went on to start a team-record 110 consecutive games and currently ranks fifth on the Patriots' all-time sack list with 54. He played in 132 games in nine seasons.

Hamilton was born January 20, 1951 in Omaha, Neb. He graduated from Oklahoma with a degree in business. He was named All-Conference as a defensive tackle as a junior and senior. Hamilton received a master's degree in public administration in 1977 from Suffolk University while playing for the Patriots.

He has two sons: Kadar (8/24/76) and Damon (6/5/79). Kadar graduated from Stanford and is the Jaguars' Northeast Scout. Damon graduated from the Wharton School at the University of Pennsylvania. Ray and his wife, Phyllis, live in St. Augustine.

COACHING BACKGROUND: New England Patriots 1985-89, Bay State Titans (semipro, head coach) 1990, Tampa Bay Buccaneers 1991, Tennessee 1992, Los Angeles Raiders 1993-94, New York Jets 1995-96, New England Patriots 1997-99, New York Jets 2000, Cleveland Browns 2001-02. Jacksonville Jaguars 2003-07



Former NFL player and collegiate coach Andy Heck is in his second season as offensive line coach and fourth season with the Jaguars.

Heck was promoted to offensive line coach for the Jaguars on February 1, 2006. Heck joined the Jaguars coaching staff on February 9, 2004 as the offensive assistant/assistant offensive line coach and spent the 2005 season as assistant offensive line coach.

In Heck's first season as offensive line coach, the line paved the way to a single-season frachise-record for rushing yards (2,541) and allowed only 30 sacks, the second-fewest in team history. The Jaguars set a franchise-record with a 5.0 rushing average and 5.5 average per play.

The Jaguars rushed for a franchiserecord 375 yards against Indianapolis on December 10. The Jaguars outgained their opponents in 12 of 16 games. Heck has been instrumental in the development of 2005 second-round pick tackle Khalif Barnes.

Heck, 40, is a former long-time NFL standout. He served three seasons on the University of Virginia coaching staff, the first two seasons as a graduate assistant and the final year as tight ends coach.

Heck tutored All-America tight end Heath Miller, who set numerous Atlantic Coast Conference records for a tight end in receiving and scoring. An outstanding blocker, Miller was a first round pick of the Pittsburgh Steelers in 2005.

Prior to joining the Virginia staff, Heck

played in the NFL for 12 seasons as a standout offensive lineman. He finished his playing career with the Washington Redskins, where he played for two seasons. As the starting left tackle in 1999, he blocked for an offense that ranked second in the NFL. From 1994 to 1998, he was a five-year starter for the Chicago Bears. In 1995, he gave up no sacks as part of an offensive line that yielded the fewest sacks in the NFL.

Heck was drafted in the first round (15th overall) by the Seattle Seahawks, where he was a unanimous All-Rookie selection in 1989. A five-year starter with the Seahawks, he played five seasons including three without missing a snap.

Heck's fifth grade teacher, Marylou Winkler of Annandale, Va., was named NFL Teacher of the Year in January of 1994, after being nominated by Heck. She received \$5,000 from the NFL and the school received a \$10,000 scholarship in both their names.

A 1989 graduate of Notre Dame, Heck received a bachelor's degree in American studies. A first-team All-American, he cocaptained the 1988 national championship team that finished 12-0. Heck was a tight end for the first three seasons at Notre Dame before moving to tackle in spring drills in his senior season.

Heck was born January 1, 1967 in Fargo, North Dakota. He and his wife, Jennifer, have four children: Jonathan, Charlie, Molly and Evelyn, and live in Ponte Vedra Beach.

COACHING BACKGROUND: Virginia 2001-03, Jacksonville Jaguars 2004-07



Ted Monachino is in his second season as the Jaguars' assistant defensive line coach. Monachino joined the Jaguars staff on February 15, 2006 after spending the previous five seasons as defensive line coach for Arizona State University.

Monachino played a major role in the development of rookie defensive ends Brent Hawkins and Kenny Pettway along with third-year pro Jorge Cordova. Hawkins recorded two sacks in six games before being placed on injured reserve while Pettway had two sacks in seven games.

Monachino, 40, served on the staff at Arizona State under Jaguars' first-year offensive coordinator Dirk Koetter from 2001-05. Terrell Suggs, a first-round draft choice of the Baltimore Ravens in 2003, played under Monachino and set the NCAA single-season record for sacks (24) and tackles for loss (31.5) in 2002. Suggs earned numerous national awards in 2002 including the Bronco Nagurski Award for the best defensive player in the nation, and the Rotary Lombardi Award for top interior lineman in the nation. In 2001, Suggs finished second in the Pac-10 in sacks with 10 and third in tackles for loss. In 2003, true fresh-

man Kyle Caldwell was named to The Sporting News Pac-10 All-Freshman team.

Monachino started his coaching career in the high school ranks in Missouri at Hannibal High School (1990, 1994-95) and Pacific High School (1991-93) before moving to the collegiate ranks. He served as an assistant coach at Texas Christian (1996-98), James Madison (1998-99), Southwest Missouri State (1999-2000) and Boise State (2000). In 2000, the defensive line helped Boise State lead the Big West in total defense, rushing defense and sacks.

A native of Council Bluffs, Iowa, Monachino was a three-year letterwinner in football at the University of Missouri where he graduated in 1990. Born October 15, 1966 in Council Bluffs, Monachino and his wife, Amy, have three children, daughter Mikalee and sons Sam and Michael.

COACHING BACKGROUND: Hannibal High 1990, 1994-1995, Pacific High 1991-93, Texas Christian 1996-98, James Madison 1998-99, Southwest Missouri State 1999-2000, Boise State 2000, Arizona State 2000-05, Jacksonville Jaguars 2006-07 Todd Monken is in his first season as the Jaguars wide receivers coach. Monken, a 17-year coaching veteran, previously served as wide receivers coach/passing game coordinator at LSU from 2005-2006.

During his tenure at LSU, Monken developed numerous receivers including Skyler Green, Dwayne Bowe and Craig Davis. Green was selected in the fourth round of the 2005 NFL draft by the Dallas Cowboys. Bowe combined with Davis and Early Doucet to form one of the nation's premier receiving corps in 2006. The trio combined for 180 receptions, 2,598 yards and 24 TDs. Bowe finished his career with 154 catches for 2,403 yards and a school-record 26 touchdowns. His 26 career TDs ranks eighth in SEC history.

Prior to his stint at LSU, Monken spent three seasons (2002-04) at Oklahoma State as pass game coordinator/wide receivers coach. In his three seasons at Oklahoma State, the Cowboys averaged over 32 points each season. Monken tutored 2004 firstround pick Rashaun Woods, who was selected with the 31st pick by the San Francisco 49ers. Woods was a two-time All-America honoree and concluded his career with 293 receptions for 4,414 yards and 42 touchdowns.

Monken helped engineer one of the nation's best passing attacks in his two seasons (2000-01) at Louisiana Tech - one year as the running backs coach and the other as wide receivers coach. In 2001, Louisiana Tech ranked eighth in the nation in passing, averaging 313 yards through the air per game. A year earlier, Tech ranked seventh in the nation averaging 313 yards passing per game.

Monken, 41, spent seven seasons at Eastern Michigan (1993-99) with the last two as offensive coordinator and quarterbacks coach. He also spent time at Grand Valley State (1989-90) and Notre Dame (1991-92).

A native of Wheaton, Illinois, Monken was a three-year letterwinner at quarterback for Knox College. He earned a bachelor's degree in economics and followed with a master's degree in education leadership from Grand Valley State. Monken and his wife, Terri, have one son, Travis.

COACHING BACKGROUND: Grand Valley State 1989-90, Notre Dame 1991-92, Eastern Michigan 1993-99, Louisiana Tech 2000-01, Oklahoma State 2002-04, LSU 2005-06, Jacksonville Jaguars 2007





Kennedy Pola is in his third season as the Jaguars' running backs coach and fourth season in the NFL. The Jaguars set a single-season franchise record for rushing yards (2,541) in 2006 as they averaged 158.8 yards per game, the third-highest in the NFL.

The running back duo of Fred Taylor (231-1,146, 5 TDs) and rookie Maurice Jones-Drew (166-941, 13 TDs) ranked second in the NFL with 2,087 rushing yards, the most by a duo in team history. The Jaguars came within 59 yards of becoming only the fifth team in NFL history to have two 1,000 yard rushers in a season.

The Jaguars, who rushed for a franchise-record 375 yards against Indianapolis on December 10, rushed for 100-plus yards in a team-record 12 consecutive games. Taylor finished the season with four 100-yard rushing games while Jones-Drew registered three. Jones-Drew ranked second on the team and second among AFC running backs with 46 receptions. The 46 receptions were the most by a rookie in team history.

Pola joined the Jaguars coaching staff on January 28, 2005. Pola, 43, completed his first season in the NFL with the Cleveland Browns in 2004. He joined the Browns after working as running backs coach (2000, 2002-03) and special teams coordinator (2001-03) at the University of Southern Calfornia. He helped the Trojans capture the Associated Press 2003 National Championship.

Pola began his collegiate coaching career as a graduate assistant at UCLA (1992-93)

and helped the Bruins reach the Rose Bowl in his final season. He then spent three seasons as running backs coach at San Diego State, guiding two rushers, Wayne Pittman (1994) and George Jones (1995), to 1,000-yard seasons. Pola also worked with the special teams in 1996. After two seasons as running backs coach at the University of Colorado, Pola returned to San Diego State and spent the 1999 season as linebackers coach.

A four-year standout at Southern California (1982-85), Pola started at fullback for four seasons after being moved from linebacker during his freshman year.

Pola comes from a football family. His brother, AI, played collegiate football at Penn State (1985-87). He has two nephews, Troy Polamalu (Pittsburgh Steelers) and Nicky Sualua (Dallas Cowboys, Cincinnati Bengals), who have played in the NFL, and three additional nephews who played Division I-A college football.

Pola was born on Nov. 22, 1963 in Pago, Pago, American Samoa, and was named after John F. Kennedy, who was assassinated the day Pola was born. He earned a bachelor's degree in history from USC in 1987. Pola and his wife, Diane, have three sons: Kennedy Christopher, Matthew Aoatoa and Raymond Tre.

COACHING BACKGROUND: UCLA 1992-93, San Diego State 1994-96, Colorado 1997-98, San Diego State 1999, Southern California 2000-03, Cleveland Browns 2004, Jacksonville Jaguars 2005-07





Robert Prince is in his first season as the Jaguars' assistant wide receivers coach. Prince joined the Jaguars staff after spending the last three seasons on the Atlanta Falcons coaching staff.

Prince, 42, spent two seasons as Falcons' offensive assistant (2004-05) before being promoted to assistant quarterbacks coach in 2005. Prince served under Falcons running backs coach Ollie Wilson from 2004-05 and the club led the NFL in rushing in each of those two seasons.

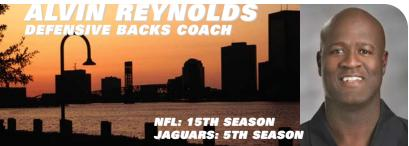
Prior to joining the NFL, Prince spent 15 seasons in the collegiate ranks. He served as wide receivers coach at Boise State in 2001-02 before adding the duties of passing game coordinator in 2003 under head coach Dan Hawkins. Boise State finished with a 13-1 record in 2003 and led the NCAA in scoring offense (43.0 points per game). Prince spent three seasons (1998-2000) at Portland State in various capacities, including offensive coordinator, quarterbacks coach and wide receivers coach.

During his time on the collegiate level, Prince also served NFL internships with San Francisco (2000), San Diego (2001) and the 49ers again in 2002.

Prince's coaching background includes stops at Humboldt State (graduate assistant, 1989-90) Montana State (assistant offensive line coach, 1991), Sacramento State (wide receivers coach, 1992-93), Fort Lewis College (offensive coordinator, 1994-95) and Recruit Seagulls, Japan (offensive coordinator, 1996-97).

Prince earned both his bachelor's (mathematics) and master's (physical education) degrees from Humboldt State. Prince and his wife, Susan, have three children, Hayden, Tyson and Jasmin.

COACHING BACKGROUND: Humboldt State 1989-90, Montana State 1991, Sacramento State 1992-93, Fort Lewis College 1994-95, Recruit Seagulls, Japan 1996-97, Portland State 1998-2000, Boise State 2001-03, Atlanta Falcons 2004-06, Jacksonville Jaguars 2007



Alvin Reynolds is in his fifth season as the Jaguars defensive backs coach. The Jaguars set a franchise record with 20 interceptions in 2006 with cornerback Rashean Mathis leading the club with a team-record eight.

The Jaguars secondary features one of the strongest pair of corners in the NFL in Mathis and Brian Williams. Mathis, who starts at left cornerback, was voted a starter for the Pro Bowl and named Associated Press All-Pro. Reynolds will be responsible for the development of 2007 first-round pick Reggie Nelson.

Reynolds has over a decade of NFL coaching experience, developing his craft in Denver, Baltimore and Carolina under such coaches as Wade Phillips, Mike Shanahan, Ted Marchibroda, George Seifert and John Fox.

Reynolds, 48, was hired by the Jaguars as the defensive backs coach in 2003 after spending four seasons (1999-2002) as a defensive assistant with the Panthers. He was in Baltimore for the first three seasons of the Ravens franchise (1996-98), serving as secondary coach. He began his coaching career as a defensive assistant in Denver, spending three seasons with the Broncos (1993-95).

During his career, Reynolds has worked with some of the top defensive backs in the NFL, including safeties Steve Atwater and Dennis Smith in Denver and Rod Woodson in Baltimore. In Carolina, he worked with then-defensive coordinator Jack Del Rio, helping with tape breakdown, game plan preparation and statistical tendencies. He also assisted with the Panthers' secondary.

Reynolds began his coaching career at

his alma mater, Indiana State, in 1982 as a graduate assistant. He was named the team's secondary coach in 1983, and in 1990 became assistant head coach and recruiting coordinator, in addition to serving as secondary coach. He coached two All-America players, including former NFL star Venice Glenn.

As a player at Indiana State (1978-81), Reynolds starred at strong safety and received two votes for the Heisman Trophy as a senior. His four-year career statistics included 225 tackles, 21 passes defensed, five fumble recoveries and five interceptions. In addition to his football accomplishments, Reynolds was president of the University Club and served as member of several groups, including the President's Committee on Ethnic Diversity, the Indiana Black Expo, the Charles T. Hyte University Center and the Minority Students Retention Program Committee. While in Denver, he was active in 100 Black Men of America, which emphasizes education and job train-

Reynolds was born June 24, 1959, in Pineville, La. He attended West Jefferson High School in Harvey, La., and was an All-America football player and two-time Most Valuable Player on the track team. He received a degree in business management from Indiana State in 1982 and a master's degree in political science from the school in 1990. Reynolds and his wife, Carla, reside in St. Augustine with their children.

COACHING BACKGROUND: Indiana State 1982-92, Denver Broncos 1993-95, Baltimore Ravens 1996-98, Carolina Panthers 1999-2002, Jacksonville Jaguars 2003-07





Mike Shula is in his first season as the Jaguars' quarterbacks coach. Shula has 18 years of coaching experience, 14 years in the NFL, and spent four seasons as head coach at Alabama.

Shula, who finished with a 26-23 mark in four seasons at Alabama, led the Crimson Tide to three consecutive bowl games including a 10-2 mark and invitation to the Cotton Bowl in 2005. Shula played a major role in the development of quarterback Brodie Croyle at Alabama. Croyle holds the school's career record for pass attempts, completions and yards. He set the school's single-season record with 2,499 passing yards in 2005 and was drafted by the Kansas City Chiefs in the third round of the 2006 draft.

Prior to becoming a head coach, Shula spent three seasons as quarterbacks coach for the Miami Dolphins from 2000-02 under Dave Wannstedt. It was Shula's second stint with Miami as he spent two seasons (1991-92) as a Dolphins coaching assistant. Quarterback Jay Fiedler compiled a 21-10 record as a starter during Shula's tenure as Miami's quarterback coach. Fiedler became just the second quarterback in team history to surpass the 3,000-yard passing mark in 2002. He finished with a 60.7 completion percentage, the highest by a Dolphin since 1995.

Shula served four seasons as offensive coordinator with the Tampa Bay Buccaneers from 1996-99 under head coach Tony Dungy. The Buccaneers qualified for the playoffs in two of Shula's four seasons and in 1999 won the NFC Central Division and reached the NFC Championship game.

Shula began his NFL coaching career as offensive assistant for the Buccaneers from 1988-89 and spent the 1990 season as quarterbacks coach. He also spent time as tight ends coach for the Chicago Bears under Wannstedt from 1993-95.

Shula was a three-year letterman (1984-86) at quarterback for Alabama and finished his career with a 32-15-1 record as a starter. He was a 12th-round pick of Tampa Bay in 1987 and remained on the roster for part of the 1987 season. He earned his bachelor's degree in labor relations in 1987. He is the son of former Miami Dolphins head coach Don Shula (1970-95), the winningest coach in NFL history, and brother of former Cincinnati Bengals head coach Dave Shula (1992-96).

Shula, 41, and his wife, Shari, have two daughters. Samantha and Brooke.

COACHING BACKGROUND: Miami Dolphins 1991-92, Chicago Bears 1993-95, Tampa Bay Buccaneers 1996-99, Miami Dolphins 2000-02, Alabama (head coach) 2003-06, Jacksonville Jaguars 2007



Tom Williams joined the Jaguars in 2007 as assistant special teams coach after spending the past 11 seasons as an assistant on the collegiate level. Williams previously served as co-defensive coordinator and linebackers coach at San Jose State from 2005-06.

While at San Jose State, Williams engineered a defense that saw its points allowed decrease by 21.8 points from 2004 to 2006. The Spartans gave up 20.8 points per game in 2006, the lowest since the 1990 season. The Spartans finished with a 9-4 mark and a win in the New Mexico Bowl. In his first season with San Jose State, three linebackers finished among the WAC's top-10 tacklers.

Among the players Williams coached was New Mexico Bowl Defensive Most Valuable Player Matt Castelo, a 2006 second team All-WAC selection. The Spartans' middle linebacker was third in the country in tackles per game in 2005 and second in 2006.

Prior to joining San Jose State, Williams spent three seasons at Stanford (2002-04).

He coached linebackers, served as the codefensive coordinator in 2002 and 2003 and was the associate head coach in 2004. Williams, a standout linebacker at Stanford, began his coaching career as a graduate assistant at Stanford in 1993 under Pro Football Hall of Fame coach Bill Walsh.

Williams, 37, spent three seasons (1996-98) at Hawaii including one season as defensive coordinator. At Hawaii, he was the youngest linebackers coach in 1996 and 1997 and one of the youngest defensive coordinators in 1998. Williams served as linebackers coach at the University of Washington from 1999-2001 and helped the Huskies to three consecutive bowl games including a win in the 2001 Rose Bowl.

Williams earned his master's degree from Stanford in university administration. He and his wife, Tonya, have two daughters, Grace and Ana. and a son. Tre.

COACHING BACKGROUND: Hawaii 1996-98, Washington 1999-2001, Stanford 2002-04, San Jose State 2005-06, Jacksonville Jaguars 2007

SCOUTS

CHARLES BAILEY DIRECTOR, PRO PERSONNEL



Charles Bailey brought 23 years of scouting and front office experience with him when he was named the Jaguars' director of pro personnel in 2003. Since his arrival, the team has signed several key unrestricted free agents during the offseason.

Bailey is responsible for overseeing the scouting and evaluation of all pro personnel, as well as advance scouting. He is also an integral part of the Jaguars draft along with James Harris, Jack Del Rio and Gene Smith. He spent 14 seasons with the Pittsburgh Steelers and New Orleans Saints.

Bailey was the Saints' assistant general manager from 1999 to 2001, and spent the 2002 season as the organization's director of community affairs/assistant director of government affairs. As the Saints' assistant general manager, Bailey was responsible for scouting and evaluating talent for the Saints around the NFL, as well as college scouting and other administrative duties. He also served as a member of the

executive board for the 2002 Super Bowl Host Committee in New Orleans.

Bailey was with the Steelers from 1989 to '99 and was an integral part of the club's Super Bowl XXX appearance after the 1995 season. In his 10 years with the Steelers, he served three years in college scouting and seven years as the club's pro personnel coordinator. Bailey joined the Steelers following eight years of scouting with National Football Scouting, Inc. (1981-88).

A native of Winston-Salem, N.C., Bailey North attended Carolina Central University, where he was a scholarship student-athlete from 1969 to '73. After graduation, he earned his master's degree from North Carolina A&T. Bailey was inducted into the North Carolina Central University Hall of Fame in October 2005. He and his wife, Carolyn, have three children, daughters Kahmil in law school and Aundrea a senior at Emory University, and a son, Charles a senior in high school.

GENE SMITH DIRECTOR, COLLEGE SCOUTING



After six years as a Jaguars college scout, Gene Smith was promoted to director of college scouting in 2000, and he has guided the team's NFL draft for the last seven years. His responsibilities include the scouting and evaluation of hundreds of college players on an annual basis, as well as directing a staff of eight college scouts. Smith also has some additional pro personnel responsibilities, including the evaluation of selected unrestricted free agents.

Smith is one of 15 staff members who joined the franchise in 1994. He has been a part of building Jaguars teams that have made nine playoff game appearances, including two AFC Championship games.

Smith was previously the team's college scout responsible for the southeast

United States. He joined the Jaguars on May 1, 1994 and was originally the team's scouting representative for the northeast with the BLESTO scouting combine, which he joined in February 1994. He was the southeast regional scout for BLESTO in 1995 before becoming solely the southeast regional scout for the Jaguars. Smith had previously been an assistant coach at the college level for eight years. He worked at Edinboro University from 1989 to '94, serving as an assistant coach, recruiting coordinator, and strength and conditioning coordinator. From 1986 to '88 Smith worked at Ohio University, where he began his college coaching career as a graduate assistant and later served as an assistant coach.

Smith graduated from Heidelberg College, serving as captain of the football team while playing as a defensive lineman. He graduated in 1986 with a degree in education and in 1987 received his master's degree with emphasis in athletic administration from Ohio University.

He also served as a captain of the Monroeville (Ohio) High School football team, under head coach Steve Ringholz.

Born December 31, 1963, Smith is a native of Monroeville, Ohio. He and his wife, Debbie, have two daughters, Alana and Carlie. They live in Fleming Island.

LOUIS CLARK ASSISTANT DIRECTOR. PRO PERSONNEL



Louis Clark was promoted to assistant director, pro personnel on May 13, 2003, after serving as a college scout for the Jaguars since 1997. A former wide receiver for the Seattle Seahawks and Green Bay Packers, Clark assists Charles Bailey in the scouting and evaluation of pro personnel. He handles the advance scouting, and also assists in college player evaluation.

Clark attended Mississippi State, where he played wide receiver from 1983 to '86. He graduated with a degree in

educational psychology in 1994. Clark was selected in the 10th round of the 1987 college draft by the Seahawks. He played six seasons in Seattle. In 1993, . Clark signed with Green Bay as an unrestricted free agent and spent his final season with the Packers.

Following his playing career, he spent four years in private business. Clark was born July 3, 1964 in Tupelo, Miss. He and his wife, Carla, have a son, Antonio, and a daughter, Antonece. They live in Jacksonville.

ARRY WRIGHT ASSISTANT DIRECTOR. PRO PERSONNEL



Larry Wright Jr. joined the Jaguars on February 1, 2003. As assistant director, pro personnel, Wright assists in scouting college players, evaluating players in NFL Europa, the Arena League and the Canadian Football League, scouting NFL restricted and unrestricted free agents and evaluating players on other teams' rosters, as well as assisting in advanced scouting of Jaguars' opponents.

Wright was the head coach at Ringgold (La.) High School in 2001 and '02, and previously was a graduate assistant at Grambling, a scouting intern with the Baltimore Ravens, and a volunteer strength and conditioning coach for the Grambling basketball team.

He earned a degree in sociology at Louisiana Tech, where he was a three-year letterman and team captain, and received a master's degree in sports administration at Grambling. He and his wife, Vincincia, have two daughters, Victoria and Lauryn. They live in Jacksonville.

TERRY McDONOUGH EXECUTIVE SCOUT, EAST REGION



Terry McDonough was named a Jaguars executive scout on May 13, 2003. He scouts the top collegiate players throughout the region. Additionally, McDonough does crosschecks, attends all major all-star practices and selective spring player workouts of the top drafteligible players. He also has some additional pro personnel responsibilities.

McDonough ioined the Jaquars from the Baltimore Ravens, for whom he scouted the eastern half of the country for the previous three years as the Ravens' eastern college supervisor. He also helped evaluate free agent prospects for the pro personnel department during the free agency period, working with James Harris.

A Boston native, McDonough began his NFL scouting career with an internship with the San Francisco 49ers in 1989. Following his graduation Massachusetts with a sports management degree, he was named player personnel director of the Barcelona Dragons of the World League in 1990. While with the Dragons (1990-92), McDonough handled a variety of personnel assignments, serving as West Coast scout for the league and helping each team prepare for the WFL drafts. McDonough toured both NFL and CFL training camps to grade potential WFL players. The Barcelona team finished with a 9-3 record, losing the league title to London in the World Bowl. The following season. the Dragons captured the European title.

In 1992, McDonough was hired by the Cleveland Browns as the southeast area scout, and he moved to Baltimore with the franchise in 1996.

At Hingham (Mass.) High School, McDonough was All-Conference as a running back in football as well as in baseball, and he also lettered in basketball. He transferred to Bridgton Academy, where a serious knee injury that required reconstructive surgery ended his playing career. McDonough has three children, Patrick, Caroline, and Brendan, and lives in Raleigh, N.C.

TIM MINGEY EXECUTIVE SCOUT, SOUTHEAST REGIÓN



Tim Mingey has been with the Jaguars since 1994, serving as a college scout for nine years before being named executive scout in 2003. He has the responsibility of scouting the southeast region of the United States. Additionally, Mingey does selective crosschecks and attends all major all-star practices and spring player workouts of the top draft-eligible players. He also coordinates the post-draft college free agency process and has some additional pro personnel responsibilities.

Mingey is one of 15 staff members who joined the franchise in 1994. Before joining the Jaguars, Mingey spent 11 years as a college assistant coach and then 10 years as a recruiting coordinator. His college coaching career began in 1973 as

defensive coordinator/ inside linebackers coach at St. Joseph College (Ind.), where he had been a three-year varsity letterman as a defensive back. He was a graduate assistant at Western Michigan from 1974 to '75, then served as defensive coordinator at Loyola Academy in 1976 before returning to Western Michigan as an assistant coach from 1977 to '81. In 1982. Mingey was coach of the secondary at East Carolina, and in 1983 he coached at Miami (Ohio) University as defensive coordinator/inside linebackers coach.

In 1984, he was named the recruiting coordinator at the United States Military Academy, He served there until 1987, and then spent 1988 to '90 as recruiting coordinator at Tennessee. In 1991, Mingey

returned for three more years at the U.S. Military Academy before joining the Jaguars.

Mingey received a bachelor of science degree in physical education from St. Joseph College in 1972 and a master of arts in physical education in 1976 from Western Michigan. Mingey was born January 1, 1950 in Chicago.

ART PERKINS EXECUTIVE SCOUT, WEST REGION



Art Perkins is in his fifth season with the Jaguars, joining as their west coast regional scout on May 13, 2003. He begins his first season as an executive scout of the west region, scouting the top collegiate players throughout the region. The previous six years were spent as a regional scout with the Baltimore Ravens, Perkins' experience as a professional football player, coach, and administrator spans more than 30 years. He also has some additional pro personnel responsibilities.

A fourth-round draft choice of the Los Angeles Rams in 1962, Perkins was named to the All-Rookie team as a running back. His playing career lasted nine years as a running back for the Rams (1962-64) and in the CFL with the Winnipeg Blue Bombers from 1964 to '66 and Edmonton Eskimos from 1967 to '70.

Perkins landed his first coaching job in 1972 as offensive coordinator for the semipro L.A. Mustangs. He directed the Mustangs' offense before joining Compton (Calif.) College, where he spent

24 years. Perkins started out as an offensive coach (1974-77) before being promoted to director of cooperative education. In that position (1977-79), he coordinated a program between upper level management of large American companies and college students to provide the students with practical experience and training that would enhance their employment opportunities after graduation.

Beginning in 1979, Perkins served as a physical education professor and head football coach at Compton College, He also held the title of athletic director from 1979 to '89. Perkins served as a personnel scout for the New York Jets (1994-96) before joining the Ravens in 1997. With both the Jets and Ravens, he worked closely with James Harris. He received a master's degree from Pepperdine University and also attended California State University at Dominguez Hills and North Texas State. He and his wife, Elise, have a son, Jacque. They live in Los Angeles.

ANDY DENGLER REGIONAL SCOUT. MIDWEST



Andy Dengler has been a Jaguars college scout since 1998. Since 2003, he has been responsible for scouting the midwest United States. Dengler joined the Jaguars from the National Football Scouting combine, where he was an area scout in the northeast and mid-Atlantic regions the previous four years. He has some additional pro personnel responsibilities as well.

Previously, he was an assistant head coach, offensive line coach and defensive backfield coach at St. Joseph's (Ind.)

College (1992-95); offensive coordinator, interim head coach and offensive line coach at Tiffin University (1990-92); a graduate assistant at Bowling Green (1988-90); and an assistant high school coach in Circleville, Ohio.

He received a degree in history at Heidelberg College and a master's in secondary education at Bowling Green. He was born Sept. 9, 1963 in Berea, Ohio. He and his wife, April, live in Circleville, Ohio, with their daughters Emily and Abigail.

CHRIS DRIGGERS REGIONAL SCOUT, SOUTHWEST



Chris Driggers is in his tenth year in scouting and 13th year overall with the Jaguars. He has been a college scout for eight years following two years as a scouting assistant and three years in football operations. He scouts the southwest United States for the Jaguars and has some additional pro personnel responsibilities.

Originally hired in October, 1994, Driggers worked his way up to salary cap administrator, assisting in preparing player contract proposals, salary cap administration and negotiating player contracts. He became a scouting assistant in 1998, assisting in the evaluation of free agents and college and pro players. He is one of 15 staff members who joined the franchise in 1994.

Driggers, a native of Jacksonville, graduated from the University of Alabama with a degree in finance. He and his wife, Alyson, have three sons, Thomas, Travis and Tyler.

KADAR HAMILTON REGIONAL SCOUT, NORTHEAST



Kadar Hamilton was hired on June 21, 2004, as the southeast area scout for the BLESTO scouting organization. He starts his first season as the northeast regional scout, evaluating players from Maine down to North Carolina. A former strong safety and special teams player, Hamilton attended training camps with the St. Louis Rams and New England Patriots. His NFL Experience also includes a stint with the NFL Europe League's Barcelona

Dragons.

Following his pro playing career, he spent four years in the private sector. Kadar's father, Ray, is the Jaguars defensive line coach. Hamilton earned a bachelor's degree in economics from Stanford University in 1998. He and his wife, Adrea, live in Atlanta. They have two sons, Xander (6 years old) and Kaden (1 year old).

MARTY MILLER REGIONAL SCOUT, WEST COAST



Marty Miller is in his sixth season with the Jaguars, joining the organization on February 21, 2002. He begins his first season as the West Coast regional scout for the Jaguars. As well as covering the West Coast, he has some additional pro personnel responsibilities scouting select free agents on NFL rosters. The previous four seasons, he worked the northeast United States as a regional scout. His ini-

tial season in Jacksonville, he worked as the team's scouting assistant. In that capacity he assisted the pro scouting department, evaluating players in the NFLEL, the CFL, the Arena League and doing some advance scouting of NFL teams and their practice squads.

Miller previously worked as coordinator of football administration for the Los Angeles Xtreme of the XFL. He has also

worked as a part-time staff assistant for the San Diego Chargers and the Kansas City Chiefs. He is the son of Les Miller, a longtime NFL personnel director. A graduate of Pacific Christian College, Miller was born on February 28, 1969. He and his wife, Kerinda, live in Boise, Idaho with daughter, Channing and son, Gannon.

CHRIS PRESCOTT COLLEGE/PRO SCOUT



Chris Prescott was promoted to college/pro scout on May 18, 2007 after serving as a scouting assistant for the previous three seasons. He assists in the day-to-day operations of the scouting department. He is responsible for the evaluation of assigned college players. He is also responsible for nine NFL teams including the evaluation of unrestricted NFL free agents and players in the NFL Europa. Canadian Football League and Arena League. He also works with and hosts draft-eligible players' visits in the spring.

Prescott played safety for four years at Western New England (Springfield, Mass.), where he received a degree in sports management, A native of Bridgeport, Conn., he interned for the Bridgeport Bluefish minorleague baseball team (1999) and for Madison Square Garden (2000), where he worked for the Hartford Wolfpack (New York Rangers minor-league hockey affiliate) and the New England Seawolves (Arena League). Prescott was born October 28, 1979. He is single and lives in Jacksonville.

JASON DESJARLAIS BLESTO SCOUT



Jason DesJarlais joined the Jaguars as their BLESTO scout for the southeast area on May 18, 2007. Prior to joining the Jaguars, DesJarlais was the special teams coordinator/defensive assistant at Yale University. While at Yale, Jason served as an intern for scouting during the Jaguars 2006 Training Camp. He was the special teams/recruiting coordinator and secondary coach at Jacksonville University (2005-06) under head coach Steve Gilbert.

His college football experience includes stints at the University of San Diego (2002-05, 1999-00), Bates College (Lewiston, ME) (2000-02), Humboldt State University (1997-99), and the University of Montana (Western) (1996-97). In college, Jason twice earned All-American honors (1994-95). He was also named Defensive MVP of the National All-Star Game (1996). He holds both a B.S., in education and a masters in science. DesJarlais and his wife Dana live in Jacksonville.

MIKE PERKINS VIDEO DIRECTOR



Mike Perkins is the Jaguars' video director, and his primary responsibilities include compiling and editing all game and practice video for coaches' analysis, cataloging NFL game video and producing "cut-ups." He also manages all video equipment and design of the Jaguars' video department, including implementing the team's state-ofPerkins was hired by the Jaguars on May 12, 1994 after serving as video coordinator for three years at Syracuse University. Prior to that, he served with the Tampa Bay Buccaneers as assistant video director from 1987 to '90. Perkins was born May 24, 1967 in Tuscaloosa, Ala. Perkins and his wife, Jennifer, and son Tyler live in Jacksonville.

DREW HAMPTON EQUIPMENT MANAGER



Drew Hampton was named equipment manager on July 2, 1998 after serving one year as assistant equipment manager. His responsibilities include ordering, issuing and maintaining all uniforms and footwear, players' protective equipment, coaches' and support staff apparel, as well as ordering and maintaining all field equipment and supervising its transport for home and away games.

In 2004, Hampton and his staff (Jim Sorenson and Matt Douglas) were named the National Football League's "Equipment Manager of the Year" by vote of his peers, and was presented the

Whitey Zimmerman Award.

Before coming to Jacksonville, Hampton had worked in the New York Jets' equipment room on a part-time and full-time basis since he was 13 years old. His father, Bill Hampton, was the Jets' equipment manager for 39 years until retiring in 2001 (he moved to Florida and now assists his son on game days). Drew's brother, Clay, is the senior director of football operations for the Jets. Hampton was born July 29, 1966 in Long Island, N.Y. He and his wife, Janine, have three daughters: Paige, Peyton and Haley.

MIKE RYAN HEAD ATHLETIC TRAINER/ PHYSICAL THERAPIST



Michael Ryan has been the Jaguars' head athletic trainer since June 1, 1994, after serving as assistant athletic trainer/physical therapist for the New York Giants for six seasons starting in April 1988. His NFL career started by working as an athletic training intern with the Giants during preseason training camps from 1984 to '86.

This is his 20th season in the NFL and Ryan is one of 15 staff members who joined the franchise in 1994.

In 2003, Ryan and his staff won the prestigious Ed Block Courage Award's NFL Athletic Training Staff of the Year.

Ryan is President of the Professional Football Athletic Trainers' Society Research and Education Foundation and the author of numerous sports medicine articles. Ryan is a member of the National Football League Foot & Ankle Committee. He has lectured on various sports medicine and athletic performance topics

throughout the United States and in Mexico and Europe. Michael serves as the Heat Illness and Fitness Advisor for the Jacksonville Fire & Rescue Unit.

Ryan attended Central Connecticut State University, where he received a bachelor's degree in athletic training in 1985. He was a scholar-athlete in cross country and a miler in indoor and outdoor track. He also earned a degree in physical therapy from the University of Connecticut in 1988.

Ryan is the founder of the Sports Medicine Leaders for Tomorrow Foundation to support and mentor teenagers interested in careers in the sports medicine profession.

An avid fitness enthusiast, Ryan has participated in countless unique races and triathlons, including Ironman Triathlons in Hawaii (1994), New Zealand (1996), Canary Island (1998), Brazil (2000) and Idaho (2004), the Escape from

Alcatraz Triathlon, and the 2002 World Championship Duathlon, in which he finished 14th in his age group. Other races include the famous Running with the Bulls in Pamplona, Spain, the Race Up the Empire State Building in New York and the Boston Marathon. Ryan was born February 5, 1963 in Framingham, Mass. He and his wife, Samantha, live in Ponte Vedra Beach.

DEVIN BONIK ASSISTANT TO HEAD COACH



Devin Bonik joined the Jaguars on April 10, 2003. He works closely with Jaguars Head Coach Jack Del Rio on all operational aspects of the football team. Bonik is involved in a number of areas including personnel evaluation, coaching staff decisions and coordination of all schedules for mini-camps, training camp and the regular season, as well as the calendar for the entire year. He also works with the assistant coaches in providing statistical analysis and compiling the scouting reports for upcoming opponents.

Bonik came to the Jaguars from Forever Sports Inc., a company he founded in 1987 that operates residential youth football camps featuring instruction from NFL players and college coaches. In 14 years, more than 25,000 youth attended football camps held in 14 NFL cities. Bonik was a graduate assistant coach at Oklahoma State in 1985 and '86, after serving as an administrative assistant at Conoco Oil from 1982 to '84. He received a degree in business administration in 1982 from Oklahoma State, where he played outside linebacker under Jimmy Johnson. Bonik was born May 16, 1961 in Corning, N.Y. He is single and lives in Jacksonville.

DR. CARLOS TANDRON HEAD TEAM PHYSICIAN



Dr. Carlos Tandron is in his seventh season as the Jaguars' head team physician after serving as the Jaguars' associate orthopaedic surgeon from 1995 to 2000. He is responsible for all orthopaedic matters dealing with injuries to joints and muscles, as well as surgical procedures.

Dr. Tandron is a graduate of Georgia Tech University and Emory Medical School in Atlanta, and he did his internship and residency at Emory University Affiliated Hospitals. He maintains a private practice at Jacksonville Orthopaedic Institute and is a member of the active staff at Baptist Medical Center. He is a member of the NFL Team Physician Society, the American Board Orthopaedic Surgeons and American Medical Association. Dr. Tandron is a physician for Jacksonville University, Florida Community College-Jacksonville and Bishop Kenny High School. Dr. Tandron was born July 3, 1958 in Santa Clara, Cuba. He and his wife, Jenny, have two sons, Carlos and Max, and two daughters, Alexia and Marissa.

DR. DAVID MURRAY



Dr. David Murray is in his 13th season as the team's chief medical officer. He is responsible for all matters dealing with illnesses and non-orthopaedic injuries for the players, coaching and administrative staffs.

Dr. Murray is a graduate of Yale University and the West Virginia University School of Medicine. He did his internship and residency in internal medicine at Shands Jacksonville, and is board certified in internal medicine, sports medicine and geriatrics. A director of Emergency Resources Group, Dr. Murray actively practices emergency medicine at its six hospitals in northeast Florida. Sports medicine has long been an inter-

est of Dr. Murray. He was involved with the Jacksonville Tea Men of the North American Soccer League (1980 to '81) and the Jacksonville Bulls of the USFL (1984 to '86). Presently a member of the Jacksonville Sports Medicine program, he is involved in the pre-participation screening of public school athletes in the area, as well as college athletes at Jacksonville University University of North Florida.

Born July 7, 1947 in Spencer W. Va., Dr. Murray and his wife, Cynthia are active in the preservation of the historic San Marco section of Jacksonville. They are the parents of a son, David, and a daughter, Lida.

DR. ANDY RUFFETT TEAM NEUROPSYCHOLOGIST




Dr. Andy Ruffett received his Bachelor's degree from Dartmouth College in 1974 (magna cum laude) and received his Ph.D in Clinical Psychology from Purdue University in 1980. Since completing his internship training at the Indiana University Medical Center, he has worked as a clinical psychologist and neuropsychologist in a variety of inpatient and outpatient settings.

He has been in full-time private practice in Jacksonville since 1988, specializing in adult neuropsychological assessment.

Dr. Ruffett has been married for 33 years to his wife, Susan, who is a reading coach for teachers in the Duval County School System. He and his wife have two children, Katharine and Michael.












JAGUARS Fan.

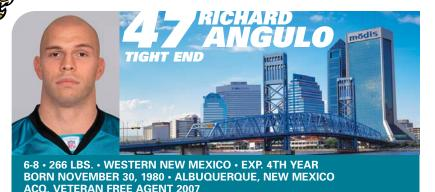
BUD MAN.



This is the farous Budweiser been his is me rewer which cost, by any of chu ood Aging prescusive exclusive with von min and a drink willty you will fine THE WORLD KING OF Brewed by our original a Beer Bier · Cerve

RESPONSIBILITY MATTERS
©2007 Anheuser-Busch, Inc., Budweiser® Beer, St. Louis, MO





GAMES PLAYED/STARTED: 2003 (6/0), 2004 (IR), 2005 (2/0), 2006 (0/0)

NFL TOTALS: 8 games, 0 starts

POSTSEASON TOTALS: 0 games, 0 starts

TRANSACTIONS: Originally drafted by St. Louis in the seventh round (254th overall) of the 2003 draft ... Waived by St. Louis 11/24/03 ... Claimed by Minnesota 11/25/03 ... Waived by Minnesota 9/2/06 ... Signed to Chicago practice squad on 11/28/06 ... Signed as a veteran free agent 5/21/07.

PRO: Physical blocker who will add depth at tight end ... Has played in eight career games, two with Minnesota in 2005 and six with St. Louis in 2003 ... Has one career reception for 11 yards ... Only Western New Mexico player currently in the NFL ... Originally a seventh round pick by St. Louis in 2003 draft ...

2006: Did not play, but signed to Chicago Bears' practice squad Nov. 28 ...

2005: Saw action in final two games for Minnesota and made first career reception, an 11-yard catch at Baltimore on Dec. 25 ... Had one special teams tackle on Jan. 1 vs. Chicago ... Spent first nine weeks on Vikings practice squad before

moving to active roster on Nov. 15 ... Inactive for first five games on active roster.

COLLEGE: Started 15 of 17 career games ... Recorded 12 career touchdowns and 52 receptions ... As a senior, he was named Little All-America third-team choice by The NFL Draft Report and honorable mention All-America honoree by the Independent Football Alliance ... Majored in occupational therapy.

PERSONAL: Single ... Resides in Albuquerque, N.M. ... Attended Sandia High (New Mexico) ... Lettered in football and basketball ... Full name: Richard Angulo.

RICHARL) ANGULO	'S REG	ULAR SE	ASON ST	ATISTIC	: S	
RECEIVING	GP/GS	NO	YDS	AVG	LG	TD	
2003 St. Louis	6/ 0	0	0	0.0	0	0	
2004 Minnesota	Injured	d reserve	(knee)				
2005 Minnesota	2/ 0	1	11	11.0	11	0	
NFL totals: 3 years	8/ 0	1	11	11.0	11	0	



6-5 • 325 LBS. • WASHINGTON • EXP. 3RD YEAR BORN APRIL 21, 1982 • SAN DIEGO, CALIFORNIA ACQ. 2ND ROUND OF 2005 DRAFT

GAMES PLAYED/STARTED: 2005 (13/12, 1/1), 2006 (15/15)

NFL TOTALS: 28 games, 27 starts

POSTSEASON TOTALS: 1 game, 1 start

TRANSACTIONS: Originally drafted in the second round (52nd overall) of the 2005 draft.

PRO: Tall, physical tackle who has started 27 games at left tackle in his first two seasons ... Jaguars have rushed for 100-plus yards in 20 of those starts ... Part of offensive line that helped Jaguars set a singleseason franchise record for rushing yards (2,541) and single-game record for rushing yards (375, vs. Ind.) in 2006 ... Started final 12 games of the 2005 season as a rookie ... Is one of just six offensive linemen in Jaguars history to start 12 or more games as a rookie ... Was team's second round pick in the 2005 NFL draft ... Teammate of wide receiver Reggie Williams at Washington ... Only allowed two sacks in his final two collegiate sea-

2006: Started career-high 15 games at left tackle ... Was inactive against Houston on Nov. 12, ending a streak of 20 consecutive starts ... Jaguars set a single-season franchise record for rushing yards with 2,541 as they averaged 158.8 yards per game ... Helped pave the way for a franchise record 5.0-yard rushing average ... As a unit, the Jaguars allowed only 30 sacks ... Part of an offensive line that led Jaguars to a franchise-record 375 rushing yards against Indianapolis on Dec. 10, one of two 200-yard rushing games. Jaguars surpassed the previous high of 244 rushing yards on Dec. 3, 2000 against Cleveland.

COLLEGE: Only allowed three sacks in final two seasons ... Started at both right and left tackle after moving to defensive tackle as a redshirt freshman ... Graduated with a degree in criminal justice.

PERSONAL: Single ... Lives in Spring Valley, Calif. ... Attended Mount Miguel (Spring Valley, Calif.) High ... Recorded 120 tackles and nine sacks at DL as a senior ... Member of the San Diego Union-Tribune's All-Academic first-team ... Named All-League and All-CIF in 1998 and 1999 ... Voted the conference's Defensive MVP ... Also lettered in basketball ... Sister, Ijlal, plays basketball at San Diego State and brother, Ahmad, plays football at Texas Southern ... Participates in a variety of community outreach activities ... Supports and attends team sponsored events ... Spent time at a local YMCA where he along with other teammates helped pass out sporting goods equipment to the youth ... Attended the annual Food Drive Kickoff event ... Joined teammates by making a contribution toward Thanksgiving and holiday outreach events ... Full name: Khalif Ehmad Barnes.









6-7 • 350 LBS. • VALDOSTA STATE • EXP. 2ND YEAR BORN OCTOBER 23, 1981 • SHREVEPORT, LOUISIANA ACQ. ROOKIE FREE AGENT 2006

GAMES PLAYED/STARTED: 2006 (4/0)

NFL TOTALS: 4 games, 0 starts

POSTSEASON TOTALS: 0 games, 0 starts

TRANSACTIONS: Signed as an undrafted free agent on 4/30/06.

PRO: Massive offensive tackle with great upside ... One of only three undrafted free agents to make the 2006 opening day roster along with Montell Owens and Tony McDaniel ...

2006: Played in four games mainly on special teams ... Had one kickoff for eight yards at Houston on Oct. 22.

COLLEGE: Spent final two seasons at Valdosta State after beginning career at Tyler Junior College ... Earned honorable

mention All-America and first-team All-conference as a senior.

PERSONAL: Single ... Lives in Shreveport, La. ... Attended Northwood High in Shreveport ... Active participant of the Jaguars Rookie Club that included community visits to local children's hospital, elementary schools, feeding the homeless, youth football camps, local high school football practices and a variety of other outreach activities ... Full name: Richard Bernard Collier.

THE TEMPERATURE GAUGE

	WAF	RMEST GAMES		
TEMPERATURE	DATE	OPPONENT	W/L	SCORE
88	Sept. 6, 1998	at Chicago	W	24-23
88	Sept. 20, 1998	at Tennessee	W	27-22
87	Sept. 8, 1996	vs. Houston	L	27-34
87	Sept. 29, 2002	vs. N.Y. Jets	W	28-3
87	Oct. 6, 2002	vs. Philadelphia	W	28-25
86	Sept. 14, 2003	vs. Buffalo	L	17-38
85	Sept. 7, 1997	vs. N.Y. Giants	W	40-13
85	Sept. 8, 2002	vs. Indianapolis	L	25-28

COLDEST GAMES

TEMPERATURE	DATE	OPPONENT	W/L	SCORE
9	Dec. 17, 2000	at Cincinnati	L	14-17
12	Dec. 19, 2004	at Green Bay	W	28-25
23	Dec. 23, 2000	at New York Giants	L	25-28
24	Jan. 7, 2006 *	at New England	L	3-28
25	Dec. 14, 2003	at New England	L	13-27
26	Jan. 10, 1999 *	at New York Jets	L	24-34
27	Jan. 12, 1997 *	at New England	L	6-20
28	Dec. 4, 2005	at Cleveland	W	20-14
* Playoff game	9			





6-4 • 313 LBS. • SE MISSOURI STATE • EXP. 3RD YEAR BORN SEPTEMBER 2, 1982 • ST. LOUIS, MISSOURI ACQ. ROOKIE FREE AGENT 2005

GAMES PLAYED/STARTED: 2005 (4/0, 1/0), 2006 (IR)

NFL TOTALS: 4 games, 0 starts

POSTSEASON TOTALS: 1 game, 0 starts

TRANSACTIONS: Signed as an undrafted rookie free agent on 4/24/05.

PRO: Adds depth along the offensive line and has ability to play multiple positions ... Played in four games as a rookie in 2005 and missed entire 2006 season after being placed on injured reserve ... Joined Derrick Wimbush as the only two undrafted rookies to make the opening day roster in 2005 ... Is one of just 18 players in Jaguars history to make opening day roster as an undrafted rookie ...

2006: Missed the entire season after being placed on injured reserve on Sept. 2 ... Broke and dislocated finger in training camp and missed all of the preseason after undergoing surgery.

COLLEGE: Four-year starting offensive

tackle who was All-Conference four consecutive seasons ... Finished career with 46 consecutive starts ... Majored in sports management.

PERSONAL: Married (Lynn) ... Lives in St. Louis, Mo. ... Three-time All-District and All-Conference at Marquette High in St. Louis ... First member of the 1,000-pound weight lifting club ... Took classes toward his bachelor's degree at North Florida in the 2006 offseason ... Actively supports teammates' community efforts ... Frequent visitor of Clara White Mission and Wolfson Children's Hospital ... Full name: Daniel Paul Connolly.

UNDRAFTED ROOKIES ON OPENING DAY ROSTERS

YEAR	PLAYER
1995	TE Gordon Laro
1996	CB Rashid Gayle
1997	CB Kevin Devine, DE Jabbar Threats
1998	None
1999	FB Stacey Mack
2000	None
2001	RB Elvis Joseph, WR Randal Williams, FB Patrick Washington
2002	None
2003	PK Seth Marler, WR Cortez Hankton, DT Matt Leonard
2004	TE Brian Jones, CB David Richardson
2005	G Dan Connolly, RB/KR Derrick Wimbush
2006	OT Richard Collier, DE Tony McDaniel, RB Montell Owens



GAMES PLAYED/STARTED: 2004 (IR), 2005 (IR), 2006 (13/0)

NFL TOTALS: 13 games, 0 starts

POSTSEASON TOTALS: 0 games, 0 starts

ACQ. 3RD ROUND OF 2004 DRAFT

TRANSACTIONS: Originally drafted in the third round (86th overall) of the 2004 draft.

PRO: Versatile player who has ability to play both linebacker and defensive end ... Excelled on special teams in 2006 and played as a reserve pass rusher ... Spent first two seasons on injured reserve ... Returned for the 2006 season and saw action in 13 games ... Selected by teammates as Ed Block Courage Award Winner in 2006 ... First Jacksonville player ever drafted from Nevada-Reno ...

2006: Played in 13 games and totaled three solo tackles ... Added eight special teams tackles ... Recorded one tackle on Oct. 8 against the New York Jets and recovered blocked punt at Jets' eightyard line ... Saw extensive action on defense at Philadelphia on Oct. 29 and Dec. 3 at Miami ... Blocked a punt vs. Indianapolis on Dec. 10 that was recovered by the Jaguars.

COLLEGE: Started all 42 games in his career and finished with 29.5 sacks ...

Twice named the team's Outstanding Defensive Player ... All-Western Athletic Conference first-team and Defensive Player of the Year by The NFL Draft Report as a senior ... Majored in human development and family counseling.

PERSONAL: Single ... Lives in San Diego, Calif. ... Attended Murrieta (Calif.) High ... Lettered twice in football and basketball ... Earned All-League honors and All-County honorable mention in basketball and second-team All-League, team MVP, and team Defensive Player of the Year in football ... In 1998, both football and basketball teams won league championships and the basketball team repeated the feat in 1999 ... Enjoys reading books to elementary students ... Supports charitable efforts of his teammates ... Full name: Jorge Cordova (pronounced HOR-hay).

JORGE CORDOVA'S REGULAR SEASON STATISTICS

TACKLES	GP/GS	TKL	SOLO	ASST	ST	SACKS	FF	FR
2004 Jacksonville	Injur	ed Res	erve (kn	ee)				
2005 Jacksonville	Injur	ed Res	erve (kn	ee)				
2006 Jacksonville	13/ 0	3	3	0	8	0.0	0	0
NFL totals: 3 years	13/ 0	3	3	0	8	0.0	0	0

ADDITIONAL STATISTICS: Recovered blocked punt vs. New York Jets on 10/8/06, blocked punt vs. Indianapolis on 12/10/06.







5-9 • 188 LBS. • SOUTH CAROLINA • EXP. 11TH YEAR BORN APRIL 11, 1975 • MIAMI, FLORIDA ACQ. VETERAN FREE AGENT 2005

GAMES PLAYED/STARTED: 1997 (6/0), 1998 (16/12), 1999 (16/9), 2000 (15/0), 2001 (16/2, 1/0), 2002 (16/16), 2003 (13/13, 4/1), 2004 (16/5), 2005 (16/5, 1/1), 2006 (10/4)

NFL TOTALS: 140 games, 66 starts

JAGUARS TOTALS: 26 games, 9 starts

POSTSEASON TOTALS: 6 games, 2 starts

TRANSACTIONS: Originally signed by Chicago as a rookie free agent 4/25/97 ... Waived by Chicago 8/27/00 ... Signed by Atlanta off waivers 8/28/00 ... Signed by Miami as an unrestricted free agent 3/15/01 ... Signed by Carolina as an unrestricted free agent 3/19/02 ... Signed by Giants as a free agent 3/18/04 ... Waived by Giants 2/22/05 ... Signed as a veteran free agent 3/8/05.

PRO: Veteran corner who has thrived in the starting nickel role with the Jaguars the last two seasons ... Has started 66 of 140 games in his 10-year career, including nine starts in 26 games with the Jaguars ... Career totals include 468 tackles (338 solo), 11 interceptions, 5.5 sacks, three forced fumbles and five fumble recoveries ... Had a career-high four interceptions in 2005 as a member of the Jaguars ... Played in Super Bowl XXXVIII as a member of the Carolina Panthers ... Has played with Chicago, Atlanta, Miami, Carolina, and New York Giants before

signing with Jacksonville on March 8, 2005 ...

2006: Played in 10 games with four starts when team opened in the nickel package ... Missed six games in the middle of the season with a groin injury ... Finished with 42 tackles and one interception ... Registered a team-high seven tackles (five solo) and one interception on Oct. 8 vs. the New York Jets. Interception of the Jets' Chad Pennington led to a Jaguars touchdown ... Missed first game as a Jaguar on Oct. 22 at Houston, ending a

HARD TO GET ON THE BOARD VS. THE JAGUARS

In 2006, the Jaguars defense allowed only 232 offensive points in 16 games (14.5 avg.), which ranked fourth in the NFL. The club ranks third in the NFL from 2003-06 by allowing only 16.1 points per game. Here are the top five teams in the NFL in 2006 for offensive points allowed:

2006 OFFENSIVE POINTS ALLOWED

RK	TEAM	RUSH TD	PASS TD	FG	TOTAL
1.	Baltimore Ravens	5	16	17	199
2.	New England Patriots	11	10	22	214
3.	Chicago Bears	7	18	18	288
4.	Jacksonville Jaguars	14	12	17	232
5.	Miami Dolphins	7	22	22	269



streak of 37 straight games played dating back to 2003 ... Led secondary with seven tackles (six solo) vs. Indianapolis on Dec. 10 ... Totaled season-high nine tackles (six solo) on Dec. 24 vs. New England ...

COLLEGE: Four-year letterman at South Carolina ... Finished career with 203 tackles and five interceptions ... Majored in retail.

PERSONAL: Married (Carmen) with daughters Zahria Sanoe and Zoe Milan ... Lives in Charlotte, N.C. ... An All-County running back and named team's Most Valuable Offensive Player as a senior at Miami Beach High after rushing for 739 yards and 11 touchdowns ... A Habitat for Humanity supporter, Cousin has also worked on several fundraisers for the Cystic Fibrosis Association and has talked to students about the importance of hard work and education ... Served a coaching internship with West Charlotte High during the 2003 offseason and donated 10 tickets to student-athletes ... Actively supports the charitable efforts of his teammates ... Participates in a variety of community outreach activities including visits to children's hospital and elementary and middle schools where he delivered motivational talks to encourage students ... Supports and attends team sponsored events including Operation Blessing and Jaguars Taste of the NFL dinner ... Supports programs of the Jacksonville Jaguars Foundation including Playbooks reading initiative and Straight Talk anti-teen pregnancy program ... Supports local military ... Recipient of the 2005 Jaguars/Blue Cross Blue Shield of Florida Community Champion Award ... Supported Duval County initiative promoting bicycle helmet safety ... Full name: Terry Sean Cousin.

TERRY CO	DUSIN'S	REGU	JLAR SE	ASON :	37.1	TISTICS		
TACKLES	GP/GS	TKL	SOLO	ASST	ST	SACKS	FF	FR
1997 Chicago	6/ 0	3	2	1	4	0.0	0	0
1998 Chicago	16/12	73	55	18	3	0.0	1	2
1999 Chicago	16/9	52	39	13	7	0.0	1	1
2000 Atlanta	15/ 0	6	4	2	4	0.0	0	0
2001 Miami	16/ 2	58	48	10	13	2.0	1	1
2002 Carolina	16/16	82	57	25	6	1.0	0	1
2003 Carolina	13/13	57	40	17	0	2.0	0	0
2004 N.Y. Giants	16/5	39	32	7	0	0.0	0	0
2005 Jacksonville	16/ 5	56	31	25	2	0.5	0	0
2006 Jacksonville	10/ 4	42	30	12	0	0.0	0	0
NFL totals: 10 years	140/66	468	338	130	39	5.5	3	5
Jaguars totals: 2 yrs	26/ 9	98	61	37	2	0.5	0	0
INTERCEPTIONS	GP/GS	NO	YDS	AVG	LG	TD		
1998 Chicago	16/12	1	0	0.0	0	0		
1999 Chicago	16/9	2	1	0.5	1	0		
2002 Carolina	16/16	2	4	2.0	4	0		
2004 N.Y. Giants	16/5	1	6	6.0	6	0		
2005 Jacksonville	16/5	4	18	4.5	14	0		
2006 Jacksonville	10/ 4	1	16	16.0	16	0		
NFL totals: 10 years	140/66	11	45	4.1	16	0		
Jaguars totals: 2 yrs	26/ 9	5	34	6.8	16	0		

TERRY COUSIN'S POSTSEASON STATISTICS **TACKLES** GP/GS **TKL SOLO** ASST ST SACKS FF FR 2001 Miami 1/0 2 2 0 0 0.0 0 0 4/1 22 12 10 0 0.0 0 0 2003 Carolina 2005 Jacksonville 1/1 0 0.0 1 0 1 0 0 NFL totals: 10 years 6/2 25 14 11 0.0



6-0 • 196 LBS. • MONTANA • EXP. 4TH YEAR BORN APRIL 13, 1978 • LEWISTON, IDAHO ACQ. VETERAN FREE AGENT 2007

GAMES PLAYED/STARTED: 2001 (0/0, 0/0), 2002 (0/0, 0/0), 2003 (16/0), 2004 (14/0, 0/0), 2005 (4/0, 1/0)

NFL TOTALS: 34 games, 0 starts

POSTSEASON TOTALS: 1 game, 0 starts

TRANSACTIONS: Originally signed by San Francisco as a rookie free agent 4/26/01 ... Waived by San Francisco 9/2/01 ... Signed to San Francisco practice squad on 9/4/01 ... Signed by New England 1/7/02 ... Waived by New England 8/27/02 ... Signed to Atlanta practice squad 11/27/02 ... Moved to active roster 1/7/03 ... Released by Atlanta 4/25/05 ... Signed by Washington 5/5/05 ... Released by Washington 9/2/06 ... Signed as a veteran free agent 5/2/07.

PRO: Veteran receiver with tremendous work ethic ... Has been with four different NFL teams ... Career totals included seven receptions for 118 yards and two touchdowns in 34 games ... Originally signed as an undrafted rookie by San Francisco in 2001 ... Sat out the 2006 season ...

2006: Did not play ...

2005: Joined Washington as a free agent in May, but was released prior to the regular season ... Re-signed with Redskins in late November ... Played in four games, including one postseason game ... Finished with one reception for 18 yards vs. San Diego on Dec. 18 ... Also saw action on special teams ... Recorded two special teams tackles and one forced fumble in NFC Divisional playoff game vs. Seattle on Jan. 14.

COLLEGE: Finished career with 21 touchdowns and ranked eighth on school's all-time list with 2,233 career receiving yards ... Named to Associated Press' Division I-AA All-America Team as a senior ... Part of a team that advanced to the NCAA Championship game in 2000.

PERSONAL: Single ... Lives in Lewistown, Idaho ... Attended Lewiston (Montana) High ... Lettered in football, basketball and track ... Was named team's MVP in basketball as a senior ... Finished with 78 receptions for 1,510 yards and 18 touchdowns as a senior ... Part of state championship football team as a sophomore ... Established the Jimmy Farris Future Leaders Foundation in 2003 to work with and encourage youth to develop leadership skills ... Full name: Jimmy Farris.

JIMMY FARRIS' REGULAR SEASON STATISTICS

RECEIVING	GP/GS	NO	YDS	AVG	LG	TD	
2003 Atlanta	16/ 0	6	100	16.7	42t	2	
2004 Atlanta	14/ 0	0	0	0.0	0	0	
2005 Washington	4/ 0	1	18	18.0	18	0	
NFL totals: 3 years	34/ 0	7	118	16.9	42t	2	

JIMMY FARRIS' POSTSEASON STATISTICS

RECEIVING	GP/GS	NO	YDS	AVG	LG	TD
2005 Washington	1/ 0	0	0	0.0	0	0

ADDITIONAL STATISTICS: 1 kickoff return for 20 yards at Seattle on 1/14/06. Special teams tackles: 7 in 2003, 5 in 2004







5-9 • 194 LBS. • CLEMSON • EXP. 2ND YEAR BORN MAY 17, 1983 • JACKSONVILLE, FLORIDA ACQ. ROOKIE FREE AGENT 2006

GAMES PLAYED/STARTED: 2006 (6/0)

NFL TOTALS: 6 games, 0 starts

POSTSEASON TOTALS: 0 games, 0 starts

TRANSACTIONS: Signed as an undrafted rookie free agent on 4/30/06.

PRO: Originally signed as an undrafted rookie free agent by the Jaguars in 2006 after starting for three seasons at Clemson ... Spent the first 10 weeks on the practice squad before being moved to the active roster ... One of four Jaguars who played high school football in Jacksonville area, joining Rashean Mathis (Englewood), Charles Sharon (Palatka) and former teammate at Ed White High School, Dee Webb ...

2006: Played in six games, mainly on special teams ... Finished with five solo tackles and three special teams tackles ... Was moved to the active roster on Nov. 20 after spending the first 10 weeks on the practice squad ... Saw first career action at Buffalo on Nov. 26 ... Saw extensive action at FS for injured starter Deon Grant on Dec. 24 vs. New England and

finished with five solo tackles.

COLLEGE: Three-vear starter and fouryear letterman at Clemson ... Played in 49 consecutive games, including 12 games as a senior ... Majored in sports management.

PERSONAL: Single Lives Jacksonville ... Attended Ed White High School in Jacksonville ... Recorded 81 career tackles and nine interceptions ... Named All-Area and All-Conference as a junior and senior ... Active participant of the Jaguars Rookie Club that included community visits to local children's hospital, elementary schools, feeding the homeless, youth football camps, local high school football practices and a variety of other outreach activities ... Full name: Jamaal Jay Fudge.

JAMAAL FUDGE'S REGULAR SEASON STATISTICS

TACKLES GP/GS TKL SOLO ASST ST SACKS FR 2006 Jacksonville 6/ 0 0.0 0

PRONUNCIATION GUIDE

Khalif Barnes	kah-LEEF
Jorge Cordova	HOR-hay
David Garrard	guh-RARD
Nick Greisen	GRISE-uhn
Brian Iwuh	EE-woo
Vince Manuwai	MAH-new-why
Rashean Mathis	rah-SHEEN
Ted Monachino	. mon-ah-KEEN-oh
Chris Naeole	nav-OH-lee

Chad Nkang	n-KANE
Uche Nwanerioo-CHAY	
Tony Pashos	
Alvin Pearman	
Josh Scobee	
Gerald Sensabaugh	
George Wrighster	
Joe Zelenka	
Joe ∠elenka	zun-Link-un



6-1 • 245 LBS. • EAST CAROLINA • EXP. 6TH YEAR BORN FEBRUARY 14, 1978 • EAST ORANGE, NEW JERSEY ACQ. 4TH ROUND OF 2002 DRAFT

GAMES PLAYED/STARTED: 2002 (4/1), 2003 (2/0), 2004 (4/2), 2005 (7/5, 1/0), 2006 (11/10) NFL TOTALS: 28 games, 18 starts

POSTSEASON TOTALS: 1 game, 0 starts

TRANSACTIONS: Originally drafted in the fourth round (108th overall) of the 2002 draft.

PRO: Multi-dimensional athlete with strong arm who can also run ... Enters his fifth consecutive season as the backup to Byron Leftwich ... Career totals include 313 of 539 passing for 3,543 yards with 18 TDs/13 ints. for a 78.9 passer rating ... Has 115 career rushes for 637 yards and six touchdowns ... Has a career record of 10-8 as a starter ... Started 15 games the last two seasons, including a career-high 10 games in 2006 ... Threw for a careerhigh 1,735 yards and 10 touchdowns for a 80.5 passer rating (16th in NFL) in 2006 ... Has produced eight career 100-plus rating games, six as a starter, and five games with multiple touchdowns ... Battled back from offseason surgery in his fight against Crohn's disease in 2004 ... One of only eight players who have started at quarterback for Jaguars ... Third of four guarterbacks drafted by Jaguars, following Rob Johnson (fourth round, 1995) and Jonathan Quinn (third round, 1998) and before Byron Leftwich (first round, 2003) ... Ranks second among Jaguars rookie quarterbacks in attempts, completions and passing yards ... Is perfect 4-0 in starts against NFC opponents ...

2006: Set career-highs by playing in 11 games while starting 10 contests, compiling a 5-5 mark as a starter ... Completed career-high 145 of 241 passes for 1,735 yards and 10 touchdowns and 9 interceptions for a passer rating of 80.5 ... Ranked third on the team in rushing with a career-high 47 carries for 250 yards ... Had

career-best 24 completions of 20-plus yards and posted 100-plus rating in four games ... Recorded multiple touchdowns in three games including a career-high three touchdowns vs. Tennessee on Nov. 5 ... Saw action on one play on Oct. 8 vs. New York Jets ... Made first start of the season on Oct. 29 at Philadelphia and was 10 of 17 passing for 87 yards along with eight rushes for 36 yards ... Had a careerhigh three touchdown passes vs. Tennessee on Nov. 5 and 120.6 passer rating, his highest career rating as a starter ... Led Jaguars to a victory on Nov. 20 vs. New York Giants on Monday Night Football as he completed 19 of 32 passes for 249 yards, including a career-long pass of 49 yards to Matt Jones ... Completed 16 of 22 passes (72.7 pct.) for 132 yards and two touchdowns at Buffalo on Nov. 26 ... Earned AFC Offensive Player of the Week honors following his performance at Miami on Dec. 3 as he totaled 16 of 22 (72.7 pct.) for 229 yards and two touchdowns for a career-best ratina of 136.4.

COLLEGE: Rewrote school's record books in four seasons as he finished with 60 touchdown passes and ran for 21 scores ... Holds school's career records with 10,238 yards in total offense (second in Conference USA history behind Chris Redman), 666 completions (fourth) and 60 touchdown passes (third) ... Majored in construction management.

Jacksonville ... Attended Southern Durham (N.C.) High, where he was a Prep Stars All-America choice and rated best quarterback in the state ... Started 40 games, gaining 9,023 yards in total with 113 touchdowns offense Responsible for 31 touchdowns as a senior ... As a junior, threw for 1,800 yards with 32 TDs and rushed for 1,400 yards with 24 scores ... Served as the Jaguars' 2002 spokesman for American Lung Association of Florida's Unpuffables antitobacco program geared toward fifthgraders ... Involved with Baptist Cancer Institute in Jacksonville to promote breast cancer education and research ... Made frequent visits to local children's

PERSONAL: Married (Mary) ... Lives in

hospital and local elementary schools ... Participates in charity golf tournaments ... Actively supports the charitable efforts of his teammates ... Spent part of 2006 offseason visiting youth camps across the country for kids suffering with Crohn's. He made stops in Rutledge, Ga, Los Angeles, Calif. and Detroit, Mich. within a 10-day period ... Partnered with the Crohn's and Colitis Foundation of America in 2005 to help raise awareness for the disease ... Served as co-chair of the Race for the Cure to help raise funds and awareness for breast cancer research. He lost his mother to breast cancer when he was 14 years old ... Full name: David Douglas Garrard ... Last name pronounced: quh-RARD.

DAVII	D GARIR	ARD'	S REGU	JLAR S	15/45/ON	SI/A	1610	± 3		
PASSING	GP/GS	ATT	СМР	PCT	YDS	TD	INT	LG	RTG	
2002 Jacksonville	4/ 1	46	23	50.0	231	1	2	22	53.8	
2003 Jacksonville	2/ 0	12	9	75.0	86	1	0	28	122.2	
2004 Jacksonville	4/ 2	72	38	52.8	374	2	1	36t	71.2	
2005 Jacksonville	7/ 5	168	98	58.3	1,117	4	1	37	83.9	
2006 Jacksonville	11/10	241	145	60.2	1,735	10	9	49	80.5	
NFL totals: 5 years	28/18	539	313	58.1	3,543	18	13	49	78.9	

RUSHING	GP/GS	NO	YDS	AVG	LG	TD	RECORD AS STARTER
2002 Jacksonville	4/ 1	25	139	5.6	41t	2	0-1
2003 Jacksonville	2/ 0	0	0	0.0	0	0	
2004 Jacksonville	4/ 2	12	76	6.3	12	1	1-1
2005 Jacksonville	7/ 5	31	172	5.5	28	3	4-1
2006 Jacksonville	11/10	47	250	5.3	20	0	5-5
NFL totals: 5 years	28/18	115	637	5.5	41t	6	10-8

SACKED-YARDS: 2002: 7-40; 2003: 0-0; 2004: 6-35; 2005: 8-45; 2006: 20-119 (Totals 41-235)

DAVID GARRARD'S POSTSEASON STATISTICS

 PASSING
 GP/GS
 ATT
 CMP
 PCT
 YDS
 TD
 INT
 LG
 RTG

 2005
 Jacksonville
 1/0
 8
 3
 37.5
 68
 0
 0
 41
 68.8

RUSHING2005 Jacksonville

7/ 0

2005 Jacksonville

1/ 0

2

14

7.0

9

0

SACKED-YARDS: 2005: 2-12

DAVID GARRARD'S REGULAR SEASON SINGLE-GAME HIGHS

Pass attempts: 40 (12/18/05 vs. San Francisco) Pass completions: 26 (12/11/05 vs. Indianapolis) Yards passing: 292 (12/24/05 at Houston) Touchdowns passing: 3 (11/5/06 vs. Tennessee)


Longest pass completion: 49 (11/20/06 to Matt Jones vs. New York Giants)











6-0 • 255 LBS. • GEORGIA • EXP. 5TH YEAR BORN OCTOBER 16, 1979 · MACON, GEORGIA ACQ. ARIZONA PRACTICE SQUAD 2003

GAMES PLAYED/STARTED: 2003 (8/0), 2004 (16/0), 2005 (16/0, 1/0), 2006 (16/0)

NFL TOTALS: 56 games, 0 starts

POSTSEASON TOTALS: 1 game, 0 starts

TRANSACTIONS: Originally drafted by Arizona in the sixth round (210 overall) of the 2003 draft ... Released by Arizona on 9/1/03 ... Signed to Arizona practice squad on 9/2/03 ... Signed off the Arizona practice squad on 10/29/03.

PRO: Fifth-year linebacker is a major contributor on special teams and provides solid depth at linebacker ... Resigned with the Jaguars this offseason ... Has played in 56 consecutive games for the Jaguars in the last four seasons and has career totals of 23 tackles, one sack and one fumble recovery ... Ranked tied for sixth with Dave Thomas in team history with 38 special teams tackles and led team in 2006 ... Signed by the Jaguars on Oct. 29, 2003 off the Arizona practice squad ... Waived in final cuts with Arizona after being drafted in the sixth round of the 2003 NFL draft ... Allocated to NFL Europe in 2005 by the Jaguars to the Rhein Fire ... Led team and was second in the league with 67 tackles ...

2006: Played in all 16 games for the third consecutive season ... Led team with 16 special teams tackles ... Recorded a career-high 16 tackles and one sack ... Recorded a special teams tackle in 14 of 16 games ... Saw extensive action at LB against the New York Jets on Oct. 8 and totaled six tackles and first career sack ... Played in 21 plays at LB vs. Tennessee on Nov. 5 and finished with four tackles, including one tackle for loss.

COLLEGE: Earned All-SEC second-team honors as a senior as he tied for the team lead with 114 tackles ... Voted team's most valuable player as a junior middle linebacker ... Majored in special education.

PERSONAL: Married with son ... Lives in Macon, Ga. ... Attended Central (Macon, Ga.) High ... As a senior named 4-A allstate first-team by the Atlanta Journal-Constitution and the Georgia Sports Writers Association ... Named one of the top 50 in Georgia by the Atlanta Journal-Constitution and all-middle Georgia firstteam as a junior and senior ... Also earned first-team All-City honors after being named team's captain as a senior, recording 105 tackles and two interceptions ... Played on the varsity basketball team squad and threw the shot put for the track team ... Selected to play in the 1998 Georgia-Florida All-Star game ... Enjoys reading to elementary kids ... Along with NFL player George Foster, heads the Macon Kids A Priority Foundation in his hometown which consists of a Macon Kids Day each spring ... Full name: Antonio C. Gilbert.

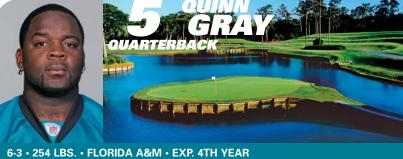
TONY GILBERT'S REGULAR SEASON STATISTICS

TACKLES	GP/GS	TKL	SOLO	ASST	ST	SACKS	FF	FR	
2003 Jacksonville	8/ 0	0	0	0	7	0.0	0	0	
2004 Jacksonville	16/ 0	0	0	0	6	0.0	0	0	
2005 Jacksonville	16/ 0	7	3	4	9	0.0	0	1	
2006 Jacksonville	16/ 0	16	12	4	16*	1.0	0	0	
NFI totals: 4 years	56/ 0	23	15	8	38	1.0	0	1	

TONY GILBERT'S POSTSEASON

TACKLES	GP/GS	TKL	SOLO	ASST	ST	SACKS	FF	FR
2005 Jacksonville	1/0	0	0	0	1	0.0	0	0
		* Te	am leade	er				





BORN MAY 21, 1979 • FORT LAUDERDALE, FLORIDA ACQ. ROOKIE FREE AGENT 2002

GAMES PLAYED/STARTED: 2003 (0/0), 2004 (0/0), 2005 (1/0, 0/0), 2006 (2/0)

NFL TOTALS: 3 games, 0 starts

POSTSEASON TOTALS: 0 games, 0 starts

TRANSACTIONS: Signed as an undrafted rookie free agent on 4/21/02.

PRO: Enters fifth season as the third quarterback behind Byron Leftwich and David Garrard ... Possesses strong arm and has displayed ability to make plays ... Has played in three games over four seasons and served as backup quarterback in 2006 following injury to Byron Leftwich ... Appeared in NFL Europe in 2003 and led the Frankfurt Galaxy to the World Bowl.

2006: Was third quarterback for first six weeks ... Served as backup to David Garrard for the final 10 games ... Saw action in the second half in season-finale at Kansas City on Dec. 31 and completed 13 of 22 passes for a career-high 166 vards. Had two rushes for 26 vards and two touchdowns against the Chiefs ... Also saw action on Nov. 5 vs. Tenn.

COLLEGE: Played in 39 games and finished career with 7,368 passing yards and 57 TDs ... Started every game as a senior in 2001, completing 210 of 415 passes for 2,717 yards and 19 TDs ... Graduated with

a degree in physical education.

Dick Durrance/PGA TOUR/WireImage

PERSONAL: Single with son (Quinn Jr.) ... Lives in Fort Lauderdale ... Attended Dillard High School in Fort Lauderdale, where he earned All-District and All-Region honors ... Father, Otis, retired as head coach at Dillard where he had won two state championships ... Lettered in football, basketball and baseball as a pitcher ... Participates in a variety of community outreach activities ... Served as judge for the Delta Teen Pageant the last two years ... Spent time at a local YMCA where he along with other teammates helped pass out sporting goods equipment to the youth ... Regular visitor to elementary schools where he reads to students ... Attends team sponsored events such as Operation Blessing, Draft Day Fan Fest and Food Drive Kick-off ... Participated in the second annual Shop with the Cops sponsored by the Nassau County Police Department ... Full name: Quinn Gray Sr.

QUINN GRAY'S REGULAR SEASON STATISTICS **PASSING** GP/GS ATT **CMP** PCT **YDS** TD INT LG RTG 100 2005 Jacksonville 1/ 0 14 8 57.1 2 0 26 119.0 2006 Jacksonville 2/ 0 22 13 59.1 166 0 0 32 82.8 NFL totals: 3 years 3/ 0 21 58.3 266 100.0

							RECORD
RUSHING	GP/GS	NO	YDS	AVG	LG	TD	AS STARTER
2005 Jacksonville	1/ 0	3	1	0.3	3	0	0-0
2006 Jacksonville	2/ 0	2	26	13.0	17t	2	0-0
NFL totals: 3 years	3/ 0	5	27	5.4	17t	2	0-0

SACKED-YARDS: 2005: 1-7, 2006: 1-11 (Totals 2-18)





6-1 • 244 LBS. • WISCONSIN • EXP. 6TH YEAR BORN AUGUST 10, 1979 · BERLIN, WISCONSIN ACQ. UFA 2006 (NEW YORK GIANTS)

GAMES PLAYED/STARTED: 2002 (8/1, 1/0), 2003 (15/0), 2004 (15/7), 2005 (16/13, 1/1), 2006 (16/10)

NFL TOTALS: 70 games, 31 starts JAGUARS TOTALS: 16 games, 10 starts POSTSEASON TOTALS: 2 games, 1 start

TRANSACTIONS: Originally drafted by the New York Giants in the fifth round (152nd pick overall) of the 2002 draft ... Signed as an unrestricted free agent on 4/28/06.

PRO: Sixth-year linebacker who has ability to play all three positions ... Has started 31 of 70 games ... Has career totals of 237 tackles (163 solo), four sacks, five forced fumbles, six fumble recoveries and one interception ... Signed with the Jaguars as an unrestricted free agent in 2005 after spending four seasons with the New York Giants ... Recorded a careerhigh 82 tackles in 2006 along with his first career interception in 10 starts with the Jaguars ... Originally a fifth-round draft pick (152nd pick overall) of the Giants out of Wisconsin ...

2006: Started 10 of 16 games ... Did not start in six games when team opened in nickel defense ... Produced career-best numbers as he ranked fourth on the team with 82 tackles (48 solo) along with one fumble recovery and one interception ... Recorded first career interception against Dallas on Sept. 10 in season-opener ... Recovered game-ending fumble on Oct. 8 vs. New York Jets ... Finished with eight tackles and one tackle for loss in start at Houston on Oct. 22 ... Had season-high 12 tackles (six solo) on Nov. 12 vs. Houston ... Registered 10 tackles (seven solo) and one quarterback pressure in season-finale at Kansas City on Dec. 31.

COLLEGE: Two-year starter who finished career with 337 tackles (201 solo), 11 sacks, 33 stops for losses and five interceptions ... Started every game as a senior and led team with career-high 167 tackles, earning All-Big 10 Conference first-team honors ... Majored in agricultural business.

PERSONAL: Engaged (Caroline Barre) ... Lives in Jacksonville ... Super Prep regional All-America at Sturgeon Bay (Wisc.) High ... Earned first-team all-state by the Milwaukee Journal Sentinel ... Packerland Conference Back of the Year ... Participated in Wisconsin Shrine Game ... Had 115 tackles in his senior year and a career-best 155 stops and five forced fumbles as a junior ... Holds the school records for longest punt (79 yards) and single-game rushing (265 yards on 10 carries) ... Career totals of 1,397 yards rushing, 742 yards receiving, 19 TDs, 335 tackles and six fumbles recovered ... Brother, Chris, played quarterback for the Arizona Cardinals (1999-2001) ... His grandfather, Stan Kramer, played for the Green Bay Packers in 1946 ... Cousin, Casey Rabach, plays for the Washington Redskins ... Attended classes in 2006 at the Wharton School of Business at the University of Pennsylvania as part of the NFL Business Management and Entrepreneurial program. The program is a joint partnership between the NFL, the NFLPA and the country's most elite business schools ... Partnered with the Ronald McDonald House of Northeast Florida in 2006 and made frequent visits ... Supports and attends team sponsored events

2006 Jacksonville

Participated in a variety of community outreach activities in 2006 which included visits to elementary schools where he read to 2nd graders ... Hosted a group of kids from local after-school programs and Boys & Girls Club to a special day at the movies ... Supports local military ... Attended Jaguars 2006 Taste of the NFL dinner ... In 2005, read to students at PS #1 in West New York for "Read Across America," honored local volunteers as the host of the Giants Community Quarterback Luncheon and attended the Police Athletic League of NYC's "Sports Nite" fundraiser ... Participated in the Giants Foundation Golf Outing ...

Attended the Giants' Ronald McDonald House fundraiser dinner ... Participated in Giants' "Iron Chefs" cooking competition ... Attended Giants Jingle Jam, handing out new coats, backpacks, and toys to 750 New Jersey foster kids ... Made a financial contribution to Habitat for Humanity International's Katrina Relief Fund ... Joined teammates by making a contribution toward Thanksgiving and holiday outreach events hosted by the Giants' players ... In 2005, attended the Giants Jingle Jam, handing out new coats, backpacks, and toys to 750 New Jersey foster kids ... Full name: Nick Greisen.

NICK GI	REISEN	'S REC	GULAR S	SEASOI	V ST/	ATISTICS	;	
TACKLES	GP/GS	TKL	SOLO	ASST	ST	SACKS	FF	FR
2002 New York Giants	8/ 1	4	2	2	3	1.0	1	1
2003 New York Giants	15/ 0	0	0	0	15	0.0	0	0
2004 New York Giants	15/ 7	72	53	19	9	2.0	1	1
2005 New York Giants	16/13	79	60	19	10	1.0	3	3
2006 Jacksonville	16/10	82	48	34	1	0.0	0	1
NFL totals: 5 years	70/31	237	163	74	38	4.0	5	6
INTERCEPTIONS G	P/GS	NO	YDS	AVG	LG	TD		

6.0

ADDITIONAL STATISTICS: 2 kickoff returns for 26 yards in 2003

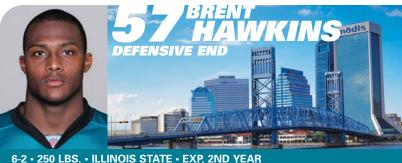
16/10

NICK	GHISI	N'S P	OSTSE!	ason s	17:11	STICS			
TACKLES	GP/GS	TKL	SOLO	ASST	ST	SACKS	FF	FR	
2002 New York Giants	1/0	0	0	0	1	0.0	0	0	
2005 New York Giants	1/1	7	4	3	0	0.0	0	0	
NFL totals: 5 years	2/1	7	4	3	1	0.0	0	0	

UNDER THE LIGHTS ON PRIME TIME

The Jaguars have played in 22 nationally televised prime time games in their 12 seasons with a record of 13-9. The Jaguars won their only two games under the lights in 2006 on ESPN's Monday Night Football. The Jaguars own a 11-5 mark in nationally televised prime time games at home, including a 7-3 on ESPN.

DATE	OPP	TV	RESULT	DATE	OPP	TV	RESULT
9/24/95	G.B.	TNT	L, 14-24	9/25/00	at Ind.	ABC	L, 14-43
12/15/96	Sea.	ESPN	W, 20-13	10/8/00	Bal.	ESPN	L, 14-24
9/22/97	Pit.	ABC	W, 30-21	10/16/00	at Ten.	ABC	L, 13-27
10/12/98	Mia.	ABC	W, 28-21	11/19/00	at Pit.	ESPN	W, 34-24
12/20/98	at Min.	ESPN	L, 10-50	10/18/01	vs. Buf.*	ESPN	L, 10-13
12/28/98	Pit.	ABC	W, 21-3	12/3/01	G.B.	ABC	L, 21-28
10/11/99	at N.Y.	ABC	W, 16-6	11/3/02	at N.Y.G.	ESPN	L, 17-24
11/21/99	N.O.	ESPN	W, 41-23	11/30/03	T.B.	ESPN	W, 17-10
12/2/99	Pit.*	ESPN	W, 20-6	12/5/04	Pit.	ESPN	L, 16-17
12/13/99	Den.	ABC	W, 27-24	10/9/05	Cin.	ESPN	W, 23-20
				9/18/06	Pit.	ESPN	W, 9-0
*Denotes	Thursday	Night Gan	ne	11/20/06	N.Y.G.	ESPN	W, 26-10
All games	on ABC	were Mond	day Night				



6-2 • 250 LBS. • ILLINOIS STATE • EXP. 2ND YEAR **BORN SEPTEMBER 1, 1983 • JERSEYVILLE, ILLINOIS** ACQ. 5TH ROUND OF 2006 DRAFT

GAMES PLAYED/STARTED: 2006 (6/0)

NFL TOTALS: 6 games, 0 starts

POSTSEASON TOTALS: 0 games, 0 starts

TRANSACTIONS: Originally drafted in the fifth round (160th overall) of the 2006 draft.

PRO: Possesses outstanding speed and ability to rush the quarterback ... Added weight in the offseason to help against the run ... Played in six games as a rookie before being placed on injured reserve with a groin injury ... Had sacks in backto-back games ... Drafted in fifth round of 2005 NFL draft, the first Illinois State player to be drafted by the Jaquars ... Was runner-up for Buck Buchanan Award, presented annually to the top defensive player in I-AA football ...

2006: Played in six games before he was placed on injured reserve on Nov. 8 with a groin injury ... Finished with eight tackles (seven solo), two sacks and three special teams tackles ... Started the preseason at linebacker before making move to collegiate position of defensive end ... Had one tackle for loss and one quarterback pressure along with two special teams tackles vs. New York Jets on Oct. 8 ... Saw action at DE on five plays at Houston on Oct. 22 and recorded a sack of David Carr ... At Philadelphia on Oct. 29, recorded four tackles, one sack and one quarterback pressure ... Became first Jaguars rookie since John Henderson in 2002 to have a sack in back-to-back games.

COLLEGE: Began career at Purdue before transferring and playing his final two seasons at Illinois State ... Was runner-up for Buck Buchanan Award, presented annually to the top defensive player in I-AA football ... Ranked second in the nation with 17 sacks as a senior, setting school and Gateway Conference record ... Majored in political science.

PERSONAL: Single ... Lives in Alton, III. ... Attended Jersey (Godfrey, III.) High ... Recorded career totals of 159 tackles, three sacks, 12 passes defensed, two interceptions and two fumble recoveries ... Selected as first-team all-state and allconference as a senior ... Named Metro East Area Player of the Year by St. Louis Post-Dispatch in 2000 ... Saw action as quarterback, wide receiver and defensive end ... Also excelled in basketball and track ... Active participant of the Jaguars Rookie Club that included community visits to local children's hospital, elementary schools, feeding the homeless, youth football camps, local high school football practices and a variety of other outreach activities; supports and attends team sponsored events like Jaquars Taste of the NFL dinner ... Full name: Brent Lee Hawkins.

BRENT HAWKINS' REGULAR SEASON STATISTICS

IACKLES	GP/G5	IKL	SULU	A55 I	21	SACKS		FH
2006 Jacksonville	6/ 0	8	7	1	3	2.0	0	0









6-5 • 275 LBS. • IOWA STATE • EXP. 7TH YEAR BORN MARCH 14, 1979 • DOLTON, ILLINOIS ACQ. UFA 2005 (DENVER)

GAMES PLAYED/STARTED: 2001 (6/2), 2002 (9/0), 2003 (16/2, 1/0), 2004 (16/15, 1/1), 2005 (15/15, 1/1), 2006 (1/1)

NFL TOTALS: 63 games, 35 starts

JAGUARS TOTALS: 16 games, 16 starts

POSTSEASON TOTALS: 3 games, 2 starts

TRANSACTIONS: Originally drafted by Denver in the third round (87th overall) of the 2001 draft ... Signed as an unrestricted free agent on 3/2/05.

PRO: Returns to action in 2006 after missing 15 games last season with Achilles tendon injury suffered on Sept. 10 against Dallas in the season-opener ... Seventhvear defensive end has career totals of 30.5 sacks, 186 tackles (140 solo), five forced fumbles and four fumble recoveries ... Has started 35 of 63 games ... Totaled 30.5 sacks in six NFL seasons, including a team-high 8.5 sacks in 2005 in his first season with Jacksonville ... Signed with the Jaguars in 2005 as an unrestricted free agent ... Recorded three multi-sack games in 2005 ... Posted a four-game streak with at least one sack in 2004 to mark the longest such streak by a Bronco since 1996 (DE Alfred Williams) ... Recorded a 76yard interception return at New Orleans in 2004 that marked the longest non-scoring interception return in Broncos history ... Totaled two three-sack games in career and tied a Broncos rookie record with his three sacks against Seattle in 2001 ... Drafted by the Broncos in the third round (87th overall) of the 2001 draft ...

2006: Started at LE on Sept. 10 against Dallas in the season-opener ... Left game

in the third quarter with a torn Achilles tendon and was placed on injured reserve on Sept. 12.

COLLEGE: Three-year starter who never missed a game (44 games with 33 starts) ... Totaled 229 career tackles (147 solo), 16.5 sacks, four passes defensed, five forced fumbles and five fumble recoveries ... Earned First-Team All-Big 12 honors as a senior ... Majored in sociology.

PERSONAL: Single ... Lives in Chicago. ... All-America selection by Reebok, Prep Football Report and Super Prep at Thornridge High in Dolton, III., as a senior ... Named one of the top players nationally by Prep Football Report and earned first-team All-State honors ... Also played tight end and served as the team's punter, as well as lettering in basketball, earning All-Conference honors as a junior and a senior ... Also lettered in track ... Served as celebrity spokesperson for Prostate Cancer Awareness along with teammate Maurice Williams ... Supports programs of the Jacksonville Jaguars Foundation including the Playbooks reading initiative

	2	2006 TURNOVE	R TABLE	
TEAM	FUMBLES	INTERCEPTIONS	TOTAL	DIFFERENCE
Jaguars	4	20	24	+1
Opponents	9	14	23	-1

RD INS

... Actively supports the charitable efforts of his teammates ... Served as a celebrity shopper for teammate's holiday shopping

event benefiting local community agencies ... Full name: Reginald Joseph Hayward Jr.

REGGIE I	IAYWAR	D'S R	EGULAF	r SEAS	ON S	TATISTI	S	
TACKLES	GP/GS	TKL	SOLO	ASST	ST	SACKS	FF	FR
2001 Denver	6/ 2	22	16	6	0	3.0	0	0
2002 Denver	9/ 0	10	7	3	0	0.0	0	0
2003 Denver	16/ 2	44	32	12	0	8.5	2	2
2004 Denver	16/15	60	45	15	0	*10.5	1	1
2005 Jacksonville	15/15	49	39	10	0	*8.5	2	1
2006 Jacksonville	1/ 1	1	1	0	0	0.0	0	0
NFL totals: 6 years	63/35	186	140	46	0	30.5	5	4
Jaguars totals: 2 yrs	16/16	50	40	10	0	8.5	2	1
INTERCEPTIONS 2004 Denver	GP/GS 16/15	NO 1	YDS 76	AVG 76.0	LG 76	TD 0		

M-GG	1-17:17			17. DUN	c_{II}				
TACKLES	GP/GS	TKL	SOLO	ASST	ST	SACKS	FF	FR	
2003 Denver	1/ 0	3	3	0	0	0.0	0	1	
2004 Denver	1/ 1	2	2	0	0	1.0	0	0	
2005 Jacksonville	1/ 1	3	2	1	0	1.0	1	0	
NFL totals: 6 years	3/ 2	8	7	1	0	2.0	1	1	

^{*} Team leader # Shared team lead

	E	BIGGEST WINS	
OINTS	DATE	OPPONENT	SCORE
55	Jan. 15, 2000 *	vs. Miami	62-7
48	Dec. 3, 2000	vs. Cleveland	48-0
41	Oct. 8, 2006	vs. New York Jets	41-0
38	Sept. 12, 1999	vs. San Francisco	41-3
34	Dec. 10, 2000	vs. Arizona	44-10
31	Oct. 31, 1999	at Cincinnati	41-10
30	Dec. 23, 2001	at Minnesota	33-3
30	Nov. 5, 2006	vs. Tennessee	37-7
27	Sept. 7, 1997	vs. N.Y. Giants	40-13
27	Dec. 7, 2003	vs. Houston	27-0
27	Nov. 13, 2005	vs. Baltimore	30-3
27	Jan. 1, 2006	vs. Tennessee	40-13
27	Dec. 10, 2006	vs. Indianapolis	44-17
	ВІ	GGEST LOSSES	
OINTS	DATE	OPPONENT	SCORE
44	Dec. 17, 1995	at Detroit	44-0
40	Dec. 20, 1998	at Minnesota	50-10
29	Sept. 25, 2000	at Indianapolis	43-14
27	Dec. 26, 1999	at Tennessee	41-14
25	Nov. 17, 1996	at Pittsburgh	28-3
25	Dec. 27, 1997 *	at Denver	42-17
25	Jan. 7, 2006 *	at New England	28-3
21	Sept. 7, 2003	vs. Buffalo	38-17
21	Dec. 26, 2004	vs. Houston	21-0
20	Jan.6, 2002	at Chicago	33-13
20	Oct. 22, 2006	at Houston	27-7









GAMES PLAYED/STARTED: 2002 (16/13), 2003 (16/16), 2004 (16/16), 2005 (16/15, 1/1), 2006 (16/16)

NFL TOTALS: 80 games, 76 starts

POSTSEASON TOTALS: 1 game, 1 start

TRANSACTIONS: Originally drafted in the first round (ninth overall) of the 2002 draft.

PRO: Two-time Pro Bowl tackle who is regarded as one of the NFL's top defensive linemen ... Has 22 career sacks to rank fifth in team history, and three multisack games ... Has not missed a game in his five-year career, starting 76 of 80 games, and has recorded 401 tackles (311 solo), 32 tackles for loss, 111 quarterback hits, three forced fumbles and three fumble recoveries ... Teams with Marcus Stroud to give the Jaguars one of NFL's biggest and best interior defensive lines ... Part of defense that ranked fourth in the NFL from 2003-06 as they allowed 296.6 yards per game ... Jaguars posted the NFL's fourth-best rushing defense in 2006, the second-highest ranking in team history ... Earned first trip to the Pro Bowl in 2004 and also earned a spot in 2006 ... Jaguars No. 1 draft choice in 2002, tied a single-game record with three sacks in his first NFL start and finished with 6.5 sacks for the year (tops among rookie defensive tackles) ... Highest-drafted

defensive lineman ever by Jaguars and second defensive tackle drafted overall in 2002 ... Outland Trophy winner in 2000, would have been selected among top five picks in 2001 draft but returned for senior year to have a chance to win NCAA national championship ...

2006: Started all 16 games for the third time in five seasons ... Finished with 64 tackles (52 solo), 3.5 sacks, six tackles for loss, seven passes defensed and 12 guarterback pressures ... Anchored a Jaguars defense that finished second in the NFL. the highest ranking in team history ... Ranked fifth among AFC defensive tackles in sacks ... Sacked Ben Roethlisberger of Pittsburgh on Sept. 18 ... Recorded a sack for the second consecutive game as he sacked Peyton Manning on Sept. 24 at Indianapolis, becoming only the fifth Jaguar to record at least 20 career sacks ... Led defensive line with nine tackles at Washington on Oct. 1 along with two

JAGUARS BLOCKED FIELD GOALS

In 12 years, the Jaguars have blocked six field goals on special teams in the regular season.

DATE	OPPONENT	PLAYER	FIELD GOAL ATTEMPT
12/1/96	vs. Cincinnati	Clyde Simmons	Doug Pelfrey, 42 yards
9/22/97	vs. Pittsburgh	Clyde Simmons	Norm Johnson, 40 yards
12/3/01	vs. Green Bay	Marcus Stroud	Ryan Longwell, 29 yards
9/8/02	vs. Indianapolis	Marcus Stroud	Mike Vanderjagt, 33 yards
12/8/02	vs. Cleveland	John Henderson	Phil Dawson, 36 yards
10/2/05	vs. Denver	Rashean Mathis	Jason Elam, 46 yards

quarterback hits ... Registered a sack against the New York Jets on Oct. 8 and split a sack at Philadelphia on Oct. 29 ... Had seven tackles on Nov. 12 vs. Houston ... Surpassed 400 career tackles vs. New England on Dec. 24.

COLLEGE: Three-vear starter who finished with 165 career tackles (130 solo) and 20.5 sacks, fifth on the school's alltime record list ... Consensus All-America first-team team selection as a senior ... Outland Trophy Winner as a junior along with All-America first-team selection by Associated Press ... Majored in psychology.

PERSONAL: Married (Alivian Cawley) with a son, Ja'Mari (4) and daughter, Talia (2) ... Lives in Jacksonville ... Attended Pearl-Cohn High in Nashville, where he was an All-America selection as a senior in 1997 by Parade, USA Today, Blue Chip Illustrated, National Recruiting Advisor and Super Prep ... Ranked No. 7 in The Sporting News Top 100 ... Ranked No. 1 in state by Knoxville News-Sentinel and Chattanooga Times ... First-team All-State as picked by the Associated Press and state sports writers ... All-District, All-Region and All-Metro pick ... Named Gatorade Player of the Year for Tennessee ... Selected to play in Tennessee-

Kentucky All-Star game ... As a senior, made 150 tackles and two sacks ... Also played tight end, catching 45 passes for 560 yards and 11 touchdowns ... School won back-to-back state championships his final two years ... All-State as a junior. making 145 tackles and 15 sacks, while adding 37 catches for 470 yards and nine TDs at tight end ... All-State in basketball, but was injured much of his senior season ... Through his partnership with Baptist Heart Hospital in 2006, Henderson taped a PSA encouraging people to keep healthy heart ... Supports the Jacksonville Jaguars Foundation Playbooks reading initiative ... Actively supports the charitable efforts of his teammates ... Visited several local libraries during rookie season to promote Jaguars Foundation reading initiative ... Has volunteered with Big Brothers and Big Sisters ... In 2003, participated in the Campbell's Chunky Soup "Tackling Hunger" program, donating 427 cans of soup to Second Harvest Food Bank ... Featured with teammates Rob Meier and Paul Spicer on 2006 cover of BellSouth Yellow Pages in Jacksonville ... Served as celebrity shopper in inaugural Shop With the Jaquars holiday event benefitting local community agencies ... Full name: John Nathan Henderson.

JOHN HENDERSON'S REGULAR SEASON STATISTICS

TACKLES	GP/GS	TKL	SOLO	ASST	ST	SACKS	FF	FR
2002 Jacksonville	16/13	79	59	20	0	6.5	0	1
2003 Jacksonville	16/16	77	60	17	0	3.5	2	1
2004 Jacksonville	16/16	98	78	20	0	5.5	0	1
2005 Jacksonville	16/15	83	62	21	0	3.0	1	0
2006 Jacksonville	16/16	64	52	12	0	3.5	0	0
NFL totals: 5 years	80/76	401	311	90	0	22.0	3	3

ADDITIONAL STATISTICS: 1 blocked field goal in 2002

JOHN HENDERSON'S POSTSEASON STATISTICS

TACKLES	GP/GS	TKL	SOLO	ASST	ST	SACKS	FF	FR
2005 Jacksonville	1/ 1	5	2	3	0	0.0	0	0

JAGUARS HOUSE 10 FORMER FIRST ROUND PICKS

The Jaguars have 10 former first round picks on their roster, including the club's first round selection from 2000-07. Here's a list of the 12 first round picks:

PLAYER	TEAM	YEAR	PLAYER	TEAM	YEAR
G Chris Naeole	Saints	1997	QB Byron Leftwich	Jaguars	2003
RB Fred Taylor	Jaguars	1998	WR Reggie Williams	Jaguars	2004
OL Stockar McDougle	e Lions	2000	WR Matt Jones	Jaguars	2005
DT Marcus Stroud	Jaguars	2001	TE Marcedes Lewis	Jaguars	2006
DT John Henderson	Jaguars	2002	S Reggie Nelson	Jaguars	2007



6-2 • 238 LBS. • OKLAHOMA • EXP. 2ND YEAR BORN MARCH 21, 1983 • HALLSVILLE, TEXAS ACQ. 3RD ROUND OF 2006 DRAFT

GAMES PLAYED/STARTED: 2006 (14/11)

NFL TOTALS: 14 games, 11 starts

POSTSEASON TOTALS: 0 games, 0 starts

TRANSACTIONS: Originally drafted in the third round (80th overall) of the 2006 draft.

PRO: Hard-hitting linebacker with explosive speed ... One of two rookies (Dee Webb) to start on defense for the Jaguars in 2006 as he started 11 of 14 games ... Ranked second on the team and fourth among NFL rookies with 117 tackles ... Total of 117 tackles ranked third in team history for rookies behind Bryan Schwartz (161, 1995) and Kevin Hardy (130, 1996) ... Named NFL's Defensive Rookie of the Month for November ... Recorded double-digit tackles in four of the last seven games ... First Oklahoma player drafted by the Jaguars ... Nephew of former Dallas Cowboys running back Robert Newhouse ...

2006: Played in 14 games with 11 starts ... Ranked second on team with 117 tackles along with 1.5 sacks and one INT ... Was inactive for first two games ... Moved into the starting lineup in week six following season-ending injury to Mike Peterson ... Started first career game on Oct. 22 at Houston and recorded nine tackles ... On Oct. 29 at Philadelphia, recorded first career sack and added 10 tackles and one pass defensed ... Had best game of the season vs. Tennessee on Nov. 5 as he led team with a career-high 14 tackles while playing all 70 plays ... Tied for team-lead with 10 tackles and picked off Eli Manning for first career interception against the New York Giants on Nov. 20 ... Led team with 10 tackles at Buffalo on Nov. 26 and 12 tackles at Miami on Dec. 3 ... Registered eight tackles and tied for a team-high with three passes defensed on Dec. 10 vs. Indianapolis ... Split a sack at Tennessee on Dec. 17 and led team with nine tackles ... Had 13 tackles on Dec. 24 vs. New England.

COLLEGE: Two-year starter under head coach Bob Stoops ... Started 22 of 46 games and recorded 127 tackles (77 solo), seven sacks, 16 tackles for loss, five interceptions, four forced fumbles and two fumble recoveries ... Was named All-Big 12 Conference second-team by the coaches as a senior ... Started all 11 games as a senior and was team captain ... Graduated with a degree in sociology-criminology.

PERSONAL: Single ... Lives in Longview, Texas ... Attended Hallsville (Texas) High ... Rated sixth-best linebacker in the Midlands by Prep Star as a senior ... Registered 100 tackles, three forced fumbles and one interception ... Inducted into "H" (Hallsville) Association Hall of Fame in May of 2005 ... Was first-team all-district (Class 17-4A) as senior ... Active participant of the Jaguars Rookie Club that included community visits to local children's hospital, elementary schools, feeding the homeless, youth football camps, local high school football practices and a variety of other outreach activities ... Attended Jaguars Taste of the NFL dinner ... Nickname is "Country" ... Full name: Clint Ingram.

CLINT INGRAM'S REGULAR SEASON STATISTICS

YDS

0

TACKLES 2006 Jacksonville **GP/GS TKL S** 14/11 117

SOLO 67

ASST ST 50 4

1.5

0

INTERCEPTIONS 2006 Jacksonville **GP/GS** 14/11

NO 1 **AVG** 0.0


LG TD











GAMES PLAYED/STARTED: 2006 (12/0)

ACQ. ROOKIE FREE AGENT 2006

NFL TOTALS: 12 games, 0 starts

POSTSEASON TOTALS: 0 games, 0 starts

TRANSACTIONS: Signed as an undrafted rookie free agent 4/30/06.

PRO: Playmaking linebacker who played in 12 games as an undrafted rookie in 2006 ... Ranked fifth on the team with 10 special teams tackles ... Spent first two weeks of the regular season on practice squad before being promoted to active roster ... Originally signed as undrafted free agent from Colorado ...

2006: Played in 12 games mainly on special teams ... Signed to the active roster from the practice squad on Sept. 22 ... Ranked fifth on the team with 10 special teams tackles ... Saw first career action on Sept. 24 at Indianapolis ... Played as reserve LB on Oct. 8 vs. New York Jets and recorded four tackles (three solo) along with one special teams tackle ... Saw action on defense for 14 plays at Houston on Oct. 22 and had one solo tackle ... On Nov. 5 vs. Tennessee, tied for team-lead with two special teams tackles ... Was inactive on Dec. 17 at Tennessee ... Had two special teams tackles on Dec.

24 vs. New England.

COLLEGE: Two-vear starter at Colorado and finished with 216 tackles, 23 sacks and five interceptions ... Earned All-Big 12 Conference honors as a senior after recording 65 tackles, five sacks and eight fumble recoveries ... Majored in economics.

PERSONAL: Single ... Lives in Houston, Texas. ... Attended Worthing High in Houston ... Earned All-League honors three straight years ... Also lettered in track, basketball and swimming ... Distant cousin of former NFL player Russell Maryland ... Active participant of the Jaguars Rookie Club that included community visits to local children's hospital, elementary schools, feeding the homeless, youth football camps, local high school football practices and a variety of other outreach activities ... Full name: Brian Iwuh.

BRIAN IWUH'S REGULAR SEASON STATISTICS

TACKLES	GP/GS	TKL	SOLO	ASST	ST	SACKS	FF	FR
2006 Jacksonville	12/ 0	7	4	3	10	0.0	0	0

JAGUARS IN THE AIR

The Jaguars will travel approximately 8,342 miles to their 2007 road games (including preseason).

Miami	351	Tampa Bay	203	Pittsburgh	830
Green Bay	1,270	New Orleans	546	Houston	870
Denver	1,751	Tennessee	491		
Kansas City	1.149	Indianapolis	881		







GAMES PLAYED/STARTED: 2004 (16/3), 2005 (14/13, 1/1), 2006 (IR)

NFL TOTALS: 30 games, 16 starts
POSTSEASON TOTALS: 1 game, 1 start

TRANSACTIONS: Originally drafted in the second round (55th overall) of the 2004 draft.

PRO: Starting fullback returns to the field after missing entire 2006 season with a torn ACL in his left knee ... Career totals include 213 carries for 737 yards and seven touchdowns in two seasons ... Has started 16 of 30 games ... Filled in for injured Fred Taylor in 2005 and rushed for a career-high 575 yards and four touchdowns ... Posted two 100-yard

rushing games in 2005 ... Third-highest drafted running back by Jacksonville (55th overall) behind Fred Taylor and James Stewart, both first round picks ... Selected with choice obtained from Green Bay in exchange for third and fourth round picks ...

2006: Missed the entire season after suf-

100 YARDS RUSHING AND RECEIVING IN A GAME

The Jaguars have had a player surpass 100-yards rushing and 100-yards receiving in a game 18 times in 12 seasons. Here are the games when the Jaguars eclipsed 100-yards rushing and receiving in a game:

ı	<u>NO.</u>	<u>100-RUSH</u>	<u>100-REC.</u>	300-PASS	GAME
ı	1.	James Stewart 112	Keenan McCardell 232	Mark Brunell 421	10/20/96 at StL (L)
ı	2.	Fred Taylor 128	McCardell 108	Brunell 376	9/20/98 vs. Balt. (W)
ı	3.	Taylor 183	Jimmy Smith 112		12/6/98 vs. Det. (W)
ı	4.	Stewart 124	Smith 115		9/19/99 at Car. (W)
ı	5.	Stewart 145	Smith 124,	Brunell 308	12/2/99 vs. Pit. (W)
ı			McCardell 113		
ı	6.	Taylor 136	Smith 134		12/19/99 at Clev. (W)
ı		Taylor 135	Smith 136		1/15/00 vs. Mia. (playoff W)
ı	7.	Taylor 124	Kyle Brady 111		10/22/00 vs. Was. (L)
ı	8.	Taylor 107	Brady 138		10/29/00 at Dal. (W/OT)
ı	9.	Taylor 103	Smith 117,	Brunell 340	11/12/00 vs. Sea. (L)
ı			McCardell 156		
ı		Taylor 181	Smith 104		12/3/00 vs. Clev. (W)
ı			Smith 147		12/10/00 vs. Ariz. (W)
ı		Stacey Mack 111	Smith 122		12/23/01 at Minn. (W)
ı		Mack 125	McCardell 132		12/30/01 vs. K.C. (L)
ı		Taylor 118	Smith 136		11/30/03 vs. T.B. (W)
ı		Taylor 107	Smith 113	Byron Leftwich 300	10/24/04 at Ind. (W)
ı		Taylor 144	Smith 109		11/14/04 vs. Det. (W)
ı		Taylor 165	Ernest Wilford 145		10/30/05 at StL (L)
ı	18.	Greg Jones 106	Matt Jones 117		11/13/05 vs. Balt. (W)

fering ACL injury in left knee in the club's third preseason game against Tampa Bay on Aug. 26.

COLLEGE: Started 21 of 42 games and finished with 480 rushes for 2,535 yards and 23 touchdowns along with 24 receptions for 153 yards ... Led team as a senior with 618 rushing yards and seven touchdowns on 144 carries ... Graduated with a degree in sports management.

PERSONAL: Married (Dana) with son, Greg Jones, Jr. ... Resides in Beaufort, S.C. ... Cousin of boxing great Joe Frazier ... Attended Battery Creek High (Beaufort, S.C.) ... Rushed for over 1,600 yards and

10 touchdowns as a senior and registered seven sacks ... Named All-State as a senior ... Competed in sprints on the track team ... Supports teammates community efforts and team related events ... Attended Christmas party sponsored by Jacksonville Sheriff's Office for children of family members who have tragically died ... Actively supports the charitable efforts of his teammates ... Enjoys interacting with children and reading to elementary students ... Attends and supports team sponsored events including the Jacksonville Jaguars Foundation Playbooks reading initiative ... Full name: Greg Jones.

GREG	JONES' R	REGULA	R SEASO	N STATIS	STICS	
RUSHING	GP/GS	NO	YDS	AVG	LG	TD
2004 Jacksonville	16/3	62	162	2.6	12	3
2005 Jacksonville	14/13	151	575	3.8	27	4
2006 Jacksonville	Injured	d reserve	(knee)			
NFL totals: 3 years	30/16	213	737	3.5	27	7
RECEIVING	GP/GS	NO	YDS	AVG	LG	TD
2004 Jacksonville	16/3	3	13	4.3	9	0
2005 Jacksonville	14/13	10	65	6.5	10	0
2006 Jacksonville	Injured	d reserve	(knee)			
NFL totals: 3 years	30/16	13	78	6.0	10	0

ADDITIONAL STATISTICS: 5 kickoff returns for 90 yards in 2004; Special teams tackles: 7 in 2004; 5 in 2005

GREG JONES' POSTSEASON STATISTICS										
RUSHING 2005 Jacksonville	GP/GS 1/ 1	NO 2	YDS 15	AVG 7.5	LG 11	TD 0				
RECEIVING 2005 Jacksonville	GP/GS 1/ 1	NO 0	YDS 0	AVG 0.0	LG 0	TD 0				

GREG JONES' 100-YARD GAMES									
DATE	OPPONENT	NO	YDS	AVG	LG	TD			
10/16/05	at Pittsburgh	25	106	4.2	20	1			
12/4/05	at Cleveland	27	103	3.8	22	0			

GREG JONES' REGULAR SEASON SINGLE-GAME CAREER HIGHS

Rushes: 27 (12/4/05 at Cleveland)

Yards rushing: 106 (11/13/05 at Pittsburgh) Longest rush: 27 (9/18/05 at Indianapolis)

Rushing touchdown: 1 (7 times, last 11/27/05 at Arizona) Longest rushing touchdown: 25 (11/27/05 at Arizona)





GAMES PLAYED/STARTED: 2005 (16/1, 1/0), 2006 (14/4)

NFL TOTALS: 30 games, 5 starts

POSTSEASON TOTALS: 1 game, 0 starts

TRANSACTIONS: Originally drafted in the first round (18th overall) of the 2005 draft.

PRO: Third-year receiver has ability to stretch the field ... Made the switch from collegiate quarterback to NFL wide receiver as a rookie in 2005 ... Career totals include 77 receptions for 1,075 yards (14.0 avg.) with nine touchdowns along with 14 rushes for 36 yards ... Has started five of 30 games and posted three 100-yard receiving games ... Only third player in team history to record threeplus 100-yard games (Jimmy Smith, 46; Keenan McCardell, 19) ... Athletic playmaker who has ability to rush and pass the football ... Led team in 2006 with a career-high 643 receiving yards on 41 receptions and four touchdowns ... Surpassed 1,000 yards receiving in his 30th game, the fastest player in team history to accomplish the feat ... Has completed 2 of 3 passes for 12 yards ... Became the first Jaguars position player to complete two passes in his career and joined only LaBrandon Toefield and Bryan Barker as the three non-quarterbacks to complete a pass in a regular season game ... Selected with the 18th overall pick in the 2005 NFL draft ... Was the fourth overall wide receiver drafted Braylon behind Edwards, Troy Williamson and Mike Williams ... Ranked fifth among NFL rookies in yards (432), third in receptions (36) and second in receiving touchdowns (5) in 2005 ...

2006: Played in 14 games with a careerhigh four starts ... Was inactive for two games with hamstring injury ... Led team with 643 receiving yards along with a career-high 41 receptions for four touchdowns ... Posted two 100-yard receiving games and had 13 receptions of 20-plus yards ... Had career-best and team-high 15.7-yards average per reception ... Led team with 71 yards receiving on five receptions in season-opener vs. Dallas on Sept. 10 ... Finished with six receptions for 73 yards on Sept. 18 vs. Pittsburgh ... Started at Washington on Oct. 1 and had two receptions for 13 yards ... Led team with 66 receiving yards on three receptions on Nov. 5 vs. Tennessee with all three receptions resulting in first downs ... Recorded career-long 49-yard reception from David Garrard vs. New York Giants on Nov. 20 ... Made three-yard game-tying touchdown reception on Nov. 26 at Buffalo ... Set career-highs in receiving with six receptions for 128 yards and one touchdown on Dec. 3 at Miami, his first 100-yard game of the season. Scored on a 15-yard touchdown pass from David Garrard against the Dolphins ... Had three-yard touchdown grab in starting role on Dec. 17 at Tennessee ... Finished with four receptions for a teamhigh 69 yards on Dec. 24 vs. New England, including a 33-yard touchdown reception ... In season-finale on Dec. 31 at Kansas City, recorded five receptions for 104 yards.

COLLEGE: Four-year letterman at Arkansas at quarterback ... Finished career with 417 of 755 passes for 5,857 yards, 53 touchdowns and 30 interceptions ... Set conference record for rushing yards by a quarterback with 2,535 yards on 382 carries and 24 touchdowns ... Set







school record with 8.392 vards in total offense and was responsible for schoolrecord 77 touchdowns ... Finished with a career-high 2,073 yards and 15 touchdowns as a senior along with 83 rushes for 622 vards and scores ... Majored in education.

PERSONAL: Single ... Lives in Van Buren. Ark. ... Attended Northside (Fort Smith, Ark.) High as a senior ... All-Arkansas and All-State quarterback who completed 62 of 137 passes for 830 yards and seven touchdowns as a senior and earned 939 vards and 13 touchdowns on 105 rushing attempts ... Ranked in the top five in the state in punt returns ... Spent the first three years of his prep career at Van Buren (Ark.) High ... Split time as a junior between quarterback and wide receiver.

recording 520 receiving vards and five touchdowns on 22 catches ... Finalist for McDonald's All-America honors in basketball ... As a junior in basketball, broke former All-America basketball player Corliss Williamson's conference record for season scoring average (24.5 points per game) ... Avid hunter and fisherman ... Enjoys reading to elementary students ... Participated in Designs from the Heart home visit in 2006 ... Supports and attends team sponsored events including Operation Blessing, Jaquars annual Taste of the NFL dinner and the Jacksonville Jaguars Foundation Playbooks reading initiative ... Supports the charitable efforts of his teammate ... Participated in youth football camps as a rookie in 2005 ... Attended annual Jaquars food drive ... Full name: Matthew Jones.

MATT	MATT JONES' REGULAR SEASON STATISTICS										
RECEIVING	GP/GS	NO	YDS	AVG	LG	TD					
2005 Jacksonville	16/ 1	36	432	12.0	42	5					
2006 Jacksonville	14/4	41	643	15.7	49	4					
NFL totals: 2 years	30/ 5	77	1,075	14.0	49	9					
RUSHING	GP/GS	NO	YDS	AVG	LG	TD					
2005 Jacksonville	16/ 1	12	51	4.3	25	0					
2006 Jacksonville	14/4	2	-15	-7.5	-6	0					
NFL totals: 2 years	30/ 5	14	36	2.6	25	0					

ADDITIONAL STATISTICS: 2 of 3 passing for 12 yards in 2005

MATT JONES' POSTSEASON STATISTICS											
RECEIVING 2005 Jacksonville	GP/GS 1/0	NO 6	YDS 94	AVG 15.7	LG 41	TD 0					
RUSHING 2005 Jacksonville	GP/GS 1/0	NO 0	YDS 0	AVG 0.0	LG 0	TD 0					

	MATT JUNES' 100-YARD RECEIVING GAMES									
DATE	OPPONENT	NO	YDS	AVG	LG	TD				
11/13/05	vs. Baltimore	5	117	23.4	42	1				
12/3/06	at Miami	6	128	21.3	33	1				
12/31/06	at Kansas City	5	104	20.8	49	0				

MATT JONES' REGULAR SEASON SINGLE-GAME CAREER HIGHS

Receptions: 6 (9/18/06 vs. Pittsburgh, 12/3/06 at Miami)

Yards receiving: 128 (12/3/06 at Miami)

Longest reception: 49 (11/20/06 from David Garrard vs. New York Giants) **Receving touchdown:** 1 (9 times, last 12/24/06 vs. New England) Longest receiving touchdown: 33t (12/24/06 vs. New England)



GAMES PLAYED/STARTED: 2006 (16/1)

NFL TOTALS: 16 games, 1 start

POSTSEASON TOTALS: 0 games, 0 starts

TRANSACTIONS: Originally drafted in the second round (60th overall) of the 2006 draft.

PRO: Explosive, tough, all-purpose back who has a knack for the big play ... Broke 10 team records as a rookie running back and kickoff returner ... Finished with 2,250 all-purpose yards, the third-most by a rookie in NFL history, and set a team record for all-purpose yards in a season and in a game (303, vs. Indianapolis, Dec. 10) ... Finished with 166 rushes for 941 yards (5.7 avg.) and team-high 13 touchdowns rushing and a team rookie-record 46 receptions for 436 yards and two touchdowns ... Led team with 31 kickoff returns for 860 yards (27.7 avg.) and one touchdown. The 27.7 average was the highest single-season mark in team history. ... Led all NFL rookies and ranked tied for third in the NFL with 16 touchdowns (13 rushing, 2 receiving, 1 kickoff return), including a rushing touchdown in a NFL-record (by a rookie) eight consecutive games ... Led all NFL running backs with a 5.7 average per carry, the highest in team history ... Tied for NFL-lead with six touchdowns of 10-plus vards and ranked tied for third with three touchdowns of 20-plus yards ... Ranked 3rd in the NFL in all-purpose yards in 2006, trailing only Steven Jackson of St. Louis and NFL MVP LaDainian Tomlinson of San Diego (2,323) ... Along with Fred Taylor (231-1,146, 5 TDs), formed the NFL's second-best rushing duo in 2006 and best in team history with 2,087 rushing yards ... Helped Jaguars set a single-season franchise record for rushing vards with 2.541 (158.8 vards per game) ... Fourth-highest drafted running

back by Jacksonville (60th overall), behind Fred Taylor and James Stewart, both first round picks, and Greg Jones (2004, 55th overall) ... Was one of six running backs selected in the first two rounds of the 2006 NFL Draft and ranked first among the group in total TDs (16), total yards (2,250), average per touch (9.2), average per rush (5.7), average per reception (9.5) and was second in rushing yards (941) ... Became only fifth player in UCLA history to lead the team in rushing in all three seasons and left with the school record 4,688 all-purpose yards ...

2006: Played in all 16 games with one start ... Finished with team-record 2,250 all-purpose yards ... Ranked second on the team in rushing with 166 carries for 941 yards with a team-high 13 rushing touchdowns and also ranked second with 46 receptions (team rookie record) for 436 yards and two touchdowns ... Finished with 31 kickoff returns for 860 yards (27.7 avg.) ... Produced three of the top seven single-game all-purpose yards totals in team history ... Registered three 100-yard rushing games and joined Fred Taylor (1998, six 100-yard games) as the only rookies in team history to rush for 100plus yards ... Scored a touchdown in eight consecutive games, tying Fred Taylor (8, 1998) for most in team history, and registered at least one score in 12 of the last 14 games ... Ranked second in team history with 16 touchdowns (Taylor, 17, 1998) in a season and was also second to Taylor (14) for most rushing touchdowns as a rookie with 13 ... Ranked 8th

Brown had 306 on November 28, 1998 for Oakland, Had a 93-vard kickoff return against the Colts, the third-longest in team history, and also scored on a 18vard run on the second offensive play and a 48-yard scamper in the second quarter ... Named AFC Special Teams Player of the Week and was presented the NFL Player of the Day Golden Peacock Award by NBC following the Colts game ... Led team with a career-high 25 carries for 98 vards and one touchdown at Tennessee on Dec. 17 along with three receptions for 47 vards ... Made first career start on Dec. 24 vs. New England and led team with 19 carries for 131 yards and two touchdowns along with six receptions for 41 yards ... Scored on a 74-yard run against the Patriots, the second-longest touchdown run in team history ... Led team with 12 rushes for 46 yards and one touchdown in season-finale at Kansas City on Dec. 31, surpassing former Baltimore Colt Curtis Dickey (1980) for the NFL rookie record with a rushing touchdown in his eighth consecutive game.

rookie and were the most since Tim

COLLEGE: Started 22 of 36 games in three seasons and finished with 2,503 rushing yards on 481 carries along with 26 touchdowns ... Recorded 64 career receptions for 819 vards and seven touchdowns ... Left school following his junior season and was only the fifth player in school history to lead the team in rushing in all three seasons and also served as a punt and kickoff returner where he set the school record with 4,688 all-purpose yards ... As a senior, was consensus All-America selection as all-purpose back and All-Pac 10 first-team selection as punt returner ... Majored in history.

in the AFC and 15th in the NFL with 1.377 yards from scrimmage ... Ranked 3rd in the NFL with a 27.7 kickoff return average ... Recorded first career 100-yard rushing game with 103 yards on 13 carries on Sept. 24 at Indianapolis along with four receptions for 32 yards and a seven-yard Byron touchdown reception from Leftwich. Returned four kickoffs for 109 yards (27.3 avg.) against the Colts and finished with 244 all-purpose yards ... Scored on a 51-vard touchdown pass from Leftwich on Oct. 1 at Washington. the longest completion of the season for the Jaquars ... Led team with two rushing touchdowns on Oct. 8 vs. New York Jets ... Led team with a career-high seven receptions for 58 yards on Oct. 22 at Houston and added a one-vard touchdown run ... Carried the ball 21 times for 77 vards on Oct. 29 at Philadelphia ... Had four receptions for 56 yards and a threeyard touchdown run on Nov. 12 vs. Houston ... On Nov. 20 vs. New York Giants, he finished with nine carries for 45 yards and one touchdown rushing, two receptions for 16 yards and two kickoff returns for 38 yards ... At Buffalo on Nov. 26, he rushed eight times for 78 vards with runs of 24, 17, 14t and 13 yards. Led team with five receptions for 47 yards against the Bills and recorded three kickoffs for 101 yards with a long of 50 yards ... Scored on a 32-yard run on Dec. 3 at Miami ... Set a team-record for all-purpose vards in a game with 303 vs. Indianapolis on Dec. 10, finishing with 15 rushes for a career-high 161 yards and two touchdowns, one reception for 15 yards, two kickoffs for 109 yards (54.5 avg.) and one touchdown and one punt return for 13 yards. The 303 all-purpose yards ranked fourth in NFL history by a

MAURICE KNOWS HIS WAY TO THE END ZONE

Maurice Jones-Drew led the Jaquars in 2006 with 16 touchdowns (13 rushing, 2 receiving, 1 return), which ranked fifth among all rookies since 1990. Jones-Drew led all rookies with 16 touchdowns and ranked tied for third in the NFL. Jones-Drew scored a touchdown in 12 of the last 14 games and had all 16 touchdowns in those 14 games.

MOST TOUCHDOWNS BY A ROOKIE SINCE 1990

RK	PLAYER	YEAR	TDS
1.	Randy Moss, Minnesota	1998	17
	Fred Taylor, Jacksonville	1998	17
	Edgerrin James, Indianapolis	1999	17
	Clinton Portis, Denver	2002	17
5.	Maurice Jones-Drew, Jacksonville	2006	16
6.	Mike Anderson, Denver	2000	15
	Curtis Martin, New England	1995	15



PERSONAL: Single ... Lives in Antioch, Calif. ... Attended De La Salle (Concord, Calif.) High ... Lettered three times in football ... Parade, Prep Star and Super Prep All-America selection who was also a member of the Super Prep Elite 50 team, in addition to earning that publication's FarWest Offensive Player of the Year honors ... Added All-West accolades from Tom Lemming's Prep Football Report and was a Max Emfinger six-star selection as all-purpose back ... Earned Tacoma News Tribune Western 100, firstteam All-State, State Running Back of the Year and Long Beach Press-Telegram Best in the West honorable mention recognition ... Member of team that extended the school's game winning streak to 138 games ... Gained 1,457 yards rushing, averaging 11.9 yards per attempt, and had 26 total touchdowns in 12 games as a senior ... Four-year member of the track team as a sprinter ... Has worn a Superman t-shirt underneath his jersey since he was 10-years old playing Pop Warner football in Pinole, Calif. ... Hosted a football camp for youth in summer of 2006 ... Active participant of the Jaguars Rookie Club that included community visits to local children's hospital, elementary schools, feeding the homeless, youth football camps, local high school football practices and a variety of other outreach activities ... Attended surprise birthday party for 20-year old JT Townsend Taped PSA Florida/Georgia Blood Alliance to promote annual blood drive ... Partnered with local chapter of Character Counts ... Represented Jaquars during Super Bowl XLI in South Florida for annual Taste of the NFL hunger-relief fundraiser ... Supports and attends team sponsored events like Operation Blessing, Food Drive Kick-off, Jaguars Taste of the NFL dinner and the Jacksonville Jaguars Foundation Playbooks reading initiative ... Participates in the charitable efforts of teammates ... Full name: Maurice Christopher Jones-Drew.

MAURIC	E JONES-D	REW'S	REGULAI	R SEASO	N STATI	STICS	
RUSHING 2006 Jacksonville	GP/GS 16/ 1	NO 166	YDS 941	AVG 5.7	LG 74t*	TD 13*	
RECEIVING	GP/GS	NO	YDS	AVG	LG	TD	
2006 Jacksonville	16/ 1	46	436	9.5	51t*	2 F RET IIRNS	

 RETURNS
 NO
 FC
 YDS
 AVG
 LG
 TD
 NO
 YDS
 AVG
 LG
 TD

 2006
 Jacksonville
 1
 0
 13
 13.0
 13
 0
 31*
 860*
 27.7#
 93t*
 1

* Team leader # Team record

	MAURICE JON	ES-DRE	W'S 100-YA	RD RUSI	HING GAN	MES	
DATE	OPPONENT	NO	YDS	AVG	LG	TD	
9/24/06	at Indianapolis	13	103	7.9	26	0	
12/10/06	vs. Indianapolis	15	166	11.1	48t	2	
12/24/06	vs. New England	19	131	6.9	74t	2	

MAURICE JONES-DREW'S REGULAR SEASON SINGLE-GAME CAREER HIGHS

Rushing attempts: 25 (12/17/06 at Tennessee) Rushing yards: 166 (12/10/06 vs. Indianapolis) Longest run: 74t (12/24/06 vs. New England)

Rushing touchdown: 2 (3 times, last 12/24/06 vs. New England) Longest rushing touchdown: 74t (12/24/06 vs. New England)

Receptions: 7 (10/22/06 at Houston)
Receiving yards: 58 (10/22/06 at Houston)
Longest reception: 51t (10/1/06 at Washington)

Receiving touchdown: 1 (9/24/06 at Indianapolis, 10/1/06 at Washington)

All-purpose yards: 303 (12/10/06 at Indianapolis) Combined yards: 181 (12/10/06 at Indianapolis)



6-5 • 250 LBS. • MARSHALL • EXP. 5TH YEAR BORN JANUARY 14, 1980 • WASHINGTON, D.C. ACQ. 1ST ROUND OF 2003 DRAFT

GAMES PLAYED/STARTED: 2003 (15/13), 2004 (14/14), 2005 (11/11, 1/1), 2006 (6/6)

NFL TOTALS: 46 games, 44 starts POSTSEASON TOTALS: 1 game, 1 start

TRANSACTIONS: Originally drafted in the first round (seventh overall) of the 2003 draft.

PRO: Fifth-year quarterback has a 24-20 career record as a starter ... Career passing totals include 789 of 1,344 for 9,042 yards with 51 touchdowns and 36 interceptions for a 80.5 passer rating and plus-15 TD/Int. differential ... Recorded 120 rushes for 364 yards and eight touchdowns ... Missed 15 games the last two seasons with injuries, including 10 games in 2006 with an ankle injury ... Ranked second in team history for touchdowns, passing yards, completions, attempts, completion pct. and passer rating ... Was ninth quarterback to start a game in franchise history and has second-most victories (24) behind Mark Brunell (63) ... Set career-best numbers in 2005 with 15 touchdowns against only five intercep-

tions for a 89.3 passer rating ... Has thrown for 300 yards in four career games including a career-high 357 yards at San Diego on Oct. 10, 2004 ... Has thrown for 100-plus yards in 15 different quarters including a career-high 213 yards in fourth quarter at San Diego on Oct. 10, 2004 ... Career totals in red zone include 27 touchdowns with only one interception for 94.9 passer rating ... Has produced 14 100-plus rating games and 13 games with multiple touchdown passes ... One of the most successful rookie quarterbacks in NFL history ... Finished rookie season with 2,819 passing yards, fourth-highest total for a rookie quarterback in NFL history behind Peyton Manning (3,739), Chris Weinke (2,931)

STARTING RECORDS OF JAGUARS QUARTERBACKS

	Steve Beuerlein	Mark Brunell	Rob Johnson	Steve Matthews	Jamie Martin	Jonathan Quinn	Jay Fiedler	David Garrard	Byron Leftwich
	1995	1995-03	1995-97	1997	1998, 2000		1999	2002-06	2003-06
1995	1-5	3-7	-	-	-	-	-	-	-
1996	-	9-7	_	-	_	_	_	_	-
1997	-	9-5	1-0	1-0	_	_	_	_	-
1998	-	10-3	_	-	0-1	1-1	_	_	-
1999	-	13-2	_	-	-	_	1-0	_	_
2000	-	7-9	_	-	-	_	_	_	_
2001	-	6-9	_	-	-	0-1	_	_	_
2002	-	6-9	_	-	-	_	_	0-1	_
2003	-	0-3	_	-	-	_	_	_	5-8
2004	-	-	_	-	-	_	_	1-1	8-6
2005	-	_	_	-	-	_	_	4-1	8-3
2006	-	_	-	-	-	_	_	5-5	3-3
Total	s 1-5	63-54	1-0	1-0	0-1	1-2	1-0	10-8	24-20

and Rick Mirer (2,833) ... Jaguars No. 1 draft choice in 2003, tied for 11th in AFC with a 73.0 passer rating, which was the fourth-highest of the 37 quarterbacks who had been drafted in the first round since 1983 ... Was record-setting passer in college ... Seventh overall selection in 2003 is highest-drafted quarterback ever by Jaguars (fourth in franchise history) ...

2006: Started first six games and finished the season with 1,159 passing yards, completing 108 of 183 passes for seven touchdowns and five interceptions ... Added 25 rushes for 41 yards and two touchdowns ... Was inactive for four games with an ankle injury and was placed on injured reserve on Dec. 1 ... Completed 23 of 34 passes (67.6 pct.) for 237 vards and 1 TD in season-opening win against Dallas on Sept. 10 and had a three-yard touchdown run. Completed 10 consecutive passes in the second half against the Cowboys ... Was 26 of 39 passing for 260 yards against Pittsburgh on Sept. 18 on Monday Night Football ... Scored on a four-yard touchdown run at Indianapolis on Sept. 24 and completed 16 of 28 passes for 107 yards, 1 TD and 2 ints. ... A week later at Washington on Oct. 1, completed 20 of 34 passes for 290 vards, 3 TDs and 2 ints, for a 103.8 passer rating in his first game in his hometown. Hooked up with Maurice Jones-Drew on 51-yard touchdown pass and hit Reggie Williams for scoring plays of 33 and 21 yards against the Redskins ... Threw 50th career touchdown pass to George Wrighster on Oct. 8 vs. New York Jets as he finished 9 of 20 passing for 140 yards and 2 TDs ... Completed 14 of 28 passes for 125 yards on Oct. 22 at Houston, his

final game of the season.

COLLEGE: One of the most prolific passers in college football history, setting Mid-American Conference career records for passing yards and total offense ... Three-year starter who completed 939 of 1,442 passes (65.1 percent) for 11,903 vards, 89 touchdowns and only 28 interceptions, while amassing 12,090 yards of total offense on 1,632 plays ... Finished sixth in voting for Heisman Trophy as a senior and was first-team All-Mid American Conference ... Became first repeat winner of conference's Offensive Player of the Year in a decade ... Started 12 games as a senior and completed 331 of 491 passes for 4,268 yards, 30 touchdowns and 10 interceptions ... Was inducted into the Marshall University Hall of Fame in 2007 ... Graduated with a degree in business.

Lives PERSONAL: Single Jacksonville ... Attended H.D. Woodson High in Washington, D.C. ... Lettered in football, basketball and baseball ... Named All-Metro, George Michael's Golden 11 and Offensive Player of the Year as a senior ... For the second consecutive year hosted a group of 50 children from local elementary schools for every Jaguars home game ... Participated in the JCPenny Take a Player to School program ... Actively supports the charitable efforts of his teammates ... Supports the Jacksonville Jaguars Foundation Playbooks reading initiative ... Supports community agencies Participated in Ernest Wilford and James Harris' celebrity golf tournaments in 2005 ... Full name: Byron Antron Leftwich.

BYR	UN 4421	WGH	S REG	ULAR	SEASO!	1574	1510	5		
PASSING	GP/GS	ATT	СМР	PCT	YDS	TD	INT	LG	RTG	
2003 Jacksonville	15/13	418	239	57.2	2,819	14	16	84t	73.0	
2004 Jacksonville	14/14	441	267	60.5	2,941	15	10	65	82.2	
2005 Jacksonville	11/11	302	175	57.9	2,123	15	5	45t	89.3	
2006 Jacksonville	6/6	183	108	59.0	1,159	7	5	51t	79.0	
NFL totals: 4 years	46/44	1,344	789	58.7	9,042	51	36	84t	80.5	•

RUSHING	GP/GS	NO	YDS	AVG	LG	TD	RECORD AS STARTER
2003 Jacksonville	15/13	25	108	4.3	18	2	5-8
2004 Jacksonville	14/14	39	148	3.8	17	2	8-6
2005 Jacksonville	11/11	31	67	2.2	9	2	8-3
2006 Jacksonville	6/6	25	41	1.6	7	2	3-3
NFI totals: 4 years	46/44	120	364	3.0	18	8	24-20

SACKED-YARDS: 2003: 19-90, 2004: 25-114, 2005: 23-110, 2006: 9-48 (Totals 76-362)

PASSING	GP/GS	ATT	CMP	PCT	YDS	TD	INT	LG	RTG
2005 Jacksonville	1/ 1	31	18	179	58.1	0	1	24	61.1

 RUSHING
 GP/GS
 NO
 YDS
 AVG
 LG
 TD
 RECORD AS STARTER

 2005
 Jacksonville
 1/1
 3
 26
 8.7
 18
 0
 0-1

SACKED-YARDS: 2005: 4-30

BYRON LEFTWICH'S REGULAR SEASON SINGLE-GAME CAREER HIGHS

Pass attempts: 54 (10/10/04 at San Diego) Pass completions: 36 (10/10/04 at San Diego) Yards passing: 357 (10/10/04 at San Diego)

Touchdowns passing: 3 (11/20/05 at Tennessee, 10/1/06 at Washington) Longest pass completion: 84t (9/28/03 at Houston to Troy Edwards)

Rushing attempts: 10 (1/2/05 at Oakland) Rushing yards: 41 (1/2/05 at Oakland) Longest run: 18 (12/28/03 at Atlanta)

Rushing touchdown: 1 (eight times, last 9/24/06 at Indianapolis)

	BYRON	1441	WICH	VS. TH	= N/=	(RE	GULA	R SEAS	SON)
				PASS	SING				RUSHING
OPPONENT	GAMES	ATT	CMP	YDS	PCT	TD	INT	RAT	NO YDS TD
Arizona	1	2	2	18	100.0	0	0	104.2	0 0 0
Atlanta	1	32	19	167	59.4	1	0	83.7	3 33 0
Baltimore	2	64	38	419	59.4	2	1	82.7	4 3 0
Buffalo	2	44	25	239	56.8	2	2	68.3	2 11 0
Chicago	1	45	25	242	55.5	2	1	76.3	4 8 0
Cincinnati	1	24	10	161	41.6	2	0	92.5	5 0 0
Dallas	1	34	23	237	67.6	1	1	85.0	5 7 1
Denver	2	50	28	360	56.0	2	2	75.4	3 11 0
Green Bay	1	20	9	121	45.0	2	0	98.1	3 9 0
Houston	6	172	99	1,030	57.6	3	6	66.3	13 43 1
Indianapolis	6	155	100	1,134	64.5	6	3	91.2	14 34 2
Kansas City	1	36	24	298	66.6	2	0	110.6	3 25 1
Miami	1	42	24	256	57.4	0	3	45.3	5 24 1
Minnesota	1	34	19	235	55.9	1	0	87.3	0 0 0
New England	1	40	21	288	52.5	1	2	63.3	3 10 0
New Orleans	1	17	9	131	52.9	1	2	58.3	2 23 0
New York Jets		76	42	489	55.3	4	2	81.5	6 14 0
Oakland	1	28	15	149	53.6	0	1	54.0	10 41 0
Pittsburgh	3	101	61	705	60.4	2	2	79.8	7 9 0
San Diego	2	82	55	693	67.1	3	2	95.2	5 9 1
Seattle	1	31	17	252	54.8	2	0	103.2	4 9 0
St. Louis	1	31	18	213	58.0	2	1	87.2	1 9 0
Tampa Bay	1	34	20	224	58.8	2	0	98.2	3 3 0
Tennessee	4	116	66	691	56.9	5	4	74.3	10 15 1
Washington	1	34	20	290	58.8	3	1	103.8	5 14 0

BYRON LEFTWICH'S TOP GAMES

Byron Leftwich has produced 12 100-plus rating games in his career as a starter. The Jaguars are 9-3 in those 10 starts. He recorded a 100-plus rating in two of six games in 2006:

DATE	OPPONENT	W/L	RATING	PASSING TOTALS
10/5/03	vs. San Diego	W	132.4	19-28-336, 2 TDs
9/26/04	at Tennessee	W	102.9	14-20-124, 1 TD
10/3/04	vs. Indianapolis	L	101.5	29-41-318, 1 TD
10/17/04	vs. Kansas City	W	110.6	24-36-298, 2 TDs
10/24/04	at Indianapolis	W	116.0	23-30-300, 2 TDs
12/5/04	vs. Pittsburgh	L	105.2	16-27-268, 1 TD
9/11/05	vs. Seattle	W	103.2	17-31-252, 2 TDs
9/25/05	at New York Jets	W	103.0	16-23-177, 2 TDs
11/6/05	vs. Houston	W	115.1	19-25-218, 1 TD
11/20/05	at Tennessee	W	104.9	22-38-258, 3 TDs
10/1/06	at Washington	L	103.8	20-34-290, 3 TDs
10/8/06	vs. New York Jets	W	102.1	9-20-140, 2 TDs


















6-6 • 270 LBS. • UCLA • EXP. 2ND YEAR BORN MAY 19, 1984 • LONG BEACH, CALIFORNIA ACQ. 1ST ROUND OF 2006 DRAFT

GAMES PLAYED/STARTED: 2006 (15/3)

NFL TOTALS: 15 games, 3 starts

POSTSEASON TOTALS: 0 games, 0 starts

TRANSACTIONS: Originally drafted in the first round (28th overall) of the 2006 draft.

PRO: Gifted playmaker who played in 15 games with three starts as a rookie ... Finished with 13 receptions for 126 yards (9.7 avg.) and one touchdown in 2006 ... Has great size and athletic ability ... Selected with 28th overall pick in 2006 NFL Draft ... Highest drafted tight end in Jaguars history, only fourth overall, and first since George Wrighster in 2003 ... Winner of 2005 Mackey Award, given to nation's top collegiate tight end ... Second tight end taken in the 2006 draft behind Maryland's Vernon Davis (6th overall) ... Was teammate with Jaguars RB/KR Maurice Jones-Drew at UCLA ... Former basketball player who was heavily recruited in college ...

2006: Played in 15 games with three starts ... Recorded 13 receptions for 126 yards and one touchdown ... Missed final three preseason games after suffering ankle injury at Miami on Aug. 12 in preseason opener ... Was inactive for season-opener on Sept. 10 vs. Dallas ... Recorded two receptions for 40 yards on Oct. 1 at Washington, including a season-long 31yard catch that helped set up a Jaguars touchdown ... Started first career game on Oct. 8 vs. New York Jets ... Had two receptions for 11 yards on Nov. 5 vs. Tennessee ... Made one reception for six yards on Nov. 12 vs. Houston and one reception for nine yards on Nov. 20 vs. New York Giants ... Scored on one-yard pass from David

Garrard on Nov. 26 at Buffalo ... Caught three passes for 27 yards with a long of 14 on Dec. 17 at Tennessee ... In season-finale at Kansas City on Dec. 31, had two receptions for 13 yards.

COLLEGE: Winner of 2005 Mackey Award, given to nation's top tight end ... Started 32 of 49 games in four seasons ... Holds school record for tight ends with career totals of 126 receptions for 1,571 yards and 21 touchdowns ... Unanimous All-America and All-Pac 10 selection as a senior, finishing with 59 receptions for 741 yards and 10 touchdowns ... Was second among Division I-A tight ends with 4.83 receptions per game as a senior ... Majored in history.

PERSONAL: Single ... Resides in Long Beach, Calif. ... Attended Poly (Long Beach, Calif.) High ... Was heavily recruited in basketball where he lettered for three years ... Played quarterback as a freshman before moving to tight end for final three seasons ... Earned Parade All-America, Super Prep Elite 50 and Super Prep All-America as senior ... Had 44 receptions for 710 yards and seven sacks as a defensive end as a senior ... Active participant of the Jaguars Rookie Club that included community visits to local children's hospital, elementary schools, feeding the homeless, youth football camps, local high school football practices and a variety of other outreach activities ... Full name: Marcedes Alexis Lewis.

MARCEDES LEWIS' REGULAR SEASON STATISTICS

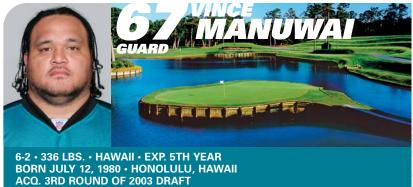
RECEIVING	GP/GS	NO	YDS	AVG	LG	TD
2006 Jacksonville	15/ 3	13	126	9.7	31	1











GAMES PLAYED/STARTED: 2003 (15/14), 2004 (16/16), 2005 (16/16), 2006 (16/16)

NFL TOTALS: 63 games, 62 starts
POSTSEASON TOTALS: 1 game, 1 start

TRANSACTIONS: Originally drafted in the third round (72nd overall) of the 2003 draft.

PRO: Durable guard who has missed only one game in four seasons ... Has started 62 of 63 games in four seasons at guard including every game the last three seasons ... Jaguars ranked sixth in rushing from 2003-06 with a 131.6 average ... Played major role on offensive line in 2006 that helped set single-season franchise record for rushing yards (2,541) and also the single-game record for rushing yards (375, vs. Ind.) ... Considered one of the steals of the 2003 draft ... Third-round pick was the second guard drafted after Eric Steinbach (second round, Bengals) ... First player drafted by Jaguars out of Hawaii ... Second-highest drafted guard ever by Jaguars (Brad Meester, 60th in 2000) ...

2006: Started all 16 games at left guard ... Did not miss a snap in 14 games ... Jaguars set a single-season franchise record for rushing yards with 2,541 as they averaged 158.8 yards per game ... Helped pave the way for a franchise record 5.0-yard rushing average ... As a unit, the Jaguars allowed only 30 sacks ... Part of an offensive line that led Jaguars to a franchise-record 375 rushing yards against Indianapolis on Dec. 10, one of

two 200-yard rushing games. Jaguars surpassed the previous high of 244 rushing yards on Dec. 3, 2000 against Cleveland.

COLLEGE: Three-year starter who could play any position on the line ... Did not allow a quarterback sack in his last 35 games as a starter ... All-America first-team choice by College Football News as a senior ... Majored in sociology.

PERSONAL: Married (Jaime) with daughter Kawaipiilama (5) and sons Kalamaikapo (9), Lototoa (3) and Taimua (2) ... Lives in Jacksonville ... Attended Farrington High in Honolulu ... Earned three letters in both football and track and two letters in basketball and one in paddling ... All-State pick in football ... Firstteam All-League in discus ... Supports and attends team sponsored events including Food Drive and Operation Blessing ... Actively supports the charitable efforts of his teammates ... Enjoys interacting with kids and visiting local community agencies ... Full name: Vincent Keoni Manuwai ... Last name pronounced: MAH-new-why.

ADDITIONAL STATISTICS: 1 reception for minus-1 yard on 11/20/05 at Tennessee





GAMES PLAYED/STARTED: 2003 (16/16), 2004 (16/16), 2005 (16/16, 1/1), 2006 (16/16)

CORNERBACK

NFL TOTALS: 64 games, 64 starts POSTSEASON TOTALS: 1 game, 1 start

TRANSACTIONS: Originally drafted in the second round (39th overall) of the 2003 draft.

PRO: Pro Bowl ballhawking corner who has led the Jaguars in interceptions for three straight seasons ... Has started all 64 games after being drafted in second round of 2003 draft ... Career totals include 303 tackles (226 solo), 20 interceptions, one forced fumble and one fumble recovery ... Owns team record with 20 career interceptions ... Ranked second in team history with 267 career interception return yards ... Became first Jaguars cornerback to be voted to the Pro Bowl as he was named a starter in 2006, the fourth consecutive season the Jaguars have had a defensive player in the Pro Bowl ... Ranked tied for third in the NFL with a team-record eight interceptions in 2006 ... Leads all defensive backs selected in the 2003 draft with 20 interceptions ... Helped club set a franchise record with 20 interceptions in 2006, one year after tying the franchise record of 19 interceptions in 2005 ... Became only fifth Jaguar to make 16 starts as a rookie, starting six games at free safety and 10 at cornerback ... One of five Jaguars defenders to return an interception for a touchdown as he scored in

an overtime win at Pittsburgh on Oct. 16, 2005 ... Joined OT Brian DeMarco (1995), CB Fernando Bryant (1999), G Brad Meester (2000) and OT Maurice Williams (2001) as the only Jaguars rookies who started 16 games ... Native Jacksonville and first player chosen by Jaguars out of Bethune-Cookman ... Fourth-highest defensive back ever chosen by Jaguars after Donovin Darius (No. 25 in 1999), Fernando Bryant (No. 26 in 1999), and Reggie Nelson (No. 21 in 2007) ... Was one of college football's best ever at intercepting the football (14 in 2002, 31 total) ...

2006: Started all 16 games at LCB for the fourth straight season ... Voted as starter for Pro Bowl and was named to Associated Press All-Pro team Recorded 71 tackles (54 solo) and teamrecord eight interceptions for 146 interception return yards ... The eight interceptions surpassed the previous singleseason record of six set by Aaron Beasley (1999) and Marlon McCree (2002) ... The 146 interception return yards ranked second in team history ... Had eight tackles

JAGUARS CAREER INTERCEPTIONS LEADERS

RK.	NAME	INT.	RK. NAME	INT.
1.	Rashean Mathis (2003-06)	20	Jason Craft (1999-2003)	7
2.	Aaron Beasley (1996-2001)	15	Marlon McCree (2001-02)	7
3.	Donovin Darius (1998-2006)	14	Mike Peterson (2003-06)	7
4.	Chris Hudson (1995-98)	8	Deon Grant (2004-06)	7
5.	Dave Thomas (1995-99)	7		

and one interception against Dallas in the season-opener on Sept. 10 ... Against Pittsburgh on Sept. 18, he put together one of the best games of his career with two fourth quarter interceptions. Named AFC Defensive Player of the Week for his performance against the Steelers ... Had one interception along with five tackles on Oct. 1 at Washington ... Posted second multi-interception game of the season as he intercepted Tennessee QB Vince Young twice on Nov. 5. Returned second interception 55 vards to the Titans' oneyard line ... Made five tackles (three solo) and two quarterback pressures on Nov. 12 vs. Houston ... Collected his teamrecord seventh interception on Dec. 3 at Miami along with seven tackles and three passes defensed, including a deflection in the end zone that was intercepted by Gerald Sensabaugh ... Concluded season with five tackles and one interception on Dec. 31 at Kansas City.

COLLEGE: Three-time Division I-AA All-America who intercepted 31 passes in four years, starting 43 of 45 games played ... Played both cornerback and free safety, in addition to excelling as a punt returner and a sprinter on track team ...

Three-time All-Conference ... Was first defensive back to win the Buck Buchanan Award (Division I-AA's top defensive player), after shattering I-AA season records for interceptions and interception return yards as a senior ... Set NCAA single-season record as a senior with 14 interceptions for 455 yards and three touchdowns.

PERSONAL: Single Lives Jacksonville ... Attended Englewood High in Jacksonville ... Second-team All-State, first-team All-Conference and All-City selection ... Avid golfer ... Serves on the Jacksonville Parks, Recreation, Entertainment and Conservation Advisory Board ... Enjoys speaking to elementary and high school students ... Supports and attends team sponsored events and the Jacksonville Jaquars Foundation Playbooks reading initiative ... Actively supports the charitable efforts of his teammates ... Served as a contestant on Wheel of Fortune NFL Week ... Hosts a local television show in Jacksonville ... Brother, Jerry Williams, played for Jacksonville Jam of the American Basketball Association in 2006-07 ... Full name Rashean Jamil Mathis.

RASHEAN MATHIS' REGULAR SEASON STATISTICS

TACKLES	GP/GS	TKL	SOLO	ASST	ST	SACKS	FF	FR
2003 Jacksonville	16/16	91	72	19	3	0.0	0	1
2004 Jacksonville	16/16	71	54	17	1	0.0	1	0
2005 Jacksonville	16/16	70	46	24	4	0.0	0	0
2006 Jacksonville	16/16	71	54	17	2	0.0	0	0
NFL totals: 4 years	64/64	303	226	77	10	0.0	1	1
INTERCEPTIONS	GP/GS	NO	YDS	AVG	LG	TD		
2003 Jacksonville	16/16	2	0	0.0	0	0		
2004 Jacksonville	16/16	#5	42	8.4	21	0		
2005 Jacksonville	16/16	*5	79	15.8	41t	1		
2006 Jacksonville	16/16	@8	146	18.3	55	0		
NFL totals: 4 years	64/64	@20	267	13.4	55	1		
PUNT RETURNS	GP/GS	NO	FC	YDS	AVG	LG	TD	
2003 Jacksonville	16/16	2	3	7	3.5	6	0	
2004 Jacksonville	16/16	1	0	8	8.0	8	0	
2005 Jacksonville	16/16	1	0	-1	-1.0	-1	0	
2006 Jacksonville	16/16	2	1	9	4.5	9	0	
NFL totals: 4 years	64/64	6	4	23	3.8	9	0	

ADDITIONAL STATISTICS: 1 kickoff return for 7 yards in 2003; Had fumble recovery on kickoff 9/11/05 vs. Seattle, blocked FGA 10/2/05 vs. Denver; deflected punt on 10/16/05 at Pittsburgh, recovered muffed kickoff 12/11/05 vs. Indianapolis.

* Team leader # Sh

Shared team lead

@ Team record

RASHEAN MATHIS' POSTSEASON STATISTICS

 TACKLES
 GP/GS
 TKL
 SOLO
 ASST
 ST
 SACKS
 FF
 FR

 2005
 Jacksonville
 1/ 1
 6
 3
 3
 1
 0.0
 0
 0













GAMES PLAYED/STARTED: 2002 (11/1, 2/0), 2003 (12/3), 2004 (16/2, 2/0), 2005 (16/0), 2006 (16/0)

NFL TOTALS: 71 games, 6 starts

POSTSEASON TOTALS: 4 games, 0 starts

TRANSACTIONS: Originally drafted by Atlanta in the fifth round (148th overall) of the 2002 draft ... Signed as an unrestricted free agent by Carolina 3/21/06 ... Released by Carolina 3/2/07 ... Signed as a veteran free agent 3/26/07.

PRO: Excellent special teams performer who has played in all 16 games for three consecutive seasons ... Spent four seasons with Atlanta from 2002-05 before playing last season with Carolina ... Career totals include 46 special teams tackles, 42 tackles (30 solo), one sack, one fumble recovery and five passes defensed ... Ranked second on the Panthers in 2006 with 18 special teams tackles ... Has played in four postseason games ...

2006: Played in all 16 games mainly on special teams ... Ranked second on the team with a career-high 18 special teams tackles.

COLLEGE: Played two seasons at Virginia

NFL totals: 5 years

Tech after transferring from Grossmont (CA) Junior College ... Began college career at Colorado State ... Started 11 games as a senior and finished third on the team with 83 tackles ... Totaled 83 tackles, two sacks and one forced fumble as a junior ... Earned second-team All-America honors for Grossmont (CA) Junior College ... Transferred to Grossmont Junior College from Colorado State in 1998 ... Redshirted as a true freshman at Colorado State.

PERSONAL: Married (Jess) daughter (Mia) ... Lives in Lakeside, Calif. ... Attended El Capitan High (Lakeside, Calif.) ... Played quarterback and free safety ... Full name: Kevin Edward McCadam.

		_							_
TACKLES	GP/GS	TKL	SOLO	ASST	ST	SACKS	FF	FR	
2002 Atlanta	11/ 1	7	4	3	7	0.0	0	0	
2003 Atlanta	12/ 3	23	15	8	5	1.0	0	0	
2004 Atlanta	16/ 2	12	11	1	5	0.0	0	1	
2005 Atlanta	16/ 0	0	0	0	11	0.0	0	0	
2006 Carolina	16/ 0	0	0	0	18	0.0	0	0	

KEVIN McCADAM'S REGULAR SEASON STATISTICS

NFL totals: 5 years	71/ 6	42	30	12	46	1.0	0	1	
KEVI	N McCAD	AM'S	POSTS	EASON	STA	TISTICS			
TACKLES	GP/GS	TKL	SOLO	ASST	ST	SACKS	FF	FR	
2002 Atlanta	2/ 0	0	0	0	2	0.0	0	0	
2004 Atlanta	2/ 0	0	0	0	1	0.0	0	0	

4/0





6-6 • 262 LBS. • FLORIDA • EXP. 4TH YEAR **BORN AUGUST 8, 1981 • MIAMI, FLORIDA** ACQ. 7TH ROUND OF 2004 DRAFT

GAMES PLAYED/STARTED: 2004 (16/7), 2005 (16/1, 1/0), 2006 (15/12)

NFL TOTALS: 47 games, 20 starts

POSTSEASON TOTALS: 1 game, 0 starts

TRANSACTIONS: Originally drafted in the seventh round (249th overall) of the 2004 draft.

PRO: Former seventh-round pick who has developed into a top pass rusher ... Recorded 19.0 career sacks in three seasons since being drafted in the seventh round (249th overall) of the 2004 draft ... Has started 20 of 47 games and has 97 tackles (80 solo), six forced fumbles and one fumble recovery ... Considered one of the steals of the 2004 draft as he ranks third in sacks among the 16 defensive ends selected in the 2004 draft ... Put together the best of season of his career in 2006 as he finished with a career-high 10 sacks in 12 starts and ranked second on the club with 33 quarterback pressures ... Became only the fourth Jaguar in team history to have at least 10 sacks in a season, joining Tony Brackens (12 in 1999 and 11 in 2001), Kevin Hardy (10.5 in 1999) and Gary Walker (10 in 1999) ... Tied for sixth in team history with 19 career sacks ... Has forced at least two fumbles in each of his first three seasons ... Started seven games as a rookie after four defensive ends were lost to seasonending injuries and finished the season with 3.5 sacks ...

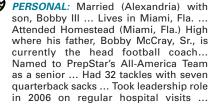
2006: Started a career-high 12 games after being forced to play a larger role on defense following the season-ending injury to Reggie Hayward ... Totaled career-high 49 tackles (42 solo), 10 sacks and two forced fumbles ... Recorded at least one sack in nine of 15 games ... Was inactive for season-opener on Sept. 10 vs. Dallas ... Registered first sack of the season on Sept. 18 vs. Pittsburgh ... Saw

action on 21 plays on Sept. 24 at Indianapolis and recorded one sack ... Made first start of the season at LE on Oct. 8 vs. New York Jets and tallied a team-high two sacks along with seven tackles ... Started at LE at Philadelphia on Oct. 29 and registered six tackles (five solo) and collected two half sacks off Donovan McNabb ... Recorded teamhigh six quarterback pressures in start vs. Tennessee on Nov. 5 ... On Nov. 12 vs. Houston, started and finished with one sack and five solo tackles ... A week later. started on Nov. 20 vs. New York Giants and sacked Eli Manning ... Started at RDE on Dec. 3 at Miami and recorded three tackles, one sack and two quarterback pressures ... Had six tackles (five solo), one sack, one forced fumble and two quarterback pressures on Dec. 17 at Tennessee. Sacked Titans' Vince Young and forced a fumble on the play ... In season finale on Dec. 31 at Kansas City, sacked Trent Green and forced a fumble which was recovered by the Jaguars and led to a touchdown.

COLLEGE: Appeared in 36 games, starting 15 times including 13 games in the final two years ... Recorded 107 tackles with 14.5 sacks, 20.5 stops for losses, 31 quarterback pressures, two pass deflections, one forced fumble and a fumble recovery ... All-Southeastern Conference second-team selection as a senior and All-SEC second-team pick by The Sporting News as a junior ... Majored in recreation program delivery.







Participates in a variety of community outreach activities ... Spent time at a local YMCA where he joined other teammates to help pass out sporting goods equipment to the youth ... Makes regular school visits ... Supports and attends team related events as well as the charitable efforts of his teammates ... Full name: Bobby L. McCray.

BOBBY McCRAY'S REGULAR SEASON STATISTICS								
TACKLES	GP/GS	TKL	SOLO	ASST	ST	SACKS	FF	FR
2004 Jacksonville	16/ 7	25	18	7	0	3.5	2	0
2005 Jacksonville	16/ 1	23	20	3	0	5.5	2	1
2006 Jacksonville	15/12	49	42	7	0	*10.0	2	0
NFL totals: 3 years	47/20	97	80	17	0	19.0	6	1

BOBBY McCRAY'S POSTSEASON STATISTICS

TACKLES	GP/GS	TKL	SOLO	ASST	ST	SACKS	FF	FR
2005 Jacksonville	1/ 0	0	0	0	0	0.0	0	0

^{*} Team leader

CAMES	CTARTED	DV IAC	IIADC D	OOVIES

NO.	PLAYER	YEAR	NO.	PLAYER	YEAR
16	OT Brian DeMarco	1995	5	S Travis Davis	1995
16	CB Fernando Bryant	1999	5	TE Pete Mitchell	1995
16	C Brad Meester	2000	5	DT Seth Payne	1997
16	OT Maurice Williams	2001	3	TE Damon Jones	1997
16	CB/S Rashean Mathis	2003	3	CB Kiwaukee Thomas	2000
15	LB Kevin Hardy	1996	3	RB Elvis Joseph	2001
15	WR Reggie Williams	2004	3	LB Akin Ayodele	2002
14	S Donovin Darius	1998	3	WR Ernest Wilford	2004
14	G Vince Manuwai	2003	3	RB Greg Jones	2004
13	DT John Henderson	2002	3	TE Marcedes Lews	2006
13	QB Byron Leftwich	2003	2	C Michael Cheever	1996
13	LB Daryl Smith	2004	2	LB Eric Westmoreland	2001
12	OT Tony Boselli	1995	2	QB Jonathan Quinn	1998
12	RB Fred Taylor	1998	2	WR R. Jay Soward	2000
12	OT Khalif Barnes	2005	2	S Gerald Sensabaugh	2005
11	S Marlon McCree	2001	1	DE Tony Brackens	1996
11	OT Mike Pearson	2002	1	RB Tavian Banks	1998
11	LB Clint Ingram	2006	1	QB David Garrard	2002
9	LB Bryan Schwartz	1995	1	TE George Wrighster	2003
8	RB James Stewart	1995	1	WR Matt Jones	2005
8	DT Renaldo Wynn	1997	1	FB Derrick Wimbush	2005
7	CB Aaron Beasley	1996	1	RB/KR Maurice Jones Drew	
7	LB T.J. Slaughter	2000	1	CB Dee Webb	2006
7	DE Bobby McCray	2004			
6	FB Patrick Washington	2001			











6-7 • 310 LBS. • TENNESSEE • EXP. 2ND YEAR BORN JANUARY 20, 1985 • HARTSVILLE, SOUTH CAROLINA ACQ. ROOKIE FREE AGENT 2006

GAMES PLAYED/STARTED: 2006 (11/0) NFL TOTALS: 11 games, 0 starts

POSTSEASON TOTALS: 0 games, 0 starts

TRANSACTIONS: Signed as an undrafted rookie free agent 4/30/06.

PRO: Imposing young defensive tackle who played in 11 games as a rookie ... Totaled 21 tackles (15 solo) and one sack ... Was one of only three undrafted rookies to make the opening day roster along with Montell Owens and Richard Collier ... Lettered three seasons at Tennessee before leaving school early as a junior ...

2006: Played in 11 games as reserve DT and also on special teams ... Finished with 21 tackles and one sack ... Saw action in first career game on Sept. 10 vs. Dallas in season-opener ... Participated in 10 plays vs. Pittsburgh on Sept. 18 and recorded one solo tackle ... Saw action on 20 plays as reserve DT at Washington on Oct. 1 ... Recorded half sack and registered four tackles in extensive action on Oct. 8 vs. New York Jets ... Had four tackles and one quarterback pressure in 43 plays at Houston on Oct. 22 ... Recorded career-high 10 tackles (nine solo) and split sack of Vince Young with Rob Meier on Nov. 5 vs. Tennessee ... Was inactive for final five games as he battled a hip injury.


COLLEGE: Three-year letterman at defensive tackle ... Left school following his junior season ... Collected 33 career tackles, six for a loss, and one sack ... Played in nine games as a junior and finished with 13 tackles ... Majored in arts and sciences.

PERSONAL: Single with sons Ataeous and Anthony ... Lives in Columbia, S.C. ... Attended W.J. Keenan (Columbia, S.C.) High ... Named to All-State team as a senior ... Recorded nearly 100 tackles and 15 sacks as a senior ... Active participant of the Jaguars Rookie Club that included community visits to local children's hospital, elementary schools, feeding the homeless, youth football camps, local high school football practices and a variety of other outreach activities ... Supports local military ... Participated in the second annual Shop with the Cops sponsored by the Nassau County Police Department ... Full name: Anthony Dewayne McDaniel.

TONY McDANIEL'S REGULAR SEASON STATISTICS

TACKLES	GP/GS	TKL	SOLO	ASST	ST	SACKS	FF	FR
2006 Jacksonville	11/ 0	21	15	6	0	1.0	0	0





6-6 • 340 LBS. • OKLAHOMA • EXP. 8TH YEAR **BORN JANUARY 11, 1977 • FORT LAUDERDALE, FLORIDA** ACQ. UFA 2006 (MIAMI)

GAMES PLAYED/STARTED: 2000 (8/8), 2001 (9/3), 2002 (12/11), 2003 (16/16), 2004 (16/16), 2005 (7/2), 2006 (11/0)

NFL TOTALS: 79 games, 56 starts

JAGUARS TOTALS: 11 games, 0 starts

POSTSEASON TOTALS: 0 games, 0 starts

TRANSACTIONS: Originally drafted by Detroit in the first round (20th overall) of the 2000 draft ... Signed with Miami as an unrestricted free agent on 3/15/05 ... Signed as an unrestricted free agent on 3/16/06.

PRO: Veteran offensive lineman who can play multiple positions ... Has played in 79 games with 56 starts ... Signed with Jaquars as an unrestricted free agent on March 16, 2006 from Miami ... Played in 11 games for the Jaguars last season, primarily on special teams ... Originally a first round draft choice (20th overall) of Detroit in 2000 ...

2006: Played in 11 games as primary backup at RT and on special teams ... Saw action on special teams and limited time at RT vs. Dallas on Sept. 10 ... Was inactive with ankle injury Oct. 22 at Houston, Oct. 29 at Philadelphia, Nov. 5 vs. Tennessee and Nov. 12 vs. Houston ... Returned to action on Nov. 20 vs. New York Giants ... Saw action on special teams on Dec. 24 vs. New England until suffering sternum/chest injury and was inactive for season finale on Dec. 31 at Kansas City.

COLLEGE: Began his career at Navarro Junior College in Corsicana, Texas where he was a two-time JUCO All-America ... Transferred to Oklahoma for final two seasons... Started all 12 games at right tackle as a senior and was a first-team All-Big 12 pick and a third-team All-America selection.

PERSONAL: Married (Octavia) with two sons, Lamonte and Marcus, and a daughter, Shantia ... Lives in Deerfield Beach, Fla. ... Was rated as one of the top prep linemen in the country as a senior at Deerfield Beach High ... Participated in the 2nd-annual Shop with the Cops sponsored by the Nassau County Police Department ... Supports local military ... Traveled to Africa in the 2006 offseason with other NFL players to conduct football clinics on behalf of Athletes in Action ... Hosted annual Fall Festival event for Boys & Girls Club in South Florida ... Sits on the Board of Directors at the Broward County Boys & Girls Club ... Partner of the McDougle Brothers Foundation, a non-profit organization, and the Broward Country Athletic Association which helps with scholarships ... Owns a real estate and mortgage company in South Florida ... Purchased rings for the Deerfield Beach Girls basketball team, which won the Florida Class 6A state title two straight years ... Is a cousin of Vikings S Tyrone Carter and Bears DT Tommie Harris ... Brother, Jerome, plays for the Philadelphia Eagles ... Full name: Stockar McDougle.











GAMES PLAYED/STARTED: 2000 (16/16), 2001 (16/16), 2002 (16/16), 2003 (16/16), 2004 (16/16), 2005 (12/12), 2006 (16/16)

NFL TOTALS: 108 games, 108 starts POSTSEASON TOTALS: 0 games, 0 starts

TRANSACTIONS: Originally drafted in the second round (60th overall) of the 2000 draft.

PRO: Veteran center who has started 108 games, tied with Fred Taylor for the sixthmost in team history ... One of only nine players to see action in 100 games as a Jaguar and one of six to start at least 100 games ... Is the only Jaguars player to start the first 92 regular season games after being drafted ... Streak ended when he tore his biceps tendon at Cleveland on Dec. 4, 2005 and was placed on injured reserve ... Made the transition from guard to center in 2003 after three years as starter at left guard ... Returned to his collegiate position, though he had never played center in a NFL game, and anchored one of the best offensive lines in the NFL in 2003 ... Directed signals for Jaguars offense that ranked sixth in the NFL in rushing from 2003-06 with a 131.6 average ... Played major role on offensive line in 2006 that helped set single-season franchise record for rushing yards (2,541) and also the single-game record for rushing yards (375, vs. Ind.) ... Second-round draft choice in 2000 has the potential to be a Pro Bowler ... Was the eighth rookie in franchise history to start the season opener and the third rookie to start all 16 games ... First center chosen in the 2000 draft, selected with the 60th pick in the draft ... Tied with Michael Cheever (1996) as highest-drafted centers ever by the team ...

2006: Started all 16 games at center and did not miss a snap ... Sixth time in seven seasons he did not miss a game ... Jaguars set a single-season franchise record for rushing yards with 2,541 as they averaged 158.8 yards per game ... Helped pave the way for

a franchise record 5.0-yard rushing average ... As a unit, the Jaguars allowed only 30 sacks ... Part of an offensive line that led Jaguars to a franchise-record 375 rushing yards against Indianapolis on Dec. 10, one of two 200-yard rushing games. Jaguars surpassed the previous high of 244 rushing yards on Dec. 3, 2000 against Cleveland.

COLLEGE: Four-year starter at center and three-time Gateway Conference firstteam honoree ... Named to Division I-AA Associated Press and Coaches All-America team as a senior ... Named to the 1999 GTE Academic All-America team ... Graduated with a degree in business management and 3.76 G.P.A.

PERSONAL: Married (Jamie) with daughters Lily and Emma ... Lives in Jacksonville ... Two-time All-District selection as a linebacker, adding All-State first-team honors as a lineman in his senior year at Aplington-Parkersburg (Iowa) High ... Helped lead team to state title as a junior ... Lettered in football, basketball, baseball and track ... Graduated with a 3.8 grade point average ... Participates in numerous charity golf events during the offseason ... Actively supports numerous team community programs, including Jaguars Foundation's on-going reading initiative (Playbooks) and the Honor Rows program, in which local at-risk youth earn seats to Jaguars games after achieving academic and/or behavioral goals ... Actively supports team community initiatives ... Participated in HabiJax build ... Supports the Children's Miracle Network ... Full name: Bradley Ryan Meester.





GAMES PLAYED/STARTED: 2000 (16/0), 2001 (16/0), 2002 (16/7), 2003 (16/0), 2004 (11/8), 2005 (16/2, 1/0), 2006 (16/8)

NFL TOTALS: 107 games, 25 starts

POSTSEASON TOTALS: 1 game, 0 starts

TRANSACTIONS: Originally drafted in the seventh round (241st overall) of the 2000 draft.

PRO: Plays valuable role along the defensive line with the ability to play both tackle and end ... Has played in 107 games in seven seasons with 25 starts ... Career totals include 224 tackles (161 solo), 15.5 sacks, three forced fumbles and three fumbles recovered ... Eighteen of his 25 career starts have been at DE ... One of nine players in team history to play in 100 games ... Played in all 16 games in 2006 for the sixth time in seven years ... Ranked second on the team in 2006 with five sacks, third-most among AFC defensive tackles ... Led all AFC defensive tackles with a career-high six sacks in 2005 and ranked third in the NFL ... Had streak of four consecutive games with a sack in 2005 ... Started eight games at defensive end before being placed on injured reserve with a broken leg in 2004 ...

Ended streak of 75 consecutive games played since being drafted in 2000 ... Seventh-round draft choice in 2000 NFL draft ... One of two foreign born players on the roster (Reggie Williams, Landstuhl, Germany) ...

2006: Started a career-high eight of 16 games and registered 45 tackles (37 solo), five sacks and one fumble recovery ... Started three games at LDE after the opening day injury to Reggie Hayward and moved back inside and started at DT for five games with Marcus Stroud out with an injury ... Started at LDE on Sept. 18 vs. Pittsburgh and recorded two solo tackles and one quarterback pressure ... Started at RDT in place of injured Marcus Stroud on Oct. 8 vs. New York Jets and had five solo tackles, one for a loss and

JAGUARS SAFETIES SCORED

In 12 seasons, the Jaguars have scored nine safeties on defense and special teams.

DATE	OPPONENT	RESULT
Sept. 26, 1999	vs. Tennessee	Hentrich runs out of endzone
Oct. 3, 1999	at Pittsburgh	Ball out of endzone
Oct. 3, 1999	at Pittsburgh	Smeenge sack of Stewart in endzone
Nov. 11, 2001	vs. Cincinnati	Brackens sack of Kitna in endzone
Dec. 30, 2001	vs. Kansas City	Stryzinski runs out of endzone
Oct. 27, 2002	vs. Houston	Westmoreland blocked punt out of endzone
Nov. 24, 2002	at Dallas	Meier tackle of Tucker in endzone
Nov. 21, 2004	vs. Tennessee	Favors sack of McNair in endzone
Dec. 12, 2004	vs. Chicago	Smith sack of Hutchinson in endzone

one sack of Chad Pennington ... Started at RDT at Philadelphia on Oct. 29 and made seven tackles, splitting a sack of Donovan McNabb with Bobby McCray ... On Nov. 5 vs. Tennessee, started at LDT and recorded three tackles and split a sack of Vince Young with Tony McDaniel ... Registered sack of Joey Harrington on Dec. 3 at Miami ... Had three solo tackles. one sack and two quarterback pressures on Dec. 17 at Tennessee ... Saw action as reserve DT on Dec. 31 at Kansas City and finished with two solo tackles and one fumble recovery.

COLLEGE: Started 25 games (including the last 23 straight) in four seasons, never missing a game ... Played both defensive end and defensive tackle, making 133 career tackles ... Started all 12 games as a senior and earned All-Pac 10 Conference

honorable mention ... Graduated with a degree in business.

PERSONAL: Single Lives Jacksonville ... Played defensive end and tight end at Sentinel High in West Vancouver, British Columbia, Canada ... Also played basketball and rugby ... Offensive Most Valuable Player and team captain as a senior in football and captain of basketball team ... All-Provincial League selection as a senior, making 58 tackles ... Also played club hockey ... Supports the Jacksonville Jaguars Foundation Playbooks reading initiative Attends numerous team-related fundraisers ... Represented Jaquars during Super XXXVIII in San Diego for annual Taste of the NFL hunger-relief fundraiser ... Full name: Robert Jack Daniel Meier.

ROB MEIER'S REGULAR SEASON STATISTICS								
TACKLES	GP/GS	TKL	SOLO	ASST	ST	SACKS	FF	FR
2000 Jacksonville	16/ 0	17	11	6	7	0.5	0	0
2001 Jacksonville	16/ 0	21	12	9	16	0.0	0	0
2002 Jacksonville	16/ 7	32	20	12	0	2.0	1	0
2003 Jacksonville	16/ 0	30	25	5	0	1.5	1	1
2004 Jacksonville	11/8	33	21	12	0	0.5	0	0
2005 Jacksonville	16/ 2	47	35	12	0	6.0	1	1
2006 Jacksonville	16/8	45	37	8	0	5.0	0	1
NFL totals: 7 years	107/25	225	161	64	23	15.5	3	3

ADDITIONAL STATISTICS: 2 kickoff returns for 14 yards (8 long) in 2001; 1 safety in 2002

ROB MEIER'S POSTSEASON S	TATISTICS
--------------------------	-----------

TACKLES	GP/GS	TKL	SOLO	ASST	ST	SACKS	FF	FR
2005 Jacksonville	1/ 0	5	4	1	0	1.0	0	0

"BIG HEN" CLOGS UP THE MIDDLE

Two-time Pro Bowl defensive tackle John Henderson is regarded as one of the NFL's top defensive lineman and is a menace to opposing running backs. Henderson ranked third on the team in 2006 with 3.5 sacks, surpassing his total of three sacks in 2005. He ranked tied for among AFC defensive tackles in sacks, while felow teammate Rob Meier finished third. Henderson also is fifth in team history with 22.0 sacks in 80 career games.

AFC DT SACKS LEADERS (2006)			JAGUARS ALL-TIME SACK LEADERS
RK	PLAYER, TEAM	SACKS	RK PLAYER, YEARS SACKS
1.	Warrem Sapp, Oakland	10.0	1. Tony Brackens (1996-2003) 55.0
2.	Vonnie Holliday, Miami	7.0	2. Joel Smeenge (1995-2000) 34.0
3.	Rob Meier, Jacksonville	5.0	3. Kevin Hardy (1996-2001) 28.5
4.	Keith Traylor, Miami	4.0	4. Gary Walker (1999-2001) 22.5
5.	John Henderson, Jacksonvil	lle 3.5	5. John Henderson, (2002-present)22.0
	Tommy Kelly, Oakland	3.5	



GAMES PLAYED/STARTED: 1997 (4/0), 1998 (16/16), 1999 (15/15), 2000 (16/16, 2/2), 2001 (16/16), 2002 (16/16), 2003 (16/16), 2004 (16/16), 2005 (15/15, 1/1), 2006 (16/16)

NFL TOTALS: 146 games, 142 starts

JAGUARS TOTALS: 79 games, 79 starts

POSTSEASON TOTALS: 3 games, 3 starts

TRANSACTIONS: Originally drafted by New Orleans in the first round (10th overall) of the 1997 draft ... Signed as an unrestricted free agent on 4/8/02.

PRO: Veteran guard who has missed only one game in his career due to injury ... Has started 142 of 146 games including 79 starts as a Jaquar ... Has started every game but two over the last nine seasons, and ended his streak of 101 consecutive starts with a healthy deactivation in 2005 regular season finale ... Major contributor on Jaguars offense that ranked sixth in the NFL in rushing from 2003-06 with a 131.6 average ... Started all 16 games in 2006 for seventh time of his career ... Played major role on offensive line in 2006 that helped set single-season franchise record for rushing yards (2,541) and also the single-game record for rushing yards (375, vs. Ind.) ... Team's only offensive player not to miss any snaps in 2003 ... Tenth overall selection in 1997 draft played five seasons for Saints before joining Jaguars in 2002 ... Excellent trap-blocker who also possesses speed and power ... Has made five tackles following turnovers and has also recovered a fumble ... First guard to be drafted in top 10 since 1983 (Chris Hinton - No. 4 to Denver, and Bruce Matthews - No. 9 to Houston) ...

2006: Started all 16 games at RG, the seventh time in his career he has not missed a game... Did not miss a snap in 15 games ... Missed part of fourth quarter on Sept. 24 at Indianapolis ... Jaguars set a single-season franchise record for rushing yards with 2,541 as they averaged 158.8 yards per game ... Helped pave the way for a franchise record 5.0-yard rushing average ... As a unit, the Jaguars allowed only 30 sacks ... Part of an offensive line that led

Jaguars to a franchise-record 375 rushing yards against Indianapolis on Dec. 10, one of two 200-yard rushing games. Jaguars surpassed the previous high of 244 rushing yards on Dec. 3, 2000 against Cleveland ... Selected to USA Today All-Joe Team which goes to the players and coaches who have overachieved and are often overlooked.

COLLEGE: Three-year starter at right guard, allowing only one sack ... Named first-team All-America and All-Big 12 as a senior ... Unanimous All-Conference first-team pick as a junior ... Graduated with a degree in sociology and 3.0 G.P.A.

PERSONAL: Married (Tara) with daughter Azure Ke'alohilani (9/10/95) and son Christian Kaiwikani (5/6/98) ... Lives in Jacksonville ... Attended Kahuku (Hawaii) High ... All-America first-team selection by Prep Football Report, adding second-team accolades from Blue Chip Report and honorable mention from USA Today as a senior ... All-Far West pick by Super Prep Magazine ... Two-way tackle, making 56 tackles with five sacks, eight passes deflected, four forced fumbles and three fumble recoveries as a senior ... Earned two letters in football and one in wrestling ... Twice named to school's honor roll ... Graduated with a 3.0 G.P.A. ... Supports the Jacksonville Jaguars Foundation Playbooks reading initiative ... Participates in local charity golf tournaments and supports charitable efforts of his teammates ... Last name pronounced: nay-OH-lee ... Full name: Christopher Kealoha Naeole.











BORN JANUARY 26, 1980 • MARLTON, NEW JERSEY ACQ. VETERAN FREE AGENT 2004

GAMES PLAYED/STARTED: 2001 (0/0), 2002 (0/0), 2003 (1/0, 1/1), 2004 (0/0), 2005 (16/4, 1/1), 2006 (16/1)

NFL TOTALS: 33 games, 5 starts

JAGUARS TOTALS: 32 games, 5 starts

POSTSEASON TOTALS: 1 game, 1 start

TRANSACTIONS: Originally drafted by Seattle in the seventh round (222nd overall) of the 2001 draft ... Waived by Seattle on 10/15/04 ... Signed as a veteran free agent on 12/7/04.

PRO: Versatile lineman who can play multiple positions along the line ... Has played in 33 games with five starts in five seasons ... Started final four games of the 2005 season at center replacing an injured Brad Meester ... Signed by the Jaguars on Dec. 7, 2004 ... Spent three seasons in Seattle after being drafted in the seventh round (222nd overall) of the 2001 draft ... Only tackle ever drafted from Princeton and first player chosen since 1990 ...

2006: Played in all 16 games with one start ... Started at LT against Houston on Nov. 12 replacing Khalif Barnes ... Marked first career NFL game at LT ... Saw action on special teams and at guard on Sept. 24 at Indianapolis ... Saw action at guard on Dec. 31 at Kansas City.

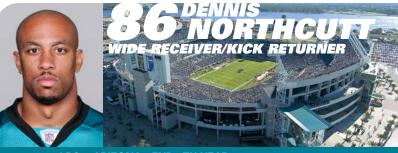
COLLEGE: A three-year letterwinner who was named first-team All-lvy League his final three seasons ... Started 26 of 29 career games played after missing his freshman year due to a broken left leg ... Won the Heptagonal championship in discus (168-8) as a sophomore ... Majored in computer science engineering.

PERSONAL: Married (Anayi) ... Lives in Marietta, Ga. ... A three-time letterwinner in track, two-time letterwinner in basketball and football at Cherokee (N.J.) High ... Won Group IV discus championship as a senior and was named All-South Jersey in track ... Member of the National Honor Society and National Merit Scholar ... Attended classes in 2005 at the Wharton School of Business at the University of Pennsylvania as part of the NFL Business Management and Entrepreneurial program. The program is a joint partnership between the NFL, the NFLPA and the country's most elite business schools ... Established a relationship with the Jacksonville Urban League Participated in a variety of community outreach activities including visits to children's hospital ... Participated in the 2nd annual Shop with the Cops sponsored by the Nassau County Police Department ... Supports local military ... Actively supports the charitable efforts of his teammates and attends team sponsored events ... Full name: Dennis M. Norman.









5-11 • 172 LBS. • ARIZONA • EXP. 8TH YEAR BORN DECEMBER 22, 1977 • LOS ANGELES, CALIFORNIA ACQ. UFA 2007 (CLEVELAND)

GAMES PLAYED/STARTED: 2000 (15/8), 2001 (11/7), 2002 (13/0, 1/0), 2003 (15/6), 2004 (16/11), 2005 (16/7), 2006 (13/6)

NFL TOTALS: 99 games, 45 starts

POSTSEASON TOTALS: 1 game, 0 starts

TRANSACTIONS: Originally drafted by Cleveland in the second round (32nd overall) of the 2000 draft ... Signed as an unrestricted free agent 3/5/07.

PRO: Veteran receiver and punt returner who possesses outstanding speed and quickness ... Signed by the Jaguars on March 5, 2007 as an unrestricted free agent ... Spent his first seven NFL seasons with Cleveland where he started 45 of 99 games ... Career totals include 276 receptions for 3,483 yards and 11 TDs along with 45 rushes for 330 yards and one TD ... Excelled as a punt returner with totals of 202 returns for 2,149 yards (10.6 avg.) and three TDs ... Holds the Browns franchise record for career punt returns and career punt return yardage ... Has registered a 10.0-yard punt return average or higher in five of seven seasons and has recorded punt return touchdowns of 87, 74, and 62 yards ... Ranked fourth in the NFL in 2006 with a 11.1 punt return average ... Scored two receiving TDs in AFC Wild Card Game at Pittsburgh in 2002 ... Had breakout year in 2002 for the Browns as he led the club with 8 TDs (5 receiving, 2 punt returns, 1 rush) ... Played collegiately at Arizona where he still holds 12 school records, including the school's record for all-purpose yards (5.392) ...

2006: Played in 13 games with six starts ... Finished with 22 receptions for 228 yards (10.4) avg. and 28 punt returns for 312 yards ... Ranked fourth in the NFL with 11.1 punt return average ... Had two punt returns for 41 yards (20.5 avg.) vs. New Orleans on Sept. 10, including a long of 31 yards ... Started at WR and finished

with three receptions for 32 yards vs. Baltimore on Sept. 24, including a long 27 yards ... At Oakland on Oct. 1, he recorded three punt returns for 73 yards (24.3 avg.) with a long of 58 yards ... Was inactive vs. Denver on Oct. 22 and vs. N.Y. Jets on Oct. 29 with rib injury ... Finished with three punt returns for 104 yards (34.7 avg.) at San Diego on Nov. 5 ... Set up a Cleveland score with a 81-yard punt return against the Chargers, the secondlongest of his career and fifth-longest in franchise history ... Had 43-yard reception vs. Cincinnati on Nov. 26.

COLLEGE: Holds 12 school records as he finished with 223 career receptions for 3,252 yards ... Ranks second on the Pac-10 Conference career record lists for receptions and receiving yards ... Set school record with 5,392 career all-purpose yards ... Started career as a cornerback ... As a senior, he set school singleseason record with 88 receptions for 1,422 yards (16.8 avg.) and 8 TDs ... Led conference and ranked second in the nation with 23 punt returns for 436 yards (19.0 avg.) and 2 TDs ... Averaged 187.4 all-purpose yards per game ... Earned All-America first-team honors as an all-purpose back by SportsPage.com, the Associated Press and Football Writers Association ... Finalist for the Mosi Tatupu Award, given to the top special teams player in the nation ... Was All-Pac 10 Conference first-team selection as a junior by The Sports Network ... Led team

with 63 receptions for 916 yards (15.8 avg.) and 9 TDs ... Returned 38 punts for 437 yards and added 11 kickoff returns for 219 yards ... Earned a bachelor's degree in communications.

PERSONAL: Single ... Lives in Los Angeles, Calif. ... Attended Dorsey (Los Angeles) High ... All-City and All-Conference selection and lettered twice in both football and track ... Named City Offensive Player of the Year as a senior as he rushed for 900 yards on 74 carries, averaged 34.2 yards per kickoff return and

set a school-record with 23 touchdowns ... Cousin, Greg Gales, played football at UNLV ... Attended same high school as NFL players Keyshawn Johnson and Na'il Diggs ... Was active in the Cleveland community by speaking to students about non-violence and visiting children in local hospitals ... Helped build a home for Habitat for Humanity ... Supported the Make-A-Wish Foundation ... Distributed turkeys to Cleveland residents during the holiday season and hosted a toy drive during the holidays for Toys for Tots ... Full name: Dennis Northcutt.

DENNIS	NORTHC	TT'S R	EGULAR	SEASON	STATIST	TICS	
RECEIVING	GP/GS	NO	YDS	AVG	LG	TD	
2000 Cleveland	15/8	39	422	10.8	37	0	
2001 Cleveland	11/ 7	18	211	11.7	26	0	
2002 Cleveland	13/ 0	38	601	15.8	43t	5	
2003 Cleveland	15/ 6	62	729	11.8	44	2	
2004 Cleveland	16/11	55	806	14.7	58t	2	
2005 Cleveland	16/ 7	42	441	10.5	58t	2	
2006 Cleveland	13/ 6	22	228	10.4	43	0	
NFL totals: 7 years	99/45	276	3,438	12.5	58t	11	
RUSHING	GP/GS	NO	YDS	AVG	LG	TD	
2000 Cleveland	15/ 8	9	33	3.7	13	0	
2001 Cleveland	11/ 7	3	26	8.7	12	0	
2002 Cleveland	13/ 0	8	104	13.0	36t	1	
2003 Cleveland	15/ 6	12	83	6.9	23	0	
2004 Cleveland	16/11	8	19	2.4	8	0	
2005 Cleveland	16/ 7	2	33	16.5	31	0	
2006 Cleveland	13/ 6	3	32	10.7	16	0	
NFL totals: 7 years	99/45	45	330	7.3	36t	1	
PUNT RETURNS	GP/GS	NO	FC	YDS	AVG	LG	TD
2000 Cleveland	15/8	27	12	289	10.7	30	0
2001 Cleveland	11/ 7	15	7	86	5.7	32	0
2002 Cleveland	13/ 0	25	10	367	14.7	87t	2
2003 Cleveland	15/ 6	36	8	295	8.2	38	0
2004 Cleveland	16/11	36	12	432	12.0	44	0
2005 Cleveland	16/ 7	35	13	368	10.5	62t	1
2006 Cleveland	13/ 6	28	13	312	11.1	81	0
NFL totals: 7 years	99/45	202	75	2,149	10.6	87t	3
DENN	IS NORTH	CUTT'S	POSTSE	ASON ST	ATISTIC	S	

DENN	IIS NORTH	CUTT'S	POSTSE	ASON SI	/ATISTIC	S	
RECEIVING 2002 Cleveland	GP/GS 1/0	NO 6	YDS 92	AVG 15.3	LG 32	TD 2	
RUSHING 2002 Cleveland	GP/GS 1/ 0	NO 1	YDS 5	AVG 5.0	LG 5	TD 0	
PUNT RETURNS 2002 Cleveland	GP/GS 1/ 0	NO 2	FC 0	YDS 70	AVG 35.0	LG 59	TD 0

	DENN	iis northc	:UTT'S 100	D-YARD G	AMES		
DATE	OPPONENT	NO	YDS	AVG	LG	TD	
9/22/02	at Tennessee	4	105	26.3	74t	1	
10/6/03	vs. Baltimore	8	165	20.6	43	2	
12/14/03	at Denver	3	115	38.3	44	0	
12/26/04	at Miami	4	114	28.5	58t	1	



DENNIS NORTHCUTT'S REGULAR SEASON SINGLE-GAME CAREER HIGHS

Receptions: 9 (9/26/04 at New York Giants) Receiving yards: 165 (10/6/03 vs. Baltimore)

Longest reception: 58t (11/3/02 vs. Pittsburgh; 12/26/04 at Miami)

58 (11/6/05 vs. Tennessee)

Receiving touchdowns: 2 (10/6/02 vs. Baltimore) Rushing attempts: 7 (12/10/00 vs. Philadelphia) Rushing yards: 37 (12/10/00 vs. Philadelphia) Longest rush: 36t (11/24/02 at New Orleans)

Rushing touchdown: 1 (11/24/02 at New Orleans)

DENNIS NORTHCUTT VS. THE NFL (REGULAR SEASON)

			RE	CEIVIN	G		
OPPONENT	GAMES	NO	YDS	AVG	LG	TD	
Arizona	2	9	123	13.7	33	1	
Atlanta	2	2	28	14.0	22	0	
Baltimore	13	47	547	11.6	43	2	
Buffalo	1	2	6	3.0	3	1	
Carolina	2	1	11	11.0	11	0	
Chicago	2	5	57	11.4	20	0	
Cincinnati	14	36	424	11.8	49	1	
Dallas	1	1	7	7.0	7	0	
Denver	2	8	195	27.2	44	0	
Detroit	1	0	0	0.0	0	0	
Green Bay	2	3	39	13.0	16	0	
Houston	3	8	91	11.4	48	0	
Indianapolis	2	6	64	10.7	24	0	
Jacksonville	4	3	45	15.0	45	0	
Kansas City	3	5	67	24.5	43t	1	
Miami	2	5	119	23.8	58t	1	
Minnesota	1	2	17	8.5	9t	1	
New England	4	13	183	14.1	53	0	
New Orleans	2	7	105	15.0	40	0	
New York Gian	ts 2	12	84	7.0	13	0	
New York Jets	2	5	103	20.6	43	0	
Oakland	4	10	97	9.7	17	0	
Philadelphia	2	9	114	12.7	42	0	
Pittsburgh	13	35	367	10.5	58	0	
San Diego	4	11	136	12.4	39	1	
St. Louis	1	3	33	11.0	18	0	
Seattle	1	5	61	12.2	17	0	
Tampa Bay	2	6	105	17.5	25	0	
Tennessee	4	15	199	13.3	58t	2	
Washington	1	2	11	5.5	10	0	

IMPORTANT DATES

Saturday, July 28	Jaguars training camp practice begins
Saturday, Aug. 11	First preseason game, Jaguars at Dolphins
Tuesday, Aug. 28	Rosters cut to 75
Saturday, Sept. 1	Rosters cut to 53
Sunday, Sept. 9	Regular-season opener, Titans at Jaguars
Sunday, Dec. 30	Regular season ends, Jaguars at Texans
Sat./Sun. Jan. 5/6	Wild-Card Weekend
Sat./Sun. Jan. 12/13	Divisional Playoffs
Sunday, Jan. 20	AFC and NFC Conference Championships
Sunday, Feb. 3	Super Bowl XLII in Glendale, Ariz.
Sunday, Feb. 10	AFC-NFC Pro Bowl in Honolulu



5-10 • 225 LBS. • MAINE • EXP. 2ND YEAR **BORN MAY 4, 1984 • PLAINVILLE, NEW JERSEY** ACQ. ROOKIE FREE AGENT 2006

GAMES PLAYED/STARTED: 2006 (14/0)

NFL TOTALS: 14 games, 0 starts

POSTSEASON TOTALS: 0 games, 0 starts

TRANSACTIONS: Signed as an undrafted rookie free agent 4/30/06.

PRO: Excels on special teams and serves as backup running back ... One of only three undrafted rookies to make the Jaguars 2006 opening day roster joining Richard Collier and Tony McDaniel ... Finished rookie season with eight special teams tackles, including at least one tackle in the first five games ... Four-year letterman at Maine and only the fifth player in school history to play in the NFL ...

2006: Played in 14 games, primarily on special teams ... Tied for sixth on team with eight special teams tackles ... Recorded one solo special teams tackle and returned an onsides kick four yards in season-opener against Dallas on Sept. 10 ... Made team-high two special teams tackles on Sept. 18 vs. Pittsburgh ... Saw action at FB on Sept. 24 at Indianapolis and helped Jaguars rush for 191 yards ... Also saw action at FB on Oct. 1 at Washington ... Inactive on Dec. 3 at Miami and Dec. 24 vs. New England.


COLLEGE: Four-year letterman who played in 38 games at tailback ... Set career-highs with 184 carries for 779 yards and nine touchdowns as a senior ... Majored in kinesiology.

PERSONAL: Single Lives Wilmington, Del. ... Attended Concord High in Wilmington, Del. ... Rushed for more than 1,100 yards and 20 touchdowns ... Also lettered in baseball and track ... Took classes toward his bachelor's degree at Maine in the 2007 offseason ... Active participant of the Jaguars Rookie Club that included community visits to local children's hospital, elementary schools, feeding the homeless, youth football camps, local high school football practices and a variety of other outreach activities ... Supports local military ... Is a musician in his spare time and is an accomplished trumpet player ... Full name: Montell Ernest Owens.

MONTELL OWENS' REGULAR SEASON STATISTICS

RUSHING	GP/GS	NO	YDS	AVG	LG	TD
2006 Jacksonville	14/ 0	0	0	0.0	0	0

ADDITIONAL STATISTICS: 1 kickoff returns for 4 yards in 2006; 8 special teams tackles in 2006



BORN AUGUST 3, 1980 • LOCKPORT, ILLINOIS ACQ. UFA 2007 (BALTIMORE)

GAMES PLAYED/STARTED: 2003 (IR), 2004 (6/0), 2005 (16/7), 2006 (16/16, 1/1)

NFL TOTALS: 38 games, 23 starts

POSTSEASON TOTALS: 1 game, 1 start

TRANSACTIONS: Originally drafted by Baltimore in the fifth round (173rd overall) of the 2003 draft ... Signed as an unrestricted free agent 3/2/07.

PRO: Tough, smart offensive lineman who is a diligent worker ... Joined Jaguars as an unrestricted free agent from Baltimore on March 2, 2007 ... Spent last four seasons with the Ravens where he started 23 of 38 games, including all 16 games at right tackle in 2006 ... Part of Ravens offensive line that allowed a franchise-low 17 sacks in 2006 ... Became a mainstay at RT after starting the final seven games of the 2005 season ... Missed rookie season when he was placed on injured reserve due to a hand injury ... Allocated to Cologne Centurions of NFL Europe in 2003 ...

2006: Started all 16 games at RT for the first time in his career ... Part of an offensive line that allowed a franchise-low 17 sacks, breaking the previous mark of 35 allowed in 2004 ... Ranked second in the NFL for fewest sacks allowed and the offensive line gave up only five sacks in the last 10 games ...Ravens finished 11th in passing offense. averaging 214.7 yards per game ...

COLLEGE: Started 47 games at RT during his career ... Two-time first-team All-Big Ten honoree ... Averaged 9.2 knockdown blocks his last two seasons ... Started every game as a senior, registering 114 knockdowns for an offense that gained 5,356 yards ... Earned first-team All-Big Ten honors and Academic All-Big Ten accolades ... Selected first-team All-Big Ten as a junior ... Offense produced over 5,000 yards for the first time in school history ... Moved into the starting lineup as a freshman ... Redshirted in 1998 ...

PERSONAL: Single ... Resides in Chicago, III. ... Attended Lockport (Illinois) High ...

Played OT and led team to IHSA Class 6A playoff berth as a senior ... Selected secondteam All-State by the Chicago Tribune and received first-team all-area honors from the Star and Herald News ... Earned nine varsity letters, including four in football, three in track and two in powerlifting ... Earned MVP honors in Rudy's 1997 Powerlifting meet, breaking the meet record for the dead-lift at 660 pounds and total weight at 1,610 pounds ... Enjoys studying Greek mythology and speaks fluent Greek .. Helped Illinois college teammates conduct the 7th-inning stretch at Wrigley Field in 2002 ... Along with other Baltimore teammates, helped paint, frame and rebuild homes in 2003 and 2004 as part of the fifth-annual NFL and United Way Hometown Huddle ... At Living Classrooms in 2004, he spoke to Crossroads Middle School students and spent time with participants in the Fresh Start and Project S.E.R.V.E. program ... Visited the Hamilton Center in Baltimore in 2004, an assisted living facility ... Dressed up as Santa Claus for the Big Brothers/Big Sisters Holiday Party at M&T Bank Stadium in Dec. 2004 ... Also participated in the ESPNZone Holiday Party for Police Athletic League members in Dec. 2004 ... Has a special interest in history and politics and toured the White House in 2004 ... Is certified real estate agent after completing classes in 2004 offseason ... Partnered with teammate Brian Rimpf in 2005 and visited Jenna Hostetler in the Kennedy Krieger Institute Spinal Cord Injury unit. Jenna is paralyzed from the neck down after suffering a diving injury ... Participated in the "Walk for Autism Research" in Baltimore to help raise funds ... Name is pronounced: PAH shos ... Full name: Anthony George Pashos.











5-10 • 204 LBS. • VIRGINIA • EXP. 3RD YEAR BORN AUGUST 10, 1982 • PRINCETON, NEW JERSEY ACQ. 4TH ROUND OF 2005 DRAFT

GAMES PLAYED/STARTED: 2005 (16/0), 2006 (13/0)

NFL TOTALS: 29 games, 0 starts

POSTSEASON TOTALS: 1 game, 0 starts

TRANSACTIONS: Originally drafted in the fourth round (127th overall) of the 2005 draft.

PRO: All-purpose back who served as primary punt returner the last two seasons ... Career totals include 238 rushing yards on 58 carries with two touchdowns and 34 receptions for 252 yards ... Has 81 career punt returns for 693 yards (8.6 avg.) ... Played in all 16 games as a rookie in 2005 and finished with 986 all-purpose yards which ranked fourth in team history for rookies ... Set Jaguars singleseason record with 49 punt returns in 2005 ... Selected in the fourth round (127th overall) in the 2005 NFL draft ...

2006: Played in 13 games as backup running back and primary punt returner ... Led club with 32 punt returns for 283 yards (8.8 avg.) ... Finished with 19 rushes for 89 yards and one touchdown along with two receptions for 12 yards ... Was inactive vs. Dallas on Sept. 10, Oct. 8 vs. New York Jets and Oct. 22 at Houston ... Had four punt returns for 58 yards (14.5) avg.) on Sept. 24 at Indianapolis ... Returned four punts for 56 yards (14.0 avg.) with a career-long of 29 yards on Oct. 29 at Philadelphia ... Had three rushes for nine yards on Nov. 5 vs. Tennessee ... Had four punt returns for 27 yards and one special teams tackle on Nov. 20 vs. New York Giants ... Returned five punts for 39 yards on Nov. 26 at Buffalo ... Saw extensive action at RB on Dec. 10 vs. Indianapolis and finished with a careerhigh 71 rushing yards on 13 carries and scored on a six-yard run. Combined with teammates for team-record 375 rushing yards against the Colts, the second-most in the NFL since the 1970 merger.

COLLEGE: Led team in rushing as a senior with a career-high 1,037 yards and finished first in the ACC with 1,938 all-purpose yards, the fourth-highest total in ACC history and second in team history ... Set school record for a running back with 138 career receptions for 1,396 yards as a senior ... As a junior was the only

JAGUARS ALL-TIME ROOKIE RECEIVERS

In 2006, rookie Maurice Jones-Drew set a club rookie-record with 46 receptions and ranked second all-time with 436 receiving yards.

RK	PLAYER	REC.	RK	PLAYER	YARDS	RK	PLAYER	TDS	
1.	Maurice Jones-Drew	46	1.	Pete Mitchell	527	1.	Matt Jones	5	
2.	Fred Taylor	44	2.	Maurice Jones-Dre	w 436	2.	Fred Taylor	3	
3.	Pete Mitchell	41	3.	Matt Jones	432	3.	Six tied	2	
4.	Matt Jones	36	4.	Fred Taylor	421				
5.	Alvin Pearman	32	5.	Ernest Wilford	271				

player ranked in the top 10 in the ACC in rushing and receiving, finishing with 1,037 rushing yards and 10 touchdowns and 29 receptions for 402 yards ... Graduated with a degree in sports medi-

PERSONAL: Single ... Lives in Charlotte. N.C. ... A three-year starter at tailback at Charlotte Country Day ... Named Conference Player of the Year as a junior and senior and two-time All-State and All-Conference selection ... Two-time team MVP and team captain as a senior ... Established Charlotte-area career records with 5,316 rushing yards and 80 touchdowns and totaled 7,491 career all-purpose yards ... State champion in the 100 and 200 meters on the track team ... Worked as an intern at Merrill Lynch in New York City in 2007 offseason ... Traveled to Africa in the 2007 offseason with other NFL players to conduct football clinics on behalf of Athletes in Action ... Attended classes in 2007 at the Wharton School of Business at the University of Pennsylvania as part of the Business Management

Entrepreneurial program. The program is a joint partnership between the NFL, the NFLPA and the country's most elite business schools ... In 2006, was frequent visitor and supporter of the Children's Home Society ... Spearheaded an effort to raise money for sporting equipment and clothes for children in the Manica Program in Mozambique, raising \$24,000 from teammates and other NFL players ... Winner of the 2006 Jaguars/Morgan Stanley Community Leader of the Year Award ... Actively supports and attend team sponsored events like Operation Blessing, Jaguars Annual Food Drive and the Jacksonville Jaguars Foundation Playbooks reading initiative ... Yearly supporter of Jaguars annual Taste of the NFL dinner ... Participates in the charitaefforts of this teammates Sponsored a group of foster children in 2005 for a holiday outing on the USS Kennedy ... Participated in the "NFL Broadcast Boot Camp" at NFL Films in June 2007 ... Full name: Francis Alvin Pearman II ... (pronounced PEER-man).

ALVII	V PEARMA	IN'S RE	GULAR S	SEASON S		ics	
RUSHING	GP/GS	NO	YDS	AVG	LG	TD	
2005 Jacksonville	16/ 0	39	149	3.8	45	1	
2006 Jacksonville	13/ 0	19	89	4.7	12	1	
NFL totals: 2 years	29/ 0	58	238	4.1	45	2	
RECEIVING	GP/GS	NO	YDS	AVG	LG	TD	
2005 Jacksonville	16/ 0	32	240	7.5	19	0	
2006 Jacksonville	13/ 0	2	12	6.0	7	0	
NFI totals: 2 years	29/ N	34	252	7 4	19	Λ	

PUNT RETURNS							KI	CKOF	FRET	JRN:	5
RETURNS	NO	FC	YDS	AVG	LG	TD	NO	YDS	AVG	LG	TD
2005 Jacksonville	#49	15	410	8.4	24	0	8	187	23.4	34	0
2006 Jacksonville	*32	16	283	8.8	29	0	3	56	18.7	22	0
NFL totals: 2 years	81	31	693	8.6	29	0	11	243	22.1	34	0

ADDITIONAL STATISTICS: 1 special teams tackle in 2005, 2 special teams tackles in 2006; 1 forced fumble in 2005


Team record

* Team leader

I DEARMAN'S PASTSEASON STATISTICS

ALVIN FEARINAN 3 FUSISEASUN SIATISTIUS													ı
RUSHING 2005 Jacksonville		/GS	N (2	۱ (/DS 8		AVG 4.0		LG 4	TD 0			
RECEIVING 2005 Jacksonville		/ GS	0	١ (/DS 0		AVG 0.0		LG 0	TD 0			
			KI	CKOF	RET	JRN:	5						
RETURNS	NO	FC	YDS	AVG	LG	TD		NO	YDS	AVG	LG	TD	
2005 Jacksonville	3	1	12	4.0	9	0		0	0	0.0	0	0	





BORN JUNE 17, 1976 • GAINESVILLE, FLORIDA ACQ. UFA 2003 (INDIANAPOLIS)

GAMES PLAYED/STARTED: 1999 (16/13, 1/1), 2000 (16/16, 1/1), 2001 (9/9), 2002 (16/16, 1/1), 2003 (16/16), 2004 (16/16), 2005 (16/16, 1/1), 2006 (5/5)

NFL TOTALS: 110 games, 107 starts JAGUARS TOTALS: 53 games, 53 starts POSTSEASON TOTALS: 4 games, 4 starts

TRANSACTIONS: Originally drafted by Indianapolis in the second round (36th overall) of the 1999 draft ... Signed as an unrestricted free agent on 3/13/03.

PRO: Veteran linebacker who leads one of the NFL's top defensive units ... Has started 107 of 110 games in eight seasons with career totals of 1,110 tackles (633) solo), 16.5 sacks, 14 interceptions, four forced fumbles and six fumble recoveries ... Has collected 582 tackles with the Jaguars which ranks third in team history ... Has double-digit tackles in 60 career games and 15-plus tackles in 17 games ... Manned the middle on a defense that ranked fourth in the NFL in total defense from 2003-06 as they allowed 296.6 yards per game ... Missed final 11 games of 2006 season after being placed on injured reserve on Oct. 11 with a torn pectoral muscle ... Produced career-best numbers in 2005 with 190 tackles, six sacks and three interceptions ... Ranked second among AFC linebackers and fourth among NFL linebackers for tackles in 2005 ... Led the Jaquars in tackles for the first 10 games in 2005, surpassing the team record he set in 2004 ... Recorded 11 takeaways as a Jaguar, tied for the sixth-most in team history ... Signed with Jaguars as unrestricted free agent on March 13, 2003, starting at middle linebacker for the first time in his career ... Spent four seasons at weakside linebacker with Indianapolis Colts from 1999-2002 ... Has led his team's defense in tackles in five of eight seasons (3 in Jacksonville, 2 in Indianapolis) ... Started all 16 games in 2000, 2002-'05 ... Secondround draft choice (36th overall) of the

Indianapolis Colts in 1999 draft ... Recorded career-high 19 tackles (11 solo) against Indianapolis on Dec. 11, 2005 ... Has recorded at least one interception in six of eight seasons ... Scored first career touchdown in 2005 on a 26-yard interception return against Baltimore on Nov. 13 ... Has played against all 32 NFL teams ... Has started 19 games as a Jaguar against AFC South opponents and has doubledigit tackles in 13 of those games ...

2006: Started five games before suffering a torn left pectoral muscle on Oct. 8 against the New York Jets ... Was placed on injured reserve on Oct. 11 ... Led team with 11 tackles (seven solo) and one interception in season-opening win against Dallas on Sept. 10 ... Followed with teamhigh 11 tackles (four solo) and one guarterback pressure on Sept. 18 against Pittsburgh, his 50th consecutive start with the Jaguars and 66th overall ... Finished with nine tackles (five solo) on Sept. 24 at Indianapolis and had 11 tackles (seven solo) on Oct. 1 at Washington ... Recorded five tackles, two for a loss, on Oct. 8 against the New York Jets before suffering an injury.

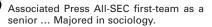
COLLEGE: Started 24 of 42 games ... Helped school to four consecutive bowl games, including 1999 Orange Bowl ... Career totals included 249 tackles (141 solo), three forced fumbles, 13 tackles for loss and 8.5 sacks ... Named to











PERSONAL: Married (Chantal) with son, Mike Jr. ... Lives in Gainesville, Fla. ... Attended Santa Fe (Fla.) High, where he was a two-time All-State selection and member of Blue Chip Illustrated All-Southeast regional team as a defensive back ... Started the Mike Peterson Foundation in 2005 to benefit Gainesville and Jacksonville children ... Hosted a free football clinic for 300 children at Ribault High School in 2007 ... Brother, Adrian, played running back at Georgia Southern where he received the Walter Payton Award in 1999 ... Adrian was drafted by Chicago Bears in 2002 ... Cousin, Freddie Solomon played wide receiver for

Philadelphia Eagles (1995-99) ... Hosts special events for inner-city kids through his foundation from his hometown of Alachua ... Collaborated with Dick's Sporting Goods for the Peterson's MVP Shopping Spree with DICK'S Sporting Goods for children from Jacksonville and Alachua ... Served Christmas morning breakfast with a couple of his teammates at the I.M. Sulzbacher Center for the Homeless ... Actively supports and attends team sponsored events including Jaguars Taste of the NFL dinner and the Foundation Jacksonville Jaguars Playbooks reading initiative Participates in the charitable efforts of his teammates ... Full name: Porter Michael Peterson.

MIKE PI	MIKE PETERSON'S REGULAR SEASON STATISTICS												
TACKLES	GP/GS	TKL	SOLO	ASST	ST	SACKS	FF	FR					
1999 Indianapolis	16/13	110	68	42	14	3.0	0	1					
2000 Indianapolis	16/16	*160	95	65	3	0.0	0	0					
2001 Indianapolis	9/9	85	51	34	0	1.5	0	1					
2002 Indianapolis	16/16	173	99	74	0	0.0	0	0					
2003 Jacksonville	16/16	*167	87	80	0	1.0	2	2					
2004 Jacksonville	16/16	*178	102	76	0	5.0	1	1					
2005 Jacksonville	16/16	*190	104	86	0	6.0	1	1					
2006 Jacksonville	5/5	47	27	20	0	0.0	0	0					
NFL totals: 8 years	110/107	1,110	633	477	17	16.5	4	6					
Jaguars totals: 4 yrs	53/53	582	320	262	0	12.0	4	4					
INTERCEPTIONS	GP/GS	NO	YDS	AVG	LG	TD							
1999 Indianapolis	16/13	0	0	0.0	0	0							
2000 Indianapolis	16/16	2	8	4.0	5	0							
2001 Indianapolis	9/9	2	18	9.0	13	0							
2002 Indianapolis	16/16	3	96	32.0	53	0							
2003 Jacksonville	16/16	3	8	2.7	7	0							
2004 Jacksonville	16/16	0	0	0.0	0	0							
2005 Jacksonville	16/16	3	54	18.0	26t	1							
2006 Jacksonville	5/5	1	15	15.0	15	0							
NFL totals: 8 years	110/107	14	199	14.2	53	1							
Jaguars totals: 4 yrs	53/53	7	77	11.0	26t	1							

* Team leader # Shared team lead

MIKE PETERSON'S POSTSEASON STATISTICS													
TACKLES	GP/GS	TKL	SOLO	ASST	ST	SACKS	FF	FR					
1999 Indianapolis	1/ 1	10	4	6	1	0.0	0	0					
2001 Indianapolis	1/ 1	14	5	9	0	0.0	0	0					
2002 Indianapolis	1/ 1	8	7	1	0	0.0	0	0					
2005 Jacksonville	1/ 1	#10	6	4	0	1.0	1	0					
NFL totals: 8 years	4/ 4	42	22	20	1	1.0	1	0					

103





6-4 • 248 LBS. • GRAMBLING STATE • EXP. 3RD YEAR **BORN NOVEMBER 13, 1982 • GILMER, TEXAS** ACQ. VETERAN FREE AGENT 2006

GAMES PLAYED/STARTED: 2005 (0/0), 2006 (7/0)

NFL TOTALS: 7 games, 0 starts

POSTSEASON TOTALS: 0 games, 0 starts

TRANSACTIONS: Originally drafted by Houston in the seventh round (237th overall) of the 2005 draft ... Waived by Houston 9/1/06 ... Signed to practice squad 10/18/06 ... Activated to 53-man roster 11/8/06.

PRO: Speedy defensive end who has shown ability to rush the passer and chase down ball ... Signed to practice squad by Jacksonville on Oct. 18, 2006 and was activated to 53-man roster for final eight games ... Finished with two sacks in seven games played ... Originally a seventhround pick (237th overall) of Houston in 2005 NFL draft ... Spent majority of 2005 season on Texans' practice squad ...

2006: Signed to active roster on Nov. 8 after spending time on practice squad ... Played in seven games and finished with five tackles and two sacks ... Recorded one quarterback pressure on Nov. 20 vs. New York Giants ... Was inactive on Nov. 26 at Buffalo with groin injury ... Saw action on 17 plays on Dec. 3 at Miami and recorded first career sack along with two solo tackles and three quarterback pressures ... Recovered a blocked punt and recorded one tackle the following week vs. Indianapolis on Dec. 10 ... Had one special teams tackle on Dec. 24 vs. New England ... In season finale on Dec. 31 at Kansas City, recorded two solo tackles, one sack and one quarterback pressure.

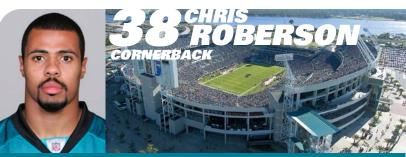
COLLEGE: Spent seasons Southern Arkansas before transferring to Grambling State, sitting out the 2002 season ... Totaled 52 tackles, 10 sacks and 18 tackles for loss in 16 games at Southern Arkansas ... Finished his career at Grambling with 115 tackles, 13.5 sacks, 30 tackles for loss, three forced fumbles and two blocked kicks in 23 games ... Majored in business management.

PERSONAL: Single ... Lives in Houston ... Attended Gilmer (Texas) High School where he was a four-sport performer in football, basketball, track and baseball ... Was a two-time All-East Texas and All-District selection in football ... Won school's defensive MVP honors as a senior ... Holds the school record in the discus ... Enjoys hunting, fishing and working on cars in his free time ... Took classes toward his bachelor's degree at Grambling in the 2006 offseason ... Participates in a variety of community outreach activities including visits to the Bridge of Northeast Florida's afterschool program ... Enjoys giving motivational talks to elementary, middle and high school students ... Supports and attends team sponsored events including Operation Blessing ... Full name: Kenneth Aaron Pettway.

KENNY PETTWAY'S REGULAR SEASON STATISTICS

TKL SACKS 2006 Jacksonville 7/ 0 2.0 0

ADDITIONAL STATISTICS: Recovered blocked punt vs. Indianapolis on 12/10/06



5-11 • 190 LBS. • EASTERN MICHIGAN • EXP. 3RD YEAR BORN JUNE 3, 1983 • FARMINGTON HILLS, MICHIGAN ACQ. 7TH ROUND OF 2005 DRAFT

GAMES PLAYED/STARTED: 2005 (6/0, 0/0), 2006 (IR)

NFL TOTALS: 6 games, 0 starts

POSTSEASON TOTALS: 0 games, 0 starts

TRANSACTIONS: Originally drafted in the seventh round (237th overall) of the 2005 draft.

PRO: Young cornerback who returns to action after missing entire 2006 season with a shoulder injury ... Will compete for playing time in dime packages and on special teams ... Played in six games as a rookie in 2005 and finished with two tackles ... Spent first 11 weeks of rookie season on the practice squad before being signed to 53-man roster on Nov. 22 ... Originally a seventh-round draft choice (237th overall) from Eastern Michigan in 2005 draft ... Played only one season at cornerback at Eastern Michigan, spending majority of his time at running back, wide receiver and return specialist ... First Jaguars player drafted from Eastern Michigan ...

2006: Spent entire season on injured reserve with shoulder injury suffered in third preseason game on Aug. 26 against Tampa Bay ... Played in three preseason games.

COLLEGE: Began collegiate career at running back as a freshman, switched to

wide receiver as a sophomore and junior and made final switch to cornerback as a senior ... Registered 66 tackles and one sack in 10 starts at cornerback ... Majored in communications.

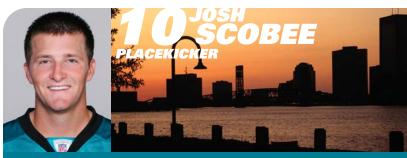
PERSONAL: ... Lives Single Farmington Hills, Mich. ... Attended Farmington Hills (Mich.) Harrison High ... Missed senior season with knee injury, but saw action on one play in the state final championship win ... Ranked No. 34 on the Blue Chip list of the top 60 players in the state by The Detroit News ... Chosen to play in the East-West High School All-Star game held in the summer ... Earned All-State honors in track as a iunior ... Took classes toward his bachelor's degree at North Florida in the 2006 offseason ... Makes frequent visits to elementary schools to read to students ... Visits local children's hospital ... Actively supports and attends team sponsored events ... Participates in the charitable efforts of his teammates ... Full name: Christopher Robert Roberson.

CHRIS ROBERSON'S REGULAR SEASON STATISTICS										
TACKLES	GP/GS	TKL	SOLO	ASST	ST	SACKS	FF	FR		
2005 Jacksonville	6/ 0	2	1	1	0	0.0	0	0		
2006 Jacksonville	Injur	Injured reserve (shoulder)								
NFL totals: 2 years	6/ 0	2	1	1	0	0.0	0	0		









6-1 • 192 LBS. • LOUISIANA TECH • EXP. 4TH YEAR BORN JUNE 23, 1982 • LONGVIEW, TEXAS ACQ. 5TH ROUND OF 2004 DRAFT

GAMES PLAYED/STARTED: 2004 (16/0), 2005 (16/0, 1/0), 2006 (16/0)

NFL TOTALS: 48 games, 0 starts

POSTSEASON TOTALS: 1 game, 0 starts

TRANSACTIONS: Originally drafted in the fifth round (137th overall) of the 2004 draft.

PRO: Owns second-highest field goal percentage in team history (Mike Hollis, 80.6 pct.) ... Established himself as one of the NFL's top kickoff specialists ... Possesses powerful leg as he handles kicking duties for field goals and kickoffs ... Has played in all 48 games since being selected in the fifth round (137th overall) of the 2004 draft ... Has connected on 78.5 percent (73 of 93) of his field goals in 48 games and is 100 of 101 on PATS for 319 points ... Ranked second in the NFL with a teamrecord 52 touchbacks on 223 kickoffs (23.8 pct.) over the last three seasons, including a career-high 21 touchbacks in 2006 which ranked second in the NFL ... Has led the team in points the last three seasons and is only the third player in Jaguars history to score over 100 points in a season (Mike Hollis, Fred Taylor) ... 319 points rank fourth in team history ... Posted career-best numbers in 2006 for points (119), touchbacks (21), field goals made (26), field goal attempts (32), field goal percentage (81.2) and made PATs (41) ... The 119 points ranked third in team history and he became only the fourth player in team history with 300-plus points ... Had career-best streak of 15 consecutive made field goals snapped at Buffalo on Nov. 26, 2006, the third-longest streak in team history ... Has scored in 33 consecutive games dating back to Jan. 2, 2005, the second-longest streak in team history (Mike Hollis, 67 games) ... Had a field goal in 10 consecutive games from 2005-06, tying the team record set by Hollis in 1999 ... Has been named AFC Special Teams

Player of the Week three times in three seasons ... Was the second placekicker taken in the 2004 draft after Nate Kaeding in the third round ...

2006: Played in all 16 games and connected on career-best 81.2 percent (26 of 32) of field goals and hit on all 41 PATs ... Ranked third in the AFC and fifth in the NFL with a career-high 119 points ... Finished with career-high 21 touchbacks which ranked second in the NFL ... Was 14 of 19 from 40-plus yards in 2006 and hit a NFL-best 14 field goals from 40-49 yards ... Selected to USA Today All-Joe Team which goes to players who have overachieved and are often overlooked ... Connected on all three field goal attempts (31, 32, 42) which accounted for all the Jaguars scoring on Sept. Pittsburgh ... Was three-for-three on field goals with all three from 40-plus yards on Oct. 1 at Washington, marking the first time in his career with three 40-plus yard field goals in a game ... Finished with 11 points on two field goals and five PATs on Oct. 8 vs. New York Jets ... Had three touchbacks on four kickoffs on Oct. 29 at Philadelphia and was two for two on field goals ... Connected on three field goal attempts (47, 21, 39) and four PATs for 13 points on Nov. 5 vs. Tennessee ... Tied his career-high with four field goals on Nov. 20 vs. New York Giants and finished with a season-high 14 points ... Was one of two on field goals at Buffalo on Nov. 26, ending a streak of 15 consecutive field goals made ... Tied his season-long with a 48-yard field goal at Miami on Dec. 3 ...

Do

On Dec. 10 vs. Indianapolis, tied his season-high with 14 points as he finished three of four on field goals (48, 34, 46), five of five PATs and recorded four touchbacks on eight kickoffs ... Registered two special teams tackles on Dec. 17 at Tennessee ... Was successful from 33 yards on his only attempt in season-finale on Dec. 31 at Kansas City.

COLLEGE: One of the premier placekickers in the country ... Won the kicking job as a true freshman and went on to set school career records, connecting on 66 of 92 field goals and 145 of 153 extra point attempts for 343 points ... Ranked second in field goal attempts in Western Athletic Conference history ... First-team All-WAC choice as a senior and earned second-team honors as a junior and sophomore ... Majored in sociology.

PERSONAL: Married (Melissa) ... Lives in Longview, Texas ... Attended Longview (Texas) High ... Handled punting and placekicking chores, earning first-team All-District honors as a kicker and secondteam All-East Texas accolades as a punter ... Converted 23 of 23 extra points and six of nine field goals as a senior ... Participates in school visits and celebrity golf tournaments ... Avid golfer ... Participates in a variety of community outreach activities which includes time spent at the local children's hospital and reading to elementary students ... Supports the charitable efforts of his teammates ... Supports and attends team sponsored events including Jaguars Taste of the NFL dinner and the Jacksonville Jaquars Foundation Playbooks reading initiative ... Full name: Joshua Taylor Scobee.

JOSE	I SCOBI	EE'S RE	GULAR S	37:15	SON S	TATE.	ics	
SCORING	GP/GS	PAT	ATT	FG	FGA	PCT	LG	PTS
2004 Jacksonville	16/0	21	21	24	31	77.4	53	93
2005 Jacksonville	16/0	38	39	23	30	76.7	53	107
2006 Jacksonville	16/0	41	41	26	32	81.3	48	119
NFL totals: 3 years	48/ 0	100	101	73	93	78.5	53	319
FG ACCURACY	1-19	20-29	30-39	40	-49	50 +	TOTAL	PCT
2004 Jacksonville	0/0	10/10	8/11	5	/7	1/3	24/31	77.4
2005 Jacksonville	0/0	9/9	7/8	5/	/10	2/3	23/30	76.7
2006 Jacksonville	0/0	5/6	7/7	14	/18	0/1	26/32	81.3
NFL totals: 3 years	0/0	24/25	22/26	24	/35	3/7	73/93	78.5

ADDITIONAL STATISTICS: Special teams tackles: 3 in 2004, 2 in 2005, 4 in 2006; 11 touchbacks on 58 kickoffs in 2004; 20 touchbacks on 77 kickoffs in 2005; 21 touchbacks on 83 kickoffs in 2006

JOSH SCOBEE'S POSTSEASON STATISTICS											
SCORING	GP/GS	PAT	ATT	FG	FGA	PCT	LG	PTS			
2005 Jacksonville	1/0	0	0	1	2	50.0	36	3			

JOSH SCOBEE'S SINGLE-GAME CAREER HIGHS

Points: 14 (9/11/05 vs. Seattle, 11/20/06 vs. New York Giants, 12/10/06 vs. Indianapolis) **Extra points:** 5 (10/8/05 vs. New York Jets, 12/24/05 at Houston, 12/10/06 vs. Indianapolis) **Field goals:** 4 (10/24/04 at Indianapolis; 9/11/05 vs. Seattle, 11/20/06 vs. New York Giants)

Field goal attempts: 5 (12/5/04 vs. Pittsburgh; 9/11/05 vs. Seattle) Longest field goal: 53 (10/24/04 at Indianapolis; 10/9/05 vs. Cincinnati)











BORN JUNE 13, 1983 • OAKLAND, CALIFORNIA ACQ. 5TH ROUND OF 2005 DRAFT

GAMES PLAYED/STARTED: 2005 (16/2, 1/1), 2006 (16/7)

NFL TOTALS: 32 games, 9 starts

POSTSEASON TOTALS: 1 game, 1 start

TRANSACTIONS: Originally drafted in fifth round (157 overall) in the 2005 draft.

PRO: Expected to win starting safety job ... Has started nine of 32 games in two seasons and recorded 78 tackles (54 solo), two interceptions, one fumble recovery and 17 special teams tackles ... Started final three games as a rookie and made seven starts last season at strong safety after Donovin Darius suffered season-ending injuries ... Sixth-highest drafted safety by the Jaguars ... Played three seasons at East Tennessee State, but was forced to transfer to North Carolina after ETSU dropped its football program ...

2006: Played in all 16 games with a career-high seven starts ... Assumed starting role at strong safety after Donovin Darius was placed on injured

reserve on Nov. 22 ... Finished with a career-high 47 tackles (33 solo), two interceptions and one fumble recovery ... Ranked third on the team with 11 special teams tackles ... Missed the entire preseason after suffering a sprained ankle in training camp ... Recorded team-high four special teams tackles on Oct. 1 at Washington ... Blocked a punt which was recovered by the Jaguars and led to a touchdown on Oct. 8 vs. New York Jets ... On Oct. 29 at Philadelphia, made first start of the season as team opened up in nickel package ... Recorded six tackles (four solo), one for a loss, one fumble recovery and a team-high three passes defensed in expanded role on Nov. 20 vs. New York Giants ... Started at SS and did not miss a snap on Dec. 3 at Miami and

JAGUARS ALL-TIME SCORING

Placekicker Josh Scobee has scored 319 points in his first three seasons with the Jaguars, ranking fourth in Jaguars history in total points. His 119 points in 2006 also ranked third-most in team history. Here is a list of the Jaguars all-time leading scorers:

POINTS	PLAYER	
764	PK Mike Hollis (1995-2001), 175 FG, 239 PAT	
418	WR Jimmy Smith (1995-2005), 69 TD, 2 2-PT	
388	RB Fred Taylor (1998-2006), 64 TD, 2 2-PT	
319	PK Josh Scobee (2004-06), 73 FG, 100 PAT	
228	RB James Stewart (1995-99), 38 TD	
190	WR Keenan McCardell (1996-2001), 30 TD, 5 2-PT	
120	RB Stacey Mack (1999-2002), 20 TD	
96	RB Maurice Jones-Drew (2006), 16 TD	
90	QB Mark Brunell (1995-2003), 14 TD, 3 2-PT	
90	PK Seth Marler (2003), 20 FG, 30 PAT	
82	TE Kyle Brady (1999-2006), 13 TD, 2 2-PT	

led secondary with 10 tackles. Made first career interception against the Dolphins ... Started at SS on Dec. 10 vs. Indianapolis and recorded an interception off Peyton Manning, his second consecutive game with an interception ... Recorded six tackles (four solo) in start on Dec. 24 vs. New England ... Finished season with five tackles (two solo) and one pass defensed at Kansas City on Dec. 31.

COLLEGE: Played three seasons at Division I-AA East Tennessee State before transferring to North Carolina after ETSU dropped its football program ... Was two-time All-Southern Conference selection ... Started every game at strong safety as a senior, leading the team with 78 tackles ... Majored in exercise and sport science.

PERSONAL: Single ... Lives in Kingsport, Tenn. ... Attended Dobyns-Bennett (Kingsport, Tenn.) High, playing football ... All-Big East Conference defensive back as a senior, serving as team captain ... Also played on offense, catching 42 passes for 420 yards and seven touchdowns in his final year ... Competed in track, winning the state long jump title ... Participates in a variety of community outreach activities which include visits to local children's hospital, visits to Boys & Girls Clubs and reading to elementary school students ... Supports local military ... Participates in charitable efforts of his teammates ... Supports and attends team sponsored events ... Full name: Gerald Lind Sensabaugh, Jr.

GERALD S	14N5N9	UGiF	S REGU	LAR S	7.15UN	STAIS	IUS	
TACKLES	GP/GS	TKL	SOLO	ASST	ST	SACKS	FF	FR
2005 Jacksonville	16/ 2	31	21	10	6	0.0	0	0
2006 Jacksonville	16/ 7	47	33	14	11	0.0	0	1
NFL totals: 2 years	32/ 9	78	54	24	17	0.0	0	1
INTERCEPTIONS	GP/GS	NO) YI	DS	AVG	LG	TI	
2006 Jacksonville	16/ 7	2	8	8	4.0	8	0	

ADDITIONAL STATISTICS: 1 fumble recovery on a punt in 2005; blocked punt on 10/8/06 vs. New York Jets

GERALD SENSABAUGH'S POSTSEASON STATISTICS

TACKLES	GP/GS	TKL	SOLO	ASST	ST	SACKS	FF	FR
2005 Jacksonville	1/ 1	4	2	2	1	0.0	0	0

STOPPING THE RUN

The Jaguars rank fifth in the NFL in rushing yards allowed from 2003-2006. The Jaguars have allowed only 11 opposing players to rush for 100 yards from 2003-06 (64 games), the second-best in the NFL during that time. Only three players rushed for 100-plus rushing yards against the Jaguars in 2006 (Clinton Portis, Washington; Leon Washinton, N.Y. Jets; Larry Johnson, Kansas City). Here's the list of fewest NFL rushing yards allowed and 100-yard rushers allowed from 2003-06:

RUS	RUSHING TARDS ALLOWED (2003-06)			100-10 RUSHERS ALLOWED (2003-06)				
RK	TEAM	YARDS	RK	TEAM I	RUSHERS			
1.	Pittsburgh Steelers	5,828	1.	Pittsburgh Steelers	6			
2.	Baltimore Ravens	6,022	2.	Jacksonville Jagua	rs 11			
3.	New England Patriots	6,093	3.	Dallas Cowboys	12			
4.	Denver Broncos	6,293		Baltimore Ravens	12			
5.	Jacksonville Jaguars	6,352	5.	San Diego Chargers	13			
				Miami Dolphins	13			











6-0 • 178 LBS. • BOWLING GREEN • EXP. 2ND YEAR BORN APRIL 4, 1983 • PALATKA, FLORIDA ACQ. ROOKIE FREE AGENT 2006

GAMES PLAYED/STARTED: 2006 (0/0)

NFL TOTALS: 0 games, 0 starts

POSTSEASON TOTALS: 0 games, 0 starts

TRANSACTIONS: Signed as an undrafted rookie free agent 4/30/06.

PRO: Second-year receiver who adds depth to the receiving corps ... One of six undrafted rookies who finished the 2006 season on the active roster ... Spent first 10 weeks of last season on the practice squad before being moved to 53-man roster for final six games ... Was signed as undrafted free agent from Bowling Green where he was the school's all-time leader in receiving vards and touchdowns ... Native of Palatka, Fla. is one of four Jaguars who played high school football in Jacksonville area, joining Rashean Mathis (Englewood), Dee Webb (Ed White) and Jamaal Fudge (Ed White) ...

2006: Moved to 53-man roster from the practice squad on Nov. 22 ... Dressed at Buffalo on Nov. 26, but did not see any action ... Was inactive for final five games ... Scored two touchdowns in the preseason.

COLLEGE: School's all-time leader in receiving yards and touchdowns as he started 45 games in four seasons ... Started 10 games as a senior and recorded 74 receptions for 1,028 yards and six touchdowns ... Made 12 starts as a junior and scored 15 touchdowns and had 1,070 receiving yards ... Majored in sociology.

PERSONAL: Single ... Lives in Palatka, Fla. ... Attended Palatka (Fla.) High ... Finished senior season with 25 receptions for 600 yards ... Also lettered in track and basketball ... Active participant of the Jaguars Rookie Club that included community visits to local children's hospital, elementary schools, feeding the homeless, youth football camps, local high school football practices and a variety of other outreach activities ... Full name: Charles Dunbar Sharon.

UNSACKABLE JAGUARS

In the four years under Jack Del Rio from 2003-06, the Jaguars have had eight games without allowing a sack. In the previous eight seasons the Jaguars had five total. Here are the games:

DATE	OPPONENT	DATE	OPPONENT
9/26/99	vs. Tennessee Titans	11/30/03	vs. Tampa Bay Buccaneers
10/17/99	vs. Cleveland Browns	12/12/04	vs. Chicago Bears
10/29/00	at Dallas Cowboys	10/9/05	vs. Cincinnati Bengals
12/10/00	vs. Arizona Cardinals	11/27/05	at Arizona Cardinals
9/15/02	at Kansas City Chiefs	12/11/05	vs. Indianapolis Colts
9/28/03	at Houston Texans	11/20/06	vs. New York Giants
11/9/03	vs. Indianapolis Colts		



6-2 • 245 LBS. • GEORGIA TECH • EXP. 4TH YEAR BORN MARCH 14, 1982 • ALBANY, GEORGIA ACQ. 2ND ROUND OF 2004 DRAFT

GAMES PLAYED/STARTED: 2004 (15/13), 2005 (16/16, 1/1), 2006 (16/16)

NFL TOTALS: 47 games, 45 starts

POSTSEASON TOTALS: 1 game, 1 start

TRANSACTIONS: Originally drafted in the second round (39th overall) of the 2004 draft.

PRO: Fourth-year linebacker has emerged as one of the NFL's best ... Has started 45 of 47 games since being selected in the second round (39th overall) of the 2004 draft ... Career totals include 365 tackles (218 solo), nine sacks, three interceptions, two forced fumbles and one fumble recovery ... Has played all three linebacker positions in three seasons, including 10 starts at MLB last season as Mike Peterson was placed on injured reserve ... Led team with a career-high 170 tackles in 2006 which ranked third in the NFL ... Played major role on defense that ranked second in the NFL in 2006, the second-highest ranking in team history ... Ranks second in tackles and games started among the six linebackers taken with the first 39 picks in the 2004 draft ... Recorded a career-high 18 tackles on Dec.

24, 2005 at Houston ... Made 13 starts as a rookie, tying for third-most in team history ...

2006: Started all 16 games with six at OLB and 10 at MLB ... Moved from the outside to the middle due to a season-ending injury to Mike Peterson ... Led team with a career-high 170 tackles (107 solo), three sacks, one interception and one forced fumble ... Recorded double-digit tackles in nine games, including 17 tackles in two games (Nov. 12 vs. Houston; Dec. 10 vs. Indianapolis) ... Had nine tackles on Sept. 18 vs. Pittsburgh and Sept. 24 at Indianapolis ... Made first start at MLB on Oct. 22 at Houston and registered a teamhigh 16 tackles, one for a loss, one quarterback pressure and one pass defensed ... Followed with 12 tackles (seven solo)

JAGUARS LEADING SINGLE-SEASON TACKLERS

Linebacker Mike Peterson signed with Jacksonville in 2003 as an unrestricted free agent from Indianapolis and has led the Jaguars in tackling in three of the last four seasons with 190, 178, and 167 tackles, while linebacker Daryl Smith led the club in 2006 with 170 tackles.

TACKLES	PLAYER	TACKLES	PLAYER
230	LB Hardy Nickerson (2001)	167	LB Mike Peterson (2003)
190	LB Mike Peterson (2005)	165	LB Eddie Robinson (1996)
188	LB Wali Rainer (2002)	165	LB Bryan Schwartz (1997)
186	LB Kevin Hardy (1998)	161	LB Bryan Schwartz (1995)
178	LB Mike Peterson (2004)	161	LB Eddie Robinson (1997)
170	LB Daryl Smith (2006)	153	LB Kevin Hardy (1999)







on Oct. 29 at Philadelphia ... On Nov. 12 vs. Houston, made season-high 17 tackles along with one sack and one forced fumble ... Led team with 10 tackles (six solo) on Nov. 20 vs. New York Giants ... Posted team-high 17 tackles on Dec. 10 vs. Indianapolis and recorded a sack of RB Joseph Addai on an attempted pass play ... Led team with 12 tackles (nine solo) along with one sack and one interception on Dec. 31 at Kansas City as he intercepted Trent Green in the third quarter.

COLLEGE: Four year letterman who led the team in tackles twice in four seasons ... Started 44 of 46 games, recording 383 tackles (207 solo) with 15 sacks, 48 tackles for loss, three interceptions, four fumble recoveries and three forced fumbles ... Finished second on the team as a senior with a career-high 129 tackles ... Majored in biology.

PERSONAL: Married (Ramee) ... Lives in Albany, Ga. ... Attended Dougherty County (Albany, Ga.) High ... Named to the Atlanta Journal-Constitution's Top 75 in Georgia ... Recorded 103 tackles, five sacks, four forced fumbles and two interceptions as a senior ... Added 117 tackles and seven sacks as a junior ... Played in the Georgia-Florida All-Star Game ... Also lettered in baseball ... Enjoys visiting elementary schools to read to second graders ... Actively supports and attends team sponsored events like Operation Blessing, Food Drive, Jaguars Taste of the NFL dinner, HabiJax and the Jacksonville Jaquars Foundation Playbooks reading initiative ... Participates in the charitable efforts of his teammates ... Annual supporter of Foundations' Playbook initiative ... Attended HabiJax home dedication ... Full name: Darvl Lamont Smith.

DARYL	SMITH'	S REG	ULAR S	5 <i>5450</i>	1157.1	16165		
TACKLES	GP/GS	TKL	SOLO	ASST	ST	SACKS	FF	FR
2004 Jacksonville	15/13	78	43	35	3	2.0	0	1
2005 Jacksonville	16/16	117	68	49	0	4.0	1	0
2006 Jacksonville	16/16	*170	107	63	1	3.0	1	0
NFL totals: 3 years	47/45	365	218	147	4	9.0	2	1
INTERCEPTIONS	GP/GS	NO) YI	os	AVG	LG	TD	
2004 Jacksonville	15/13	1	()	0.0	0	0	
2005 Jacksonville	16/16	1	()	0.0	0	0	
2006 Jacksonville	16/16	1	4	1	4.0	4	0	
NFL totals: 3 years	47/45	3	4	1	1.3	4	0	

ADDITIONAL STATISTICS: 1 safety on 12/12/04 vs. Chicago

DARYL SMITH'S POSTSEASON STATISTICS

TACKLES	GP/GS	TKL	SOLO	ASST	ST	SACKS	FF	FR
2005 Jacksonville	1/1	8	8	0	0	1.0	0	0

^{*} Team Leader

SMITH MAKING HIS MARK

Jacksonville Jaquars linebacker Daryl Smith was one of six linebackers selected with the first 39 picks of the 2004 draft. Smith, the 39th overall pick, has totaled 365 tackles and nine sacks in three seasons as a starter. Only Jonathon Vlima (1st round, 12th pick overall) ranked ahead of Smith in total tackles and games among the six linebackers in their first three seasons.

ROUND (pick)	GP/GS	TACKLES	SACKS
1st (12th)	48/46	421	2.5
2nd (39th)	47/45	365	9.0
1st (17th)	48/43	268	3.0
2nd (33rd)	44/37	265	17.0
2nd (37th)	25/16	140	1.0
1st (27th)	43/22	146	13.0
	1st (12th) 2nd (39th) 1st (17th) 2nd (33rd) 2nd (37th)	1st (12th) 48/46 2nd (39th) 47/45 1st (17th) 48/43 2nd (33rd) 44/37 2nd (37th) 25/16	1st (12th) 48/46 421 2nd (39th) 47/45 365 1st (17th) 48/43 268 2nd (33rd) 44/37 265 2nd (37th) 25/16 140



6-3 • 205 LBS. • VIRGINIA TECH • EXP. 7TH YEAR BORN JULY 31, 1978 • WINTER HAVEN, FLORIDA ACQ. VETERAN FREE AGENT 2003

GAMES PLAYED/STARTED: 2001 (7/0, 3/0), 2002 (16/0), 2003 (14/0), 2004 (16/0), 2005 (10/0), 2006 (12/0)

NFL TOTALS: 75 games, 0 starts

JAGUARS TOTALS: 52 games, 0 starts

POSTSEASON TOTALS: 3 games, 0 starts

TRANSACTIONS: Signed as an undrafted rookie free agent by Miami on 4/26/01 ... Waived by Miami on 8/28/01 ... Signed by St. Louis on 10/16/01 ... Waived by St. Louis on 9/1/03 ... Signed as a veteran free agent 9/17/03.

PRO: Seventh-year veteran who excels on special teams ... Has played in 75 games over six seasons and recorded 81 special teams tackles ... Missed four games last season after suffering a hamstring injury ... Finished tied for third on club with 11 special teams tackles in 2006 ... Led teams in special teams tackles for two consecutive seasons, first with St. Louis in 2002 and with the Jaguars in 2003, and finished tied for third with the Jaguars in 2004 ... Despite missing six games in 2005 with a broken right ankle, still ranked second in special teams tackles with 11 ... Named special teams captain in 2004 and 2005 by his teammates ... Signed by the Jaguars on Sept. 17, 2003 after three seasons with the Rams ... Played in Super Bowl XXXVI in 2001 with the Rams ... Quarterback in college, moved to safety and has the ability to play receiver ... Signed with the Rams on Oct. 16, 2001 as a free agent after spending three weeks on the practice squad ... Spent the 2001 training camp with the

Dolphins after being signed as an undrafted rookie free agent on April 26 ...

2006: Played in 12 games mainly on special teams ... Suffered a hamstring injury on Nov. 26 at Buffalo ... Was inactive on Dec. 3 at Miami and was placed on injured reserved for the second consecutive season on Dec. 14 ... Finished with 11 special teams tackles which ranked tied for third on the team ... On Oct. 1 at Washington, tied for team-lead with four special teams tackles ... Had three special teams tackles on Oct. 8 vs. New York Jets ... Saw action on defense on Oct. 22 at Houston and finished with one solo tackle.

COLLEGE: Four year letterman who started at safety and linebacker each of his final two seasons ... Posted career totals of 117 tackles, including 10 for loss, four sacks and one interception ... Began career as a quarterback and saw time at that spot as a reserve over the first two seasons ... Graduated with a degree in marketing.

JAGUARS SPECIAL TEAMS KAMIKAZIES

Here's how the Jaquars' special teams stars rank in career tackles dating back to 1995:

- 1. Brant Boyer (1996-2000)
- 94
- 4. Kiwaukee Thomas (2000-04)
 - 0-04) 50 42

- 2. Danny Clark (2000-03)
- 55
- Nick Sorensen (2003-06) 53
- 5. Joe Tuipala (2001-02)

113

PERSONAL: Single ... Lives in Vienna, Va. ... Lettered three years as a quarterback, defensive back, punter, kicker and long snapper at George C. Marshall High in Vienna, Va. ... Also played forward on the basketball team for three years and shortstop and outfield on the baseball team ... Permanent fixture in Jacksonville community during the season ... Hosted a charity basketball game benefiting the Firehouse Subs Public Safety Foundation ... Participates in a variety of community

outreach activities ... Attends and sup-

ports team sponsored events including Jaguars Taste of the NFL dinner ... Has done charity work with Athletes in Action ... Makes frequent visits to schools and participated in Jaguars Reader's program celebration and Jaguars Foundation's Playbooks ... Actively supports team community initiatives ... Participates in charity golf tournaments ... Actively supports the charitable efforts of his teammates ... Enjoys playing the guitar ... Full name: Nicholas Sorensen.

NICK SO	11 S S 1 S 1 S 1 S 1 S 1 S 1 S 1 S 1 S	'S RE	GULAR	SEASOR	<i>ST</i> 2	TISTICS		
TACKLES	GP/GS	TKL	SOLO	ASST	ST	SACKS	FF	FR
2001 St. Louis	7/ 0	0	0	0	4	0.0	0	0
2002 St. Louis	16/0	4	2	2	*24	0.0	0	0
2003 Jacksonville	14/0	0	0	0	*19	0.0	0	0
2004 Jacksonville	16/0	0	0	0	12	0.0	1	0
2005 Jacksonville	10/0	1	1	0	11	0.0	0	0
2006 Jacksonville	12/0	2	2	0	11	0.0	0	0
NFL totals: 6 years	75/0	7	5	2	81	0.0	1	0
Jaguars totals: 4 yrs	52/0	3	3	0	53	0.0	1	0

ADDITIONAL STATISTICS: Recovered onsides kick vs. TB in 2003, Recovered onsides kick at GB in 2004

NICK SORENSEN'S POSTSEASON STATISTICS

TACKLES	GP/GS	TKL	SOLO	ASST	ST	SACKS	FF	FR
2001 St. Louis	3/ 0	0	0	0	2	0	0	0
2005 Jacksonville		Inju	ired Rese	erve (ankle	e)			

JAGUARS DEFENSE RANKED AMONG ELITE

The Jaguars defense ranked second in the NFL in 2006 as they allowed 283.6 yards per game The defense ranked third in the AFC and sixth in the NFL in 2005, allowing 290.9 yards per game (106.8 rushing, 184.1 passing) and forced 28 turnovers. The defense finished fourth the 2004 season ranked 11th. Here's a look at the NFL's top defenses in 2006 and from 2003-2006:

2006 NFL DEFENSIVE RANKINGS

RK.	TEAM	RUSH	PASS	TOTAL
1.	Baltimore Ravens	75.9	188.2	264.1
2.	Jacksonville Jaguars	91.3	192.4	283.6
3.	Oakland Raiders	134.0	150.8	284.8
4.	Miami Dolphins	101.1	187.9	289.1
5.	Chicago Bears	99.4	194.8	294.1

2003-06 NFL DEFENSIVE RANKINGS

RK.	TEAM	RUSH	PASS	TOTAL	
1.	Baltimore Ravens	94.1	185.9	280.0	
2.	Pittsburgh Steelers	91.1	194.3	285.4	
3.	Tampa Bay Buccaneers	111.9	180.8	292.7	
4.	Jacksonville Jaguars	99.2	197.4	296.6	
5.	Denver Broncos	98.3	200.4	298.8	

^{*} Team Leader



6-4 • 295 LBS. • SAGINAW VALLEY STATE • EXP. 8TH YEAR BORN AUGUST 18, 1975 • INDIANAPOLIS, INDIANA ACQ. FIRST-YEAR FREE AGENT 2000

GAMES PLAYED/STARTED: 1998 (CFL), 1999 (2/0), 2000 (3/0), 2001 (16/4), 2002 (16/4), 2003 (16/1), 2004 (2/2), 2005 (15/14, 1/1), 2006 (16/16)

NFL TOTALS: 86 games, 41 starts

JAGUARS TOTALS: 84 games, 41 starts

POSTSEASON TOTALS: 1 game, 1 start

TRANSACTIONS: Signed as an undrafted rookie free agent by Seattle on 4/28/98 ... Waived by Seattle on 8/26/98 ... Signed by Detroit on 2/23/99 ... Waived by Detroit on 8/23/00 ... Signed as a free agent 8/30/00.

PRO: Savvy veteran defensive end who has produced in a full-time starting role the last two seasons ... Career totals include 249 tackles (171 solo), 17.5 sacks, three forced fumbles, three fumble recoveries, one interception and two special teams tackles ... Has played in 86 career games with 41 starts, including a careerhigh 16 starts in 2006 ... Ranked eighth in team history with 17.5 sacks ... Finished with career-high 59 tackles (47 solo) in 2006 and helped Jaguars to fourth-ranked rushing defense in the NFL ... Ranked second on the team in 2005 with a careerhigh 7.5 sacks ... Played in all 48 games from 2001 to 2003 including nine starts, before missing 14 games in 2004 after being placed on injured reserve ...

Started first two games of 2004 before suffering a fractured right leg in Week 2 against Denver ... Started first four games of 2001 when Tony Brackens was injured, final four games of 2002 and in the season-finale in 2003, and played in DE rotation rest of the time ... Injured hand in pregame warmups at Houston (Dec. 24) in 2005 and missed seasonfinale against Tennessee ... Caught first career interception in 2003, joining Brackens as the only two Jaguars defensive linemen with a regular season interception ... Spent parts of 1998-2000 seasons playing in Seattle, Saskatchewan, Detroit and Jacksonville ... On Lions' 53man roster and practice squad for parts of the 1999 season ... Played portions of

JAGUARS CAREER SACK LEADERS

J	AGUARS ALL TIME		CURRENT JAGUARS WITH ALL TEAMS					
1.	Tony Brackens	55.0	1.	Reggie Hayward	30.5			
2.	Joel Smeenge	34.0	2.	John Henderson	22.0			
3.	Kevin Hardy	28.5	3.	Marcus Stroud	19.0			
4.	Gary Walker	22.5		Bobby McCray	19.0			
5.	John Henderson	22.0	5.	Paul Spicer	17.5			
6.	Marcus Stroud	19.0	6.	Mike Peterson	16.5			
	Bobby McCray	19.0	7.	Rob Meier	15.5			
7.	Paul Spicer	17.5	8.	Daryl Smith	9.0			
8.	Clyde Simmons	16.0						
9.	Rob Meier	15.5						

1998 season with the Saskatchewan Rough Riders of the Canadian Football League after being released by Seattle in training camp ...

2006: Started all 16 games for the first time in his career, 10 at RDE and six at LDE ... Finished with career-high 59 tackles along with three sacks ... Named to USA Today All-Joe Team for the second consecutive season ... Registered five solo tackles, two for a loss, one sack and three quarterback pressures on Sept. 10 vs. Dallas ... Recorded seven tackles and team-high five quarterback pressures on Oct. 1 at Washington ... Had two tackles for loss on Oct. 22 at Houston ... Tallied four solo tackles, one sack, two passes defensed and two quarterback pressures on Nov. 12 vs. Houston ... Led all defensive linemen with six tackles (four solo) at Buffalo on Nov. 26 ... Recorded a sack of Tom Brady on Dec. 24 vs. New England.

COLLEGE: Played his final two years (1996 and '97) at Saginaw Valley State ...

Set a school record with 21.5 sacks as a senior and named Conference Player of the Year ... Transferred from College of DuPage (Glen Ellyn, III.), where he was a JUCO All-America linebacker in 1995 ... Graduated with a degree in history education.

PERSONAL: Lives in St. Augustine, Fla. with four children ... Attended Northwest (Indianapolis) High ... Heavily involved in Justice Coalition and local non-profit agency Community Rehabilitation Center, which provides those affected by mental health and other medical conditions the opportunity to remain productive in their communities ... Represents the Jaguars at numerous local fundraisers ... Hosted weekly "Jaguars Spotlight" on local cable affiliate ... Participates in a variety of community outreach activities ... Supports team activities and program including the Jacksonville Jaquars Foundation Playbooks reading initiative ... Full name: Paul Spicer.

PAUL S	PICER'S	S REC	ULAR S	EASON	STAT	ISTICS			ı
TACKLES	GP/GS	TKL	SOLO	ASST	ST	SACKS	FF	FR	
1999 Detroit	2/ 0	0	0	0	2	0.0	0	0	
2000 Jacksonville	3/ 0	4	2	2	0	1.0	1	0	
2001 Jacksonville	16/4	41	22	19	0	2.0	0	1	
2002 Jacksonville	16/4	45	28	17	0	4.0	1	0	
2003 Jacksonville	16/ 1	37	24	13	0	0.0	0	1	
2004 Jacksonville	2/ 2	7	5	2	0	0.0	0	0	
2005 Jacksonville	15/14	56	43	13	0	7.5	1	1	
2006 Jacksonville	16/16	59	47	12	0	3.0	0	0	
NFL totals: 8 years	86/41	249	171	78	2	17.5	3	3	
Jaquars totals: 7 vrs	84/41	249	171	78	0	17.5	3	3	

ADDITIONAL STATISTICS: 1 interception for 2 yards on 12/7/03 vs. Houston; 1 kickoff return for 12 yards in 2002

PAUL SPICER'S POSTSEASON STATISTICS


 TACKLES
 GP/GS
 TKL
 SOLO
 ASST
 ST
 SACKS
 FF
 FR

 2005
 Jacksonville
 1/ 1
 2
 1
 1
 0
 0.0
 0
 0

JAGUARS MOVE UP IN RECORD BOOKS

The Jaguars defense finished second in the the NFL in 2006, the highest ranking in team history. The Jaguars finished the season with the second-fewest net yards allowed and the third-fewest rushing yards allowed in team history. In addition, the Jaguars set a single-season record for most interceptions in a season with 20, surpassing the previous mark of 19 in 1999 and 2005.

Few	est Net	Yards Allowed	Fewest Rus	sh Yards Allowed	Most Interceptions			
RK	YEAR	NET YARDS	RK YEAR	RUSH YARDS	RK	YEAR	INTS	
1.	1999	4,334 (270.8)	1. 2003	1,406 (87.9)	1.	2006	20	
2.	2006	4,538 (283.6)	2. 1999	1,444 (90.2)	2.	1999	19	
3.	2005	4,655 (290.9)	3. 2006	1,460 (91.3)		2005	19	
4.	2003	4,657 (291.0)	4. 2001	1,611 (100.7)	4.	2004	16	
					5.	2003	15	



5-9 • 176 LBS. • WISCONSIN • EXP. 3RD YEAR BORN JUNE 27, 1983 • ST. LOUIS, MISSOURI ACQ. 3RD ROUND OF 2005 DRAFT

GAMES PLAYED/STARTED: 2005 (16/0, 1/0), 2006 (16/1)

NFL TOTALS: 32 games, 1 start

POSTSEASON TOTALS: 1 game, 0 starts

TRANSACTIONS: Originally drafted in the third round (87th overall) of the 2005 draft.

PRO: Third-year player who has not missed a game in two seasons, seeing action on special teams and as reserve cornerback ... Career totals include 31 tackles, two forced fumbles, one interception and 24 special teams tackles ... Posted a career-high 27 tackles in 2006 along with his first career interception as he picked off Tennessee QB Vince Young on Nov. 5 and returned the interception 55 yards for a touchdown ... Ranked second on the team in 2006 with 14 special teams tackles and ranked third as a rookie in 2005 with 10 special teams tackles ... Selected in fifth round (87th overall) in

2005 draft ... Fifth-highest drafted cornerback by the Jaguars behind Fernando Bryant, Rashean Mathis, Cordell Taylor and Aaron Beasley ...

2006: Played in all 16 games for the second consecutive season and made his first career start on Nov. 12 vs. Houston ... Finished with career-high 27 tackles (14 solo), two forced fumbles, one interception and 14 special teams tackles ... Had two special teams tackles in seasonopener on Sept. 10 vs. Dallas ... Saw action for 10 plays on defense on Sept. 24 at Indianapolis after Brian Williams left

JAGUARS DEFENSIVE SCORES

In 12 seasons, the Jaguars have scored 13 regular season touchdowns on defense.

DATE	OPPONENT	PLAYER	SCORE
Oct. 22, 1995	at Cleveland	Mickey Washington	48-yard interception return
Dec. 28, 1996 *	at Buffalo	Clyde Simmons	20-yard interception return
Nov. 2, 1997	at Tennessee	Chris Hudson	32-yard fumble return
Nov. 1, 1998	at Baltimore	Donovin Darius	83-yard fumble return
Nov. 8, 1998	vs. Cincinnati	Aaron Beasley	90-yard fumble return
Sept. 12, 1999	vs. San Francisco	Aaron Beasley	93-yard interception return
Sept. 26, 1999	vs. Tennessee	Aaron Beasley	35-yard interception return
Nov. 28, 1999	at Baltimore	Tony Brackens	16-yard interception return
Jan. 15, 2000 *	vs. Miami	Tony Brackens	16-yard fumble return
Sept. 30, 2001	vs. Cleveland	Aaron Beasley	40-yard fumble return
Dec. 3, 2001	vs. Green Bay	Ainsley Battles	60-yard fumble return
Nov. 2, 2003	at Baltimore	Akin Ayodele	15-yard fumble return
Oct. 16, 2005	at Pittsburgh	Rashean Mathis	41-yard interception return
Nov. 13, 2005	vs. Baltimore	Mike Peterson	26-yard interception return
Nov. 5, 2006	vs. Tennessee	Scott Starks	55-yard interception return
* Playoff game			

with an injury in the fourth quarter ... Participated in 24 plays on defense on Oct. 29 at Philadelphia, finishing with three tackles and a team-high two special teams tackles ... Had best game of his career against Tennessee on Nov. 5, recording seven tackles, one forced fumand first career interception. Intercepted Vince Young in the third quarter and raced 55 yards for his first career touchdown ... Played in 43 plays on Nov. 20 vs. New York Giants and made four tackles and forced a fumble in the fourth quarter that stalled a drive ... Registered four tackles, one for a loss and one spe-

COLLEGE: Started 48 of 51 games and finished with six career interceptions ... Led team with 10 passes defensed as a senior and part of nation's No. 1 scoring defense ... Finished second in the Big 10 as a junior with 19 passes defensed ... Also a member of track squad's 2004 outdoor

cial teams tackle at Buffalo on Nov. 26.

Big Ten champion 4x100 relay team as a senior ... Majored in family and consumer journalism.

PERSONAL: Married (Teresa) ... Lives in St. Louis, Mo. ... Attended Hazelwood East (St. Louis) High and was an All-America honoree as a senior ... Recorded 39 tackles and four interceptions and rushed for 1,191 yards and scored 24 TDs as a senior in 2000 ... Finished with 4,633 career all-purpose yards (including 2,521 yards rushing) with 49 touchdowns ... Regular visitor of Clara White Mission and Children's Home Society ... 2006 Jaguars nominee for the Walter Payton Man of the Year Award ... Participates in a variety of community outreach activities including visits to local hospital ... Participates in charitable efforts of his teammates .. Enjoys bowling ... Supports team sponsored events including Jaguars Taste of the NFL dinner ... Full name: Scott Doyle Starks.

SCOTT STARKS' REGULAR SEASON STATISTICS

TACKLES	GP/GS	TKL	SOLO	ASST	ST	SACKS	FF	FR
2005 Jacksonville	16/ 0	4	3	1	10	0.0	0	0
2006 Jacksonville	16/ 1	27	14	13	14	0.0	2	0
NFL totals: 2 years	32/ 1	31	17	14	24	0.0	2	0
INTERCEPTIONS	GP/GS	NO	YDS	AVG	LG	TD		
2006 Jacksonville	16/ 1	1	55	55.0	55t	1		

SCOTT STARKS' POSTSEASON STATISTICS

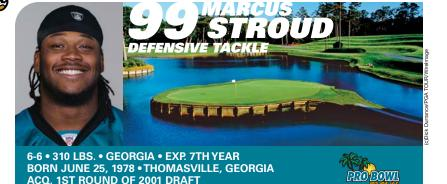
TACKLES	GP/GS	TKL	SOLO	ASST	ST	SACKS	FF	FR
2005 Jacksonville	1/ 0	0	0	0	0	0.0	0	0

JAGUARS RANK AMONG NFL'S BEST FROM 2004-06

The Jaguars have a 29-19 mark in the last three seasons under head coach Jack Del Rio, tied for the seventh-best mark in the NFL. The Jaguars are one of only eight NFL teams with a .500 record or better in all three seasons (Pittsburgh, Indianapolis, New England, San Diego, Denver, Seattle, Cincinnati).

RK.	TEAM	2004	2005	2006	OVERALL
1.	Indianapolis Colts	12-4	14-2	12-4	38-10
2.	New England Patriots	14-2	11-5	12-4	36-12
3.	San Diego Chargers	12-4	9-7	14-2	35-13
4.	Pittsburgh Steelers	15-1	11-5	8-8	34-14
5.	Denver Broncos	10-6	13-3	9-7	32-16
6.	Seattle Seahawks	9-7	13-3	9-7	31-17
7.	Jacksonville Jaguars	9-7	12-4	8-8	29-19
	Chicago Bears	5-11	11-5	13-3	29-19
	Philadelphia Eagles	13-3	6-10	10-6	29-19





GAMES PLAYED/STARTED: 2001 (16/0), 2002 (16/16), 2003 (16/16), 2004 (16/16), 2005 (16/16, 1/1), 2006 (11/11)

NFL TOTALS: 91 games, 75 starts

POSTSEASON TOTALS: 1 game, 1 start

TRANSACTIONS: Originally drafted in the first round (13th overall) of the 2001 draft.

PRO: Massive defensive tackle who was named as a starter in Pro Bowl for three consecutive seasons from 2003-05, joining OT Tony Boselli (1997-2000) as the only Jaguars to start in three consecutive Pro Bowls ... Has played in 91 games with 75 starts with career totals of 422 tackles (282 solo), 19.0 sacks, seven forced fumbles and two fumble recoveries ... Tied for sixth in team history with 19 sacks ... Puts relentless pressure on opposing quarterbacks with 63 career quarterback pressures ... Joins John Henderson (2004, 2006) as only Jaguars defensive players to be selected to multiple Pro Bowls ... Teams with Henderson to give Jaguars possibly NFL's biggest and best DT tandem ... Missed first games of his career in 2006, ending a streak of 84 consecutive games played and team-leading string of 68 consecutive starts ... Jaguars ranked second in total defense in 2006, the highest ranking in team history ... Jaquars ranked third with only 37 rushing touchdowns allowed from 2003-06 and second with only 11 100-yard rushers allowed during that span ... Defense ranked third with only 139 rushing plays allowed of 10-plus yards from 2003-06 ... Has recorded four multi-sack games ... Assumed starting role in 2002 and developed into one of team's defensive leaders ... Jaquars first round draft choice in 2001 started all 16 games in second NFL season and contributed 6.5 sacks ... Anchor of the Jaguars defense that finished 2003 as the league's second-ranked run defense ... Defense ranked No. 1 in the

NFL with a 3.2-yards per carry average in 2003 ... On special teams is always a threat to block kicks ... As a rookie, notched Jaguars' first blocked field goal in four years and blocked his second one in 2002 ... Was 13th overall selection in 2001, the second-highest defensive lineman ever chosen by the Jaguars and second of three to be chosen in the first round (joining Renaldo Wynn, 21st overall in 1997, and John Henderson, ninth in 2002) ... Played in every game in 2001, one of only four Jaguars rookies to do so

2006: Started 11 games at DT and finished with 34 tackles (31 solo) and 2.5 sacks ... Missed five games with an ankle injury ... Made three solo tackles and one quarterback pressure against Dallas on Sept. 10 ... Recorded one tackle for loss on Sept. 18 vs. Pittsburgh as the Jaguars defense held the Steelers to a franchiserecord low 26 rushing yards ... Had four tackles (three solo) and one pass defensed at Indianapolis on Sept. 24 ... Was inactive for five consecutive games beginning on Oct. 8 vs. New York Jets with ankle/groin injury, marking his first career games missed, ending streak of 84 consecutive games played and teamleading string of 68 consecutive starts ... Returned to action on Nov. 20 vs. New York Giants and finished with two solo tackles in 36 plays, becoming only the seventh Jaguar to team history to record 400 tackles ... Tallied five solo tackles, two quarterback pressures and one pass

defensed on Nov. 26 at Buffalo ... Had a sack of Joey Harrington on Dec. 3 at Miami ... Followed with a sack of Peyton Manning on Dec. 10 vs. Indianapolis and added six solo tackles ... Recorded third consecutive game with a sack on Dec. 17 at Tennessee as he split a sack of Vince Young with Clint Ingram.

COLLEGE: Played in 43 games with 29 starts at left defensive tackle ... Joined Richard Seymour (No. 1 pick of New England in 2001) in giving school the premier defensive tackle tandem in college football in 1999 and 2000 ... Finished with career totals of 142 tackles (77 solo) with 6.5 sacks and 19 tackles for loss ... Played in four bowl games ... All-Southeastern Conference second team pick by league's coaches and Associated Press as a senior in 2000 ... Graduated in 2000 with a degree in sports studies.

PERSONAL: Single ... Lives in Atlanta and Jacksonville ... Attended Brooks County High in Quitman, Ga. ... Named Class A first-team All-State by Atlanta Journal-Constitution and Georgia Sports Writers Association, adding Atlanta Journal-Constitution Super Southern 100 and Top 50 in Georgia, USA Today All-USA honorable mention selection and Sweet 16 honors by the Macon (Ga.) Telegraph as a senior defensive lineman ... Selected to

play in the Georgia-Florida All-Star Game ... Recorded 76 tackles, eight sacks and two fumble recoveries as a senior ... Also started at tight end and had 25 receptions for 307 yards and a touchdown ... Also played basketball ... Member of National Honor Society ... Partnered with the DuBow Family Foundation to host the inaugural Pass and Play Holiday event for kids from Community Connections ... Hosts annual golf tournament to benefit Marcus Stroud Foundation ... Supports the Jacksonville Jaquars Foundation Playbooks reading initiative ... Participates in charitable efforts of teammates ... 2004 Jaguars spokesman for Prostate Cancer Awareness Week ... Visits children at local hospitals and reads to children at local elementary schools ... During Pro Bowl week in Hawaii, participated in an NFL-football clinic for Special Olympics Hawaii ... Hosted Marcus Stroud All-Star Football Camp in 2002 at his high school ... Paid for his mother. Thelma McDonald, to attend nursing school ... Supports Jaguars youth football programs and participates in charity golf tournaments ... Attends numerous team community initiatives year round, including the Gift of Life blood drive ... Sponsored three needy families during the 2005 holiday season ... Donated turkeys to families during Thanksgiving ... Full name: Marcus Lavar Stroud.

MARCUS	STROUL)'S RI	GULAR	SEASO	N ST	Atistics		
TACKLES	GP/GS	TKL	SOLO	ASST	ST	SACKS	FF	FR
2001 Jacksonville	16/ 0	62	24	38	0	0.0	0	0
2002 Jacksonville	16/16	79	40	39	0	#6.5	3	1
2003 Jacksonville	16/16	101	82	19	0	4.5	1	0
2004 Jacksonville	16/16	80	63	17	0	4.5	2	1
2005 Jacksonville	16/16	66	42	24	0	1.0	1	0
2006 Jacksonville	12/12	34	31	3	0	2.5	0	0
NFL totals: 6 years	91/75	422	282	140	0	19.0	7	2

ADDITIONAL STATISTICS: 1 blocked field goal attempt on 12/31/01 vs. Green Bay and 9/8/02 vs. Indianapolis.

Shared team lead

MARC	us siku	פיעש:	PU515	EASUN :	91/AU	1511165		
TACKLES	GP/GS	TKL	SOLO	ASST	ST	SACKS	FF	FR
2005 Jacksonville	1/ 1	4	3	1	0	0.0	0	0



GAMES PLAYED/STARTED: 1998 (15/12, 2/2), 1999 (10/9, 2/2), 2000 (13/13), 2001 (2/2), 2002 (16/16), 2003 (16/16), 2004 (14/14), 2005 (11/11, 1/1), 2006 (15/15)

NFL TOTALS: 112 games, 108 starts

POSTSEASON TOTALS: 5 games, 5 starts

ACQ. 1ST ROUND OF 1998 DRAFT

TRANSACTIONS: Originally drafted in the first round (ninth overall) of the 1998 draft.

PRO: One of the NFL's premier running backs who enters the season with the third-most rushing yards (9,513) by an active running back and ranks 21st alltime ... Has career rushing totals of 2,062 carries for 9,513 yards (4.6-yard average) and 56 touchdowns and recorded 100plus yards in 42 games ... Has 261 career receptions for 2,205 yards and eight touchdowns ... Has led the Jaguars in rushing in seven of his nine seasons ... Only player who remains on the Jaguars roster from 1998 ... Played in 112 games with 108 starts since being selected with the ninth overall pick in 1998 draft, the highest drafted running back and secondhighest drafted skill-position player ever by Jaguars ... Only player among NFL's top 48 rushers to never make a Pro Bowl ... Ranks sixth in NFL history in rushing yards per game (84.9) and seventh in yards from scrimmage per game (104.6) ... One of only 22 players in NFL history with 9,000 career rushing yards ... One of 25 players in NFL history with 2,000-plus carries and Taylor's 4.6 yards per carry average ranks fifth-best among the 25 players ... Led team in 2006 with 231 rushes for 1,146 yards with five touchdowns and four 100-yard rushing games ... Finished with career-high 5.0-yards per carry average in 2006 as he rushed for 1,146 yards on 231 carries ... Teamed with Maurice Jones-Drew to rush for 2,087 yards in 2006, second-most in the NFL and the most by a duo in team history ... Now holds 34 Jaguars records ... Owns the top seasonal marks in team history for

rushing yards (1,572, 2003), rushing attempts (345, 2003) and most 100-plus rushing games (9, 2000) ... Jaguars' career, single-season and single-game rushing leader ... Only 1,000 yard rusher in Jaguars history (1998, 2000, 2002, 2003, 2004 and 2006) ... Developed into one of the NFL's top backs in his rookie season of 1998, and by 2000 was already breaking records held by O.J. Simpson and approaching others held by Barry Sanders ... Missed 14 games in 2001 with groin injury ... Rushed for three consecutive 1,000-yard seasons from 2002-04 ... Rushed for a team-record 1,572 yards in 2003, ranking fourth in the AFC and sixth in the NFL ... Because of injuries, had missed 24 full games and parts of nine others in first four NFL seasons until starting 46 consecutive games in 2002, 2003 and 2004. Missed final two games of 2004 with a knee injury ... Big-play performer who set 29 team records in 1998, set an NFL postseason record in '99 (longest run) and shattered most Jaguars rushing records by 2000 ... Holds the single-game club record for rushing yards (234, 11/19/00 at Pittsburgh, 30 att.), rushing attempts (37, 9/25/05 at NYJ, 98 yards), average (8.5, 10/31/99 Cincinnati, 15-128) and longest run from scrimmage (77t, 10/12/98 vs. Miami) ... Also has two of the five longest pass receptions in Jaguars' history (78t and 72 yards) ... Has 64 career touchdowns, second in team history and five behind leader Jimmy Smith (69) ... Has rushed for 100plus yards in 19 games in four seasons



121

under Jack Del Rio and the Jaguars are 13-6 in those games ... Jaguars have a 8-4 record when Taylor touches the ball 30plus times and 3-0 mark with 35 touches ... Has recorded runs of 10 yards or more in 98 of 112 games and runs of 15 yards or more in 69 of 112 games ... Has at least one 50-plus yard run in seven of nine seasons ... Has scored two or more total TDs in 11 games and two or more rushing touchdowns in eight games (Jaguars are 8-0 in those games) ... Eight of his 56 career rushing touchdowns are from 40plus yards ... Rushed for 100 yards in nine consecutive games in 2000, tied with Walter Payton for the third-longest streak in NFL history behind Barry Sanders (14) and Marcus Allen (11) ... Scored 37 touchdowns from 1998-2000, tied for the thirdmost in the league at that time (Marshall Faulk, 48, Randy Moss, 44 and Emmitt Smith also 37) ... Rushed for a then-team record 1,399 yards in 2000, despite missing three full games ... Had the then 12thbest rushing performance in NFL history on Nov. 12, 2000 at Pittsburgh, when he gained 234 yards, a Three Rivers Stadium record ... In 1999, played with a strained hamstring most of the season (missed six games entirely) but exploded in the playoffs with two 100-yard games, including an NFL postseason-record 90-yard TD run ... In 1998, scored a team-record 17 touchdowns (second in the NFL), tied for thirdmost by a rookie in NFL history. record is 22 held by Gale Savers (1965). followed by Eric Dickerson with 20 (1983). Randy Moss also had 17 in '98 ... Scored 14 rushing touchdowns in 1998, tied for the third-most by a rookie in NFL history. The record is 18 by Eric Dickerson (1983), followed by Ickey Woods with 15 (1988). Gale Sayers (1965), Barry Sanders (1989) and Curtis Martin (1995) also had 14 ... Led all NFL rookies with 1,223 rushing yards and 1,644 total yards, and had six 100-yard rushing games, the most by an NFL rookie since 1995 (Curtis Martin, 9) ... Set team record with 37 rushes at New York Jets on Sept. 25, 2005 ... Has 517 rushing yards and three touchdowns in five postseason games ... Second Jaguar to have back-to-back 100-yard rushing games in the postseason, joining Natrone Means (1996) ... Has scored touchdowns against 23 of 32 NFL teams and has 100yard rushing games against 22 different teams ... Has more 100-yard rushing games on the road (22 in 56 games) than at home (20 in 56 games) ... Ranks second in team history with 11,706 vards from scrimmage and tied for fifth with 108 starts ... Has recorded 150-plus yards from scrimmage in 22 games and 200plus yards from scrimmage in five games ... Drafted with pick in 1998 on a choice obtained from Buffalo in the Rob Johnson trade ... Second running back chosen behind Curtis Enis ...

2006: Started 15 games and finished with team-high 231 carries for 1,146 yards and five touchdowns ... Posted career-high 5.0-yards per carry average and had four games with 100-plus yards ... Added 23 receptions for 242 yards and one touchdown ... Teamed with Maurice Jones-Drew (166-941-13 TDs) for the most rushing yards by a duo in team history ... The two combined for 18 rushing touchdowns which ranked tied for third in the NFL among RB duos ... Jaquars came within 59 yards of becoming only the fifth team in NFL history to have two 1,000-yard rushers in a season ... Was first alternate for the Pro Bowl ... Was inactive on Dec. 24 vs. New England with a hamstring injury ... Led team with 21 carries for 74 yards and one touchdown along with six receptions for 41 yards in season-opener on Sept. 10 vs. Dallas ... Finished with 22 carries for 92 yards with a long of 25 yards on Sept. 18 vs. Pittsburgh ... Carried the ball 21 times for 74 yards on Sept. 24 at Indianapolis ... Notched first 100-yard rushing game of the season on Oct. 8 vs. New York Jets as he finished with 111 yards on 21 carries and scored on a 13-

TAYLOR SECOND AMONG ACTIVE RUNNING BACKS

In Jaguars running back Fred Taylor has rushed for 9,513 yards on 2,062 carries in nine seasons. He currently ranks second among active running backs.

RK.	PLAYER	YEARS	ATT.	YARDS	AVG.	TDS
1.	Edgerrin James, Arz.	1999-06	2,525	10,385	4.1	70
2.	Fred Taylor, Jax.	1998-06	2,062	9,513	4.6	56
3.	Warrick Dunn, Atl.	1997-06	2,256	9,461	4.2	43
4.	LaDainian Tomlinson, SD	2001-06	2,050	9,176	4.5	100
5.	Shaun Alexander, Sea.	2000-06	1,969	8,713	4.4	96







vard run. Hauled in a 32-vard reception vs. Jets ... Also led club with 103 yards on 15 carries at Philadelphia on Oct. 29 and surpassed 11,000 career yards from scrimmage, joining Jimmy Smith (12,285) as the only Jaquars with 11,000 career yards from scrimmage ... Reached 9,000 career rushing yards on Nov. 5 vs. Tennessee as he rushed 13 times for 79 yards ... Led team with five receptions for 71 yards including a season-long 36-yard reception at Houston on Nov. 12 ... Totaled 79 vards and one touchdown on 24 carries vs. New York Giants on Nov. 20 ... Finished with 101 yards on 22 carries at Buffalo on Nov. 26 ... Totaled 131 rushing yards and one touchdown on nine carries against Indianapolis on Dec. 10, including a 76-yard run on the Jaguars first offensive play which was the second-longest run in team history. Missed the entire second half against the Colts with a sore hamstring. Jaguars finished with teamrecord 375 rushing vards and Jones-Drew finished with 166 vards on 15 carries as he joined Taylor as the first running back duo in team history to each record 100-plus rushing yards in the same game and became only the second pair of teammates over the last 30 seasons with 130 or more rushing yards in the same game (St. Louis' Marshall Faulk, 183 and Trung Candidate, 145 vs. Carolina in 2001) ... Reaggravated hamstring the following week

with a 35-yard run on Dec. 17 at

Tennessee ... In season-finale on Dec. 31 at Kansas City, totaled seven rushes for 26 yards and scored on a 26-yard reception.

COLLEGE: Ranks fourth on the school's all-time rushing list with 3,075 yards on 537 carries ... Finished with 31 touchdowns ... Played in three bowl games in four years ... Third-team All-America selection by Associated Press and The Sporting News as a senior in 1997, when he was a consensus All-Southeastern Conference first-team pick and team captain ... Team's leading rusher as a senior with 1,292 yards on 214 carries (6.0-yard average) and 13 touchdowns ... Ranked second in the conference and 12th in the nation, averaging 117.5 yards per game ... Closed out his career with 234 yards on 43 carries vs. Penn State in the Citrus Bowl. setting a school bowl-game record for rushing yardage ... Part of national championship team as a junior ... Majored in sociology.

PERSONAL: Married (Andrea) with daughter Nataajah (8) and son Inari (2) ... Lives in Jacksonville and West Palm Beach, Fla. ... Parade, USA Today and Blue Chip Illustrated All-America selection at Glades Central High in his native Belle Glade, Fla. ... Also named Florida "Super Senior," as well as All-State and Class 3A Player of the Year and finished second in the voting for Florida's "Mr. Football" accolades in 1993 ... Rushed 150 times for

TAYLOR RUSHED FOR 12TH MOST YARDS EVER

Jaguars running back Fred Taylor rushed for 234 yards on November 19, 2000 at Three Rivers Stadium in Pittsburgh, which stood as the final record for Three Rivers. Taylor's feat ranked 12th in NFL history at that time and is tied for 16th today.

PLAYER	TEAM	DATE	OPPONENT	YARDS
Jamal Lewis	Baltimore	Sept. 14, 2003	Cleveland	295
Corey Dillon	Cincinnati	Oct. 22, 2000	Denver	278
Walter Payton	Chicago	Nov. 29, 1977	Minnesota	275
O.J. Simpson	Buffalo	Nov. 25, 1976	Detroit	273
Shaun Alexander	Seattle	Nov. 11, 2001	Oakland	266
Mike Anderson	Denver	Dec. 3, 2000	New Orleans	251
O.J. Simpson	Buffalo	Sept. 16, 1973	New England	250
Willie Ellison	L.A. Rams	Dec. 5, 1971	New Orleans	247
Corey Dillon	Cincinnati	Dec. 4, 1997	Tennessee	246
Cookie Gilchrist	Buffalo	Dec. 8, 1963	N.Y. Jets	243
LaDainian Tomlinson	San Diego	Dec. 28, 2003	Oakland	243
Jim Brown	Cleveland	Nov. 24, 1957	L.A. Rams	237
Jim Brown	Cleveland	Nov. 19, 1961	Philadelphia	237
Emmitt Smith	Dallas	Oct. 30, 1993	Philadelphia	237
Barry Sanders	Detroit	Oct. 12, 1997	Tampa Bay	237
Fred Taylor	Jacksonville	Nov. 19, 2000	Pittsburgh	234
Tiki Barber	N.Y. Giants	Dec. 30, 2006	Washtington	234





Partnership, which provides a variety of services to assist low-income families with home ownership ... Serves as spokesman for the Glades Asthma Project, aimed at improving the functioning of children living with asthma in his hometown of Belle Glade, Fla. ... Appeared in posters with an asthma education message designed to promote community awareness and asthma screenings in schools, and to assist parents with home assessments. The twovear project was funded by the Quantum Foundation of Palm Beach County and the American Lung Association of Southeast Florida ... Visited local schools to encourage healthy living ... Served as celebrity shopper at the Shop with a Jaquars event ... Full name: Frederick Antwon Taylor.

FRI	ED TAYLO	R'S REG	ULAR SE	ASON ST	ATISTIC	S
RUSHING	GP/GS	NO	YDS	AVG	LG	TD
1998 Jacksonville	15/12	*264	*1,223	4.6	#77t	#14
1999 Jacksonville	10/ 9	159	732	4.6	52	6
2000 Jacksonville	13/13	*292	*1,399	4.8	71	*12
2001 Jacksonville	2/ 2	30	116	3.9	24	0
2002 Jacksonville	16/16	*287	*1,314	4.6	63t	8
2003 Jacksonville	16/16	#345	#1,572	4.6	62	*6
2004 Jacksonville	14/14	*260	*1,224	4.7	46	2
2005 Jacksonville	11/11	*194	*787	4.1	71t	3
2006 Jacksonville	15/15	*231	*1,146	5.0	76	5
NFL totals: 9 years	112/108	#2,062	#9,513	4.6	#77t	#56
RECEIVING	GP/GS	NO	YDS	AVG	LG	TD
1998 Jacksonville	15/12	44	421	9.6	78t	3
1999 Jacksonville	10/ 9	10	83	8.3	41	0
2000 Jacksonville	13/13	36	240	6.7	19	2
2001 Jacksonville	2/ 2	2	13	6.5	11	0
2002 Jacksonville	16/16	49	408	8.3	72	0
2003 Jacksonville	16/16	48	370	7.7	60t	1
2004 Jacksonville	14/14	36	345	9.6	64t	1
2005 Jacksonville	11/11	13	83	6.4	13	0
2006 Jacksonville	15/15	23	242	10.5	36	1
NFL totals: 9 years	112/108	261	2,205	8.4	78t	8

2-pt conversions: 2 in 2002

1.545 vards (10.3 average), scoring 20

touchdowns as a senior ... Enjoys visiting

kids at Wolfson Children's Hospital ...

Partnered with the Dairy Farmers Inc. to

promote nutrition and healthy eating

habits in local elementary schools ...

Served Christmas morning breakfast with

a couple of his teammates at the I.M. Sulzbacher Center for the Homeless ...

Recruited several of his teammates to go

with him to talk about the dangers of

drugs to middle school students during

Red Ribbon Week ... Participates in chari-

table efforts of his teammates ... Made a

contribution towards the purchase of

turkeys for the Thanksgiving holiday ...

Serves as the spokesman for the

Leukemia Society of America and Lymphona Society of America ...

Supports the Jacksonville Housing

	FRED TAYL	OR'S P	OSTSEAS	ON STAT	IISTICS	
RUSHING	GP/GS	NO	YDS	AVG	LG	TD
1998 Jacksonville	2/ 2	53	*248	4.7	46	1
1999 Jacksonville	2/ 2	37	*245	6.6	@90t	1
2005 Jacksonville	1/ 1	8	24	3.0	7	0
NFL totals: 9 years	5/ 5	#98	#517	#5.3	@90t	2
RECEIVING	GP/GS	NO	YDS	AVG	LG	TD
1998 Jacksonville	2/ 2	0	0	0.0	0	0
1999 Jacksonville	2/ 2	3	55	18.3	39t	1
2005 Jacksonville	1/ 1	3	13	4.3	12	0
NFL totals: 9 years	5/ 5	6	68	11.3	39t	1

* Team leader

Team record

@ NFL record



FRED TAYLOR'S REGULAR SEASON SINGLE-GAME CAREER HIGHS

Rushing yards: 234 (11/19/00 at Pittsburgh) Rushing attempts: 37 (9/25/05 at New York Jets)

Longest run: 77t (10/12/98 vs. Miami)

TDs rushing: 3 (3 times: 11/15/98 vs. T.B.; 11/19/00 at Pitt.; 12/3/00 vs. Cle.)

Receptions: 9 (9/20/98 vs. Baltimore)

Yards receiving: 95 (9/15/02 at Kansas City)

Longest reception: 78t (11/1/98 from Mark Brunell at Baltimore)
Touchdowns receiving: 1 (8 times; last time 12/31/06 at Kansas City)
Combined yards: 248 (11/19/00 at Baltimore, 234 rushing, 14 receiving)

FRED TAYLOR'S POSTSEASON SINGLE-GAME CAREER HIGHS

Rushing yards: 162 (1/3/99 vs. New England) Rushing attempts: 33 (1/3/99 vs. New England)

Longest run: 90t (1/15/00 vs. Miami)

TDs rushing: 1 (1/3/99 vs. New England and 1/15/00 vs. Miami)

Receptions: 2 (1/23/00 vs. Tennessee) Yards receiving: 39 (1/15/00 vs. Miami)

Longest reception: 39t (1/15/00 vs. Miami from Mark Brunell)

Touchdowns receiving: 1 (1/15/00 vs. Miami)

Combined yards: 174 (1/15/00 vs. Miami, 135 rushing, 39 receiving)

* Team leader # Team record @ NFL record

	EDED TAVI ODIC	400	/A D.D. D.U.		ALLEC		
DATE	FRED TAYLOR'S OPPONENT	ATT	YDS	AVG	LG	TD	W/L
9/20/98	vs. Baltimore	23	128	5.6	52t	1	W
9/27/98	at Tennessee	25	116	4.6	49	1	W
11/8/98	vs. Cincinnati	27	118	4.4	17	1	W
11/15/98	vs. Tampa Bay	20	128	6.4	70t	3	W
12/6/98	vs. Detroit	32	183	5.7	31	2	W
12/20/98	at Minnesota	23	105	4.6	23	0	L
1/3/99	vs. New England (playoffs)	33	162	4.9	46	1	W
10/31/99	at Cincinnati	15	128	8.5	52	1	W
11/7/99	at Atlanta	27	124	4.6	23	0	W
12/19/99	at Cleveland	26	136	5.2	41t	1	W
1/15/00	vs. Miami (playoffs)	18	135	7.5	90t	1	W
1/23/00	vs. Tennessee (playoffs)	19	110	5.8	31	0	L
10/16/00	at Tennessee	20	112	5.6	71	0	L
10/22/00	vs. Washington	22	124	5.6	21	0	L
10/29/00	at Dallas	31	107	3.5	14	0	W
11/12/00	vs. Seattle	21	103	4.9	19	1	L
11/19/00	at Pittsburgh	30	234	7.8	34	3	W
11/26/00	vs. Tennessee	24	104	4.3	16	0	W
12/3/00	vs. Cleveland	30	181	6.0	28	3	W
12/10/00	vs. Arizona	23	137	6.0	24	2	W
12/17/00	at Cincinnati	32	110	3.4	15	1	L
9/15/02	at Kansas City	20	114	5.7	63t	1	W
9/29/02	vs. New York Jets	21	142	6.8	25	1	W
10/20/02	at Baltimore	25	151	6.0	30	1	L
11/24/02	at Dallas	20	100	5.0	13	0	L
12/8/02	vs. Cleveland	23	145	6.3	44t	1	L
9/21/03	at Indianapolis	17	126	7.4	42	0	L
11/9/03	vs. Indianapolis	28	152	5.4	32t	2	W
11/23/03	at New York Jets	32	119	3.7	13	0	L
11/30/03	vs. Tampa Bay	29	118	4.1	25	0	W
12/7/03	vs. Houston	24	163	6.8	62	1	W
12/21/03	vs. New Orleans	34	194	5.7	27	1	W
12/28/03	at Atlanta	22	121	5.5	15	0	L
10/24/04	at Indianapolis	20	107	5.4	29	0	W
11/14/04	vs. Detroit	23	144	6.3	42	0	W
11/21/04	vs. Tennessee	21	103	4.9	24	0	L
11/28/04	at Minnesota	22	147	6.7	31	0	L
12/19/04	at Green Bay	22	165	7.5	46	1	W
10/9/05	vs. Cincinnati	24	132	5.5	17	0	W



	-/SE	➾
		S
		J.
-		
V		

10/30/05	at St. Louis	22	165	7.5	71t	1	L
12/24/05	at Houston	22	101	4.6	18	1	W
10/8/06	vs. New York Jets	21	111	5.3	14	1	W
10/29/06	at Philadelphia	15	103	6.9	16	1	W
11/26/06	at Buffalo	22	101	4.6	13	0	L
12/10/06	vs. Indianapolis	9	131	14.6	76	1	W

	FRED TAYLOR VS. THE NFL (REGULAR SEASON)										
·			В	USHIN	G			F	ECEI	VING	
OPPONENT	GAMES	ATT	YDS	AVG	LG	TD	NO	YDS	AVG	LG	TD
Arizona	1	23	137	6.0	24	2	1	14	14.0	14	0
Atlanta	2	49	245	5.0	23	0	3	58	19.3	41	0
Baltimore	6	116	510	4.4	52t	4	32	287	6.8	78t	1
Buffalo	3	53	233	4.4	28	0	5	10	2.0	10	0
Carolina	2	27	98	3.6	12	0	5	51	10.2	18	0
Chicago	2	22	81	3.7	20	0	4	23	5.8	11	0
Cincinnati	7	144	660	4.6	52	5	9	81	9.0	23	0
Cleveland	3	79	462	5.8	44t	5	5	31	6.2	11	0
Dallas	3	72	281	3.9	14	1	11	79	7.2	14	0
Denver	4	41	169	4.1	38t	1	6	63	10.5	17	1
Detroit	2	55	327	5.9	42	2	6	44	7.5	12	0
Green Bay	1	22	165	7.5	46	1	0	0	0.0	0	0
Houston	9	146	675	4.6	62	3	17	175	10.3	36	0
Indianapolis	11	193	971	5.0	76	5	20	175	8.8	31	0
Kansas City	4	52	250	4.8	67t	1	10	142	14.2	64t	2
Miami	3	47	200	4.3	77t	2	9	66	7.3	17	0
Minnesota	2	45	252	5.6	31	0	5	38	7.6	13	0
New England	1	16	57	3.6	10	0	4	32	8.0	13	0
New Orleans	1	34	194	5.7	27	1	2	31	15.5	23	0
New York Giants	-	43	140	3.3	44t	2	5	25	5.0	9	0
New York Jets	4	110	470	4.3	25	3	4	127	31.8	72	0
Philadelphia	2	36	151	4.2	16	1	3	17	5.7	8	0
Pittsburgh	9	180	768	4.3	34	6	24	148	6.2	20	2
San Diego	2	38	151	4.0	18	1	10	121	12.1	60t	1
San Francisco	2	41	135	3.3	18	0	4	6	1.5	9	0
St. Louis	1	22	165	7.5	71t	1	2	-1	-0.5	3	0
Seattle	2	41	179	4.4	19	1	7	48	6.9	15	0
Tampa Bay	2	49	246	5.0	70t	3	8	80	10.0	30	0
Tennessee	15	215	919	4.3	71	4	28	167	6.0	19	1
Washington	3	50	222	4.5	21	1	12	67	5.6	13	0

TAYLOR MADE FOR THE RECORD BOOKS

On January 3, 1999, in his first career playoff game, Fred Taylor rushed for 162 yards in the Jaguars' Wild-Card victory over New England, marking the third-highest rushing performance by a rookie in NFL postseason history.

YARDS	PLAYER	GAME	DATE
204	Timmy Smith	Washington vs. Denver	Jan. 31, 1988
165	Paul Lowe	L.A. Chargers vs. Houston	Jan. 1, 1961
162	Fred Taylor	Jacksonville vs. New England	Jan. 3, 1999

In addition, Taylor's 248 yards in the two 1998 playoff games ranked fifth all-time among rookies in NFL playoff history for a single playoff season.

YARDS	PLAYER	TEAM	ROOKIE SEASON	
342	Timmy Smith	Washington	1987	
313	Duane Thomas	Dallas	1970	
307	Ickey Woods	Cincinnati	1988	
264	Earl Campbell	Houston	1978	
248	Fred Taylor	Jacksonville	1998	





BORN JANUARY 26, 1983 • MIAMI, FLORIDA ACQ. 6TH ROUND OF 2005 DRAFT

GAMES PLAYED/STARTED: 2005 (8/0, 1/0), 2006 (2/0)

NFL TOTALS: 10 games, 0 starts

POSTSEASON TOTALS: 1 game, 0 starts

TRANSACTIONS: Originally drafted in the sixth round (194th overall) of the 2005 draft.

PRO: Has played in 10 games since being selected in the sixth round of the 2005 draft and recorded seven tackles ... Missed 14 games in 2006 after being placed on injured reserve on Sept. 22 with a hamstring injury ... Saw action primarily on special teams as a rookie ... Second Jaguars player drafted from North Carolina State, joining Alvis Whited in 1998 ...

2006: Played in first two games before suffering a hamstring injury on Sept. 18 vs. Pittsburgh ... Was placed on injured reserve on Sept. 22 ... Competed for starting linebacker job in training camp.

COLLEGE: Hard-hitting linebacker who was the team's second-leading tackler as a junior and senior ... Played in 50 career games with 36 starts and recorded 334 tackles (180 solo), 38 tackles for loss, 15.5 sacks and five forced fumbles ... All-ACC second team choice as a junior ...

Majored in biological science.

PERSONAL: Single ... Lives in Miami ... Two-year starter at Miami Killian High ... Earned second-team All-Dade County accolades as a senior ... Recorded 115 tackles, three interceptions and five sacks ... Played rush end during junior season ... Credited with 85 tackles and seven sacks ... Took classes toward his bachelor's degree at Florida Community College of Jacksonville in the 2006 offseason ... Participates in a variety of community outreach activities including frequent visits to local afterschool program, reading and talking to small groups of elementary students and attending celebrity golf tournaments ... Supports and attends team sponsored events ... Participates in charitable efforts of teammates ... Participates in youth football camps ... Visited Clara White Mission and naval bases ... Full name: Patrick Wain Thomas.

PAT T	HOMAS'	REGU	ILAR SE	ASON S	1/:1/	STICS			
TACKLES	GP/GS	TKL	SOLO	ASST	ST	SACKS	FF	FR	
2005 Jacksonville	8/ 0	7	5	2	8	0.0	0	0	
2006 Jacksonville	2/ 0	0	0	0	0	0.0	0	0	
NFI totals: 2 years	10/0	7	5	2	8	0.0	0	0	

ADDITIONAL STATISTICS: 1 forced fumble on special teams in 2005

PAI THUMAS' PUSTSEASUN STATISTICS										
TACKLES	GP/GS	TKL	SOLO	ASST	ST	SACKS	FF	FR		
2005 Jacksonville	1/ 0	0	0	0	0	0.0	0	0		









5-10 • 190 LBS. • GEORGIA • EXP. 3RD YEAR BORN JANUARY 31, 1980 • ATLANTA, GEORGIA ACQ. VETERAN FREE AGENT 2007

GAMES PLAYED/STARTED: 2004 (1/0), 2005 (12/11)

NFL TOTALS: 13 games, 11 starts

POSTSEASON TOTALS: 0 games, 0 starts

TRANSACTIONS: Originally drafted by Dallas in the fourth round (132nd overall) of the 2003 draft ... Waived by Dallas 9/8/05 ... Signed by San Francisco 9/14/05 to practice squad ... Waived by San Francisco 8/11/06 ... Signed as a veteran free agent 5/9/07.

PRO: Has played in 13 games with 11 starts in two seasons ... Career totals include 32 tackles (31 solo), two interceptions and eight passes defensed ... Sat out the 2006 season after being waived by San Francisco in training camp ... Played in 12 games in 2005 for the 49ers after spending the majority of 2004 season on injured reserve with an ACL injury ... Made first career interception on Oct. 9, 2005 vs. Indianapolis as he picked off a Peyton Manning pass in the end zone ... Saw action in one game for Dallas in 2004 ... Originally a fourth round pick by Dallas in 2004 ...

2006: Did not play after being waived in the preseason by San Francisco.

COLLEGE: Three-year starter ... Recorded

129 tackles, 21 passes defensed and four interceptions ... Started 13 games as a senior, recording 54 tackles, eight passes defensed and two interceptions ... Made transition from tailback to defensive back as a sophomore ... Majored in child and family development.

PERSONAL: Single ... Lives in La Grange, Ga.... Three-year starter and four-year letterman as running back at La Grange (Ga.) High ... Named to Super Southern 100 and Super Eleven lists ... Earned Super Prep All-America honors after totaling 4,541 yards on 560 attempts through prep career ... Rushed for 1,920 yards and 28 touchdowns as a senior, adding 932 return yards and 12 blocked kicks ... Full name: Bruce Thornton.

BRUCE TH	IORNTOI	V'S R	EGULAR	SEASO	N ST	ATISTICS	;	
TACKLES	GP/GS	TKL	SOLO	ASST	ST	SACKS	FF	FR
2004 Dallas	1/ 0	0	0	0	0	0.0	0	0
2005 San Francisco	12/11	32	31	1	1	0.0	0	0
NFL totals: 2 years	13/11	32	31	1	1	0.0	0	0
INTERCEPTIONS	GP/GS	NO	YDS	AVG	LG	TD		
2005 San Francisco	12/11	2	0	0.0	0	0		

ADDITIONAL STATISTICS: 2 kickoff returns for 43 yards in 2004



5-11 • 235 LBS. • LOUISIANA STATE • EXP. 5TH YEAR BORN SEPTEMBER 24, 1980 • INDEPENDENCE, LOUISIANA ACQ. 4TH ROUND OF 2003 DRAFT

GAMES PLAYED/STARTED: 2003 (16/0), 2004 (14/0), 2005 (9/2, 0/0), 2006 (4/0)

NFL TOTALS: 43 games, 2 starts

POSTSEASON TOTALS: 0 games, 0 starts

TRANSACTIONS: Originally drafted in the fourth round (132nd overall) of the 2003 draft.

PRO: Experienced runner who provides depth in the Jaguars backfield ... Resigned with the Jaguars in the offseason ... Has played in 43 games with two starts ... Has career totals of 150 rushes for 545 yards and six touchdowns along with 45 receptions for 273 yards and two touchdowns ... Totaled 17 career kickoff returns for 305 yards and threw a pass to Marc Edwards for 32 yards in 2003 ... Recorded first career 100-yard rushing game in 2005 with 102 yards against Tennessee on Jan. 2 ... Tied Grea Jones for team-lead with four rushing touchdowns in 2005 with all four coming in the last two games ... Sixth-highest drafted running back ever by Jaguars, after James Stewart and Fred Taylor (first round), Greg Jones and Maurice Jones-Drew (second round) and Tavian Banks (fourth round) ... Fourteenth running back selected in 2003 draft ...

2006: Played in four games and finished with 10 rushes for 22 yards along with one kickoff return for nine yards ... Had three carries for minus-five yards in season-opener on Sept. 10 vs. Dallas ... Saw action on special teams on Oct. 22 vs. Houston ... Saw extensive action on Dec. 17 at Tennessee and rushed six times for 25 yards with a long of 12 and had one kickoff return for nine yards ... Had one carry for two yards on Dec. 24 vs. New England.

JAGUARS DRAFT WELL ON DAY TWO

From 2003-06 under Jack Del Rio and James Harris, the Jaguars have connected on draft picks in Byron Leftwich, Rashean Mathis, Daryl Smith, Khalif Barnes and Maurice Jones-Drew in the first day of the draft. But the Jaguars have made their mark with their success in the latter rounds of the draft on Day Two. Here are some of the notable picks from 2003-06:

YEAR	PLAYER	ROUND, PICK	NOTABLES
2003	TE George Wrighster	4th, 104th pick	692 receiving yards, 8 TDs
2003	RB LaBrandon Toefield	4th, 132nd pick	545 rushing yards, 6 TDs
2004	WR Ernest Wilford	4th, 120th pick	1,476 receiving yards, 11 TDs
2004	PK Josh Scobee	5th, 137th pick	73/93 FGs, 319 career pts
2004	DE Bobby McCray	7th, 249th pick	97 tackles, 19.0 sacks
2005	RB Alvin Pearman	4th, 127th pick	1,426 all-purpose yards, 2 TDs
2005	S Gerald Sensabaugh	5th, 157th pick	78 tackles, 2 INTs
2005	LB Pat Thomas	6th, 194th pick	8 ST tackles, 1 FF
2006	DE Brent Hawkins	5th, 160th pick	2.0 sacks, eight tackles
2006	CB Dee Webb	7th, 236th pick	16 tackles, one interception

COLLEGE: Three-year starter whose career was sidetracked by injuries ... Rushed for 2,149 yards with 26 touchdowns on 511 carries ... Had seven career 100-yard rushing games ... Played in only nine games as a senior after suffering ACL injury ... As a junior named an All-Southeastern Conference first-team selection by the league's coaches and Associated Press ... Led team as a junior with 992 yards and 19 touchdowns on 230 carries ... Majored in general studies.

PERSONAL: Single Lives Independence, La. Attended Independence (La.) High ... Member of Atlanta Journal-Constitution's Super Southern 100, Advocate's Super Dozen, Dallas Morning News' National 100, New Orleans Times-Picayune Top 20 Blue Chip List and Purple & Gold's second team ... Missed senior season with a knee injury ... Rushed for 2,800 yards and 45 touchdowns as a junior and 1,800 yards and 32 TDs as a sophomore ... Full name: LaBrandon Cordell Toefield.

LaBRANDO	N TOEFIEL	D'S REC	GULAR S	EASON S	MATIST	CS
RUSHING	GP/GS	NO	YDS	AVG	LG	TD
2003 Jacksonville	16/ 0	53	212	4.0	18	2
2004 Jacksonville	14/ 0	51	169	3.3	16	0
2005 Jacksonville	9/ 2	36	142	3.9	32t	4
2006 Jacksonville	4/ 0	10	22	2.2	12	0
NFL totals: 4 years	43/ 2	150	545	3.6	32t	6
RECEIVING	GP/GS	NO	YDS	AVG	LG	TD
2003 Jacksonville	16/ 0	14	105	7.5	16	1
2004 Jacksonville	14/ 0	28	151	5.4	16	1
2005 Jacksonville	9/ 2	3	17	5.7	6	0
2006 Jacksonville	4/ 0	0	0	0.0	0	0
NFL totals: 4 years	43/ 2	45	273	6.1	16	2
KICKOFF RETURN	SGP/GS	NO	YDS	AVG	LG	TD
2003 Jacksonville	16/ 0	14	272	19.4	35	0
2004 Jacksonville	14/ 0	2	24	16.0	13	0
2005 Jacksonville	9/ 2	0	0	0.0	0	0
2006 Jacksonville	4/ 0	1	9	9.0	9	0
NFL totals: 4 years	43/ 2	17	305	17.9	35	0

ADDITIONAL STATISTICS: 1 pass completion for 32 yards 9/28/03 at Hou.; 1 attempt 11/9/03 vs. Ind.; Special teams tackles: 6 in 2003, 1 in 2005, 0 in 2006; 1 punt return for 0 yards in 2006

THE TURNSTILE COUNT								
TOP HOME ATTENDANCES								
ATTENDANCE	DATE	OPPONENT	W/L	SCORE				
76,877	Dec. 5, 2004	Pittsburgh Steelers	L	16-17				
75,206	Jan. 23, 2000 *	Tennessee Titans	L	14-33				
75,173	Jan. 15, 2000 *	Miami Dolphins	W	62-7				
74,143	Dec. 28, 1998	Pittsburgh Steelers	W	21-3				
74,051	Oct. 12, 1998	Miami Dolphins	W	28-21				
73,446	Dec. 7, 1997	New England Patriots	L	20-26				
TOP ROAD ATTENDANCES								
ATTENDANCE	DATE	OPPONENT	W/L	SCORE				
89,450	Oct. 1, 2006	Washington Redskins	L (ot)	30-36				
78,817	Jan. 10, 1999 *	New York Jets	L	24-34				
78,337	Nov. 3, 2002	New York Giants	L	17-24				
78,216	Oct. 11, 1999	New York Jets	W	16-6				
77,934	Sept. 15, 2002	Kansas City Chiefs	W	23-16				
77,924	Dec. 23, 2000	New York Giants	L	25-28				
* Playoff gan	ne							



5-11 • 196 LBS. • FLORIDA • EXP. 2ND YEAR BORN DECEMBER 8, 1984 • JACKSONVILLE, FLORIDA ACQ. 7TH ROUND OF 2006 DRAFT

GAMES PLAYED/STARTED: 2006 (11/1)

NFL TOTALS: 11 games, 1 start

POSTSEASON TOTALS: 0 games, 0 starts

TRANSACTIONS: Originally drafted in the seventh round (236th overall) of the 2006 draft.

PRO: Solid cover cornerback who will compete for time in the nickel role ... Played in 11 games with one start as a rookie in 2006 and finished with 16 tackles (13 solo), one interception and five special teams tackles ... Made interception at Buffalo on 11/26 in his first career start ... One of four Jaguars who played high school football in Jacksonville area, joining Rashean Mathis (Englewood), Charles Sharon (Palatka) and Ed White High School teammate, Jamaal Fudge ... Fifth University of Florida player to be drafted by the Jaguars ... Started 24 of 35 games at Florida and declared for the draft as a junior ...

2006: Played in 11 games with one start ... Recorded 16 tackles (13 solo), one interception and five special teams tackles ... Was inactive for Weeks 1-5 ... Saw first career action on Oct. 22 at Washington ... On Nov. 5 vs. Tennessee, pressed into duty after Rashean Mathis left the game with an injury and recorded a career-high eight tackles (seven solo) ... Had two solo tackles on Nov. 20 vs. New York Giants ... Made first career start on Nov. 26 at Buffalo, replacing RCB Brian Williams, and finished with four solo tackles and one interception ... Intercepted J.P. Losman pass in the first quarter, but fumbled and the ball was recovered by the Bills ... Posted two tackles, one pass defensed and one special teams tackle on Dec. 10 vs. Indianapolis ... Made one tackle on Dec. 31 at Kansas City.

COLLEGE: Two-year starter at Florida ... Left

school following his junior season ... Started 24 of 35 games and had career totals of 118 tackles (87 solo), five tackles for loss, 24 passes defensed, three forced fumbles and three blocked kicks ... Selected first-team All-SEC by Associated Press as a junior.

PERSONAL: Single ... Resides Jacksonville, Fla. ... Attended Ed White High in Jacksonville ... Rated the secondbest cornerback in the nation as a senior by Rivals.com ... Earned USA Today first-team All-America honors ... Selected as Super Prep's Defensive Player of the Year and earned all-state (6A) honors as a senior ... Participated in the Florida-California All-Star Game ... Named Florida Times-Union Player of the Year as a senior ... Recorded eight interceptions as a senior and scored a school-record eight touchdowns on defense ... Also played quarterback as a senior ... Recorded 10 interceptions, returning four for touchdowns, as a junior and rushed for 780 yards as a tailback ... Competed in track during the summer and qualified for the Junior Olympic team in the 100 meters (10.6) and was on the anchor on the 4x400 relay team ... Active participant of the Jaguars Rookie Club that included community visits to local children's hospital, elementary schools, feeding the homeless, youth football camps, local high school football practices and a variety of other outreach activities ... Participated in charity bowling fundraisers ... Participates in the charitable efforts of his teammates ... Full name: Demetrice A. Webb.


DEE WEBB'S REGULAR SEASON STATISTICS

 TACKLES
 GP/GS
 TKL
 SOLO
 ASST
 ST
 SACKS
 FF
 FR

 2006
 Jacksonville
 11/ 1
 16
 13
 3
 5
 0.0
 0
 0

ADDITIONAL STATISTICS: 1 interception for 1 yard on 11/26/06 at Buffalo





6-2 • 270 LBS. • GEORGIA • EXP. 8TH YEAR **BORN JANUARY 8, 1975 • BOSTON, MASSACHUSETTS** ACQ. VETERAN FREE AGENT 2007

GAMES PLAYED/STARTED: 2000 (15/2), 2001 (16/6, 3/2), 2002 (14/1), 2003 (16/11, 4/3), 2004 (14/13, 2/2), 2005 (16/8), 2006 (16/3)

NFL TOTALS: 107 games, 44 starts

POSTSEASON TOTALS: 9 games, 7 starts

TRANSACTIONS: Originally signed by New York Jets as an undrafted rookie free agent 4/19/99 ... Waived by Jets 11/27/00 ... Claimed off waivers by New England 11/28/00 ... Waived by New England 5/2/02 ... Signed by Indianapolis 5/14/02 ... Waived by Indianapolis 10/6/02 ... Signed by Carolina 10/8/02 ... Signed as an unrestricted free agent by Minnesota on 3/24/04 ... Released by Minnesota 3/1/07 ... Signed as a veteran free agent 3/26/07.

PRO: Veteran tight end who has played in 107 games with 44 starts for five different NFL teams (New York Jets, New England, Indianapolis, Carolina, Minnesota) ... Career totals include 236 receptions for 2,141 yards (9.1 avg.) and 14 touchdowns ... Has played in nine postseason games including two Super Bowls ... Had most productive stint of his NFL career with the Vikings, leading the team in receptions in 2004 (71 rec.) and 2005 (69 rec.) and ranked tied for second in 2006 (46 rec.) ... Became only the second tight end in franchise history to lead in team receptions in consecutive seasons (2004-05), joining Steve Jordan (1985-86) ... Ranked second among Vikings tight ends with 186 receptions ... Set Vikings record by reaching 100 receptions in only 20 games, topping Rickey Young's mark of 21 and Randy Moss' 22 games ... Recorded 140 receptions from 2004-05, the fourth-most in the NFL by a tight end ... Member of the Super Bowl XXXVI champion New England Patriots in 2001 ... Set New England team playoff record with 10 receptions in 2001 Divisional Playoff game win over Oakland in infamous snow storm game ... Returned to Super Bowl in 2003 with Carolina, facing New England in Super Bowl XXXVIII ... Caught a one-yard TD pass from the Jets' Vinny Testaverde vs. Miami on 10/23/00 on Monday Night Football and tied an NFL

MOST GAMES PLAYED BY JAGUARS (ALL TEAMS)

1.	G Chris Naeole	146	6.	C Brad Meester	108
2.	CB Terry Cousin	140	7.	DT Rob Meier	107
3.	LS Joe Zelenka	125		TE Jermaine Wiggins	107
4.	RB Fred Taylor	112	9.	WR Dennis Northcutt	99
5.	LB Mike Peterson	110	10.	DT Marcus Stroud	91

record later in the season when he caught a one-yard TD pass from Drew Bledsoe as a Patriot on MNF vs. Kansas City on Dec. 4, 2000 to become only the third player in NFL history to score touchdowns with two different teams in one season on MNF ... Started the 2002 season with Indianapolis before signing with Carolina after his release from the Colts ...

2006: Played in all 16 games with three starts ... Finished second on the team with 46 receptions for 386 yards and one touchdown ... Moved into second place in Vikings history for receptions by a tight end with 186, surpassing Stu Voigt and trailing Steve Jordan ... Opened season with five receptions for 29 yards on Sept. 11 at Washington ... Scored on a trick play at Seattle on Oct. 22 as he hooked up with RB Mewelde Moore on a 15-vard scoring play ... The 15-yard touchdown was the second-longest scoring reception of his career ... Recorded a season-high 66 receiving yards on six receptions at Miami on Nov. 19 ... Had season-high six receptions in three different games;, at Buffalo on Oct. 1, at Miami on Nov. 19 and vs. Arizona on Nov. 26 ... Had season-long 24-yard reception on Dec. 3 at Chicago.

COLLEGE: Spent final two seasons at Georgia after transferring from Marshall ... Followed former Thundering Herd head coach Jim Donnan from Marshall to Georgia ... Ranked fourth on the team as a senior with 23 receptions ... Sat out 1996 season under transfer rules ... Recorded 58 receptions for 681 yards and four touchdowns as a sophomore for Marshall in 1995 ... Earned bachelor's degree in child and family services development from Georgia.

PERSONAL: Married (Tallena) with sons Jermaine, Jr. and Jaden, and daughter Takida ... Attended East Boston (Mass.) High ... Four-year letterman in football and also played basketball ... Helped basketball team to 1992 state title as a junior ... Attended Bridgton Academy in North Bridgton, Maine for a year of post-graduate study ... Avid motorcyclist ... Saw childhood dream come true when Boston Red Sox won World Series in fall of 2004 ... Would like a career in sports broadcasting when NFL career is over ... Full name: Jermaine Wiggins.

JERMAINE WIGGINS' REGULAR SEASON STATISTICS									
RECEIVING	GP/GS	NO	YDS	AVG	LG	TD			
2000 NYJ/N.E.	15/ 2	18	207	11.5	59	2			
2001 New England	16/6	14	133	9.5	31	4			
2002 Ind./Car.	14/ 1	10	62	6.2	17	1			
2003 Carolina	16/11	8	80	10.0	23	1			
2004 Minnesota	14/13	71	705	9.9	39	4			
2005 Minnesota	16/8	69	568	8.2	24	1			
2006 Minnesota	16/ 3	46	386	8.4	24	1			
NFL totals: 7 years	107/44	236	2,141	9.1	59	14			

ADDITIONAL STATISTICS: 1 kickoff return for 12 yards in 2000, 1 kickoff return for 18 yards in 2002

JERMAINE WIGGINS' POSTSEASON STATISTICS									
RECEIVING	GP/GS	NO	YDS	AVG	LG	TD			
2001 New England	3/ 2	14	89	6.4	22	0			
2003 Carolina	4/ 3	5	43	8.6	21	0			
2004 Minnesota	2/ 2	5	58	11.6	20	0			
NFL totals: 7 years	9/ 7	24	190	7.9	22	0			

JERMAINE WIGGINS' REGULAR SEASON SINGLE-GAME CAREER HIGHS

Receptions: 10 (10/16/05 at Chicago) Receiving yards: 94 (11/14/04 at Green Bay) Longest reception: 59 (12/24/00 vs. Miami)

Most receiving touchdowns: 2 (10/17/04 at New Orleans)



6-4 • 218 LBS. • VIRGINIA TECH • EXP. 4TH YEAR BORN JANUARY 14, 1979 • RICHMOND, VIRGINIA ACQ. 4TH ROUND OF 2004 DRAFT

GAMES PLAYED/STARTED: 2004 (15/3), 2005 (16/8, 1/1), 2006 (16/12)

NFL TOTALS: 47 games, 23 starts

POSTSEASON TOTALS: 1 game, 1 start

TRANSACTIONS: Originally drafted in the fourth round (120th overall) of the 2004 draft.

PRO: Fourth-year receiver who has started 23 of 47 games ... Recorded career receiving totals of 96 receptions for 1,476 yards (15.4 avg.) and 11 touchdowns along with two 100-yard receiving games ... Ranked first in team history with 15.4yards per reception average ... Thirdfastest Jaguar to surpass 1,000 receiving yards to start his career when he did so in his 32nd game ... Started 20 games the last two seasons ... Recorded career-high seven touchdowns in 2005, becoming one of only three Jaguars receivers to have six-plus touchdowns in a season (Jimmy Smith, Keenan McCardell) ... Combined for 234 receiving yards in two consecutive games in 2005 (Oct. 30 at St. Louis; Nov. 6 vs. Houston), the highest two-game receiving total since 2001 (Jimmy Smith, 235 yards) ... Recorded two game-winning receptions as a rookie ... Has 11 career touchdowns which the Jaguars are 9-1 in those games ... Recorded 23 career receptions for 20-plus yards ... Was selected in the fourth round of the 2004 draft with pick obtained in a

trade with Baltimore for wide receiver Kevin Johnson ...

2006: Played in all 16 games with a career-high 12 starts ... Finished with 36 receptions for 524 yards (14.6 avg.) and two touchdowns with a long of 41 yards ... Had three receptions for 58 yards on Sept. 10 vs. Dallas ... Started first game of the season on Sept. 24 at Indianapolis and recorded three receptions for 32 yards ... Caught 40-yard reception on Oct. 8 vs. New York Jets ... On Nov. 5 vs. Tennessee, scored career-high two touchdowns on three receptions, scoring on 11 and 22 yard passes from David Garrard ... Had two receptions for 25 yards on Nov. 12 vs. Houston ... Led team with five receptions for 72 yards on Nov. 20 vs. New York Giants ... Finished with two receptions for 44 yards with a long of 41 on Dec. 24 vs. New England.

COLLEGE: Played in 49 games and finished with 126 receptions for 2,052 yards and 11 touchdowns, topping the school

BYRON LEFTWICH'S TOUCHDOWN TARGETS

PLAYER	TDS	PLAYER	TDS
WR Jimmy Smith	13	RB Maurice Jone-Drew	2
WR Ernest Wilford	7	RB LaBrandon Toefield	1
WR Reggie Williams	5	TE Brian Jones	1
WR Troy Edwards	4	RB David Allen	1
WR Matt Jones	4	WR Matthew Hatchette	1
TE George Wrighster	4	WR Kevin Johnson	1
TE Kyle Brady	3		
WR Cortez Hankton	2	TOTAL	51
RB Fred Taylor	2		







record of 121 catches by Antonio Freeman (1991-94) ... All-Conference first-team choice as a senior ... Had 55 receptions for 886 yards and three touchdowns as a senior ... Earned second-team All-Conference as a junior ... Graduated with a degree in sociology.

PERSONAL: Married (Robyn Denise) ... Lives in Richmond, Va. ... Had 15 receptions for 247 yards and three touchdowns as a senior and had four sacks at Franklin/Armstrong Military High in Richmond, Va. ... Earned All-State honors in track and was named to the All-National team ... At Fork Union Military Academy in 1998 caught 25 passes for 297 yards and seven touchdowns ... Hosted Straight Talk in 2006 ... Hosts annual Ernest Wilford Golf Classic ... Joined his wife as host of the Great Easter Egg Event at the Johnson Family

YMCA for youth ... Served as celebrity dance competitor in the Swinging with the Stars 2 - fundraiser for FCCJ Dance Department ... Avid golfer ... Participates in charity golf tournaments ... Visits local elementary schools ... Participated in the second annual Shop with the Cops sponsored by the Nassau County Police Department ... Supports local military ... Actively supports the charitable efforts of his teammates ... Wilford and his wife served as mentors through Big Brothers Big Sisters ... Supports and attends team sponsored events including Jaguars Taste of the NFL dinner and the Jacksonville Jaguars Foundation programs including Straight Talk and Plavbooks Recipient of 2004 ... Jaguars/Morgan Stanley Community Leader of the Year Award ... Full name: Ernest Lee Wilford, Jr.

ERNEST	WILFORD	'S REGI	ULAR SE/	ason st	ATISTIC	S	
RECEIVING	GP/GS	NO	YDS	AVG	LG	TD	
2004 Jacksonville	15/ 3	19	271	14.3	46	2	
2005 Jacksonville	16/8	41	681	16.6	39	7	
2006 Jacksonville	16/12	36	524	14.6	41	2	
NFL totals: 3 years	47/23	96	1.476	15.4	46	11	_

ADDITIONAL STATISTICS: Special teams tackles: 3 in 2004, 1 in 2005; 1 2-pt. conversion in 2004

			N STATISTICS
13:11:13:71	111111111111111111111111111111111111111	2157677151	M STATISTICS

RECEIVING	GP/GS	NO	YDS	AVG	LG	TD
2005 Jacksonville	1/ 1	4	53	13.3	17	0

ERNEST WILFORD'S 100-YARD GAMES

DATE	OPPONENT	ATT	YDS	AVG	LG	TD
10/30/05	at St. Louis	6	145	24.2	37	1
12/24/05	at Houston	4	118	29.5	37	1

WILFORD'S REGULAR SEASON SINGLE-GAME CAREER HIGHS

Receptions: 6 (10/3/04 vs. Indianapolis, 10/30/05 at St. Louis)

Receiving yards: 145 (10/30/05 at St. Louis) Longest reception: 46 (1/2/05 at Oakland)

Most receiving touchdowns: 2 (11/5/06 vs. Tennessee)

WHY JAGUARS?

Finalists in the contest to name the NFL's expansion team in Jacksonville included Sharks, Stingrays and even Panthers, but it was "Jaguars" that was ultimately selected and announced on December 6, 1991. Utilizing the services of the marketing experts from NFL Properties' Creative Services division and with the partners of Touchdown Jacksonville!, the enthusiastic fans of Jacksonville finally had a name to call what just less than two years later would become the 30th franchise to join the NFL.

Although thousands of entries were received when a contest was held to name the team, a majority of hundreds agreed with the name "Jacksonville Jaguars." Of those who submitted the name Jaguars, Jacksonville resident Ray Potts was randomly selected as the contest winner and for his contribution was provided a trip to the Super Bowl that year.

Considered the most aggressive and feared big cats in North America, the Jacksonville Jaguars look to pay tribute to their namesake in championship form.









135



GAMES PLAYED/STARTED: 2002 (16/7), 2003 (16/16), 2004 (16/16, 2/2), 2005 (14/9), 2006 (15/15)

NFL TOTALS: 77 games, 63 starts JAGUARS TOTALS: 15 games, 15 starts

POSTSEASON TOTALS: 2 games, 2 starts

TRANSACTIONS: Originally drafted in the fourth round (105th overall) by Minnesota in the 2002 draft ... Signed as unrestricted free agent on 3/11/06.

PRO: Hard-hitting corner who starts on the right side opposite Pro Bowler Rashean Mathis ... Signed as unrestricted free agent from Minnesota in 2006 ... Has played in 77 games with 63 starts ... Career totals include 325 tackles (259) solo), 13 interceptions, four sacks, eight forced fumbles and one fumble recovery ... Started 15 games in first season with the Jaguars and finished with 63 tackles, one forced fumble and one interception ... Was originally a fourth-round pick (105th overall) of Minnesota in 2002 draft ... Played in two postseason games in 2004 and had 12 tackles and one interception ... Tied Minnesota's single-game record with three interceptions against Detroit on Nov. 23, 2003 ... Only the fourth player in team history to post 200plus yards on interception returns in a single-season (2003) ... Holds team record for single-season sacks by a cornerback with three in 2003 ... Started seven games as a rookie in 2002 ...

2006: Started 15 games and totaled 63 tackles (47 solo), one forced fumble, one interception and six special teams tackles ... Was inactive on Nov. 26 at Buffalo with hamstring injury ... Registered six tackles and two passes defensed in season-opener on Sept. 10 vs. Dallas ... Led team with four passes defensed on Sept. 18 vs. Pittsburgh ... Made seven tackles and forced a fumble on Oct. 1 at Washington

... Collected first interception as a Jaquar on Oct. 8 vs. New York Jets as he picked off Chad Pennington ... Tallied seven tackles (four solo) and one pass defensed on Nov. 12 vs. Houston ... Returned to the lineup on Dec. 3 at Miami and finished with five tackles while not missing a snap ... Made seven solo tackles on Dec. 24 vs. New England.

COLLEGE: Three-year starter at free safety and cornerback ... Started 10 of 11 games as a senior at right cornerback ... Moved from free safety to right cornerback prior to junior season ... Recorded a career-high 131 tackles as a sophomore ... Majored in sociology.

PERSONAL: Single ... Resides in Raleigh, N.C. ... Attended Southwest Guilford High (High Point, N.C.) ... Selected as Piedmont Triad 3A 1997 Player of the Year ... Named to Raleigh News and Observer Carolinas' Top 25 prospect recognition ... Played in 1997 Shrine Bowl Game ... Participated in charity golf tournaments ... Enjoys reading to kids and visiting elementary schools ... Supports the Jacksonville Foundation Jaguars Playbooks reading initiative Participates in charitable efforts of his teammates; ... Supports and attends team sponsored events ... Full name: Brian Williams.





PLAYER







BRIAN WILLIAMS' REGULAR SEASON STATISTICS

TACKLES	GP/GS	TKL	SOLO	ASST	ST	SACKS	FF	FR	
2002 Minnesota	16/ 7	44	38	6	12	0.0	1	1	
2003 Minnesota	16/16	80	63	17	13	3.0	2	0	
2004 Minnesota	16/16	92	71	21	2	0.0	2	0	
2005 Minnesota	14/ 9	46	40	6	9	1.0	2	0	
2006 Jacksonville	15/15	63	47	16	6	0.0	1	0	
NFL totals: 5 years	77/63	325	259	66	42	4.0	8	1	
INTERCEPTIONS	GP/GS	NO	YDS	AVG	LG	TD			
2002 Minnesota	16/ 7	1	2	2.0	2	0			
2003 Minnesota	16/16	5	205	41.0	77	0			
2004 Minnesota	16/16	2	14	7.0	14	0			
2005 Minnesota	14/9	4	59	14.8	31	0			
2006 Jacksonville	15/15	1	4	4.0	4	0			
NFL totals: 5 years	77/63	13	284	21.8	77	0			

ADDITIONAL STATISTICS: Returned a lateral 50 yards on interception on 10/5/03 at Atlanta

BRIAN WILLIAMS' POSTSEASON STATISTICS

TACKLES 2004 Minnesota	 	 		SACKS 0.0	 	
INTERCEPTIONS 2004 Minnesota	 	 	LG 0	TD 0		

JAGUARS PLAYERS INVOLVEMENT

Several Jaguars players and local alumni assist private foundations and youth in the Jacksonville community while many others reach out to support a variety of causes. Here's a list of the various players foundations and involvements:

FOUNDATION

Terry Cousin	Carter G. Woodson Elementary School
David Garrard	Breast Cancer Awareness and Playbooks
Byron Leftwich	North Shore Elementary School and Northwestern Middle
	School, Big Brothers Big Sisters of Northeast Florida
Brad Meester	Childrens' Miracle Network
Dennis Norman	Jacksonville Urban League
Tony Pashos	Jacksonville Zoo, HEAL
Alvin Pearman	Children's Home Society
Mike Peterson	Mike Peterson Foundation
Josh Scobee	CHILD Cancer Fund
Paul Spicer	Justice Coalition
Scott Starks	Clara White Mission
Marcus Stroud	The Marcus Stroud Foundation
Ernest Wilford	The First Tee of St. Johns County, Playbooks and Straight Talk
Maurice Williams	Prostate Cancer Education Council, All-Star youth football camp,
	Playbooks and Dignity U Wear
Joe Zelenka	HabiJax, Military support, Ronald McDonald House Straight
	Talk, Playbooks and Wolfson Children's Hospital



137



6-5 • 302 LBS. • MICHIGAN • EXP. 7TH YEAR **BORN JANUARY 26, 1979 • DETROIT, MICHIGAN** ACQ. 2ND ROUND OF 2001 DRAFT

GAMES PLAYED/STARTED: 2001 (16/16), 2002 (5/5), 2003 (16/16), 2004 (16/16), 2005 (16/16, 1/1), 2006 (16/16)

NFL TOTALS: 85 games, 85 starts

POSTSEASON TOTALS: 1 game, 1 start

TRANSACTIONS: Originally drafted in the second round (43rd overall) of the 2001 draft.

PRO: Will compete for starting job at left tackle with Khalif Barnes, after making the move from right tackle where he has started 85 games ... Has started every game in five of six seasons and is tied with Rashean Mathis for the longest active streak on the team with 64 consecutive starts, tied for third-longest in team history ... Played major role on offensive line in 2006 that helped set single-season franchise record for rushing yards (2,541) and also the single-game record for rushing yards (375, vs. Ind.) ... Member of offensive line in 2003 that allowed the fewest sacks in team history (23), while blocking for a rookie quarterback in Byron Leftwich ... Leader on the offensive line that helped Fred Taylor rush for a team-record 1,572 yards in 2003 ... Second-round draft choice who started all 16 games in 2001 and 2003 and first five games of 2002 before suffering a seasonending leg injury ... Became only fourth Jaguar to start every game in his rookie season ... Jaguars' highest-drafted offensive tackle (43rd overall) since Tony Boselli (second choice overall) and Brian DeMarco (40th) in 1995, until Mike Pearson was drafted in 40th spot in 2002 ... Was the fourth offensive tackle drafted in 2001 ...

2006: Started all 16 games at right tackle for the third consecutive season ... Did not miss a snap in 14 games ... Jaguars set a single-season franchise record for rushing yards with 2,541 as they averaged 158.8 yards per game ... Helped pave the way for a franchise record 5.0-yard rushing average ... As a unit, the Jaguars allowed only 30 sacks ... Part of an offensive line that led Jaguars to a franchise-record 375 rushing yards against Indianapolis on Dec. 10, one of two 200-yard rushing games. Jaguars

surpassed the previous high of 244 rushing yards on Dec. 3, 2000 against Cleveland.

COLLEGE: Started every game as a senior after as a reserve for two years ... Played on the defensive line as a freshman before being converted into an offensive lineman ... All-Big Ten Conference honorable mention as a senior right tackle ... Played in every game as a junior with second unit at right offensive tackle ... Graduated with a degree in sports management.

PERSONAL: Married (Reulonda) ... Lives in Jacksonville ... Attended Pershing High in Detroit, where he was chosen first-team All-America and rated the sixth-best offensive lineman in the country by Super Prep and second overall on Detroit Free Press' "Best of the Midwest" list ... Named All-America by Street & Smith's, Gatorade and Reebok as a senior ... First-team All-USA by USA Today ... Three-year starter as a two-way lineman ... Made 283 tackles and 31 sacks during his career, adding 31 forced fumbles and 15 deflected passes ... Recorded 102 tackles as a senior while making 11 sacks ... Also lettered four times on volleyball team ... Attended classes in 2007 at the Stanford School of Business as part of the NFL Business Management and Entrepreneurial program ... Spent 2005 offseason as an intern for Merrill-Lynch in Jacksonville ... Supports numerous team-related community causes, including Gift of Life Blood Drive ... Makes visits to local schools ... Supports Jaguars Foundation's Playbooks ... Recipient of 2005 Community Champion Award and spokesman for Prostate Awareness ... Member of the Jaguars HabiJax build team ... Nickname: Big Mo ... Full name: Maurice Carlos Williams.









6-4 • 212 LBS. • WASHINGTON • EXP. 4TH YEAR BORN MAY 17, 1983 • LANDSTUHL, GERMANY ACQ. 1ST ROUND OF 2004 DRAFT

GAMES PLAYED/STARTED: 2004 (16/15), 2005 (16/7, 1/0), 2006 (16/14)

NFL TOTALS: 48 games, 36 starts

POSTSEASON TOTALS: 1 game, 0 starts

TRANSACTIONS: Originally drafted in the first round (ninth overall) of the 2004 draft.

PRO: Fourth-year veteran receiver who is coming off a career-best season in 2006 ... Highest drafted receiver in team history as he was ninth overall pick in 2004 draft ... Career totals include 114 receptions for 1,329 yards and five touchdowns along with nine rushes for 36 yards ... Has played in all 48 games since being drafted with 36 starts ... Led team in 2006 with a careerhigh 52 receptions and four receiving touchdowns and ranked second with 616 receiving yards ... Started 15 games as a rookie, more than any other rookie receiver in team history ... One of two foreign born players on the roster (Rob Meier, Vancouver, British Columbia) ...

2006: Started 14 of 16 games ... Posted career-highs in receptions (52), receiving touchdowns (4) and receiving yards (616) ... Led team in receptions and finished second in receiving yards ... Recorded 16 receptions in the first three games, the most receptions by a Jaguar to start the season since 2002 ... Opened the season with six receptions for 47 yards and one touchdown on Sept. 10 vs. Dallas ... Followed with a career-high eight recep-

tions for 95 yards on Sept. 18 vs. Pittsburgh, including a career-long reception of 48 yards ... Had two receptions at Indianapolis on Sept. 24 ... On Oct. 1 at Washington, registered first career twotouchdown game as he caught four passes for 94 yards including three 20-plus receptions (35, 33t, 21t) ... Led team with four receptions for 53 yards and a touchdown on Oct. 8 vs. New York Jets ... Had a rush for 10 yards on Nov. 20 vs. New York Giants ... Recorded five receptions for 43 yards on Dec. 3 at Miami ... Finished with a team-high three receptions for 16 yards on Dec. 10 vs. Indianapolis ... Followed with team-high 88 receiving yards on four receptions with a long of 35 yards on Dec. 17 at Tennessee ... Finished with six receptions for 90 yards in season-finale at Kansas City on Dec. 31.

COLLEGE: Started 32 of 36 games and rewrote most of the school's receiving records ... Left school following his junior season ... Had 238 career receptions for 3,536 yards and 22 touchdowns ... Only player in school history to gain over 1,000 yards receiving twice in a career and only

JAGUARS ROOKIES STARTING ON OPENING DAY

YEAR	PLAYERS	YEAR	PLAYERS
1995	Brian De Marco, Pete Mitchell,	2000	Brad Meester, Kiwaukee Thomas
	James Stewart	2001	Marlon McCree, Maurice Williams
1996	Kevin Hardy	2002	None
1997	None	2003	Rashean Mathis, Vince Manuwai
1998	Donovin Darius	2004	Reggie Williams, Daryl Smith
1999	Fernando Bryant	2005	None
	•	2006	None

139

player in school history to gain over 900 yards receiving in a season three times ... All-Conference first-team selection as a junior and sophomore ... Majored in psychology.

PERSONAL: Single ... Lives in Lakewood, Wash. ... Attended Lakes (Tacoma, Wash.) High, earning Washington's AP State Player of the Year honors ... Led Lakes to the state championship game with 45 catches for 881 yards and 16 touchdowns ... Also rushed 34 times for 512 yards and seven scores, and made eight intercep-

tions on defense ... Supports teammates community efforts and team initiatives ... Participates in a variety of community outreach activities ... Helped out at a local YMCA where he along with other teammates helped pass out sporting goods equipment to the youth ... Visits local children's hospital ... Participates in charitable efforts of teammates ... Supports and attends team related events like Draft Day Fan Fest, Operation Blessing, Jaguars Taste of the NFL and the Jacksonville Jaquars Foundation Playbooks reading initiative ... Full name: Reginald Williams, Jr.

REGGIE WILLIAMS' REGULAR SEASON STATISTICS										
RECEIVING	GP/GS	NO	YDS	AVG	LG	TD				
2004 Jacksonville	16/15	27	268	9.9	26	1				
2005 Jacksonville	16/ 7	35	445	12.7	41	0				
2006 Jacksonville	16/14	*52	616	11.8	48	*4				
NFL totals: 3 years	48/36	114	1,329	11.7	48	5				
RUSHING	GP/GS	NO	YDS	AVG	LG	TD				
2004 Jacksonville	16/15	0	0	0.0	0	0				
2005 Jacksonville	16/ 7	2	3	1.5	10	0				
2006 Jacksonville	16/14	7	33	4.7	10	0				
NFL totals: 3 years	48/36	9	36	4.0	10	0				

ADDITIONAL STATISTICS: 2 2-pt. conversions in 2004

* Team leader

REGGIE WILLIAMS' PUSTSEASUN STATISTICS										
RECEIVING 2005 Jacksonville	GP/GS 1/ 0	NO 4	YDS 56	AVG 14.0	LG 24	TD 0				
	., -	-				-				

REGGIE WILLIAMS' REGULAR SEASON SINGLE-GAME CAREER


DRO ROWL INCLINES

Receptions: 8 (9/18/06 vs. Pittsburgh) Receiving yards: 95 (10/1/06 at Washington) Longest reception: 48 (9/18/06 vs. Pittsburgh)

Most receiving touchdowns: 2 (10/1/06 at Washington)

YEAR	PLAYERS
1995	None
1996	QB Mark Brunell, OT Tony Boselli, WR Keenan McCardell
1997	QB Mark Brunell, OT Tony Boselli, WR Jimmy Smith, K Mike Hollis,
	P Bryan Barker
1998	OT Tony Boselli, WR Jimmy Smith
1999	QB Mark Brunell, OT Tony Boselli, OT Leon Searcy, WR Jimmy Smith,
	DE Tony Brackens, LB Kevin Hardy, FS Carnell Lake
2000	OT Tony Boselli, WR Jimmy Smith
2001	WR Jimmy Smith, DT Gary Walker
2002	P Chris Hanson
2003	DT Marcus Stroud
2004	DT Marcus Stroud, DT John Henderson
2005	DT Marcus Stroud
2006	CB Rashean Mathis, DT John Henderson





6-1 • 226 LBS. • FORT VALLEY STATE • EXP. 3RD YEAR BORN AUGUST 26, 1980 • MAUK, GEORGIA ACQ. ROOKIE FREE AGENT 2005

GAMES PLAYED/STARTED: 2005 (14/1, 1/0), 2006 (12/6)

NFL TOTALS: 26 games, 7 starts

POSTSEASON TOTALS: 1 game, 0 starts

TRANSACTIONS: Signed as an undrafted rookie free agent 4/24/05.

PRO: Excels on special teams in coverage and sees action as fullback ... Has played in 26 games with seven starts since signing as an undrafted free agent in 2005 ... Has career totals of four rushes for 15 yards and 47 kickoff returns for 1,136 yards (24.2 avg.) and one touchdown ... Moved into starting fullback role in 2006 after season-ending injury to Greg Jones ... One of only two undrafted rookies to make the 2005 opening day roster ... Led team with 18 special teams tackles as a rookie and set club record for kickoff return yards (955) ... Scored on a 91-yard kickoff return at Arizona on Nov. 27, 2005

2006: Played in 12 games with six starts at fullback ... Started at FB on Sept. 10 vs. Dallas and Sept. 18 vs. Pittsburgh ... Was inactive on Sept. 24 at Indianapolis and Oct. 1 at Washington after suffering knee injury against the Steelers ... Had one reception for one yard on Oct. 22 at Houston ... Was inactive on Nov. 5 vs. Tennessee and Nov. 12 vs. Houston with ankle injury ... Had one kickoff return for 27 yards on Nov. 20 vs. New York Giants ... Had one rush for three vards and one punt return for 33 yards on Dec. 10 vs. Indianapolis and helped pave the way for franchise-record 375 rushing yards ... Started at FB on Dec. 17 at Tennessee and

JAGUARS SPECIAL TEAMS SCORES

In 12 years, the Jaguars have scored 14 touchdowns on special teams in the regular season.

L				
ı	DATE	OPPONENT	PLAYER	SCORE
l	Dec. 3, 1995	at Denver	Jimmy Smith	blocked punt recovered in end zone
	Dec. 3, 1995	at Denver	Jimmy Smith	89-yard kickoff return (after lateral from Desmond Howard)
ı	Dec. 1, 1996	vs. Cincinnati	Mickey Washington	65-yard blocked field goal return
ı	Sept. 22, 1997	vs. Pittsburgh	Chris Hudson	58-yard blocked field goal return
ı	Dec. 7, 1997	vs. New England	Reggie Barlow	92-yard kickoff return
ı	Dec. 27, 1997	at Denver *	Travis Davis	29-yard blocked punt return
ı	Sept. 13, 1998	vs. Kansas City	Reggie Barlow	85-yard punt return
ı	Nov. 1, 1998	at Baltimore	Alvis Whitted	24-yard blocked punt return
ı	Sept. 12, 1999	vs. San Francisco	Jason Craft	23-yard fumble return
ı	Nov. 21, 1999	vs. New Orleans	Reggie Barlow	74-yard punt return
ı	Dec. 26, 1999	at Tennessee	Alvis Whitted	98-yard kickoff return
ı	Nov. 18, 2001	at Pittsburgh	Elvis Joseph	95-yard kickoff return
ı	Oct. 6, 2002	vs. Philadelphia	Bobby Shaw	69-yard punt return
ı	Nov. 27, 2005	at Arizona	Derrick Wimbush	91-yard kickoff return
ı	Dec. 10, 2006	vs. Indianapolis	Maurice Jones-Drew	93-yard kickoff return
	* Plavoffs			

141

had three kickoff returns for 55 yards ... Recorded three kickoff returns for 66 yards on Dec. 24 vs. New England.

COLLEGE: Rushed for 3,305 yards and 36 touchdowns in two seasons at Fort Valley State and named Conference Player of the Year as a senior ... Started all 11 games as a senior and led conference in rushing with 247 carries for 1,907 yards and 22 touchdowns ... Played two seasons at Georgia Military Community College ... Majored in physical education.

PERSONAL: Single ... Lives in Mauk, Ga. ... Attended Taylor County High in Butler, Ga. ... Participates in a variety of community outreach activities including bowling in charity fundraisers, youth football camps and school visits ... Supports team sponsored events ... Participates in charitable efforts of teammates and several community events in his hometown of Mauk, Ga. ... Full name: Derrick Dewayne Wimbush.

DERRI	CK W	MBUS	SH'S R	EGULAL	R SEASON	STATIS	TICS	
RUSHING	GP/	'GS	NO	YDS	AVG	LG	TD	
2005 Jacksonville	14/	′ 1	3	12	4.0	7	1	
2006 Jacksonville	12/	6	1	3	3.0	3	0	
NFL totals: 2 years	26/	7	4	15	3.8	7	1	
RECEIVING	GP/	'GS	NO	YDS	AVG	LG	TD	
2005 Jacksonville	14/	′ 1	5	26	5.2	6	0	
2006 Jacksonville	12/	6	4	23	5.8	9	0	
NFL totals: 2 years	26/	7	9	49	5.4	9	0	
KICKOFF								
RETURNS	NO	YDS	AVG	LG	TD			
2005 Jacksonville	*39	#955	24.5	91t	1			
2006 Jacksonville	8	181	22.6	33	0			
NFL totals: 2 years	47	1,136	24.2	91t	1			

ADDITIONAL STATISTICS: Special teams tackles: *18 in 2005, 2 in 2006; 1 blocked punt on 10/9/05 vs. Cincinnati

Team record

* Team leader

DERRICK WIMBUSH'S POSTSEASON STATISTICS

RETURNS	PUNT RI		S VG LG	TD	KICKOF NO YDS	F RETU	JRNS LG TD
RECEIVING 2005 Jacksonville	GP/GS 1/ 0	0	YDS 0	AVG 0.0	LG 0	TD 0	
RUSHING 2005 Jacksonville	GP/GS 1/ 0	0	YDS 0	AVG 0.0	LG 0	TD 0	

2005 Jacksonville 0.0 28

JAGUARS RUSHING GAME FINISHES THIRD IN 2006


The Jaguars ranked third in the NFL in rushing in 2006 with a 158.8 average per game, the second highest ranking in team history (1st, 1999). The Jaguars ranked sixth in rushing from 2003-06. The Jaguars rushed for 100-plus yards in a team-record 12 cosnecutive games and tied for first in the NFL by rushing for 150-plus yards in nine games.

	NFL RUSHING YARD	S (2006)	NFL RUSHING YARDS (2003-06)					
RK	TEAM	YARDS	AVG.	RK	TEAM	YARDS	AVG.		
1.	Atlanta Falcons	2,939	183.7	1.	Atlanta Falcons	10,106	157.9		
2.	San Diego Chargers	2,578	161.1	2.	Denver Broncos	9,653	150.8		
3.	Jacksonville Jaguars	2,541	158.8	3.	San Diego Chargers	8,981	140.3		
4.	Washington Redskins	2,216	138.5	4.	Kansas City Chiefs	8,743	136.6		
5.	Tennessee Titans	2,214	138.4	5.	Seattle Seahawks	8,484	132.6		
				6.	Jacksonville Jaguars	8,423	131.6		









GAMES PLAYED/STARTED: 2003 (15/1), 2004 (4/3), 2005 (16/6, 1/0), 2006 (16/10)

NFL TOTALS: 51 games, 20 starts

POSTSEASON TOTALS: 1 game, 0 starts

TRANSACTIONS: Originally drafted in the fourth round (104th overall) of the 2003 draft.

PRO: Posted career-best numbers in 2006 ... Has career totals of 75 receptions for 692 yards and eight touchdowns ... Played in 51 games with 20 starts ... Led club's tight ends in 2006 with career-high 39 receptions for 353 yards and three touchdowns ... Previous season-high for receptions was 13 in 2003 and 2005 ... Ranks third in receiving in Jaguars history for tight ends behind Kyle Brady and Pete Mitchell ... Played in only four games in 2004 due to back injury ... Second-highest drafted tight end ever by the Jaguars (2006, Marcedes Lewis, first round) ...

2006: Played in all 16 games with a careerhigh 10 starts ... Finished with career-high receiving numbers as he had 39 receptions for 353 yards and three touchdowns ... Led team with five receptions for 53 yards including a season-long 23-yarder on Oct. 1 at Washington ... Had one-yard touchdown reception from Byron Leftwich on Oct. 8 vs. New York Jets ... Posted four receptions for 54 yards against the New York Giants on Nov. 20 ... On Dec. 3 at Miami, hooked up with David Garrard for 16-yard touchdown catch ... Finished with team-high five receptions

for 27 yards at Tennessee on Dec. 17 ... Selected to USA Today All-Joe Team.

COLLEGE: Posted career totals of 53 receptions for 694 yards and seven touchdowns in 37 games .. Left school following his junior season ... All-Conference second-team selection as a junior ... Majored in economics.

PERSONAL: Single with son, Damon ... Lives in Los Angeles, Calif. ... Attended Sylmar (Calif.) Magnet High ... All-City honoree and Valley Pac-Eight League MVP ... Caught 32 passes for 582 yards and six touchdowns as a senior ... As a linebacker, made 72 tackles, forced four fumbles, recovered two fumbles, intercepted two passes and registered 16 sacks ... Serving as mentor through Big Brothers Big Sisters ... Participates in a variety of community outreach activities including visits to local Boys & Girls Club and local elementary schools ... Owns Third Generation Clothing Store in California ... Supports and attends team sponsored events like Operation Blessing, Food Drive Kick-off and Jaguars Taste of the NFL dinner ... Participates in charity golf tournaments ... Last name pronounced: RYE-ster ... Full name: George Fredrick Wrighster III.

GEORGE WRIGHSTER'S REGULAR SEASON STATISTICS										
RECEIVING	GP/GS	NO	YDS	AVG	LG	TD				
2003 Jacksonville	15/ 1	13	150	11.5	30	2				
2004 Jacksonville	4/ 3	10	69	6.9	12	1				
2005 Jacksonville	16/ 6	13	120	9.2	27	2				
2006 Jacksonville	16/10	39	353	9.1	23	3				
NFL totals: 4 years	51/20	75	692	8.9	30	8				

ADDITIONAL STATISTICS: Special teams tackles: 4 in 2003, 4 in 2004

GEORGE WRIGHSTER'S POSTSEASON STATISTICS									
RECEIVING	GP/GS	NO	YDS	AVG	LG	TD			
2005 Jacksonville	1/ 0	0	0	0.0	0	0			





6-5 • 275 LBS. • SYRACUSE • EXP. 2ND YEAR BORN APRIL 19, 1982 • ROOSEVELT, NEW YORK ACQ. 7TH ROUND OF 2006 DRAFT

GAMES PLAYED/STARTED: 2006 (0/0)
NFL TOTALS: 0 games, 0 starts

POSTSEASON TOTALS: 0 games, 0 starts

TRANSACTIONS: Originally drafted in the seventh round (213th overall) of the 2006 draft.

PRO: Drafted by the Jaguars with the first of two seventh-round picks in 2006 draft ... Spent first 10 weeks on the practice squad as a rookie before being activated to 53-man roster ... Four-year starter at Syracuse ... Only third player from Syracuse drafted by the Jaguars (Donovin Darius, 1998 and Mark Baniewicz, 2000) ...

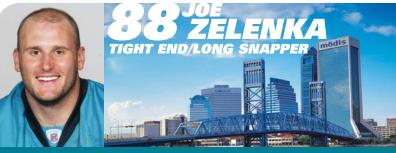
2006: Spent first 10 weeks on practice squad before being activated to the 53-man roster on Nov. 15 ... Was inactive for seven games.

COLLEGE: Four year starter ... Ranked fifth on the school's all-time tackles list by a down lineman with 203 ... Started all 11

games as a senior and led club's defensive linemen with 58 tackles and led team with four forced fumbles ... Totaled 68 tackles and 5.5 sacks as a junior ... Graduated with a degree in child family studies.

PERSONAL: Single ... Lives in Roosevelt, N.Y. ... Attended Roosevelt (Roosevelt, N.Y.) High ... Was all-state and Newsday All-Long Island selection ... Finished career with 162 tackles, 34 sacks, two blocked punts and two interceptions ... Two-year starter ... Played tight end as a senior and recorded 11 receptions for 372 yards and six touchdowns ... Full name: James Joseph Wyche.

	REGUL	AR-SEA	SON ATTE	ENDANC	E HISTC	PRY
	HOME TOTAL	HOME AVG	ROAD TOTAL	ROAD AVG	TOTAL	AVERAGE
1995	554,814	69,352	467,619	58,452	1,022,433	63,902
1996	533,533	66,692	382,383	47,798	915,916	57,245
1997	557,547	69,693	420,543	52,568	978,090	61,130
1998	561,472	70,184	490,956	61,370	1,052,428	65,777
1999	540,805	67,601	524,545	65,568	1,065,350	66,584
2000	482,510	60,314	509,447	53,681	991,957	61,997
2001	483,542	60,443	504,237	63,030	987,779	61,736
2002	450,216	56,277	525,010	65,626	975,226	60,952
2003	449,700	56,213	552,556	69,070	1,002,256	62,641
2004*	555,464	69,433	496,092	62,012	1,051,556	65,722
2005*	525,519	65,690	512,337	64,042	1,037,856	64,866
2006*	534,866	66,858	569,186	71,148	1,104,052	69,003
			* Tickets Distr	ihuted		



6-3 • 256 LBS. • WAKE FOREST • EXP. 9TH YEAR BORN MARCH 9, 1976 • CLEVELAND, OHIO ACQ. VETERAN FREE AGENT 2001

GAMES PLAYED/STARTED: 1999 (13/0), 2000 (16/0), 2001 (16/0), 2002 (16/0), 2003 (16/0), 2004 (16/0), 2005 (16/0, 1/0), 2006 (16/0)

NFL TOTALS: 125 games, 0 starts JAGUARS TOTALS: 96 games, 0 starts POSTSEASON TOTALS: 1 game, 0 starts

TRANSACTIONS: Originally signed as an undrafted rookie free agent by San Francisco on 4/23/99 ... Traded to Washington from San Francisco on 4/17/00 ... Waived by Washington on 3/14/01 ... Signed as a veteran free agent on 8/13/01.


PRO: Veteran long-snapper and reserve tight end who has played in 96 consecutive games ... Considered one of the NFL's best long-snappers ... Has played in 125 games the last eight seasons for San Francisco 49ers (13 games), Washington Redskins (16 games) and Jaguars (96 games) ... Has active streak of seven straight seasons of 16 games played ... Has missed only three games in eight seasons ... Undrafted rookie in 1999 by San Francisco has not missed a game each of the last seven years, including 96 straight appearances with the Jaguars ... Joined team midway through 2001 training camp and took over all snapping duties for entire season ...

2006: Served as team's long snapper for placekicks and punts for all 16 games for the sixth consecutive season ... Finished with four special teams tackles ... Recorded a team-high two solo special teams tackles on Sept. 10 vs. Dallas ... Had one special teams tackle on Nov. 12 vs. Houston and Nov. 20 vs. New York Giants ...

COLLEGE: Four year letterman ... Totaled 25 career receptions for 217 yards ... Saw extensive playing time on special teams as a long snapper ... Graduated in 1999 with a degree in history.

PERSONAL: Married (Rebekah) with twins, Benjamin and Grace ... Lives in Jacksonville ... Attended Cleveland Benedictine High, where he played six different positions during his tenure ... Earned second-team All-State honors as a senior and received Coaches Award for overall effort ... Hosted third Annual Celebrity Bowling Classic to benefit the Ronald McDonald House where he and his wife are regular visitors ... Frequent visitor to Wolfson Children's Hospital where he enjoys visiting and pushing around a snack cart filled with candy, balloons, teddy bears, snacks and drinks each time he visits. The cart is known as the "Wolfie Wagon" ... Supports and attends team sponsored events like HabiJax, Food Drive Kick-off and Jaguars Taste of the NFL dinner ... Named the 2003 Jaguars/Morgan Stanley Community Leader of the Year. As a result, the University of Florida Foundation received a \$3,000 donation on his behalf ... Plays an active role in supporting our armed forces both locally and internationally. Spent 10 days in 2004 at Thule Air Base in Greenland visiting with troops, and spearheads an initiative encouraging his teammates to join him in honoring military personnel based in Jacksonville ... On Tuesdays in 2004, he helped construct homes for HabiJax, the world's largest Habitat for Humanity affiliate ... Co-hosted the Jaguars Foundation's Straight Talk program, which seeks to reduce teen pregnancy and HIV/AIDS, in collaboration with local TV affiliates ... Supports Jaguars Foundation's Playbooks ... Full name: Joseph John Zelenka.

NFL STATISTICS: Special teams tackles: 1 in 1999, 4 in 2000, 5 in 2001, 1 in 2002, 5 in 2003, 2 in 2004, 2 in 2005, 4 in 2006; 1 fumble recovery in 1999



70 WALTER CURRY

DEFENSIVE LINE

6-4 • 295 LBS. • ALBANY STATE • EXP. 1ST YEAR BORN JUNE 18, 1981 • DAYTONA BEACH, FLA. ACQ. FIRST-YEAR FREE AGENT 2005

GAMES PLAYED/STARTED: 2005 (ps)


TRANSACTIONS: Originally signed by Baltimore as an undrafted rookie on 4/29/05 ... Waived by Baltimore on 8/29/05 ... Signed to practice squad on 10/12/05.

PRO: Has spent time on the Jaguars practice squad the last two seasons ... Spent training camp with the Jaguars in 2006 but was waived during final cuts ... Was allocated by the Jaguars to NFL Europa the last two seasons ... Started seven of 10 games for the Rhein Fire in 2006 and recorded 21 tackles (17 solo), one sack, two passes defensed and one forced fumble ... Originally signed as an undrafted free agent by Baltimore in 2005 ...

2006: Spent training camp with the Jaguars before being waived on September 2 ... Signed to practice squad on Nov. 16 where he remained the rest of the season.

COLLEGE: Two-time All-Conference Defensive Player of the Year in the Southern Intercollegiate Athletic Conference ... Led Albany State to Conference Championship and NCAA playoffs as a senior after recording 72 tackles, 11 sacks and two forced fumbles ... Majored in health and fitness.

PERSONAL: Single ... Lives in Daytona Beach, Fla. ... Attended Crescent City (Fla.) High ... Lettered in football and basketball ... Actively participates in Gatorade Junior Training Camps at local elementary schools ... Full name: Walter Morrell Curry Jr.



46 ESTANDIA

6-8 • 265 LBS. • UNLV • EXP. 1ST YEAR BORN NOVEMBER 18, 1982 • MOORPARK, CALIF. ACQ. FIRST-YEAR FREE AGENT 2006

GAMES PLAYED/STARTED: 2006 (ps)

TRANSACTIONS: Originally signed by Cincinnati as an undrafted rookie on 5/1/06 ... Waived by Cincinnati on 5/29/06 ... Signed as free agent 5/30/06.

PRO: Originally signed as an undrafted rookie by Cincinnati, but was waived 5/29/06 ... Claimed off waivers on 5/30/06 by Jacksonville and spent the 2006 season on their practice squad ...

COLLEGE: Began career at Moorpark Junior College (Calif.) before transferring to UNLV ... Entered senior season in 2005 as a Mackey Award candidate ... Led team with 49 receptions for 563 yards and seven touchdowns as a senior ... Set a school record for touchdowns by a tight end ... Injured his knee in the preseason as a junior and was granted a medical redshirt ... Played in all 12 games in 2003 with four starts at tight end ... Ranked fourth on the team with 20 receptions for 234 yards and

three touchdowns ... Recorded at least one reception in 10 games ... Blocked two kicks and was named Mountain West Conference Special Teams Player of the Week after blocking a field goal vs. Toledo ... Spent 2001-2002 seasons at Moorpark Junior College ... Had 22 receptions for 10 touchdowns as a sophomore ... Majored in social science studies at UNLV.

HIGH SCHOOL: Attended Moorpark (Calif.) High ... Lettered in both basket-ball and football and earned All-Miramonte honors in both sports as a senior ...

PERSONAL: Single ... Resides in Moorpark, Calif. ... Full name: Greg



2 RYAN GIBBONS

OFFENSIVE TACKLE

6-6 • 329 LBS. • NORTHEASTERN • EXP. 1ST YEAR BORN MARCH 13, 1983 • WEYMOUTH, MASS. ACQ. ROOKIE FREE AGENT 2006

GAMES PLAYED/STARTED: 2005 (ps)

TRANSACTIONS: Signed as an undrafted rookie free agent 4/30/06.

PRO: Young offensive lineman who was allocated to NFL Europa and won the 2007 World Bowl as a member of the Hamburg Sea Devils ... Originally signed as an undrafted rookie free agent by the Jaguars after starting for four seasons at Northeastern ... Spent final 15 weeks on the practice squad.

2006: Spent training camp with the Jaguars before being waived during final cuts ... Signed to practice squad on Sept. 12 where he spent the remainder of the season ...

COLLEGE: Four-year starter on the offen-

sive line ... Played in 46 career games with 36 starts ... Majored in sociology.

PERSONAL: Single Lives Marshfield. Mass. Attended Marshfield (Mass.) High ... Named team's Most Improved Lineman as a senior ... Also lettered in golf ... Active participant of the Jaguars Rookie Club that included community visits to local children's hospital, elementary schools, feeding the homeless, youth football camps, local high school football practices and a variety of other outreach activities ... Full name: Ryan Gibbons.



AMAR L**ANDROM** DEFENSIVE BACK

6-3 • 212 LBS. • TENNESSEE STATE • EXP. 1ST YEAR BORN FEBRUARY 16, 1984 • PONTIAC, MICH. ACQ. ROOKIE FREE AGENT 2006

GAMES PLAYED/STARTED: 2006 (ps)

TRANSACTIONS: Originally signed by Pittsburgh as an undrafted rookie on 5/1/06 ... Waived 6/14//06 ... Signed to practice squad 12/6/06.

PRO Allocated to NFL Europa in the spring and played for Frankfurt and started in World Bowl ... Recorded 41 tackles and two passes defensed in nine starts.

COLLEGE: Transferred to Tennessee State after spending two seasons at Toledo ... Ranked fifth in the Ohio Valley Conference as a senior in 2005 with 91 tackles and added 12.5 tackles for loss, four sacks, five forced fumbles and one interception ... Named to 2006 Sheridan Broadcasting Black College All-America team ... Selected as first-team All-OVC as a senior ... Third-team All-America selection by The Sports Network ... Played in the Magnolia All-Star Classic ... Posted 53 tackles along with two forced fumbles and one fumble recovery as a junior in eight games ... Spent 2002 and 2003 seasons as a reserve defensive back at Toledo and finished with 54 tackles.

PERSONAL: Single ... Resides in Pontiac, Mich. ... Attended Pontiac Northern (Mich.) High ... Ranked 13th on the Detroit Free Press Fab 50 list ... Made 62 tackles and had six interceptions as a senior ... Also lettered in track and field ... Full name: Jamar Landrom.



68 McMAHON

GUARD

6-8 • 330 LBS. • IOWA • EXP. 1ST YEAR BORN OCTOBER 15, 1981 • DUBUQUE, IOWA ACQ. ROOKIE FREE AGENT 2006

GAMES PLAYED/STARTED: 2005 (ps)

TRANSACTIONS: Originally drafted by Oakland in the sixth round (214th overall) of the 2005 draft ... Waived on 8/29/05 ... Signed by Cleveland on 1/4/06 ... Waived on 7/21/06 ... Signed by New York Jets on 7/27/06 ... Waived on 8/29/06 ... Signed to practice squad on 12/12/06.


PRO: Young offensive lineman who was allocated to NFL Europa and won the 2007 World Bowl as a member of the Hamburg Sea Devils ... Started at left guard in all 11 games.

COLLEGE: Began career as a walk-on ... Started at right guard as a senior and posted 60 knockdown blocks ... Selected honorable mention All-Big 10 ... Earned full-time starting role as a junior ... Started first two games at right tackle before moving to right guard for the final 11 games ... Saw action as a reserve along the offensive line and also on special teams as a

sophomore ... Played in 10 games on special teams as a freshman in 2001 ... Sat out as a redshirt ... Majored in economics.

HIGH SCHOOL: Attended Wahlert (Dubuque, lowa) High ... Two-year letterman as an offensive and defensive lineman ... Recorded 27 tackles, including five sacks as a senior while seeing action in just the last four games of the season ... Four-time honor roll student ...

PERSONAL: Single ... Resides in Dubuque, Iowa .. Full name: Pete McMahon.



94 MINCEYDEFENSIVE END

6-3 • 265 LBS. • FLORIDA • EXP. 1ST YEAR BORN DECEMBER 14, 1983 • STATESBORO, GA. ACQ. ROOKIE FREE AGENT 2006

GAMES PLAYED/STARTED: 2006 (0/0)

TRANSACTIONS: Originally selected in sixth round (191st overall) by New England in the 2006 draft ... Waived 9/1/06 ... Signed to San Francisco practice squad 9/4/06 ... Signed as free agent 12/14/06.

PRO: First-year defensive end who will compete for playing time in defensive line rotation ... Signed by the Jaguars on Dec. 14 off the San Francisco 49ers practice squad ... Originally selected in sixth round (191st overall) by New England in the 2006 draft ... Started 24 games over two seasons with Florida ...

2006: Spent three weeks on active roster after being signed off San Francisco 49ers practice squad on Dec. 14 ... Was inactive on Dec. 17 at Tennessee, Dec. 24 vs. New England and Dec. 31 at Kansas City.

COLLEGE: Spent final two seasons at Florida after transferring from Butler

County (Kansas) Community College ... Started all 24 games played for the Gators ... Earned second-team All-SEC honors as a senior as he ranked fourth on the team with 62 tackles (31 solo) and second with 10.5 tackles for loss ... Majored in recreation and program delivery.

PERSONAL: Single ... Lives in Statesboro, Ga. ... Attended Statesboro (Ga.) High ... Lettered two years in football ... Played on the basketball team as a sophomore before trying out for the football squad ... Earned his bachelor's degree at Florida in the 2006 offseason ... Full name: Jeremy Mincey.





80 SMOLKO

TIGHT END

6-5 • 260 LBS. • PENN STATE • EXP. 1ST YEAR BORN FEBRUARY 28, 1983 • YOUNGSTOWN, OHIO ACQ. FIRST-YEAR FREE AGENT 2007

GAMES PLAYED/STARTED: 2006 (0/0)

TRANSACTIONS: Originally signed by Pittsburgh as an undrafted rookie on 5/2/06 ... Waived by Pittsburgh on 8/30/06 ... Signed as free agent on 5/25/07.


PRO: Originally signed by Pittsburgh as an undrafted rookie in 2006 ... Will compete for roster spot with Jaguars in 2007 ...

COLLEGE: Four-year letterman at Penn State ... Started 11 games as a senior in 2006 and recorded 13 receptions for 192 yards (14.8 avg.) ... Started every game as a junior and ranked third on the squad with 21 receptions for 192 yards (9.1 avg.) ... Was on the field for 660 snaps, the second-highest total among offensive players ... Had career-high seven receptions for 44 yards against Purdue ... Took on significant role as a sophomore after a season-ending injury to starter Casey Williams ... Saw action as a reserve tight end as a redshirt freshman, but did not record a reception ... Redshirted in 2001

... Majored in kinesiology.

HIGH SCHOOL: Attended Springfield Local (Petersburgh, Ohio) High ... Was three-sport standout, playing football, basketball and baseball ... Career totals included 58 receptions for 861 yards and nine touchdowns while starting a schoolrecord 45 games ... Added 286 tackles and 30 sacks ... Named Ohio Defensive Player of the Year and Northeast Ohio Defensive Player of the Year as a senior ... Named All-Northeast Ohio as a junior as he led his team to first undefeated reqular season in school history.

PERSONAL: Single ... Resides in Petersburg, Ohio ... Full name: Isaac Joseph Smolko.



PUNTER

6-1 • 206 LBS. • IOWA STATE • EXP. 1ST YEAR BORN SEPTEMBER 29,1981 • MADISON, WISC. ACQ. FIRST-YEAR FREE AGENT 2007

GAMES PLAYED/STARTED: 2006 (0/0)

TRANSACTIONS: Signed by Atlanta as an undrafted rookie free agent 5/1/06 ... Waived by Atlanta 9/12/06 ... Signed as a first-year free agent 3/15/07.

PRO: Will compete with rookie punter Adam Podlesh in training camp ... Spent training camp with Atlanta in 2006 after being signed as an undrafted free agent ... Served as both kickoff specialist and punter at Iowa State ...

2006: Spent training camp with the Atlanta Falcons ... Spent first two weeks on practice squad ... Originally signed as an undrafted free agent by Atlanta on May 1.

COLLEGE: Four-year letterman, serving as punter for first three seasons and kickoff specialist as a senior ... Recorded 34 touchbacks on 67 kickoffs as a senior ... Punted 73 times for a 41.4 average with 19 punts inside the 20 as a junior and added two field goals with a long of 51 yards ... Selected as first-team freshman All-America and was an All-Big 12 freshman team member in 2001.

PERSONAL: Single ... Resides in Atlanta, Ga. ... Attended Poynette (Wisc.) High ... Connected on 99 of 110 career extra points and 35 of 56 field goals ... Recorded touchbacks on 71 percent of his kickoffs ... Earned all-state honors in 1999 as a senior ... Full name: Anthony Steven Yelk.

JAGUARS 2007 DRAFT CLASS **PICK** COLLEGE RD **PLAYER** POS 1 21 Reggie Nelson FS Florida 2 48 Justin Durant LB Hampton 3 79 Mike Walker WR Central Florida P 4a 101 Adam Podlesh Maryland 4b 113 **Brian Smith** DE Missouri 5a 149 Uche Nwaneri G Purdue S 5b 150 Josh Gattis Wake Forest 5c 166 Derek Landri DT Notre Dame 7a 229 John Broussard WR San Jose State 251 7b Chad Nkang LB Elon 252 Andrew Carnahan OT Arizona State 7c





5-11 • 198 LBS. • FLORIDA • EXP. ROOKIE BORN SEPTEMBER 21, 1983 • MELBOURNE, FLORIDA ACQ. 1ST ROUND OF 2007 DRAFT (21ST OVERALL)

Playmaker with great range and explosive speed ... Will compete for starting job at free safety ... The 21st pick was part of first-round trade with Denver ... Florida native who played high school and collegiately in the state ... Consensus All-America first-team choice in 2006 ... Left school following his junior season ... Sixth player drafted by the Jaguars from the University of Florida ... Highest drafted defensive back in team history and second safety chosen in the first round, joining Donovin Darius in 1998.

COLLEGE: Played in 25 games at Florida with 18 starts over two seasons ... Career totals included 97 tackles (66 solo), four sacks, two fumble recoveries and seven interceptions, including one for a touchdown ... Made impact on special teams as he blocked two kicks ... Unanimous All-Southeastern Conference and consensus All-America first-team choice in 2006 ... Honored with the 2006 Jack Tatum Award as the nation's top defensive back by the Touchdown Club of Columbus ... Spent 2004 season at Coffeyville (Kansas) Community College before transferring to Florida ... Majored in sociology ...

2006: Started all 14 games at free safety ... Led team with six interceptions ... Registered 51 tackles (34 solo) with two tackles for loss along with one fumble recovery and two blocked kicks ... Added 12 punt returns for 93 yards (7.8 avg.) ... Finalist for Nagurski Trophy (nation's top defensive player) and Thorpe Award (nation's top defensive back) ... Had two interceptions against Tennessee ... Earned SEC Player of the Week honors vs. Alabama after returning an interception 70 yards for a touchdown and recovering a fumble ... Had an interception against Arkansas in the SEC Championship Game ... Member of the Leadership Committee ...

2005: Played in 11 games with four starts at free safety ... Finished with 46 tackles (32 solo), four sacks, one forced fumble and one fumble recovery ... Suffered a knee sprain in practice and missed Outback Bowl game vs. Iowa ...

2004: Played at Coffeyville Community College in Kansas and led team with 85 tackles and six interceptions for 175 return yards ... Set a school record for interception return yards ... Added two fumble recoveries and blocked five kicks ... Named NJCAA National Player of the Week for Oct. 26 after team defeated Independence 86-0 in the first round of the Region VI playoffs ... Earned his associate's degree ...

2003: Attended Coffeyville (Kansas) Community College and sat out the season.

HIGH SCHOOL: Attended Palm Bay (Melbourne) High ... Two-time first-team Class 4A All-State selection as a defensive back ... Rated the 12th-best prospect in the state of Florida by Rivals.com.

PERSONAL: Single ... Resides in Melbourne, Fla. ... Son of the late Mary Lakes ... Full name: Reggie Nelson.

		RE(GIE NE	LSON	s statis	TICS					
	GP/GS	TKL	SOLO	ASST	SACKS	TFL	INT	TD	FF	FR	
2004	11/11	85	59	26	1-2	3-6	6-175	1	1	2	
2005	11/4	46	32	14	4-32	4-32	1-6	0	1	1	
2006	14/14	51	34	17	0-0	2-6	6-70	1	0	1	
TOTALS	36/29	182	125	57	5-34	9-44	13-251	2	2	4	





6-1 • 232 LBS. • HAMPTON • EXP. ROOKIE BORN SEPTEMBER 21, 1985 • FLORENCE, SOUTH CAROLINA ACQ. 2ND ROUND OF 2007 DRAFT (48TH OVERALL)

Will add depth at linebacker and should make immediate impact on special teams ... Possesses outstanding speed ... 19th draft pick in Jaguars history from Division I-AA and the second-highest drafted player from Division I-AA (Rashean Mathis, 39th overall pick, 2003) ... Highest draft pick in Hampton University history ... Was third-highest linebacker selected by the Jaguars behind Kevin Hardy (1996) and Daryl Smith (2004).

COLLEGE: Became first player in the history of the Mid-Eastern Athletic Conference to earn MEAC Defensive Player of the Year honors three times ... Started 39 of 43 games at middle linebacker and ranked second in school history with 353 tackles (185 solo) ... Contributed 10 sacks, three fumble recoveries and four interceptions ... Was selected as Sheridan Broadcasting Network Black College All-American three times, joining the likes of Steve McNair (Alcorn State/Baltimore Ravens), linebacker Tracy White (Howard/Green Bay Packers), Antoine (Howard/Indianapolis Colts) and tight end Shannon Sharpe (Savannah State/ex-Denver Broncos) as three-time members of that prestigious post-season team ... Majored in sports management ...

2006: Named to Associated Press and The NFL Draft Report All-America first-team ... Named to Sheridan Broadcasting Network All-America first-team and selected as SBN Black College Defensive Player of the Year ... Led MEAC with 98 tackles (65 solo) along with one sack, 13 tackles for loss and five passes defensed ... Started all 12 games at middle line-backer for a defense that ranked sixth nationally in scoring defense (14.5 ppg) ... Recorded 10-plus tackles in six games ...

2005: Earned All-America honors from The NFL Draft Report, the Sports Network and Walter Camp Football Foundation ...

Finished third in the voting for the Buck Buchanan Award which recognizes the top defensive player in I-AA football ... Made team-high 124 tackles (61 solo) in 12 games at middle linebacker, the second best-total in the MEAC ... Added five sacks and recorded one interception on a defense that ranked sixth in the nation ...

2004: Started 11 games and ranked second on the team with 99 tackles (45 solo) and 14.5 tackles for loss ... Added three sacks and three interceptions, including two returned for touchdowns ... Earned All-America honors along with being named first-team All-MEAC ...

2003: Played in eight games with four starts at middle linebacker ... Finished with 32 tackles (14 solo), one sack and 4.5 tackles for loss.

HIGH SCHOOL: Attended Wilson Bay High (Florence, S.C.) and was teammates with former Florida State linebacker Lawrence Timmons... Four-year letterman on football team ... Member of 2002 HSSR All-State team and twice named to the Region VI Class AAA All-Region team ... Started in the annual North Carolina vs. South Carolina Shrine Bowl.

PERSONAL: Single ... Resides in Florence, S.C. ... Brother of former North Carolina quarterback, Darian Durant ... Full name: Justin Durant.

	JUSTIN DURANT'S STATISTICS									
	GP/GS	TKL	SOLO	ASST	SACKS	TFL	INT	TD	FF	FR
2003	8/ 4	32	14	18	1-5	4.5-10	0-0	0	0	0
2004	11/11	99	45	54	3-21	14.5-48	3-42	2	1	0
2005	12/12	124	61	63	5-30	15-50	1-17	0	0	2
2006	12/12	98	65	33	1-6	13-48	0-0	0	0	1
TOTALS	43/39	353	185	168	10-62	47-156	4-59	2	1	3



6-2 • 208 LBS. • CENTRAL FLORIDA • EXP. ROOKIE BORN NOVEMBER 21, 1984 • ORLANDO, FLORIDA ACQ. 3RD ROUND OF 2007 DRAFT (79TH OVERALL)

Outstanding playmaker with great athletic ability ... Precise route runner ... Set school record and ranked third in the nation with 90 receptions as a senior ... First Central Florida player drafted by the Jaguars and first wide receiver taken in the third round in franchise history ... Only fourth receiver selected on the first day by the Jaguars in franchise history, joining R. Jay Soward (2000), Reggie Williams (2004) and Matt Jones (2005).

college: Two-time All-Conference USA selection ... Played in 46 career games and had 184 receptions for 2,561 yards (13.9 avg.) and 17 touchdowns ... Recorded 100-plus yards in nine games ... Ranked third in school history in receiving yards and fourth in receptions ... Set school single-season record with 90 receptions as a senior, the fourth-most in Conference USA history ... Saw action on defense as a sophomore and finished with 34 tackles and three interceptions ... Graduated with a degree in liberal studies ...

2006: Earned All-Conference USA first-team honors ... Ranked third nationally with a school-record 90 receptions for 1,178 yards (13.1 avg.) and seven touch-downs ... Led conference with 7.5 receptions per game as he recorded at least four receptions in all 12 games ... 1,178 receiving yards ranked fourth in school history ... Averaged 98.2 receiving yards per game, the second-best total in the conference and seventh-best in the nation ... Posted five 100-yard receiving games ...

2005: Saw action full-time at wide receiver ... Earned All-Conference USA secondteam honors ... Ranked second on the team with 64 receptions for 855 yards and nine touchdowns ... Averaged 5.8 recep-

tions and 77.7 receiving yards per game ... Missed final two games of the season with a torn ACL in his left knee ... The nine touchdowns ranked ninth in school history ...

2004: Started the first six games at left cornerback before switching back to split end for the final five games ... Had nine catches for 191 yards (21.2 avg.) with one touchdown ... Led team with three interceptions along with 29 tackles and seven passes defensed ...


2003: Played in 12 games as a true freshman and had 21 receptions for 337 yards (16.0 avg.) ... Added one special teams tackle.

HIGH SCHOOL: Attended Edgewater (Orlando, Fla.) High ... Two-way starter and helped team to a 24-4 mark his final two seasons ... Recorded 40 receptions for 812 yards (20.3 avg.) and 10 touchdowns as a senior and registered 13 interceptions in his final two seasons ... Selected to play in the Calif-Florida Bowl and had five receptions for 75 yards ... Earned All-District, All-County and All-Central Florida honors as a senior.

PERSONAL: Single ... Resides in Orlando, Fla. ... Full name: Mike Walker.

MIKE WALKER'S STATISTICS											
RECEIVING	GP/GS	NO	YDS	AVG	LG	TD					
2003	12/ 0	21	337	16.0	63	0					
2004	11/0	9	191	21.2	70	1					
2005	11/11	64	855	13.4	41	9					
2006	12/12	90	1,178	13.1	54	7					
TOTALS	46/23	184	2,561	13.9	70	17					





5-11 • 198 LBS. • MARYLAND • EXP. ROOKIE BORN AUGUST 11, 1983 • PITTSFORD, NEW YORK ACQ. 4TH ROUND OF 2007 DRAFT (101ST OVERALL)

Extremely consistent punter who has great directional kicking skills ... Will also serve as holder on placekicks ... Was first punter taken in this year's draft and highest drafted punter in Jaguars history ... Four-time All-Atlantic Coast Conference performer who finished with 43.1 career average ... First Maryland player drafted by the Jaguars.

college: Was only four-time All-ACC selection in school history ... Ranked fourth in school history with 216 punts for 9,314 yards (43.1 avg.), the second-best average in school history and ninth-best in ACC history ... Ranked second in school history for career punting yards ... Had 83 career punts downed inside the 20 (38 pct.), including 35 inside the 10 ... Recorded career net yard average of 38.4 ... Did not have a punt blocked in his career ... Recipient of the team's Terrapin Club Award, given to the player that gave the greatest career contribution to football ... Graduated with a degree in marketing ...

2006: Punted 56 times for 2,400 yards (42.9 avg.) with 23 punts inside the 20, including nine inside the 10... Second-team All-ACC selection and honorable mention All-America by Pro Football Weekly ... Ranked 22nd in nation and second in ACC with 42.9 average ... Semifinalist for Draddy Award, honoring the top student-athlete in the nation ... Earned first-team Academic All-ACC honors ...

2005: Second-team All-ACC selection and first-team Academic All-ACC pick ... Punted 44 times for 1,918 yards (43.6 avg.) ... Ranked second in the ACC and 13th in the nation with 43.6 average ... Had 17 punts downed inside the 20 and totaled 10 punts for 50-plus yards ...

2004: Punted 63 times for 2,755 yards (43.7

avg.) with 21 punts inside the 20 ... Had 33 percent of punts downed inside the 20 ... Ranked seventh in the nation with 39.4 net average ... Recorded 14 punts of 50-plus yards ... Earned second-team All-ACC honors and was semifinalist for the Ray Guy Award (nation's top punter) ...

2003: Earned starting role as a redshirt freshman ... Totaled 53 punts for 2,241 yards (42.3 avg.) with 22 punts inside the 20 ... Earned second-team All-ACC honors and was semifinalist for Ray Guy Award (nation's top punter) ... Ranked second in ACC with a 42.3-yard average, the highest average by a freshman in school history.

HIGH SCHOOL: Attended Pittsford (N.Y.) Sutherland High ... Three-year letterman in football as a punter, fullback and line-backer ... Named first-team All-State as a scholar-athlete by the New York Coaches' Association and earned All-Region honors from Super Prep ... Earned first-team All-State honors as a senior punter from the New York State Writers Association ... Also competed in track, posting the fastest 200-meter (21.58) and 400-meter times (50.5) in the state as a junior ... Ran the third leg of the state title-winning 4x100 relay team in 2000.

PERSONAL: Single ... Resides in Pittsford, N.Y. ... Full name: Adam Podlesh.

	ADAM PODLESH'S STATISTICS												
PUNTING	NO	YDS	AVG	LG	IN20	NET AVG							
2003	53	2,241	42.3	63	22	37.9							
2004	63	2,755	43.7	70	21	39.4							
2005	44	1,918	43.6	61	17	34.0							
2006	56	2,400	42.9	62	23	38.4							
TOTALS	216	9,314	43.1	70	83	38.5							





6-3 • 236 LBS. • MISSOURI • EXP. ROOKIE BORN SEPTEMBER 16, 1983 • DENTON, TEXAS ACQ. 4TH ROUND OF 2007 DRAFT (113TH OVERALL)

Gives the Jaguars a solid pass rusher off the edge ... One of the nation's premier pass rushers the last four seasons ... Registered school-record 31.5 sacks in 44 career games ... Missed part of senior season with a hip injury.

COLLEGE: Holds school record with 31.5 sacks and ranked second in Big 12 history ... Recorded at least seven sacks in all four seasons at Missouri ... Missed last four games of senior season after suffering a broken hip in the eighth game of the season ... Played in 44 games with 29 starts and totaled 159 tackles, 42.5 tackles for loss, nine forced fumbles, 43 quarterback hits and 12 passes defensed ... Two-time All-Big 12 selection ... Graduated with a degree in psychology ...

2006: Started eight games and totaled 30 tackles, 9.5 tackles for loss, 7.5 sacks, one forced fumble and 11 quarterback hits ... Suffered a broken hip in eighth game of the season against Kansas and missed the rest of the season ... Won team's Most Valuable Player Award ... Despite missing four games, was selected second-team All-Big 12 by the league's coaches ... Recorded a school record four sacks at New Mexico and had at least one sack in five of eight games ...

2005: Started all 12 games and finished with career-high 66 tackles, 17 tackles for loss, nine sacks, two forced fumbles and 12 quarterback hits ... Led team in tackles for loss, sacks and quarterback hits ... Nine sacks ranked third in the conference ... Named second-team All-Big 12 by the Associated Press ... Was first-team All-Big 12 selection by the Houston Chronicle ... Named team's top defensive lineman ... Recorded at least one tackle for loss in

nine games and at least one sack in seven games ... Named Big 12 Defensive Player of the Week following Oklahoma State game where he registered 11 tackles, two sacks and one forced fumble ... Made first career interception against Nebraska ...

2004: Played in 11 games and led team with seven sacks along with 22 tackles ... Tied for team-lead with two forced fumbles and ranked second on the team with seven quarterback hits and eight tackles for loss ... Had three sacks at Baylor ... Named honorable mention All-Big 12 by league's coaches ...

2003: Played in 13 games with nine starts as a redshirt freshman ... Finished with 41 tackles, team-high eight sacks, four forced fumbles and team-high 13 quarterback hits ... Ranked first in the nation among freshman with eight sacks ... Recorded five sacks and three forced fumbles in first three games ... Earned first-team Freshman All-America by several media outlets.

HIGH SCHOOL: Attended Denton (Texas) High where he was named team's Defensive Player of the Year as a junior and senior ... Two-time All-State selection ... Led team to state championship in 2001 ... Recorded 160 tackles and 35 sacks as a senior ... Posted 20 sacks as a junior.

PERSONAL: Single ... Resides in Denton, Texas. ... Full name: Brian Smith.

		::	HAN SI	MITH'S	STATIS	IICS					
	GP/GS	TKL	SOLO	ASST	SACKS	TFL	INT	QBP	FF	FR	
2003	13/ 9	41	26	15	8-49	8-49	0	13	4	1	
2004	11/0	22	15	7	7-51	8-55	0	7	2	0	
2005	12/12	66	42	24	9-53	17-70	1	12	2	0	
2006	8/8	30	20	10	7.5-65	9.5-68	0	11	1	0	
TOTALS	44/29	159	103	56	31.5-218	42.5-242	1	43	9	1	



BORN MARCH 20, 1984 • DALLAS, TEXAS ACO. 5TH ROUND OF 2007 DRAFT (149TH OVERALL)

High intensity player with good power ... Regarded as one of the sleepers of the draft ... Will add depth along the offensive line ... Joined linebacker Akin Ayodele (2002) as only two players drafted from Purdue by the Jaguars.

COLLEGE: Played in 29 games at Purdue at left guard ... Offense ranked among nation's best in total offense during his career ... Was suspended for the entire 2005 season ... Started his career at defensive tackle before making the switch to the offensive line ... Majored in law and society ...

2006: Started all 14 games at left guard ... Helped team rank 13th in the nation in total offense, averaging 415.7 yards per game ...

2005: Missed the entire season due to a suspension ... Enrolled at Ivy Tech Community College in Indianapolis before re-enrolling at Purdue ...

2004: Started all 12 games at left guard ... Produced 44 knockdowns as part of an offensive line that helped the team rank fourth in the nation in passing offense at 321.2 yards per game ...

2003: Appeared in three games as a redshirt freshman ... Saw action as a reserve offensive lineman ... Originally enrolled as a defensive tackle.

HIGH SCHOOL: Attended Naaman Forest (Garland, Texas) High ... Rated the 48thbest defensive tackle in the nation by Student Sports Magazine as a senior ... Recorded 57 tackles, three sacks and two fumble recoveries as a senior ... Played in the Coca-Cola Classic All-Star Game ... Also participated in track.

PERSONAL: Single ... Resides in Garland, Texas. ... Was born in Dallas, but his parents are Nigerian ... Cousin, Ike Diogu, plays for the Indiana Pacers of the NBA ... Name pronounced: oo-CHAY WAH-nahr-EE ... Full name: Uchechukwu Nwaneri.















6-1 • 207 LBS. • WAKE FOREST • EXP. ROOKIE BORN JANUARY 15, 1984 • DURHAM, NORTH CAROLINA ACQ. 5TH ROUND OF 2007 DRAFT (150TH OVERALL)

Fast, playmaking safety who recorded 12 career interceptions, including two returned for touchdowns ... Third player from Wake Forest to become a Jaguar, following guard Ben Coleman and long snapper Joe Zelenka ... Highest drafted player from Wake Forest since fullback Ovie Mughelli was selected in the fourth round of the 2003 draft by Baltimore.

COLLEGE: Four-year letterman at Wake Forest, starting 33 of 48 games ... Helped Wake Forest to ACC Championship and appearance in the Orange Bowl as a senior ... Recorded career totals of 252 tackles (170 solo), 12 interceptions, six forced fumbles, five fumble recoveries and 19 passes defensed ... Ranked second in school history with two interception returns for touchdowns ... Finished with 41 special teams tackles ... Graduated with a degree in sociology ...

2006: Played in 14 games with 13 starts ... Earned All-ACC first-team honors and was All-America honorable mention by Associated Press ... Posted 73 tackles (45 solo), five interceptions, 5.5 tackles for loss and eight passes defensed ... Only player in ACC to record five interceptions and 70 tackles ... Added 10 special teams tackles ... Helped Wake Forest defeat Georgia Tech in ACC Championship Game at Jacksonville Municipal Stadium ...

2005: Started nine of 11 games ... Earned All-ACC honors and named third-team All-America ... Ranked seventh in the nation and tied for first in ACC with a career-high five interceptions for 126 return yards ... Was one of only three Division I-A players to return two interceptions for touchdowns ... Ranked second on the team with 72 tackles (46 solo)

along with seven passes defensed ... Also led team with 16 special teams tackles ...

2004: Started all 11 games at free safety ... Ranked second on the team with 71 tackles (50 solo) along with two forced fumbles, one sack and two interceptions ... Led the ACC with three fumble recoveries ...

2003: Played in all 12 games as a redshirt freshman ... Recorded 34 tackles (29 solo) and two forced fumbles ... Led punt and kickoff return coverage team with 14 tackles and one forced fumble ... Earned ACC Freshman Team honors from The Sporting News as a reserve safety.

HIGH SCHOOL: Attended North Durham (North Carolina) High where he excelled in football, track and basketball ... Was All-Conference, All-Area and All-State selection as a senior ... Earned All-America mention from Prep Football Report and was rated the 15th-best prospect in North Carolina by Super Prep ... Selected to play in the East-West All-Star Game ... Four-year letterman in track ... Won the 2002 Class 4-A state championship in the 300-meter hurdles and finished second in the 110-meter hurdles.

PERSONAL: Single ... Resides in Durham, N.C. ... Full name: Josh Gattis.

		J	osh g <i>i</i>	ITTIS'	SIAISI	ICS					
	GP/GS	TKL	SOLO	ASST	SACKS	TFL	INT	TD	FF	FR	
2003	12/0	34	29	5	0-0	0-0	0-0	0	2	0	
2004	11/11	71	50	21	1-8	3.5-17	2-43	0	2	3	
2005	11/9	72	46	26	0-0	0-0	5-126	2	1	1	
2006	14/13	73	45	28	0-0	5.5-8	5-0	0	1	1	
TOTALS	48/33	250	170	80	1-8	9-25	12-169	2	6	5	



6-2 • 282 LBS. • NOTRE DAME • EXP. ROOKIE BORN SEPTEMBER 21, 1983 • HUNTINGTON BEACH, CALIFORNIA ACQ. 5TH ROUND OF 2007 DRAFT (166TH OVERALL)

Stout interior lineman who will add depth behind Pro Bowl tackles John Henderson and Marcus Stroud ... High school teammate of Jaguars running back Maurice Jones-Drew at De La Salle where the duo never lost a game ... Third player to be drafted by the Jaguars from Notre Dame, joining defensive tackle Renaldo Wynn (1997) and Anthony Denman (2001).

COLLEGE: Played in 47 games with 38 starts at nose guard ... Finished with 34.5 tackles for loss and 10.5 sacks along with 161 tackles (76 solo) ... Started 37 consecutive games to finish his career ... Ranked ninth in school history for tackles for loss ... Set school single-season record with four blocked kicks as a senior ... Graduated with a degree in history and computer applications from Notre Dame's College of Arts and Letters ...

2006: Ended his career with 37 consecutive starts after starting all 13 games as a senior ... Earned All-Major Independent first-team honors from The NFL Draft Report ... Ranked fourth on the team with 65 tackles (34 solo) ... Ranked second on club with seven sacks and led team with 15.5 tackles for loss ... Set school single-season record with four blocked kicks ... Became just the second player in NCAA history to block two extra point attempts in the same game as he accomplished the feat vs. North Carolina ...

2005: Started all 12 games at right tack-le/nose guard and ranked second among linemen with 43 tackles (16 solo) ... Registered three sacks, eight tackles for loss and seven quarterback hits ... Produced six tackles (five solo) against Ohio State in the Fiesta Bowl ...


2004: Started all 12 games at nose guard and recorded 40 tackles, including seven tackles for loss ... Added one forced fumble and one fumble recovery ...

2003: Played in 10 games with one start as a redshirt freshman ... Finished with 13 tackles, four tackles for loss and one fumble recovery ... Sat out the 2002 season on medical hardship after suffering a shoulder injury in October.

HIGH SCHOOL: Attended De La Salle (Concord, Calif.) High ... Three-year starter on offensive and defensive line ... Recorded 130 tackles and 9.5 sacks as a defensive lineman as a senior ... Only third De La Salle player to ever receive California Player of the Years honors, joining D.J. Williams (1999) and Amani Toomer (1991) ... Named first-team USA Today and Parade All-America ... Rated as top lineman in the country by Parade ... First-team All-State selection ... Member of team that extended the school's overall winning streak to a national high school record 125 consecutive games ... Helped team to a 12-0 mark as a senior and consensus national championship.

PERSONAL: Single ... Resides in Huntington Beach, Calif. ... Full name: Derek Landri.

		DE	REK LA	NDRI'S	STATIS	TICS				
	GP/GS	TKL	SOLO	ASST	SACKS	TFL	INT	FF	FR	
2003	10/ 1	13	7	6	0-0	4-8	0-0	0	1	
2004	12/12	40	19	21	0.5-1	7-22	0-0	1	1	
2005	12/12	43	16	27	3-14	8-26	0-0	0	0	
2006	13/13	65	34	31	7-53	15.5-80	0-0	0	0	
TOTALS	47/38	161	76	85	10.5-68	34.5-136	0-0	1	2	



6-1 • 176 LBS. • SAN JOSE STATE • EXP. ROOKIE BORN DECEMBER 18, 1983 • KINGWOOD, TEXAS ACQ. 7TH ROUND OF 2007 DRAFT (229TH OVERALL)

Big play threat as a receiver with great speed ... Also served as kickoff returner ... First Jaguars player drafted from San Jose State.

COLLEGE: Four-year letterman as receiver and kick returner ... Career totals included 103 receptions for 1,566 yards (15.2 avg.) and 13 touchdowns ... Ranked third in school history with 72 kickoff returns and fourth with 1,546 kickoff return yards ... Recorded 20 plays of 40-plus yards in three seasons (14 receptions and six kickoffs) ... Recorded a reception in 31 consecutive games ...

2006: Totaled career-high 52 receptions for 844 yards and seven touchdowns ... Returned 11 kickoffs for 236 yards (21.5 avg.) ... Posted three 100-yard receiving games ... Finished with career-high 167 yards on five receptions and two touchdowns in win against San Diego State ... Had eight receptions against Washington and Cal-Poly ...

2005: Finished with 26 receptions for 361 yards and five touchdowns ... Returned 25 kickoffs for 449 yards ... Had two receiving touchdowns in win over Idaho ... Scored on a 90-yard reception against Boise State, the third-longest pass play in school history ...

2004: Returned 34 kickoffs for 850 yards (25.0) and one touchdown along with grabbing 20 receptions for 343 yards and one touchdown ... Added 10 rushes for 74 yards ... Led team with 115.2 all-purpose yards per game ... Scored lone touchdown reception with a 67-yard catch in win over Rice ... Returned kickoff 95 yards for a score against Nevada ...


2003: Had five receptions for 18 yards and returned two kickoffs for 11 yards.

HIGH SCHOOL: Attended Kingwood (Texas) High ... Set eight school records ... Named All-Houston Metro for class 5A schools by Dave Campbell's Texas Football ... Finished career with 69 receptions for 1,450 yards and 22 touchdowns.

PERSONAL: Single ... Resides in Kingwood, Texas ... Older brother Jamall was a two-year starter at San Jose State and finished his career with 117 receptions ... Jamall finished 2006 season on the Houston Texans practice squad ... Full name: John Broussard.

	JOHN BROUSSARD'S STATISTICS											
RECEIVING	NO	YDS	AVG	LG	TD							
2003	5	18	3.6	n/a	0							
2004	20	343	17.1	67	1							
2005	26	361	13.9	n/a	5							
2006	52	844	16.2	85	7							
TOTALS	103	1,566	15.2	85	13							

159



5-11 • 215 LBS. • ELON • EXP. ROOKIE BORN JULY 1, 1985 • HYATTSVILLE, MARYLAND ACQ. 7TH ROUND OF 2007 DRAFT (251ST OVERALL)

One of the premier linebackers in Division I-AA the last three seasons ... Physical, hardnosed, durable linebacker ... Two-time consensus All-America selection ... Named team MVP at the Hula Bowl All-Star Classic ... First Elon player drafted by the Jaguars.

COLLEGE: Two-time consensus All-America and All-Southern Conference selection ... Did not miss a game in his career, starting all 45 games ... Recorded school-record 414 tackles (181 solo), 8.5 sacks, 49.5 tackles for loss, three interceptions, seven forced fumbles and three fumble recoveries in 33 games at linebacker ... 414 tackles rank 10th all-time in NCAA Division I-AA history ... Started at fullback as a freshman before moving to linebacker his final three seasons ... Ranked second in NCAA Division I-AA history with 12.5 career tackles per game ... Majored in art/digital animation ...

2006: Led team with 127 tackles (52 solo), 16.5 tackles for loss, three sacks, three forced fumbles and one interception ... Ranked fourth in the nation in tackles ... Named first-team All-America by The NFL Draft Report, The Sports Network and the Associated Press ... Earned All-Southern Conference first-team ... Finalist for Buck Buchanan Award, given to the top defensive player in the NCAA Division I-AA ranks ...

2005: Started 11 games and earned All-Southern Conference first-team and named the conference's Defensive Player of the Year ... Selected as first-team All-America by The NFL Draft Report, the Walter Camp Football Foundation, The Sports Network, College Sports Report and

Football Gazette ... Named Football Gazette Division I-AA Linebacker of the Year and Southeast Region Linebacker of the Year ... Ranked first in the nation with a school and conference record 152 tackles (73 solo) along with 18.5 tackles for loss, five sacks and two forced fumbles ... Recorded 25 tackles against Chattanooga, the second-most in Division I-AA history ...

2004: Moved to linebacker as a sophomore and started all 11 games ... Led team with 135 tackles with 14.5 tackles for loss along with three fumble recoveries, two forced fumbles and one interception... Ranked fourth in the nation with an average of 12.3 tackles per game ... Named first-team All-Southern Conference and All-Region second-team ... Named All-Southeast Region second-team ...

2003: Started all 12 games at fullback ... Ranked second on the team with 68 carries for 307 yards and one touchdown ... Added three receptions for six yards.

HIGH SCHOOL: Attended Northwestern (Hyattsville, Md.) High ... Named team's Most Valuable Player as a senior ... Participated in the Washington D.C. All-Star Game, earning Defensive Player of the Year honors.

PERSONAL: Single ... Resides in Hyattsville, Md. ... Full name: Derek Chad Nkang.

	CHAD NKANG'S STATISTICS											
	GP/GS	TKL	SOLO	ASST	SACKS	TFL	INT	TD	FF	FR		
2003	12/12		Play	ed on d	ffense							
2004	11/11	135	56	79	0.5-2	14.5-36	1-7	0	2	3		
2005	11/11	152	73	79	5-27	18.5-66	0-0	0	2	0		
2006	11/11	127	52	75	3-12	16.5-56	1-47	1	3	0		
TOTALS	45/45	414	181	233	8.5-41	49.5-158	2-54	1	7	3		



Young and athletic offensive lineman who will add depth at tackle ... Played for firstyear Jaguars offensive coordinator Dirk Koetter at Arizona State ... First Arizona State player drafted by the Jaguars.

COLLEGE: Started all 37 games in which he played, including 29 consecutive starts to begin his career ... Missed most of senior season with a knee injury ... Anchored an offensive line that blocked for one of nation's best passing attacks ... Four-time Pac-10 All-Academic honoree ... Earned a degree in construction ...

2006: Started the first four games before suffering a season-ending knee injury on Sept. 21 vs. California ... Helped club rush for season-high 237 yards at California ... Named a semifinalist for the Draddy Trophy ... Earned second-team Pac-10 All-Academic honors ... Ranked as the 14th-best offensive tackle by The Sporting News ...

2005: Started nine games at right tackle and earned honorable mention All-Pac-10 honors ... Presented with the club's Outstanding Offensive Lineman of the Year Award ... Named to ESPN.com's All Mayday Team, selected by College Football Hall of Fame member Mark May, which honored players who demonstrated toughness throughout the season ... Played key role in helping team to 145.7 rushing yards per game average, the highest since 2001 ... Offense ranked third in the nation in total offense (519.1) and third in passing yards per game (373.4) ...

2004: Started at right tackle for all 12 games ... Helped passing offense lead the Pac-10 and rank fifth in the nation with 317.3 yards per game ... Earned secondteam All-Pac-10 honors ... Shared the team's Clyde B. Smith Academic Award with Jason Burke ...

2003: Started all 12 games on the offensive line as a redshirt freshman ... Anchored an offensive line that ranked third in the Pac-10 in sacks allowed with 24 ... Named to The Sporting News Pac-10 All-Freshman Team ... Named to Rivals.com Freshman All-America Team.

HIGH SCHOOL: Attended Hereford (Texas) High ... Earned first-team All-District 3-4A on offense as a senior ... Named to the Amarillo Globe News' "Super Team"... Named to the Lubbock Avalanche Journal's "All South Plains Team" ... Started on basketball team ... Ranked No. 10 out of 270 students in his graduating class ... Member of National Honor Society ... Won first-place honors in the state woodworking tournament during sophomore and junior years ...

PERSONAL: Single ... Resides in Hereford, Texas ... Full name: Andrew Carnahan.

161





48 GOODE

LONG SNAPPER

6-1 • 246 LBS. • ARKANSAS • EXP. ROOKIE BORN NOVEMBER 2, 1984 • FORT SMITH, ARK. ACQ. ROOKIE FREE AGENT 2007

COLLEGE: Four-year letterman as long snapper for placekicks and punts ... Played in 49 games and finished with seven special teams tackles ... Served as long snapper for placekicks and punts in all 14 games as a senior ... Was key contributor on punt coverage team as he collected three tackles ... Appeared in all 11 games as a junior ... Had two special teams tackles ... Played in all 11 games as a sophomore ... Handled long snapping

duties for punt situations as a true freshman, appearing in all 13 games ... Majored in kinesiology with an emphasis in teaching.

HIGH SCHOOL: Attended Northside (Fort Smith, Ark.) High ... Lettered as a center and long snapper ... Also lettered in baseball.

PERSONAL: Single ... Lives in Fort Smith, Ark. ... Full name: Brett Goode.



16 ROOSEVELT

WIDE RECEIVER

5-8 • 170 LBS. • FLORIDA A&M • EXP. ROOKIE BORN MAY 30, 1985 • FT. LAUDERDALE, FLA. ACQ. ROOKIE FREE AGENT 2007

COLLEGE: One of the most productive allpurpose performers in school history ... Three-year starter who finished career with 4,519 all-purpose yards ... Recorded 191 career receptions for 2,374 yards and 19 touchdowns ... Ranked fourth in school history in receptions and sixth in receiving yards ... Returned 70 kickoffs for 1,617 yards (23.1 avg.) and had 36 punt returns for 429 yards (13.7 avg.) ... Added 19 rushes for 99 yards ... Two-time All-Mid-Eastern Athletic Conference performer as a receiver and kick returner ... Led team as a senior with 63 receptions for 647 yards and five touchdowns ... Started all 11 games ... Had 33 kickoff returns for 821 yards (24.9 avg.) with a long of 86 yards and averaged 9.9 yards on 17 punt returns ... Led MEAC as a junior with 64 recep-

tions for 739 yards and five touchdowns ... Returned 18 kickoffs for 402 yards (22.3 avg.) and posted a 16.4 average on 14 punt returns ... Had career-long 80-yard touchdown reception against North Carolina A&T ... As a sophomore, finished with 60 receptions for 872 yards and eight touchdowns .. Played in 11 games as a true freshman, recording four receptions for 116 yards and one touchdown ... Majored in physical education.

HIGH SCHOOL: Attended Anderson (Fort Lauderdale) High and was a two-time Broward County All-Star as a quarterback ... Four-year scholar athlete.

PERSONAL: Single ... Resides in Fort Lauderdale, Fla. ... Full name: Roosevelt Kiser.



39 MOULTON

CORNERBACK

5-11 • 184 LBS. • FORT VALLEY ST. • EXP. ROOKIE BORN NOVEMBER 6, 1980 • ST. PETERSBURG, FLA. ACQ. ROOKIE FREE AGENT 2007

COLLEGE: Played both offense and defense in college as well as returning punts and kicks ... Played cornerback,

safety and wide receiver ... Finished career as one of the top kick returners in the country ... Played in 10 games as a

senior and finished with 28 tackles and five interceptions ... Started the season at running back before seeing majority of action at defensive back ... Rushed for 109 yards on 20 carries and returned 19 punts for 151 yards (7.9 avg.) and 19 kickoffs for 358 yards (18.8) ... Started at safety as a junior and finished with careerhigh 34 tackles (20 solo) and two interceptions ... Led club with 25.1 kickoff return average and 12.0 punt return average ... Named to the All-SIAC team as a defensive back and kick returner ... Posted 28 tackles and two interceptions as a sophomore ... Posted a 16.1 punt return aver-

age ... Consensus All-Conference, All-America and All-Region selection as a defensive back and kick returner ... Sat out the 2003 season ... Played in eight games as a freshman and finished with 18 tackles (14 solo), one interception and one forced fumble ... Added 10 kickoff returns for 316 yards (31.6 avg.).

HIGH SCHOOL: Attended Lakewood (St. Petersburgh) High ... Three-year starter.

PERSONAL: Single ... Lives in St. Petersburgh, Fla. ... Full name: Rashod Moulton.



78 PARRISH OFFENSIVE TACKLE

6-6 • 344 LBS. • FLORIDA A&M • EXP. ROOKIE BORN JULY 4, 1983 • TALLAHASSEE, FLA. ACQ. ROOKIE FREE AGENT 2007

COLLEGE: Three-year starter at tackle ... As a senior, named to Sheridan Broadcasting Network Black College All-America team ... Started all 11 games and was consensus All-Mid-Eastern Athletic Conference first-team ... Missed the 2005 season due to injury ... Started all 11 games as a sophomore in 2004 and anchored the left side of the line ... Started 10 games as a freshman, rotating between right and left tackle ...

Redshirted in 2002 ... Majored in criminal justice.

HIGH SCHOOL: Attended Rickards (Tallahassee) High ... Played for former Florida A&M defensive tackle Algie Hendrieth.

PERSONAL: Married (Janelle) ... Lives in Tallahassee, Fla. ... Full name: Daniel Parrish.



5 PUDEWELL

6-4 • 253 LBS. • NEVADA • EXP. ROOKIE BORN APRIL 6, 1983 • EL DORADO HILLS, CALIF. ACQ. ROOKIE FREE AGENT 2007

COLLEGE: Four-year starter at tight end, starting 42 of 45 games ... Played in the Hula Bowl ... Two-time All-WAC performer ... Career totals included 84 receptions for 785 yards and six touchdowns ... Started 11 of 12 games as a senior and ranked fifth on the team with 21 receptions for 198 yards along with two touchdowns ... Started all 12 games as a junior and finished with 27 receptions for 308 yards and two touchdowns ... Totaled 13 receptions for 156 yards as a sophomore ... Played in nine games with seven starts as a freshman and finished the season with 12 receptions for 123 yards and two touchdowns ... Injured shoulder during

the early part of the 2002 season and was forced to redshirt ... Earned his degree in international business in December of 2006.

HIGH SCHOOL: Attended Oak Ridge (Eldorado Hills, Calif.) High ... Led team to sectional finals in both his junior and senior seasons ... Also played pitcher for baseball team.

PERSONAL: Single ... Resides in Eldorado Hills, Calif. ... Full name: Anthony Pudewell.



12 RICARD

QUARTERBACK


6-4 • 228 LBS. • TULANE • EXP. ROOKIE BORN DECEMBER 11, 1983 • DENHAM SPRINGS, LA. ACQ. ROOKIE FREE AGENT 2007

COLLEGE: Three-year starter at Tulane after transferring from LSU ... Finished career with 6,608 passing yards, completing 538 of 954 passes for 55 touchdowns and only 31 interceptions ... Tossed touchdown passes in 24 of 31 career games ... Ranked fifth in school history in passing yards, completions and attempts and fourth in touchdown passes ... Ranked second in school history with eight career 300-yard passing games ... Three-time Conference USA Offensive Player of the Week selection ... As a senior, completed 229 of 400 (.574) passes for 2,795 yards with 18 touchdowns and 10 interceptions ... Ranked 17th in the nation in passing yards ... Had 409 yards on 33 of 43 attempts vs. Army ... Started eight of 10 games as a junior, completing 166 of 323 (51.4) passes for 1,932 yards with 16 touchdowns and 12 interceptions ... Had streak of nine consecutive games

with a touchdown pass ... Earned starting role as a sophomore and finished with 1,881 yards (143-231) with 21 touchdowns and only nine interceptions ... Ranked 11th in the country with a 152.41 passing efficiency ... Selected as Louisiana Newcomer of the Year by the Louisiana Sportswriters Association ... Sat out the 2003 season after transferring from LSU ... Majored in organizational information technology.

HIGH SCHOOL: Attended Amite (Denham Springs, La.) High ... Rated as the nation's fifth-best quarterback by Rivals.com and earned Parade All-America honors ... Threw for 2,421 yards and 23 touchdowns as a senior ... Was four-year letterwinner in basketball and lettered twice in track.

PERSONAL: Single ... Resides in New Orleans, La. ... Full name: Lester Ray Ricard, Jr.



35 D.D. RUNNING BACK

6-1 • 202 LBS. • SAM HOUSTON • EXP. ROOKIE BORN SEPTEMBER 9, 1983 • WILLIS, TEXAS ACQ. ROOKIE FREE AGENT 2007

COLLEGE: Three-year letterman for Sam Houston State after transferring from Kilgore Junior College (Texas)... Started career on defense before switching to running back as a senior ... Also served as sprinter for track team ... Led team as a senior with 1,328 rushing yards on 215 attempts with 15 touchdowns ... Added 22 receptions for 237 yards and one touchdown ... Posted six 100-yard rushing games including two games of 250-plus yards ... Gained career-high 278 yards and three touchdowns on 31 carries at Southeastern Louisiana ... Started five games as a junior linebacker and regis-

tered 45 tackles and nine tackles for loss ... Saw action as backup as a sophomore and finished with 13 tackles ... Played defensive back for Kilgore Junior College in 2003.

HIGH SCHOOL: Attended Willis (Texas) High ... All-District performer as a line-backer ... Also lettered in basketball and track.

PERSONAL: Single ... Resides in Willis, Texas ... Full name: D.D. Terry.







WIDE RECEIVER

6-1 • 210 LBS. • OKLAHOMA STATE • EXP. ROOKIE BORN JUNE 11, 1984 • OKLAHOMA CITY, OKLA. **ACQ. ROOKIE FREE AGENT 2007**

COLLEGE: One of the most prolific receivers in school history ... Career totals included 163 receptions for 2,751 vards and 20 touchdowns ... Played in 51 games with 44 starts ... Ranked third in school history for receptions and receiving yards ... Two-time All-Big 12 performer ... Ranked second on the team as a senior with 41 receptions for 647 yards (15.8 avg.) ... Registered six receptions for 95 yards and one touchdown in final home game against Oklahoma ... Started all 11 games as a junior and totaled 56 receptions for 879 yards and eight touchdowns ... Named second-team All-Big 12 ... Had 186 receiving yards on 10 receptions vs. Baylor, the fifth-most yards in school history ... Led the team as a sophomore with 33 receptions for 690 yards and six touchdowns ... As a freshman, earned starting role and recorded 31

receptions for 479 yards and one touchdown ... Played in three games in 2002 before receiving a medical redshirt following an injury ... Graduated with a degree in education.

HIGH SCHOOL: Attended Millwood (Oklahoma City, Ok.) High ... Named All-State as a senior by the Tulsa World as a receiver and also earned All-State as a defensive back by The Oklahoman ... Led team to a state championship as a senior. finishing with 52 receptions for 988 yards and 21 touchdowns.

PERSONAL: Single ... Lives in Oklahoma City, Ok. ...Brother, Rashaun, played at Oklahoma State and was a first round pick of San Francisco in 2004 ... Full name: D'Juan Woods.



AMUEL GUTEKUNST OFFENSIVE TACKLE

6-6 • 317 LBS. • NONE • EXP. FIRST-YEAR BORN MAY 20, 1984 • KARLSRUHE, GERMANY ACQ. FIRST-YEAR FREE AGENT 2007

PRO: Completed third season in NFL Europa with the Berlin Thunder after spending first two seasons with the Frankfurt Galaxy... Started all seven games played in and missed three games in 2007 with an ankle injury and has took reps at right offensive tackle for the Thunder in only seven games ... Vastly improved after spending the 2006 season with the Baltimore Ravens in the International Practice Squad program... Finished second season in NFL Europa having played for the Frankfurt Galaxy... Started one game for the Galaxy and was a significant member of the Galaxy's successful rushing attack in logging 92 reps in 2006 ... Originally assigned to the Galaxy at the conclusion of national player mini-camp in Tampa Bay, Florida, in

February, 2005. Player who spent his rookie campaign adjusting to the rigors of pro football under the watchful eve of Coach Whitey Jordan ... Worked in to a viable option at offensive tackle for the Galaxy in Year Two ... Devoted to improving strength and conditioning throughout the season.

COLLEGE: Began career with the Heiligenstein Crusaders, where he also coached the offensive line ... Most recently played with the Saarland Hurricanes in the German Football League.

PERSONAL: Aspires to coach football after he finishes playing ... Hobbies include snooker, cars, and weightlifting.



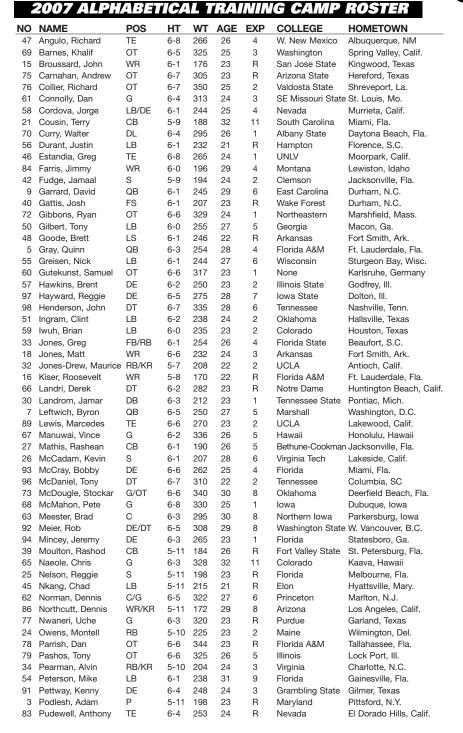












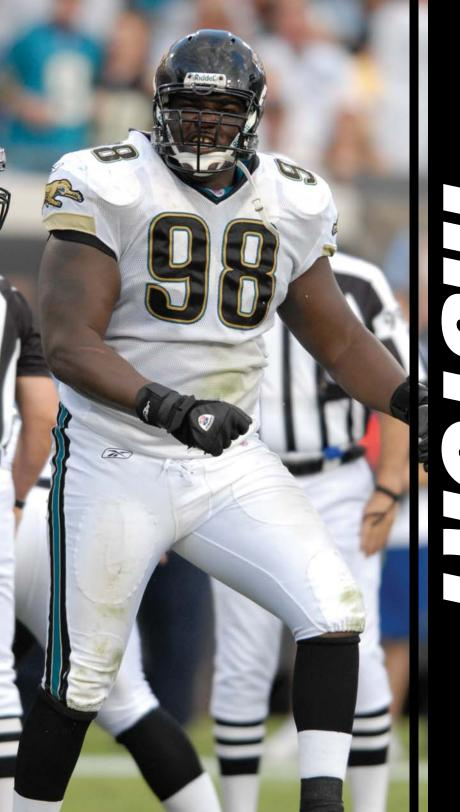


NO	NAME	POS	HT	WT	AGE	EXP	COLLEGE	HOMETOWN
12	Ricard, Lester	QB	6-4	228	23	R	Tulane	Denham Springs, La.
38	Roberson, Chris	CB	5-11	190	24	3	Eastern Michigan	Farmington Hills, Mich.
10	Scobee, Josh	PK	6-1	192	25	4	Louisiana Tech	Longview, Texas
43	Sensabaugh, Gerald	S	6-0	204	24	3	North Carolina	Kingsport, Tenn.
17	Sharon, Charles	WR	6-0	178	24	2	Bowling Green	Palatka, Fla.
49	Smith, Brian	DE	6-3	236	23	R	Missouri	Denton, Texas
52	Smith, Daryl	LB	6-2	245	25	4	Georgia Tech	Albany, Ga.
80	Smolko, Isaac	TE	6-5	260	24	1	Penn State	Youngstown, Ohio
41	Sorensen, Nick	S	6-3	205	28	7	Virginia Tech	Vienna, Va.
95	Spicer, Paul	DE	6-4	295	31	8	Saginaw Valley St.	Indianapolis, Ind.
31	Starks, Scott	CB	5-9	176	23	3	Wisconsin	St. Louis, Mo.
99	Stroud, Marcus	DT	6-6	310	29	7	Georgia	Barney, Ga.
28	Taylor, Fred	RB	6-1	228	31	10	Florida	Belle Glade, Fla.
35	Terry, D.D.	RB	6-1	202	23	R	Sam Houston	Willis, Texas
53	Thomas, Pat	LB	6-2	240	24	3	North Carolina St.	Miami, Fla.
37	Thornton, Bruce	CB	5-10	190	27	3	Georgia	Atlanta, Ga.
22	Toefield, LaBrandon	RB	5-11	235	26	5	Louisiana State	Independence, La.
81	Walker, Mike	WR	6-2	208	22	R	Central Florida	Orlando, Fla.
23	Webb, Dee	CB	5-11	196	22	2	Florida	Jacksonville, Fla.
85	Wiggins, Jermaine	TE	6-2	270	32	8	Georgia	Boston, Mass.
19	Wilford, Ernest	WR	6-4	218	28	4	Virginia Tech	Richmond, Va.
29	Williams, Brian	CB	5-11	202	27	6	North Carolina St.	High Point, N.C.
74	Williams, Maurice	OT	6-5	302	28	7	Michigan	Detroit, Mich.
11	Williams, Reggie	WR	6-4	212	24	4	Washington	Tacoma, Wash.
36	Wimbush, Derrick	RB/KR	6-1	226	26	3	Fort Valley State	Mauk, Ga.
14	Woods, D'Juan	WR	6-1	210	23	R	Oklahoma State	Oklahoma City, Okla.
87	Wrighster, George	TE	6-3	265	26	5	Oregon	Van Nuys, Calif.
90	Wyche, James	DE	6-5	275	25	2	Syracuse	Roosevelt, N.Y.
4	Yelk, Tony	Р	6-1	206	25	1	Iowa State	Madison, Wisc.
88	Zelenka, Joe	LS/TE	6-3	256	31	9	Wake Forest	Cleveland, Ohio

2007 NUMERICAL TRAINING CAMP ROSTER

NO	NAME	POS	NO	NAME	POS	NO	NAME	POS
3	Podlesh, Adam	P	37	Thornton, Bruce	CB	70	Curry, Walter	DL
4	Yelk, Tony	P	38	Roberson, Chris	СВ	72	Gibbons, Ryan	OT
5	Gray, Quinn	QB	39	Moulton, Rashod	CB	73	McDougle, Stockar	G/OT
7	Leftwich, Byron	QB	40	Gattis, Josh	FS	74	Williams, Maurice	OT
9	Garrard, David	QB	41	Sorensen, Nick	S	75	Carnahan, Andrew	OT
10	Scobee, Josh	PK	42	Fudge, Jamaal	S	76	Collier, Richard	OT
11	Williams, Reggie	WR	43	Sensabaugh, Gerald	is	77	Nwaneri, Uche	G
12	Ricard, Lester	QB	45	Nkang, Chad	LB	78	Parrish, Dan	OT
14	Woods, D'Juan	WR	46	Estandia, Greg	TE	79	Pashos, Tony	OT
15	Broussard, John	WR	47	Angulo, Richard	TE	80	Smolko, Isaac	TE
16	Kiser, Roosevelt	WR	48	Goode, Brett	LS	81	Walker, Mike	WR
17	Sharon, Charles	WR	49	Smith, Brian	DE	83	Pudewell, Anthony	TE
18	Jones, Matt	WR	50	Gilbert, Tony	LB	84	Farris, Jimmy	WR
19	Wilford, Ernest	WR	51	Ingram, Clint	LB	85	Wiggins, Jermaine	TE
21	Cousin, Terry	CB	52	Smith, Daryl	LB	86	Northcutt, Dennis	WR/KR
22	Toefield, LaBrandon		53	Thomas, Pat	LB	87	Wrighster, George	TE
23	Webb, Dee	CB	54	Peterson, Mike	LB	88	Zelenka. Joe	LS/TE
24	Owens, Montell	RB	55	Greisen, Nick	LB	89	Lewis. Marcedes	TE
25	Nelson, Reggie	S	56	Durant, Justin	LB	90	Wyche, James	DE
26	McCadam, Kevin	S	57	Hawkins, Brent	DE			
27	Mathis, Rashean	CB	58	Cordova, Jorge	LB/DE	91	Pettway, Kenny	DE
28	Taylor, Fred	RB	59	Iwuh, Brian	LB	92	Meier, Rob	DE/DT
29	Williams, Brian	CB	61	Connolly, Dan	G	93	McCray, Bobby	DE
30	Landrom, Jamar	DB	62	Norman, Dennis	C/G	94	Mincey, Jeremy	DE
31	Starks, Scott	CB	63	Meester, Brad	C	95	Spicer, Paul	DE
32	Jones-Drew, Maurice		65	Naeole, Chris	G	96	McDaniel, Tony	DT
33	Jones, Greg	FB/RB	66	Landri, Derek	DT	97	Hayward, Reggie	DE .
34	Pearman, Alvin	RB/KR	67	Manuwai, Vince	G	98	Henderson, John	DT
35	Terry, D.D.	RB	68	McMahon, Pete	G			
36	Wimbush, Derrick	RB/KR	69	Barnes, Khalif	OT	99	Stroud, Marcus	DT

















PRESEASON RESULTS

1995 (2-3)						
DATE July 29 Aug. 4 Aug. 10 Aug. 18 Aug. 25	Canton, Ohio Miami Detroit Jacksonville Jacksonville	Carolina 20, Jacksonville 14 Jacksonville 24, Miami 21 Detroit 19, Jacksonville 3 St. Louis 27, Jacksonville 10 Jacksonville 23, Denver 17	W-L W L L W	24,625 51,745 44,690 71,884 66,023		
		1996 (2-2)				
DATE Aug. 2 Aug. 9 Aug. 18 Aug. 23	Jacksonville St. Louis Jacksonville Denver	N.Y. Giants 24, Jacksonville 17 St. Louis 17, Jacksonville 10 Jacksonville 38, San Francisco 10 Jacksonville 31, Denver 24	W-L L W W	ATTENDANCE 67,675 55,626 67,858 57,665		
		1997 (4-0)				
Aug. 3 Aug. 9 Aug. 18 Aug. 22	Jacksonville E. Rutherford, N.J. San Francisco Jacksonville	Jacksonville 23, Carolina 9 Jacksonville 28, N.Y. Giants 16 Jacksonville 28, San Francisco 20 Jacksonville 26, Atlanta 17	W-L W W W	67,280 48,762 50,346 67,743		
		1998 (2-2)				
DATE Aug. 8 Aug. 14 Aug. 22 Aug. 27	SITE Charlotte, N.C. Jacksonville Kansas City Jacksonville	SCORE Carolina 30, Jacksonville 27 Jacksonville 24, N.Y. Giants 10 Kansas City 22, Jacksonville 21 Jacksonville 42, Dallas 20	W-L W L W	62,925 61,159 71,079 71,526		
		1999 (3-1)				
Aug. 13 Aug. 21 Aug. 26 Sept. 2	Jacksonville E. Rutherford, N.J. Jacksonville Irving, Texas	Jacksonville 35, Carolina 10 N.Y. Giants 27, Jacksonville 20 Jacksonville 31, Kansas City 6 Jacksonville 27, Dallas 6	W-L W L W	59,120 43,699 56,932 58,872		
		2000 (3-1)				
DATE Aug. 4 Aug. 11 Aug. 19 Aug. 24	Charlotte, N.C. Jacksonville Kansas City Jacksonville	Jacksonville 34, Carolina 14 Jacksonville 16, N.Y. Giants 13 Jacksonville 26, Kansas City 22 Atlanta 31, Jacksonville 20	W-L W W W L	72,949 62,370 75,120 55,946		
		2001 (2-2)				
DATE Aug. 10 Aug. 16 Aug. 23 Aug. 30	Jacksonville E. Rutherford, N.J. Jacksonville Dallas	Jacksonville 18, Carolina 16 N.Y. Giants 27, Jacksonville 5 Jacksonville 28, Kansas City 23 Dallas 27, Jacksonville 17	W-L W L W L	50,970 77,004 48,623 35,228		
		2002 (1-3)				
DATE Aug. 9 Aug. 16 Aug. 23 Aug. 29	Atlanta Jacksonville Champaign, III. Jacksonville	Atlanta 23, Jacksonville 13 Tampa Bay 20, Jacksonville 0 Jacksonville 24, Chicago 16 Dallas 28, Jacksonville 25	W-L L L W L	43,264 47,036 52,143 48,809		
		2003 (3-1)				
Aug. 9 Aug. 15 Aug. 23 Aug. 28	Minneapolis Jacksonville Tampa Bay Jacksonville	Jacksonville 16, Minnesota 14 Jacksonville 27, Miami 23 Tampa Bay 10, Jacksonville 6 Jacksonville 17, Washington 15	W-L W W L W	63,370 49,751 65,266 44,314		

		2004 (3-1)		
Aug. 14 Aug. 20 Aug. 27 Sept. 1	Miami Jacksonville Jacksonville New England	Miami 16, Jacksonville 5 Jacksonville 14, Tampa Bay 6 Jacksonville 9, Green Bay 7 Jacksonville 31, New England 0	W-L / W W W	67,978 50,021 50,846 68,756
		2005 (2-2)		
Aug. 13 Aug. 20 Aug. 25 Sept. 1	Jacksonville Tampa Bay Jacksonville Dallas	SCORE Jacksonville 27, Miami 17 Jacksonville 20, Tampa Bay 17 Atlanta 23, Jacksonville 7 Dallas 27, Jacksonville 20	W-L W W L L	64,072 64,089 60,596 54,522
		2006 (3-1)		
Aug. 12 Aug. 19 Aug. 26 Aug. 31	Miami Jacksonville Jacksonville Atlanta	SCORE Jacksonville 31, Miami 26 Carolina 17, Jacksonville 10 Jacksonville 29, Tampa Bay 18 Jacksonville 20, Atlanta 17	W-L W L W	67,979 64,073 63,161 70,616

JAGUARS RECORD VS. PRESEASON OPPONENTS

(All-time record 30-19)

OPPONENT	W	L	т	PCT.	PTS.	OPP.	LAST
Atlanta	2	3	0	.400	86	111	2006
Carolina	4	3	0	.571	161	116	2006
Chicago	1	0	0	1.000	24	16	2002
Dallas	2	3	0	.400	131	108	2005
Denver	2	0	0	1.000	54	41	1996
Detroit	0	1	0	.000	3	19	1995
Green Bay	1	0	0	1.000	9	7	2004
Kansas City	3	1	0	.750	106	73	2001
Miami	4	1	0	.800	114	103	2006
Minnesota	1	0	0	1.000	16	14	2003
New England	1	0	0	1.000	31	0	2004
New York Giants	3	3	0	.500	120	117	2001
St. Louis	0	2	0	.000	20	44	1996
San Francisco	2	0	0	1.000	66	30	1997
Tampa Bay	3	2	0	.600	69	71	2006
Washington	1	0	0	1.000	17	15	2003

REGULAR SEASON RESULTS

RECORD:	4-12	5TH IN AFC CENTRAL	н	EAD COACH: TOM COUGHLIN
Sept. 3	HOUSTON	3-10	L	73,000
Sept. 10	at Cincinnati	17-24	L	48,318
Sept. 17	at N.Y. Jets	10-27	L	49,970
Sept. 24	GREEN BAY	14-24	L	66,744
Oct. 1	at Houston	17-16	W	36,346
Oct. 8	PITTSBURGH	H 20-16	W	72,042
Oct. 15	CHICAGO	27-30	L	72,020
Oct. 22	at Cleveland	23-15	W	64,405
Oct. 29	at Pittsburgh	7-24	L	54,516
Nov. 12	SEATTLE	30-47	L	71,290
Nov. 19	at Tampa Bay	y 16-17	L	71,629
Nov. 26	CINCINNATI	13-17	L	68,249
Dec. 3	at Denver	23-31	L	72,231
Dec. 10	INDIANAPOL	JS 31-41	L	66,099
Dec. 17	at Detroit	0-44	L	70,204
Dec. 24	CLEVELAND	24-21	W	66,007

RECORD	: 9-7, 2-1 2ND IN A	FC CENTRAL	HEA	D COACH: T	OM COUGHLIN
Sept. 1	PITTSBURGH	24-9	W	70,210	
Sept. 8	HOUSTON	27-34	L	66,468	
Sept. 15	at Oakland	3-17	L	46,291	
Sept. 22	at New England (OT)	25-28	L	59,446	
Sept. 29	CAROLINA	24-14	W	71,537	
Oct. 6	at New Orleans	13-17	L	34,231	
Oct. 13	NEW YORK JETS	21-17	W	65,699	
Oct. 20	at St. Louis	14-17	Ļ	60,066	
Oct. 27	at Cincinnati	21-28	L	45,890	
Nov. 10	BALTIMORE et Ditteburgh	30-27	W	64,628	
Nov. 17 Nov. 24	at Pittsburgh	3-28 28-25	L W	58,879	
Dec. 1	at Baltimore (OT) CINCINNATI	30-27	W	57,384 57,408	
Dec. 1 Dec. 8	at Houston	23-17	W	20,196	
Dec. 0	SEATTLE	20-13	W	66,134	
Dec. 13	ATLANTA	19-17	W	71,449	
Dec. 28	at Buffalo	30-27	W	70,213	Wild-Card Playoff
Jan. 4	at Denver	30-27	W	75,678	Divisional Playoff
Jan. 12	at New England	6-20	Ľ	60,190	AFC Championship
		1997			
RECORD	: 11-5, 0-1 2ND IN A	FC CENTRAL		EAD COACH	H: TOM COUGHLIN
Aug. 31	at Baltimore	28-27	W	61,018	
Sept. 7	NEW YORK GIANTS	40-13	W	70,581	
Sept. 22	PITTSBURGH	30-21	W	73,016	
Sept. 28	at Washington	12-24	L	74,421	
Oct. 5	CINCINNATI	21-13	W	67,128	
Oct. 12	PHILADELPHIA	38-21	W	69,150	
Oct. 19	at Dallas	22-26	Ļ	64,464	
Oct. 26	at Pittsburgh (OT)	17-23	L	57,011	
Nov. 2	at Tennessee	30-24	W	27,208	
Nov. 9	KANSAS CITY	24-10		70,444	
Nov. 16 Nov. 23	TENNESSEE at Cincinnati	17-9 26-31	W L	70,070	
Nov. 23	BALTIMORE	29-27	W	55,158 62,712	
Dec. 7	NEW ENGLAND	20-26	L	63,712 73,446	
Dec. 14	at Buffalo	20-26	W	41,231	
Dec. 14 Dec. 21	at Oakland	20-14	W	40,032	
Dec. 27	at Denver	17-42	L	74,481	Wild-Card Playoff
		1998			
		FC CENTRAL	W HE		TOM COUGHLIN
Sept. 6	at Chicago	24-23		55,614	
Sept. 13	KANSAS CITY BALTIMORE	21-16	W	69,821	
Sept. 20 Sept. 27	at Tennessee	24-10 27-22	W	67,069 34,656	
Oct. 12	MIAMI	27-22 28-21	W		
Oct. 12	at Buffalo	26-21 16-17	L	74,051 77,635	
Oct. 16	at Denver	24-37	Ĺ	75,217	
Nov. 1	at Baltimore	45-19	W	68,915	
Nov. 8	CINCINNATI	24-11	W	67,040	
Nov. 15	TAMPA BAY	29-24	W	72,974	
	ot Dittoburgh	15 20	V V	50 124	

1996

Nov. 22

Nov. 29

Dec. 6

Dec. 13 Dec. 20

Dec. 28

Jan. 3 Jan. 10 at Pittsburgh

at Cincinnati

TENNESSEE

at Minnesota

PITTSBURGH

NEW ENGLAND

at New York Jets

DETROIT

15-30 34-17 37-22

13-16 10-50

21-3

25-10

24-34

L

W

W

L

L

W

W

L

59,124 55,432 70,717

65,657 64,363 74,143

71,139

Wild-Card Playoff

76,469 Divisional Playoff









		1999		
RECORD	: 14-2, 1-1 1ST IN	AFC CENTRAL	HE	AD COACH: TOM COUGHLIN
Sept. 12	SAN FRANCISCO	41-3	W	68,678
Sept. 19	at Carolina	22-20	W	64,261
Sept. 26 Oct. 3	TENNESSEE at Pittsburgh	19-20 17-3	L W	61,502 57,308
Oct. 11	at New York Jets	16-6	W	78,216
Oct. 17	CLEVELAND	24-7	W	62,047
Oct. 31 Nov. 7	at Cincinnati at Atlanta	41-10 30-7	W	49,138
Nov. 14	BALTIMORE	6-3	W	68,466 67,391
Nov. 21	NEW ORLEANS	41-23	W	69,772
Nov. 28	at Baltimore	30-23	W	68,428
Dec. 2 Dec. 13	PITTSBURGH DENVER	20-6 27-24	W	68,806 71,357
Dec. 19	at Cleveland	24-14	W	72,038
Dec. 26	at Tennessee	14-41	L	66,641
Jan. 2 Jan. 15	CINCINNATI MIAMI	24-7 62-7	W	70,532 75,173 Divisional Playoff
Jan. 23	TENNESSEE	14-33	L	75,173 Divisional Playoff 75,206 AFC Championship
		2000		
RECORD		AFC CENTRAL		AD COACH: TOM COUGHLIN
Sept. 3 Sept. 10	at Cleveland at Baltimore	27-7 36-39	W L	72,418 68,843
Sep. 17	CINCINNATI	13-0	W	45,653
Sept. 25	at Indianapolis	14-43	L	56,816
Oct. 1 Oct. 8	PITTSBURGH BALTIMORE	13-24 10-15	L L	64,351 65,194
Oct. 16	at Tennessee	13-27	Ĺ	68,498
Oct. 22	WASHINGTON	16-35	L	69,061
Oct. 29	at Dallas (OT) SEATTLE	23-17	W	63,554
Nov. 12 Nov. 19	at Pittsburgh	21-28 34-24	L W	68,063 50,925
Nov. 26	TENNESSEE	16-13	W	65,454
Dec. 3	CLEVELAND	48-0	W	51,262
Dec. 10 Dec. 17	ARIZONA at Cincinnati	44-10 14-17	W L	53,472 50,469
Dec. 23	at New York Giants	25-28	Ĺ	77,924
		2001		
RECORD	: 6-10 5TH IN A PITTSBURGH	AFC CENTRAL 21-3	W HE	AD COACH: TOM COUGHLIN
Sept. 9 Sept. 23	TENNESSEE	13-6	W	63,785 65,994
Sept. 30	CLEVELAND	14-23	Ĺ	57,875
Oct. 7	at Seattle	15-24	L	54,524
Oct. 18 Oct. 28	BUFFALO at Baltimore	10-13 17-18	L L	58,893 69,439
Nov. 4	at Tennessee	24-28	Ĺ	68,798
Nov. 11	CINCINNATI	30-13	W	57,161
Nov. 18 Nov. 25	at Pittsburgh BALTIMORE	7-20 21-24	L L	62,644 53,530
Dec. 3	GREEN BAY	21-24	Ĺ	66,908
Dec. 9	at Cincinnati	14-10	W	44,920
Dec. 16 Dec. 23	at Cleveland at Minnesota	15-10 33-3	W	72,818 64,150
Dec. 23 Dec. 30	KANSAS CITY	26-30	L	59,396
Jan. 6	at Chicago	13-33	Ĺ	66,944
		2002		
RECORD		AFC SOUTH		AD COACH: TOM COUGHLIN
Sept. 8 Sept. 15	INDIANAPOLIS at Kansas City	25-28 23-16	L W	56,595 77,934
Sept. 29	NEW YORK JETS	28-3	W	55,670
Oct. 6	PHILADELPHIA	28-25	W	65,005
Oct. 13 Oct. 20	at Tennessee at Baltimore	14-23 10-17	L L	68,804 69,173
JUL. 20	at Duttimore	10-17	_	55,175

Oct. 27

Nov. 3

HOUSTON

Nov. 10 WASHINGTON

at New York Giants

Sept. 7 at Carolina 23-24 L 72,134 Sept. 21 at Indianapolis 13-23 L 55,770 Sept. 28 at Houston 20-24 L 70,041 Oct. 5 SAN DIEGO 27-21 W 48,954 Oct. 12 MIAMI 10-24 L 66,437 Oct. 26 TENNESSEE 17-30 L 55,918 Nov. 2 at Battimore 17-24 L 69,486 Nov. 9. INDIANAPOLIS 28-23 W 45,037 Nov. 16 at Tennessee 3-10 L 68,809 Nov. 23 at New York Jets 10-13 L 77,614 Nov. 30 TAMPA BAY 17-10 W 60,543 Dec. 7 HOUSTON 27-0 W 43,363 Dec. 14 at New England 13-27 L 68,436 Dec. 21 At Mem England 13-20 L 70,266 2004 RECORD: 12 at	
Sept. 14 BUFFALO	- RIO
Sept. 14 BUFFALO	- RIO
Sept. 14 BUFFALO 17-38 L 58,613 Sept. 28 at Holanapolis 13-23 L 55,770 Sept. 28 at Houston 20-24 L 70,041 Oct. 5 SAN DIEGO 27-21 W 48,954 Oct. 26 TENNESSEE 17-30 L 55,918 Nov. 2 IMDIANAPOLIS 28-23 W 45,037 Nov. 16 at Tennessee 3-10 L 68,809 Nov. 23 at New York Jets 10-13 L 77,614 Nov. 30 TAMPA BAY 17-10 W 60,543 Dec. 14 at New Figland 13-27 L 68,436 Dec. 21 at New ORLEANS 20-19 W 49,207 Dec. 28 at Atlanta 13-27 L 68,436 Dec. 21 at Suffalo 13-10 W 72,389 Sept. 12 at Buffalo 13-10 W 72,389 Sept. 12 at Emerssee 15-12	- RIC
Sept. 14 BUFFALO 17-38 L 58,613 Sept. 28 at Indianapolis 13-23 L 55,770 Sept. 28 at Houston 20-24 L 70,041 Oct. 5 SAN DIEGO 27-21 W 48,954 Oct. 26 TENNESSEE 17-30 L 55,918 Nov. 2 INDIANAPOLIS 28-23 W 45,037 Nov. 16 at Tennessee 3-10 L 68,809 Nov. 23 at New York Jets 10-13 L 77,614 Nov. 30 TAMPA BAY 17-10 W 60,543 Dec. 14 at New Fingland 13-27 L 68,436 Dec. 21 at New ORLEANS 20-19 W 49,207 Dec. 28 at Atlanta 14-21 L 70,266 Cept. 26 at Tennessee 15-12 W 69,127 Sept. 19 at General Sept. 26 W 69,127 C 389 Cept. 26	_ RIC
Sept. 14 BUFFALO 17-38 L 58,613 Sept. 28 at Indianapolis 13-23 L 55,770 Sept. 28 at Houston 20-24 L 70,041 Oct. 5 SAN DIEGO 27-21 W 48,954 Oct. 12 MIAMI 10-24 L 66,437 Oct. 26 TENNESSEE 17-30 L 55,918 Nov. 2 at Baltimore 17-24 L 69,486 Nov. 9 INDIANAPOLIS 28-23 W 45,037 Nov. 16 at Tennessee 3-10 L 68,809 Nov. 23 TAMPA BAY 17-10 W 60,543 Dec. 14 at New York Jets 10-13 L 77,614 Nov.30 TAMPA BAY 17-10 W 60,543 Dec. 17 HOUSTON 27-0 W 43,363 Dec.21 Mec.21 L 70,266 Expt. 12 at Buffalo 13-27 L 68,436 Dec.21 De	L RIO
Sept. 14 BUFFALO	- RIG
Sept. 14 BUFFALO 17-38 L 58,613 Sept. 28 at Indianapolis 13-23 L 55,770 Sept. 28 at Houston 20-24 L 70,041 Oct. 5 SAN DIEGO 27-21 W 48,954 Oct. 12 MIAMI 10-24 L 66,437 Oct. 26 TENNESSEE 17-30 L 55,918 Nov. 2 at Baltimore 17-24 L 69,486 Nov. 9 INDIANAPOLIS 28-23 W 45,037 Nov. 16 at Tennessee 3-10 L 68,809 Nov. 23 at New York Jets 10-13 L 77,614 Nov. Nov. 30 TAMPA BAY 17-10 W 60,543 Oec. 7 HOUSTON 27-0 W 43,363 Dec. 27 HOUSTON 27-0 W 43,363 Oec. 27 L 68,436 Dec. 28 at Atlanta 14-21 L 70,266 Towastastast	_ RIO
Sept. 14 BUFFALO	- RIG
Sept. 14 BUFFALO	_ RI
Sept. 14 BUFFALO 17-38 L 58,613 Sept. 28 at Indianapolis 13-23 L 55,770 Sept. 28 at Houston 20-24 L 70,041 Oct. 5 SAN DIEGO 27-21 W 48,954 Oct. 12 MIAMI 10-24 L 66,437 Oct. 26 TENNESSEE 17-30 L 55,918 Nov. 2 at Baltimore 17-24 L 69,486 Nov. 9 INDIANAPOLIS 28-23 W 45,037 Nov. 16 at Tennessee 3-10 L 68,809 Nov. 23 at New York Jets 10-13 L 77,614 Nov. 30 TAMPA BAY 17-10 W 60,543 Dec. 7 HOUSTON 27-0 W 43,363 Dec. 14 at New England 13-27 L 68,436 Dec. 21 NEW ORLEANS 20-19 W 49,207 Dec. 22 12 at Buffalo 13-10	- RI
Sept. 14 BUFFALO	. Rio
Sept. 14 BUFFALO	. RI
Sept. 14 BUFFALO 17-38 L 58,613 Sept. 21 at Indianapolis 13-23 L 55,770 Sept. 28 at Houston 20-24 L 70,041 Oct. 25 SAN DIEGO 27-21 W 48,954 Oct. 12 MIAMI 10-24 L 66,437 Oct. 26 TENNESSEE 17-30 L 55,918 Nov. 26 at Baltimore 17-24 L 69,486 Nov. 9 INDIANAPOLIS 28-23 W 45,037 Nov. 16 at Tennessee 3-10 L 68,809 Nov. 23 at New York Jets 10-13 L 77,614 Nov. 30 TAMPA BAY 17-10 W 60,543 Dec. 7 HOUSTON 27-0 W 43,363 Dec. 21 NEW ORLEANS 20-19 W 49,207 Dec. 28 at Atlanta 14-21 L 70,266 **PRECORD: 9-7 **2ND IN AFC SOUTH** **PRECORD: 12-80 **10-10 **	- RI
Sept. 14 BUFFALO 17-38 L 58,613 Sept. 21 at Indianapolis 13-23 L 55,770 Sept. 28 at Houston 20-24 L 70,041 Oct. 5 SAN DIEGO 27-21 W 48,954 Oct. 12 MIAMI 10-24 L 66,437 Oct. 26 TENNESSEE 17-30 L 55,918 Nov. 2 at Baltimore 17-24 L 69,486 Nov. 9 INDIANAPOLIS 28-23 W 45,037 Nov. 16 at Tennessee 3-10 L 68,809 Nov. 23 at New York Jets 10-13 L 77,614 Nov. 30 TAMPA BAY 17-10 W 60,543 Dec. 7 HOUSTON 27-0 W 43,363 Dec. 14 at New England 13-27 L 68,436 Dec. 28 at Atlanta 14-21 L 70,266 **PRECORD: 9-7 **2ND IN AFC SOUTH** **PRECORD: 9-7 **2ND IN AFC SOUTH** **PRECORD: 9-7 **2ND	D
Sept. 14 BUFFALO 17-38 L 58,613 Sept. 21 at Indianapolis 13-23 L 55,770 Sept. 28 at Houston 20-24 L 70,041 Oct. 5 SAN DIEGO 27-21 W 48,954 Oct. 12 MIAMI 10-24 L 66,437 Oct. 26 TENNESSEE 17-30 L 55,918 Nov. 2 at Baltimore 17-24 L 69,486 Nov. 9 INDIANAPOLIS 28-23 W 45,037 Nov. 16 at Tennessee 3-10 L 68,809 Nov. 23 at New York Jets 10-13 L 77,614 Nov. 30 TAMPA BAY 17-10 W 60,543 Dec. 7 HOUSTON 27-0 W 43,363 Dec. 21 At New England 13-27 L 68,436 Dec. 28 at Atlanta 14-21 L 70,266 Expt. 26 at Buffalo 13-10 <t< td=""><td></td></t<>	
Sept. 14 BUFFALO 17-38 L 58,613 Sept. 21 at Indianapolis 13-23 L 55,770 Sept. 28 at Houston 20-24 L 70,041 Oct. 5 SAN DIEGO 27-21 W 48,954 Oct. 12 MIAMI 10-24 L 66,437 Oct. 26 TENNESSEE 17-30 L 55,918 Nov. 2 at Baltimore 17-24 L 69,486 Nov. 9 INDIANAPOLIS 28-23 W 45,037 Nov. 16 at Tennessee 3-10 L 68,809 Nov. 23 at New York Jets 10-13 L 77,614 Nov. 30 TAMPA BAY 17-10 W 60,543 Dec. 7 HOUSTON 27-0 W 43,363 Dec. 21 At New England 13-27 L 68,436 Dec. 28 at Atlanta 14-21 L 70,266 2004 RECORD: 9-7	
Sept. 14 BUFFALO 17-38 L 58,613 Sept. 21 at Indianapolis 13-23 L 55,770 Sept. 28 at Houston 20-24 L 70,041 Oct. 5 SAN DIEGO 27-21 W 48,954 Oct. 12 MIAMI 10-24 L 66,437 Oct. 26 TENNESSEE 17-30 L 55,918 Nov. 2 at Baltimore 17-24 L 69,486 Nov. 9 INDIANAPOLIS 28-23 W 45,037 Nov. 16 at Tennessee 3-10 L 68,809 Nov. 23 at New York Jets 10-13 L 77,614 Nov. 30 TAMPA BAY 17-10 W 60,543 Dec. 7 HOUSTON 27-0 W 43,363 Dec. 21 NEW ORLEANS 20-19 W 49,207 Dec. 28 at Atlanta 14-21 L 70,266 **PROOFD: 9-7 **Sept. 19 2ND IN AFC SOUTH HEAD COACH: JACK DEL <td></td>	
Sept. 14 BUFFALO 17-38 L 58,613 Sept. 21 at Indianapolis 13-23 L 55,770 Sept. 28 at Houston 20-24 L 70,041 Oct. 5 SAN DIEGO 27-21 W 48,954 Oct. 12 MIAMI 10-24 L 66,437 Oct. 26 TENNESSEE 17-30 L 55,918 Nov. 2 at Baltimore 17-24 L 69,486 Nov. 90 INDIANAPOLIS 28-23 W 45,037 Nov. 16 at Tennessee 3-10 L 68,809 Nov. 23 at New York Jets 10-13 L 77,614 Nov. 30 TAMPA BAY 17-10 W 60,543 Dec. 7 HOUSTON 27-0 W 43,363 Dec. 14 at New England 13-27 L 68,436 Dec. 21 NEW ORLEANS 20-19 W 49,207 Dec. 28 at Atlanta 14-21 L	
Sept. 14 BUFFALO 17-38 L 58,613 Sept. 21 at Indianapolis 13-23 L 55,770 Sept. 28 at Houston 20-24 L 70,041 Oct. 5 SAN DIEGO 27-21 W 48,954 Oct. 12 MIAMI 10-24 L 66,437 Oct. 26 TENNESSEE 17-30 L 55,918 Nov. 2 at Baltimore 17-24 L 69,486 Nov. 9 INDIANAPOLIS 28-23 W 45,037 Nov. 16 at Tennessee 3-10 L 68,809 Nov. 23 at New York Jets 10-13 L 77,614 Nov. 30 TAMPA BAY 17-10 W 60,543 Dec. 7 HOUSTON 27-0 W 43,363 Dec. 14 at New England 13-27 L 68,436 Dec. 28 at Atlanta 14-21 L 70,266 2004 RECORD: 9-7	
Sept. 14 BUFFALO 17-38 L 58,613 Sept. 21 at Indianapolis 13-23 L 55,770 Sept. 28 at Houston 20-24 L 70,041 Oct. 5 SAN DIEGO 27-21 W 48,954 Oct. 12 MIAMI 10-24 L 66,437 Oct. 26 TENNESSEE 17-30 L 55,918 Nov. 2 at Baltimore 17-24 L 69,486 Nov. 9 INDIANAPOLIS 28-23 W 45,037 Nov. 16 at Tennessee 3-10 L 68,809 Nov. 23 at New York Jets 10-13 L 77,614 Nov. 30 TAMPA BAY 17-10 W 60,543 Dec. 7 HOUSTON 27-0 W 43,363 Dec. 21 NEW ORLEANS 20-19 W 49,207 Dec. 28 at Atlanta 14-21 L 70,266 2004 RECORD: 9-7	
Sept. 14 BUFFALO 17-38 L 58,613 Sept. 21 at Indianapolis 13-23 L 55,770 Sept. 28 at Houston 20-24 L 70,041 Oct. 5 SAN DIEGO 27-21 W 48,954 Oct. 12 MIAMI 10-24 L 66,437 Oct. 26 TENNESSEE 17-30 L 55,918 Nov. 2 at Baltimore 17-24 L 69,486 Nov. 90 INDIANAPOLIS 28-23 W 45,037 Nov. 16 at Tennessee 3-10 L 68,809 Nov. 23 at New York Jets 10-13 L 77,614 Nov. 30 TAMPA BAY 17-10 W 60,543 Dec. 7 HOUSTON 27-0 W 43,363 Dec. 21 At New England 13-27 L 68,436 Dec. 21 NEW ORLEANS 20-19 W 49,207 Dec. 28 at Atlanta 14-21 L	
Sept. 14 BUFFALO 17-38 L 58,613 Sept. 21 at Indianapolis 13-23 L 55,770 Sept. 28 at Houston 20-24 L 70,041 Oct. 5 SAN DIEGO 27-21 W 48,954 Oct. 12 MIAMI 10-24 L 66,437 Oct. 26 TENNESSEE 17-30 L 55,918 Nov. 2 at Baltimore 17-24 L 69,486 Nov. 9 INDIANAPOLIS 28-23 W 45,037 Nov. 16 at Tennessee 3-10 L 68,809 Nov. 23 at New York Jets 10-13 L 77,614 Nov. 30 TAMPA BAY 17-10 W 60,543 Dec. 7 HOUSTON 27-0 W 43,363 Dec. 14 at New England 13-27 L 68,436 Dec. 28 at Atlanta 14-21 L 70,266 2004 RECORD: 9-7	
Sept. 14 BUFFALO 17-38 L 58,613 Sept. 21 at Indianapolis 13-23 L 55,770 Sept. 28 at Houston 20-24 L 70,041 Oct. 5 SAN DIEGO 27-21 W 48,954 Oct. 12 MIAMI 10-24 L 66,437 Oct. 26 TENNESSEE 17-30 L 55,918 Nov. 2 at Baltimore 17-24 L 69,486 Nov. 9 INDIANAPOLIS 28-23 W 45,037 Nov. 16 at Tennessee 3-10 L 68,809 Nov. 23 at New York Jets 10-13 L 77,614 Nov. 30 TAMPA BAY 17-10 W 60,543 Dec. 7 HOUSTON 27-0 W 43,363 Dec. 14 at New England 13-27 L 68,436 Dec. 28 at Atlanta 14-21 L 70,266 2004 RECORD: 9-7	
Sept. 14 BUFFALO 17-38 L 58,613 Sept. 21 at Indianapolis 13-23 L 55,770 Sept. 28 at Houston 20-24 L 70,041 Oct. 5 SAN DIEGO 27-21 W 48,954 Oct. 12 MIAMI 10-24 L 66,437 Oct. 26 TENNESSEE 17-30 L 55,918 Nov. 2 at Baltimore 17-24 L 69,486 Nov. 90 INDIANAPOLIS 28-23 W 45,037 Nov. 16 at Tennessee 3-10 L 68,809 Nov. 23 at New York Jets 10-13 L 77,614 Nov. 30 TAMPA BAY 17-10 W 60,543 Dec. 7 HOUSTON 27-0 W 43,363 Dec. 21 NEW ORLEANS 20-19 W 49,207 Dec. 28 at Atlanta 14-21 L 70,266 **PROORD: 9-7 **Sept. 19 2ND IN AFC SOUTH HEAD COACH: JACK DEL <td></td>	
Sept. 14 BUFFALO 17-38 L 58,613 Sept. 21 at Indianapolis 13-23 L 55,770 Sept. 28 at Houston 20-24 L 70,041 Oct. 5 SAN DIEGO 27-21 W 48,954 Oct. 12 MIAMI 10-24 L 66,437 Oct. 26 TENNESSEE 17-30 L 55,918 Nov. 2 at Baltimore 17-24 L 69,486 Nov. 9. INDIANAPOLIS 28-23 W 45,037 Nov. 16 at Tennessee 3-10 L 68,809 Nov. 23 at New York Jets 10-13 L 77,614 Nov. 30 TAMPA BAY 17-10 W 60,543 Dec. 7 HOUSTON 27-0 W 43,363 Dec. 21 At New England 13-27 L 68,436 Dec. 28 at Atlanta 14-21 L 70,266 **RECORD: 9-7 **2ND IN AFC SOUTH** **BUFFALLONS** **PROVED SOUTH** **PROVED SOUTH** **PROVED	
Sept. 14 BUFFALO 17-38 L 58,613 Sept. 21 at Indianapolis 13-23 L 55,770 Sept. 28 at Houston 20-24 L 70,041 Oct. 5 SAN DIEGO 27-21 W 48,954 Oct. 12 MIAMI 10-24 L 66,437 Oct. 26 TENNESSEE 17-30 L 55,918 Nov. 2 at Baltimore 17-24 L 69,486 Nov. 9 INDIANAPOLIS 28-23 W 45,037 Nov. 16 at Tennessee 3-10 L 68,809 Nov. 23 at New York Jets 10-13 L 77,614 Nov. 30 TAMPA BAY 17-10 W 60,543 Dec. 7 HOUSTON 27-0 W 43,363 Dec. 21 at New England 13-27 L 68,436 Dec. 21 NEW ORLEANS 20-19 W 49,207 Dec. 28 at Atlanta 14-21 L	
Sept. 14 BUFFALO 17-38 L 58,613 Sept. 21 at Indianapolis 13-23 L 55,770 Sept. 28 at Houston 20-24 L 70,041 Oct. 5 SAN DIEGO 27-21 W 48,954 Oct. 12 MIAMI 10-24 L 66,437 Oct. 26 TENNESSEE 17-30 L 55,918 Nov. 2 at Baltimore 17-24 L 69,486 Nov. 9 INDIANAPOLIS 28-23 W 45,037 Nov. 16 at Tennessee 3-10 L 68,809 Nov. 23 at New York Jets 10-13 L 77,614 Nov. 30 TAMPA BAY 17-10 W 60,543 Dec. 7 HOUSTON 27-0 W 43,363 Dec. 14 at New Bengland 13-27 L 68,436 Dec. 28 at Atlanta 14-21 L 70,266 **RECORD: 9-7 2ND IN AFC SOUTH **HEAD COACH: JACK DEL* **PRODICT: 10-10-10-10-10-10-10-10-10-1	
Sept. 14 BUFFALO 17-38 L 58,613 Sept. 21 at Indianapolis 13-23 L 55,770 Sept. 28 at Houston 20-24 L 70,041 Oct. 5 SAN DIEGO 27-21 W 48,954 Oct. 12 MIAMI 10-24 L 66,437 Oct. 26 TENNESSEE 17-30 L 55,918 Nov. 2 at Baltimore 17-24 L 69,486 Nov. 9. INDIANAPOLIS 28-23 W 45,037 Nov. 16 at Tennessee 3-10 L 68,809 Nov. 23 at New York Jets 10-13 L 77,614 Nov. 30 TAMPA BAY 17-10 W 60,543 Dec. 7 HOUSTON 27-0 W 43,363 Dec. 21 at New England 13-27 L 68,436 Dec. 21 NEW ORLEANS 20-19 W 49,207 Dec. 28 at Atlanta 14-21 L	
Sept. 14 BUFFALO 17-38 L 58,613 Sept. 21 at Indianapolis 13-23 L 55,770 Sept. 28 at Houston 20-24 L 70,041 Oct. 5 SAN DIEGO 27-21 W 48,954 Oct. 12 MIAMI 10-24 L 66,437 Oct. 26 TENNESSEE 17-30 L 55,918 Nov. 2 at Baltimore 17-24 L 69,486 Nov. 9 INDIANAPOLIS 28-23 W 45,037 Nov. 16 at Tennessee 3-10 L 68,809 Nov. 23 at New York Jets 10-13 L 77,614 Nov. 30 TAMPA BAY 17-10 W 60,543 Dec. 7 HOUSTON 27-0 W 43,363 Dec. 14 at New England 13-27 L 68,436 Dec. 21 NEW ORLEANS 20-19 W 49,207 Dec. 28 at Atlanta 14-21 L	- 11
Sept. 14 BUFFALO 17-38 L 58,613 Sept. 21 at Indianapolis 13-23 L 55,770 Sept. 28 at Houston 20-24 L 70,041 Oct. 5 SAN DIEGO 27-21 W 48,954 Oct. 12 MIAMI 10-24 L 66,437 Oct. 26 TENNESSEE 17-30 L 55,918 Nov. 2 at Baltimore 17-24 L 69,486 Nov. 90 INDIANAPOLIS 28-23 W 45,037 Nov. 16 at Tennessee 3-10 L 68,809 Nov. 23 at New York Jets 10-13 L 77,614 Nov. 30 TAMPA BAY 17-10 W 60,543 Dec. 7 HOUSTON 27-0 W 43,363 Dec. 14 at New England 13-27 L 68,436 Dec. 21 NEW ORLEANS 20-19 W 49,207 Dec. 28 at Atlanta 14-21 L	RI
Sept. 14 BUFFALO 17-38 L 58,613 Sept. 21 at Indianapolis 13-23 L 55,770 Sept. 28 at Houston 20-24 L 70,041 Oct. 5 SAN DIEGO 27-21 W 48,954 Oct. 12 MIAMI 10-24 L 66,437 Oct. 26 TENNESSEE 17-30 L 55,918 Nov. 2 at Baltimore 17-24 L 69,486 Nov. 9 INDIANAPOLIS 28-23 W 45,037 Nov. 16 at Tennessee 3-10 L 68,809 Nov. 23 at New York Jets 10-13 L 77,614 Nov. 30 TAMPA BAY 17-10 W 60,543 Dec. 7 HOUSTON 27-0 W 43,363 Dec. 14 at New England 13-27 L 68,436 Dec. 21 NEW ORLEANS 20-19 W 49,207	
Sept. 14 BUFFALO 17-38 L 58,613 Sept. 21 at Indianapolis 13-23 L 55,770 Sept. 28 at Houston 20-24 L 70,041 Oct. 5 SAN DIEGO 27-21 W 48,954 Oct. 12 MIAMI 10-24 L 66,437 Oct. 26 TENNESSEE 17-30 L 55,918 Nov. 2 at Baltimore 17-24 L 69,486 Nov. 9 INDIANAPOLIS 28-23 W 45,037 Nov. 16 at Tennessee 3-10 L 68,809 Nov. 23 at New York Jets 10-13 L 77,614 Nov. 30 TAMPA BAY 17-10 W 60,543 Dec. 7 HOUSTON 27-0 W 43,363 Dec. 14 at New England 13-27 L 68,436	
Sept. 14 BUFFALO 17-38 L 58,613 Sept. 21 at Indianapolis 13-23 L 55,770 Sept. 28 at Houston 20-24 L 70,041 Oct. 5 SAN DIEGO 27-21 W 48,954 Oct. 12 MIAMI 10-24 L 66,437 Oct. 26 TENNESSEE 17-30 L 55,918 Nov. 2 at Baltimore 17-24 L 69,486 Nov. 9 INDIANAPOLIS 28-23 W 45,037 Nov. 16 at Tennessee 3-10 L 68,809 Nov. 23 at New York Jets 10-13 L 77,614 Nov. 30 TAMPA BAY 17-10 W 60,543 Dec. 7 HOUSTON 27-0 W 43,363	
Sept. 14 BUFFALO 17-38 L 58,613 Sept. 21 at Indianapolis 13-23 L 55,770 Sept. 28 at Houston 20-24 L 70,041 Oct. 5 SAN DIEGO 27-21 W 48,954 Oct. 12 MIAMI 10-24 L 66,437 Oct. 26 TENNESSEE 17-30 L 55,918 Nov. 2 at Baltimore 17-24 L 69,486 Nov. 9 INDIANAPOLIS 28-23 W 45,037 Nov. 16 at Tennessee 3-10 L 68,809 Nov. 23 at New York Jets 10-13 L 77,614 Nov. 30 TAMPA BAY 17-10 W 60,543	
Sept. 14 BUFFALO 17-38 L 58,613 Sept. 21 at Indianapolis 13-23 L 55,770 Sept. 28 at Houston 20-24 L 70,041 Oct. 5 SAN DIEGO 27-21 W 48,954 Oct. 12 MIAMI 10-24 L 66,437 Oct. 26 TENNESSEE 17-30 L 55,918 Nov. 2 at Baltimore 17-24 L 69,486 Nov. 9 INDIANAPOLIS 28-23 W 45,037 Nov. 16 at Tennessee 3-10 L 68,809 Nov. 23 at New York Jets 10-13 L 77,614	
Sept. 14 BUFFALO 17-38 L 58,613 Sept. 21 at Indianapolis 13-23 L 55,770 Sept. 28 at Houston 20-24 L 70,041 Oct. 5 SAN DIEGO 27-21 W 48,954 Oct. 12 MIAMI 10-24 L 66,437 Oct. 26 TENNESSEE 17-30 L 55,918 Nov. 2 at Baltimore 17-24 L 69,486 Nov. 9 INDIANAPOLIS 28-23 W 45,037	
Sept. 14 BUFFALO 17-38 L 58,613 Sept. 21 at Indianapolis 13-23 L 55,770 Sept. 28 at Houston 20-24 L 70,041 Oct. 5 SAN DIEGO 27-21 W 48,954 Oct. 12 MIAMI 10-24 L 66,437 Oct. 26 TENNESSEE 17-30 L 55,918 Nov. 2 at Baltimore 17-24 L 69,486	
Sept. 14 BUFFALO 17-38 L 58,613 Sept. 21 at Indianapolis 13-23 L 55,770 Sept. 28 at Houston 20-24 L 70,041 Oct. 5 SAN DIEGO 27-21 W 48,954 Oct. 12 MIAMI 10-24 L 66,437 Oct. 26 TENNESSEE 17-30 L 55,918	
Sept. 14 BUFFALO 17-38 L 58,613 Sept. 21 at Indianapolis 13-23 L 55,770 Sept. 28 at Houston 20-24 L 70,041 Oct. 5 SAN DIEGO 27-21 W 48,954 Oct. 12 MIAMI 10-24 L 66,437	
Sept. 14 BUFFALO 17-38 L 58,613 Sept. 21 at Indianapolis 13-23 L 55,770 Sept. 28 at Houston 20-24 L 70,041	
Sept. 14 BUFFALO 17-38 L 58,613 Sept. 21 at Indianapolis 13-23 L 55,770	
Sept. 14 BUFFALO 17-38 L 58,613	
RECORD: 5-11 3RD IN AFC SOUTH HEAD COACH: JACK DEL	L RI
2003	
Dec. 29 at Indianapolis 13-20 L 56,755	
Dec. 15 at Cincinnati 29-15 W 42,092 Dec. 22 TENNESSEE 10-28 L 51,033	
Dec. 8 CLEVELAND 20-21 L 46,267 Dec. 15 at Cincinnati 29-15 W 42.092	
Dec. 1 PITTSBURGH 23-25 L 55,260	
Nov. 24 at Dallas 19-21 L 62,204	
Nov. 10 WASHINGTON 26-7 W 66,665 Nov. 17 at Houston 24-21 W 69,711	

19-21 17-24

26-7

L

W

53,721 78,337

66,665

2006

RECORD	: 8-8 3RD IN	AFC SOUTH		HEAD COACH: JACK DEL RIO
Sept. 10	DALLAS	24-17	W	67,164
Sept. 18	PITTSBURGH	9-0	W	67,164
Sept. 24	at Indianapolis	14-21	L	57,041
Oct. 1	at Washington (OT)	30-36	L	89,450
Oct. 8	NEW YORK JETS	41-0	W	66,604
Oct. 22	at Houston	7-27	L	70,035
Oct. 29	at Philadelphia	13-6	W	69,249
Nov. 5	TENNESSĖE	37-7	W	66,524
Nov. 12	HOUSTON	10-13	L	65,918
Nov. 20	NEW YORK GIANTS	26-10	W	67,164
Nov. 26	at Buffalo	24-27	L	63,608
Dec. 3	at Miami	24-10	W	73,160
Dec. 10	INDIANAPOLIS	44-17	W	67,164
Dec. 17	at Tennessee	17-24	L	69,143
Dec. 24	NEW ENGLAND	21-24	L	67,164
Dec. 31	at Kansas City	30-35	L	77,500
	-			

TEAM-BY-TEAM SERIES HISTORY

JAGI	JARS	2	ΔRI	70	NΔ	n
UNU	ノヘニハン	۷,	$\Delta 1 11$		110	v

2000 — at Jacksonville 44, Arizona 10 2005 — Jacksonville 24, at Arizona 17

JAGUARS 2, ATLANTA 1

1996 — at Jacksonville 19, Atlanta 17 1999 — Jacksonville 30, at Atlanta 7 2003 — at Atlanta 21, Jacksonville 14

JAGUARS 9, BALTIMORE 6

1996 — at Jacksonville 30, Baltimore 27 Jacksonville 28, at Baltimore 25 (OT)

1997 — Jacksonville 28, at Baltimore 27 at Jacksonville 29, Baltimore 27

1998 — at Jacksonville 24, Baltimore 10 Jacksonville 45, at Baltimore 19

1999 — at Jacksonville 6, Baltimore 3 Jacksonville 30, at Baltimore 23

2000 — at Baltimore 39, Jacksonville 36
Baltimore 15, at Jacksonville 10

2001 — at Baltimore 18, Jacksonville 17

Baltimore 24, at Jacksonville 21 2002 — at Baltimore 17, Jacksonville 10

2002 — at Baltimore 17, Jacksonville 10 2003 — at Baltimore 24, Jacksonville 17

2005 — at Jacksonville 30, Baltimore 3

BUFFALO 4, JAGUARS 2

1997 — Jacksonville 20, at Buffalo 14 1998 — at Buffalo 17, Jacksonville 16 2001 — Buffalo 13, at Jacksonville 10 2003 — Buffalo 38, at Jacksonville 17 2004 — Jacksonville 13, at Buffalo 10 2006 — at Buffalo 27, Jacksonville 24

JAGUARS 2, CAROLINA 1

1996 — at Jacksonville 24, Carolina 14 1999 — Jacksonville 22, at Carolina 20 2003 — at Carolina 24, Jacksonville 23

JAGUARS 2, CHICAGO 2

1995 — Chicago 30, at Jacksonville 27 1998 — Jacksonville 24, at Chicago 23 2001 — at Chicago 33, Jacksonville 13 2004 — at Jacksonville 22, Chicago 3

JAGUARS 11, CINCINNATI 5

1995 — at Cincinnati 24, Jacksonville 17 Cincinnati 17, at Jacksonville 13

1996 — at Cincinnati 28, Jacksonville 21 at Jacksonville 30, Cincinnati 27

1997 — at Jacksonville 21, Cincinnati 13 at Cincinnati 31, Jacksonville 26

1998 — at Jacksonville 24, Cincinnati 11 Jacksonville 34, at Cincinnati 17

1999 — Jacksonville 41, at Cincinnati 10
 at Jacksonville 24, Cincinnati 7
 2000 — at Jacksonville 13, Cincinnati 0

at Cincinnati 17, Jacksonville 14

2001 — at Jacksonville 30, Cincinnati 13 Jacksonville 14, at Cincinnati 10

2002 — Jacksonville 29, at Cincinnati 15 2005 — at Jacksonville 23, Cincinnati 20

JAGUARS 8, CLEVELAND 2

1995 — Jacksonville 23, at Cleveland 15 at Jacksonville 24, Cleveland 21

1999 — at Jacksonville 24, Cleveland 7 Jacksonville 24, at Cleveland 14

2000 — Jacksonville 27, at Cleveland 7 at Jacksonville 48, Cleveland 0

2001 — Cleveland 23, at Jacksonville 14 Jacksonville 15, at Cleveland 10

2002 — Cleveland 21, at Jacksonville 20 2005 — Jacksonville 20, at Cleveland 14

JAGUARS 2, DALLAS 2

1997 — at Dallas 26, Jacksonville 22 2000 — Jacksonville 23, at Dallas 17 (OT) 2002 — at Dallas 21, Jacksonville 19

DENVER 3, JAGUARS 2

1995 — at Denver 31, Jacksonville 23 1998 — at Denver 37, Jacksonville 24

2006 — at Jacksonville 24, Dallas 17

1999 — at Jacksonville 27, Denver 24 2004 — at Jacksonville 7, Denver 6

2004 — at Jacksonville 7, Denver 6 2005 — Denver 20, at Jacksonville 7

A CO	
	JAGUARS 2, DETROIT 1 1995 — at Detroit 44, Jacksonville 0 1998 — at Jacksonville 37, Detroit 22
	2004 — at Jacksonville 23, Detroit 17 (OT)
HO I SI	GREEN BAY 2, JAGUARS 1 1995 — Green Bay 24, at Jacksonville 14 2001 — Green Bay 28, at Jacksonville 21 2004 — Jacksonville 28, at Green Bay 25
	HOUSTON 6, JACKSONVILLE 4 2002 — Houston 21, at Jacksonville 19
	Jacksonville 24, at Houston 21 2003 — at Houston 24, Jacksonville 20 at Jacksonville 27, Houston 0
	2004 — at Houston 20, Jacksonville 6 Houston 21, at Jacksonville 0 2005 — at Jacksonville 21, Houston 14
	Jacksonville 38, at Houston 20 2006 — at Houston 27, Jacksonville 7 Houston 13, at Jacksonville 10
7	INDIANAPOLIS 9, JAGUARS 3 1995 — Indianapolis 41, at Jacksonville 31
	2000 — at Indianapolis 43, Jacksonville 14 2002 — Indianapolis 28, at Jacksonville 25 at Indianapolis 20, Jacksonville 13
	2003 — at Indianapolis 23, Jacksonville 13 at Jacksonville 28, Indianapolis 23 2004 — Indianapolis 24, at Jacksonville 17
# 54	Jacksonville 27, at Indianapolis 24 2005 — at Indianapolis 10, Jacksonville 3 Indianapolis 26, at Jacksonville 18
	2006 — at Indianapolis 21, Jacksonville 14 at Jacksonville 44, Indianapolis 17 JAGUARS 4, KANSAS CITY 2
	1997 — at Jacksonville 24, Kansas City 10 1998 — at Jacksonville 21, Kansas City 16 2001 — Kansas City 30, at Jacksonville 26 2002 — Jacksonville 23, at Kansas City 16 2004 — at Jacksonville 22, Kansas City 16 2006 — at Kansas City 35, Jacksonville 30
28	JAGUARS 2, MIAMI 1 1998 — at Jacksonville 28, Miami 21 2003 — Miami 24, at Jacksonville 10 2006 — Jacksonville 24, at Miami 10
	MINNESOTA 2, JAGUARS 1 1998 — at Minnesota 50, Jacksonville 10 2001 — Jacksonville 33, at Minnesota 3 2004 — at Minnesota 27, Jacksonville 16
2	NEW ENGLAND 4, JAGUARS 0 1996 — at New England 28, Jacksonville 25 (OT 1997 — New England 26, at Jacksonville 20 2003 — at New England 27, Jacksonville 13 2006 — New England 24, at Jacksonville 2
	JAGUARS 2, NEW ORLEANS 1 1996 — at New Orleans 17, Jacksonville 13 1999 — at Jacksonville 41, New Orleans 23 2003 — at Jacksonville 20, New Orleans 19
	JAGUARS 2, NEW YORK GIANTS 2 1997 — at Jacksonville 40, N.Y. Giants 13 2000 — at N.Y. Giants 28, Jacksonville 25

JAGUARS 2, DETROIT 1	2002 — at N.Y. Giants 2
1995 — at Detroit 44, Jacksonville 0	2006 — at Jacksonville
1998 — at Jacksonville 37, Detroit 22 2004 — at Jacksonville 23, Detroit 17 (OT)	JAGUARS 5, NEW YOR
	1995 — at New York Jets 1996 — at Jacksonville 2
GREEN BAY 2, JAGUARS 1	1996 — at Jacksonville 2
1995 — Green Bay 24, at Jacksonville 14	1999 — Jacksonville 16,
2001 — Green Bay 28, at Jacksonville 21	2002 — at Jacksonville 2 2003 — at New York Jets
2004 — Jacksonville 28, at Green Bay 25	2003 — at New York Jets
	2005 — Jacksonville 26.
HOUSTON 6, JACKSONVILLE 4	2006 — at Jacksonville
2002 — Houston 21, at Jacksonville 19	
Jacksonville 24, at Houston 21	JAGUARS 2, OAKLAND
2003 — at Houston 24, Jacksonville 20	1996 — at Oakland 17,
at Jacksonville 27, Houston 0	1997 — Jacksonville 20,
2004 — at Houston 20, Jacksonville 6	2004 — Jacksonville 13,
Houston 21, at Jacksonville 0	
2005 — at Jacksonville 21, Houston 14	JAGUARS 3, PHILADEI
Jacksonville 38, at Houston 20	1997 — at Jacksonville
2006 — at Houston 27, Jacksonville 7	2002 — at Jacksonville
Houston 13, at Jacksonville 10	2006 — Jacksonville 13,
INDIANAPOLIS 9, JAGUARS 3	JACKSONVILLE 10, PIT
1995 — Indianapolis 41, at Jacksonville 31	1995 — at Jacksonville
2000 — at Indianapolis 43, Jacksonville 14	at Pittsburgh 24
2002 — Indianapolis 28, at Jacksonville 25	1996 — at Jacksonville
at Indianapolis 20, Jacksonville 13	at Pittsburgh 28
2003 — at Indianapolis 23, Jacksonville 13	1997 — at Jacksonville
at Jacksonville 28, Indianapolis 23	at Pittsburgh 23,
2004 — Indianapolis 24, at Jacksonville 17	1998 — at Pittsburgh 30
Jacksonville 27, at Indianapolis 24	at Jacksonville 2
2005 — at Indianapolis 10, Jacksonville 3	1999 — Jacksonville 17,
Indianapolis 26, at Jacksonville 18	at Jacksonville 2
2006 — at Indianapolis 21, Jacksonville 14	2000 — Pittsburgh 24, at Jacksonville 34,
at Jacksonville 44, Indianapolis 17	2001 — at Jacksonville 2
	at Pittsburgh 20
JAGUARS 4, KANSAS CITY 2	2002 — Pittsburgh 25, at 2004 — Pittsburgh 17, at 2005 — Jacksonville 23, 2006 — at Jacksonville
1997 — at Jacksonville 24, Kansas City 10	2004 — Pittsburgh 17, a
1998 — at Jacksonville 21, Kansas City 16	2005 — Jacksonville 23,
2001 — Kansas City 30, at Jacksonville 26	2006 — at Jacksonville
2002 — Jacksonville 23, at Kansas City 16	
2004 — at Jacksonville 22, Kansas City 16	ST. LOUIS 2, JAGUARS
2006 — at Kansas City 35, Jacksonville 30	1996 — at St. Louis 17,
JAGUARS 2, MIAMI 1	2005 — at St. Louis 24,
1998 — at Jacksonville 28, Miami 21	IACHARS 1 SAN DIEG
2003 — Miami 24, at Jacksonville 10	JAGUARS 1, SAN DIEG 2003 — at Jacksonville
2006 — Jacksonville 24, at Miami 10	2004 — at San Diego 34
	2004 — at oan blego o-
MINNESOTA 2, JAGUARS 1	JAGUARS 2, SAN FRAI
1998 — at Minnesota 50, Jacksonville 10	1999 — at Jacksonville
2001 — Jacksonville 33, at Minnesota 3	2005 — at Jacksonville 1
2004 — at Minnesota 27, Jacksonville 16	SEATTLE 3, JAGUARS
NEW ENGLAND 4, JAGUARS 0	1995 — Seattle 47, at Ja
1996 — at New England 28, Jacksonville 25 (OT)	1996 — at Jacksonville
1997 — New England 26. at Jacksonville 20	1996 — at Jacksonville 2 2000 — Seattle 28, at Ja 2001 — at Seattle 24, Ja
1997 — New England 26, at Jacksonville 20 2003 — at New England 27, Jacksonville 13	2001 — at Seattle 24 .la
2006 — New England 24, at Jacksonville 21	2005 — at Jacksonville
JAGUARS 2, NEW ORLEANS 1	JAGUARS 2, TAMPA BA
1996 — at New Orleans 17, Jacksonville 13	1995 — at Tampa Bay 1 1998 — at Jacksonville
1999 — at Jacksonville 41, New Orleans 23 2003 — at Jacksonville 20, New Orleans 19	1998 — at Jacksonville
2003 — at Jacksonville 20, New Orleans 19	2003 — at Jacksonville

24, Jacksonville 17 26, N.Y. Giants 10

RK JETS 2

ts 27, Jacksonville 10 21. New York Jets 17

at New York Jets 6 28. New York Jets 3

ts 13. Jacksonville 10

i, at N.Y. Jets 20 (OT) 41, N.Y. Jets 0

D 1

Jacksonville 3 D. at Oakland 9 3, at Oakland 6

LPHIA 0

38, Philadelphia 21 28, Philadelphia 25 3, at Philadelphia 6

TTSBURGH 8 20, Pittsburgh 16

4, Jacksonville 7 24, Pittsburgh 9

8, Jacksonville 3 30, Pittsburgh 21 , Jacksonville 17 (OT)

), Jacksonville 15 21, Pittsburgh 3

, at Pittsburgh 3 20, Pittsburgh 6

at Jacksonville 13

, at Pittsburgh 24 21, Pittsburgh 3

0, Jacksonville 7 at Jacksonville 23

at Jacksonville 16 at Pittsburgh 17 (OT) 9, Pittsburgh 0

S 0

Jacksonville 14 Jacksonville 21

27, San Diego 21 4, Jacksonville 21

NCISCO 0

41, San Francisco 3 10, San Francisco 9

acksonville 30

20, Seattle 13

acksonville 21 acksonville 15

26, Seattle 14

AY 1

17, Jacksonville 16 29, Tampa Bay 24 17, Tampa Bay 10

TENNESSEE 13, JAGUARS 11

1995 — Houston 10, at Jacksonville 3 Jacksonville 17, at Houston 16

1996 — Houston 34, at Jacksonville 27
Jacksonville 23. at Houston 17
1997 — Jacksonville 30, at Tennessee 24
at Jacksonville 17, Tennessee 9
1998 — Jacksonville 27, at Tennessee 22
Tennessee 16, at Jacksonville 13
1999 — Tennessee 20, at Jacksonville 19
at Tennessee 41, Jacksonville 14
2000 — at Tennessee 27, Jacksonville 13
at Jacksonville 16, Tennessee 13
2001 — at Jacksonville 13, Tennessee 6
at Tennessee 28, Jacksonville 24 2002 — at Tennessee 23, Jacksonville 14
2002 — at letitlessee 25, Jacksonville 14

Tennessee 28. at Jacksonville 10

2003 —	Te	nness	ee 30	, at	Jacksonville	17
	at	Tenne	ssee	10,	Jacksonville	3

2004 — Jacksonville 15, at Tennessee 12 Tennessee 18, at Jacksonville 15

2005 — Jacksonville 31, at Tennessee 28 at Jacksonville 40, Tennessee 13 2006 — at Jacksonville 37, Tennessee 7

at Tennessee 24, Jacksonville 17

WASHINGTON 3, JAGUARS 1

1997 — at Washington 24, Jacksonville 12 2000 — Washington 35, at Jacksonville 16 2002 — at Jacksonville 26, Washington 7 2006 — at Washington 36, Jacksonville 30 (OT)

ALL-TIME WON-LOST RECORDS

OPPONENT	W	L	Т	PCT	PTS	OPP	LAST	HOME	ROAD
Arizona	2	0	0	1.000	68	27	2005	1-0	1-0
Atlanta	2	1	0	.667	63	45	2003	1-0	1-1
Baltimore	9	6	0	.600	361	301	2005	5-2	4-4
Buffalo	2	4	0	.333	100	119	2006	0-2	2-2
Carolina	2	1	0	.667	69	58	2003	1-0	1-1
Chicago	2	2	0	.500	86	89	2004	1-1	1-1
Cincinnati	11	5	0	.688	374	260	2005	7-1	4-4
Cleveland	8	2	0	.800	239	132	2005	3-2	5-0
Dallas	2	2	0	.500	88	81	2006	1-0	1-2
Denver	2	3	0	.400	88	118	2005	2-1	0-2
Detroit	2	1	0	.667	60	83	2004	2-0	0-1
Green Bay	1	2	0	.333	63	77	2004	0-2	1-0
Houston	4	6	0	.400	172	181	2006	2-3	2-3
Indianapolis	3	9	0	.250	237	300	2006	2-4	1-5
Kansas City	4	2	0	.667	146	123	2006	3-1	1-1
Miami	2	1	0	.667	62	55	2006	1-1	1-0
Minnesota	1	2	0	.333	59	80	2004	_	1-2
New England	0	4	0	.000	79	105	2006	0-2	0-2
New Orleans	2	1	0	.667	74	59	2003	2-0	0-1
New York Giants	2	2	0	.500	108	75	2006	2-0	0-2
New York Jets	5	2	0	.714	152	86	2006	3-0	2-2
Oakland	2	1	0	.667	36	32	2004	_	2-1
Philadelphia	3	0	0	1.000	79	52	2006	2-0	1-0
Pittsburgh	10	8	0	.556	320	293	2006	7-3	3-5
St. Louis	0	2	0	.000	35	41	2005	1-0	0-2
San Diego	1 2	1	0	.500	48	54	2004		0-1
San Francisco		0	0	1.000	51	12	2005	2-0	0-1
Seattle	2	3 1	0	.400 .667	112 62	126 51	2005 2003	2-2 2-0	0-1 0-1
Tampa Bay Tennessee	11	13	0	.458	455	476	2003	2-0 5-7	6-6
	1	3	0	.458 .250	455 84	102	2006	5-7 1-1	0-6
Washington	I	3	U	.250	04	102	2000	1-1	0-2

OVERTIME GAMES

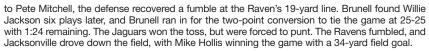
LOCATION	W	L	Т	WON TOSS	LOST TOSS
HOME	1	0	0	1	0
ROAD	4	3	0	2	5
TOTALS	5	3	0	3	5

September 22, 1996 — at New England 28, Jacksonville 25

After spotting New England a 22-0 lead, the Jaguars rallied in the second half, scoring three touchdowns on 51-, 41- and 61-yard completions from Mark Brunell and a Mike Hollis field goal, to tie the score at 25-25. The Patriots had the only possession in overtime and won on a 40-yard field goal by Adam Vinatieri.

November 24, 1996 - Jacksonville 28, at Baltimore 25

The Ravens led 25-10 going into the fourth quarter. After a touchdown pass from Mark Brunell



October 26, 1997 - at Pittsburgh 23, Jacksonville 17

The Jaguars took a 10-0 lead into the second half, but Pittsburgh came back to take a 14-10 fourth-quarter lead. After a Brunell TD pass to Pete Mitchell, the Jaguars took a 17-14 lead. The Steelers scored on a 19-yard field goal at the end of the fourth quarter to tie the game 17-17. The Steelers won the toss and scored on a 17-yard shovel pass from Kordell Stewart to Jerome Bettis.

October 29, 2000 - Jacksonville 23, at Dallas 17

The Jaguars ended a five-game losing streak with a 23-17 overtime road victory over the Cowboys, with Alvis Whitted scoring on a 37-yard pass from Mark Brunell on the first series of overtime for his second touchdown of the game. Brunell threw for three TDs and tied a team record for passing accuracy, as he completed 20 of 24 passes. Kyle Brady caught 10 of those passes for 134 yards, as he eclipsed the 100-yard mark for the second straight week.

November 14, 2004 - at Jacksonville 23, Detroit 17

The Jaguars continued their dramatic play with a 23-17 overtime win over the Detroit Lions at Alltel Stadium. David Garrard started his first game since 2002 in place of injured Byron Leftwich and led the team with 198 yards passing and two touchdowns. Jimmy Smith caught the game-winning 36-yard touchdown pass from Garrard in overtime. The Lions erased a 17-3 fourth-quarter lead with two Eddie Drummond touchdown returns.

September 25, 2005 - Jacksonville 26, at New York Jets 20

The Jaguars defeated the New York Jets 26-20 on a game-winning 36-yard touchdown pass from Byron Leftwich to Jimmy Smith at the Meadowlands. Both teams began the overtime with interceptions and after forcing the Jets to punt on their third drive, Leftwich threw 36 yards for the game-winner.

October 16, 2005 - Jacksonville 23, at Pittsburgh 17

The Jaguars defeated the Steelers 23-17 in Pittsburgh on a dramatic 41-yard interception return for a touchdown by Rashean Mathis in overtime. The Steelers won the toss and Quincy Morgan returned the kickoff 74 yards. On third down Maddox fumbled the snap and Reggie Hayward recovered the ball. The Jaguars stalled on offense and Chris Hanson recorded his team record-tying ninth punt of the game. Two plays later Mathis ended the game with his interception.

October 1, 2006 - at Washington 36, Jacksonville 30

Jacksonville erased a 10-point deficit in the fourth quarter to force overtime, but Washington scored on the opening possession of the extra period on a 68-yard touchdown reception by Santana Moss from Mark Brunell to claim a 36-30 win at FedExField.

JAGUARS IN PRIME TIME

LOCATION	W	L	т	NETWORK	w	L	т	
HOME	11	5	0	TNT	0	1	0	
ROAD	2	4	0	ESPN	8	5	0	
TOTALS	13	9	0	ABC	5	3	0	

JAGUARS' PRIME TIME GAMES

SUNDAY NIGHT (5-5)	
9/24/95 vs. Green Bay (TNT)	L 14-24
12/15/96 vs. Seattle (ESPN)	W 20-13
12/20/98 at Minnesota (ESPN)	L 10-50
11/21/99 vs. New Orleans (ESPN)	W 41-23
10/8/00 vs. Baltimore (ESPN)	L 10-15
11/19/00 at Pittsburgh (ESPN)	W 34-24
11/3/02 at New York Giants (ESPN)	L 17-24
11/30/03 vs. Tampa Bay (ESPN)	W 17-10
12/5/04 vs. Pittsburgh (ESPN)	L 16-17
10/9/05 vs. Cincinnati (ESPN)	W 23-20

MONDAY NIGHT (7-3)

10/18/01 vs. Buffalo (ESPN)

9/22/97 vs. Pittsburgh (ABC)	W	30-21
10/12/98 vs. Miami (ABC)	W	28-21
12/28/98 vs. Pittsburgh (ABC)	W	21-3
10/11/99 at New York Jets (ABC)	W	16-6
12/13/99 vs. Denver (ABC)	W	27-24
9/25/00 at Indianapolis (ABC)	L	14-43
10/16/00 at Tennessee (ABC)	L	13-27
12/3/01 vs. Green Bay (ABC)	L	21-28
9/18/06 vs. Pittsburgh (ESPN)	W	9-0
11/20/06 vs. New York Giants (ESPN)	W	26-10

L 10-13

THURSDAY NIGHT (1-1)

12/2/99 vs. Pittsburgh (ESPN) W 20-6

JAGUARS VS. AFC CENTRAL

YEAR	BALT	CIN	CLEV	HOU	TENN	PIT	TOTAL	
1995	_	0-2	2-0	1-1	_	1-1	4-4	
1996	2-0	1-1	_	1-1	_	1-1	5-3	
1997	2-0	1-1	_	_	2-0	1-1	6-2	
1998	2-0	2-0	_	_	1-1	1-1	6-2	
1999	2-0	2-0	2-0	_	0-2	2-0	8-2	
2000	0-2	1-1	2-0	_	1-1	1-1	5-5	
2001	0-2	2-0	1-1	_	1-1	1-1	5-5	
TOTALS	8-4	9-5	7-1	2-2	5-5	8-6	39-23	

JAGUARS VS. AFC SOUTH

YEAR	HOU	IND	TENN	TOTAL
2002	1-1	0-2	0-2	1-5
2003	1-1	1-1	0-2	2-4
2004	0-2	1-1	1-1	2-4
2005	2-0	0-2	2-0	4-2
2006	0-2	1-1	1-1	2-4
TOTALS	4-6	3-7	4-6	11-19

HOME/AWAY RECORDS

		HOME			AWAY	
YEAR	W	L	T	W	L	T
1995	2	6	0	2	6	0
1996	7	1	0	2	6	0
1997	7	1	0	4	4	0
1998	7	1	0	4	4	0
1999	7	1	0	7	1	0
2000	4	4	0	3	5	0
2001	3	5	0	3	5	0
2002	3	5	0	3	5	0
2003	5	3	0	0	8	0
2004	4	4	0	5	3	0
2005	6	2	0	6	2	0
2006	6	2	0	2	6	0
TOTALS	61	35	0	41	55	0

YEAR-BY-YEAR STATISTICS

	- OFFENSE -									
	TOTAL	FIRST	RUSH	PASSING	TOTAL	TOTAL	NFL RANK			
YEAR	PLAYS	DOWNS	YARDS	YARDS	YARDS	POINTS	T-R-P			
1995	962	283	1,705	2,790	4,495	275	28-17-27			
1996	1,038	325	1,650	4,110	5,760	325	2-17-1			
1997	998	308	1,720	3,704	5,424	394	7-18-4			
1998	989	287	2,102	3,112	5,214	392	10-5-20			
1999	1,085	331	2,091	3,495	5,586	396	7-1-12			
2000	1,080	318	2,032	3,658	5,690	367	7-10-9			
2001	969	289	1,600	3,240	4,840	294	20-26-18			
2002	959	275	2,089	2,762	4,851	328	25-10-28			
2003	1,024	305	2,073	3,285	5,358	276	12-8-15			
2004	991	279	1,850	3,159	5,009	261	21-16-19			
2005	1,021	301	1,959	3,190	5,149	361	15T-10-19			
2006	989	293	2,541	2,882	5,423	371	10-3-24			

(Boldface denotes team record)



			- DE	FENSE -			
	TOTAL	FIRST	RUSH	PASSING	TOTAL	TOTAL	NFL RANK
YEAR	PLAYS	DOWNS	YARDS	YARDS	YARDS	POINTS	T-R-P
1995	1,030	320	2,003	3,512	5,515	404	21-24-17
1996	993	316	1,781	3,314	5,095	335	16-19-16
1997	1,035	318	1,734	3,504	5,238	318	23-13-24
1998	1,057	309	2,000	3,559	5,559	338	25-22-23
1999	951	248	1,444	2,890	4,334	217	4-6-3
2000	934	252	1,685	3,160	4,845	327	12-11-14
2001	1,056	300	1,611	3,459	5,070	286	16-10-22
2002	1,042	324	2,071	3,264	5,335	315	20-25-14
2003	976	276	1,406	3,251	4,657	331	6-2-18
2004	972	290	1,777	3,357	5,134	280	11-11-16
2005	963	273	1,709	2,946	4,655	269	6-14-7
2006	978	259	1,460	3,078	4,538	274	2-4-10

ALL-TIME TRADES

(includes trades involving players only)

- 1995 -

- April 21 QB Mark Brunell from Green Bay for third- and fifth-round draft choices in 1995
- May 30 TE Ty Hallock from Detroit for CB Corey Raymond
- Aug. 26 TE Craig Keith from Pittsburgh for a seventh-round draft choice in 1996
- Aug. 27 TE Pete Mitchell from Miami for WR Mike Williams

- 1997 -

- Aug. 24 DE Paul Frase to Green Bay for a sixth-round draft choice in 1998
- Aug. 24 OT Jimmy Herndon to Chicago for a seventh-round draft choice in 1998

- 1998 -

Feb. 13 QB Rob Johnson to Buffalo for first- (No. 9 overall) and fourth-round draft choices in 1998

- 1999 -

Oct. 19 DE Regan Upshaw from Tampa Bay for a sixth-round draft choice in 2001

– 2000 –

Aug. 16 G Brenden Stai from Kansas City for a fourth-round draft choice in 2001

-2002 -

- Apr. 20 MLB Wali Rainer from Cleveland in exchange for moving down three spots in third round of 2002 draft
- June 20 CB lke Charlton from Seattle for a seventh-round draft choice in 2003

- 2003 -

Aug. 26 S Anthony Mitchell from Baltimore for a conditional draft choice in 2004

- 2004 -

- Mar. 3 QB Mark Brunell to Washington for a third-round draft choice in 2004 Apr. 8 CB Jason Craft to New Orleans for a fifth-round draft choice in 2004
- Apr. 25 WR Kevin Johnson to Baltimore for a fourth-round draft choice in 2004

-2005 -

Oct. 6 LB Jamie Winborn from San Francisco for a seventh-round draft choice in 2006

1995 EXPANSION DRAFT

(February 15, 1995; alternated choices with Carolina)

(Draft round, position, player, former team) 1. QB Steve Beuerlein, Arizona; 2. CB Corey Raymond, N.Y. Giants; 3. OT Jeff Novak, Miami; 4. DE John Duff, L.A. Raiders; 5. LB Keith Goganious, Buffalo; 6. LB Mark Williams, Green Bay; 7. CB Al Jackson, Philadelphia; 8. C/OG Mark Tucker, Arizona; 9. DT Paul Frase, N.Y. Jets; 10. G Tom Myslinski, Chicago; 11. WR Willie Jackson, Dallas; 12 DB Othello Henderson, New Orleans; 13. LB Santo Stephens, Cincinnati; 14. DB Darren Carrington, San Diego; 15. DB Michael Davis, Houston; 16. DB Dave Thomas, Dallas; 17. RB Mazio Royster, Tampa Bay; 18. FB Le'Shai Maston, Houston; 19. WR Charles Davenport, Pittsburgh; 20. S Monty Grow, Kansas City; 21. RB Marcus Wilson, Green Bay; 22.



LB Brant Boyer, Miami; 23. S Harry Colon, Detroit; 24. TE Derek Brown, N.Y. Giants; 25. LB James Williams, New Orleans; 26. G Eugene Chung, New England; 27. RB Reggie Cobb, Green Bay; 28. WR Desmond Howard, Washington; 29. WR Kelvin Martin, Seattle; 30. WR Cedric Tillman, Denver; 31. DB Rogerick Green, Tampa Bay

JAGUARS ALL-TIME DRAFT CHOICES

			– 1995 –		
RD	PLAYER	POS	COLLEGE	OVERALL	(drafted alternately 2-1)
1a	Tony Boselli	OT	Southern California	2	
1b	James Stewart Brian DeMarco	RB OT	Tennessee	19 40	
2a 2b	Brian Delivarco Bryan Schwartz	MLB	Michigan State Augustana (S.D.)	40 64	
3	Chris Hudson	S	Colorado	71	
_	Rob Johnson	QB	Southern California	99	
4b	Mike Thompson	DT	Wisconsin	123	
5	Ryan Christopherson		Wyoming	169	
6	Marcus Price	OT	Louisiana State	172	
7	Curtis Marsh	WR	Utah	219	
			– 1996 –		
RD	PLAYER	POS	COLLEGE	OVERALL	(drafted alternately 2-3)
1	Kevin Hardy	LB	Illinois	2	
2a	Tony Brackens	DE	Texas	33	
2b 3	Michael Cheever Aaron Beasley	C CB	Georgia Tech West Virginia	60 63	
4	Reggie Barlow	WR	Alabama State	110	
5	Jimmy Herndon	OT	Houston	146	
6a	John Fisher	SS	Missouri Western	170	
	Chris Doering	WR	Florida	185	
7a 7b	Clarence Jones Gregory Spann	WR WR	Tennessee State Jackson State	227 228	
7.5	aregory opariir	****	duonson otato	220	
			– 1997 –		
	PLAYER	POS	COLLEGE	OVERALL	(drafted alternately
1 2	Renaldo Wynn Mike Logan	DT S	Notre Dame West Virginia	21 50	21-20-19-18-17)
3	James Hamilton	LB	North Carolina	79	
4	Seth Payne	DT	Cornell	114	
5	Damon Jones	TE	Southern Illinois	147	
6	Daimon Shelton	FB	Sacramento State	184	
7	Jon Hesse	LB	Nebraska	221	
			– 1998 –		
	PLAYER	POS	COLLEGE		(drafted alternately 25-26)
1a	Fred Taylor	RB	Florida	9	
1b 2	Donovin Darius Cordell Taylor	S CB	Syracuse Hampton	25 57	
3	Jonathan Quinn	QB	Middle Tennessee	86	
_	Tavian Banks	RB	lowa	101	
4b	Harry Deligianis	DT	Youngstown State	118	
5	John Wade	C	Marshall	148	
	Lamanzer Williams	DE FB	Minnesota Auburn	179 182	
6b 7a	Kevin McLeod Alvis Whitted	WR WR	North Carolina State		
7b	Brandon Tolbert	OLB	Georgia	214	
BD	PLAYER	POS	- 1999 - COLLEGE	OVEDALI	(drafted alternately 26-25)
1	Fernando Bryant	CB	Alabama	26	aranca alternately 2023)
2	Larry Smith	DT	Florida State	56	
3	Anthony Cesario	G	Colorado State	88	

Kevin Landolt

DT West Virginia

5	Jason Craft	CB	Colorado State	160	
	Emarlos Leroy Dee Moronkola	DT CB	Georgia	182 242	
7a 7b	Chris White	DE	Washington State Southern	242	
. ~	00		- Countries		
			– 2000 –		(1. 6. 100.1)
	PLAYER P. lov Soward	POS W/D	COLLEGE Southorn Colifornia	OVERALL 29	(drafted 29th)
1 2	R. Jay Soward Brad Meester	WR G/C	Southern California Northern Iowa	60	
3	T.J. Slaughter	MLB	Southern Mississipp		
4	Joe Chustz	OT	Louisiana Tech	123	
5	Kiwaukee Thomas	CB	Georgia Southern	159	
_6	Emanuel Smith	WR	Arkansas	196	
7a 7b	Erik Olson Rob Meier	S	Colorado State	236	
76 7c	Shyrone Stith	DE RB	Washington State Virginia Tech	241 243	
	Danny Clark	LB	Illinois	245	
7e	Mark Baniewicz	OT	Syracuse	247	
			2001		
RD	PLAYER	POS	- 2001 - COLLEGE	OVERALL	(drafted alternately
1	Marcus Stroud	DT	Georgia	13	13, 11, 12)
2	Maurice Williams	OT	Michigan	43	
3a	Eric Westmoreland	LB	Tennessee	73	
3b 5	James Boyd David Leaverton	S P	Penn State	94 142	
6	Chad Ward	G	Tennessee Washington	170	
	Anthony Denman	LB	Notre Dame	213	
7b	Marlon McCree	S	Kentucky	233	
7c	Richmond Flowers	WR	Tennessee-Chattano		
7d	Randy Chevrier	LS/DT	McGill (Quebec, Car	nada) 241	
			– 2002 –		
	PLAYER	POS	COLLEGE	OVERALL	(drafted alternately
1 2	John Henderson Mike Pearson	DT OT	Tennessee Florida	9 40	9, 8, 11, 10)
	Akin Ayodele	LB	Purdue	89	
	David Garrard	QB	East Carolina	108	
4b	Chris Luzar	TE	Virginia	118	
_6	Clenton Ballard	DT	SW Texas State	180	
7a 7b	Kendall Newson Steve Smith	WR CB	Middle Tennessee S	State 222 247	
7c	Hayden Epstein	PK	Oregon Michigan	248	
, 0	riayaon Epotoni		Michigan	2.10	
			– 2003 –		
	PLAYER Pure Leftwich	POS	Morehell	OVERALL	(drafted alternately
1 2	Byron Leftwich Rashean Mathis	QB DB	Marshall Bethune-Cookman	7 39	8, 7)
	Vince Manuwai	G	Hawaii	72	
	George Wrighster	TE	Oregon	104	
	LaBrandon Toefield	RB	Louisiana State	132	
6a	Brandon Green	DE	Rice	176	
6b 6c	David Young Marques Ogden	S OT	Georgia Southern Howard	179 193	
7	Malaefou MacKenzie		Southern California		
			– 2004 –		
RD	PLAYER	POS	COLLEGE	OVERALL	(drafted alternately
1	Reggie Williams	WR	Washington	9	9, 8, 7, 6)
2a	Daryl Smith	LB	Georgia Tech	39	
2b 3	Greg Jones Jorge Cordova	RB LB	Florida State Nevada	55 86	
	Anthony Maddox	DT	Delta State	118	
4b	Ernest Wilford	WR	Virginia Tech	120	
5a	Josh Scobee	PK	Louisiana Tech	137	
	Chris Thompson	CD	Nicholls State	150	
5b	Chris mornpson	CB	MICHOIS State	150	

5c 7	Sean Bubin Bobby McCray	OT DE	Illinois Florida	159 249	•
			- 2005	_	
RD	PLAYER	POS	COLLEGE	OVERALL	(drafted alternately
1	Matt Jones	WR	Arkansas	21	21, 20, 23, 22)
2	Khalif Barnes	OT	Washington	52	
3	Scott Starks	CB	Wisconsin	87	
4 5	Alvin Pearman	RB	Virginia	127	
_	Gerald Sensabaugh Chad Owens	S WR	North Carolina Hawaii	a 157 185	
6b	Pat Thomas	LB	North Carolina		
7	Chris Roberson	CB	Eastern Michigan		
			- 2006	_	
RD	PLAYER	POS	COLLEGE	OVERALL	(drafted 28)
1	Marcedes Lewis	TE	UCLA	28	
2	Maurice Jones-Drew			60	
3 5	Clint Ingram Brent Hawkins	LB LB	Oklahoma Illinois State	80 160	
7a	James Wyche	DE	Syracuse	213	
7b	Dee Webb	CB	Florida	236	
1 2	200 11022	OB	– 2007		
RD	PLAYER	POS	COLLEGE	OVERALL	(drafted alternately 17,
1	Reggie Nelson	FS	Florida	21	16, 15, 14, 13, 20, 19)
2	Justin Durant	LB	Hampton	48	10, 10, 10, 10, 20, 10,
3	Mike Walker	WR	Central Florida	a 79	
4a	Adam Podlesh	Р	Maryland	101	
4b	Brian Smith	DE	Missouri	113	
5a	Uche Nwaneri	G	Purdue	149	
5b 5c	Josh Gattis	S DT	Wake Forest	150	
oc 7a	Derek Landri John Broussard	WR	Notre Dame San Jose Stat	166 te 229	
7b	Chad Nkang	LB	Elon	251	
7c	Andrew Carnahan	OT	Arizona State	252	
		FIRST	ROUND B	Y POSITION	
Wid	e receiver		3	Linebacker	1
	ensive tackle		3	Offensive tackle	1
Safe			2	Tight end	i
	ning back		2	Quarterback	1
	nerback		1		
	^	III -TI	ME DRAET	BY POSITION	
		\LL-11			
	backer		17	Guard	5
	e receiver		16	Quarterback	4
Safe			13 12	Tight end Center	4 2
	ning back ensive tackle		12 12	Placekicker	2
	ensive tackle		12	Punter	2
	nerback		10	Long snapper	1
	ensive end		8	9	•

UNRESTRICTED FREE AGENT HISTORY

		- 1995 -
PLAYERS SIGNED (12)	POS	DATE (TEAM)
Shawn Bouwens	G	Signed on February 28 (from Detroit)
Don Davey	DT	Signed on February 28 (from Green Bay)
Joel Smeenge	DE	Signed on February 28 (from New Orleans)
Vinnie Clark	CB	Signed on March 3 (from New Orleans)
Bryan Barker	Р	Signed on March 7 (from Philadelphia)
Kelvin Pritchett	DT	Signed on March 11 (from Detroit)
Jeff Lageman	DE	Signed on March 14 (from N.Y. Jets)
Mickey Washington	CB	Signed on March 14 (from Buffalo)



Dave Widell Mike Dumas Mike Williams Ernest Givins	C S WR WR	Signed on March 15 (from Denver) Signed on April 24 (from Buffalo) Signed on May 4 (from Miami) Signed on June 2 (from Houston)
PLAYERS SIGNED (5) Leon Searcy Eddie Robinson Keenan McCardell	POS OT LB WR	— 1996 — DATE (TEAM) Signed on February 18 (from Pittsburgh) Signed on March 1 (from Houston) Signed on March 2 (from Baltimore)
Todd Philcox John Jurkovic PLAYERS LOST (5)	QB DT	Signed on April 11 (from Tampa Bay) Signed on April 13 (from Green Bay)
Eugene Chung Steve Beuerlein Darren Carrington Desmond Howard Tom Myslinski	G QB S WR G	Signed by San Francisco on March 20 Signed by Carolina on April 3 Signed by Oakland on April 22 Signed by Green Bay on July 12 Signed by Pittsburgh on April 24
PLAYERS SIGNED (1) Deon Figures	POS CB	— 1997 — DATE (TEAM) Signed on March 5 (from Pittsburgh)
PLAYERS LOST (1) Ernie Logan	DE	Signed by New York Jets on March 20
PLAYERS SIGNED (2)	POS	— 1998 — DATE (TEAM)
Bryce Paup	LB	Signed on February 16 (from Buffalo)
Quentin Neujahr	С	Signed on March 3 (restricted free agent from Balt.)
PLAYERS LOST (6) Ty Hallock Natrone Means Derek Brown Dave Widell Esera Tuaolo Randy Jordan	FB RB TE C DT RB	Signed by Chicago on February 16 Signed by San Diego on March 6 Signed by Oakland on May 13 Signed by Atlanta on May 13 Signed by Atlanta on May 14 Signed by Oakland on June 2
PLAYERS SIGNED (3)	POS	— 1999 — DATE (TEAM)
Gary Walker Carnell Lake Kyle Brady	DT S TE	Signed on February 12 (from Tennessee) Signed on February 13 (from Pittsburgh) Signed on February 16 (transition player from N.Y. Jets)
PLAYERS LOST (9) Zack Crockett Travis Davis Brian DeMarco Chris Hudson John Jurkovic Pete Mitchell Kelvin Pritchett Troy Sadowski Fernando Smith	FB S G/OT S DT TE DT TE DE	Signed by Oakland on March 16 Signed by Pittsburgh on April 19 Signed by Cincinnati on April 2 Signed by Chicago on April 22 Signed by Cleveland on March 26 Signed by New York Giants on March 24 Signed by Detroit on April 27 Signed by Washington on April 21 Signed by Baltimore on March 19
PLAYERS SIGNED (2) Hardy Nickerson Jamie Martin	POS MLB QB	- 2000 - DATE (TEAM) Signed on February 22 (from Tampa Bay) Signed on February 22 (from Cleveland)
PLAYERS LOST (7) Ben Coleman Jay Fiedler Joe Patton James Stewart Dave Thomas Rich Tylski Regan Upshaw	OT/G QB OT RB CB G DE	Signed by San Diego Chargers on June 15 Signed by Miami on February 22 Signed by San Diego on March 16 Signed by Detroit on February 15 Signed by New York Giants on April 7 Signed by Pittsburgh on February 29 Signed by Oakland on March 1



		•
DI AVEDO CIONED (C)	DOG	- 2001 -
PLAYERS SIGNED (0) None	POS	DATE (TEAM)
PLAYERS LOST (4) Bryan Barker Todd Fordham Mike Logan Daimon Shelton	P G/OT S FB	Signed by Washington on April 12 Signed by Denver on April 17 Signed by Pittsburgh on April 2 Signed by Chicago on May 23
PLAYERS SIGNED (4) Patrick Johnson Bobby Shaw Chris Naeole Detron Smith	POS WR WR G FB	- 2002 - DATE (TEAM) Signed on March 18 (from Baltimore) Signed on April 3 (from Pittsburgh) Signed on April 5 (from New Orleans) Signed on April 8 (from Denver)
PLAYERS LOST (5) Renaldo Wynn Mike Hollis Jeff Posey Sean Dawkins Jonathan Quinn	DE PK LB WR QB	Signed by Washington on March 28 Signed by Buffalo on April 9 Signed by Houston on April 18 Signed by Minnesota on April 25 Signed by Kansas City on May 1
DI AVEDO CICNED (4)	POS	- 2003 -
PLAYERS SIGNED (4) Mike Peterson Keith Mitchell Hugh Douglas Marc Edwards	LB LB DE FB	Signed on March 13 (from Indianapolis) Signed on March 14 (from Houston) Signed on March 15 (from Philadelphia) Signed on March 15 (from New England)
PLAYERS LOST (7) Zach Wiegert Patrick Johnson John Wade Bobby Shaw Todd Fordham Wali Rainer Stacey Mack	OT WR C WR OT/G MLB RB	Signed by Houston on March 3 Signed by Washington on March 11 Signed by Tampa Bay on March 12 Signed by Buffalo on March 18 Signed by Pittsburgh on March 20 Signed by Detroit on April 7 Signed by Houston on April 8
PLAYERS SIGNED (8)	POS	– 2004 – DATE (TEAM)
Todd Yoder Tommy Hendricks Mike Compton Lewis Sanders Deon Grant Juran Bolden Greg Favors Doug Johnson	TE LB OT DB S CB LB	Signed on March 5 (from Tampa Bay) Signed on March 8 (from Miami) Signed on March 9 (from New England) Signed on March 9 (from Cleveland) Signed on March 10 (from Carolina) Signed on March 24 (from Atlanta) Signed on March 24 (from Carolina) Signed on March 24 (from Carolina) Signed on April 28 (from Atlanta)
PLAYERS LOST (4) Leander Jordan Fernando Bryant Danny Clark Jamar Nesbit	OT CB LB G/C	Signed by San Diego on March 4 Signed by Detroit on March 5 Signed by Oakland on March 12 Signed by New Orleans on March 29
PLAYERS SIGNED (3)	POS	- 2005 - DATE (TEAM)
Reggie Hayward Kenny Wright Tony Williams	DE CB DT	Signed on March 2 (from Denver) Signed on March 31 (from Houston) Signed on April 6 (from Cincinnati)
PLAYERS LOST (1) Bob Whitfield	POS OT	DATE (TEAM) Signed by New York Giants on May 4





183

- 2006 -

DATE (TEAM)

Signed on March 11 (from Minnesota)
Signed on March 16 (from Miami)
Signed on April 28 (from New York Giants)
Signed on May 18 (from Baltimore)

POS CB

OT LB

WR

PLAYERS SIGNED (5)

Brian Williams Stockar McDougle

Nick Greisen Randy Hymes



POS Akin Ayodele LB CB Kenny Wright Jamie Winborn LB Deke Cooper S ŌΤ Mike Pearson Ephraim Salaam OT

Signed on May 19 (from Detroit)

DATE (TEAM)

Signed by Dallas on March 13 Signed by Washington on April 3 Signed by Tampa Bay on April 3 Signed by Miami on April 5 Signed by Miami on April 29 Signed by Houston on May 1

- 2007 -

PLAYERS SIGNED (2)

Tony Pashos Dennis Northcutt **POS** DATE (TEAM) OT

WR

WR/KR

POS

Signed on March 2 (from Baltimore) Signed on March 5 (from Cleveland)

PLAYERS LOST (3)

Kyle Brady ΤE FS WR Deon Grant Cortez Hankton

DATE (TEAM)

Signed by New England on March 3 Signed by Seattle on March 9 Signed by Minnesota on April 17

THE JA	GU	4RS	S RE	CO	RD	WH	EN	(PA	RT	ON	E) .		
	'95	'96	'97	'98	'99	'00	'01	'02	'03	'04	'05	'06	TOTAL
Play at home	2-6	7-1	7-1	7-1	7-1	4-4	3-5	3-5	5-3	4-4	6-2	6-2	61-35
Play on the road	2-6	2-6	4-4	4-4	7-1	3-5	3-5	3-5	0-8	5-3	6-2	2-6	41-55
Play on grass field	3-8	8-3	10-2	9-2	10-2	5-8	5-9	6-8	5-8	7-6	11-2	8-6	87-64
Play on artificial turf	1-4	1-4	1-3	2-3	4-0	2-1	1-1	0-2	0-3	2-1	1-2	0-2	15-26
Play in a dome	1-1	1-2		0-1	1-0	0-1	1-0	0-1	0-2	1-1	0-2	0-1	5-12
Jaguars score first	4-1	7-2	8-2	8-2	9-1	5-6	4-2	4-4	3-3	6-0	8-1	5-2	71-26
Opponent scores first	0-11	2-5	3-3	3-3	5-1	2-3	2-8	2-6	2-8	3-7	4-3	3-6	31-65
Jaguars score on first poss.	4-3	6-1	6-2	3-2	5-1	3-1	2-2	3-0	0-2	3-0	6-0	5-1	46-15
Jaguars score 20+ points	3-4	8-3	9-3	11-1	11-0	5-3	3-4	6-3	4-1	5-1	11-1	6-4	83-18
Jaguars score > 20 pts	1-8	1-4	1-2	0-4	3-2	2-6	3-6	0-7	1-9	4-6	1-3	2-4	19-62
Jaguars allow > 20 pts	3-3	6-3	6-0	6-2	10-0	6-2	6-2	4-1	3-2	7-2	8-1	8-1	73-19
Jaguars allow 20+ points	1-9	3-4	5-5	5-3	4-2	1-7	0-8	2-9	2-9	2-5	4-3	0-7	29-71
Games decided by ≤ 7 pts	3-5	7-5	4-4	5-2	4-1	2-5	3-6	3-8	4-6	8-3	8-2	2-7	54-54
Games decided by ≤ 3 pts	2-2	4-2	2-0	1-2	3-1	1-3	0-3	2-5	1-2	5-2	3-1	0-3	24-26
Jaguars lead after 1st qr.	4-2	6-0	7-2	8-2	6-1	4-2	4-1	4-3	2-0	4-0	8-0	4-2	62-15
Jaguars trail after 1st qr.	0-8	3-3	2-2	2-3	3-1	2-5	0-6	2-6	1-9	2-6	3-2	3-3	23-55
Jaguars lead at halftime	4-1	4-0	10-1	7-1	9-1	6-3	4-2	6-2	3-2	5-0	6-0	6-2	71-15
Jaguars trail at halftime	0-9	4-6	0-4	3-3	3-1	0-5	1-6	0-6	1-8	4-6	6-3	0-5	22-63
Jaguars tied at halftime	0-2	1-1	1-0	1-1	2-0	1-1	1-2	0-2	1-1	0-1	0-1	2-1	10-13
Jaguars lead after 3rd qr.	2-1	6-1	10-1	9-1	11-1	7-3	5-3	6-1	3-2	7-1	9-2	7-0	82-17
Jaguars trail after 3rd qr.	2-11	3-5	1-4	2-3	2-1	0-5	1-6	0-7	1-7	2-6	2-2	0-8	17-66
Tied after 3rd quarter		0-1		0-1	1-0	0-1	0-1	0-2	1-2		1-0	1-0	4-8
Goes into overtime		1-1	0-1			1-0				1-0	2-0	0-1	5-3
Have plus-T.O. ratio	3-3	5-1	7-2	7-2	9-0	6-2	3-3	5-3	2-2	7-0	8-2	6-1	68-21
Have minus-T.O. ratio	0-7	0-5	1-3	1-3	2-2	1-7	2-5	0-3	1-6	0-2	1-2	1-5	10-51
Turnover ratio even	1-2	4-1	3-0	3-0	3-0		1-2	1-4	2-3	2-5	3-0	1-2	25-19
Have 30:00+ T.O.P.	2-5	6-5	8-1	4-1	11-1	6-5	4-1	4-3	5-5	5-5	9-2	8-3	73-67
Have < 30:00 T.O.P.	2-7	3-2	3-4	7-4	3-1	1-4	2-9	2-7	0-6	3-2	3-2	0-5	29-54
Taylor has 25 + carries				3-0	2-0	3-1		0-2	4-1	0-1	1-0		14-5
Taylor runs for 100 yards				5-1	3-0	5-4		2-3	4-3	3-2	2-1	3-1	27-15
Leftwich has 300 yds pass.									1-0	1-2			2-2
Have 300 net pass. yds	2-2	4-0	1-0	4-0	0-2	2-1		1-0	1-0	0-2		0-1	12-7
Have a 100-yd rusher		1-1	1-0	7-1	5-0	5-4	0-1	2-3	4-3	3-2	5-1	3-3	36-17
Have a 100-yd rec.	0-2	4-3	6-2	2-1	4-2	5-5	3-3	0-2	2-1	2-2	3-3	1-1	32-27
Have 2 100-yd rec.		1-1	0-1	1-1	3-0	0-1	0-1						5-5
Win coin toss	2-4	4-1	6-1	6-3	6-0	7-5	0-1	2-4	3-4	3-3	3-3	2-6	48-42
Lose coin toss	2-8	5-6	5-4	5-2	8-2	0-4	3-4	4-6	2-7	6-4	9-1	6-2	55-30



CAREER LEADERS

RUSHING YARDS									
PLAYER	YEARS	NO	YARDS	AVG	LG	TD			
Fred Taylor	1998-2006	2,062	9,513	4.6	77t	56			
James Stewart	1995-1999	765	2,951	3.9	44t	33			
Mark Brunell	1995-2003	429	2,219	5.2	38	14			
Stacey Mack	1999-2002	372	1,498	4.0	54	19			
Natrone Means	1996-1997	396	1,330	3.4	35	11			
Maurice Jones-Drew	2006	166	941	5.7	74t	13			
Greg Jones	2004-05	213	737	3.5	27	7			
David Garrard	2002-06	115	637	5.5	41t	6			
LaBrandon Toefield	2003-06	150	545	3.6	32t	6			

PASSING YARDS									
PLAYER	YEARS	COMP	ATT	PCT	YARDS	TD	INT	RTG	
Mark Brunell	1995-2003	2,184	3,612	60.5	25,698	144	86	85.5	
Byron Leftwich	2003-06	789	1,344	58.7	9,042	51	36	80.5	
David Garrard	2002-06	313	539	58.1	3,543	18	13	78.9	
Steve Beuerlein	1995	71	142	50.5	952	4	7	60.5	
Jonathan Quinn	1998-2001	66	125	52.8	748	3	4	65.7	
Jay Fiedler	1999	61	94	64.9	656	2	2	83.5	
Jamie Martin	1998, 2000	49	78	62.8	662	4	1	101.5	

RECEPTIONS									
PLAYER	YEARS	REC	YARDS	AVG	LG	TD			
Jimmy Smith	1995-2005	862	12,287	14.3	75	67			
Keenan McCardell	1996-2001	499	6,393	12.8	67t	30			
Fred Taylor	1998-2006	261	2,205	8.4	78t	8			
Kyle Brady	1999-2006	241	2,500	10.4	42t	13			
Pete Mitchell	1995-98, 2002	191	2,089	10.9	45	11			
James Stewart	1995-1999	119	853	7.2	40	5			
Reggie Williams	2004-06	114	1,329	11.7	48	5			
Willie Jackson	1995-1997	103	1,281	12.4	58	10			
Ernest Wilford	2004-06	96	1,476	15.4	46	11			
Troy Edwards	2003-04	85	1,015	11.9	84t	4			

RECEIVING TARDS								
PLAYER	YEARS	YARDS	REC	AVG	LG	TD		
Jimmy Smith	1995-2005	12,287	862	14.3	75	67		
Keenan McCardell	1996-2001	6,393	499	12.8	67t	30		
Kyle Brady	1999-2006	2,500	241	10.4	42t	13		
Fred Taylor	1998-2006	2,205	261	8.4	78t	8		
Pete Mitchell	1995-98, 2002	2,089	191	10.9	45	11		
Ernest Wilford	2004-06	1,476	96	15.4	46	11		
Reggie Williams	2004-06	1,329	114	11.7	48	5		
Willie Jackson	1995-1997	1,281	103	12.4	58	10		
Matt Jones	2005-06	1,075	77	14.0	49	9		
Troy Edwards	2003-04	1,015	85	11.9	84t	4		

INTERCEPTIONS									
YEARS	NO	YARDS	AVG	LG	TD				
2003-06	20	267	13.4	55	1				
1996-2001	15	279	18.6	93t	2				
1998-2006	14	189	13.5	39	0				
1995-1998	8	61	7.6	23	0				
1999-2003	7	33	4.7	21	0				
1995-1999	7	77	11.0	36	0				
2001-2003	7	139	19.9	53	0				
2003-06	7	77	11.0	26t	1				
2004-06	7	58	8.3	29	0				
	YEARS 2003-06 1996-2001 1998-2006 1995-1998 1999-2003 2001-2003 2003-06	YEARS NO 2003-06 20 1996-2001 15 1998-2006 14 1995-1998 8 1999-2003 7 1995-1999 7 2001-2003 7 2003-06 7	YEARS NO YARDS 2003-06 20 267 1996-2001 15 279 1998-2006 14 189 1995-1998 8 61 1999-2003 7 33 1995-1999 7 77 2001-2003 7 139 2003-06 7 77	YEARS NO YARDS AVG 2003-06 20 267 13.4 1996-2001 15 279 18.6 1998-2006 14 189 13.5 1995-1998 8 61 7.6 1999-2003 7 33 4.7 1995-1999 7 77 11.0 2001-2003 7 139 19.9 2003-06 7 77 11.0	YEARS NO YARDS AVG LG 2003-06 20 267 13.4 55 1996-2001 15 279 18.6 93t 1998-2006 14 189 13.5 39 1995-1998 8 61 7.6 23 1999-2003 7 33 4.7 21 1995-1999 7 77 11.0 36 2001-2003 7 139 19.9 53 2003-06 7 77 11.0 26t				

SCORING									
PLAYER	YEARS	TD	TDR	TDP	TDRt	PAT	FG	2PT	POINTS
Mike Hollis	1995-2001	0	0	0	0	239	175	0	764
Jimmy Smith	1995-2005	69	0	67	2	0	0	2	418
Fred Taylor	1998-2006	64	56	8	0	0	0	2	388
Josh Scobee	2004-06	0	0	0	0	100	73	0	319
James Stewart	1995-1999	38	33	5	0	0	0	0	228
Keenan McCardell	1996-2001	30	0	30	0	0	0	5	190
Stacey Mack	1999-2002	20	19	1	0	0	0	0	120
Maurice Jones-Drew	2006	16	13	2	1	0	0	0	96
Mark Brunell	1995-2003	14	14	0	0	0	0	3	90
Seth Marler	2003	0	0	0	0	30	20	0	90
Kyle Brady	1999-2006	13	0	13	0	0	0	2	82
PUNT RETURN AVERAGE									
PLAYER	YEARS	NC) Y/	ARDS	Α	VG	LG	•	ΓD

PUNT RETURN AVERAGE									
PLAYER	YEARS	NO	YARDS	AVG	LG	TD			
Bobby Shaw	2002	25	310	12.4	69t	1			
David Allen	2003-04	42	468	11.1	52	0			
Chris Hudson	1995-1997	32	348	10.9	60	0			
Reggie Barlow	1997-2000	146	1,581	10.8	85t	2			
Desmond Howard	1995	24	246	10.3	40	0			

KICKOFF RETURN AVERAGE										
PLAYER	YEARS	NO	YARDS	AVG	LG	TD				
Maurice Jones-Drew	2006	31	860	27.7	93t	1				
Derrick Wimbush	2005-06	47	1,136	24.2	91t	1				
Shyrone Stith	2000	33	785	23.8	47	0				
Mike Logan	1997-2000	29	675	23.4	53	0				
Reggie Barlow	1997-2000	70	1,634	23.3	92t	1				
Jimmy Smith	1995-2001	26	589	22.7	89t	1				
Elvis Joseph	2001-2002	44	990	22.5	95t	1				

	SACKS		TAC	KLES	
PLAYER	YEARS	SACKS	PLAYER	YEARS	NO
Tony Brackens	1996-2003	55.0	Donovin Darius	1998-2006	858
Joel Smeenge	1995-2000	34.0	Kevin Hardy	1996-2001	789
Kevin Hardy	1996-2001	28.5	Mike Peterson	2003-2006	582
Gary Walker	1999-2001	22.5	Akin Ayodele	2002-2005	489
John Henderson	2002-2006	22.0	Bryan Schwartz	1995-1997	487
Marcus Stroud	2001-2006	19.0	Tony Brackens	1996-2003	469
Bobby McCray	2003-2006	19.0	Marcus Stroud	2001-2006	422
Paul Spicer	2000-2006	17.5	John Henderson	2002-2006	401
Clyde Simmons	1996-1997	16.0	Daryl Smith	2004-2006	365
Rob Meier	2000-2006	14.5	T.J. Slaughter	2000-2003	331

YEARLY LEADERS

	RUSHING									
YEAR	PLAYER	NO	YARDS	AVG	LG	TD				
1995	James Stewart	137	525	3.8	22	2				
1996	James Stewart	190	723	3.8	34	8				
1997	Natrone Means	244	823	3.4	20	9				
1998	Fred Taylor	264	1,223	4.6	77t	14				
1999	James Stewart	249	931	3.7	44t	13				
2000	Fred Taylor	292	1,399	4.8	71	12				
2001	Stacey Mack	213	877	4.1	54	9				
2002	Fred Taylor	287	1,314	4.6	63t	8				
2003	Fred Taylor	345	1,572	4.6	62	6				
2004	Fred Taylor	260	1,224	4.7	46	2				
2005	Fred Taylor	194	787	4.1	71t	3				
2006	Fred Taylor	231	1,146	5.0	76	5				

		P/	ASSING						
YEAR	PLAYER	ATT	СМР	PCT	YARDS	TD	INT	RTG	
1995	Mark Brunell	346	201	58.1	2,168	15	7	82.6	
1996	Mark Brunell	557	353	63.4	4,367	19	20	84.0	
1997 1998	Mark Brunell Mark Brunell	435 354	264 208	60.7 58.8	3,281 2,601	18 20	7 9	91.2 89.9	
1999	Mark Brunell	441	259	58.7	3.060	14	9	82.0	
2000	Mark Brunell	512	311	60.7	3,640	20	14	84.0	
2001	Mark Brunell	473	289	61.1	3,309	19	13	84.1	
2002 2003	Mark Brunell	416 418	245 239	58.9 57.2	2,788	17 14	7 16	85.7 73.0	
2003	Byron Leftwich Byron Leftwich	441	267	60.5	2,819 2,941	15	10	82.2	
2005	Byron Leftwich	302	175	57.9	2,123	15	5	89.3	
2006	David Garrard	241 145 60.2 1,735 10 9 RECEPTIONS							
		REC	EPTION	1S					
YEAR	PLAYER	REC	YARDS		AVG	LG	TD		
1995 1996	Willie Jackson Keenan McCardell	53 85	589 1,129		11.1 13.3	45 52	5 3		
1997	Keenan McCardell	85	1,165		13.7	60	5		
1998	Jimmy Smith	78	1,182		15.2	72t	8		
1999	Jimmy Smith	116	1,636		14.1	62	6		
2000 2001	Keenan McCardell Jimmy Smith	94 112	1,207 1,373		12.8 12.3	67t 35t	5 8		
2001	Jimmy Smith	80	1,027		12.8	47	7		
2003	Jimmy Smith	54	805		14.9	67	4		
2004	Jimmy Smith	74	1,172		15.8	65	6		
2005 2006	Jimmy Smith Reggie Williams	70 52	1,023 616		14.6 11.8	45t 48	6 4		
2000	rieggie Williams		ING YA			40	7		
YEAR	PLAYER	YARDS	REC		AVG	LG	TD		
1995	Willie Jackson	589	53		11.1	45	5		
1996	Jimmy Smith	1,244	83	;	15.0	62	7		
1997	Jimmy Smith	1,324	82		16.1	75	4		
1998 1999	Jimmy Smith Jimmy Smith	1,182 1,636	78 116		15.2 14.1	72t 62	8 6		
2000	Jimmy Smith	1,213	91		13.3	65t	8		
2001	Jimmy Smith	1,373	112		12.3	35t	8		
2002 2003	Jimmy Smith	1,027	80 54		12.8 14.9	47 67	7 4		
2003	Jimmy Smith Jimmy Smith	805 1,172	74		15.8	65	6		
2005	Jimmy Smith	1,023	70)	14.6	45t	6		
2006	Matt Jones	643	41		15.7	49	4		
			CORING						
YEAR 1995	PLAYER Mike Hollis	TD 0	TDR 1	DP 0	PAT 27	FG 2 I	PAT PO	87	
1995	Mike Hollis	0	0	0	27 27	20 30	0	87 117	
1997	Mike Hollis	Ö	Ö	ŏ	41	31	Ö	134	
1998	Mike Hollis	0	0	0	45	21	0	108	
1999 2000	Mike Hollis Mike Hollis	0 0	0 0	0	37 33	31 24	0	130 105	
2000	Mike Hollis	0	0	0	29	18	0	83	
2002	Stacey Mack	9	9	Ö	0	0	Ŏ	54	
2003	Seth Marler	0	0	0	30	20	0	90	
2004	Josh Scobee	0	0	0	21	24	0	93	
2005 2006	Josh Scobee Josh Scobee	0 0	0 0	0	38 41	23 26	0	107 119	
2000	00011 000000		RETU			20		110	
YEAR	PLAYER	NO		YARD	S AVG	LG	Т	D	
1995	Desmond Howard	24	8	246	10.3	40		0	
1996	Chris Hudson	32	12	348	10.9	60		0	
1997	Reggie Barlow	36	16	412	11.4	52		0	
1998 1999	Reggie Barlow Reggie Barlow	43 38	14 17	555 414	12.9 10.9	85t 74t		1	
2000	Reggie Barlow	36 29	14	200	6.9	21		0	
2001	Damon Gibson	38	22	333	8.8	24		0	
2002	Bobby Shaw	25	17	310	12.4	69t		1	
2003	David Allen	27	15	324	12.0	52		0	

2004 2005	Jermaine Lewis Alvin Pearman		23 49	7 15	227 410	9.9 8.4	50 24	0	
2006	Alvin Pearman	KI	32 CKOF	16 E RET	283	8.8	29	0	
YEAR	PLAYER			YARDS	AVO		LG	TD	
1995 1996 1997 1998 1999	Jimmy Smith Randy Jordan Willie Jackson Reggie Barlow Reggie Barlow	•	24 26 32 30 19	540 553 653 747 396	22.5 21.3 20.4 24.9 20.8	5 3 4 9	89t 73 38 91 56	1 0 0 0	
2000 2001 2002 2003 2004 2005	Shyrone Stith Damon Gibson Elvis Joseph David Allen Jermaine Lewis Derrick Wimbush		33 26 27 41 21 39	785 511 562 831 386 955	23.8 19.7 20.8 20.3 18.4 24.5	7 3 3 4	47 35 53 61 26 91t	0 0 0 0 0	
2006	Maurice Jones-Drev		31 NTER	860	27.7	7	93t	1	
YEAR	PLAYER			YARDS	AVO	2	LG	TD	
1995 1996	Harry Colon Chris Hudson Kevin Hardy Dave Thomas Travis Davis	•	3 2 2 2 2 2	46 25 19 7 0	15.3 12.5 9.5 3.5 0.0	3 5 5 5	41 21 13 8 0	0 0 0 0	
1997 1998 1999	Deon Figures Aaron Beasley Chris Hudson Aaron Beasley		5 3 3 6	48 35 10 200	9.6 11.7 3.3 33.3	6 7 3 3	32 34 8 93t	0 0 0 2	
2000	Rayna Stewart Donovin Darius Mike Logan Hardy Nickerson Aaron Beasley		2 2 2 3 3	37 26 14 4 0	18.5 13.0 7.0 1.3 0.0)) 3	24 21 14 2 0	0 0 0 0	
2002 2003 2004 2005	Marlon McCree Mike Peterson Donovin Darius Rashean Mathis Rashean Mathis		6 3 5 5 5	129 8 80 42 79	21.8 2.7 16.0 8.4 15.8	5 7 0 4	53 7 37 21 41t	0 0 0 0	
2006	Rashean Mathis		8	146	18.3		55	Ó	
			PU	NTING	ì				
YEAR	PLAYER Pryon Porkor	NO	YARDS	AV(LG 62	BL
1995 1996 1997 1998 1999 2000 2001 2002 2003 2004 2005 2006	Bryan Barker Bryan Barker Bryan Barker Bryan Barker Bryan Barker Bryan Barker Chris Hanson Chris Hanson Mark Royals Chris Hanson Chris Hanson Chris Hanson Chris Hanson Chris Hanson	82 69 66 85 78 76 82 81 45 84 82 72	3,591 3,016 2,964 3,824 3,260 3,194 3,573 3,583 1,852 3,592 3,517 2,920	43. 44. 45. 41. 42. 43. 44. 41. 42. 42. 40.	7 35.6 9 38.8 0 38.5 8 36.9 0 34.4 6 37.1 2 37.6 2 34.8 8 35.5 9 36.9	8 8 8 8 11 12 12 12 12 12 12 12 12 12 12 12 12	3 16 3 27 1 28 6 32 5 29 2 24 0 27 5 9 28 1 33	63 62 64 65 83 65 59 64 51 69 74 58	0 0 0 0 0 0 0 0
YEAR	PLAYER		SACKS		EAR	PLAYE		TACK	(LES
1995 1996 1997 1998 1999 2000 2001 2002 2003 2004 2005 2006	Joel Smeenge Clyde Simmons Clyde Simmons Joel Smeenge Tony Brackens Tony Brackens Tony Brackens Marcus Stroud, John Tony Brackens Greg Favors, John I Reggie Hayward Bobby McCray		4.0 7.5 8.5 7.5 12.0 7.5 11.0 erson 6.5	19 5 19 5 19 6 19 6 20 6 20 6 20 6 20 6 20 6 20 6 20	995 996 997 998 999 900 001 002 903 904 905	Bryan S Eddie F Bryan S Kevin H Kevin H Kevin H	Schwartz Robinson Schwartz Iardy Iardy Jickersor iner eterson eterson		161 165 165 186 153 149 230 188 167 178 190

1995 STATISTICS (4-12)

67

110 361 3.3 26 2

41 186 4.5 21 0

21 62 3.0 10 0

5

9 18 2.0 5 0

3 17 5.7

410 1705

504 2003

NO YDS AVG LG TD

53 589

41 527 12.9 35 2

30 368 12.3 28 3

29 280 9.7 18 3

26 276 10.6 24

22 288 13.1 33 3

21 190 9.0 38

18 131

16

3 20 6.7

275 3144

304 3584

2 19 9.5 16 0

2

13 155 11.9

PUNTING NO YDS AVG NETTB INLG B

24

2

2

29

243 15.2 39 0

127

89 17.8 71t

6

46

11 5.5 6 0

48 48.0 48t

17 17.0 17 0

12 12.0 12 0

2 2.0 2 0

0 0.0 0 0

178 11.9

82 3591 43.8 38.6 5 19 63 0

82 3591 43.8 38.6 5 19 63 0

61 2564 42.0 36.1 6 30 58 1

NO FCYDS AVGLGTD

8 246 10.3 40 0

0 -7 -3.5 -1 0

0 6 3.0 9 0

0 -2 -2.0 -2 0 8 243 8.4 40 0

45 11 323 7.2 25 0

NO YDS AVG LG TD

404 21.3 47

323 21.5 39

41 20.5 21

0

540 22.5 89t

178 17.8 24

32 16.0 21 0

9 9.0 9 0

1 5 5.0 5 74 1532 20.7 94t

54 1278 23.7 95t

0.0

16 16 1.0 10

32 6.4 13 0

NO YDS AVG LG TD

3.8 480

8.0

4.2 27t

7.3

18.1

5.5

6.0

0

19

34 0

71t 19

11.8 68t 28

AVG LG TD

41

7.2 27t

4

RUSHING

Stewart

Brunell

Dunbar

Maston

Jordan

Cobb

Beuerlein

Johnson

Howard

Jaguars Opponents

RECEIVING

Jackson

Mitchell

Tillman

Howard

J. Smith

Stewart

Maston

Griffith

Marsh

Jordan

Keith

Laro

Dunbai

Jaguars

Colon

Williams

Goganious

Washington

Carrington

Smeenge

Grow

Clark

Opp.

Dumas

Jaguars

Opponents

PUNT RET.

Howard

Givins

Tillman

Jackson

Jaguars

J. Smith

Jackson

Marsh

Howard

Dunbar

Jordan

Griffith

Maston

Jaguars

Opponents

Opponents

KICKOFF RET.

Opponents

Christopherson

INTERCEPTIONS NO YDS

Givins

Christopherson

Head Coach: Tom Coughlin

DATE	OPPONENT	SCORE	W	L ATT		
Sept. 3	HOUSTON	3-10	L	72,363		
Sep. 10	at Cincinnati	17-24	L	48,318		
Sep. 17	at N.Y. Jets	10-27	L	49,970		
Sep. 24	GREEN BAY	14-24		66,744		
Oct. 1	at Houston	17-16	W	36,346		
Oct. 8	PITTSBURGH	20-16	W	72,042		
Oct. 15	CHICAGO			72,020		
Oct. 22	at Cleveland	23-15	W	64,405		
Oct. 29	at Pittsburgh	7-24	L	54,516		
Nov. 5	Open date					
Nov. 12	SEATTLE	30-47	L	71,290		
Nov. 19	at Tampa Bay	16-17	L	71,629		
Nov. 26	CINCINNATI	13-17	L	68,249		
Dec. 3	at Denver	23-31	L	72,231		
Dec. 10	INDIANAPOLIS	31-41	L	66,099		
Dec. 17	at Detroit	0-44	L	70,204		
Dec. 24	CLEVELAND	24-21	W	66,007		
		JA	x	OPP		
TOTAL F	IRST DOWNS	283	3	320		
Rushii	ng	100)	121		
Passir	ng	154	4	177		
Penalt	ty	29	9	22		
3rd Do	own: Made/Att.	74/20	5 10	07/222		
3rd Do	own Pct.	36.		48.2		
4th Do	own: Made/Att.	6/18	5	10/16		
4th Do	own Pct.	40.0)	62.5		

Rushing	100	121
Passing	154	177
Penalty	29	22
3rd Down: Made/Att.	74/205	107/222
3rd Down Pct.	36.1	48.2
4th Down: Made/Att.	6/15	10/16
4th Down Pct.	40.0	62.5
POSSESSION AVG.	28:37	31:23
TOTAL NET YARDS	4495	5515
Average Per Game	280.9	344.7
Total Plays	962	1030
Average Per Play	4.7	5.4
NET YARDS RUSHING	1705	2003
Average Per Game	106.6	125.2
Total Rushes	410	504
NET YARDS PASSING	2790	
Average Per Game	174.4	219.5
Sacked/Yards Lost	57/354	17/72
Gross Yards	3144	3584
Att./Comp.	495/275	509/304
Completion Pct.	55.6	59.7
Had Intercepted	15	13
PUNTS/AVERAGE	82/43.8	61/42.0
NET PUNTING AVG.	38.6	36.1
PENALTIES/YARDS	121/970	
FUMBLES/BALL LOST	23/13	22/11
TOUCHDOWNS	31	46
Rushing	9	17
Passing	19	28
Returns	3	1

BY PERIODS	1	2	3	4	OT PTS
Jaguars	64	67	28 1	16	0 275
Opponents	75	138	91 10	00	0 404

SCORING 1	D	RU	PA	RT	PAT	FG	s	TP
Hollis	0	0	0	0	27/28	20/27	0	87
Jackson	5	0	5	0			0	32
Smith	5	0	3	2			0	30
Brunell	4	4	0	0			0	24
Givins	3	0	3	0			0	18
Stewart	3	2	1	0			0	18
Tillman	3	0	3	0			0	18
Dunbar	2	2	0	0			0	12
Mitchell	2	0	2	0			0	12
Christopherso	n1	1	0	0			0	6
Howard	1	0	1	0			0	6
Jordan	1	0	1	0			0	6
Washington	1	0	0	1			0	6
Jaguars :	31	9	19	3	27/282	20/27	0:	275
Opponents	46	17	1	45/452	27/31	14	404	

2-point conversions: W. Jackson, Jaquars 1-3. Opponents 0-1

PASSING	ATT	CMP	PCT	YARDS	YDS/ATT	TD	INT	LG	SK/YDS	RATING
Brunell	346	201	58.1	2168	6.27	15	7	45	39/238	82.6
Beuerlein	142	71	50.0	952	6.70	4	7	71t	17/103	60.5
Johnson	7	3	42.9	24	3.43	0	1	19	1/13	12.5
Jaguars	495	275	55.6	3144	6.35	19	15	71t	57/354	75.0
Opponents	509	304	59.7	3584	7.04	28	13	68t	17/72	88.9

Standings: Fifth in AFC Central

FGS	1-19 2	20-29	30-39	40-49	50+
Hollis	0/0	7/9	7/8	4/7	2/3
Jaguars	0/0	7/9	7/8	4/7	2/3
Opponents	2/	2 10/1	0 9/	9 5/8	1/2

Hollis: (36N, 26G), (29G), (34G), (), (22G), (53G, 32G), (47N, 49G, 40G, 54N), (31G), (), (26G, 50G, 29G), (22G), (41N, 47B, 36G, 39G), (47G), (27B, 37G), (27N), (42G, 21G, 34G)

Opponents: (19G), (42G, 48N), (21G, 48G), (47N, 49G), (29G, 53G, 32G, 52N), (41G, 19G, 22G), (25G, 21G, 20G), (36G, 29G, 21G), (36G), (25G), (33G), (31G), (38G), (22G, 44G), (38G, 39G, 33G), (40N)

SACKS

Smeenge 4.0, Davey 3.0, Lageman 3.0, Logan 3.0, Mayfield 1.5, Pritchett 1.5, Frase 1.0, Jaguars 17. Opponents 57.

TACKLES (Solo, Assists, Total)

Schwartz (88-73-161), Goganious (59-73-132), Pritchett (50-51-101), Colon (58-22-80), J. Williams (49-30-79), Davey (39-36-75), Smeenge (40-33-73), V. Clark (59-10-69), Washington (57-8-65), Lageman (35-20-55), Dumas (36-18-54), M. Williams (26-23-49), T. Davis (30-11-41), Thomas (32-7-39), Mayfield (18-16-34), McManus (15-16-31), Frase (16-13-29), Carrington (14-4-18), Logan (10-6-16), Grow (4-5-9), Stephens (3-6-9), Carter (3-5-8), Sheppard (6-1-7), Hall (5-1-6), Green (4-2-6), R. Clark (1-4-5), Miller (0-2-2), Thompson (0-2-2)

USUAL STARTING LINEUP

OFFENSE

WR	Ernest Givins (9)
	Jimmy Smith (4)
I.T.	Tony Roselli (12)

I G Shawn Bouwens (9) Jeff Novak (7)

Dave Widell (16) RG Tom Myslinski (9) Ben Coleman (5)

RT Brian DeMarco (16) TF Rich Griffith (15)

Pete Mitchell (5) WR Willie Jackson (10)

Desmond Howard (6) QB Mark Brunell (10)

Steve Beuerlein (6) RB James Stewart (8) Vaughn Dunbar (6)

FB Le'Shai Maston (10)

DEFENSE

Joel Smeenge (11) LT Kelvin Pritchett (16) RT Don Davey (12) RE Jeff Lageman (11)

Paul Frase (5) SLB Keith Goganious (10) James Williams (6)

MLB Brvan Schwartz (9) Keith Goganious (5)

WLB Mark Williams (10) Joel Smeenge (4) LCB Vinnie Clark (16)

RCB Mickey Washington (16)

LS Harry Colon (11) Travis Davis (5)

RS Mike Dumas (8) Harry Colon (5)













1996 STATISTICS (9-7)

Head Coach: Tom Coughlin								
DATE	OPPONENT	SCORE	W/	L ATT				
Sep. 1	PITTSBURGH	24-9	W	70,210				
Sep. 8	HOUSTON	27-34	L	66,468				
Sep. 15	at Oakland	3-17	L	46,291				
Sep. 22	at New England (C	OT)25-28	L	59,446				
Sep. 29	CAROLINA	24-14	W	71,537				
Oct. 6	at New Orlean	is 13-17	L	34,231				
Oct. 13	N.Y. JETS	21-17	W	65,699				
Oct. 20	at St. Louis	14-17	L	60,066				
Oct. 27	at Cincinnati	21-28	L	45,890				
Nov. 3	Open date							
Nov. 10	BALTIMORE	30-27	W	64,628				
Nov. 17	at Pittsburgh	3-28	L	58,879				
Nov. 24	at Baltimore (O	T) 28-25	W	57,384				
Dec. 1	CINCINNATI	30-27	W	57,408				
Dec. 8	at Houston	23-17	W	20,196				
Dec. 15	SEATTLE	20-13	W	66,134				
Dec. 22	ATLANTA	19-17	W	71,449				
Dec. 28	at Buffalo	30-27	W	70,213				
Jan. 4	at Denver	30-27	W	75,678				
Jan. 12	at New Engla	nd 6-20	L	60,190				

	JAX	OPP
TOTAL FIRST DOWNS	325	316
Rushing	90	110
Passing	208	181
Penalty	27	25
3rd Down: Made/Att.	87/208	93/211
3rd Down Pct.	41.8	44.1
4th Down: Made/Att.	5/8	3/8
4th Down Pct.	62.5	37.5
POSSESSION AVG.	31:18	28:42
TOTAL NET YARDS	5760	5095
Average Per Game	360.0	318.4
Total Plays	1038	993
Average Per Play	5.5	5.1
NET YARDS RUSHING	1650	1781
Average Per Game	103.1	111.3
Total Rushes	431	447
NET YARDS PASSING	4110	3314
Average Per Game	256.9	207.1
Sacked/Yards Lost	50/257	37/237
Gross Yards	4367	3551
Att./Comp.	557/353	509/291
Completion Pct.	63.4	57.2
Had Intercepted	20	13
PUNTS/AVERAGE	69/43.7	71/42.0
NET PUNTING AVG.	69/35.6	71/34.5
PENALTIES/YARDS 1	127/1006	97/800
FUMBLES/BALL LOST	29/10	26/14
TOUCHDOWNS	33	37
Rushing	13	9
Passing	19	24
Returns	1	4
BY PERIODS 1 2	3 4	OT PTS

Opponent	S	70	11	1	ဝ၁	80	3	J	ა၁
SCORING	TD	RU	PA	RT	P	AΤ	FG	s	TP
Hollis	0	0	0	0	27/2	273	0/36	0.	117
Stewart	10	8	2	0				0	60
Smith	7	0	7	0				0	42
Brunell	3	3	0	0				0	22
McCardell	3	0	3	0				0	22
Jackson	3	0	3	0				0	20
Means	3	2	1	0				0	18
Rison	2	0	2	0				0	12
Mitchell	1	0	1	0				0	6
Washingto	n 1	0	0	1				0	6
Jaguars	33	13	19	1	27/	273	0/36	O:	325

80 80 94

Jaguars

Opponents37 9 24 433/3526/34 0335 2-point conversions: Brunell 2, McCardell 2, Jackson 1, Jaguars 5-6. Opponents 1-2

PASSING	ATT	CMP	PCT	YARDS	YDS/ATT	TD	INT	LGSK/YDS	RATING
Brunell	557	353	63.4	4367	7.84	19	20	62 50/257	84.0
Jaguars	557	353	63.4	4367	7.84	19	20	62 50/257	84.0
Opponent	s 509	291	57.2	3551	6.98	24	13	63t 37/237	83.9

P	osts	easoi	n: 2-1		
RUSHING	NO	YDS	AVG	LG	TD
Stewart	190	723	3.8	34	8
Means	152	507	3.3	35	2
Brunell	80	396	5.0	33	3
Maston	8	22	2.8	7	0
Jackson	1	2	2.0	2	0
Jaguars	431	1650	3.8	35	13
Opponents	447	1781	4.0	76	9
RECEIVING	NO	YDS	AVG	LG	TD
McCardell	85	1129	13.3	52	3
Smith	83	1244	15.0	62	7
Mitchell	52	575	11.1	30	- 1

RECEIVING	NO	YDS	AVG	LG	TD
McCardell	85	1129	13.3	52	3
Smith	83	1244	15.0	62	7
Vitchell	52	575	11.1	30	1
Rison	34	458	13.5	61t	2
Jackson	33	486	14.7	58	3
Stewart	30	177	5.9	21t	2
Brown	17	141	8.3	16	0
Means	7	45	6.4	11t	1
Maston	6	54	9.0	17	0
Griffith	5	53	10.6	18	0
Hallock	1	5	5.0	5	0
Jaguars	353	4367	12.4	62	19
Opponents	291	3551	12.2	63t	24

INTERCEPTIONS	NO	YDS	AVG	LG	TD
Hudson	2	25	12.5	21	0
Hardy	2	19	9.5	13	0
Thomas	2	7	3.5	8	0
Davis	2	0	0.0	0	0
Brackens	1	27	27.0	27	0
Hall	1	20	20.0	20	0
Clark	1	15	15.0	15	0
Washington	1	1	1.0	1	0
Beasley	1	0	0.0	0	0
Jaguars	13	114	8.8	27	0
Opponents	20	370	18.5	92t	3

PUNTING	NO	YDS	AVG	NET	тв	INLG	В
Barker	69	3016	43.7	35.6	8	16 62	0
Jaguars	69	3016	43.7	35.6	8	16 62	0
Opp.	71	2979	42.0	34.5	9	1970	0

PUNT RET.	NO	FCYDS AVG LG T	D
Hudson	32	12 348 10.9 60	0
McCardell	1	1 2 2.0 2	0
Thomas	1	0 1 1.0 1	0
Jaguars	34	13 351 10.3 60	0
Opponents	44	7 400 9.1 40	0
		VDC AVC IC T	

KICKOFF RET.	NO	YDS	AVG	LG	TD
Jordan	26	553	21.3	73	0
Brooks	17	412	24.2	36	0
Bullard	7	157	22.4	36	0
Jackson	7	149	21.3	27	0
Bell	6	119	19.8	28	0
Griffith	2	24	12.0	16	0
Maston	2	49	24.5	29	0
Jaguars	67	1463	21.8	73	0
Onnonente	71	1674	23.6	62	0

Standings: Second in AFC Central

FGS	1-19	20-29	30-39	40-49	50+
Hollis	2/2	9/9	12/14	5/8	2/3
Jaguars	2/2	9/9	12/14	5/8	2/3
Opponents	0/0	16/16	5/7	5/10	0/1

Hollis: (52G), (38G, 37G, 31N), (33G), (42N, 27G), (53G), (48N, 36G, 19G), (35G,40G), (), (25G, 46G, 40G, 39G, 19G, 39G), (23G, 42G), (36G, 24G), (40G), (29G, 41N, 34G), (25G, 46G, 40G, 39G, 39G, 20G), (51N, 34G, 38G, 31G), (36G, 19G, 39G), (23G, 26G, 22G, 42G). Opponents: (48G, 29G, 23G), (32G, 29G), (32G), (23G, 30G, 29G, 44N, 41G, 40G), (45N), (27G), (20G, 36N), (25G), (), (21G, 21G), (51N), (21G, 29G, 41G, 33G, 49N), (42B, 22G, 34G), (44N, 27G), (27G, 24G), (46G, 30N)

SACKS

Simmons 7.5, Brackens 7.0, Hardy 5.5, Smeenge 5.0, Lageman 4.5, Pritchett 2.0, Beasley 1.0, Jurkovic 1.0, Robinson 1.0, Davey 0.5, T. Davis 0.5, Hudson 0.5, Jaguars 37, Opponents 50.

TACKLES (Solo, Assists, Total)
Robinson (67-98-165), Hardy (65-65-130), McManus (57-62-119), Washington (65-9-74), Jurkovic (39-33-72), Simmons (25-41-66), Brackens (43-22-65), T. Davis (40-25-65), Hudson (50-14-64), Lageman (46-16-64), Hall (42-18-60), Davey (26-34-60), Smeenge (20-23-43), Schwartz (20-22-42), Pritchett (17-22-39), Thomas (33-3-36), Massey (30-4-34), Beasley (25-6-31), Clark (15-1-16), Boyer (3-4-7), Frase (1-6-7), Logan (4-0-4), Brooks (4-0-4), Bell (2-1-3), A. Davis (0-2-2)

USUAL STARTING LINEUP

OFFENSE

WR Andre Rison (9) Jimmy Smith (7) Tony Boselli (16) LG Ben Coleman (16) Dave Widell (14) RG Brian DeMarco (9) Rich Tylski (7) Leon Searcy (16) Derek Brown (14) Pete Mitchell (7) WR Keenan McCardell (15) OB Mark Brunell (16) RB James Stewart (11) Natrone Means (4) FB Le'Shai Maston (8)

DEFENSE

Joel Smeenge (10) LE Jeff Lageman (6) Don Davey (11) RT John Jurkovic (14) Clyde Simmons (13) Kevin Hardy (15) Tom McManus (11) WLB Eddie Robinson (15) Aaron Beasley (5) Dave Thomas (5) Vinnie Clark (4) RCB Mickey Washington (16) LS Dana Hall (9) Travis Davis (7) RS Chris Hudson (16)

1997 STATISTICS (11-5)

пеаа	oach: 10m	Cougni	III
DATE	OPPONENT	SCORE	W/L ATT
Aug. 31	at Baltimore	28-27	W 61,018
Sep. 7	NY. GIANTS	40-13	W 70,581
Sept. 14	Open date		
Sep. 22	PITTSBURGH	30-21	W 73,016
Sep. 28	at Washington	12-24	L 74,421
Oct. 5	CINCINNATI	21-13	W 67,128
Oct. 12	PHILADELPHI	IA38-21	W 69,150
Oct. 19	at Dallas	22-26	L 64,464
Oct. 26	at Pittsburgh (O'	T) 17-23	L 57,011
Nov. 2	at Tennessee	30-24	W 27,208
Nov. 9	KANSAS CITY	24-10	W 70,444
Nov. 16	TENNESSEE	17- 9	W 70,070
Nov. 23	at Cincinnati	26-31	L 55,158
Nov. 30	BALTIMORE	29-27	W 63,712
Dec. 7	NEW ENGLAN	ID20-26	L 73,446
Dec. 14	at Buffalo	20-14	W 41,231
Dec. 21	at Oakland	20-9	W 40,032
Dec. 27	at Denver	17-42	L 74,481

	JAX	OPP
TOTAL FIRST DOWNS	308	318
Rushing	103	107
Passing	187	190
Penalty	18	21
3rd Down: Made/Att.		102/226
3rd Down Pct.	39.2	45.1
4th Down: Made/Att.		12/23
4th Down Pct.	41.7	52.2
POSSESSION AVG.	29:40	30:20
TOTAL NET YARDS	5424	5238
Average Per Game	339.0	327.4
Total Plays	998	1035
Average Per Play	5.4	5.1
NET YARDS RUSHING	1720	1734
Average Per Game	107.5	108.4
Total Rushes	454	
NET YARDS PASSING	3704	
Average Per Game	231.5	219.0
Sacked/Yards Lost	40/218	48/331
Gross Yards	3922	3835
Att./Comp.	504/313	532/320
Completion Pct.	62.1	60.2
Had Intercepted	9	14
PUNTS/AVERAGE	66/44.9	
NET PUNTING AVG.	66/38.8	73/34.4
PENALTIES/YARDS	110/914	90/800
FUMBLES/BALL LOST	17/11	26/15
TOUCHDOWNS	43	39
Rushing	20	12
Passing	20	24
Returns	3	3

SCORING	TD	RU	PAI	RT	PAT	FG	s	TF
Hollis	0	0	0	04	41/413	1/36	0.	134
Means	9	9	0	0			0	54
Stewart	9	8	1	0			0	54
McCardell	5	0	5	0			0	30
Mitchell	4	0	4	0			0	24
Smith	4	0	4	0			0	24
Jackson	2	0	2	0			0	14
Brunell	2	2	0	0			0	12
Hudson	2	0	0	2			0	12
Jones	2	0	2	0			0	12
Barlow	1	0	0	1			0	6
Brown	1	0	1	0			0	6
Hallock	1	0	1	0			0	6
Johnson	1	1	0	0			0	6
Jaguars	43	20	20	34	11/413	1/36	03	394
Opponent	s39	12	24	33	31/321	7/25	03	318

2-point conversions: Jackson 1, Jaguars

117 111

Opponents 65 91 58 98 6 318

BY PERIODS

Jaguars

1-2, Opponents 1-6										
PASSING	ATT	CMP	PCT	YARDS	YDS/ATT	TD	INT	LG	SK/YDS	RATING
Brunell	435	264	60.7	3281	7.54	18	7	75	33/189	91.2
Matthews	40	26	65.0	275	6.88	0	0	43	1/0	84.9
Johnson	28	22	78.6	344	12.29	2	2	40	6/29	111.9
Barker	1	1	100.0	22	22.0	0	0	22	0/0	118.8
Jaguars	504	313	62.1	3922	7.78	20	9	75	40/218	92.0
Opponents	532	320	60.2	3835	7.21	24	14	64t	48/331	86.3

4 OT PTS

66 100 0 394

Postseason:	0-1

RUSHING	NO	YDS	AVG	LG	TD
Means	244	823	3.4	20	9
Stewart	136	555	4.1	33	8
Brunell	48	257	5.4	15	2
Johnson	10	34	3.4	25t	1
Hallock	4	21	5.3	11	0
Jackson	3	14	4.7	13	0
Matthews	1	10	10.0	10	0
Shelton	6	4	0.7	2	0
Jordan	1	2	2.0	2	0
Barker	1	0	0.0	0	0
Jaguars	454	1720	3.8	33	20
Opponents	455	1734	3.8	30	12
RECEIVING	NO	YDS	AVG	LG	TD
McCardell	85	1164	13.7	60	5
Smith	82	1324	16.1	75	4
Stewart	41	336	8.2	40	1
Mitchell	35	380	10.9	33	4

McCardell	85	1164	13.7	60	5
Smith	82	1324	16.1	75	4
Stewart	41	336	8.2	40	1
Mitchell	35	380	10.9	33	4
Hallock	18	131	7.3	23	1
Jackson	17	206	12.1	45	2
Means	15	104	6.9	21	0
Brown	8	84	10.5	21	1
Jones	5	87	17.4	26t	2
Barlow	5	74	14.8	29	0
Hall	1	22	22.0	22	0
Moore	1	10	10.0	10	0
Jaguars	313	3922	12.5	75	20
Opponents	320	3835	12.0	64t	24

NTERCEPTIONS	NO	YDS	AVG	LG	TD
igures	5	48	9.6	32	0
Hudson	3	26	8.7	23	0
Γhomas	2	34	17.0	23	0
Davis	1	23	23.0	23	0
Корр	1	9	9.0	9	0
Beasley	1	5	5.0	5	0
Robinson	1	0	0.0	0	0
Jaguars	14	145	10.4	32	0
Opponents	9	184	20.4	47t	2

PUNTINGNO YDS AVG NETTB INLG B Barker 66 2964 44.9 38.8 8 27 64 0 65 2964 44.9 38.8 8 27 64 0 73 3060 41.9 34.4 7 20 72 1

PUNT RET.	NO	FCYDSAVG LG TD
Barlow	36	16 412 11.4 52 0
Jaguars	36	16 41211.4 52 0
Opponents	29	7 241 8.3 25 0

KICKOFF RET.	NO	YDS	AVG	LG	TD
Jackson	32	653	20.4	38	0
Barlow	10	267	26.7	92t	1
Logan	10	236	23.6	39	0
Mitchell	2	17	8.5	12	0
Davis	1	9	9.0	9	0
Hallock	- 1	6	6.0	6	0
Moore	- 1	36	36.0	36	0
Parker	- 1	9	9.0	9	0
Jaguars	58	1233	21.3	92t	1
Opponents	77	1730	22.5	85	0

Standings: Second in AFC Central

FGS	1-19	20-29	30-39	40-49	50+
Hollis	2/2	12/14	8/9	7/9	2/2
Jaguars	2/2	12/14	8/9	7/9	2/2
Opponents	1/1	3/3	9/12	4/8	0/1

Hollis: (43N), (29G, 52G, 35N, 42G), (29N, 20G, 45G, 38N, 27G), (30G, 42G, 25G, 47G), (27N), (38G), (), (20G), (30G,30G, 37G), (52G), (23G), (21G, 35G, 29G, 25G), (41G, 42G, 31G, 29G, 22G), (44N), (19G, 47G), (19G, 23G)

Opponents: (33G, 25G), (), (40B), (33N, 41G), (), (43N), (37G, 21G, 63N), (19G), (33N, 36G, 41N), (45G), (41N, 35G), (20G), (), (44G, 41G, 33G, 39G, 32N), (38G, 31G), (33G)

Simmons 8.5, Brackens 7.0, Smeenge 6.5, Lageman 5.0, Davey 3.0, Pritchett 3.0, Hardy 2.5, Wynn 2.5, Davis 2.0, Robinson 2.0, Boyer 1.5, Hamilton 1.0, Kopp 1.0, Tuaolo 1.0, Schwartz 0.5, Jaguars 48, Opponents 40.

TACKLES (Solo, Assists, Total)

Schwartz (69-96-165), Robinson (70-91-161), T. Davis (88-28-116), Thomas (75-13-88), Hudson (61-19-80), Hardy (34-39-73), Simmons (31-40-71), Figures (60-3-63), Brackens (36-26-62), Wynn (25-35-60), Lageman (26-30-56), Smeenge (25-30-55), Davey (16-38-54), Pritchett (20-24-44), Boyer (27-16-43), Payne (13-19-32), Beasley (26-5-31), Tuaolo (12-14-26), Kopp (7-7-14), Hall (11-3-14), Devine (7-1-0), Jurkovic (4-2-0), White (3-3-6), Logan (5-0-5), Hamilton (2-1-3), Brooks (1-1-2), Parker (0-1-1)

USUAL STARTING LINEUP

OFFENSE

WH	JIMMY SMITH (16)
LT	Tony Boselli (12)
LG	Ben Coleman (12)
С	Dave Widell (12)
	Michael Cheever (4)
RG	Rich Tylski (11)
	Brian DeMarco (5)
RT	Leon Searcy (16)
TE	Pete Mitchell (12)
	Derek Brown (8)
WR	Keenan McCardell (16)
QB	Mark Brunell (14)
RB	Natrone Means (11)
	James Stewart (5)
FB	Tv Hallock (7)

DEFENSE

LE	Jeπ Lageman (16)
LT	Renaldo Wynn (8)
	Kelvin Pritchett (5)
RT	Don Davey (10)
	Seth Payne (5)
RE	Clyde Simmons (13
SLB	Kevin Hardy (11)

MLB Bryan Schwartz (16) WLB Eddie Robinson (13) LCB Dave Thomas (9)

Aaron Beasley (7) RCB Deon Figures (9)

Dave Thomas (7) Travis Davis (16) RS Chris Hudson (16)





STATISTICS (11-5)

		7	000	3 51
	1		330	
Head Coach: Tom	Cough	lin		
	SCORE		L ATT	RUSHIN
Sep. 6 at Chicago	24-23		55,614	Taylor
Sep. 13 KANSAS CITY	21-16		69,821	Stewart
Sep. 20 BALTIMORE	24-10		67,069	Brunell
Sep. 27 at Tennessee	27-22		34.656	Banks
Oct. 4 Open date	21 22	**	04,000	Jones
Oct. 12 MIAMI	28-21	۱۸/	74.051	Shelton
Oct. 18 at Buffalo	16-17		77,635	Quinn
Oct. 25 at Denver	24-37		75,217	Howard
Nov. 1 at Baltimore	45-19		68,915	Whitted
Nov. 8 CINCINNATI	24-11		67,040	Martin
Nov. 15 TAMPA BAY	29-24		72,974	Jaguar
Nov. 22 at Pittsburgh	15-30		59,124	Oppone
Nov. 29 at Cincinnati	34-17		55,432	Орроне
Dec. 6 DETROIT	37-22		70,717	RECEIV
Dec. 13 TENNESSEE	13-16		65.657	Smith
Dec. 20 at Minnesota	10-50	_	64.363	McCarc
Dec. 28 PITTSBURGH	21-3		74.143	Taylor
Jan. 3 NEW ENGLANI			71.139	Mitchel
Jan. 10 at N.Y. Jets	24-34		78.817	Barlow
oan. To at N. I. Jets	24-04	-	70,017	Shelton
	JAX		OPP	Jones
TOTAL FIRST DOWNS	287		309	Stewart
Rushing	111		108	Banks
Passing	153	3	178	Whitted
Penalty	23	3	23	Jones
3rd Down: Made/Att	94/220)	81/222	Moore
3rd Down Pct.	42.7	7	36.5	Crocket
4th Down: Made/Att	4/8	3	10/20	Howard
4th Down Pct.	50.0)	50.0	Jaguar
POSSESSION AVG.	28:59	9	31:01	Oppone
TOTAL NET YARDS	5214		5559	
Avg. Per Game	325.9	9	347.4	INTERC
Total Plays	989		1057	Beasley
Avg. Per Play	5.3		5.3	Hudson
NET YARDS RUSHING	2102		2000	Hardy
Avg. Per Game	131.4		125.0	Davis
Total Rushes	487		450	Devine
NET YARDS PASSING	3112		3559	Figures
Avg. Per Game	194.5		222.4	Thomas
Sacked/Yards Lost	39/231		30/209	Jaguar
Gross Yards	3343		3768	Oppon
Att./Comp.	463/269		77/325	Oppoin
Completion Pct.	58.1		56.3	PUNTIN
Had Intercepted	12		13	Barker
PUNTS/AVERAGE	85/45.0		78/43.5	Jaguar
NET PUNTING AVG.	85/38.5)	78/34.0	Onn

Returns						4		4
BY PERIO	DS		1	2	3			PTS
Jaguars		100) 1	27	81	84	0	392
Opponents	s	42	2 1	38	53	105	0	338
2000		ъ.,	_				_	
SCORING					PAT			TP
Hollis	0	0	0		5/45	21/26		108
Taylor	17	14	3	0			0	102
Smith	8	0	8	0			0	48
McCardell	6	0	6	0			0	38
Jones	4	0	4	0			0	24
Stewart	3	2	1	0			0	18
Mitchell	2	0	2	0			0	12
Banks	1	1	0	0			0	6
Barlow	1	0	0	1			0	6
Beasley	1	0	0	1			0	6
Darius	- 1	0	0	1			0	6
Quinn	1	1	0	0			0	6
Shelton	1	1	0	0			0	6
Whitted	1	0	0	1			0	6
Jaguars	47	19	24	44	5/45	21/26	0	392

121/898 109/953

9

23

Logan

Jaguars

Opponents

Opponents

18/8

47

19

24

PENALTIES/YARDS

TOUCHDOWNS

Rushing

Passing

FUMBLES/BALL LOST

Opponents36 9 23 430/3030/35 0 338 2-point conversions: McCardell, Jaguars 1-2. Opponents 1-6

PASSING	ATT	CMP	PCT	YARDS	YDS/ATT	TD	INT	LG	SK/YDS	RATING
Brunell	354	208	58.8	2601	7.35	20	9	78t	28/172	89.9
Quinn	64	34	53.1	387	6.05	2	3	64	9/49	62.4
Martin	45	27	60.0	355	7.89	2	0	67t	2/10	99.8
Jaguars	463	269	58.1	3343	7.22	24	12	78t	39/231	87.1
Opponent	s 577	325	56.3	3768	6.53	23	13	79t	30/209	80.1

P	ostse	asor	n: 1-1		
RUSHING	NO	YDS	AVG	LG	TD
Taylor	264	1223	4.6	77t	14
Stewart	53	217	4.1	30	2
Brunell	49	192	3.9	18	C
Banks	26	140	5.4	51	1
Jones	39	121	3.1	21	C
Shelton	30	95	3.2		1
Quinn	11	77	7.0	17	1
Howard	7	16	2.3	5	C
Whitted	3	13	4.3	16	C
Martin	5	8	1.6	6	C
Jaguars	487	2102	4.3	77t	19
Opponents	450	2000	4.4	61	9
RECEIVING	NO	YDS	AVG	LG	TD
Smith	78	1182	15.2	72t	8
McCardell	64	892	13.9	67t	6
Taylor	44	421	9.6	78t	3
Mitchell	38	363	9.6	38	2
Barlow	11	168	15.3	31	C
Shelton	10	79	7.9	19	C
Jones	8	90	11.3	31t	4
Stewart	6	42	7.0	19	1
Ranke	- 1	20	5.0	10	(

Jaguars			12.4		24
Opponents	325	3768	11.6	79t	23
INTERCEPTIONS	NO	YDS	AVG	LG	TD
Beasley	3	35	11.7	34	0
Hudson	3	10	3.3	8	0
Hardy	2	40	20.0	24	0
Davis	2	34	17.0	34	0
Devine	- 1	0	0.0	0	0
Figures	1	0	0.0	0	0
Thomas	1	0	0.0	0	0
Jaguars	13	119	9.2	34	0
Opponents	12	216	18.0	78t	3
PUNTING NO Y	DS A	IVG N	IET TE	3 INL	GВ

20

9 9.0

9

4 4.0

5.0 10

9.0 9 0

3.0

61 30.5 55 0 9

4

2

0

0

			,,,,				_
Barker	85	3824	45.0	38.5	11 2	8 65	0
Jaguars	85	3824	45.0	38.5	11 2	865	0
Opp.	78	3395	43.5	34.0	8 1	767	0
PUNT RET	Γ.	NO	FC	YDS	AVG	LG.	ΤD
Barlow		43	14	555	12.9	85t	1

45

26 13.0 17

14 581 12.9 85t

40 11 332 8.3 25 0

76 1858 24.4 88t

KICKOFF RET.	NO	YDS	AVG	LG	TD
Barlow	30	747	24.9	91	0
Logan	18	414	23.0	53	0
Banks	5	133	26.6	65	0
Jones	2	-1	5	0	0
Mitchell	2	27	13.5	14	0
Fordham	1	0	0.0	0	0
Jones	1	21	21.0	21	0
McCardell	1	15	15.0	15	0
Sadowski	1	0	0.0	0	0
Moore	0	10		10	0
Jaguars	61	1366	22.4	91	0

Standings: First in AFC Central

FGS	1-19	20-29	30-39	40-49	50+
Hollis	1/1	8/10	8/9	4/5	0/1
Jaguars	1/1	8/10	8/9	4/5	0/1
Opponents	1/1	7/7	12/12	7/11	3/4

Hollis: (23G) (37N, 21N) (34G, 25B) (18G, 36G) (45N) (35G, 23G, 27G) (45G, 51N) (33G) (39G) (31G, 27G, 34G) () (23G, 47G) (44G, 43G, 30G) (21G, 29G) (25G) () Opponents: (45G, 35G, 42N, 19G) (36G, 43G, 29G) (25G) (34G, 32G, 32G) (54N) (24G) (31G, 63G, 32G) () (50G) (34G) (38G, 29G, 41G) (42N, 30G) (47N, 34G, 24G, 45G) (28G, 30G, 41G) (48G, 53G, 44G) (47N, 24G)

SACKS

Smeenge 7.5, Paup 6.5, Brackens 3.5, Pritchett 3.0, White 3.0, Smith 2.0, Hardy 1.5, Boyer 1.0, Wynn 1.0, Davis 0.5, Jurkovic 0.5, Jaguars 30, Opponents 39.

TACKLES (Solo, Assists, Total)

Hardy (100-86-186), Schwartz (49-64-113), Paup (56-50-106), Darius (61-44-105), Beasley (70-16-86), Thomas (51-18-69), Smeenge (24-42-66), T. Davis (44-20-64), Hudson (44-20-64), Jurkovic (23-38-61), Wynn (25-33-58), McManus (17-32-49), Brackens (26-22-48), Figures (37-9-46), White (18-20-38), Pritchett (23-14-37), Logan (16-13-29), Boyer (11-15-26), F. Smith (9-17-26), Curry (4-11-15), Payne (5-8-13), Mason (5-4-9), Hamilton (2-3-5), Settles (3-1-4), McElmurry (2-1-3), Threats (1-1-2), Devine (1-0-1)

USUAL STARTING LINEUP

OFFENSE

Jimmy Smith (15) LT Tony Boselli (15) LG Ben Coleman (15) Quentin Neujahr (16) RG Brian DeMarco (8) Rich Tylski (7)

RT Leon Searcy (15) TF Pete Mitchell (16) Damon Jones (7) WR Keenan McCardell (15)

OB Mark Brunell (14) Fred Taylor (12) RR Daimon Shelton (8)

DEFENSE

LE Joel Smeenge (14) John Jurkovic (9) Kelvin Pritchett (5) John Jurkovic (7) Kelvin Pritchett (4) Renaldo Wynn (4) RE Tony Brackens (8) Renaldo Wynn (7) SLB Bryce Paup (16) Bryan Schwartz (12) MLB

Tom McManus (4) WLB Kevin Hardy (16) LCB Aaron Beasley (15) RCB Dave Thomas (12)

Deon Figures (4) LS Donovin Darius (13) RS Chris Hudson (13)



1999 STATISTICS (14-2)

nead Coach: form Cougnilli									
DATE	OPPONENT	SCORE	W	/L	ATT				
Sep. 12	SAN FRANCIS								
Sep. 19	at Carolina	22-20	W	64	,261				
Sep. 26	TENNESSEE	19-20	L	61	,502				
Oct. 3	at Pittsburgh	17-3	W	57	,308				
Oct. 11	at N.Y. Jets	16-6	W	78	,216				
Oct. 17	CLEVELAND	24-7	W	62	,047				
Oct. 24	Open date								
Oct. 31	at Cincinnati	41-10	W	49	,138				
Nov. 7	at Atlanta	30-7	W	68	,466				
Nov. 14	BALTIMORE	6-3	W	67	,391				
Nov. 21	NEW ORLEAN	NS41-23	W	69	,772				
Nov. 28	at Baltimore	30-23	W	68	,428				
Dec. 2	PITTSBURGH	20-6	W	68	,806				
Dec.13	DENVER	27-24	W	71	,357				
Dec. 19	at Cleveland	24-14	W	72	,038				
Dec. 26	at Tennessee	14-41							
Jan. 2	CINCINNATI	24-7	W	70	,532				
Jan. 15	MIAMI	62-7	W	75	,173				
Jan. 23	TENNESSEE	14-33	L	75	,206				
		JA			PP				
	IDOT DOWNIO		1		2/18				

Head Coach: Tom Coughlin

	UMA	OFF
TOTAL FIRST DOWNS	331	248
Rushing	116	72
Passing	194	159
Penalty	21	17
3rd Down: Made/Att	92/230	72/215
3rd Down Pct.	40.0	33.5
4th Down: Made/Att	5/10	5/20
4th Down Pct.	50.0	25.0
POSSESSION AVG.	31:57	28:03
TOTAL NET YARDS	5586	4334
Avg. Per Game	349.1	270.9
Total Plays	1085	951
Avg. Per Play	5.1	4.6
NET YARDS RUSHING	2091	1444
Avg. Per Game	130.7	90.3
Total Rushes	514	373
NET YARDS PASSING	3495	2890
Avg. Per Game	218.4	180.6
Sacked/Yards Lost	36/221	57/373
Gross Yards	3716	3263
Att./Comp.	535/320	521/291
Completion Pct.	59.8	55.9
Had Intercepted	11	19
PUNTS/AVERAGE	78/41.8	96/41.4
NET PUNTING AVG.	78/36.9	96/34.5
PENALTIES/YARDS	90/755	93/728
FUMBLES/BALL LOST	18/7	31/11
TOUCHDOWNS	42	24
Rushing	20	6
Passing	16	18
Returns	6	0

SCORING	TD	RU	PA	RT	PAT	FG S	TP
Hollis	0	0	0	03	37/373	31/380	130
J. Stewart	13	13	0	0		0	78
J. Smith	6	0	6	0		0	38
F. Taylor	6	6	0	0		0	36
McCardell	5	0	5	0		0	32
Jones	4	0	4	0		0	24
Beasley	2	0	0	2		0	12
Brady	1	0	1	0		0	8
Brunell	1	1	0	0		0	8
Barlow	1	0	0	1		0	6
Brackens	1	0	0	1		0	6
Craft	1	0	0	1		0	6
Whitted	1	0	0	1		0	6
Team	0	0	0	0		2	4
Smeenge	0	0	0	0		1	2

BY PERIODS

Jaguars Opponents

Jaguars	42	20 16	637/3731/38	3	39
Opponent	s24	6 18	022/2217/18	0	21

PASSING	ATT	СМР	PCT	YARDS	YDS/ATT	TD	INT	LG	SK/YDS	RATING
Brunell	441	259	58.7	3060	6.94	14	9	62	29/174	82.0
Fiedler	94	61	64.9	656	6.98	2	2	25t	7/47	83.5
Jaguars	535	320	59.8	3716	6.95	16	11	62	36/221	82.3
Opponents	521	291	55.9	3263	6.26	18	19	65t	57/373	71.0

4 OT PTS 61 109 103 123 0 396

44 81 40 52 0 217

	Post	seaso	n: 1-	1	
RUSHING	NO	YDS	AVG	LG	TD
J. Stewart	249	931	3.7	44t	13
Taylor	159	732	4.6	52	6
Brunell	47	208	4.4	15	1
Banks	23	82	3.6	21	0
Howard	13	55	4.2	22	0
Mack	7	40	5.7	19	0
Fiedler	13	26	2.0	15	0
Whitted	- 1	9	9.0	9	0
Barker	1	6	6.0	6	0
Shelton	1	2	2.0	2	0
Jaguars	514	2091	4.1	52	20
Opponents	373	1444	3.9	46	6

RECEIVING	NO	YDS	AVG	LG	TD
J. Smith	116	1636	14.1	62	6
McCardell	78	891	11.4	49	5
Brady	32	346	10.8	30	1
J. Stewart	21	108	5.1	19	0
Jones	19	221	11.6	31	4
Barlow	16	202	12.6	31	0
Banks	14	137	9.8	38	0
Shelton	12	87	7.3	13	0
Taylor	10	83	8.3	41	0
Howard	1	8	8.0	8	0
Wiegert	1	-3	-3.0	-3	0
Jaguars	320	3716	11.6	62	16
Opponents	291	3263	11.2	65t	18

INTERCEPTIO	NSNO	YDS	AVG	LG	TD
Beasley	6	200	33.3	93t	2
Darius	4	37	9.3	29	0
Thomas	2	36	18.0	36	0
Brackens	2	16	8.0	16t	1
Bryant	2	0	0.0	0	0
McElmurry	1	26	26.0	26	0
Marts	1	10	10.0	10	0
Boyer	1	5	5.0	5	0
Jaguars	19	330	17.4	93t	3
Onnonents	11	149	13.5	43	0

PUNTING	NOYDS AVGNET	TB INLG B
Barker	783260 41.836.9	6 32 83 0
Jaguars	783260 41.836.9	6 32 83 0
Opp.	963976 41.434.5	10 21 75 1

NO	FC	YDSAVG LG T	D
38	17	41410.9 74t	1
6	4	41 6.8 19	0
1	0	7 7.0 7	0
45	21	46210.374t	1
37	12	259 7.0 36	0
N	n vi	os ave let	n
	38 6 1 45 37	38 17 6 4 1 0 45 21 37 12	6 4 41 6.8 19 1 0 7 7.0 7 45 21 46210.374t

KICKOFF RET.	NO	YDS	AVG	LG	TD
Barlow	19	396	20.8	56	0
Whitted	8	187	23.4	98t	1
Mack	6	112	18.7	32	0
Banks	5	78	15.6	20	0
Jackson	3	58	19.3	23	0
McCardell	2	19	9.5	10	0
Chamblin	1	6	6.0	6	0
Logan	1	25	25.0	25	0
Shelton	1	0	0.0	0	0
Jones	0	0			0
Jaguars	46	881	19.2	98t	1
Opponents	64	1474	23.0	66	0

2-point conversions: Brady, Brunell, Mc-Cardell, Smith, Jaguars 4-5, Opponents 0-2

Standings: First in AFC Central

FGS	1-19	20-29	30-39	40-49	50+
Hollis	0/0	12/13	8/9	10/15	1/1
Jaguars	0/0	12/13	8/9	10/15	1/1
Opponents	0/0	3/3	5/6	8/8	1/1

Hollis: (41G,32G,50G,42G) (36G,40G,31G,49N) (42G) (27G,41G) (32G,44G,21G) (20G,36G,24G) (43G,21G) (27G,48B,24G,34G) (28G,28G,41N) (45G,32G) () (25G,32G) (49G,23G) (49N,41G,48N) () (34N,27G,28N) Opponents: (42G) () (44G,48G) (48G) (33G,42G) () (29G) () (23G) (52G,39N) (46G,31G,33G) (40G,38G) (40G) ()

(30G,20G) () SACKS

Brackens 12.0, Hardy 10.5, Walker 10.0, Smeenge 5.0, Boyer 4.0, Lake 3.5, L. Smith 3.0, Marts 2.0, Beasley 1.5, Payne 1.5, Wynn 1.5, Paup 1.0, Curry 0.5, Jaguars 57, Opponents 36.

TACKLES (Solo, Assists, Total)
Hardy (87-66-153), Darius (68-47-115),
Marts (66-46-112), Bryant (64-14-78), Brackens (47-29-76), Lake (56-15-71), Walker (34-37-71), Beasley (55-12-67), Payne (20-40-60), Smeenge (28-28-56), Paup (23-29-52), Boyer (23-20-43), Wynn (9-28-37), McElmurry (21-7-28), L. Smith (10-14-24), Thomas (12-3-15), Curry (4-6-10), McManus (5-4-9), Leroy (2-6-8), R. Stewart (3-5-8), Upshaw (4-4-8), Schwartz (3-3-6)

USUAL STARTING LINEUP

OFFENSE WR Jimmy Smith (16)

LT	Tony Boselli (16)
LG	Ben Coleman (12)
С	John Wade (16)
RG	Zach Wiegert (12)
	Rich Tylski (8)
RT	Leon Searcy (16)
TE	Kyle Brady (12)
	Damon Jones (8)
WR	Keenan McCardell (15)
QB	Mark Brunell (15)
RB	Fred Taylor (9)
	James Stewart (7)
EB	Daimon Sholton (0)

DEFENSE

FS

LE	Renaldo Wynn (10)
	Joel Smeenge (7)
LT	Gary Walker (16)
RT	Seth Payne (16)
RE	Tony Brackens (15)
SLB	Bryce Paup (14)
MLB	Lonnie Marts (16)
WLB	Kevin Hardy (16)
LCB	Fernando Bryant (16)
RCB	Aaron Beasley (16)
SS	Donovin Darius (16)

Carnell Lake (16)





2000 STATISTICS (7-9)

YDS AVG LG

12

0

0

18

TD

8

3

0

22

0

0

0

0

0

1 0 46 0

9t

2

NO

292 1399 4.8

48 236 4.9 16 2

54 145 2.7 14

28 112 4.0 19

20 55 2.8 12 2.5

21 52

3 28 9.3 20

2 8 4.0 4

2

2 2 1.0 2 n

436 1685

NO YDS AVG LG

94 1207 12.8 67t

91 1213 13.3 65t

64

36 240 6.7 19 2

14 154 11.0 45

13 137 10.5 37t

12 153 12.8 48

4 48 12.0 16

3 26 8.7 13 0

333

INTERCEPTIONS NO YDS AVG LG

2 26 13.0 21 0

2 14 7.0

12 145 12.1

11 149 13.5

PUNTINGNO YDS AVGNETTB INLG B 76 3194 42.0 34.4 5 29 65 0 117 39.0 32.3

> 14 5 108 7.7 18 0 25 8.3 22

33 785 23.8 47

11

6 104 17.3 35 0

4

4 67 16.8 20 0

3 1.5

-2 1.0

-6 -0.9

4.2

729 11.4 36

28.0 28 28

11.9 67t

13.2 77t

12 0

12.0

7 N

12

37 18.5 24

39 39.0 39 0

12 12.0 12 0

10 10.0 10

0 0.0 0

0 0.0

79 3311 41.9 34.3 6 29 65

90 3822 42.5 37.0 8 25 67 1

NO FCYDS AVG LG TD

29 14 200 6.9 21

46 19 333 7.2 22

NO YDS AVG LG

224 20.4 27 0

93 23.3 28 0

50 25.0 30

0 0.0 0 0

0 0.0

73 1523 20.9

21.3

62 1323

38 7 478 12.6 82t 1

3947

258 3407

3.9 45t 14

RUSHING

A. Johnson

F. Taylor

Brunell

Mack

Stith

Howard

Soward

Shelton

Dukes

Quinn

Martin

Jaguars

Opponents

RECEIVING

McCardell

J. Smith

F. Taylor

Soward

Whitted

Shelton

Howard

Barlow

Jones

Jaguars

Opponents

R. Stewart

Logan

Boyer

Beasley

Nickerson

Brackens

Bryant

Hardy

Jaguars

Lindsey

Jaguars

Soward

McCardell Jaguars

Opponents

KICKOFF RET.

Stith

Barlow

Mack

Soward

Whitted

J. Williams

Fordham

Jaguars

Opponents

Leroy

PUNT RET.

Opp.

Opponents

A. Johnson

Brady

J. Williams

Head Coach: Tom (Cough	lin	
DATE OPPONENT S	SCORE	W/	L ATT
Sept. 3 at Cleveland	27-7	W	72,418
Sept. 10at Baltimore	36-39	L	68,843
Sept. 17CINCINNATI	13-0	W	45,653
Sept. 25at Indianapolis	14-43	L	56,816
Oct. 1 PITTSBURGH	13-24	L	64,351
Oct. 8 BALTIMORE	10-15	L	65,194
Oct. 16 at Tennessee	13-27	L	68,498
Oct. 22 WASHINGTON	16-35	L	69,061
Oct. 29 at Dallas (OT)	23-17	W	63,554
Oct. 5 Open date			
Nov. 12 SEATTLE	21-28	L	68,063
Nov. 19 at Pittsburgh	34-24	W	50,925
Nov. 26 TENNESSEE	16-13	W	65,454
Dec. 3 CLEVELAND	48-0	W	51,262
Dec. 10 ARIZONA	44-10	W	53,472
Dec. 17 at Cincinnati	14-17	L	50,469
Dec. 23 at N.Y. Giants	25-28	L	77,924
	JA	X	OPP
TOTAL FIRST DOWNS	31	8	252
Rushing	10	9	85
Passing	19	3	144
Penalty	1	6	23

	JAX	OPP
TOTAL FIRST DOWNS	318	252
Rushing	109	85
Passing	193	144
Penalty	16	23
Third Down: Made /Att	.100/235	74/203
Third Down Pct.	42.6	36.5
Fourth Down: Made/At	tt. 5/14	4/8
Fourth Down Pct.	35.7	50.0
POSSESSION AVG.	31:32	28:28
TOTAL NET YARDS	5690	4845
Average per Game	355.6	302.8
Total Plays	1080	934
Average Per Play	5.3	5.2
NET YARDS RUSHING	2032	1685
Average per Game	127.0	105.3
Total Rushes	481	436
NET YARDS PASSING	3658	3160
Average per Game	228.6	197.5
Sacked/Yards Lost	54/289	40/247
Gross Yards	3947	3407
Attempts/Completions		458/258
Completion Pct.	61.1	56.3
Had Intercepted	15	12
PUNTS/AVERAGE	79/41.9	90/42.5
NET PUNTING AVERAGE	E79/34.3	90/37.0
PENALTIES/YARDS	95/703	96/814
FUMBLES/BALLS LOST	27/14	26/18
TOUCHDOWNS	40	39

BY PERIODS	- 1	2	3	4	OT	PTS
Jaguars	69	142	74	76	6	367
Opponents	59	88	61	119	0	327

18

22

23

Rushing

Passing

Returns

SCORING	TD	RU	PA	RT	PAT	FG	s	TP
Hollis	0	0	0	03	33/33	24/26	0.	105
F. Taylor	14	12	2	0			0	84
J. Smith	8	0	8	0			0	48
McCardell	5	0	5	0			0	30
Brady	3	0	3	0			0	20
Lindsey	0	0	0	0	5/5	5/7	0	20
Whitted	3	0	3	0			0	18
Brunell	2	2	0	0			0	12
Howard	1	1	0	0			0	6
A. Johnson	n 1	1	0	0			0	6
Mack	1	- 1	0	0			0	6
Soward	1	0	1	0			0	6
Stith	1	1	0	0			0	6
Jaguars	40	18	22	03	38/38	29/33	0	367

Opponents39 14 23 236/36 17/24 1327 2-point conversions: Brady, Jaquars 1-1.

Opponents 2-3

PASSING	ATT	CMP	PCT	YARDS	YDS/ATT	TD	INT	LGSK/YDS	RATING
Brunell	512	311	60.7	3640	7.1	20	14	67t 54/289	84.0
Martin	33	22	66.7	307	9.30	2	1	65t 0/0	104.0
Jaguars	545	333	61.1	3947	7.24	22	15	67t 54/289	85.2
Opponent	s 458	258	56.3	3407	7.44	23	12	77t 40/247	85.8

Standings: Fourth in AFC Central

FGS	1-19	20-29	30-39	40-49	50+
Hollis	0/0	6/7	8/8	7/8	3/3
Lindsey	2/2	0/0	1/3	2/2	0/0
Jaguars	2/2	6/7	9/11	9/10	3/3
Opponen	ts 2/2	6/7	4/5	5/10	0/0

Hollis: (50G,25G) (36G, 45G, 48G, 34G, (49G, 31N)

Opponents: () (44G) (44N, 47N) (41G, 22G) (19G) (47G, 32G, 43G, 21G, 24G) (26G, 44N, 28G) () (19G) () (40G, 42N) (30G, 38G, 28N) () (47N, 32G) (27G) (39N)

Brackens 7.5, Smeenge 6.0, Beasley 5.0, Walker 5.0, Boyer 3.5, Wynn 3.5, Hardy 3.0, Payne 2.0, Darius 1.0, Logan 1.0, Nickerson 1.0, Spicer 1.0, Meier 0.5, Jaguars 40, Opponents 54.

TACKLES (Solo, Assists, Total)

Hardy (88-61-149), Darius (80-32-112), Slaughter (45-63-108), Brackens (47-31-78), Nickerson (34-41-75), Payne (32-42-74), Walker (30-38-68), Logan (50-11-61), Bryant (42-15-57), Wynn (26-29-55), Beasley (45-8-53), Boyer (21-24-45), R. Stewart (28-11-39), Smeenge (13-18-31), L. Smith (11-19-30), Craft (24-5-29), Storz (10-15-25), K. Thomas (17-3-20), Meier (11-6-17), Marts (5-9-14), Leroy (5-8-13), Clark (3-3-6), Spicer (2-2-4), Swift (0-1-1)

USUAL STARTING LINEUP

OFFENSE

WR	Jimmy Smith (14)
LT	Tony Boselli (16)
LG	Brad Meester (16)
С	Jeff Smith (12)
RG	Brenden Stai (16)
RT	Zach Wiegert (8)
	Todd Fordham (8)
TE	Kyle Brady (16)
WR	Keenan McCardell (16)
QB	Mark Brunell (16)
RB	Fred Taylor (13)
FB	Daimon Shelton (9)

DEFENSE

Renaldo Wynn (14)
Gary Walker (14)
Seth Payne (16)
Tony Brackens (16)
Kevin Hardy (6)
Lonnie Marts (2)
T.J. Slaughter (7)
Hardy Nickerson (4)
Kevin Hardy (10)
Brant Boyer (4)

LCB Fernando Bryant (14) RCB Aaron Beasley (14) SS Donovin Darius (16) Ravna Stewart (9) Mike Logan (7)

2001 STATISTICS (6-10)

Head Coach: Tom Coughlin

		W.	L.	ATT
PITTSBURGH	21-3	W	63,	785
TENNESSEE	13-6	W	65,	994
CLEVELAND	14-23	L	57,	875
at Seattle	15-24	L	54,	524
OPEN DATE				
BUFFALO •	10-13	L	58,	893
at Baltimore	17-18	L	69,	439
at Tennessee	24-28	L	68,	798
CINCINNATI	30-13	W	57,	161
at Pittsburgh	7-20	L	62,	644
BALTIMORE	21-24	L	53,	530
GREEN BAY				
at Cincinnatti	14-10	W	44,	920
at Cleveland	15-10	W	72,	818
at Minnesota	33-3	W	64,	150
KANSAS CIT	Y ● 26-30	L	59,	396
at Chicago	13-33	L	66,	944
ckout				
	JA)	<u>(</u>	0	PP_
	PITTSBURGITENNESSEE CLEVELAND at Seattle OPEN DATE BUFFALO at Baltimore at Tennessee CINCINNATI at Pittsburgh BALTIMORE GREEN BAY at Cincinnatti at Cleveland at Minnesota KANSAS CITT	PITTSBURGH 21.3 TENNESSEE 13-6 CLEVELAND● 14-23 at Seattle OPEN DATE BUFFALO● 10-13 at Baltimore at Tennessee 24-28 CINCINNATI at Pittsburgh BALTIMORE 21-24 at Cincinnattl 14-10 at Cleveland at Cleveland at Cleveland at Minnesota KANSAS CITY●26-30 at Chicago 13-33 ckout	PITTSBURGH 21-3 W TENNESSEE 13-6 W CLEVELAND● 14-23 L at Seattle OPEN DATE BUFFALO● 10-13 L at Baltimore at Tennessee 24-28 L CINCINNATI at Pittsburgh 7-20 L BALTIMORE 21-24 L GREEN BAY 21-28 L at Cincinnatti 14-10 W at Minnesota 4 Minnesota (SANSA) CITY ●26-30 L at Chicago 13-33 L KANSAS CITY ●26-30 L at Chicago 13-33 [Basel 13-18]	TENNESSEE 13-6 W 65, CLEVELAND 4 14-23 L 57, at Seattle OPEN DATE BUFFALO 4 10-13 L 58, at Baltimore at Tennessee 24-28 L 66, CINCINNATI 30-13 W 57, at Pittsburgh 21-24 L 63, GREEN BAY 21-28 L 66, at Clincinnati 14-10 W 44, at Cleveland 1 the Seat Minnesot 3 W 64, KANSAS CITY ◆26-30 L 59, at Chicago (hour 13-33 L 66, ckout

	JAX	OPP
TOTAL FIRST DOWNS	289	300
Rushing	85	89
Passing	181	193
Penalty	23	18
Third Down: Made /At	t.70/198	87/227
Third Down Pct.	35.4	38.3
Fourth Down: Made/A	tt. 3/12	5/18
Fourth Down Pct.	25.0	27.8
POSSESSION AVG.	28:01	31:59
TOTAL NET YARDS	4840	5070
Average per Game	302.5	316.9
Total Plays	969	1056
Average Per Play	5.0	4.8
NET YARDS RUSHING	1600	1611
Average per Game	100.0	100.7
Total Rushes	372	469
NET YARDS PASSING	3240	3459
Average per Game	202.5	216.2
Sacked/Yards Lost	63/430	43/298
Gross Yards	3670	3757
Attempts/Completions	534/32	544/354
Completion Pct.	60.1	65.1
Had Intercepted	14	12
	82/43.6	
NET PUNTING AVERAGE		
PENALTIES/YARDS	97/710	96/834
FUMBLES/BALLS LOST		
TOUCHDOWNS	34	30
Rushing	11	15
Passing	20	13
Returns	3	2

S	CORING	TD	RU	PA	RT	PAT	FG	S	TΡ
Ē	lollis	0	0	0	0:	29/31	18/28	0	83
Λ	/lack	10	9	1	0			0	60
J	. Smith	8	0	8	0			0	48
Λ	/IcCardell	6	0	6	0			0	38
J	oseph	3	0	2	1			0	18
Е	Brady	2	0	2	0			0	12
Е	Battles	1	0	0	1			0	6
Е	Beasley	1	0	0	1			0	6
Е	Brunell	1	1	0	0			0	6
Е). Jones	1	0	1	0			0	6
Λ	/loreau	1	1	0	0			0	6
Е	Brackens	0	0	0	0			1	2
Ŀ	lolmes	0	0	0	0	1/1	0/0	0	1
J	aguars	34	11	20	3	30/32	18/28	22	94
•	nnonent	e30	15	13	2	28/28	26/35	വാ	28

49 83 90 72 0 294

43 89 75 79 0 286

BY PERIODS 1

Opponents

2-point conversions: McCardell, Jaguars 1-2, Opponents 0-2

-										
PASSING	ATT	CMP	PCT	YARDS	YDS/ATT	TD	INT	LG	SK/YDS	RATING
Brunell	473	289	61.1	3309	7.00	19	13	44	57/387	84.
Quinn	61	32	52.5	361	5.92	1	1	45	6/43	69.
Jaguars	534	321	60.1	3670	6.87	20	14	45	63/430	82.4
Opponents	544	354	65.1	3757	6.91	13	12	63	43/298	83.9

RUSHING	NO	YDS	AVG	LG	TD
Mack	213	877	4.1	54	9
Joseph	68	294	4.3	27	0
Brunell	39	224	5.7	38	1
Taylor	30	116	3.9	24	0
Quinn	8	42	5.3	27	0
Moreau	8	27	3.4	14	1
Gibson	2	19	9.5	18	0
Whitted	1	4	4.0	4	0
Hanson	2	0	0.0	0	0
Smith	1	-3	-3.0	-3	0
Jaguars	372	1600	4.3	54	11
Opponents	469	1611	3.4	40	15

RECEIVING	NO	YDS	AVG	LG	TD
Smith	112	1373	12.3	35t	8
McCardell	93	1110	11.9	45	6
Brady	36	386	10.7	20t	2
Mack	23	165	7.2	25	1
Dawkins	20	234	11.7	28	0
Joseph	18	183	10.2	29t	2
Jones	8	140	17.5	40	1
Washington	5	36	7.2	12	0
Whitted	2	17	8.5	10	0
Gibson	2	13	6.5	9	0
F. Taylor	2	13	6.5	11	0
Jaguars	321	3670	11.4	45	20
Opponents	354	3757	10.6	63	13

INTERCEPTION	IS NO	YDS	AVG	LG	TD
Nickerson	3	4	1.3	2	0
Beasley	3	0	0.0	0	0
Battles	2	26	13.0	26	0
Craft	2	4	2.0	4	0
Darius	1	39	39.0	39	0
McCree	1	10	10.0	10	0
Jaguars	12	83	6.9	39	0
Opponents	14	299	21.4	97t	2

PUNTING NO YDSAVG NETTB IN LG B Hanson 82 3577 43.6 37.1 12 24 59 0 823577 43.6 37.1 12 24 59 0 Jaguars Opp. 83335940.5 35.0 6 31 68 0

NO FCYDSAVG LGTD 38 22 333 8.8 24 0

PUNT RET.

Gibson

Jaguars Opponents			33 8.8 95 7.8		0
KICKOFF RET.	NO	YDS	AVG	LG1	ΓD
Gibson	26	511	19.7	35	0
Joseph	17	428	25.2	95t	1
Ross	8	150	18.8	26	0
Mack	2	49	24.5	31	0
Meier	2	14	7.0	8	0
Boyd	1	0	0.0	0	0
Price	1	4	4.0	4	0
Spicer	1	8	8.0	8	0
Jaguars	58	1164	20.1	95t	1
Onnonente	65	1266	10.5	40	Λ

Standings: Fifth in AFC Central

FGS	1-19	20-29	30-39	40-49	50+
Hollis	0/0	4/5	8/11	6/11	0/1
Jaguars	0/0	4/5	8/11	6/11	0/1
Opponents	0/0	11/12	4/5	10/15	1/3

Hollis: (22N) (35G, 37N, 39G) (42N) (32G, 48G 52N 48G) (41G) (40G) (38G) () (47N) (38N) (34G, 30G, 42N) (44N) (43G, 46G, 37G) (39G, 23G 21G, 21G) (28G, 42N) (36B)

Opponents: (41G) (47N, 22G, 43G) (35G, 28G, 30G) (40N, 25G) (41N, 39N, 30G, 46G) (49G, 28G) (51N, 46N) (26G, 52G) (48G, 28G) (41G, 41N) (52N, 29B) (47G) (29G) (32G) (47G, 40G, 29G) (47G, 23G, 25G, 22G)

SACKS

Brackens 11.0, Walker 7.5, Hardy 5.5, Payne 5.0, Wynn 5.0, K. Thomas 3.0, Spicer 2.0, Battles 1.0, McCree 1.0, Slaughter 1.0, Westmoreland 1.0, Jaguars 43, Opponents 63.

TACKLES (Solo, Assists, Total)

Nickerson (102-128-230), Darius (74-25-99), Hardy (61-37-98), Slaughter (50-42-92), Payne (46-40-86), Wynn (40-35-75), Walker (42-31-73), Brackens (41-30-71), Battles (50-14-64), Stroud (24-38-62), McCree (36-22-58), Bryant (50-6-56), Craft (48-8-56), Clark (20-28-48), K. Thomas (42-5-47), E. Thomas (15-29-44), Beasley (36-6-42), Spicer (22-19-41), Westmoreland (17-19-36), Meier (12-9-21), Posey (5-8-13), Tuipala (7-5-12), Wheeler (10-1-11), L. Smith (3-5-8), Boyd (2-2-4)

USUAL STARTING LINEUP

OFFE	ENSE
WR	Jimmy Smith (16)
LT	Todd Fordham (12)
	Tony Boselli (3)
LG	Brad Meester (16)
С	Jeff Smith (16)
RG	Zach Wiegert (16)
RT	Maurice Williams (16)
TE	Kyle Brady (16)
WR	Keenan McCardell (16)
QB	Mark Brunell (15)
RB	Stacey Mack (11)
FB	Patrick Washington (6)

DEFENSE

ᄕ	Renaido Wynn (16)
LT	Gary Walker (16)
RT	Seth Payne (16)
RE	Tony Brackens (12)
SLB	Kevin Hardy (9)
	Jeff Posey (5)
MLB	Hardy Nickerson (14)
WLB	T.J. Slaughter (6)
	Edward Thomas (4)
LCB	Fernando Bryant (9)
	Jason Craft (4)
RCB	Aaron Beasley (12)
SS	Donovin Darius (11)

Ainsley Battles (5) Marlon McCree (10) Ainsley Battles (6)





2002 STATISTICS (6-10)

Head (Coach: Tom	Cough	lin		
DATE		SCORE			П
	INDIANAPOLIS		L	56,5	
	at Kansas City	23-16	W	77,9	34
	Open date				
	NEW YORK JET			55,6	
Oct. 6	PHILADELPHIA		W	65,0	
Oct. 13		14-23	L	68,8	
	at Baltimore	10-17	L	69,1	
Oct. 27	HOUSTON	19-21	L	53,7	
Nov. 3		17-24	L	78,3	37
Nov. 10	WASHINGTON		W	66,6	
Nov. 17	at Houston	24-21	W	69,7	11
Nov. 24	at Dallas	19-21	L	62,2	04
Dec. 1	PITTSBURGH	23-25	L	55,2	60
Dec. 8	CLEVELAND	20-21	L	46,2	67
Dec. 15	at Cincinnati	29-15	W	42,0	92
Dec. 22	TENNESSEE.	10-28	L	51,0	33
Dec. 29	at Indianapolis	13-20	L	56,7	55
TV bla	ackout				
		JA	X	OP	P
	FIRST DOWNS	27		32	
Rushi	ng	10	5	11	2
Passi	ng	15	6	18	88
Penal			4	2	24
Third	Down: Made /A	tt.71/20	7	83/21	2
	Down Pct.	34.		39	.2
Fourt	h Down: Made//	Att. 18/2	6	11/2	20
	h Down Pct.	69.	2	55	
	SSION AVG.	28:3	9	31:2	21
	NET YARDS	485	1	533	
Avera	ge per Game	303.	2	333	.4
Total		95	9	104	12
	ge Per Play	5.	1		.1
NET YA	RDS RUSHING	208	9	207	
Avera	ge per Game	130.	6	129	.4
	Rushes	45	5	48	
NET YA	RDS PASSING	276	2	326	64
Avera	ge per Game	172.	6	204	.0
	ed/Yards Lost	42/25	7	36/22	24
	Yards	301		348	
Attem	pts/Completion	s462/26	8 8	19/31	4
Comp	oletion Pct.	58.	0	60	.5

BY PERIODS	1	2	3	4	от	PTS
Jaguars	41	102	72	113	0	328
Opponents	47	100	74	94	0	315

NET PUNTING AVERAGE81/37.6 65/32.1

81/44.2 65/38.7

96/717

35

14

19

2

89/685

12/6 20/13

38

19

Had Intercepted PUNTS/AVERAGE

PENALTIES/YARDS

TOUCHDOWNS

Rushing

Passing

Returns

FUMBLES/BALLS LOST

SCORING	TD	RU	PA	RT	PAT	FG	S	TP
Mack	9	9	0	0			0	54
Taylor	8	8	0	0			0	52
Smith	7	0	7	0			0	44
Seder	0	0	0	01	1/11	8/12	0	35
Epstein	0	0	0	01	13/13	5/9	0	28
Brady	4	0	4	0			0	24
Boyd	0	0	0	0	7/7	5/5	0	22
Garrard	2	2	0	0			0	12
Johnson	2	0	2	0			0	12
Lockett	2	0	2	0			0	12
Mitchell	2	0	2	0			0	12
Shaw	2	0	1	1			0	12
Cunningh	am0	0	0	0	2/2	1/1	0	5
Meier	0	0	0	0			1	2
Jaguars	38	19	18	13	33/33	19/27	2	328
Opponen	ts35	14	19	23	32/32	23/34	0	315

2-point conversions: Taylor 2. Smith. Jaguars 3-5, Opponents 2-3

ATT	СМР	PCT	YARDS	YDS/ATT	TD	INT	LG	SK/YDS	RATING
416	245	58.9	2788	6.70	17	7			85.7
46	23	50.0	231	5.02	1	2	22	7/40	53.8
0	0	0.00	0	0.00	0	0	0	1/7	0.0
462	268	58.0	3019	6.53	18	9	79t	42/257	82.5
s 519	314	60.5	3488	6.72	19	14	60t	36/224	81.5
	416 46 0 462	416 245 46 23 0 0 462 268	416 245 58.9 46 23 50.0 0 0 0.00 462 268 58.0	416 245 58.9 2788 46 23 50.0 231 0 0 0.00 0 462 268 58.0 3019	416 245 58.9 2788 6.70 46 23 50.0 231 5.02 0 0 0.00 0 0.00 462 268 58.0 3019 6.53	416 245 58.9 2788 6.70 17 46 23 50.0 231 5.02 1 0 0 0.00 0 0.00 0 462 268 58.0 3019 6.53 18	416 245 58.9 2788 6.70 17 7 46 23 50.0 231 5.02 1 2 0 0 0.00 0 0 0 462 268 58.0 3019 6.53 18 9	416 245 58.9 2788 6.70 17 7 79t 46 23 50.0 231 5.02 1 2 22 0 0 0.00 0 0 0 0 0 462 268 58.0 3019 6.53 18 9 79t	416 245 58.9 2788 6.70 17 7 79t 34/210 46 23 50.0 231 5.02 1 2 22 7/40 0 0 0.00 0 0 0 0 1/7 462 268 58.0 3019 6.53 18 9 79t 42/257

RUSHING	NO	YDS	AVG	LG	TD
Taylor	287	1314	4.6	63t	8
Mack	98	436	4.4	23	9
Brunell	43	207	4.8	27	0
Garrard	25	139	5.6	41t	2
Smith	1	2	2.0	2	0
Johnson	1	-9	-0.9	-9	0
Jaguars	455	2089		63t	19
Opponents	487	2071	4.3	44t	14
RECEIVING	NO	YDS	AVG	LG	TD
J. Smith	80	1027	12.8	47	7
Taylor	49	408	8.3	72	0
Shaw	44	525	11.9	48	1
Brady	43	461	10.7	42t	4
Mitchell	25	246	9.8	45	2
Mack	11	79	7.2	12	0
Johnson	9	187	20.8	79t	2
Lockett	5	76	15.2	35	2
Luzar	1	5	5.0	5	0
Jones	1	5	5.0	5	0
Jaguars	268	3019	11.3	79t	18
Opponents	314	3488	11.1	60t	19
INTERCEPTION	SNO	YDS	AVG	LG	TD
McCree	6	129	21.5	53	0
Craft	3	0	0.0	0	0
Bryant	1	26	26.0	26	0
Ayodele	1	22	22.0	22	0
Clark	1	7	7.0	7	0

PUNTING	NO	YDS	AVG NET	тв	INLG	E
Hanson	81	3583	44.2 37.6	10	27 64	(
Jaguars	81	3583	44.2 37.6	10	27 64	(
Opp.	65	2518	38.7 32.1	6	19 65	1

9 141 15.7 40t

Battles

Darius

Jaguars

Opponents

6.0

3.0

6 0

3 13.8 53 0

0

2

6

PUNT RET.	NO	FC	YDS	AVG	LG	TD
Shaw	25	17	310	12.4	69t	1
Charlton	1	0	0	0.0	0	0
Craft	1	0	1	1.0	1	0
Gibson	1	0	0	0.0	0	0
Jaguars	28	17	311	11.1	69t	1
Opponents	39	11	339	8.7	43	0

KICKOFF RET.	NO	YDS	AVG	LG	TD
Joseph	27	562	20.8	53	0
Mack	13	234	19.5	54	0
Charlton	10	236	23.6	32	0
Washington	5	35	7.0	11	0
Shaw	3	53	17.7	22	0
Lockett	- 1	-2	-2.0	-2	0
Luzar	- 1	0	0.0	0	0
Redmond	- 1	32	32.0	32	0
Spicer	- 1	12	12.0	12	0
Tuipala	- 1	3	3.0	3	0
Jaguars	62	1323	21.3	47	0
Opponents	73	1523	20.9	66	1

Standings: Fourth in AFC Central

FGS	1-19	20-29	30-39	40-49	50+
Seder	0/0	4/4	2/3	2/4	0/1
Epstein	0/0	3/3	2/3	0/2	0/1
Boyd	0/0	3/3	2/2	0/0	0/0
Cunningham	0/0	1/1	0/0	0/0	0/0
Jaguars	0/0	11/11	6/8	2/6	0/2
Opponents	2/2	7/7	7/12	5/11	2/2

Seder: () () () () () () (50N, 35N, 34G) (24G) (27G, 43G, 27G, 42G) (22G, 40N) (41N, 31G) 0 0 0 0 0 Boyd: () () () () () () () () () () () (33G, 22G) ()

(24G) (32G, 23G) Cunningham: () () () () () () () () () () (23G) ()

ŤĚAM: (52N, 27G) (26G, 43N) (44N) (34G, 31G) () (39N, 22G) (50N, 35N, 34G) (24G) (27G, 43G, 27G, 42G) (22G, 40N) (41N, 31G) (23G) (33G, 22G) () (24G) (32G, 23G) Opponents: (33B) (25G, 38G, 39G) (46G) (31G) (40G, 26G, 33G, 32N) (46N, 30G) (45N, 43G, 45G) (41N, 37N, 27G) (49N) () (33N) (25G, 29G, 30G, 46G, 33G, 50G) (42N, 36B) (51G, 18G, 25G) (46N) (19G,

SACKS

Henderson 6.5, Stroud 6.5, Coleman 5.0, Spicer 4.0, Ayodele 3.0, Clark 2.0, Meier 2.0, Brackens 1.0, Charlton 1.0, Darius 1.0, McCree 1.0, Rainer 1.0, L. Smith 1.0, Westmoreland 1.0, Jaguars Opponents 42.

TACKLES (Solo, Assists, Total)

Rainer (87-101-188), Clark (73-79-152), Darius (74-42-116), Ayodele (51-57-108, Slaughter (47-59-106), McCree (63-22-85), Stroud (40-39-79), Henderson (59-20-79), Bryant (61-6-67), Craft (55-11-66), Westmoreland (26-38-65), Coleman (27-27-54), Spicer (28-17-45), Smith (16-20-36), Meier (20-12-32), Battles (19-6-25), Thomas (23-1-24). Charlton (22-2-24). Brackens (8-8-16), Tuipala (1-4-5), Boyd (3-1-4), Bean (1-0-1), Colinet (1-0-1), Combs (0-1-1), Mills (0-1-1)

USUAL STARTING LINEUP

OFFENSE

Jimmy Smith (16) LT Zach Wiegert (5) Mike Pearson (11) I G Brad Meester (16) John Wade (16) RG Chris Naeole (16) RT Maurice Williams (5) Todd Fordham (9) TF Kyle Brady (16) WR Patrick Johnson (6) Bobby Shaw (10) QB Mark Brunell (16) Fred Taylor (16)

FB/TE Pete Mitchell (11) Patrick Washington (3)

DEFENSE

Marco Coleman (16) DT Marcus Stroud (16) DT John Henderson (13) Tony Brackens (5) Rob Meier (7) Paul Spicer (4) SLB Danny Clark (12) MIR Wali Rainer (14) T.J. Slaughte) WIR LCB Fernando Bryant (16) RCB Jason Craft (16) Donovin Darius (16) SS

Marlon McCree (16)

2003 STATISTICS (5-11)

Head Coach: Jack	Del Ri	О	
		W	
Sept. 7 at Carolina	23-24	L	72,134
Sept. 14BUFFALO	17-38	L	58,613
Sept. 21at Indianapolis	13-23	L	55,770
Sept. 28at Houston	20-24	L	70,041
Oct. 5 SAN DIEGO	27-21	W	48,954
Oct. 12 MIAMI	10-24	L	66,437
Oct. 19 OPEN DATE			, .
Oct. 26 TENNESSEE	17-30	L	55,918
Nov. 2 at Baltimore	17-24	L	69,486
Nov. 9 INDIANAPOLIS			45.037
Nov. 16 at Tennessee	3-10		68,809
Nov. 23 at N.Y. Jets	10-13		77,614
Nov. 30 TAMPA BAY	17-10	w	60,543
Dec. 7 HOUSTON®	27-0	w	43,363
Dec. 14 at New England		Ĺ	68,436
Dec. 21 NEW ORLEANS			49,207
Dec. 28 at Atlanta	14-21	L	70.266
TV blackout	14-21	_	10,200
+ IV blackout	JA	x	OPP
TOTAL FIRST DOWNS	30		276
Rushing	11	8	84
Passing	16		172
Penalty		4	20
Third Down: Made/At			92/218
Third Down Pct.	37.		42.2
Fourth Down: Made/			7/14
Fourth Down Pct.	50.		50.0
POSSESSION AVG.	30:0		29:51
TOTAL NET YARDS	535		4657
Average per Game	334.		291.1
Total Plays	102		976
Average Per Play	5.		4.8
NET YARDS RUSHING	207		1406
Average per Game	129.		87.9
Total Rushes	48		442
NET YARDS PASSING	328		3251
Average per Game	205.		203.2
Sacked/Yards Lost	28/13		24/134
Gross Yards	342		3385
Atts/Completions	515/30		510/303
	58.		59.4
Completion Pct.			
Had Intercepted	1		15
PUNTS/AVERAGE	69/41.		75/41.0
NET PUNTING AVE.	69/33.		75/34.1
PENALTIES/YARDS	108/89		103/881
FUMBLES/BALLS LOS			26/12
TOUCHDOWNS	3		37
Rushing		3	12
Passing	1	7	23

BY PERIODS	-1	2	3	4	ОТ	PTS
Jaguars	34	93	57	92	0	276
Onnonente	25	Ω1	57	100	0	221

Returns

SCORING	TD	RU	PA	RT	PAT	FG	s	TP
Marler	0	0	0	03	30/30	20/33	0	90
Taylor	7	6	1	0			0	42
Smith	4	0	4	0			0	24
T. Edwards	3	0	3	0			0	18
Toefield	3			0			0	18
Hatchette	2		2	0			0	12
Leftwich	2	2	0	0			0	12
Wrighster	2	0	2	0			0	12
Allen	1	0	1	0			0	6
Ayodele	1	0	0	1			0	6
Brady	1	0	- 1	0			0	6
Brunell	1	1	0	0			0	6
M. Edward	s 1	1	0	0			0	6
FMa'afala	1	- 1	0	0			0	6
Johnson	1	0	1	0			0	6
Lewis	1	0	1	0			0	6
Jaguars	31	13	17	13	80/30	20/33	0	276
Opp.	37	12	23	23	3/34	24/27	1	331

2-point conversions: Jaguars 0-1, Opp. 1-3

PASSING	ATT	СМР	PCT	YARDS	YDS/ATT	TD	INT	LG	SK/YDS	RATING
Leftwich	418	239	57.2	2819	6.74	14	16	84t	19/90	73.0
Brunell	82	54	65.9	484	5.90	2	0	65t	9/46	89.7
Garrard	12	9	75.0	86	7.17	1	0	28	0/0	122.2
Toefield	2	1	50.0	32	16.00	0	0	32	0/0	95.8
Royals	1	0	0.00	0	0.00	0	1	0	0/0	0.0
Jaguars	515	303	58.8	3421	6.64	17	17	84t	28/136	76.0
Opponents	510	303	59 4	3385	6 64	23	15	75t	24/134	82.0

RUSHING	NO	YDS	AVG	LG	TD
Taylor	345	1572	4.6	62	6
Toefield	53	212	4.0	30	2
uamatu-Ma'afa	ala 35	144	4.1	18	1
eftwich	25	108	4.3	18	2
Brunell	8	19	2.4	12	1
 I. Edwards 	7	13	1.9	3	1
Allen	4	8	2.0	6	0
ewis	1	6	6.0	6	0
Γ. Edwards	3	-9	-3.0	4	0
Jaguars	481	2073	4.3	62	13
Opponents	442	1406	3.2	29t	12

RECEIVING	NO	YDS	AVG	LG	TD
Smith	54	805	14.9	67	4
Taylor	48	370	7.7	60t	1
T. Edwards	35	487	13.9	84t	3
M. Edwards	31	226	7.3	32	0
Brady	29	281	9.7	26	1
Johnson	17	253	14.9	28	1
Hankton	17	166		22	0
Hatchette	15	203	13.5	45	2
Toefield	14	105	7.5	16	1
Wrighster	13	150	11.5	30	2
Stokes	13	116	8.9	22	0
Allen	6	60	10.0	31	1
Lewis	4	100	25.0	65t	1
Redmond	3	67	22.3	29	0
Luzar	3	30	10.0	21	0
Fuamatu-Ma'af	ala 1	2	2.0	2	0
Jaguars	303	3421	11.3	84t	17
Opponents	303	3385	11.2	75t	23

INTERCEPTION	SNO	YDS	AVG	LG	TD
Peterson	3	8	2.7	7	0
Craft	2	29	14.5	21	0
Ayodele	2	15	7.5	13	0
Mathis	2	0	0.0	0	0
Cooper	1	12	12.0	12	0
Brackens	1	4	4.0	4	0
Darius	1	4	4.0	4	0
Trapp	1	4	4.0	4	0
Spicer	1	2	2.0	2	0
Bryant	1	0	0.0	0	0
Jaguars	15	78	5.2	21	0
Opponents	17	198	11.6	52	- 1

PUNTING	NO	YDS	AVG NET	тв	INLG	В
Royals	45	1852	41.2 34.8	5	9 51	0
Hanson	23	1001	43.5 31.1	- 1	4 58	1
Jaguars	69	2853	41.3 33.5	6	13 58	1
Opp.	75	3077	41.0 34.1	7	24 58	0

PUNT RET.	NO	EC	VDS	AVG	16	TD
Allen				12.0		
Lewis	5	-		9.0		
Mathis	2	3		3.5	_	0
Jaguars	34	18	376	11.1	52	0
Opponents	40	3	420	10.5	40	0

KICKOFF RET.	NO	YDS	AVG	LG	TD
Allen	41	831	20.3	61	0
Toefield	14	272	19.4	35	0
Lewis	6	111	18.5	26	0
M. Edwards	2	44	22.0	24	0
Redmond	1	21	21.0	21	0
T. Edwards	1	20	20.0	20	0
Brady	1	10	10.0	10	0
Mathis	- 1	7	7.0	7	0
Jaguars	67	1316	19.6	61	0
Onnonente	58	1227	21 2	58	0

Standings: Third in AFC South

1-19	20-29	30-39	40-49	50+
0/0	10/11	4/8	5/12	1/2
0/0	10/11	4/8	5/12	1/2
0/0	8/8	9/9	6/8	1/2
	0/0 0/0	0/0 10/11 0/0 10/11	0/0 10/11 4/8 0/0 10/11 4/8	0/0 10/11 4/8 5/12

Marler: (40G, 55B) (48N, 44G) (46N, 49G, 41N, 37G) (29G, 20G) (53G, 27G) (20G, 31N) (49G) (24G) () (44N, 39G) (36N, 23G) (46N, 28G, 41N) (35G, 41N, 28G) (24G, 23G, 34N) (43G, 35G, 21B) (30B)

Opponents: (49G) (27G) (46G, 36G, 29G) (48G, 50N) () (51G) (43G, 43G, 33G) (23G, 32G, 23G) (27G, 26G, 27G) (33G, 48N) (36G, 35G) (47G, 45N) () (22G, 31G) (33G, 38G) ()

SACKS

Brackens 6.0, Stroud 4.5, Douglas 3.5, Henderson 3.5, Meier 1.5, Ayodele 1.0, Barnes 1.0, Peterson 1.0, Slaughter 1.0, Thomas 1.0, Jaguars 24, Opponents 28.

TACKLES (Solo, Assists, Total)

Peterson (87-80-167), Ayodele (97-53-150), Darius (65-53-118), Stroud (82-19-101), Mathis (72-19-91), Henderson (60-17-77), Cooper (37-37-74), Clark (38-35-73), Bryant (59-12-71), Brackens (41-12-53), Spicer (24-13-37), Douglas (27-4-31), Craft (25-5-30), Meier (25-5-30), Slaughter (14-11-25), Barnes (13-2-15), Thomas (7-5-12), A. Mitchell (7-3-10), K. Mitchell (3-7-10), Trapp (3-2-5), Leonard (4-0-4), McCree (0-2-2), Franklin (1-0-1), Adams (0-1-1)

USUAL STARTING LINEUP

OFFENSE

Jimmy Smith (12) Matthew Hatchette (4) Mike Pearson (16) Vince Manuwai (14)

Jamar Nesbit (2) Brad Meester (16) RG Chris Naeole (16)

RT Maurice Williams (16) TF Kyle Brady (15) WR Troy Edwards (11)

J.J. Stokes (3) OB Byron Leftwich (13) Mark Brunell (3)

RB Fred Taylor (16) FB Marc Edwards (16)

Tony Brackens (15) Marcus Stroud (16) John Henderson (16) Hugh Douglas (16) OLB Akin Ayodele (16)

MLB Mike Peterson (16) OLB Danny Clark (9) T.J. Slaughter (3) Keith Mitchell (2)

LCB Fernando Bryant (16) RCB Rashean Mathis (10) Jason Craft (6)

SS Donovin Darius (16) FS Deke Cooper (10) Rashean Mathis (6)







2004 STATISTICS (9-7)

Head Coach: Jack	Del Ri	io	
DATE OPPONENT	SCORE	W/	L ATT
Sept. 12at Buffalo	13-10		72,389
Sept. 19DENVER	7-6	W	69,127
Sept. 26at Tennessee	15-12	W	68,932
Oct. 3 INDIANAPOLI			73,114
Oct. 10 at San Diego	21-34		52,101
Oct. 17 KANSAS CITY			66,413
Oct. 24 at Indianapolis			56,615
Oct. 24 at Indianapolis			
Oct. 31 at Houston Nov. 7 OPEN DATE	6-20	L	70,502
	- 00 47	W	00.404
Nov. 14 DETROIT (OT)			66,431
Nov. 21 TENNESSEE ●		Ļ	69,703
Nov. 28 at Minnesota	16-27	L	64,004
Dec. 5 PITTSBURGH	16-17	L	76,877
Dec. 12 CHICAGO	22-3		67,572
Dec. 19 at Green Bay	28-25	W	70,437
Dec. 26 HOUSTON®	0-21	L	66,227
Jan. 2 at Oakland	13-6	W	41,112
 TV blackout 			
	JA		OPP
TOTAL FIRST DOWNS	27		290
Rushing	3	38	83
Passing	16	31	181
Penalty	3	30	26
Third Down: Made /A	tt. 80/21	17	84/205
Third Down Pct.	36	.9	41.0
Fourth Down: Made	Att. 10/1	18	5/10
Fourth Down Pct.	55		50.0
POSSESSION AVG.	30:2	28	29:32
TOTAL NET YARDS	500		5134
Average per Game	313		320.9
Total Plays	99		972
Average Per Play		.1	5.3
NET YARDS RUSHING			1777
Average per Game	115		111.1
Total Rushes	44		438
NET YARDS PASSING	315		3357
Average per Game	197		209.8
Sacked/Yards Lost	32/15		37/217
Gross Yards	331		3574
Attempts/Completions			97/306
Completion Pct.	59		61.6
Had Intercepted		11	16
PUNTS/AVERAGE	84/42		74/44.1
NET PUNTING AVG.	84/35	.5	74/35.1
PENALTIES/YARDS	109/94	40 1	18/966
FUMBLES/BALLS LOS	T 23/1	11	30/12
TOUCHDOWNS		26	31
Rushing		9	7
Passing		17	18
Returns		0	6
		-	3
	2 3		OT PTS
Jaguars 35 75		89	6 261
Opponents 61 86	34 9	99	0 280
SCORING TD RU PAR			G S TP
Scobee 0 0 0		24/3	
J. Smith 6 0 6	0		0 36
G. Jones 3 3 0	0		0 18

2-point conversions: R. Williams 2, B. Jones, Wilford, **Jaguars 4-4, Opp. 2-3**

0 0

0 2 0 2 0 0 0 1 0

0 1 0

0 1 0

0

0

Ö

0 0 9 17

0 0 0 0

Taylor

Wilford

Hankton

Leftwich R. Williams

B. Jones

T. Edwards

Fu.-Mafala Garrard

Brady

Toefield

Favors

Wrighster

Smith 0 aguars 26

Opponents 31

RUSHING	NO	YDS	AVG	LG	TD
Taylor	260	1224	4.7	46	2
Toefield	51	169	3.3	16	C
G. Jones	62	162	2.6	12	3
Leftwich	39	148	3.8	17	2
Garrard	12	76	6.3	12	1
Fuamatu-Ma'afa	ala 20	69	3.5	10	1
T. Edwards	2	2	1.0	2	C
Jaguars	446	1850	4.1	46	9
Opponents	438	1777	4.1	47	7

Opponents	430	1777	4.1	41	,
RECEIVING	NO	YDS	AVG	LG	TD
Smith	74	1172	15.8	65	6
T. Edwards	50	533	10.7	36	1
Taylor	36	345	9.6	64t	1
Toefield	28	151	5.4	16	1
Williams	27	268	9.9	26	1
Wilford	19	271	14.3	46	2
Yoder	14	157	11.2	56	0
Brady	14	103	7.4		1
Wrighster	10	69	6.9	12	1
Hankton	9	81	9.0	14t	2
M. Edwards	7	41	5.9	15	0
B. Jones	6	84	14.5		1
Fuamatu-Ma'at	fala 4	19	4.8	8	0
G. Jones	3	13	4.3		0
Allen	2	8	4.0		0
Lewis	1	4	4.0	4	0
Leftwich	1	-7	-7.0	-7	0
Jaguars	305	3315	10.9		17
Opponents	306	3574	11.7	54	18
INTERCEPTION	ISNO	YDS	AVG	LG	TD

INTERCEPTION	SNO	YDS	AVG	LG	TD
Darius	5	80	16.0	37	C
Mathis	5	42	8.4	21	C
Grant	2	4	2.0	4	C
Washington	2	0	0.0	0	C
Cooper	1	0	0.0	0	C
D. Smith	1	0	0.0	0	C
Jaguars	16	126	7.9	37	0
Opponents	11	163	14.8	43t	- 1

 PUNTING NO
 YDS
 AVG NET TB
 INLG
 B

 Hanson
 84
 3592
 42.8 35.5
 9 28
 69
 0

 Jaguars
 84
 3592
 42.8 35.5
 9 28
 69
 0

 Opponents/4 3265
 44.1 35.1
 13
 19
 80
 0

PUNT RET.	NO	FC	YDS	AVG	LG	TD
Lewis	23	7	227	9.9	50	0
Allen	15	2	144	9.6	32	0
T. Edwards	3	- 1	26	8.7	14	0
Mathis	1	0	8	8.0	8	0
Jaguars	42	10	405	9.6	50	0
Opponents	38	13	429	11.3	83t	2

KICKOFF RET.	NO	YDS	AVG	LG	TD
Lewis	21	386	18.4	26	0
T. Edwards	15	335	22.3	45	0
Allen	11	210	19.1	25	0
G. Jones	5	90	18.0	23	0
Toefield	3	43	14.3	19	0
Brady	1	15	15.0	15	0
M. Edwards	1	8	8.0	8	0
Jaguars	57	1087	19.1	45	0
Opponents	50	995	19.9	52	0

FGS	1-19	20-29	30-39	40-49 50+
Scobee	0/0	10/10	8/11	5/7 1/3
JAGUARS OPPONENT		10/10 9/9	8/11 7/10	

Scobee: (25G, 27G) () () (35N, 48G, 42G, 22G) () (61N) (26G, 32G, 26G, 53G) (44G, 49N, 36G) (31G) (35G, 48G, 44N) (33G, 32G, 42G) (32N, 20G, 29G, 36G, 60N) (30G, 25G) () (31N) (26G, 22G)

Standings: Second in AFC South

Opponents: (42N, 25G) (44G, 22G, 51N) (26G, 40G) (46G) (21G, 28G) (31G, 42N) (34G) (38G, 21G) (32N, 21G) (41G) (25G, 33G) (37G) (47N, 42G) (35G, 31N) (34B) (35G, 27G)

SACKS

Favors 5.5, Henderson 5.5, Peterson 5.0, Stroud 4.5, McCray 3.5, Gildon 3.0, Ayodele 2.0, D. Smith 2.0, Barnes 1.0, Cooper 1.0, Grant 1.0, Patterson 1.0, Meier 0.5, Ransom 0.5, **Jaguars 37, Opponents** 32.

TACKLES (Solo, Assists, Total)

Peterson (102-76-178), Ayodele (82-49-131), Darius (78-47-125), Henderson (78-80-98), Washington (65-21-86), Grant (63-21-84), Stroud (63-17-80), D. Smith (43-35-78), Mathis (64-17-71), Favors (27-12-33), Cooper (23-12-35), Meier (21-12-33), McCray (21-6-27), Bolden (22-35), Hendricks (13-10-23), Gildon (16-3-19), Thomas (14-2-16), Ransom (9-7-16), Barnes (5-5-10), Patterson (2-6-8), Spicer (5-2-7), Blade (4-1-5), Green (2-0-0), Maddox (10-1)

USUAL STARTING LINEUP

OFFENSE

Jimmy Smith (16) LT Ephraim Salaam (12) Mike Pearson (4) LG Vince Manuwai (16) Brad Meester (16) RG Chris Naeole (16) Maurice Williams (16) RT Kyle Brady (8) Todd Yoder (8) George Wrighster (3) WR Reggie Williams (15) Byron Leftwich (14) QB Fred Taylor (14) Marc Edwards (5)

Greg Jones (3)

DEFENSE LE Rob Meier (8)

Bobby McCray (7) Paul Spicer (2) DT Marcus Stroud (16) DT John Henderson (16) RF Greg Favors (11) Lionel Barnes (3) OLB Akin Ayodele (16) MLB Mike Peterson (16) OLB Daryl Smith (13) LCB Rashean Mathis (16) RCB Dewayne Washington (16) Donovin Darius (16) Deon Grant (16)

PASSING	ATT	CMP	PCT	YARDS	YDS/ATT	TD	INT	LG	SK/YDS	RATING
Leftwich	441	267	60.5	2,941	6.67	15	10	65	25/114	82.2
Garrard	72	38	52.8	374	5.19	2	1	36t	6/35	71.2
Toefield	0	0	0.00	0	0.00	0	0	0	1/7	0.0
Jaguars	513	305	59.5	3,315	6.46	17	11	65	32/156	80.7
Opponents	497	306	61.6	3,574	7.19	18	16	54	37/217	82.0

0 18

000000

0 6

021/21 24/31 2261

7 18 627/28 21/28 0280

14 12 12

2005 STATISTICS (12-4)

Head Coach: Jack	Head Coach: Jack Del Rio								
DATE OPPONENT	SCORE	W/	L ATT						
Sept. 7 at Carolina	23-24	L	72,134						
Sept. 14BUFFALO	17-38	L	58,613						
Sept. 11SEATTLE	26-14	W	65,204						
Sept. 18at Indianapolis	3-10	L	56,460						
Sept. 25at N.Y. Jets (C	T)26-20	W	77,422						
Oct. 2 DENVER	7-20	L	66,045						
Oct. 9 CINCINNATI	23-20	W	66,137						
Oct. 16 at Pittsburgh (C	T)23-17	W	63,891						
Oct. 23 OPEN DATE									
Oct. 30 at St. Louis	21-24		65,251						
Nov. 6 HOUSTON	21-14	W	64,613						
Nov. 13 BALTIMORE	30-3		66,107						
Nov. 20 at Tennessee	31-28	W	69,149						
Nov. 27 at Arizona	24-17		37,198						
Dec. 4 at Cleveland	20-14	W	70,941						
Dec. 11 INDIANAPOLIS		L	67,164						
Dec. 18 SAN FRANCISO			64,764						
Dec. 24 at Houston	38-20	W	70,025						
Jan. 1 TENNESSEE	40-13		65,485						
Jan. 7 at New Englar	nd 3-28	L	68,756						
		~	ODD						

oun r utiton England		00,.00
	JAX	OPP
TOTAL FIRST DOWNS	301	273
Rushing	97	79
Passing	170	158
Penalty	34	36
Third Down: Made /Att.9	33/225	67/205
Third Down Pct.	41.3	32.7
Fourth Down: Made/Att.	4/10	4/14
Fourth Down Pct.	40.0	28.6
POSSESSION AVG.	31:33	28:27
TOTAL NET YARDS	5149	4655
Average per Game	321.8	290.9
Total Plays	1021	963
Average Per Play	5.0	4.8
NET YARDS RUSHING	1959	1709
Average per Game	122.4	106.8
Total Rushes	502	434
NET YARDS PASSING	3190	2946
Average per Game	199.4	
	32/162	47/277
Gross Yards	3352	3223
Attempts/Completions4		
Completion Pct.	58.1	59.1
Had Intercepted	6	19
	3/42.4	88/42.8
NET PUNTING AVERAGES		88/36.7
		30/1055
FUMBLES/BALLS LOST		21/9
TOUCHDOWNS	42	30
Rushing	18	4
Passing	21	22
Returns	3	4

BY PERIODS	- 1	2	3	4	ОТ	PTS
Jaguars	67	70	113	99	12	361
Opponents	30	117	36	86	0	269

SCORING	TD	RU	PA	RT PAT	FG	s	TP
Marler	0	0	0	030/30	20/33	0	90
Scobee	0	0	0	038/39	23/30	0	107
Wilford	7	0	7	0		0	42
Smith	6	0	6	0		0	36
M. Jones	5	0	5	0		0	30
G. Jones	4	4	0	0		0	24
Toefield	4	4	0	0		0	24
Garrard	3	3	0	0		0	20
Taylor	3	3	0	0		0	18
Leftwich	2	2	0	0		0	12
Wimbush	2	1	0	1		0	12
Wrighster	2	0	2	0		0	12
Brady	1	0	1	0		0	6
Mathis	1	0	0	1		0	6
Pearman	1	1	0	0		0	6
Peterson	- 1	0	0	1		0	6
Jaguars	42	18	21	338/39	23/30	0	361
Onn	30	4	22	429/30	20/27	'n	260

	Postse	ason:	0-1		
RUSHING	NO	YDS	AVG	LG	TD
Taylor	194	787	4.1	71t	3
G. Jones	151	575		27	4
Garrard	31	172	5.5	28	3
Pearman	39	149	3.8	45	1
Toefield	36	142	3.9	32t	4
Leftwich	31	67	2.2	9	2
M. Jones	12	51	4.3	25	C
Wimbush	3	12	4.0	7	1
Williams	2	3	1.5	10	C
Gray	3	- 1	0.3	3	C
Jaguars	502	1959	3.9	71t	18
Opponents	434	1709	3.9	51	4
RECEIVING	NO	YDS	AVG	LG	TD

RECEIVING	NO	YDS	AVG	LG	TD
Smith	70	1023	14.6	45t	6
Wilford	41	681	16.6	39	7
M. Jones	36	432	12.0	42	5
Williams	35	445	12.7	41	0
Pearman	32	240	7.5	19	0
Brady	18	157	8.7	33	1
Wrighster	13	120	9.2	27	2
Taylor	13	83	6.4	13	0
G. Jones	10	65	6.5	10	0
Wimbush	5	26	5.2	6	0
B. Jones	3	49	16.3	41	0
Toefield	3	17	5.7	11	0
Hankton	3	15	5.0	8	0
Manuwai	1	-1	-1.0	-1	0
Jaguars	283	3352	11.8	45t	21
Opponents	285	3223	11.3	83t	22
INTEROCEPTION	CNO	VDC	41/0		TD

NTERCEPTION	SNO	YDS			TD
Mathis	5	79	15.8	41t	1
Cousin	4	18	4.5	14	0
Peterson	3	54	18.0	26t	1
Grant	3	29	9.7	29	0
Vright	2	4	2.0	4	0
Cooper	1	0	0.0	0	0
Smith	1	0	0.0	0	0
Jaguars	19	184	9.7	41t	2
Opponents	6	90	15.0	37	0

PUNTING	NO	YDS	AVG	NET	тв	IN	LG	В
Hanson	82	3517	42.9	36.9	11	33	74	1
Jaguars	82	3517	42.9	36.9	11	33	74	1
Opp.	88	3763	42.8	36.7	6	22	75	1
PUNT RE	T.	NO	FC	YDS	ΑV	G L	.G 1	D

3 0 6 2.0 6

Owens

Opponents

Mathis	1	0	<u>-1 -1.</u>	0 -1	
Jaguars		15 4			
Opponents	29	15 23	36 8.	1 721	1
KICKOFF RET.	NO	YDS	AVG	LG	TD
Wimbush	39	955	24.5	91t	1
Pearman	8	187	23.4	34	0
Alexis	- 1	31	31.0	31	0
Brady	1	24	24.0	24	0
G. Jones	1	0	0.0	0	0

49 15 410 8.4 24

50 1197 23.9 91t 56 1327 23.7 85

2-point conversions: Garrard, Jaguars 1-1, Opp. 0-0

Standings: Second in AFC South

FGS	1-19	20-29	30-39	40-49	50+
Scobee	0/0	9/9	7/8	5/10	2/3
Jaguars	0/0	9/9	7/8	5/10	2/3
Opponents	0/0	2/2	8/10	9/14	1/1

Scobee: (23G, 41G, 43N, 29G, 41G) (42N, 28G) (32G, 40G) () (32G, 51G, 53G) (23G) (49N, 44N) () (48G, 33G, 26G) (31G) (30G, 38N) (24G, 29G) (27G) (52N, 32G) (40N, 26G) (46G, 38G)

Opponents: () (41G) (35G, 25G) (41N, 46B, 33G, 42G) (31G, 48G) (29G, 46N) (41G) () (41G) () (43N, 42G) (34N) (40G, 34G, 38G, 46G) (35G, 47G, 33G) (37G, 53G, 38N, 48N) ()

SACKS

Hayward 8.5, Spicer 7.5, Peterson 6.0, Meier 6.0, McCray 5.5, D. Smith 4.0, Henderson 3.0, Ayodele 2.5, Grant 1.5, Stroud 1.0, Maddox 1.0, Cousin 0.5, Jaguars 47, Opponents 32.

TACKLES (Solo, Assists, Total)

Peterson (104-86-190), D. Smith (68-49-117), Ayodele (62-38-100), Grant (69-21-90), Henderson (62-21-83), Cooper (52-28-80), Wright (50-28-78), Mathis (46-24-70), Stroud (42-24-66), Spicer (43-13-56), Cousin (31-25-56), Hayward (39-10-49), Meier (35-12-47), Sensabaugh (21-10-31), McCray (20-3-23), Wiley (7-4-11), Darius (6-2-8), Thomas (5-2-7), Gilbert (4-3-7), Favors (1-4-5), Richardson (3-1-4), Maddox (3-1-4), Starks (3-1-4), Winborn (2-0-2), Roberson (1-1-2), Davis (1-0-1), Sorensen (1-0-1), Chase (0-1-1)

USUAL STARTING LINEUP

OFFENSE

Jimmy Smith (16) WR Khalif Barnes (12) LT Mike Pearson (2) Ephraim Salaam (2) LG Vince Manuwai (16)

Brad Meester (12) С Dennis Norman (4)

RG Chris Naeole (15) Maurice Williams (16) Kyle Brady (14)

George Wrighster (6) WR Reggie Williams (7)

Ernest Wilford (8) OB Byron Leftwich (11)

David Garrard (5) RR Fred Taylor (11)

LaBrandon Toefield (2) FΒ Greg Jones (13)

DEFENSE

Reggie Hayward (15) Marcus Stroud (16) John Henderson (15) Paul Spicer (14) RE OLB Akin Ayodele (11) MLB Mike Peterson (16)

OLB Daryl Smith (16) DB Terry Cousin (5) LCB Rashean Mathis (16)

RCB Kenny Wright (16) Donovin Darius (2) SS Deke Cooper (12) Gerald Sensabaugh (2)

FS Deon Grant (16)

PASSING	ATT	СМР	PCT	YARDS	YDS/ATT	TD	INT	LG	SK/YDS	RATING
Leftwich	302	175	57.9	2123	7.03	15	5	45t	23/110	89.3
Garrard	168	98	58.3	1117	6.65	4	1	37	8/45	83.9
Gray	14	8	57.1	100	7.14	2	0	26	1/7	119.0
M. Jones	3	2	66.7	12	4.00	0	0	6	0/0	74.3
Jaguars Opponent	487	283 285	58.1 59.1	3352 3223		21 22	6 19	45t 83t	32/162 47/277	88.4 78.0
Opponent	5 482	285	59. I	3223	0.09	22	19	831	41/211	78.0



2006 STATISTICS (8-8)

lead Co	oach: Jack Del Rio				Stand	lings: T	hird in A	AFC So	ou
DESEAS	OPPONENT SON (3-1)	SCORE W/I	L TIX DIST.	RUSHING Fred Taylor	NO 231	YDS 1146	AVG 5.0	LG 76	
ug. 12	at Miami Dolphins	31-26 W	67,979	Maurice Jones-Drew	166	941	5.7	74t	
ug. 19	CAROLINA PANTHERS	S 10-17 L	64,073	David Garrard	47	250	5.3	20	
ug. 26	TAMPA BAY BUCCANE		63,161	Alvin Pearman	19	89	4.7	12	
ug. 31	at Atlanta Falcons	20-17 W	70,616	Byron Leftwich	25	41	1.6	7	
ept. 10	R SEASON (8-8) DALLAS COWBOYS	24-17 W	67,164	Reggie Williams Quinn Gray	7 2	33 26	4.7 13.0	10 17t	
ept. 18	PITTSBURGH STEELE			LaBrandon Toefield	10	22	2.2	12	
ept. 24	at Indianapolis Colts	14-21 L	57.041	Rich Alexis	3	5	1.7	3	
ct. 1	at Washington Redskir	ns 30-36 OT L	89,450	Derrick Wimbush	1	3	3.0	3	
ct. 8	NEW YORK JETS	41-0 W	66,604	Matt Jones JAGUARS	2	-15 2541	-7.5	-6 76	
ct. 15 ct. 22	OPEN DATE at Houston Texans	7-27 L	70,035	OPPONENTS	513 420	2541 1460	5.0 3.5	76 40	
ct. 22	at Philadelphia Eagles		69.249						
lov. 5	TENNESSEE TITANS HOUSTON TEXANS	37-7 W	66,524	RECEIVING	NO	YDS	AVG	LG	_
lov. 12		10-13 L	65,918	Reggie Williams Maurice Jones-Drew	52 46	616 436	11.8 9.5	48 51t	
ov. 20	NEW YORK GIANTS	26-10 W	67,164	Matt Jones	41	643	15.7	49	
ov. 26 ec. 3	at Buffalo Bills at Miami Dolphins	24-27 L 24-10 W	63,608 73,160	George Wrighster	39	353	9.1	23	
ec. 10	INDIANAPOLIS COLTS	S 44-17 W		Ernest Wilford	36	524	14.6	41	
ec. 17	at Tennessee Titans	17-24 L	69,143	Fred Taylor	23	242	10.5	36	
ec. 24	NEW ENGLAND PATR	IOTS 21-24 L	67,164	Marcedes Lewis Cortez Hankton	13 5	126 48	9.7 9.6	31 15	
ec. 31	at Kansas City Chiefs	30-35 L	77,500	Kyle Brady	5	37	7.4	13	
		JAX	OPP	Derrick Wimbush	4	23	5.8	9	
OTAL FI	RST DOWNS	293	259	Alvin Pearman	2	12	6.0	7	
Rushing	g	127 147	94 143	JAGUARS OPPONENTS	266 294	3060 3278	11.5 11.1	51t 68t	
Penalty	/	19	22	INTERCEPTIONS	NO	YDS	AVG	LG	
	own: Made /Att.	85/217	63/227	Rashean Mathis	8	146	18.3	55	_
	own Pct. Down: Made/Att.	39.2 7/14	36.6 4/14	Deon Grant	2	25	12.5	24	
	Down Pct.	50.0	28.6	Gerald Sensabaugh		8	4.0	8	
OSSESS	SION AVG.	32:11	27:49	Scott Starks	1	55	55.0	55t	
OTAL N	ET YARDS	5423	4538	Terry Cousin Mike Peterson	1	16 15	16.0 15.0	16 15	
Average	e per Game	338.9	283.6	Nick Greisen	i	6	6.0	6	
Total PI	lays	989 5.5	978 4.6	Daryl Smith	i	4	4.0	4	
AVERAGI	e Per Play DS RUSHING	2541	1460	Brian Williams	1	4	4.0	4	
Average	e per Game	158.8	91.3	Dee Webb	1	1	1.0	1	
Total R		513	420	Clint Ingram JAGUARS	20	2 80	0.0 14.0	0 55t	
	DS PASSING	2882	3078	OPPONENTS	14	222	15.9	83t	
Average	e per Game	180.1	192.4						
	d/Yards Lost	30/178 3060	35/200 3278	PUNTING NO YDS Chris Hanson 72 2920	AVG	33.4	7 20	LG 58	_
Gross \	ts/Completions	446/266	523/294	Chris Hanson 72 2920 JAGUARS 73 2820		22.4	7 20		
	etion Pct.	59.6	56.2	OPPONENTS 90 3724		35.8	7 25		
Had Int	tercepted	14	20			YDS			
	VERAGE	73/40.0	90/41.4	PUNT RETURNS NO Alvin Pearman 32	FC 16	283	8.8	LG 29	
	ITING AVERAGE	73/33.4	90/35.8	Chad Owens 9	5	56	6.2	13	
ENALIII	ES/YARDS S/BALLS LOST	97/806 16/9	80/684 12/4	Rashean Mathis 2	ĭ	9	4.5	9	
OUCHD		42	32	Maurice Jones-Drew 1	0	13	13.0	13	
Rushing		23	14	LaBrandon Toefield 1	0	0	0.0	0	
Passing	g	17	12	JAGUARS 45 OPPONENTS 29	22 16	361 343	8.0 11.8	29 82t	
Returns		2	6	KICKOFF RETURNS	NO	YDS	AVG	LG	
CORING			S TP	Maurice Jones-Drew	31	860	27.7	93t	_
osh Sco	bee 0 0 0 0 -Drew 16 13 2 1		0 119 0 96	Derrick Wimbush	8	181	22.6	33	
red Taylo			0 36	Kyle Brady	4	18	4.5	9	
latt Jone	es 4 0 4 0)	0 24	Alvin Pearman Richard Collier	3	56 8	18.7 8.0	22 8	
eggie W	/illiams 4 0 4 0)	0 24	Montell Owens	- 1	8	4.0	4	
	/righster 3 0 3 0		0 18	LaBrandon Toefield	i	9	9.0	9	
uinn Gra			0 12 0 12	JAGUARS	49	1136	23.2	93t	_
yron Let nest Wi	ftwich 2 2 0 0 ilford 2 0 2 0		0 12	OPPONENTS	60	1262	21.0	70	
larcedes			0 6	FIELD GOALS	1-19	20-29	30-39 4	10-49	5
lvin Pea	rman 1 1 0 0		0 6	Josh Scobee	0/0	5/6	7/7	14/18	(
cott Sta	rks 1 0 0 1		0 6	JAGUARS	0/0	5/6		14/18	-
	S 42 23 17 2 NTS 32 14 12 6		0 371 0 274	OPPONENTS	0/0	7/7	3/6	7/10	(
	conversions: JAGUARS			Scobee: (35G, 49N) (319 41G) (43G, 40G) () (400	G, 32G, G, 27G)	, 42G) (2 (47G, 2	24N, 49N 1G, 39G	.) (46G) (44G)	i, 4) (3
			OT PTS	41G) (43G, 40G) () (400 24G, 23G, 48G) (42N, 27 (53N) (33G)	'G) (48Ć	G) (48N,	48Ġ, 34Ċ	à, 46G)) (4
-point c	BY PERIODS 1 2								
-point c	S 72 112	80 107	0 371						
-point c	S 72 112	80 107	0 371 6 274		J) () () (44G, 37	G, 37G)) (38N	1, 4
point c	S 72 112	80 107	0 371	OPPONENTS: (32G, 36N 21G) (25G, 28G) () (25G (42N, 42G) (41G) (44N, 2	N) () () (G, 32N,	44G, 37 52N, 2	G, 37G) 8G) (40G) (38N) (21G	۱, 4 ۱, 4

60.2 59.0 59.1 7.20 6.33 7.55 241 183 22 0 49 51t 32 PASSING CMP YARDS 9 5 0 0 14 20 SACK/YDS 20/119 10 7 0 0 17 12 David Garrard
Byron Leftwich
Quinn Gray
Matt Jones
JAGUARS 145 108 13 0 1735 1159 80.5 79.0 82.8 9/48 1/11 166 0 0/0 446 523 266 294 59.6 56.2 51t 68t 80.0 66.8 3060 6.86 30/178 **OPPONENTS** 3278 6.27 35/200

2006 DEFENSIVE STATISTICS

TACKLES	TT	UT	Α	SACKS	INT	PD	TFL	QBP	FF	FR
Daryl Smith	170	107	63	3-12	1-4	5	7	5	1	0
Clint Ingram	117	67	50	1.5-10	1-0	4	3	2	0	0
Deon Grant	85	61	24	0	2-25	9	0	3	0	1
Nick Greisen	82	48	34	0	1-6	2	7	5	0	1
Rashean Mathis	71	54	17	0	8-146	15	2	2	0	0
John Henderson	64	52	12	3.5-24	0	7	6	12	0	0
Brian Williams	63	47	16	0	1-4	14	0	0	1	0
Donovin Darius	60	47	13	0	0	4	0	0	0	0
Paul Spicer	59	47	12	3-17	0	3	8	36	0	0
Bobby McCray	49	42	7	10-59	0	1	6	33	2	0
Gerald Sensabaugh	47	33	14	0	2-8	9	2	1	0	1
Mike Peterson	47	27	20	0	1-15	0	2	2	0	0
Rob Meier	45	37	8	5-32.5	0	0	5	21	0	0
Terry Cousin	42	30	12	0	1-16	5	1	0	0	0
Marcus Stroud	34	31	3	2.5-22	0	3	1	10	0	0
Scott Starks	27	14	13	0	1-55*	0	2	2	2	0
Tony McDaniel	21	15	6	1-7.5	0	3	0	6	0	0
Marcellus Wiley	19	14	5	0	0	1	4	7	0	0
Dee Webb	16	13	3	0	1-1	1	0	0	0	0
Tony Gilbert	16	12	4	1-0	0	0	1	1	0	0
Brent Hawkins	8	7	1	2-9	0	0	1	3	0	0
Brian Iwuh	7	4	3	0	0	0	0	0	0	0
Kenny Pettway	5	5	0	2-7	0	0	0	5	0	0
Jamaal Fudge	5	5	0	0	0	0	0	0	0	0
Montavious Stanley	4	3	1	0.5-0	0	0	0	0	1	0
Jorge Cordova	3	3	0	0	0	1	0	3	0	0
Nick Sorensen	2	2	0	0	0	0	0	0	0	0
Reggie Hayward	1	1	0	0	0	1	0	6	0	0
* Starks: 55-yard	TD vs. N	IYJ								

SPECIAL TEAMS	TACKLES	SOLO	ASST	BLK/KICK	FF	FR
Tony Gilbert	16	14	2	0	0	0
Scott Starks	14	9	5	0	0	0
Gerald Sensabaugh	11	10	1	1	0	0
Nick Sorensen	11	6	5	0	0	0
Brian Iwuh	10	8	2	0	0	0
Montell Owens	8	6	2	0	0	0
Jorge Cordova	8	5	3	1	0	0
Brian Williams	6	1	5	0	0	0
Dee Webb	5	4	1	0	0	0
Clint Ingram	4	2	2	0	0	0
Josh Scobee	4	2	2	0	0	0
Joe Zelenka	4	2	2	0	0	0
Brent Hawkins	3	3	0	0	0	0
Jamaal Fudge	3	2	1	0	0	0
Kenny Pettway	3	2	1	0	0	0
Rashean Mathis	2	2	0	0	0	0
Alvin Pearman	2	2	0	0	0	0
David Richardson	2	2	0	0	0	0
Rich Alexis	2	1	1	0	0	0
Derrick Wimbush	2	1	1	0	0	0
Terry Cousin	1	0	1	0	0	0
Nick Greisen	1	0	1	0	0	0
Daryl Smith	1	0	1	0	0	0





PLAYOFF GAME SUMMARIES

1996 AFC WILD-CARD PLAYOFF • JAGUARS 30, BILLS 27 **DECEMBER 28, 1996, RICH STADIUM**

JACKSONVILLE JAGUARS (10-7) 10 7 3 30 **BUFFALO BILLS (10-7)**

The Jaquars won their first-ever playoff game with a come-from-behind victory over Buffalo and became the first road team to win a postseason game at Rich Stadium. Natrone Means rushed for 175 yards and a touchdown, and Mike Hollis kicked three field goals, the game-winner with 3:07 to play. Buffalo jumped out to a 7-0 lead, but Clyde Simmons intercepted Jim Kelly and ran 20 yards for a score to tie the game. Simmons also had two sacks. Buffalo took a 27-20 lead early in the fourth quarter, but Mark Brunell found Jimmy Smith for a 2-yard TD pass to tie the score, and Aaron Beasley recovered a fumble prior to Hollis' field goal.

TEAM	QTR	TIME	SCORING PLAY	TEAM STATS	JAX	BUFF
Buf.	1	11:30	Thomas 7 pass from Kelly (Christie kick)	First Downs	18	19
Jax.	1	6:26	Simmons 20 interception return (Hollis kick)	Total Yards	409	308
Buf.	1	2:26	Thomas 2 run (Christie kick)	Rushing Yards	184	92
Jax.	1		Hollis 27 field goal	Passing Yards	225	216
Jax.	2	3:45	Means 30 run (Hollis kick)	Att-Comp-Int 3	33-18-2	36-22-1
Buf.	2	1:56	Christie 33 field goal	Third Downs	7-17	5-15
Buf.	3	10:20	Christie 47 field goal	Fourth Downs	1-1	0-1
Jax.	3	2:45	Hollis 24 field goal	Punts-Avg.	5-50.6	5-43.2
Buf.	4	14:17	Burris 38 interception return (Christie kick)	Fumbles-Lost	0-0	4-2
Jax.	4	8:40	Smith 2 pass from Brunell (Hollis kick)	Penalties-Yards	6-42	6-39
Jax.	4	3:07	Hollis 45 field goal	Possession	33:06	26:54
Attondo	anco:	70 212				

Attendance: 70,213

JAGUARS RUSHING: Means 31-175 (1 TD), Brunell 3-9, Stewart 1-0.

BILLS RUSHING: Thomas 14-50 (1 TD), Kelly 4-18, Holmes 9-10, Tasker 1-9, Tindale 1-5.

JAGUARS PASSING: Brunell 33-18-239, 1 TD, 2 INT.

BILLS PASSING: Kelly 32-21-239, 1 TD, 1 INT, Collins 4-1-7, 0 TD, 0 INT.

JAGUARS RECEIVING: Smith 5-58 (1 TD), McCardell 4-76, Mitchell 3-64, Maston 2-21, Jackson 1-11, Brown 1-8, Stewart 1-5, Means 1-(-4).

BILLS RECEIVING: Early 9-122. Reed 3-32. Tasker 3-30. Johnson 3-27. Thomas 3-24. Holmes 1-11.

1996 AFC DIVISIONAL PLAYOFF • JAGUARS 30, BRONCOS 27 **JANUARY 4, 1997, MILE HIGH STADIUM**

JACKSONVILLE JAGUARS (11-7) 0 13 **DENVER BRONCOS (13-4)** 12 27

The Jaguars won their seventh straight game as they shocked the football world with their upset victory over the 13-3 Broncos. After falling behind 12-0, the Jaguars scored on their next six possessions, all on drives of 50 yards and longer, taking a 30-20 lead. Denver had not lost at home all season and had not lost a playoff game at Mile High Stadium since 1984. Natrone Means rushed for 140 yards, and Mark Brunell threw TD passes to Keenan McCardell and Jimmy Smith. The Jaguars dominated in yards, first downs and time of possession.

TEAM	QTR	TIME	SCORING PLAY	TEAM STATS	JAX	DEN
Den.	1	6:22	Hebron 1 run (Elam kick blocked by Simmons)	First Downs	22	21
Den.	1	0:33	Sharpe 18 pass from Elway (run failed)	Total Yards	443	351
Jax.	2	11:15	Hollis 46 field goal	Rushing Yards	203	126
Jax.	2	2:58	Means 8 run (Hollis kick)	Passing Yards	240	225
Jax.	2	0:10	Hollis 42 field goal	Att-Comp-Int	29-18-03	38-25-0
Jax.	3	8:51	McCardell 31 pass from Brunell (Hollis kick)	Third Downs	8-15	6-12
Jax.	4	10:51	Hollis 22 field goal	Fourth Downs	0-0	1-1
Den.	4	7:37	Davis 2 run (Davis run)	Punts-Avg.	3-39.7	5-42.6
Jax.	4	3:39	Smith 16 pass from Brunell (Hollis kick)	Fumbles-Lost	0-0	1-0
Den.	4	1:50	McCaffrey 15 pass from Elway (Elam kick)	Penalties-Yards	3-18	8-64
				Possession	32:24	27:36

Attendance: 75,678

JAGUARS RUSHING: Means 21-140 (1 TD), Brunell 7-44, Stewart 8-19. BRONCOS RUSHING: Davis 14-91 (1 TD), Elway 5-30, Hebron 2-5 (1 TD). JAGUARS PASSING: Brunell 29-18-245, 2 TD, 0 Int.

BRONCOS PASSING: Elway 38-25-226, 2 TD, 0 Int.

JAGUARS RECEIVING: McCardell 5-59 (1 TD), Means 4-46, Smith 3-71 (1 TD), Jackson 3-35. Mitchell 2-9, Stewart 1-25. BRONCOS RECEIVING: Davis 7-24, Miller 5-67, McCaffrey 5-54 (1 TD), Craver 3-17, Sharpe 2-31 (1

TD), Carswell 2-18, R.Smith 1-15,

203

1996 AFC CHAMPIONSHIP GAME • PATRIOTS 20, JAGUARS 6

JANUARY 12, 1997, FOXBORO STADIUM

JACKSONVILLE JAGUARS (11-8) 0 3 3 0 — 6 NEW ENGLAND PATRIOTS (13-5) 7 6 0 7 — 20

In just their second season, the Jaguars' saw their hopes of reaching the Super Bowl end in the AFC Championship game on a cold night in New England. The game began ominously for Jacksonville on its first series, when punter Bryan Barker fielded a high snap and was tackled at the Jaguars' four-yard line. The Patriots scored a touchdown two plays later. Mistakes haunted the Jaguars throughout the game, with a total of four turnovers - three on their last four possessions - including an end zone interception and a fumble that was returned for a touchdown. The Jaguars held the ball for 34:43 and held the Patriots to just 234 yards, but Jacksonville could manage only two field goals by Mike Hollis.

TEAM	QTR	TIME	SCORING PLAY	TEAM STATS	JAX	NE
NE	1	12:34	Martin 1 run (Vinatieri kick)	First Downs	18	13
Jax.	2	10:33	Hollis 32 field goal	Total Yards	289	234
NE	2	7:23	Vinatieri 29 field goal	Rushing Yards	101	73
NE	2	0:00	Vinatieri 20 field goal	Passing Yards	188	161
Jax.	3	2:37	Hollis 28 field goal	Att-Comp-Int	38-20-2	33-20-1
NE	4	2:24	Smith 47 fumble return (Vinatieri kick)	Third Downs	5-14	2-13
				Fourth Downs	0-2	1-2
				Punts-Avg.	5-36.4	6-39.7
				Fumbles-Lost	3-2	2-1
				Penalties-Yards	4-23	2-5
				Possession	34:43	25:17

Attendance: 60,190

JAGUARS RUSHING: Means 19-43, Stewart 7-40, Brunell 6-34, Barker 1-(-16). PATRIOTS RUSHING: Martin 19-59 (1 TD), Meggett 3-9, Bledsoe 1-4, Byars 1-1.

JAGUARS PASSING: Brunell 38-20-190, 0 TD, 2 Int. PATRIOTS PASSING: Bledsoe 33-20-178, 0 TD, 1 Int.

JAGUARS RECEIVING: Mitchell 7-63, McCardell 6-62, Smith 3-45, Stewart 2-8, Brown 1-10, Barlow 1-2.

PATRIOTS RECEIVING: Glenn 5-33, Jefferson 4-91, Byars 4-16, Martin 3-18, Meggett 3-15, Coates 1-5.

1997 AFC WILD-CARD PLAYOFF ● BRONCOS 42, JAGUARS 17 DECEMBER 27, 1997, MILE HIGH STADIUM

JACKSONVILLE JAGUARS (11-6) 0 7 10 0 — 17 DENVER BRONCOS (13-4) 14 7 0 21 — 42

The Jaguars returned to the site of their historic playoff upset over Denver a year earlier, but the outcome was not to be the same. The Broncos took a 21-0 lead early in the second quarter, however the Jaguars closed the gap to 21-17 in the third quarter with a blocked punt returned for a touchdown and looked to make a rally. On the next series the defense forced a fumble, but the Jaguars could not capitalize as a fumbled snap at the Denver 16-yard line ended the Jaguars' momentum. The Broncos rolled up 511 yards on offense, 310 of them on the ground, and scored five rushing touchdowns in the game. The Jaguars held the ball for just 19:01, their lowest time of possession ever.

QIK	HIME	SCORING PLAY	IEAM STAIS	JAX	DEN
1	7:39	Davis 2 run (Elam kick)	First Downs	14	28
1	2:37	Smith 43 pass from Elway (Elam kick)	Total Yards	237	511
2	10:46	Davis 5 run (Elam kick)	Rushing Yards	50	310
2	5:09	Means 1 run (Hollis kick)	Passing Yards	187	201
3	13:33	Hollis 38 field goal	Att-Comp-Int	32-18-1	24-16-0
3	9:16	Davis 29 blocked punt return (Hollis kick)	Third Downs	3-10	12-16
4	13:21	Loville 25 run (Elam kick)	Fourth Downs	0-1	1-1
4	3:43	Loville 8 run (Elam kick)	Punts-Avg.	4-29.5	3-33.0
4	1:11	Hebron 6 run (Elam kick)	Fumbles-Lost	1-1	3-2
			Penalties-Yards	9-54	9-94
			Possession	19:01	40:59
	1 1 2 2 3 3 4 4	1 7:39 1 2:37 2 10:46 2 5:09 3 13:33 3 9:16 4 13:21 4 3:43	 9:16 Davis 29 blocked punt return (Hollis kick) 13:21 Loville 25 run (Elam kick) 3:43 Loville 8 run (Elam kick) 	1 7:39 Davis 2 run (Elam kick) 1 2:37 Smith 43 pass from Elway (Elam kick) 2 10:46 Davis 5 run (Elam kick) 2 5:09 Means 1 run (Hollis kick) 3 13:33 Hollis 38 field goal 3 9:16 Davis 29 blocked punt return (Hollis kick) 4 13:21 Loville 25 run (Elam kick) 4 3:43 Loville 8 run (Elam kick) 5 Fourth Downs 7 Punts-Avg. 7 Furbles-Lost Penalties-Yards	1 7:39 Davis 2 run (Elam kick) First Downs 14 1 2:37 Smith 43 pass from Elway (Elam kick) Total Yards 237 2 10:46 Davis 5 run (Elam kick) Rushing Yards 50 2 5:09 Means 1 run (Hollis kick) Passing Yards 187 3 13:33 Hollis 38 field goal Att-Comp-Int 32-18-1 3 9:16 Davis 29 blocked punt return (Hollis kick) Third Downs 3-10 4 13:21 Loville 25 run (Elam kick) Fourth Downs 0-1 4 3:43 Loville 8 run (Elam kick) Punts-Avg. 4-29.5 4 1:11 Hebron 6 run (Elam kick) Fourbles-Lost 1-1 Penalties-Yards 9-54

Attendance: 74,481

JAGUARS RUSHING: Means 10-40 (1 TD), Stewart 1-6, Brunell 3-4.

BRONCOS RUSHING: Davis 31-184 (2 TD), Loville 11-103 (2 TD), Hebron 6-23 (1 TD), Elway 1-0.

JAGUARS PASSING: Brunell 32-18-203, 0 TD, 1 INT. **BRONCOS PASSING:** Elway 24-16-223, 1 TD, 0 INT.

JAGUARS RECEIVING: McCardell 6-55, Smith 6-55, Stewart 3-46, Jones 1-37, Mitchell 1-7, Means 1-

BRONCOS RECEIVING: Davis 4-11, Smith 3-99 (1 TD), McCaffrey 2-33, Green 2-32, Sharpe 2-29, Griffith 2-9, Loville 1-10





1998 AFC WILD-CARD PLAYOFF • JAGUARS 25, PATRIOTS 10 JANUARY 3, 1999, ALLTEL STADIUM

NEW ENGLAND PATRIOTS (9-8) 0 0 7 3 — 10 JACKSONVILLE JAGUARS (12-5) 6 6 0 13 — 25

The Jaguars hosted their first-ever home playoff game and defeated the Patriots to advance to the divisional playoffs. Mark Brunell returned as the starter after missing nearly three games with a high-ankle sprain. For the Patriots, Scott Zolak started for the injured Drew Bledsoe. The Patriots did not score on their eight first-half possessions. The Jaguars took advantage and scored on two Mike Hollis field goals and a 13-yard run by Fred Taylor. New England scored 10 points before the Jaguars bounced back with 13 in the fourth quarter. Taylor's 162 yards rushing were the second-most in a postseason game in Jaguars' history, and his 33 attempts were the most. Hollis' four field goals without a miss extended his streak of consecutive field goals in the postseason to 12 and broke his postseason single-game record.

TEAM	QTR	TIME	SCORING PLAY	TEAM STATS	NE	JAX
Jax.	1	8:57	Hollis 35 field goal	First Downs	14	17
Jax.	1	2:01	Hollis 24 field goal	Total Yards	206	308
Jax.	2	5:58	Taylor 13 run (2-point run failed)	Rushing Yards	35	160
N.E.	3	4:27	Edwards 1 run (Vinatieri kick)	Passing Yards	171	148
N.E.	4	14:48	Vinatieri 27 field goal	Att-Comp-Int 4	4-21-1	34-14-0
Jax.	4	12:24	Smith 37 pass from Brunell (Hollis kick)	Third Downs	5-15	7-18
Jax.	4	5:52	Hollis 34 field goal	Fourth Downs	0-1	0-1
Jax.	4	1:44	Hollis 21 field goal	Punts-Avg.	8-47.3	6-44.8
				Fumbles-Lost	4-2	2-0
				Penalties-Yards	6-50	4-35
				Possession	28:00	32:00

Attendance: 71, 139

JAGUARS RUSHING: F. Taylor 33-162 (1 TD), Brunell 4- (-2)

PATRIOTS RUSHING: Edwards 17-28 (1 TD), Shaw 1-4, Carter 1-3

JAGUARS PASSING: Brunell 34-14-161, 1 TD, 0 INT PATRIOTS PASSING: Zolak 44-21-190, 0 TD, 1 INT

JAGUARS RECEIVING: McCardell 6-72, Smith 5-56 (1 TD), Mitchell 1-22, D. Jones 1-8, Shelton 1-3 PATRIOTS RECEIVING: Brown 4-46, Jefferson 4-30, Simmons 3-42, Edwards 3-33, Cullors 2-17,

PATRIOTS RECEIVING: Brown 4-46, Jefferson 4-30, Simmons 3-42, Edwards 3-33, Cullors 2-17 Coates 2-10. Carter 2-3. Purnell 1-9

1998 AFC DIVISIONAL PLAYOFF • JETS 34, JAGUARS 24 JANUARY 10, 1999, GIANTS STADIUM

JACKSONVILLE JAGUARS (12-6) 0 7 7 10 — 24 NEW YORK JETS (13-4) 7 10 14 3 — 34

The Jaguars' season ended in 26 degree temperatures in New York, with the Jets jumping out to a 17-0 lead and coasting to the win. Jacksonville's only first-half score was a 52-yard pass from Mark Brunell to Jimmy Smith on the final play. The Jaguars couldn't stop New York's Keyshawn Johnson, who scored both rushing and receiving and also intercepted a pass. With the score 31-24 late in the fourth quarter, Brunell, who threw three TDs and three interceptions, had a chance to tie the game late after a Donovin Darius interception of Vinny Testaverde in the end zone. But the Jaguars went 3-and-out and the Jets added a field goal for their final points. Smith caught two TD passes and became the first Jaguar to have 100 receiving yards in a playoff game.

TEAM	QTR	TIME	SCORING PLAY	TEAM STATS	JAX	NYJ
NYJ	1	10:26	Johnson 21 pass from Testaverde (Hall kick)	First Downs	14	29
NYJ	2	10:35	Hall 52 field goal	Total Yards	251	429
NYJ	2	0:33	Johnson 10 run (Hall kick)	Rushing Yards	95	151
Jax.	2	0:00	Smith 52 pass from Brunell (Hollis kick)	Passing Yards	156	278
NYJ	3	9:13	Martin 1 run (Hall kick)	Att-Comp-Int	31-12-3	36-24-1
Jax.	3	8:08	McCardell 3 pass from Brunell (Hollis kick)	Third Downs	4-12	10-14
NYJ	3	2:16	Martin 1 run (Hall kick)	Fourth Downs	1-2	0-0
Jax.	4	9:58	Smith 19 pass from Brunell (Hollis kick)	Punts-Avg.	3-37.0	2-34.5
Jax.	4	6:38	Hollis 37 field goal	Fumbles-Lost	1-1	2-2
NYJ	4	0:24	Hall 30 field goal	Penalties-Yards	s 3-25	5-38
			_	Possession	20:44	39:16

Attendance: 78,817

JAGUARS RUSHING: F. Taylor 20-86, Brunell 2-9

JETS RUSHING: Martin 36-124 (2 TD), Johnson 2-28 (1 TD), Testaverde 1-(-1)

JAGUARS PASSING: Brunell 31-12-156, 3 TD, 3 INT

JETS PASSING: Testaverde 36-24-284, 1 TD, 1 INT

JAGUARS RECEIVING: Smith 5-104 (2 TD), McCardell 4-32 (1 TD), Mitchell 2-13, Banks 1-7 JETS RECEIVING: Johnson 9-121 (1 TD), Martin 6-58, Chrebet 4-45, Byars 2-11, Ward 1-18, Brady 1-17, Meggett 1-14

1999 AFC DIVISIONAL PLAYOFF • JAGUARS 62, DOLPHINS 7 JANUARY 15, 2000, ALLTEL STADIUM

MIAMI DOLPHINS (10-8) 0 7 0 0 - 7 JACKSONVILLE JAGUARS (15-2) 24 17 14 7 - 62

Scoring on their first five possessions, the Jaguars advanced to their second AFC Championship game in four seasons with a record-setting defeat of Miami, in what would be Dan Marino's final game. The 62 points scored were the second-most in NFL postseason history and the most scored in an AFC playoff game, and the 55-point margin of victory was the second-largest in NFL postseason history. Mark Brunell returned to action after missing the season finale with a knee injury. Fred Taylor ran 90 yards for a touchdown, the longest in NFL postseason history. The 41 points in the first half also tied the NFL postseason record. Jay Fiedler connected with Jimmy Smith for a 70-yard touchdown to take a 48-7 lead. The Jaguars scored twice more in the game, on a touchdown catch by Alvis Whitted and a five-yard run by Chris Howard. The 62 points scored were the Jaguars' most ever.

TEAM	QTR	TIME	SCORING PLAY	TEAM STATS	MIA	JAX
Jax.	1	10:32	Smith 8 pass from Brunell (Hollis kick)	First Downs	10	21
Jax.	1	6:19	Hollis 45 field goal	Total Yards	131	520
Jax.	1	3:46	Taylor 90 run (Hollis kick)	Rushing Yards	21	257
Jax.	1	3:21	Brackens 16 fumble return (Hollis kick)	Passing Yards	110	263
Jax.	2	14:48	Taylor 39 pass from Brunell (Hollis kick)	Att-Comp-Int	41-16-2	20-12-1
Jax.	2	12:05	Stewart 25 run (Hollis kick)	Third Downs	2-13	8-16
Jax.	2	1:51	Hollis 28 field goal	Fourth Downs	0-2	0-0
Mia.	2	0:03	Gadsden 20 pass from Marino (Mare kick)	Punts-Avg.	9-39.6	5-39.0
Jax.	3	12:03	Smith 70 pass from Fiedler (Hollis kick)	Fumbles-Lost	6-5	1-1
Jax.	3	6:19	Whitted 38 pass from Fiedler (Hollis kick)	Penalties-Yards	9-88	7-51
Jax.	4	10:37	Howard 5 run (Hollis kick)	Possession	24:37	35:23
Attenda	ance:	75.173				

JAGUARS RUSHING: Taylor 18-135 (1 TD), Stewart 11-62 (1 TD), Howard 15-54 (1 TD), Brunell 1-6, Shelton 1-0 **DOLPHINS RUSHING:** Denson 6-10, Pritchett 2-10, Johnson 8-9, Hutton 1-(-8), Marino 1-0 **JAGUARS PASSING:** Brunell 9-5-105, 2 TD, 0 INT; Fiedler 11-7-172, 2 TD, 1 INT; Quinn 0-0-0

DOLPHINS PASSING: Marino 25-11-95, 1 TD, 2 INT; Huard 16-5-46, 0 TD, 0 INT

JAGUARS RECEIVING: Smith 5-136 (2 TD), McCardell 4-52, Taylor 1-39 (1 TD), Whitted 1-38 (1 TD), Shelton 1-12

DOLPHINS RECEIVING: Gadsden 6-62 (1 TD), Konrad 3-30, McDuffie 2-19, Pritchett 2-7, Johnson 2-11, Drayton 1-2

1999 AFC CHAMPIONSHIP GAME • TITANS 33, JAGUARS 14 JANUARY 23, 2000, ALLTEL STADIUM

TENNESSEE TITANS (16-3) 7 3 16 7 — 33 JACKSONVILLE JAGUARS (15-3) 7 7 0 0 — 14

The Jaguars' season came to a sudden end, as Tennessee defeated Jacksonville for the third time in the season. A record crowd of 75,206 saw the Jaguars get off to a fast start, with Kyle Brady scoring a touchdown on a seven-yard pass from Mark Brunell. The Titans responded with a nine-yard touchdown catch by Yancey Thigpen. Then the Jaguars took a 14-7 lead on a 33-yard TD run by James Stewart. But Reggie Barlow fumbled a punt that was recovered by the Titans and converted into a 34-yard field goal. The second half was all Tennessee, as the Titans scored 23 unanswered points and shut out the Jaguars. The Titans got a one-yard touchdown run by Steve McNair. Then came a safety of Mark Brunell, and on the free kick Derrick Mason returned the ball 80 yards for a touchdown. The Jaguars could not recover, as they had three turnovers in the last 16 minutes of the game. Tennessee scored once in the fourth guarter for the 33-14 final score.

TEAM	QTR	TIME	SCORING PLAY	TEAM STATS	JAX	TEN
Jax.	1	11:20	Brady 7 pass from Brunell (Hollis kick)	First Downs	17	20
Ten.	1	5:30	Thigpen 9 pass from McNair (Hollis kick)	Total Yards	289	360
Jax.	2	4:36	Stewart 33 run (Hollis kick)	Rushing Yards	177	144
Ten.	2	0:20	Del Greco 34 field goal	Passing Yards	112	216
Ten.	3	9:24	McNair 1 run (Del Greco kick)	Att-Comp-Int	23-14-1	38-14-2
Ten.	3	5:13	Brunell sacked by Evans and Fisk for safety	Third Downs	3-10	3-10
Ten.	3	4:56	Mason 80 free kick return (Del Greco kick)	Fourth Downs	0-0	0-2
Ten.	4	6:59	McNair 1 run (Del Greco kick)	Punts-Avg.	5-39.8	3-45.3
				Fumbles-Lost	5-3	5-4
				Penalties-Yards	5-39	9-100
				Possession	31:36	28:24

Attendance: 75,206

JAGUARS RUSHING: F. Taylor 19-110, Stewart 3-35 (1 TD), Brunell 1-(-1)

TITANS RUSHING: McNair 9-91 (2 TD), George 25-86 JAGUARS PASSING: Brunell 38-19-226, 1 TD, 2 INT TITANS PASSING: McNair 23-14-112, 1 TD, 1 INT

JAGUARS RECEIVING: McCardell 6-67, Smith 5-92, Brady 5-44 (1 TD), Taylor 2-16, Jones 1-7 TITANS RECEIVING: Harris 3-33, George 3-19, Byrd 2-19, Thigpen 2-16 (1 TD), Wycheck 2-12, Dyson 1-12, Neal 1-1

2007 MEDIA GUIDE JACKSONVILLE JAGUARS







2005 AFC WILD-CARD PLAYOFF PATRIOTS 28, JAGUARS 3 JANUARY 7, 2006, GILLETTE STADIUM

JACKSONVILLE JAGUARS (12-5) 0 3 0 0 — 3 NEW ENGLAND PATRIOTS (11-6) 0 7 14 7 — 28

The Jaguars returned to the postseason for the first time since 1999 but saw their season end at New England with a 28-3 loss to the Patriots. The first quarter ended scoreless as both teams punted on their first two possessions. The Jaguars stopped the Patriots on downs on fourth-and-10 to end the quarter. The Patriots began the scoring with a six-play, 37-yard drive that was capped off with an 11-yard touchdown pass from Tom Brady to Troy Brown. The Jaguars next drive was thwarted after 33 yards when Alvin Pearman lost a fumble at the Patriots' 44-yard line. After two punts, the Jaguars scored their only points on a Josh Scobee 36-yard field goal with 1:05 remaining in the half. The Patriots erupted with back-to-back touchdown drives to start the second half. Each drive ended with Brady touchdown passes, the first to David Givens for three yards and the second for 63 yards to Benjamin Watson. On the Jaguars ensuing drive, Byron Leftwich was intercepted on fourth-and-five by Asante Samuel, who returned the pick 73 yards for a touchdown. David Garrard replaced Leftwich for the final three drives which ended with a 41-yard missed field goal and two turnovers on downs.

TEAM QTR TIME SCORING PLAY

IN.E.	2	12:08	Brown 11 pass from Brady (vinatieri kick)
Jax.	2	1:05	Scobee 36 field goal
N.E.	3	7:13	Givens 3 pass from Brady (Vinatieri kick)
N.E.	3	3:03	Watson 63 pass from Brady (Vinatieri kick)
N.E.	4	14:46	Samuel 73 interception return (Vinatieri kick)

TEAM STATS	JAX	NE
First Downs	15	17
Total Yards	292	307
Rushing Yards	87	118
Passing Yards	205	189
Att-Comp-Int	39-21-1	27-15-0
Third Downs	1-12	7-14
Fourth Downs	1-4	0-1
Punts-Avg.	5-41.8	5-39.2
Fumbles-Lost	2-1	4-0
Penalties-Yards	8-40	4-32
Possession	29:34	30:28

Attendance: 68,756

JAGUARS RUSHING: Leftwich 3-26, Taylor 8-24, G. Jones 2-15, Garrard 2-14, Pearman 2-8 PATRIOTS RUSHING: Faulk 6-51, Dillon 17-40, Davis 1-13, Brady 2-9, Pass 1-6, Cassel 1-(-1) JAGUARS PASSING: Leftwich 31-18-179, 0 TDs, 1 INT; Garrard 8-3-68, 0 TDs, 0 INTs

PATRIOTS PASSING: Brady 27-15-201, 3 TDs, 0 INTs

JAGUARS RECEIVING: M. Jones 6-94, Williams 4-56, Wilford 4-53, J. Smith 3-30, Taylor 3-13,

Brady 1-1


PATRIOTS RECEIVING: Watson 5-91 (1 TD), Faulk 4-45, Branch 2-3, Dillon 1-12, Brown 1-11 (1 TD), Givens 1-3 (1 TD), Davis 1-3

	'95	'96	'97	'98	'99	'00	'01	'02	'03	'04	'05	'06	TOTAL
In August			1-0									1-0	
In September	0-4	2-3	2-1	4-0	2-1	2-2	2-1	2-1	0-4	3-0	2-1	2-1	24-19
In October	3-2	1-3	2-2	1-2	4-0	1-4	0-3	1-3	1-2	2-3	2-2	2-2	20-29
In November	0-3	2-1	4-1	4-1	4-0	2-1	1-3	2-2	2-3	1-2	4-0	2-2	28-19
In December	1-3	4-0	2-1	2-2	3-1	2-2	3-2	1-4	2-2	2-2	3-1	2-3	28-22
In January					1-0		0-1			1-0	1-0		3-1

THE JAGUARS RECORD WHEN (PART TWO) . . .

In November	0-3	2-1	4-1	4-1	4-0	2-1	1-3	2-2	2-3	1-2	4-0	2-2	28-19	
In December	1-3	4-0	2-1	2-2	3-1	2-2	3-2	1-4	2-2	2-2	3-1	2-3	28-22	
In January					1-0		0-1			1-0	1-0		3-1	
On Saturday					0-1	0-1					1-0		1-2	
On Sunday night	0-1	1-0		0-1	1-0	1-1		0-1	1-0	0-1	1-0		5-5	
On Monday night			1-0	2-0	2-0	0-2	0-1					2-0	7-3	
On Thursday night					1-0		0-1						1-1	
Kickoff is														
1:00/12:30 Eastern	3-8	7-3	6-3	7-3	8-1	3-5	6-4	4-6	3-11	7-5	9-4	3-7	69-59	
4:00/4:05/4:15 EST	1-3	1-4	4-2	2-1	2-1	3-1	0-4	2-3	1-0	2-1	2-0	3-1	23-21	
8:00/8:20/8:35 EST	0-1	1-0		2-1	2-0	1-1	0-1	0-1	1-0	0-1	1-0	2-0	10-6	
9:00 EST			1-0		2-0	0-2	0-1						3-3	
Jaguars vs. AFC South								1-5	2-4	2-4	4-2	2-4		
Jaguars vs. AFC North								1-3	0-1	0-1	4-0	1-0		
Jaguars vs. AFC East								1-0	0-4	1-0	1-0	2-2	5-6	
Jaguars vs. AFC West							1-0	1-0	3-1	0-1	0-1	5-2		
Jaguars vs. NFC South									2-2			2-2		
Jaguars vs. NFC North										3-1		3-1		
Jaguars vs. NFC East								2-2				3-1	5-3	
Jaguars vs. NFC West tear	ns										3-1		3-1	



























INDIVIDUAL RECORDS / REGULAR SEASON

SERVICE

SEASONS

- Jimmy Smith 11
 - Mark Brunell, Donovin Darius, Fred
 - Tony Brackens, Kyle Brady
 - Tony Boselli, Mike Hollis, Brad Meester, Rob Meier, Paul Spicer
- Bryan Barker, Aaron Beasley, Brant Boyer, Todd Fordham, Rich Griffith, Chris Hanson, Kevin Hardy, Keenan McCardell, Joel Smeenge, Marcus Stroud, Maurice Williams, Joe Zelenka

MOST GAMES PLAYED

- Jimmy Smith
- 120 Kyle Brady, Mark Brunell
- 115 Donovin Darius
- Fred Taylor 112
- Mike Hollis, Brad Meester 108
- 107 Tony Brackens, Rob Meier
- 96 Brvan Barker
- 95 Keenan McCardell, Joe Zelenka
- Tony Boselli, Marcus Stroud

MOST CONSECUTIVE GAMES PLAYED

- Bryan Barker (1995-2000), Joe Zelenka (2001-06)
- 92 Brad Meester (2000-05)
- 88 Jimmy Smith (1995-2000)
- Marcus Stroud (2001-06)
- 82 Mike Hollis (1995-2000)
- 80 John Henderson (2002-06) 75 Rob Meier (2000-04)
- 74 Ben Coleman (1995-99)
- 67 Kyle Brady (1999-2003)
- Pete Mitchell (1995-98), Akin Ayodele (2002-05), Rashean Mathis (2003-06), Maurice Williams (2003-06)

MOST STARTS

- 150 Jimmy Smith
- 117 Mark Brunell
- Donovin Darius 115
- 110 Kyle Brady
- 108 Fred Taylor, Brad Meester
- Keenan McCardell 92
- Tony Boselli 90
- 85 Maurice Williams
- 83 Kevin Hardy
- 79 Chris Naeole
- 76 John Henderson
- Tony Brackens, Marcus Stroud

MOST CONSECUTIVE STARTS

- 92 Brad Meester (9/3/00 through 12/4/05)
- Marcus Stroud (9/8/02 through 10/1/06) 68
- Rashean Mathis (9/7/03 through 12/31/06) 64
- Maurice Williams (9/7/03 through 12/31/06)
- 63 Chris Naeole (9/8/02 through 12/24/05)
- 58 Kevin Hardy (12/21/97 through 11/18/01) 53
- Mike Peterson (9/7/03 through 10/8/06) 52 Kyle Brady (9/17/00 through 10/12/03)
- 48 Ben Coleman (9/1/96 through 12/28/98)
- Deon Grant (9/12/04 through 12/31/06)

SCORING

Career

- 764 Mike Hollis (1995-2001), 175 FG, 239 PAT
- Jimmy Smith (1995-2005), 69 TD, 2 2-PT 418
- 388 Fred Taylor (1998-2006), 64 TD, 2 2-PT
- 319 Josh Scobee (2004-06), 73 FG,100 PAT 228 James Stewart (1995-99), 38 TD
- 190 Keenan McCardell (1996-2001), 30 TD, 5 2-PT
- 120 Stacey Mack (1999-2002), 20 TD
- 96 Maurice Jones-Drew (2006), 16 TD
- 90 Mark Brunell (1995-2003), 14 TD, 3 2-PT
- 90 Seth Marler (2003), 20 FG, 30 PAT
- 82 Kyle Brady (1999-2005), 13 TD, 2 2-PT
- 72 Natrone Means (1996-97), 12 TD Season

- 134 Mike Hollis (1997), 31 FG, 41 PAT
- 130 Mike Hollis (1999), 31 FG, 37 PAT
- 119 Josh Scobee (2006), 26 FG, 41 PAT
- 117 Mike Hollis (1996), 30 FG, 27 PAT
- 108 Mike Hollis (1998), 21 FG, 45 PAT
- 107 Josh Scobee (2005), 23 FG, 38 PAT 105 Mike Hollis (2000), 24 FG, 33 PAT
- 102 Fred Taylor (1998), 17 TD
 - 96 Maurice Jones-Drew (2006), 16 TD
 - Josh Scobee (2004), 24 FG, 21 PAT
 - 93 90 Seth Marler (2003), 20 FG, 30 PAT

Game

- 30 James Stewart (10/12/97 vs. Phil.), 5 TD
- 24 Fred Taylor (11/19/00 at Pitt.), 4 TD
- 18 Jimmy Smith (12/3/95 at Den.), 3 TD 18
- Fred Taylor (11/15/98 vs. T.B.), 3 TD 18 Jimmy Smith (9/10/00 at Balt.), 3 TD
- 18 Mike Hollis (9/10/00 at Balt.), 5 FG, 3 PAT
- Fred Taylor (12/3/00 vs. Clev.), 3 TD 18
- Stacey Mack (9/29/02 vs. NYJ), 3 TD 18 18 LaBrandon Toefield (12/24/05 at Hou.), 3 TD
- 18 Maurice Jones-Drew (12/10/06 vs. Ind.), 3 TD

MOST POINTS, ROOKIE

- Season
 - 102 Fred Taylor (1998), 17 TD
 - 96 Maurice Jones-Drew (2006), 16 TD
 - 93 Josh Scobee (2004), 24 FG, 21 PAT
 - Seth Marler (2003), 20 FG, 30 PAT
 - 30 Matt Jones (2005), 5 TD
 - 28 Hayden Epstein (2002), 5 FG, 13 PAT
 - James Stewart (1995), 3 TD 18
 - 18 Elvis Joseph (2001), 3 TD
 - 18 LaBrandon Toefield (2003), 3 TD
 - 18 Greg Jones (2004), 3 TD

MOST CONSECUTIVE GAMES SCORING

- 67 Mike Hollis (12/24/95 through 9/10/00)
- 33 Josh Scobee (1/2/05 through 12/31/06)
- 25 Mike Hollis (10/16/00 through 12/30/01)
- Seth Marler (9/7/03 through 12/28/03) 16 14 Mike Hollis (9/3/95 through 12/10/95)
 - Josh Scobee (9/12/04 through 12/19/04)

MOST CONSECUTIVE GAMES SCORING A TOUCHDOWN

- 8 Fred Taylor (9/20/98 through 11/22/98)
- 8 Maurice Jones-Drew (11/12/06 through 12/31/06)
- 7 Fred Taylor (11/12/00 through 12/23/00) Natrone Means (11/9/97 through 11/30/97)
- James Stewart (11/21/99 through 12/13/99)
- Fred Taylor (12/13/99 through 1/2/00)

MOST TOUCHDOWNS

Career

- 69 Jimmy Smith (1995-2005), 67 receiving 1 kickoff return, 1 blocked punt
- 64 Fred Taylor (1998-2006), 56 rushing, 8 receivina
- 38 James Stewart (1995-99), 33 rushing, 5 receiving
- 30 Keenan McCardell (1996-2001), 30 receiving
- 20 Stacey Mack (1999-2002), 19 rushing, 1 receiving
- 16 Maurice Jones-Drew (2006), 13 rushing, 2 receiving, 1 kickoff return
- 14 Mark Brunell (1995-2003), 14 rushing

Season

- 17 Fred Taylor (1998), 14 rushing, 3 receiving Maurice Jones-Drew (2006), 13 rushing, 16
- 2 receiving, 1 kickoff return 14
- Fred Taylor (2000), 12 rushing, 2 receiving
- 13 James Stewart (1999), 13 rushing
- James Stewart (1996), 8 rushing, 2 receiving
- 10 Stacey Mack (2001), 9 rushing, 1 receiving
- James Stewart (1997), 8 rushing, 1 receiving 9 Natrone Means (1997), 9 rushing
- 9 Stacey Mack (2002), 9 rushing

Game

- James Stewart (10/12/97 vs. Phil.), 5 rushing 4 Fred Taylor (11/19/00 at Pitt.), 3 rushing, 1 receiving
- Jimmy Smith (12/3/95 at Den.), 1 receiving, 1 kickoff return, 1 blocked punt
- 3 Fred Taylor (11/15/98 vs. T.B.), 3 rushing
- Jimmy Smith (9/10/00 at Balt.), 3 receiving
- 3 Fred Taylor (12/3/00 vs. Clev.), 3 rushing
- Stacey Mack (9/29/02 vs. NYJ), 3 rushing
- LaBrandon Toefield (12/24/05 at Hou.), 3 rushina
- Maurice Jones-Drew (12/10/06 vs. Ind.), 2 rushing, 1 kickoff return

MOST TOUCHDOWNS, ROOKIE Season

- 17 Fred Taylor (1998), 14 rushing, 3 receiving Maurice Jones-Drew (2006), 13 rushing,
- 2 receiving, 1 kickoff return
- Matt Jones (2005), 5 receiving
- James Stewart (1995), 2 rushing, 1 receiving
- Elvis Joseph (2001), 2 receiving, 1 kickoff return
- LaBrandon Toefield (2003), 2 rushing, 1 receiving
- 3 Greg Jones (2004), 3 rushing

MOST FIELD GOALS

Career

- 175 Mike Hollis (1995-2001), 217 attempts
- Josh Scobee (2004-06), 93 attempts
- 20 Seth Marler (2003), 33 attempts
- Tim Seder (2002), 12 attempts
- Danny Boyd (2002), 5 attempts
- 5 Hayden Epstein (2002), 9 attempts

Season

- 31 Mike Hollis (1997), 36 attempts
- 31 Mike Hollis (1999), 38 attempts
- 30 Mike Hollis (1996), 36 attempts
- Josh Scobee (2006), 32 attempts
- 24 Mike Hollis (2000), 26 attempts
- 24 Josh Scobee (2004), 31 attempts
- 23 Josh Scobee (2005), 30 attempts

Game

- Mike Hollis (12/1/96 vs. Cin.), 5 attempts
- Mike Hollis (11/30/97 vs. Balt.), 5 attempts
- Mike Hollis (9/10/00 at Balt.), 5 attempts

- Josh Scobee (12/24/05 at Hou.), 5 atts.
- Mike Hollis (6 games)
- 4 Josh Scobee (4 games), last time 1/1/06 vs. Ten., 5 attempts

MOST CONSECUTIVE GAMES SCORING A FIELD GOAL

- Mike Hollis (9/12/99 through 11/21/99) 10
 - Mike Hollis (12/24/95 through 10/13/96) R
 - Seth Marler (9/7/03 through 11/2/03)
 - Josh Scobee (11/13/05 through 1/1/06)
 - 8 Josh Scobee (10/29/06 through 12/10/06)
 - Josh Scobee (10/24/04 through 12/12/04)

MOST CONSECUTIVE FIELD GOALS

- 20 Mike Hollis (11/1/98 through 9/19/99)
- 16 Mike Hollis (10/12/97 through 11/30/97)
- 15 Josh Scobee (10/1/06 through 11/26/06)
- 13 Mike Hollis (9/3/00 through 10/29/00)
- 12 Mike Hollis (9/26/99 through 11/7/99)

HIGHEST FIELD GOAL PERCENTAGE

Career (minimum 25 attempts)

80.65 Mike Hollis (1995-2001), 175 of 217

78.50 Josh Scobee (2004-06), 73 of 93

Season (minimum 16 attempts)

- Mike Hollis (2000), 24 of 26
- 86.1 Mike Hollis (1997), 31 of 36
- 83.3 Mike Hollis (1996), 30 of 36
- 81.6 Mike Hollis (1999), 31 of 38
- 81.3 Josh Scobee (2006), 26 of 32
- 80.8 Mike Hollis (1998), 21 of 26 77.4 Josh Scobee (2004), 24 of 31

LONGEST FIELD GOALS

- 53 Mike Hollis (10/8/95 vs. Pittsburgh)
- 53 Mike Hollis (9/29/96 vs. Carolina) 53 Seth Marler (10/5/03 vs. San Diego)
- 53 Josh Scobee (10/24/04 at Indianapolis)
- 53 Josh Scobee (10/9/05 vs. Cincinnati)

MOST EXTRA POINTS

Career

- 239 Mike Hollis (1995-2001), 242 attempts
- 100 Josh Scobee (2004-06), 101 attempts 30
 - Seth Marler (2003), 30 attempts

Season

- Mike Hollis (1998), 45 attempts 45 41
- Mike Hollis (1997), 41 attempts 41 Josh Scobee (2006), 41 attempts
- 38 Josh Scobee (2005), 39 attempts
- 37 Mike Hollis (1999), 37 attempts
- 33 Mike Hollis (2000), 33 attempts
- 21 Josh Scobee (2004), 21 attempts

Game

- 6 Mike Hollis (11/1/98 at Balt.), 6 attempts 6 Mike Hollis (12/3/00 vs. Clev.), 6 attempts
- Mike Hollis (10/12/97 vs. Phil.), 5 attempts
- Mike Hollis (10/31/99 at Cin.), 5 attempts
- 5 Mike Hollis (11/21/99 vs. N.O.), 5 attempts 5
- Mike Hollis (12/10/00 vs. Ariz.), 5 attempts 5 Josh Scobee (12/24/05 at Hou.), 5 attempts
- Josh Scobee (12/10/06 vs. Ind.), 5 attempts

MOST CONSECUTIVE EXTRA POINTS

- 220 Mike Hollis (10/22/95 through 12/9/01)
 - 59 Josh Scobee (9/12/04 through 1/1/06) 41 Josh Scobee (9/10/06 through 12/31/06)
 - 30 Seth Marler (9/7/03 through 12/28/03)



















HIGHEST EXTRA-POINT PERCENTAGE Career

100.0 Seth Marler (2003), 30 of 30 99.0 Josh Scobee (2004-06), 100 of 101 Mike Hollis (1995-2001), 239 of 242

MOST TWO-POINT CONVERSIONS Career

- 5 Keenan McCardell (1996-2001), 5 pass
- 3 Willie Jackson (1995-97), 3 pass
- 3 Mark Brunell (1995-2003), 3 run

Game

22 times, last David Garrard (12/11/05 vs. Ind.) 1 run

PASSING

MOST YARDS PASSING

Career

25,698 Mark Brunell (1995-2003), 2,184 of 3,612 9,042 Byron Leftwich (2003-06), 789 of 1,344 3,543 David Garrard (2002-06), 313 of 539 952 Steve Beuerlein (1995), 71 of 142

Jonathan Quinn (1998-2001), 66 of 125 662 Jamie Martin (1998, 2000), 49 of 78

656 Jay Fiedler (1999), 61 of 94 368 Rob Johnson (1995-97), 25 of 35

Season

4,367* Mark Brunell (1996), 353 of 557 * NFL Leader

Mark Brunell (2000), 311 of 512 Mark Brunell (2001), 289 of 473 3.309 3.281 Mark Brunell (1997), 264 of 435

3.060 Mark Brunell (1999), 259 of 441 2.941 Byron Leftwich (2004) 267 of 441 2,819 Byron Leftwich (2003), 239 of 418

Game

432 Mark Brunell (9/22/96 at N.E.), 23 of 39 Mark Brunell (10/20/96 at St. L.), 37 of 52 421 Mark Brunell (9/10/00 at Balt.), 28 of 50 376 Mark Brunell (9/20/98 vs. Balt.), 25 of 34 Byron Leftwich (10/10/04 at S.D.) 36 of 54 357 356 Mark Brunell (12/1/96 vs. Cin.), 21 of 34 354 Mark Brunell (11/10/96 vs. Balt.), 24 of 37

MOST YARDS PASSING, ROOKIE Season

2,819 Byron Leftwich (2003), 239 of 418 387 Jonathan Quinn (1998), 34 of 64

231 David Garrard (2002), 23 of 46

Game

336 Byron Leftwich (10/5/03 vs. S.D.), 19 of 28 192 Jonathan Quinn (12/20/98 at Minn.), 10 of 19

135 David Garrard (12/29/02 at Ind.), 13 of 26

MOST PASS ATTEMPTS

Career

3,612 Mark Brunell (1995-2003), 2,184 comp.

1,344 Byron Leftwich (2003-06), 789 comp. 539 David Garrard (2002-06), 313 comp. 142

Steve Beuerlein (1995), 71 comp. 125 Jonathan Quinn (1998-2001), 66 comp. 94 Jay Fiedler (1999), 61 comp.

Season

557 Mark Brunell (1996), 353 completions 512 Mark Brunell (2000), 311 completions

473 Mark Brunell (2001), 289 completions

441 Mark Brunell (1999), 259 completions 441 Byron Leftwich (2004), 267 completions

Game

54 Byron Leftwich (10/10/04 at S.D.), 36 comp. Mark Brunell (10/20/96 at St. L.), 37 comp.

- 50 Mark Brunell (9/10/00 at Balt.), 28 comp.
- 48 Mark Brunell (10/15/95 vs. Chi.), 30 comp.
 - Mark Brunell (11/17/96 at Pitt.), 28 comp.

MOST PASS ATTEMPTS, ROOKIE Season

- 418 Byron Leftwich (2003), 239 comp.
- 64 Jonathan Quinn (1998), 34 comp.

46 David Garrard (2002), 23 comp. Game

42 Byron Leftwich (10/12/03 vs. Miami), 24 comp.

- 40 Byron Leftwich (12/14/03 at N.E.), 21 comp.
- 36 Byron Leftwich (9/28/03 at Hou.), 17 comp.
- 34 Byron Leftwich (11/2/03 at Balt.), 22 comp.
- 34 Byron Leftwich (11/30/03 vs. T.B.),20 comp. 33 Byron Leftwich (11/23/03 at N.Y. J.), 24 comp.

MOST PASS COMPLETIONS

Career

2,184 Mark Brunell (1995-2003), 3,612 att. 789 Byron Leftwich (2003-06), 1,344 att.

313 David Garrard (2002-06), 539 att.

71 Steve Beuerlein (1995), 142 att. 66 Jonathan Quinn (1998-2001), 125 att.

61 Jay Fiedler (1999), 94 att.

49 Jamie Martin (1998, 2000), 78 att.

Season

353 Mark Brunell (1996), 557 attempts 311 Mark Brunell (2000), 512 attempts

289 Mark Brunell (2001), 473 attempts

267 Byron Leftwich (2004), 441 attempts 264 Mark Brunell (1997), 435 attempts

Game

37 Mark Brunell (10/20/96 at St. L.), 52 att. 36 Byron Leftwich (10/10/04 at S.D.), 54 att.

Mark Brunell (10/15/95 vs. Chi.), 48 att. 30

28 6 times, last Mark Brunell (9/10/00 at Balt.), 50 att.

MOST CONSECUTIVE PASS COMPLETIONS

Byron Leftwich (10/17/04 vs. K.C. 15 through 10/24/04 at Indianapolis)

13 Mark Brunell (10/6/96 at New Orleans)

13 Mark Brunell (9/7/03 at Carolina)

Mark Brunell (12/15/96 vs. Seattle through 12/22/96 vs. Atlanta)

Mark Brunell (10/22/00 vs. Washington through 10/29/00 at Dallas)

10 Jay Fiedler (1/2/00 vs. Cincinnati)

MOST PASS COMPLETIONS, ROOKIE Season

239 Byron Leftwich (2003), 418 attempts

34 Jonathan Quinn (1998), 64 attempts

23 David Garrard (2002), 46 attempts

Game

24 Byron Leftwich (10/12/03 vs. Mia.), 42 att.

22 Byron Leftwich (11/2/03 at Balt.), 34 att. 21 Byron Leftwich (12/14/03 at N.E.), 40 att.

20 Byron Leftwich (11/30/03 vs. T.B.), 34 att.

19 Byron Leftwich (10/5/03 vs. S.D.) 28 att. 19 Byron Leftwich (12/28/03 at Atl.), 32 att.

18 Byron Leftwich (12/7/03 vs. Hou.), 29 att.

MOST TOUCHDOWN PASSES Career

144 Mark Brunell (1995-2003)

51 Byron Leftwich (2003-06)

18 David Garrard (2002-06)

Steve Beuerlein (1995)

Jamie Martin (1998-2000)

Jonathan Quinn (1998-2001)

Season

- 20 Mark Brunell (1998)
- 20 Mark Brunell (2000)
- 19 Mark Brunell (1996)
- 19 Mark Brunell (2001)
- 18 Mark Brunell (1997)
- 15 Byron Leftwich (2004)
- 15 Byron Leftwich (2005)

Game

- 4 Mark Brunell (11/29/98 at Cincinnati)
- 3 Mark Brunell (11 times, last time, 12/15/02 at Cincinnati)
- Byron Leftwich (11/20/05 at Tennessee)
- David Garrard (11/5/06 vs. Tennessee)

MOST CONSECUTIVE GAMES WITH A TOUCHDOWN PASS

- Mark Brunell (10/7/01 through 9/15/02)
- Mark Brunell (10/22/00 through 12/23/00)
- Byron Leftwich (9/25/05 through 11/20/05)
- Mark Brunell (9/17/95 through 11/12/95)
- Mark Brunell (10/19/97 through 12/7/97)
- Byron Leftwich (9/12/04 through 10/24/04)

MOST TOUCHDOWN PASSES, ROOKIE Season

- 14 Byron Leftwich (2003)
- 2 Jonathan Quinn (1998)
- 1 David Garrard (2002)

Game

- Byron Leftwich (10/5/03 vs. S.D.)
- Byron Leftwich (11/30/03 vs. T.B.)
- Byron Leftwich (10 times, last 12/28/03
- Jonathan Quinn (12/20/98 at Min.), (12/28/98 vs. Pitt.)
- David Garrard (12/22/02 vs. Ten.)

MOST PASSES HAD INTERCEPTED Career

- 88 Mark Brunell (1995-2003), 3,612 attempts
- 36 Byron Leftwich (2003-06), 1,344 attempts
- 13 David Garrard (2002-06), 539 attempts
- Steve Beuerlein (1995), 142 attempts Jonathan Quinn (1998-2001), 125 attempts
- 3 Rob Johnson (1995-97), 35 attempts

Season

- 20 Mark Brunell (1996), 557 attempts
- Byron Leftwich (2003), 418 attempts
- 14 Mark Brunell (2000), 512 attempts
- 13 Mark Brunell (2001), 473 attempts
- 10 Byron Leftwich (2004) 441 attempts
- 9 Mark Brunell (1998), 354 attempts
- 9 Mark Brunell (1999), 441 attempts
- 9 David Garrard (2006), 241 attempts

Game

- 5 Mark Brunell (10/20/96 at St. L.), 52 att. David Garrard (11/12/06 vs. Hou.), 34 att.
- Steve Beuerlein (12/17/95 at Det.), 21 att.
- Mark Brunell (11/22/98 at Pitt.), 42 att., (9/26/99 vs. Tenn.), 42 att., (1/6/02 at Chi.), 36 att., (10/20/02 at Balt.), 46 att.
- Byron Leftwich (9/28/03 at Hou.), 36 att., (10/12/03 vs. Mia.) 42 att.

MOST PASSES HAD INTERCEPTED, ROOKIE Season

- 16 Byron Leftwich (2003), 418 attempts 3
- Jonathan Quinn (1998), 64 attempts
- David Garrard (2002), 46 attempts
- Rob Johnson (1995), 7 attempts

Game

- 3 Byron Leftwich (9/28/03 at Hou.), 36 att., (10/12/03 vs. Mia.) 42 att.
- 2 Jonathan Quinn (12/20/98 at Minn.), 27 att.
- David Garrard (10/13/02 at Tenn.), 7 att. 2
- 1 Rob Johnson (12/17/95 at Det.), 7 att.
- Jonathan Quinn (12/13/98 vs. Tenn.), 18 att. 1

MOST CONSECUTIVE GAMES WITH NO PASSES INTERCEPTED

- 6 David Garrard (12/11/05 through 11/5/06)
- Mark Brunell (12/1/96 through 9/22/97)
- Mark Brunell (10/11/99 through 11/14/99)

MOST CONSECUTIVE PASSES WITHOUT AN INTERCEPTION

- 175 David Garrard (12/4/05 through 11/12/06)
- Mark Brunell (11/24/96 through 9/28/97) 172 148
- Mark Brunell (10/3/99 through 11/21/99)
- Mark Brunell (9/24/95 through 10/15/95) 121

LOWEST INTERCEPTION RATE

Career (minimum 125 attempts)

- 2.41 David Garrard (2002-06), 13 of 539 att.
- 2.44 Mark Brunell (1995-2003), 86 of 3,530 att.
- 2.68 Byron Leftwich (2003-06), 36 of 1,344 att.
- 3.20 Jonathan Quinn (1998-2001), 4 of 125 att.
- Steve Beuerlein (1995), 7 of 142 att. 4.93 Season (minimum 140 attempts)
- 0.06 David Garrard (2005), 1 of 168 attempts
- 0.17 Byron Leftwich (2005), 5 of 302 attempts
- 1.61 Mark Brunell (1997), 7 of 435 attempts
- 1.68 Mark Brunell (2002), 7 of 416 attempts
- Mark Brunell (1995), 7 of 346 attempts Mark Brunell (1999), 9 of 441 attempts 2.02 2.04
- 2.27 Byron Leftwich (2004), 10 of 441 attempts

HIGHEST COMPLETION PERCENTAGE Career (minimum 140 completions)

- Mark Brunell (1995-2003), 2,184 of 3,612 att. 60.5
- 58.7 Byron Leftwich (2003-06), 789 of 1,344 att.
- 58.1 David Garrard (2002-06), 313 of 539 att.
- 52.8 Jonathan Quinn (1998-2001), 66 of 125 att. 50.0

Steve Beuerlein (1995), 71 of 142 att.

- Season (minimum 70 completions) 63.4
- Mark Brunell (1996), 353 of 557 att. Mark Brunell (2001), 289 of 473 att. 61.1
- Mark Brunell (1997), 264 of 435 att. 60.7
- Mark Brunell (2000), 311 of 512 att. 60.7
- Byron Leftwich (2004), 267 of 441 att. 60.5
- 60.2David Garrard (2006), 145 of 241 att.
- 59.0 Byron Leftwich (2006), 108 of 183 att.
- 58.9 Mark Brunell (2002), 245 of 416 att.
- Game (minimum 15 completions)
- Mark Brunell (9/7/03 at Car.), 23 of 27 att. 85.2
- 83.3 Rob Johnson (8/31/97 at Balt.), 20 of 24 att. 83.3 Mark Brunell (10/29/00 at Dall.), 20 of 24 att.
- 0.08 Mark Brunell (10/6/96 at N.O.), 28 of 35 att.
- 76.7 Byron Leftwich (10/24/04 at Ind.), 23 of 30 att.
- 76.0 Byron Leftwich (11/6/05 vs. Hou.), 19 of 25 att.
- Mark Brunell (12/14/97 at Buff.), 24 of 32 att. 75.0
- 74.2 David Garrard (12/11/05 vs. Ind.), 26 of 35 att. 72.7 David Garrard (11/26/06 at Buf.), 16 of 22 att.
- 72.7 David Garrard (12/3/06 at Mia.), 16 of 22 att.

HIGHEST PASSER RATING

Career (minimum 250 attempts)

- 85.5 Mark Brunell (1995-2003) 80.5 Byron Leftwich (2003-06)
- 78.9 David Garrard (2002-06)





ocasu	ii (aiiioiig quaiiicis)	
#91.2	Mark Brunell (1997)	#AFC leader
89.9	Mark Brunell (1998)	
~~ ~	D 1 (1 1 1 (000E)	

89.3 Byron Leftwich (2005) 86.4 Byron Leftwich (2004)

85.7 Mark Brunell (2002)

84.1 Mark Brunell (2001)

83.9 David Garrard (2005)

HIGHEST AVERAGE GAIN PER ATTEMPT Career (minimum 250 attempts)

7.11 Mark Brunell (1995-2003),

3,612 attempts, 25,698 yards 6.73 Byron Leftwich (2003-06),1,344

attempts, 9,042 yards 6.57 David Garrard (2002-06), 539 attempts, 3,543 yards

Season (minimum 150 attempts)

*7.84 Mark Brunell (1996), *NFL leader 557 attempts, 4,367 yards

Mark Brunell (1997),

435 attempts, 3,281 yards Mark Brunell (1998),

7.35 354 attempts, 2,601 vards

7.20 David Garrard (2006), 241 attempts, 1,735 yards

Mark Brunell (2000). 512 attempts, 3,640 yards

Byron Leftwich (2005) 302 attempts, 2,123 yards

Game (minimum 20 attempts) 12.25 Rob Johnson (8/31/97 at Baltimore),

24 attempts, 294 vards 12.00 Byron Leftwich (10/5/03 vs. San Diego),

28 attempts, 336 yards 11.85 Mark Brunell (11/1/98 at Baltimore),

20 attempts, 237 yards 11.70 Mark Brunell (11/21/99 vs. New Orleans), 30 attempts, 351 yards

11.08 Mark Brunell (9/22/96 at New England), 39 attempts, 432 yards

MOST 400-YARD PASSING GAMES Career

2 Mark Brunell (1995-2003)

Season

7.03

2 Mark Brunell (1996)

MOST 300-YARD PASSING GAMES Career

22 Mark Brunell (1995-2003)

4 Byron Leftwich (2003-05)

Season

6 Mark Brunell (1996)

3 Mark Brunell (1997, 1999, 2000)

3 Byron Leftwich (2004)

Byron Leftwich (2003)

MOST CONSECUTIVE 300-YARD PASSING GAMES

3 Mark Brunell (11/21/99 through 12/2/99) Mark Brunell (11/24/96 through 12/1/96)

Mark Brunell (9/3/00 through 9/10/00)

Byron Leftwich (10/3/04 through 10/10/04)

LONGEST PASS COMPLETIONS

84t Byron Leftwich to Troy Edwards (9/28/03 at Houston)

Mark Brunell to Patrick Johnson (9/15/02 at Kansas City)

78t Mark Brunell to Fred Taylor (11/1/98 at Baltimore)

75 Mark Brunell to Jimmy Smith (11/9/97 vs. Kansas City)

72t Mark Brunell to Jimmy Smith (9/20/98 vs. Baltimore)

Mark Brunell to Fred Taylor (9/29/02 vs. New York Jets)

LONGEST TOUCHDOWN PASS

84t Byron Leftwich to Troy Edwards (9/28/03 at Houston)

Mark Brunell to Patrick Johnson (9/15/02 at Kansas City)

78t Mark Brunell to Fred Taylor (11/1/98 at Baltimore)

72t Mark Brunell to Jimmy Smith (9/20/98 vs. Baltimore)

71t Steve Beuerlein to Randy Jordan (9/10/95 at Cincinnati)

RUSHING

MOST RUSHING YARDS

Career

9,513 Fred Taylor (1998-2006), 2,062 att. 2.951 James Stewart (1995-99), 765 att. 2,219 Mark Brunell (1995-2002), 419 att.

1.498 Stacey Mack (1999-2002), 372 att.

1,330 Natrone Means (1996-97), 396 att.

Season

1,572 Fred Taylor (2003), 345 attempts Fred Taylor (2000), 292 attempts 1.399

1,314 Fred Taylor (2002), 287 attempts

1.223 Fred Taylor (1998), 264 attempts 1.224 Fred Taylor (2004), 260 attempts

1,146 Fred Taylor (2006), 231 attempts 941 Maurice Jones-Drew (2006), 166 attempts

931 James Stewart (1999), 249 attempts

Game 234

Fred Taylor (11/19/00 at Pitt.), 30 att. Fred Taylor (12/21/03 vs. N.O.), 34 att.

194 183 Fred Taylor (12/6/98 vs. Det.), 32 att.

181 Fred Taylor (12/3/00 vs. Clev.), 30 att. 166 Maurice Jones-Drew (12/10/06 vs. Ind.),

165 Fred Taylor (12/19/04 at G.B.), 22 att.

165 Fred Taylor (10/30/05 at STL), 22 att.

Fred Taylor (12/7/03 vs. Hou.), 24 att.

MOST RUSHING YARDS, ROOKIE Season

1,223 Fred Taylor (1998), 264 attempts

941 Maurice Jones-Drew (2006), 166 attempts

525 James Stewart (1995), 137 attempts

294 Elvis Joseph (2001), 68 attempts

212 LaBrandon Toefield, (2003), 53 attempts

Game

183 Fred Taylor (12/6/98 vs. Det.), 32 att. 166 Maurice Jones-Drew (12/10/06 vs. Ind.),

131 Maurice Jones-Drew (12/24/06 vs. N.E.), 19 att.

128 Fred Taylor (9/20/98 vs. Balt.). 23 att.

128 Fred Taylor (11/15/98 vs. T.B.), 20 att.

MOST RUSHING ATTEMPTS

Career

2,062 Fred Taylor (1998-2006), 9,513 yards 765

James Stewart (1995-99), 2,951 yards 429 Mark Brunell (1995-2003), 2,219 yards

396 Natrone Means (1996-97), 1,330 yards Stacey Mack (1999-2002), 1,498 yards

Season

- 345 Fred Taylor (2003), 1,572 yards 292 Fred Taylor (2000), 1,399 yards
- 287 Fred Taylor (2002), 1,314 yards
- 264 Fred Taylor (1998), 1,223 yards
- 260 Fred Taylor (2004), 1,224 yards

Game

- 37 Fred Taylor (9/25/05 at NYJ), 98 yards 34
- Fred Taylor (12/21/03 vs. N.O.), 194 yards
- Fred Taylor (12/6/98 vs. Det.), 183 yards
- Fred Taylor (12/17/00 at Cin.), 110 yards Fred Taylor (11/23/03 at NYJ), 142 yards
- 31 Fred Taylor (10/29/00 at Dal.), 107 yards
- James Stewart (12/2/99 vs. Pit.), 145 yards
- Fred Taylor (11/19/00 at Pit.), 234 yards
- Fred Taylor (12/3/00 vs. Cle.), 181 yards

MOST RUSHING ATTEMPTS, ROOKIE Season

- 264 Fred Taylor (1998), 1,223 yards
- 166 Maurice Jones-Drew (2006), 941 yards
- 137 James Stewart (1995), 525 yards
- 68 Elvis Joseph (2001), 294 yards
- 62 Greg Jones (2004), 162 yards
- 53 LaBrandon Toefield, (2003), 212 yards

Game

- 32 Fred Taylor (12/6/98 vs. Det.), 183 yards 27
- Fred Taylor (11/7/98 vs. Cin.), 118 yards
- 25 Fred Taylor (9/27/98 at Ten.), 116 yards
- Maurice Jones-Drew (12/17/06 at Ten.), 98 yards

MOST RUSHING TOUCHDOWNS

- Career
 - 56 Fred Taylor (1998-2006)
 - 33 James Stewart (1995-99)
 - 19 Stacey Mack (1999-2002) Mark Brunell (1995-2003)
 - 13 Maurice Jones-Drew (2006)

 - 11 Natrone Means (1996-97)

Season

- 14 Fred Taylor (1998)
- 13 James Stewart (1999)
- Maurice Jones-Drew (2006) 13
- 12 Fred Taylor (2000)
- 9 Natrone Means (1997)
- 9 Stacey Mack (2001, 2002)

Game

- James Stewart (10/12/97 vs. Phi.)
- Fred Taylor (11/15/98 vs. T.B.)
- 3 Fred Taylor (11/19/00 at Pit.)
- 3 Fred Taylor (12/3/00 vs. Cle.)
- Stacey Mack (9/29/02 vs. N.Y.J.)
- LaBrandon Toefield (12/24/05 at Hou.)

MOST RUSHING TOUCHDOWNS, ROOKIE Season

- 14 Fred Taylor (1998)
- 13 Maurice Jones-Drew (2006)
- Greg Jones (2004)
- James Stewart (1995)
- David Garrard (2002)
- 2 LaBrandon Toefield (2003)

Game

- 3 Fred Taylor (11/15/98 vs. Tampa Bay)
- Fred Taylor (10/12/98 vs. Miami), (12/6/98 vs. Detroit), (11/9/03 vs. Ind.)
- David Garrard (10/13/02 at Tennessee)
- Maurice Jones-Drew (10/8/06 vs. New York Jets), (12/10/06 vs. Indianapolis), (12/24/06 vs. New England)

MOST CONSECUTIVE GAMES WITH A **RUSHING TOUCHDOWN**

- 8 Maurice Jones-Drew (11/12/06 through 12/31/06)
- Natrone Means (11/9/97 through 11/30/97)
- 4 Fred Taylor (11/1/98 through 11/22/98)
- 4 James Stewart (11/21/99 through 12/13/99)
- Fred Taylor (12/13/99 through 1/2/00)
- 4 Fred Taylor (12/3/00 through 12/23/00)

HIGHEST RUSHING AVERAGE

Career (minimum 100 attempts)

- 5.7 Maurice Jones-Drew (2006) 166 attempts, 941 yards
- Mark Brunell (1995-2003), 429 attempts, 2,219 yards
- 4.6 Fred Taylor (1998-2006), 2,062 attempts, 9,513 yards
- 4.0 Stacey Mack (1999-2002), 372 attempts, 1,498 yards
- James Stewart (1995-99),
- 765 attempts, 2,951 yards 3.6 LaBrandon Toefield (2003-2006)
- 150 attempts, 545 vards
- 3.5 Greg Jones (2004-05)

213 attempts, 737 yards

Season (minimum 50 attempts)

- 7.2 Mark Brunell (1995), 67 att., 480 yards 5.7 Maurice Jones-Drew (2006), 166 att.,
 - 941 yards
- 5.0 Mark Brunell (1996), 80 att., 396 yards
- 5.0 Fred Taylor (2006), 231 att., 1,146 yards
- Fred Taylor (2000), 292 att., 1,399 yards 4.8
- 4.7 Fred Taylor (2004), 260 att., 1,224 yards
- 4.6 Fred Taylor (1998), 264 att., 1,223 yards 4.6
- Fred Taylor (1999), 159 att., 732 yards Fred Taylor (2002), 287 att., 1,314 yards 4.6
- 4.6 Fred Taylor (2003), 345 att., 1,572 yards

Game (minimum 10 attempts)

- 11.1 Maurice Jones-Drew (12/10/06 vs. Indianapolis) 15 for 166 yards
 - 8.5 Fred Taylor (10/31/99 at Cincinnati), 15 for 128 yards
 - 7.9 Maurice Jones-Drew (9/24/06 at
 - Indanapolis) 13 for 103 yards Fred Taylor (11/19/00 at Pittsburgh), 30 for 234 yards
 - 7.8 Stacey Mack (12/30/01 vs. Kansas City), 16 for 125 yards
 - 7.5 Fred Taylor (12/19/04 at Green Bay), 22 for 165 yards
 - 7.5 Fred Taylor (10/30/05 at St. Louis) 22 for 165 yards
 - 7.4 Fred Taylor (10/12/98 vs. Miami), 12 for 89 yards
 - 6.9 Fred Taylor (10/29/06 at Philadelphia) 15 for 103
- Maurice Jones-Drew (12/24/06 vs. New England), 19 for 131

MOST 200-YARD RUSHING GAMES Career

1 Fred Taylor (1998-2006)

Season

1 Fred Taylor (2000)

MOST 100-YARD RUSHING GAMES Career

- 42 Fred Taylor (1998-2006)
 - James Stewart (1995-99)
 - Stacey Mack (1999-2002)













- Maurice Jones-Drew (2006)
- Greg Jones (2004-05)
- 1 Natrone Means (1996-97)
- 1 LaBrandon Toefield (2003-06)

Season

- 9 Fred Taylor (2000)
- 7 Fred Taylor (2003) Fred Taylor (1998)
- Fred Taylor (2002, 2004)
- 4 Fred Taylor (2006)
- 3 Fred Taylor (1999, 2005)
- 3 Stacey Mack (2001)
- Maurice Jones-Drew (2006)

MOST CONSECUTIVE 100-YARD RUSHING **GAMES**

- 9 Fred Taylor (10/16/00 to 12/17/00)
- 3 Fred Taylor (11/14/04 to 11/28/04)
- Stacey Mack (12/16/01 to 12/30/01)
- Fred Taylor (11/23/03 to 12/7/03)
- James Stewart (9/6/98 to 9/13/98)
- Fred Taylor (9/20/98 to 9/27/98), (11/8/99 to 11/15/98), (10/31/99 to 11/7/99), (9/15/02 to 9/29/02), (10/9/05 to 10/30/05)

LONGEST RUNS FROM SCRIMMAGE

- 77t Fred Taylor (10/12/98 vs. Miami)
- 76 Fred Taylor (12/10/06 vs. Indianapolis)
- 74t Maurice Jones-Drew (12/24/06 vs. N.E.)
- 71t Fred Taylor (10/30/05 at St. Louis)
- 71 Fred Taylor (10/16/00 at Tennessee) 70t Fred Taylor (11/15/98 vs. Tampa Bay)
- 63t Fred Taylor (9/15/02 at Kansas City)
- 62 Fred Taylor (12/07/03 vs. Houston)
- 54 Stacey Mack (12/30/01 vs. Kansas City)
- 52t Fred Taylor (9/20/98 vs. Baltimore)
- 52 Fred Taylor (10/31/99 at Cincinnati)
- 48t Maurice Jones-Drew (12/10/06 vs. Ind.)

LONGEST TOUCHDOWN RUNS

- 77t Fred Taylor (10/12/98 vs. Miami) Maurice Jones-Drew (12/24/06 vs. N.E.)
- 71t Fred Taylor (10/30/05 at St. Louis)
- 70t Fred Taylor (11/15/98 vs. Tampa Bay)
- 63t Fred Taylor (9/15/02 at Kansas City) 52t Fred Taylor (9/20/98 vs. Baltimore)
- 48t Maurice Jones-Drew (12/10/06 vs. Ind.)
- James Stewart (9/19/99 at Carolina)
- Fred Taylor (12/23/00 at N.Y. Giants)

RECEIVING

MOST RECEPTIONS

- 862 Jimmy Smith (1995-2005), 12,287 yards, 67 TD
- Keenan McCardell (1996-2001). 6,393 yards, 30 TD
- Fred Taylor (1998-2006), 2,205 yards, 261 8 TD
- 241 Kyle Brady (1999-2006), 2,500 yards, 13 TD
- 191 Pete Mitchell (1995-98, 2002). 2,089 yards, 11 TD

Season

- 116 Jimmy Smith (1999), 1,636 yards, 6 TD * NFL leader
- 112 Jimmy Smith (2001), 1,373 yards, 8 TD Keenan McCardell (2000), 1,207 yards, 5 TD
- Keenan McCardell (2001), 1,110 yards, 6 TD
- Jimmy Smith (2000), 1,213 yards, 8 TD

- Keenan McCardell (1996), 1,129 yards, 3 TD
- Keenan McCardell (1997), 1,164 yards, 5 TD

Game

- 16 Keenan McCardell (10/20/96 at St.L.), 232 yards
- 15 Jimmy Smith (9/10/00 at Bal.), 291 yards,
- 14 Jimmy Smith (1/2/00 vs. Cin.), 165 yards
- Keenan McCardell (12/7/97 vs. N.E.), 152 yards, 2 TD
- 11 Keenan McCardell (10/8/00 vs. Pit.), 137 yards, 1 TD
- Keenan McCardell (12/23/00 at NYG), 11 131 yards

MOST RECEPTIONS, ROOKIE

Season

- 46 Maurice Jones-Drew (2006), 436 yards
- 44 Fred Taylor (1998), 421 yards, 3 TD
- 41 Pete Mitchell (1995), 527 yards, 2 TD
- 36 Matt Jones (2005), 432 yards, 5 TD
- 32 Alvin Pearman (2005), 240 yards, 0 TD
- 27 Reggie Williams (2004), 268 yards, 1 TD James Stewart (1995), 190 yards, 1 TD
- 21 19 Ernest Wilford (2004), 271 yards, 2 TD

Game

- 10 Pete Mitchell (11/19/95 at T.B.), 161 yards, 1 TD
- 9 Fred Taylor (9/20/98 vs. Balt.), 85 yards
- Fred Taylor (12/13/98 vs. Tenn.), 32 vards 7 Maurice Jones-Drew (10/22/06 at Hou.)
- 58 yards Ernest Wilford (10/3/04 vs. Ind.), 56 yards

MOST RECEIVING YARDS

Career

- 12,287 Jimmy Smith (1995-2005), 862 receptions, 67 TD
- 6,393 Keenan McCardell (1996-2001),
- 499 receptions, 30 TD
- 2,500 Kyle Brady (1999-2006) 241 receptions, 13 TD
- 2,205 Fred Taylor (1998-2006)
 - 261 receptions, 8 TD
- 2,089 Pete Mitchell (1995-98, 2002),
- 191 receptions, 11 TD
- 1,476 Ernest Wilford (2004-06), 96 receptions, 11 TD
- 1,329 Reggie Williams (2004-06),
- 114 receptions, 5 TD

Season

- 1,636 Jimmy Smith (1999), 116 receptions, 6 TD
- 1,373 Jimmy Smith (2001), 112 receptions, 8 TD
- Jimmy Smith (1997), 82 receptions, 4 TD 1.324
- 1,244 Jimmy Smith (1996), 83 receptions, 7 TD
- 1,213 Jimmy Smith (2000), 91 receptions, 8 TD

Game

165

- 291 Jimmy Smith (9/10/00 at Baltimore). 15 receptions, 3 TD
- 232 Keenan McCardell (10/20/96 at St. Louis), 16 receptions
- 220 Jimmy Smith (11/21/99 vs. New Orleans), 9 receptions Jimmy Smith (1/2/00 vs. Cincinnati),
- 14 receptions 164 Jimmy Smith (9/22/97 vs. Pittsburgh), 10 receptions, 1 TD

MOST RECEIVING YARDS, ROOKIE Season

- 527 Pete Mitchell (1995), 41 receptions, 2 TD
- 436 Maurice Jones-Drew (2006), 46 rec., 2 TD

- Matt Jones (2005), 36 receptions, 5 TD 432
- 421 Fred Taylor (1998), 44 receptions, 3 TD
- 271 Ernest Wilford (2004), 19 receptions, 2 TD 268
- Reggie Williams (2004), 27 receptions, 1 TD 240 Alvin Pearman (2005), 32 receptions, 0 TD
- 190 James Stewart (1995), 21 receptions, 1 TD
- Game
 - 161 Pete Mitchell (11/19/95 at T.B.), 10 receptions, 1 TD
 - 117 Matt Jones (11/13/05 vs. Balt.), 5 receptions, 1 TD
 - Fred Taylor (9/20/98 vs. Balt.), 9 receptions

MOST RECEIVING TOUCHDOWNS Career

- 67 Jimmy Smith (1995-2005), 862 receptions
- 30 Keenan McCardell (1996-2001), 499 receptions
- Kyle Brady (1999-2006), 241 receptions 13
- 11 Damon Jones (1997-2001), 41 receptions
- 11 Pete Mitchell (1995-98, 2002), 191 rec.
- 11 Ernest Wilford (2004-06), 96 receptions Season
 - 8 Jimmy Smith (1998), 78 receptions
 - Jimmy Smith (2000), 91 receptions 8
 - 8 Jimmy Smith (2001), 112 receptions
 - Ernest Wilford (2005), 41 receptions
 - Jimmy Smith (1996), 83 receptions
 - Jimmy Smith (2002), 80 receptions 7

Game

- Jimmy Smith (9/10/00 at Balt.), 15 rec.
- 2 9 times, last Ernest Wilford (11/5/06 vs. Ten.), 3 rec.

MOST RECEIVING TOUCHDOWNS, ROOKIE Season

- 5 Matt Jones (2005), 36 receptions
- 3 Fred Taylor (1998), 44 receptions
- 6 times, last Maurice Jones-Drew (2006), 46 rec.

MOST CONSECUTIVE GAMES WITH A RECEPTION

- Jimmy Smith (10/29/95 through 10/22/00) 80
- 76 Jimmy Smith (9/9/01 through 1/1/06)
- 49 Keenan McCardell (12/28/98 through 1/6/02)
- 40 Keenan McCardell (9/1/96 through 11/1/98) 30
- Ernest Wilford (1/2/05 through 12/10/06)
- 28 Pete Mitchell (10/22/95 through 9/22/97)
- 21 Pete Mitchell (11/23/97 through 12/28/98)

MOST CONSECUTIVE GAMES WITH A RECEIVING TOUCHDOWN

- Cedric Tillman (10/8/95 through 10/22/95)
- 3 Jimmy Smith (11/26/95 through 12/10/95)
- 3 Pete Mitchell (10/26/97 through 11/9/97)
- Jimmy Smith (9/6/98 through 9/20/98) 3
- 3 Jimmy Smith (11/22/98 through 12/6/98)
- 3 Jimmy Smith (11/21/99 through 12/2/99)
- Keenan McCardell (12/23/01 through 1/6/02)

HIGHEST AVERAGE per reception Career (minimum 40 receptions)

- 15.4 Ernest Wilford (2004-06)
- 96 receptions, 1,475 yards 14.3 Jimmy Smith (1995-2005),
- 862 receptions, 12,287 yards
- Matt Jones (2005-06), 14.0 77 receptions, 1,075 yards
- Damon Jones (1997-2001), 41 receptions, 550 yards

- 12.8 Keenan McCardell (1996-2001), 499 receptions, 6,393 yards
- 12.4 Willie Jackson (1995-97),
- 103 receptions, 1,281 yards 11.9 Troy Edwards (2003-04),
- 85 receptions, 1,015 yards
- 11.9 Bobby Shaw (2002)

44 receptions, 525 yards Season (minimum 20 receptions)

- 16.6 Ernest Wilford (2005)
- 41 receptions, 681 yards
- 16.1 Jimmy Smith (1997),
- 82 receptions, 1,324 yards 15.8 Jimmy Smith (2004),
 - 74 receptions, 1,172 yards
- 15.7 Matt Jones (2006)
- 41 receptions, 643 yards
- 15.2 Jimmy Smith (1998),
 - 78 receptions, 1,182 yards Jimmy Smith (1996),
- 15.0 83 receptions, 1,244 yards
- 14.9 Jimmy Smith (2003),
- 54 receptions, 805 yards 14.7 Willie Jackson (1996).
- 33 receptions, 486 yards 14.6 Jimmy Smith (2005)
- 70 receptions, 1.023 vards
- 14.6 Ernest Wilford (2006)
- 36 receptions, 524 yards Game (minimum 4 receptions)
- 29.5 Ernest Wilford (12/24/05 at Houston) 4 receptions, 118 yards
- 28.8 Andre Rison (9/22/96 at New England),
- 4 receptions, 115 yards 28.0 Jimmy Smith (11/9/97 vs. Kansas City),
- 4 receptions, 112 yards 27.0 Jimmy Smith (10/13/96 vs. N.Y. Jets),
- 5 receptions, 135 yards 26.0 Jimmy Smith (12/26/99 at Tennessee),
- 4 receptions, 104 yards 26.0 Keenan McCardell (11/12/00 vs. Seattle),
- 6 receptions, 156 yards 25.3 Willie Jackson (9/22/96 at New England), 4 receptions, 101 yards

HIGHEST AVERAGE PER RECEPTION, ROOKIE Season (minimum 20 receptions)

- 12.9 Pete Mitchell (1995), 41 receptions, 527 yards
- 12.0 Matt Jones (2005), 36 receptions, 432 yards 9.9 Reggie Williams (2004), 27 receptions,
- 268 vards 9.6 Fred Taylor (1998), 44 receptions, 421 yards
- 9.5 Maurice Jones-Drew (2006), 46 receptions,
 - 436 yards

Game (minimum 4 receptions)

- 23.4 Matt Jones (11/13/05 vs. Balt.) 5 receptions, 117 yards
- 16.1 Pete Mitchell (11/19/95 at T.B.).
- 10 receptions, 161 yards 15.5 Reggie Williams (12/12/04 vs. Chic.),
- 4 receptions, 62 yards 14.0 Maurice Jones-Drew (11/12/06 vs. Hou.),
- 4 receptions, 56 yards 13.6 Fred Taylor (11/15/98 vs. T.B.) 5 receptions, 68 yards

MOST 200-YARD RECEIVING GAMES

- - Keenan McCardell (1996-2001)







- Keenan McCardell (1996)
- 1 Jimmy Smith (1999)
- 1 Jimmy Smith (2000)

MOST 100-YARD RECEIVING GAMES Career

- 46 Jimmy Smith (1995-2005)
- Keenan McCardell (1996-2001)
- Matt Jones (2005-06)
- 2 Ernest Wilford (2004-06)
- Willie Jackson (1995-97)
- Kyle Brady (1999-2006)
- Pete Mitchell (1995-98, 2002), Andre Rison (1996), Troy Edwards (2003-04)

Season

- Jimmy Smith (1999) 9
- 6 Jimmy Smith (1997)
- Jimmy Smith (2001) 6
- 5 Jimmy Smith (1998)
- Jimmy Smith (2000)
- Keenan McCardell (2000)

MOST 100-YARD RECEIVING GAMES, ROOKIE Season

- Pete Mitchell (1995)
- Matt Jones (2005)

MOST CONSECUTIVE 100-YARD RECEIVING GAMES

- 3 Jimmy Smith (8/31/97 through 9/22/97)
- Jimmy Smith (11/9/97 through 11/23/97) 3
- Jimmy Smith (11/29/98 through 12/13/98) 3 Jimmy Smith (9/12/99 through 9/26/99)
- Jimmy Smith (11/21/99 through 12/2/99)
- Jimmy Smith (12/19/99 through 1/2/00)

LONGEST RECEPTIONS

- 84t Troy Edwards from Byron Leftwich (9/28/03 at Houston)
- 79t Patrick Johnson from Mark Brunell (9/15/02 at Kansas City)
- 78t Fred Taylor from Mark Brunell (11/1/98 at Baltimore)
- Jimmy Smith from Mark Brunell (11/9/97 vs. Kansas City)
- 72t Jimmy Smith from Mark Brunell (9/20/98 vs. Baltimore)
- Fred Taylor from Mark Brunell (9/29/02 vs. New York Jets)
- 71t Randy Jordan from Steve Beuerlein (9/10/95 at Cincinnati)

LONGEST TOUCHDOWN RECEPTIONS

- Troy Edwards from Byron Leftwich (9/28/03 at Houston)
- Patrick Johnson from Mark Brunell (9/15/02 at Kansas City)
- 78 Fred Taylor from Mark Brunell (11/1/98 at Baltimore)
- 72 Jimmy Smith from Mark Brunell
- (9/20/98 vs. Baltimore) 71 Randy Jordan from Steve Beuerlein (9/10/95 at Cincinnati)
- 67 Keenan McCardell from Jamie Martin (12/16/98 vs. Detroit)
- 67 Keenan McCardell from Mark Brunell (11/12/00 vs. Seattle)

YARDS FROM SCRIMMAGE

(rushing and receiving)

Career

- 12,285 Jimmy Smith (1995-2005),
- -1 rushing, 12,286 receiving 11,718 Fred Taylor (1998-2006),
- 9,513 rushing, 2,205 receiving
- 6,393 Keenan McCardell (1996-2001),
 - 0 rushing, 6,393 receiving
- 3,804 James Stewart (1995-99),
- 2,951 rushing, 853 receiving
- 2.500 Kyle Brady (1999-2006),
 - 2,500 receiving
- 2.219 Mark Brunell (1995-2003), 2,219 rushing, 0 receiving

Season

- 1,942 Fred Taylor (2003),
 - 1,572 rushing, 370 receiving
- 1,722 Fred Taylor (2002), 1,314 rushing, 408 receiving
- 1,644 Fred Taylor (1998),
- 1,223 rushing, 421 receiving
- 1,639 Fred Taylor (2000),
- 1,399 rushing, 240 receiving 1,636 Jimmy Smith (1999),
 - 0 rushing, 1,636 receiving
- 1.569 Fred Taylor (2004),
 - 1,224 rushing, 345 receiving

Game 291

- Jimmy Smith (9/10/00 at Baltimore). 0 rushing, 291 receiving
- 248 Fred Taylor (11/19/00 at Pittsburgh), 234 rushing, 14 receiving
- 232 Keenan McCardell (10/20/96 at St. Louis),
 - 0 rushing, 232 receiving
- 220 Jimmy Smith (11/21/99 vs. New Orleans), 0 rushing, 220 receiving
- 225 Fred Taylor (12/21/03 vs. New Orleans) 194 rushing, 31 receiving
- 213 Fred Taylor (9/20/98 vs. Baltimore) 128 rushing, 85 receiving

By Rookie, Season

- 1,644 Fred Taylor (1998),
 - 1,223 rushing, 421 receiving
- 1,377 Maurice Jones-Drew (2006),
- 941 rushing, 436 receiving
 - 715 James Stewart (1995),
 - 525 rushing, 190 receiving

ALL-PURPOSE YARDS

(rushing/receiving/returns)

Career

- 12,875 Jimmy Smith (1995-2005),
- -1 rushing, 12,287 receiving, 589 ret. 11,718 Fred Taylor (1998-2006),
 - 9,513 rushing, 2,205 receiving, 0 ret.
- 6,495 Keenan McCardell (1996-2001),
 - 0 rushina, 6.393 receivina, 102 ret.
- 3,804 James Stewart (1995-99), 2,951 rushing, 853 receiving, 0 ret.
- 3.687 Reggie Barlow (1996-2000), 0 rushing, 472 receiving, 3,215 ret.

Season

- 2.250 Maurice Jones-Drew (2006).
 - 941 rushing, 436 receiving, 873 ret.
- 1,942 Fred Taylor (2003),
 - 1,572 rushing, 370 receiving, 0 ret.
- 1,722 Fred Taylor (2002),
- 1,314 rushing, 408 receiving, 0 ret. 1.644 Fred Taylor (1998).
 - 1,223 rushing, 421 receiving, 0 ret.

1,639 Fred Taylor (2000),

1,399 rushing, 240 receiving, 0 ret.

1,636 Jimmy Smith (1999),

0 rushing, 1,636 receiving, 0 ret. 1,569 Fred Taylor (2004),

1,224 rushing, 345 receiving, 0 ret.

Game 303

Maurice Jones-Drew (12/10/06 vs. Indianapolis), 166 rushing, 15 receiving, 122 returns

291 Jimmy Smith (9/10/00 at Baltimore), 0 rushing, 291 receiving, 0 returns

248 Fred Taylor (11/19/00 at Pittsburgh), 234 rushing, 14 receiving, 0 returns

244 Maurice Jones-Drew (9/24/06 at Indianapolis), 103 rushing, 32 receiving, 109 returns

232 Keenan McCardell (10/20/96 at St. Louis), 0 rushing, 232 receiving, 0 returns

227 Reggie Barlow (10/25/98 at Denver) 0 rushing, 20 receiving, 207 returns

226 Maurice Jones-Drew (11/26/06 at Buffalo), 78 rushing, 47 receiving, 101 returns

225 Fred Taylor (12/21/03 vs. Houston), 194 rushing, 31 receiving, 0 returns 220 Jimmy Smith (11/21/99 vs. New Orleans).

0 rushing, 220 receiving, 0 returns

By Rookie, Season

2,250 Maurice Jones-Drew (2006), 941 rushing, 436 receiving, 873 returns

1,644 Fred Taylor (1998),

1,223 rushing, 421 receiving, 0 returns

993 Derrick Wimbush (2005)

12 rushing, 26 receiving, 955 returns

986 Alvin Pearman (2005)

149 rushing, 240 receiving, 597 returns Elvis Joseph (2001),

905 294 rushing, 183 receiving, 428 returns 840 Shyrone Stith (2000),

55 rushing, 0 receiving, 785 returns

PUNTING

MOST PUNTS

Career

Bryan Barker (1995-2000), 43.5 average 424 Chris Hanson (2001-06), 42.9 average

Season

85 Bryan Barker (1998), 45.0 average

84 Chris Hanson (2004), 42.8 average

82 Bryan Barker (1995), 43.8 average

82 Chris Hanson (2001), 43.6 average

82 Chris Hanson (2005), 42.9 average

Game

Chris Hanson (9/19/04 vs. Den.), 397 yards

9 Chris Hanson (10/16/05 at Pit.), 422 yards Bryan Barker (10/29/95 at Pit.), 369 yards 9

Brvan Barker (11/14/99 vs. Bal.), 383 vards

Bryan Barker (9/25/00 at Ind.), 389 yards

HIGHEST GROSS PUNTING AVERAGE Career (minimum 50 punts)

Bryan Barker (1995-2000), 456 punts 42.9 Chris Hanson (2001-06), 424 punts

Season (minimum 40 punts)

45.0 Bryan Barker (1998), 85 punts

44.9 Bryan Barker (1997), 66 punts 44.2

Chris Hanson (2002), 81 punts 43.8 Bryan Barker (1995), 82 punts

43.7 Bryan Barker (1996), 69 punts

Game (minimum 4 punts)

53.8 Bryan Barker (10/19/97 at Dall.), 5 punts

53.2 Chris Hanson (9/29/02 vs. NYJ), 5 punts

52.4 Bryan Barker (10/18/98 at Buff.), 5 punts

HIGHEST NET PUNTING AVERAGE Career (minimum 50 punts)

37.2 Bryan Barker (1995-2000), 456 punts 36.1 Chris Hanson (2001-06), 424 punts

Season (minimum 40 punts)

38.8 Bryan Barker (1997), 66 punts

*38.6 Bryan Barker (1995), 82 punts

*NFL leader

38.5 Bryan Barker (1998), 85 punts

37.6 Chris Hanson (2002), 81 punts

37.1 Chris Hanson (2001), 82 punts Game (minimum 4 punts)

48.2 Chris Hanson (11/10/02 vs. Was.), 5 punts

47.2 Chris Hanson (9/25/05 at NYJ), 6 punts 46.8 Bryan Barker (11/2/97 at Ten.), 4 punts

45.8 Bryan Barker (11/24/96 at Bal.), 4 punts

LONGEST PUNTS

83 Bryan Barker (10/11/99 at NYJ), net 72

74 Chris Hanson (11/20/05 at Ten.), net 74

69 Chris Hanson (9/12/04 at Buf.), touchback Brvan Barker (10/18/98 at Buf.), touchback

65 Bryan Barker (10/1/00 vs. Pit.), net 52

64 Bryan Barker (4 times)

Chris Hanson (2 times)

MOST PUNTS INSIDE THE 20 Career (minimum 50 punts)

151 Bryan Barker (1995-2000)

137 Chris Hanson (2001-06)

Season

33 Chris Hanson (2005) 32 Bryan Barker (1999)

29 Bryan Barker (2000)

28 Chris Hanson (2004)

28 Bryan Barker (1998)

Game

8 Bryan Barker (11/14/99 vs. Baltimore)

6 Bryan Barker (10/3/99 vs. Pittsburgh) Bryan Barker (11/9/97 vs. Kansas City)

FEWEST TOUCHBACKS

Career (minimum 50 punts)

43 Bryan Barker (1995-2000), 456 punts

50 Chris Hanson (2001-06), 424 punts Season

5 Bryan Barker (1995), 82 punts 5

Bryan Barker (2000), 76 punts 5

Mark Royals (2003), 45 punts Bryan Barker (1999), 78 punts

Chris Hanson (2006), 72 punts

MOST CONSECUTIVE PUNTS WITHOUT A BLOCK

456 Bryan Barker (1995-2000) 168 Chris Hanson (2001-03)

139 Chris Hanson (2003-05)

PUNT RETURNS

MOST PUNT RETURNS

Career

146 Reggie Barlow (1996-2000), 1,581 yards

81 Alvin Pearman (2005-06), 693 yards

42 David Allen (2003-04), 468 yards

39 Damon Gibson (2001-02), 333 yards

Chris Hudson (1995-98), 348 yards

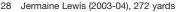












Bobby Shaw (2002), 310 yards

24 Desmond Howard (1995), 246 yards

Season 49 Alvin Pearman (2005), 410 yards

43 Reggie Barlow (1998), 555 yards

38 Reggie Barlow (1999), 414 yards

Damon Gibson (2001), 333 yards

Reggie Barlow (1997), 412 yards

Chris Hudson (1996), 348 yards 32

32 Alvin Pearman (2006), 283 yards

Game

- 7 Alvin Pearman (11/13/05 vs. Bal.), 59 yards
- Alvin Pearman (12/18/05 vs. S.F.), 45 yards 7
- 6 Reggie Barlow (9/20/98 vs. Bal.), 81 yards
- 6 Reggie Barlow (11/14/99 vs. Bal.), 73 yards 6
- Reggie Barlow (12/3/00 vs. Cle.), 64 yards 6 R. Jay Soward (10/8/00 vs. Bal.), 38 yards
- 6 David Allen (12/7/03 vs. Hou.), 55 yards

MOST PUNT RETURN YARDS

Career

- 1,581 Reggie Barlow (1996-2000), 146 returns
- 693 Alvin Pearman (2005-06), 81 returns
- 468 David Allen (2003-04), 42 returns
- 348 Chris Hudson (1995-98), 32 returns
- 333 Damon Gibson (2001-02), 39 returns
- 310 Bobby Shaw (2002), 25 returns

Season

- 555 Reggie Barlow (1998), 43 returns
- Reggie Barlow (1999), 38 returns 414
- 412 Reggie Barlow (1997), 36 returns 410
- Alvin Pearman (2005), 49 returns 348 Chris Hudson (1996), 32 returns
- 333 Damon Gibson (2001), 38 returns

Game

- 134 Reggie Barlow (9/13/98 vs. K.C.), 3 returns
- 82 Desmond Howard (9/24/95 vs. G.B.), 4 returns
- 81 Reggie Barlow (9/20/98 vs. Bal.), 6 ret.
- 80 Reggie Barlow (11/21/99 vs. N.O.), 2 ret.
- Reggie Barlow (11/23/97 at Cin.), 3 ret.

MOST PUNT RETURN TOUCHDOWNS Career

- 2 Reggie Barlow (1996-2000)
- 1 Bobby Shaw (2002)

Season

- Reggie Barlow (1998) 1
- Reggie Barlow (1999)
- 1 Bobby Shaw (2002)

Game

- Reggie Barlow (9/13/98 vs. K.C.), 85 yds
- 1 Reggie Barlow (11/21/99 vs. N.O.), 74 yds
- Bobby Shaw (10/6/02 vs. Phil.), 69 yds

LONGEST PUNT RETURNS

- 85t Reggie Barlow (9/13/98 vs. Kansas City)
- 74t Reggie Barlow (11/21/99 vs. New Orleans) 69t Bobby Shaw (10/6/02 vs. Philadelphia)
- 60 Chris Hudson (10/6/96 at New Orleans)
- 52 Reggie Barlow (11/2/97 at Tennessee)
- David Allen (11/23/03 at N.Y. Jets)

HIGHEST AVERAGE PER PUNT RETURN Career (minimum 20 returns)

- Bobby Shaw (2002), 25 for 310 yards
- 11.1 David Allen (2003-04), 42 for 468 vards
- 10.9 Chris Hudson (1995-98), 32 for 348 yards

- 10.8 Reggie Barlow (1996-2000), 146 for 1.581 vards
- 10.3 Desmond Howard (1995), 24 for 246 yards Season (minimum 15 returns)
- 12.9 Reggie Barlow (1998), 43 for 555 yards
- 12.4 Bobby Shaw (2002), 25 for 310 yards
- 12.0 David Allen (2003), 27 for 324 yards
- 11.4 Reggie Barlow (1997), 36 for 412 yards
- 10.9 Chris Hudson (1996), 32 for 348 yards
- 10.9 Reggie Barlow (1999), 38 for 414 yards Game (minimum 3 returns)

44.6 Reggie Barlow (9/13/98 vs. K.C.)

- 3 for 134 yards, 1 TD
 - Reggie Barlow (11/23/97 at Cin.),
- 26.3 3 for 79 yards
- 25.3 Reggie Barlow (11/2/97 at Tenn.), 3 for 76 yards

MOST FAIR CATCHES

Career

- Reggie Barlow (1996-2000)
- 31 Alvin Pearman (2005-06)
- 22 Damon Gibson (2001-02)
- Bobby Shaw (2002)
- 17 David Allen (2003-04)

Season

- 22 Damon Gibson (2001)
- 17 Reggie Barlow (1999)
- 17 Bobby Shaw (2002) 16 Reggie Barlow (1997)
- 16 Alvin Pearman (2006)

Game

- 4 Reggie Barlow (9/7/97 vs. N.Y. Giants)
- 4 Damon Gibson (12/9/01 at Cleveland)

KICKOFF RETURNS

MOST KICKOFF RETURNS

Career

- 70 Reggie Barlow (1996-2000), 1,634 yards
- Willie Jackson (1995-97), 1,206 yards
- 52 David Allen (2003-04), 1,041 yards
- 47 Derrick Wimbush (2005-06), 1,136 yards 44 Elvis Joseph (2001-02), 990 yards
- 33 Shyrone Stith (2000), 785 yards
- 31 Maurice Jones-Drew (2006), 860 yards

Season

- David Allen (2003), 831 yards 41
- 39 Derrick Wimbush (2005), 955 yards
- 33 Shyrone Stith (2000), 785 yards
- 32 Willie Jackson (1997), 653 yards
- 31 Maurice Jones-Drew (2006), 860 yards
- 30 Reggie Barlow (1998), 747 yards 27 Elvis Joseph (2002), 562 yards

Game

- Jermaine Lewis (10/10/04 at S.D.), 122 yds
- 7 Curtis Marsh (11/12/95 vs. Sea.), 169 yds
- 6 Willie Jackson (10/19/97 at Dal.), 135 yds Willie Jackson (11/23/97 at Cin.), 92 vds
- Reggie Barlow (10/25/98 at Den.), 206 yds

MOST KICKOFF RETURN YARDS Career

- 1,634 Reggie Barlow (1996-2000), 70 returns 1.206 Willie Jackson (1995-97), 58 returns
- 1,136 Derrick Wimbush (2005-06), 47 returns 1.041 David Allen (2003-04), 52 returns
- 990 Elvis Joseph (2001-02), 44 returns
- 860 Maurice Jones-Drew (2006), 31 returns
- 785 Shyrone Stith (2000), 33 returns

Mike Logan (1998), 18 for 414 yards

22.5 Jimmy Smith (1995), 24 for 540 yards Game (minimum 3 returns)

46.0 Derrick Wimbush (11/27/05 at Ariz.)

3 for 138 yards 39.7 Randy Jordan (10/13/96 vs. N.Y. Jets),

3 for 119 yards 36.8 Alvis Whitted (12/26/99 at Tennessee), 4 for 147 yards

34.3 Reggie Barlow (10/25/98 at Denver), 6 for 206 yards

33.7 Maurice Jones-Drew (11/26/06 at Buf.) 3 for 101 yards

INTERCEPTIONS

MOST INTERCEPTIONS

Career

23.0

- 20 Rashean Mathis (2003-06)
- 15 Aaron Beasley (1996-2001)
- 14 Donovin Darius (1998-2006) Chris Hudson (1995-98)
 - Dave Thomas (1995-99)
- Jason Craft (1999-2003)
- Marlon McCree (2001-02) Mike Peterson (2003-06)
- 7 Deon Grant (2004-06)
- Season

- 8 Rashean Mathis (2006)
- 6 Aaron Beasley (1999)
- Marlon McCree (2002) 5 Deon Figures (1997)
- 5 Donovin Darius (1999, 2004)
- Rashean Mathis (2004, 2005)
- 4 Terry Cousin (2005)

Game

- Deon Figures (8/31/97 at Baltimore) 2
- 2 Aaron Beasley (9/12/99 vs. San Francisco)
- Rayna Stewart (9/10/00 at Baltimore)
- Marlon McCree (9/15/02 at Kansas City)
- Donovin Darius (1/2/05 at Oakland)
- Rashean Mathis (12/19/04 at Green Bay; 10/30/05 at St. Louis; 9/18/06 vs. Pit.; 11/5/06 vs. Ten.)
- 2 Terry Cousin (11/13/05 vs. Baltimore)

MOST CONSECUTIVE GAMES WITH AN INTERCEPTION 2

- James Williams (11/26/95 through 12/3/95) Chris Hudson (11/2/97 through 11/9/97)
 - Chris Hudson (9/20/98 through 9/27/98)
- Donovin Darius (10/31/99 through 11/7/99),
- (11/21/04 through 11/28/04) Marlon McCree (11/10/02 through 11/17/02),
- (12/1/02 through 12/8/02)
- Mike Peterson (11/23/03 though 11/30/03)
- 2 Rashean Mathis (10/16/05 through 10/30/05), (9/10/06 through 9/18/06)
- Gerald Sensabaugh (12/3/06 through 12/10/06)

MOST INTERCEPTIONS, ROOKIE

- Kevin Hardy (1996)
- 2 Fernando Bryant (1999)
- Rashean Mathis (2003)

MOST INTERCEPTION RETURN YARDS Career

- 279 Aaron Beasley (1996-2001), 15 int. 267 Rashean Mathis (2003-06), 20 int.
- 189 Donovin Darius (1998-2006), 15 int.

- Season
 - 955 Derrick Wimbush (2005), 39 returns 860 Maurice Jones-Drew (2006), 31 returns
- 831 David Allen (2003), 41 returns
- 785 Shyrone Stith (2000), 33 returns
- 747 Reggie Barlow (1998), 30 returns
- 653 Willie Jackson (1997), 32 returns
- 562 Elvis Joseph (2002), 27 returns
- Game
 - 206 Reggie Barlow (10/25/98 at Den.), 6 returns 169 Curtis Marsh (11/12/95 vs. Sea.), 7 returns
 - 157 Reggie Barlow (12/7/97 vs. N.E.), 5 returns
 - 147 Alvis Whitted (12/26/99 at Tenn.), 4 returns
 - 142 Maurice Jones-Drew (12/31/06 at K.C.), 5 returns
 - 138 Derrick Wimbush (11/27/05 at Ariz.), 3 returns

MOST KICKOFF RETURN TOUCHDOWNS Career

- 1 Jimmy Smith (1995-2005)
- Reggie Barlow (1996-2000)
- 1 Alvis Whitted (1998-2001) Elvis Joseph (2001-02)
- 1
- Derrick Wimbush (2005-06)
- 1 Maurice Jones-Drew (2006)

Season

- Jimmy Smith (1995)
- 1 Reggie Barlow (1997)
- 1 Alvis Whitted (1999)
- Elvis Joseph (2001)
- 1 Derrick Wimbush (2005)
- 1 Maurice Jones-Drew (2006)

Game

- Jimmy Smith (12/3/95 at Den.), 89 yards 1 Reggie Barlow (12/7/97 vs. N.E.), 92 yards
- 1 Alvis Whitted (12/26/99 at Tenn.), 98 yards 1 Elvis Joseph (11/18/01 at Pit.), 95 yards
- 1 Derrick Wimbush (11/27/05 at Arz.), 91 vards
- Maurice Jones-Drew (12/10/06 vs. Ind.), 93 yards

LONGEST KICKOFF RETURNS

- 98t Alvis Whitted (12/26/99 at Tennessee)
- 95t Elvis Joseph (11/18/01 at Pittsburgh)
- 93t Maurice Jones-Drew (12/10/06 vs. Ind.)
- 92t Reggie Barlow (12/7/97 vs. New England)
- 91t Derrick Wimbush (11/27/05 at Arizona)
- 91 Reggie Barlow (10/25/98 at Denver)
- 89t Jimmy Smith (12/3/95 at Denver)
- on lateral from Desmond Howard

HIGHEST AVERAGE PER KICKOFF RETURN Career (minimum 20 returns)

- Maurice Jones-Drew (2006), 31 for 860 yards
- 24.2 Derrick Wimbush (2005-06), 47 for 1,136
- 23.8 Shyrone Stith (2000), 33 for 785 yards
- 23.4 Mike Logan (1997-2000), 29 for 675 yards 23.3 Reggie Barlow (1996-2000),
- 70 for 1,634 yards Jimmy Smith (1995-2005), 26 for 589 yards
- 22.5 Elvis Joseph (2001-02), 44 for 990 yards Season (minimum 20 returns)
- 27.7 Maurice Jones-Drew (2006), 31 for 860 yards
- 24.9 Reggie Barlow (1998), 30 for 747 yards
- 24.5 Derrick Wimbush (2005), 39 for 955 yards 23.8 Shyrone Stith (2000), 33 for 785 yards

- 139 Marlon McCree (2001-02), 7 int.

219





- 77 Mike Peterson (2003-06), 7 int.
- 77 Dave Thomas (1995-99), 7 int.
- 61 Chris Hudson (1995-98), 8 int.

Season

- 200 Aaron Beasley (1999), 6 interceptions
- 146 Rashean Mathis (2006), 8 interceptions
- 129 Marlon McCree (2002), 6 interceptions
- Donovin Darius (2004), 5 interceptions 79
- Rashean Mathis (2005), 5 interceptions 55 Scott Starks (2006), 1 interception

Game

- 93 Aaron Beasley (9/12/99 vs. S.F.), 2 int.
- Rashean Mathis (11/5/06 vs. Ten.), 1 int. 55
- 55 Scott Starks (11/5/06 vs. Ten.), int.
- 53 Marlon McCree (11/17/02 at Hou.), 1 int
- 48 Mickey Washington (10/22/95 at Cle.), 1 interception
- 41 Harry Colon (11/12/95 vs. Sea.), 1 int.
- 41t Rashean Mathis (10/16/05 at Pit.), 1 int

LONGEST INTERCEPTION RETURNS

- 93t Aaron Beasley (9/12/99 vs. San Francisco)
- 55 Rashean Mathis (11/5/06 vs. Tennessee)
- 55t Scott Starks (11/5/06 vs. Tennessee)
- Marlon McCree (11/17/02 at Houston)
- 48t Mickey Washington (10/22/95 at Cleveland)
- Harry Colon (11/12/95 vs. Seattle)
- 41t Rashean Mathis (10/16/05 at Pittburgh)

MOST INTERCEPTIONS RETURNED FOR A **TOUCHDOWN**

Career

- 2 Aaron Beasley (1996-2001)
- Mickey Washington (1995-96)
- Tony Brackens (1996-2003)
- Rashean Mathis (2003-06)
- 1 Mike Peterson (2003-06)
- 1 Scott Starks (2005-06)

Season

- 2 Aaron Beasley (1999)
- Mickey Washington (1995)
- Tony Brackens (1999)
- Rashean Mathis (2005)
- Mike Peterson (2005)
- 1 Scott Starks (2006)

Game

- Mickey Washington (10/22/95 at Clev.), 1 48 yards
- Aaron Beasley (9/12/99 vs. S.F.), 93 yards Aaron Beasley (9/26/99 vs. Ten.), 35 yards
- 1 Tony Brackens (11/28/99 at Bal.), 16 yards
- Rashean Mathis (10/16/05 at Pit.), 41 yards
- 1 Mike Peterson (11/13/05 vs. Bal.), 26 yards
- 1 Scott Starks (11/5/06 vs. Ten.), 55 yards

SACKS

MOST SACKS

Career

- 55.0 Tony Brackens (1996-2003)
- 34.0 Joel Smeenge (1995-2000) 28.5 Kevin Hardy (1996-2001)
- 22.5 Gary Walker (1999-2001)
- 22.0 John Henderson (2002-06)
- 19.0 Marcus Stroud (2001-06)
- 19.0 Bobby McCray (2004-06)
- 17.5 Paul Spicer (2001-06)
- 16.0 Clyde Simmons (1996-97)
- 14.5 Rob Meier (2000-06)

Season

- 12.0 Tony Brackens (1999)
- 11.0 Tony Brackens (2001)

- 10.5 Kevin Hardy (1999)
- 10.0 Gary Walker (1999)
- 10.0 Bobby McCray (2006)
- 8.5 Clyde Simmons (1997)
- 8.5 Reggie Hayward (2005)

Game

- 3.0 Kelvin Pritchett (10/5/97 vs. Cincinnati)
- 3.0 John Henderson (10/6/02 vs. Philadelphia)
- 2.5 Clyde Simmons (10/27/96 at Cincinnati)
- 2.5 Tony Brackens (10/3/99 vs. Pittsburgh)

MOST CONSECUTIVE GAMES WITH A SACK 8

- Tony Brackens (11/11/01 through 12/30/01)
- Tony Brackens (9/22/97 through 10/12/97) 4 Kevin Hardy (10/11/99 through 11/7/99)
- 4 Tony Brackens (11/28/99 through 12/19/99)
- Gary Walker (10/18/01 through 11/11/01)

MOST SACKS, ROOKIE

- 7.0 Tony Brackens (1996)
- John Henderson (2002)
 - Kevin Hardy (1996)

TACKLES

MOST TACKLES Career

- 858 Donovin Darius (1998-2006)
- 789 Kevin Hardy (1996-2001)
- 582 Mike Peterson (2003-06)
- Akin Ayodele (2002-05) 487
- Bryan Schwartz (1995-99) 469 Tony Brackens (1996-2003)
- 422 Marcus Stroud (2001-06)
- 401 John Henderson (2002-06)
- 365 Daryl Smith (2004-06)

Season

- 230 Hardy Nickerson (2001)
- 190 Mike Peterson (2005)
- 188 Wali Rainer (2002)
- 186 Kevin Hardy (1998)
- 178 Mike Peterson (2004) 170 Daryl Smith (2006)
- 167 Mike Peterson (2003)

Game

- 23 Hardy Nickerson (11/25/01 vs. Baltimore)
- 22 T.J. Slaughter (11/25/01 vs. Baltimore)
- 22 Wali Rainer (10/13/02 at Tennessee) 21 Bryan Schwartz (12/17/95 at Detroit)
- 20 Kevin Hardy (11/1/98 at Baltimore)

MOST TACKLES, ROOKIE

Season

- 161 Bryan Schwartz (1995)
- 130 Kevin Hardy (1996)
- 117 Clint Ingram (2006)
- 108 T.J. Slaughter (2000)
- 108 Akin Ayodele (2002)

Game

- 21 Bryan Schwartz (12/17/95 at Detroit)
- 19 Bryan Schwartz (12/24/95 vs. Cleveland)
- 17 Bryan Schwartz (12/10/95 vs. Ind.) 15 T.J. Slaughter (10/16/00 at Tennessee)
- 15 Akin Ayodele (11/3/02 at N.Y. Giants)

MOST CONSECUTIVE GAMES LEADING **TEAM IN TACKLES**

- 9 Mike Peterson (9/12/04 through 11/14/04)
- Hardy Nickerson (11/8/01 through 1/6/02) Bryan Schwartz (11/26/95 through 9/1/96)
- Kevin Hardy (10/3/99 through 11/7/99)
- 5 T.J. Slaughter (10/8/00 through 11/12/00)

FUMBLES

MOST FUMBLES

Career

- 51 Mark Brunell (1995-2003)
- Byron Leftwich (2003-06)
- 22 Fred Taylor (1998-2006)
- 11 Jimmy Smith (1995-2005)
- James Stewart (1995-99)
- 9 David Garrard (2002-06)

Season

- 13 Mark Brunell (1996)
- 11 Byron Leftwich (2003)
 - 8 Byron Leftwich (2005)
 - 7 Mark Brunell (2000) 7 Mark Brunell (2001)

Game

- 3 Mark Brunell (11/17/96 at Pittsburgh)
- Mark Brunell (12/13/99 vs. Denver)
- 3 Mark Brunell (10/8/00 vs. Baltimore)
- 3 Jonathan Quinn (11/18/01 at Pittsburgh) 3 Byron Leftwich (11/2/03 at Baltimore)
- 3 Byron Leftwich (9/18/05 at Indianapolis)
- 3 Kyle Brady (12/11/05 vs. Indianapolis)

MOST FUMBLES LOST

Career

- 18 Mark Brunell (1995-2003)
- 11 Fred Taylor (1998-2006)
- 10 Byron Leftwich (2003-06)
- James Stewart (1995-99)
- 5 Jimmy Smith (1995-2005)

Season

- 6 Byron Leftwich (2003)
- 3 Le'Shai Maston (1995)
- 3 Mark Brunell (1996, 2000, 2001)
- 3 Natrone Means (1997)
- 3 James Stewart (1999)
- 3 Keenan McCardell (2000)
- Jonathan Quinn (2001)
- 3 Byron Leftwich (2005)

Game

- Jonathan Quinn (11/18/01 at Pittsburgh)
- Mark Brunell (11/17/96 at Pittsburgh)
- Byron Leftwich (11/2/03 at Baltimore)
- 2 Kyle Brady (12/11/05 vs. Indianapolis)

MOST FORCED FUMBLES

Career

- 28 Tony Brackens (1996-2003)
- 9 Joel Smeenge (1995-2000)
- 8 Kevin Hardy (1996-2001)
- 8 Aaron Beasley (1996-2001) Donovin Darius (1998-2006)
- Marcus Stroud (2001-06)
- 7 Akin Ayodele (2002-05)

Season

- 8 Tony Brackens (1999) 6 Tony Brackens (1997)
- 5 Tony Brackens (1996)
- 5 Tony Brackens (2001)

Game

- Tony Brackens (10/3/99 vs. Pittsburgh)
- 2 Tony Brackens (9/29/96 vs. Carolina)
- Tony Brackens (10/26/97 at Pittsburgh)
- Dave Thomas (9/6/98 at Chicago)
- 2 Marcus Stroud (10/20/02 at Baltimore)
- 2 T.J. Slaughter (9/28/03 at Houston)

MOST OPPONENT FUMBLE RECOVERIES Career

13 Tony Brackens (1996-2003)

- Bryan Schwartz (1995-99)
- Travis Davis (1995-98)
- Kevin Hardy (1996-2001)
- 6 Fernando Bryant (1999-2003)
- 6 Donovin Daruis (1998-2006)

Season

- 4 Bryan Schwartz (1998)
- Donovin Darius (2004)
- Tony Brackens (1996, 1998)
- 3 Travis Davis (1997)
- Fernando Bryant (1999)
- Larry Smith (2000)
- 3
- 3 Akin Ayodele (2003)

Game

- Darren Carrington (10/1/95 at Houston)
- Tony Brackens (9/29/96 vs. Carolina)

LONGEST FUMBLE RECOVERY RETURNS

- Aaron Beasley (11/8/98 vs. Cincinnati)
- Donovin Darius (11/1/98 at Baltimore)
- Ainsley Battles (12/3/01 vs. Green Bay) 40t Aaron Beasley (9/30/01 vs. Cleveland)
- 32t Chris Hudson (11/2/97 at Tennessee)
 - Akin Ayodele (11/2/03 at Baltimore)

TAKEAWAYS

(interceptions and fumble recoveries)

MOST TAKEAWAYS

Career

- Rashean Mathis (2003-06).
 - 20 interceptions, 1 fumble
 - Donovin Darius (1998-2006), 14 interceptions, 6 fumbles
 - Aaron Beasley (1996-2001),
 - 15 interceptions, 3 fumbles
 - Tony Brackens (1996-2003),
 - 5 interceptions, 13 fumbles
 - 12 Chris Hudson (1995-98), 8 interceptions, 4 fumbles

Season

18

- 9 Donovin Darius (2004), 5 interceptions, 4 fumbles
- Rashean Mathis (2006), 8 interceptions
- Aaron Beasley (1999), 6 interceptions
- Marlon McCree (2002), 6 interceptions
 - Chris Hudson (1997), 3 interceptions, 2 fumbles
- Deon Figures (1997), 5 interceptions 5
 - Fernando Bryant (1999),
 - 2 interceptions, 3 fumbles
- 5 Akin Ayodele (2003), 2 interceptions, 3 fumbles
- 5 Mike Peterson (2003), 3 interceptions, 2 fumbles
- Rashean Mathis (2004), 5 interceptions
- 5 Rashean Mathis (2005), 5 interceptions

Game

Darren Carrington (10/1/95 at Hou.). 1 interception, 2 fumbles

MOST TAKEAWAYS, ROOKIE

- Fernando Bryant (1999), 2 int., 3 fumbles
- Tony Brackens (1996), 1 int., 3 fumbles

BLOCKED KICKS

MOST BLOCKED PUNTS Career

- 2 Dave Thomas (1995-99)
- Donovin Darius (1998-2006)
 - Mike Dumas (1995)
 - Alvis Whitted (1998-2001) 1
- Eric Westmoreland (2001-03)













- Derrick Wimbush (2005-06)
- Jorge Cordova (2004-06)
- 1 Gerald Sensabaugh (2005-06)

Season

- Mike Dumas (1995)
- Dave Thomas (1997,1999)
- Alvis Whitted (1998)
- Donovin Darius (2000, 2001)
- Eric Westmoreland (2002)
- Derrick Wimbush (2005)
- Jorge Cordova (2006)
- 1 Gerald Sensabaugh (2006)

Game

- Mike Dumas (12/3/95 at Denver)
- Dave Thomas (10/12/97 vs. Philadelphia)
- Alvis Whitted (11/1/98 at Baltimore)
- Dave Thomas (11/14/99 vs. Baltimore)
- Donovin Darius (10/1/00 vs. Pittsburgh)
- Donovin Darius (9/10/01 vs. Pittsburgh)
- Eric Westmoreland (10/27/02 vs. Houston)
- Derrick Wimbush (10/9/05 vs. Cincinnati)
- Gerald Sensabaugh (10/8/06 vs. N.Y. Jets) Jorge Cordova (12/10/06 vs. Indianapolis)

BLOCKED PUNT RETURNS

- Jimmy Smith (12/3/95 at Denver), recovered in end zone for a touchdown
- Alvis Whitted (11/1/98 at Baltimore), returned 24 yards for a touchdown

MOST BLOCKED FIELD GOALS

Career

- 2 Clyde Simmons (1996-97)
- Marcus Stroud (2001-06)

- John Henderson (2002-06)
- 1 Rashean Mathis (2003-06)

Season

- 1 Clyde Simmons (1996)
- Clyde Simmons (1997)
- 1 Marcus Stroud (2001)
- Marcus Stroud (2002)
- John Henderson (2002)
- 1 Rashean Mathis (2005)

Game

- 1 Clyde Simmons (12/1/96 vs. Cincinnati)
- Clyde Simmons (9/22/97 vs. Pittsburgh)
- Marcus Stroud (12/3/01 vs. Green Bay)
- Marcus Stroud (9/8/02 vs. Indianapolis) John Henderson (12/8/02 vs. Cleveland)
- Rashean Mathis (10/2/05 vs. Denver)

BLOCKED FIELD GOAL RETURNS

- 1 Mickey Washington (12/1/96 vs. Cin.), 65 vards for a touchdown
- Chris Hudson (9/22/97 vs. Pit.), 58 yards for a touchdown

BLOCKED EXTRA POINTS

Career

- Clyde Simmons (1996-97)
- 1 Tony Brackens (1996-2003)

Season

- Clyde Simmons (1996)
- 1 Tony Brackens (1997)

Game

- Clyde Simmons (9/22/96 at N.E.)
- Tony Brackens (10/5/97 vs. Cin.)

TEAM RECORDS / REGULAR SEASON

SERVICE

REGULAR-SEASON RECORD

102-90

HOME RECORD

61 - 35

ROAD RECORD

41-55

MOST CONSECUTIVE WINS

- 10/3/99 through 12/19/99
- R 11/24/96 through 9/22/97

MOST CONSECUTIVE HOME WINS

- 13 9/29/96 through 11/30/97
- 10/17/99 through 9/17/00
- 12/18/05 through 11/5/06
- 6 9/13/98 through 12/6/98

MOST CONSECUTIVE ROAD WINS

- 9/19/99 through 12/19/99
- 4 12/14/97 through 9/27/98
- 11/20/05 through 12/25/05

MOST CONSECUTIVE LOSSES

- 10/29/95 through 12/17/95
- 12/22/02 through 9/28/03

MOST CONSECUTIVE HOME LOSSES

- 10/15/95 through 12/10/95
- 10/1/00 through 11/12/00
- 12/1/02 through 9/14/03

MOST CONSECUTIVE ROAD LOSSES

- 10 10/29/95 through 11/17/96
- 12/29/02 through 12/28/03

POSTSEASON RECORD

HOME POSTSEASON RECORD

ROAD POSTSEASON RECORD 2 - 4

SCORING

MOST POINTS SCORED

- Season
 - 396 1999
- 394 1997
- 392 1998

Game

- 48 12/3/00 vs. Cleveland
- 45 11/1/98 at Baltimore
- 44 12/10/06 vs. Indianapolis
- 44 12/10/00 vs. Arizona
- 41 In 4 games

FEWEST POINTS SCORED

Season

- 261 2004
- 275 1995
- 276 2003

Game

- 12/26/04 vs. Houston
- 0 12/17/95 at Detroit 3
- 9/3/95 vs. Houston 3 9/15/96 at Oakland
- 11/17/96 at Pittsburgh 3
- 3 11/16/03 at Tennessee

9/18/05 at Indianapolis

FEWEST POINTS ALLOWED

Season 217 1999 269 2005

Game

- Ω 9/17/00 vs. Cincinnati O 12/3/00 vs. Cleveland 0 12/7/03 vs. Houston 0 9/18/06 vs. Pittsburgh
- 10/8/06 vs. New York Jets
- 9 times, last 11/13/05 vs. Baltimore

MOST POINTS ALLOWED

Season

- 404 1995 338 1998
- 335 1996

Game

50 12/20/98 at Minnesota 47 11/12/95 vs. Seattle 44 12/17/95 at Detroit

MOST POINTS, BOTH TEAMS

- 77 11/12/95, Jaguars (30), vs. Seattle (47) 75 9/10/00, Jaguars (36), at Baltimore (39)
 - 72 12/10/95, Jaguars (31), vs. Indianapolis (41)

FEWEST POINTS, BOTH TEAMS

- 11/14/99, Jaguars (6), vs. Baltimore (3)
- 9 9/18/06, Jaguars (9), vs. Pittsburgh (0) 13
- 9/19/04, Jaguars (7), vs. Denver (6) 13 9/3/95, Jaguars (3), vs. Houston (10)
- 13 9/17/00, Jaguars (13), vs. Cincinnati (0)
- 13 11/16/03, Jaguars (3), at Tenn. (10)
- 9/18/05, Jaguars (3), at Indianapolis (10)

MOST TOUCHDOWNS SCORED

Season

- 1998 47 43 1997
- 42 1999, 2005, 2006

Game

- 6 11/1/98 at Baltimore
- 6 12/3/00 vs. Cleveland
- 5 In 8 games

MOST TOUCHDOWNS ALLOWED

Season

- 1995 46
- 39 1997, 2000

Game

- 6 11/12/95 vs. Seattle
- 6 12/20/98 at Minnesota
- In 8 games

MOST EXTRA POINTS

Season

- 45 1998 41
- 1997, 2006 38 2000, 2005

Game

- 6 11/1/98 at Baltimore
- 6 12/3/00 vs. Cleveland
- 5 In 7 games

MOST EXTRA POINTS, OPPONENTS

Season

- 45 1995
- 36 2000 33 1996, 2003

Game

- 6 11/12/95 vs. Seattle
- 5 In 8 games

MOST 2-POINT CONVERSIONS

Season

- 5 1996
- 4 1999, 2004

Game

2 11/28/99 at Baltimore

MOST 2-PT CONVERSIONS, OPPONENTS

Season

- 2 2000, 2002, 2004
- 1 4 times

Game

In 8 games 1

MOST FIELD GOALS

Season 31

- 1997, 1999
- 30 1996

Game

- 5 11/30/97 vs. Baltimore
- 5 12/1/96 vs. Cincinnati
- 9/10/00 at Baltimore

MOST FIELD GOALS, OPPONENTS Season

- 30
- 27 1995
- 26 1996, 2001

Game

- 6 12/1/02 vs. Pittsburgh
- 5 9/22/96 at New England
- 10/8/00 vs. Baltimore

MOST DEFENSIVE TOUCHDOWNS Season

3

- 2
- 1998, 2001, 2005

Game

13 times, last 11/5/06 vs. Tennnessee

MOST DEFENSIVE TDS, OPPONENTS Season

- 4 1996, 2004
- 3 1997, 1998, 2006

Game

- 3 12/17/06 at Tennessee
 - 11/15/98 at Pittsburgh

MOST SPECIAL TEAMS TOUCHDOWNS Season

- 3
- 2 1995, 1997, 1998

Game

12/3/95 at Denver

MOST SPECIAL TEAMS TDS, OPPONENTS Season

- 3 2006
- 2 2000, 2004, 2005

Game

- 11/14/04 vs. Detroit
- 9 times, last 12/31/06 at Kansas City

MISCELLANEOUS

LARGEST MARGIN OF VICTORY

- 48 12/3/00 vs. Cleveland (48-0)
- 41 10/8/06 vs. New York Jets (41-0)
- 38 9/12/99 vs. San Francisco (41-3)
- 34 12/10/00 vs. Arizona (44-10)

LARGEST MARGIN OF DEFEAT

44 12/17/95 at Detroit (0-44)







29 9/25/00 at Indianapolis (14-43)

MOST POINTS IN 1ST QUARTER

21 10/12/97 vs. Philadelphia

17 11/2/97 at Tennessee 17 9/10/00 at Baltimore

17 1/1/06 vs. Tennessee

MOST POINTS IN 2ND QUARTER

28 11/1/98 at Baltimore

21 9/9/01 vs. Pittsburgh

20 11/12/95 vs. Seattle

20 9/7/97 vs. New York Giants

MOST POINTS IN 3RD QUARTER

21 12/3/00 vs. Cleveland

11/11/01 vs. Cincinnati 21

9/12/99 vs. San Francisco 18

MOST POINTS IN 4TH QUARTER

23 11/28/99 at Baltimore

21 12/10/95 vs. Indianapolis

21 12/24/05 at Houston

17 In 4 games

MOST OPPONENT POINTS IN 1ST QUARTER

21 Cincinnati, 11/23/97

14 San Diego, 10/10/04

14 Seattle, 11/12/95

14 Indianapolis, 12/10/95

14 Seattle, 10/7/01

14 Buffalo, 9/14/03

14 at Atlanta, 12/28/03 14 at St. Louis, 10/30/05

24 Denver. 10/25/98

17 Baltimore, 8/31/97

17 Detroit, 12/17/95

Tennessee, 12/26/99 17

MOST OPPONENT POINTS IN 3RD QUARTER

MOST OPPONENT POINTS IN 2ND QUARTER

17 at Indianapolis, 9/21/03

at Tennessee, 12/17/06

Baltimore, 9/10/00

MOST OPPONENT POINTS IN 4TH QUARTER

24 Minnesota, 12/28/98

21 Cincinnati, 10/27/96

21 New York Giants, 12/23/00

MOST POINTS IN FIRST QUARTER, BOTH TEAMS 28 11/23/97, Jaguars (7), at Cincinnati (21)

24 11/2/97, Jaguars (17), at Tennessee (7)

21 In 6 games

MOST POINTS IN SECOND QTR., BOTH TEAMS

34 11/1/98, Jaguars (28), at Baltimore (6) 31

10/25/98, Jaguars (7), at Denver (24) 28 11/12/00, Jaguars (14), vs. Seattle (14)

28 9/25/00, Jaguars (14) at Indianapolis (14)

MOST POINTS IN THIRD QTR., BOTH TEAMS 28 12/31/06, Jaguars (14), at Kansas City (14)

12/3/01, Jaguars (8), vs. Green Bay (14) 22

21 9/26/99, Jaguars (7), vs. Tennessee (14)

21 12/26/99, Jaguars (14), at Tennessee (7)

21 12/3/00, Jaguars (21), vs. Cleveland (0)

21 11/11/01, Jaguars (21), vs. Cincinnati (0) 21 12/8/02, Jaguars (7), vs. Cleveland (14)

11/21/05, Jaguars (14), at Tennessee (7)

MOST POINTS IN FOURTH QTR., BOTH TEAMS

12/23/00, Jaguars (15), at N.Y. Giants (21)

35 12/10/95, Jaguars (21), vs. Indianapolis (14)

31 12/20/98, Jaguars (7), at Minnesota (24)

MOST CONSECUTIVE QUARTERS SCORED, JAGUARS

19 10/3/99 at Pit. to 11/7/99 at Atl.

MOST CONSECUTIVE QUARTERS SCORED, OPPONENTS

14 12/30/01 vs. K.C. to 9/15/02 at K.C.

10/8/00 vs. Bal. to 10/29/00 at Dal. 13

13 11/26/95 vs. Cin. to 12/17/95 at Det.

MOST CONSECUTIVE QUARTERS HELD SCORELESS, JAGUARS

All 4 quarters 12/26/04 vs. Houston

and 1 quarter at Oakland 1/2/05 All 4 quarters 12/17/95 at Detroit

MOST CONSECUTIVE QUARTERS HELD SCORELESS. OPPONENTS

11/30/03 vs. Tampa Bay (3rd quarter)

through 12/7/03 vs. Houston (all 4 quarters)

12/3/00 vs. Cleveland (1st quarter)

through 12/10/00 vs. Arizona (1st quarter) 9/18/06 vs. Pittsburgh (all 4 quarters)

through 9/24/06 at Indianapolis

10/8/06 vs. New York Jets (all 4 quarters) through 10/22/06 at Houston (1st quarter)

MOST POINTS BY HALF, JAGUARS

42 11/1/98 at Baltimore

28 10/8/06 vs. New York Jets

11/12/95 vs. Seattle

27 10/31/99 at Cincinnati

27 12/10/00 vs. Arizona

27 1/1/06 vs. Tennessee 2nd

35 9/12/99 vs. San Francisco

28 12/3/00 vs. Cleveland 28 12/24/05 at Houston

27 11/10/96 vs. Baltimore

MOST POINTS BY HALF, OPPONENTS

28 11/23/97 at Cincinnati

27 12/17/95 at Detroit

27 10/25/98 at Denver

38 12/20/98 at Minnesota 2nd

32 9/10/00 at Baltimore

26 11/12/95 vs. Seattle

MOST POINTS BY HALF, BOTH TEAMS

1st 55 11/1/98, Jaguars (42), at Baltimore (13)

48 11/12/95, Jaguars (27), vs. Seattle (21)

45 12/20/98, Jaguars (7), at Minnesota (38) 2nd 45 9/10/00, Jaguars (13), at Baltimore (32)

LONGEST SCORING DRIVE (YARDS)

98 10/31/99 at Cincinnati (9 plays, TD)

9/3/00 at Baltimore (15 plays, TD) 97

96 12/5/04 vs. Pittsburgh (9 plays, FG) 96 11/19/95 at Tampa Bay (11 plays, TD)

11/17/02 at Houston (6 plays, TD) 96

95 12/3/06 at Miami (11 plays, TD) 94

12/10/06 vs. Indianapolis (2 plays, TD) 93 4 times, last 11/9/03 vs. Indianapolis

(7 plays, TD)

LONGEST SCORING DRIVE (PLAYS)

12/22/02 vs. Tennessee (85 yards, TD)

1/2/05 at Oakland (67 yards, FG)

- 9/3/00 at Cleveland (68 yards, TD) 17 17 9/8/02 vs. Indianapolis (81 vards, TD)
- 17 10/20/02 at Baltimore (89 yards, FG)
- 16 7 times, last time 12/28/03 at Atlanta (74 yards, downs)

LONGEST SCORING DRIVE (TIME)

10/18/98 at Buff. (16 plays, 69 yards, TD) 10:18 9/3/00 at Clev. (17 plays, 68 yards, TD) 10:04 9/8/02 vs. Ind. (17 plays, 81 yards, TD)

SHORTEST SCORING DRIVE (YARDS)

- 9/10/95 at Cincinnati (5 plays, FG) -7 11/5/06 vs. Tennessee (4 plays, FG) -2
- -1 10/1/06 at Washington (4 plays, FG) Λ
- 9/6/98 at Chicago (2 plays, FG) 9/20/98 vs. Baltimore (2 plays, FG)

SHORTEST SCORING DRIVE (TIME)

0:04 9/8/96 vs. Houston (1 play, 3 yards, TD) 0:06 11/12/95 vs. Seattle (2 plays, 7 yards, FG) 0:06 12/3/00 vs. Cleveland (1 play, 8 yards, TD)

FIRST DOWNS

MOST FIRST DOWNS

Season

331 1999 325 1996 318 2000

Game

36 10/20/96 at St. Louis

30 3 times, last 12/24/05 at Houston

FEWEST FIRST DOWNS

Season

275 2002 279 2004 283 1995

Game

6 12/26/04 vs. Houston 8 9/19/04 vs. Denver

9 11/14/99 vs. Baltimore

10 9/3/95 vs. Houston, 10/13/96 vs. N.Y. Jets

MOST FIRST DOWNS ALLOWED

Season

324 2002 320 1995 318 1997

Game

29 11/24/96 at Baltimore (OT) 28 12/17/95 at Detroit 10/6/02 vs. Philadelphia

FEWEST FIRST DOWNS ALLOWED Season

248

1999 252 2000 259 2006

Game

2 12/3/00 vs. Cleveland 12/17/06 at Tennessee

5 7 12/7/03 vs. Houston

11/13/05 vs. Baltimore

MOST FIRST DOWNS, BOTH TEAMS Game

52 11/24/96, Jaguars (23), at Balt. (29) (OT) 51 11/21/99. Jaguars (30), vs. N.O. (21)

49 10/15/95, Jaguars (26), vs. Chicago (23) **FEWEST FIRST DOWNS, BOTH TEAMS** Game

22 11/28/99, Jaguars (9), vs. Baltimore (13) 9/3/95, Jaguars (10), vs. Houston (14)

MOST FIRST DOWNS RUSHING

Season

127 2006 118 2003 116 1999

Game

16 12/10/06 vs. Indianapolis

12/3/00 vs. Cleveland 15 14 12/10/00 vs. Arizona

13 10/29/06 at Philadelphia

FEWEST FIRST DOWNS RUSHING

Season 85

2001 88 2004

90 1995

Game

1 9/22/96 at New England (OT)

1 11/29/98 at Cincinnati 1

11/14/99 vs. Baltimore 10/1/00 vs. Pittsburgh 1

11/18/01 at Pittsburgh

10/2/05 vs. Denver

MOST FIRST DOWNS PASSING

Season 208

1996 194 1999 193 2000

Game

24 10/20/96 at St. Louis

20 11/28/99 at Baltimore

19 3 times, last 10/10/04 at San Diego

FEWEST FIRST DOWNS PASSING Season

147 2006

153 1998 154 1995

Game

2 12/26/04 vs. Houston

3 12/20/98 at Minnesota

3 10/29/06 at Philadelphia

4 5 times, last 12/10/06 vs. Indianapolis

MOST FIRST DOWNS, PENALTY Season

34

30 2004 29 1995

2005

Game

5 12/19/04 at Green Bay

5 12/24/05 at Houston

1/1/06 vs. Tennessee 5

11 times, last 10/9/05 vs. Cincinnati

FEWEST FIRST DOWNS, PENALTY Season

14 2002

16 2000 18 1997

Game

0 In 44 games





	S
	G
	FI Se
	G
	M
	G
	FI N S
	G
	M Se
	S: G
	FI Se
	G
	M S 5, 5, G
	G

\Rightarrow			
	FIRST DOWNS RUSHING, OPPONENT	494	11/21/99 vs. New Orleans
Seasor 121 112	1 1995 2002	_	T NET YARDS GAINED
Game	2002	Season 4,495	1995
13	10/1/00 vs. Pittsburgh	4,495	2001
13	12/1/02 vs. Pittsburgh	4,851	2002
13	12/1/02 VS. Fillsburgii	Game	2002
EEWES	T FIRST DOWNS BUSHING ORD	126	12/26/04 vs. Houston
Seasor	T FIRST DOWNS RUSHING, OPP.	132	11/14/99 vs. Baltimore
72	1999	146	9/3/95 vs. Houston
72 79		176	
79 83	2005	176	9/19/04 vs. Denver
Game	2004	MOST	NET VARRE ALLOWER
Game	12/21/03 vs. New Orleans	Season	NET YARDS ALLOWED
-			₹`
0	12/12/04 vs. Chicago	5,559	1998 1995
1	9/18/06 vs. Pittsburgh	5,515	
1	6 times, last 11/23/03 at New York Jets	5,335	2002
MOST	FIDET DOWNE DARRING ODD	Game	0/05/00 at Indiananalia
	FIRST DOWNS PASSING, OPP.	533	9/25/00 at Indianapolis
Seasor		485	
193	2001	481	11/12/95 vs. Seattle
190	1997	481	10/1/06 at Washington
188	2002	FEWE	T NET VARRO ALLOWER
Game	19/10/04 at Croop Barr		T NET YARDS ALLOWED
21	12/19/04 at Green Bay	Season	
19	11/24/96 at Baltimore (OT)	4,334 4.538	1999
19	12/11/05 vs. Indianapolis 9/17/95 at New York Jets	,	2006 2005
18		4,655	2005
18	10/12/97 vs. Philadelphia	Game 53	10/2/00 vs. Claveland
EEMES	T FIDST DOWNS DASSING ODDO	98	12/3/00 vs. Cleveland 12/17/06 at Tennessee
NENT	T FIRST DOWNS PASSING, OPPO-	124	
Seasor	•	153	
143	2006	133	9/10/00 Vs. Fittsburgii
1//	2000	MOST	NET VARDS GAINED BOTH TEAMS
144	2000		NET YARDS GAINED, BOTH TEAMS
158	2000 2005	Season	1
158 Game	2005	Season 10,855	1996
158 Game 0	2005 12/3/00 vs. Cleveland	Season 10,855 10,773	1996
158 Game 0 3	2005 12/3/00 vs. Cleveland 10/20/96 at St. Louis	Season 10,855 10,773 Game	1996 1998
158 Game 0 3 3	2005 12/3/00 vs. Cleveland 10/20/96 at St. Louis 11/14/04 vs. Detroit	Season 10,855 10,773 Game 907	1996 1998 12/1/96, Jaguars (422), vs. Cin. (485)
158 Game 0 3 3 3	2005 12/3/00 vs. Cleveland 10/20/96 at St. Louis 11/14/04 vs. Detroit 10/8/06 vs. New York Jets	Season 10,855 10,773 Game 907 860	1996 1998 12/1/96, Jaguars (422), vs. Cin. (485) 10/24/04, Jaguars (414) at Ind. (446)
158 Game 0 3 3	2005 12/3/00 vs. Cleveland 10/20/96 at St. Louis 11/14/04 vs. Detroit	Season 10,855 10,773 Game 907 860 834	1996 1998 12/1/96, Jaguars (422), vs. Cin. (485) 10/24/04, Jaguars (414) at Ind. (446) 11/24/96, Jaguars (374), at Bal. (460) (OT)
158 Game 0 3 3 3	2005 12/3/00 vs. Cleveland 10/20/96 at St. Louis 11/14/04 vs. Detroit 10/8/06 vs. New York Jets 12/17/06 at Tennessee	Season 10,855 10,773 Game 907 860	1996 1998 12/1/96, Jaguars (422), vs. Cin. (485) 10/24/04, Jaguars (414) at Ind. (446)
158 Game 0 3 3 3	2005 12/3/00 vs. Cleveland 10/20/96 at St. Louis 11/14/04 vs. Detroit 10/8/06 vs. New York Jets 12/17/06 at Tennessee FIRST DOWNS BY PENALTY, OPP.	Season 10,855 10,773 Game 907 860 834 833	1996 1998 12/1/96, Jaguars (422), vs. Cin. (485) 10/24/04, Jaguars (414) at Ind. (446) 11/24/96, Jaguars (374), at Bal. (460) (OT) 11/21/99, Jaguars (494), vs. N.O. (339)
Game 0 3 3 3 3 MOST Seasor	2005 12/3/00 vs. Cleveland 10/20/96 at St. Louis 11/14/04 vs. Detroit 10/8/06 vs. New York Jets 12/17/06 at Tennessee FIRST DOWNS BY PENALTY, OPP.	Season 10,855 10,773 Game 907 860 834 833 FEWES	1996 1998 12/1/96, Jaguars (422), vs. Cin. (485) 10/24/04, Jaguars (414) at Ind. (446) 11/24/96, Jaguars (374), at Bal. (460) (OT) 11/21/99, Jaguars (494), vs. N.O. (339)
158 Game 0 3 3 3 3 MOST	2005 12/3/00 vs. Cleveland 10/20/96 at St. Louis 11/14/04 vs. Detroit 10/8/06 vs. New York Jets 12/17/06 at Tennessee FIRST DOWNS BY PENALTY, OPP.	Season 10,855 10,773 Game 907 860 834 833 FEWES Season	1996 1998 12/1/96, Jaguars (422), vs. Cin. (485) 10/24/04, Jaguars (414) at Ind. (446) 11/24/96, Jaguars (374), at Bal. (460) (OT) 11/21/99, Jaguars (494), vs. N.O. (339)
158 Game 0 3 3 3 3 3 MOST Seasor 36	2005 12/3/00 vs. Cleveland 10/20/96 at St. Louis 11/14/04 vs. Detroit 10/8/06 vs. New York Jets 12/17/06 at Tennessee FIRST DOWNS BY PENALTY, OPP.	Season 10,855 10,773 Game 907 860 834 833 FEWES Season 9,804	1996 1998 12/1/96, Jaguars (422), vs. Cin. (485) 10/24/04, Jaguars (414) at Ind. (446) 11/24/96, Jaguars (374), at Bal. (460) (OT) 11/21/99, Jaguars (494), vs. N.O. (339)
158 Game 0 3 3 3 3 3 MOST Seasor 36 26	2005 12/3/00 vs. Cleveland 10/20/96 at St. Louis 11/14/04 vs. Detroit 10/8/06 vs. New York Jets 12/17/06 at Tennessee FIRST DOWNS BY PENALTY, OPP. 2005 2004	Season 10,855 10,773 Game 907 860 834 833 FEWES Season 9,804 9,910	1996 1998 12/1/96, Jaguars (422), vs. Cin. (485) 10/24/04, Jaguars (414) at Ind. (446) 11/24/96, Jaguars (374), at Bal. (460) (OT) 11/21/99, Jaguars (494), vs. N.O. (339) T NET YARDS GAINED, BOTH TEAMS 1 2005 2001
158 Game 0 3 3 3 3 3 3 MOST Seasor 36 26 25	2005 12/3/00 vs. Cleveland 10/20/96 at St. Louis 11/14/04 vs. Detroit 10/8/06 vs. New York Jets 12/17/06 at Tennessee FIRST DOWNS BY PENALTY, OPP. 2005 2004	Season 10,855 10,773 Game 907 860 834 833 FEWES Season 9,804	1996 1998 12/1/96, Jaguars (422), vs. Cin. (485) 10/24/04, Jaguars (414) at Ind. (446) 11/24/96, Jaguars (374), at Bal. (460) (OT) 11/21/99, Jaguars (494), vs. N.O. (339)
158 Game 0 3 3 3 3 3 3 MOST Seasor 36 26 25 Game	2005 12/3/00 vs. Cleveland 10/20/96 at St. Louis 11/14/04 vs. Detroit 10/8/06 vs. New York Jets 12/17/06 at Tennessee FIRST DOWNS BY PENALTY, OPP. 2005 2004	Season 10,855 10,773 Game 907 860 834 833 FEWES Season 9,804 9,910 9,920	1996 1998 12/1/96, Jaguars (422), vs. Cin. (485) 10/24/04, Jaguars (414) at Ind. (446) 11/24/96, Jaguars (374), at Bal. (460) (OT) 11/21/99, Jaguars (494), vs. N.O. (339) T NET YARDS GAINED, BOTH TEAMS 1 2005 2001 1999
158 Game 0 3 3 3 3 3 MOST Seasor 36 26 25 Game 6	2005 12/3/00 vs. Cleveland 10/20/96 at St. Louis 11/14/04 vs. Detroit 10/8/06 vs. New York Jets 12/17/06 at Tennessee FIRST DOWNS BY PENALTY, OPP. 2005 2004 1996 9/29/96 vs. Carolina 10/16/05 at Pittsburgh	Season 10,855 10,773 Game 907 860 834 833 FEWES Season 9,804 9,910 9,920 Game	1996 1998 12/1/96, Jaguars (422), vs. Cin. (485) 10/24/04, Jaguars (414) at Ind. (446) 11/24/96, Jaguars (374), at Bal. (460) (OT) 11/21/99, Jaguars (494), vs. N.O. (339) T NET YARDS GAINED, BOTH TEAMS 1 2005 2001 1999 11/14/99, Jaguars (132), vs. Bal. (242)
158 Game 0 3 3 3 3 3 3 MOST Seasor 36 26 25 Game 6 6	2005 12/3/00 vs. Cleveland 10/20/96 at St. Louis 11/14/04 vs. Detroit 10/8/06 vs. New York Jets 12/17/06 at Tennessee FIRST DOWNS BY PENALTY, OPP. 2005 2004 1996 9/29/96 vs. Carolina	Season 10,855 10,773 Game 907 860 834 833 FEWES Season 9,804 9,910 9,920 Game 374	1996 1998 12/1/96, Jaguars (422), vs. Cin. (485) 10/24/04, Jaguars (414) at Ind. (446) 11/24/96, Jaguars (374), at Bal. (460) (OT) 11/21/99, Jaguars (494), vs. N.O. (339) T NET YARDS GAINED, BOTH TEAMS 1 2005 2001 1999
158 Game 0 3 3 3 3 3 3 MOST Seasor 36 25 Game 6 6 5	2005 12/3/00 vs. Cleveland 10/20/96 at St. Louis 11/14/04 vs. Detroit 10/8/06 vs. New York Jets 12/17/06 at Tennessee FIRST DOWNS BY PENALTY, OPP. 2005 2004 1996 9/29/96 vs. Carolina 10/16/05 at Pittsburgh	Season 10,855 10,773 Game 907 860 834 833 FEWES Season 9,804 9,910 9,920 Game 374 386	1996 1998 12/1/96, Jaguars (422), vs. Cin. (485) 10/24/04, Jaguars (414) at Ind. (446) 11/24/96, Jaguars (374), at Bal. (460) (OT) 11/21/99, Jaguars (494), vs. N.O. (339) T NET YARDS GAINED, BOTH TEAMS 2005 2001 1999 11/14/99, Jaguars (132), vs. Bal. (242) 9/3/95, Jaguars (140), vs. Hou. (246)
158 Game 0 3 3 3 3 MOST Seasor 36 26 25 Game 6 5 FEWES Seasor	2005 12/3/00 vs. Cleveland 10/20/96 at St. Louis 11/14/04 vs. Detroit 10/8/06 vs. New York Jets 12/17/06 at Tennessee FIRST DOWNS BY PENALTY, OPP. 2005 2004 1996 9/29/96 vs. Carolina 10/16/05 at Pittsburgh 11/27/05 at Arizona FI FIRST DOWNS BY PENALTY, OPP.	Season 10,855 10,773 Game 907 860 834 833 FEWES Season 9,804 9,910 9,920 Game 374 386	1996 1998 12/1/96, Jaguars (422), vs. Cin. (485) 10/24/04, Jaguars (414) at Ind. (446) 11/24/96, Jaguars (374), at Bal. (460) (OT) 11/21/99, Jaguars (494), vs. N.O. (339) T NET YARDS GAINED, BOTH TEAMS 2005 2001 1999 11/14/99, Jaguars (132), vs. Bal. (242) 9/3/95, Jaguars (140), vs. Hou. (246) 10/3/99, Jaguars (204), at Pit. (216)
158 Game 0 3 3 3 3 MOST Seasor 36 26 25 Game 6 5 FEWES Seasor 17	2005 12/3/00 vs. Cleveland 10/20/96 at St. Louis 11/14/04 vs. Detroit 10/8/06 vs. New York Jets 12/17/06 at Tennessee FIRST DOWNS BY PENALTY, OPP. 2005 2004 1996 9/29/96 vs. Carolina 10/16/05 at Pittsburgh 11/27/05 at Arizona FT FIRST DOWNS BY PENALTY, OPP.	Season 10,855 10,773 Game 907 860 834 833 FEWES Season 9,804 9,910 9,920 Game 374 386 420	1996 1998 12/1/96, Jaguars (422), vs. Cin. (485) 10/24/04, Jaguars (414) at Ind. (446) 11/24/96, Jaguars (374), at Bal. (460) (OT) 11/21/99, Jaguars (494), vs. N.O. (339) T NET YARDS GAINED, BOTH TEAMS 1 2005 2001 1999 11/14/99, Jaguars (132), vs. Bal. (242) 9/3/95, Jaguars (140), vs. Hou. (246) 10/3/99, Jaguars (204), at Pit. (216)
158 Game 0 3 3 3 3 MOST Seasor 36 26 25 Game 6 6 5 FEWES Seasor 17 18	2005 12/3/00 vs. Cleveland 10/20/96 at St. Louis 11/14/04 vs. Detroit 10/8/06 vs. New York Jets 12/17/06 at Tennessee FIRST DOWNS BY PENALTY, OPP. 2005 2004 1996 9/29/96 vs. Carolina 10/16/05 at Pittsburgh 11/27/05 at Arizona FI FIRST DOWNS BY PENALTY, OPP.	Season 10,855 10,773 Game 907 860 834 833 FEWES Season 9,804 9,912 Game 374 386 420	1996 1998 12/1/96, Jaguars (422), vs. Cin. (485) 10/24/04, Jaguars (414) at Ind. (446) 11/24/96, Jaguars (374), at Bal. (460) (OT) 11/21/99, Jaguars (494), vs. N.O. (339) T NET YARDS GAINED, BOTH TEAMS 2005 2001 1999 11/14/99, Jaguars (132), vs. Bal. (242) 9/3/95, Jaguars (140), vs. Hou. (246) 10/3/99, Jaguars (204), at Pit. (216) PASSING
158 Game 0 3 3 3 3 MOST Seasor 36 26 25 Game 6 6 5 FEWES Seasor 17 18 Game	2005 12/3/00 vs. Cleveland 10/20/96 at St. Louis 11/14/04 vs. Detroit 10/8/06 vs. New York Jets 12/17/06 at Tennessee FIRST DOWNS BY PENALTY, OPP. 2005 2004 1996 9/29/96 vs. Carolina 10/16/05 at Pittsburgh 11/27/05 at Arizona FI FIRST DOWNS BY PENALTY, OPP.	Season 10,855 10,773 Game 907 860 834 833 FEWES Season 9,804 9,910 9,920 Game 374 386 420 MOST Season	1996 1998 12/1/96, Jaguars (422), vs. Cin. (485) 10/24/04, Jaguars (414) at Ind. (446) 11/24/96, Jaguars (374), at Bal. (460) (OT) 11/21/99, Jaguars (494), vs. N.O. (339) T NET YARDS GAINED, BOTH TEAMS 2005 2001 1999 11/14/99, Jaguars (132), vs. Bal. (242) 9/3/95, Jaguars (140), vs. Hou. (246) 10/3/99, Jaguars (204), at Pit. (216) PASSING
158 Game 0 3 3 3 3 MOST Seasor 36 26 25 Game 6 6 5 FEWES Seasor 17 18	2005 12/3/00 vs. Cleveland 10/20/96 at St. Louis 11/14/04 vs. Detroit 10/8/06 vs. New York Jets 12/17/06 at Tennessee FIRST DOWNS BY PENALTY, OPP. 2005 2004 1996 9/29/96 vs. Carolina 10/16/05 at Pittsburgh 11/27/05 at Arizona FT FIRST DOWNS BY PENALTY, OPP.	Season 10,855 10,773 Game 907 860 834 833 FEWES Season 9,804 9,910 9,920 Game 374 386 420 MOST Season 4,110	1996 1998 12/1/96, Jaguars (422), vs. Cin. (485) 10/24/04, Jaguars (414) at Ind. (446) 11/24/96, Jaguars (374), at Bal. (460) (OT) 11/21/99, Jaguars (494), vs. N.O. (339) T NET YARDS GAINED, BOTH TEAMS 2005 2001 1999 11/14/99, Jaguars (132), vs. Bal. (242) 9/3/95, Jaguars (140), vs. Hou. (246) 10/3/99, Jaguars (204), at Pit. (216) PASSING NET YARDS PASSING
158 Game 0 3 3 3 3 MOST Seasor 36 26 25 Game 6 6 5 FEWES Seasor 17 18 Game	2005 12/3/00 vs. Cleveland 10/20/96 at St. Louis 11/14/04 vs. Detroit 10/8/06 vs. New York Jets 12/17/06 at Tennessee FIRST DOWNS BY PENALTY, OPP. 2005 2004 1996 9/29/96 vs. Carolina 10/16/05 at Pittsburgh 11/27/05 at Arizona FI FIRST DOWNS BY PENALTY, OPP.	Season 10,855 10,773 Game 907 860 834 833 FEWES Season 9,804 9,912 Game 374 386 420 MOST Season 4,110	1996 1998 12/1/96, Jaguars (422), vs. Cin. (485) 10/24/04, Jaguars (414) at Ind. (446) 11/24/96, Jaguars (374), at Bal. (460) (OT) 11/21/99, Jaguars (494), vs. N.O. (339) T NET YARDS GAINED, BOTH TEAMS 2005 2001 1999 11/14/99, Jaguars (132), vs. Bal. (242) 9/3/95, Jaguars (140), vs. Hou. (246) 10/3/99, Jaguars (204), at Pit. (216) PASSING NET YARDS PASSING
158 Game 0 3 3 3 3 MOST Seasor 36 26 25 Game 6 6 5 FEWES Seasor 17 18 Game	2005 12/3/00 vs. Cleveland 10/20/96 at St. Louis 11/14/04 vs. Detroit 10/8/06 vs. New York Jets 12/17/06 at Tennessee FIRST DOWNS BY PENALTY, OPP. 2005 2004 1996 9/29/96 vs. Carolina 10/16/05 at Pittsburgh 11/27/05 at Arizona FI FIRST DOWNS BY PENALTY, OPP. 1999 2001 In 39 games	Season 10,855 10,773 Game 907 860 834 833 FEWES Season 9,804 9,910 9,920 Game 374 386 420 MOST Season 4,110 3,704	1996 1998 12/1/96, Jaguars (422), vs. Cin. (485) 10/24/04, Jaguars (414) at Ind. (446) 11/24/96, Jaguars (374), at Bal. (460) (OT) 11/21/99, Jaguars (494), vs. N.O. (339) T NET YARDS GAINED, BOTH TEAMS 2005 2001 1999 11/14/99, Jaguars (132), vs. Bal. (242) 9/3/95, Jaguars (140), vs. Hou. (246) 10/3/99, Jaguars (204), at Pit. (216) PASSING NET YARDS PASSING
158 Game 0 3 3 3 3 MOST Seasor 36 6 26 25 Game 6 5 FEWES Seasor 17 18 Game 0	12/3/00 vs. Cleveland 10/20/96 at St. Louis 11/14/04 vs. Detroit 10/8/06 vs. New York Jets 12/17/06 at Tennessee FIRST DOWNS BY PENALTY, OPP. 2005 2004 1996 9/29/96 vs. Carolina 10/16/05 at Pittsburgh 11/27/05 at Arizona FIRST DOWNS BY PENALTY, OPP. 1999 2001 In 39 games TOTAL NET YARDS	Season 10,855 10,773 Game 907 860 834 833 FEWES Season 9,804 9,910 9,920 Game 374 386 420 MOST Season 4,110 3,704 3,658 Game	1996 1998 12/1/96, Jaguars (422), vs. Cin. (485) 10/24/04, Jaguars (414) at Ind. (446) 11/24/96, Jaguars (374), at Bal. (460) (OT) 11/21/99, Jaguars (494), vs. N.O. (339) T NET YARDS GAINED, BOTH TEAMS 2005 2001 1999 11/14/99, Jaguars (132), vs. Bal. (242) 9/3/95, Jaguars (140), vs. Hou. (246) 10/3/99, Jaguars (204), at Pit. (216) PASSING NET YARDS PASSING 1996 1997 2000
158 Game 0 3 3 3 3 MOST Seasor 36 26 25 Game 6 5 FEWES Seasor 17 18 Game 0	2005 12/3/00 vs. Cleveland 10/20/96 at St. Louis 11/14/04 vs. Detroit 10/8/06 vs. New York Jets 12/17/06 at Tennessee FIRST DOWNS BY PENALTY, OPP. 2005 2004 1996 9/29/96 vs. Carolina 10/16/05 at Pittsburgh 11/27/05 at Arizona FI FIRST DOWNS BY PENALTY, OPP. 1999 2001 In 39 games TOTAL NET YARDS NET YARDS GAINED	Season 10,855 10,773 Game 907 860 834 833 FEWES Season 9,804 9,910 9,920 Game 374 386 420 MOST Season 4,110 3,704 3,658 Game 420	1996 1998 12/1/96, Jaguars (422), vs. Cin. (485) 10/24/04, Jaguars (414) at Ind. (446) 11/24/96, Jaguars (374), at Bal. (460) (OT) 11/21/99, Jaguars (494), vs. N.O. (339) 11/14/99, Jaguars (494), vs. N.O. (339) 2005 2001 1999 11/14/99, Jaguars (132), vs. Bal. (242) 9/3/95, Jaguars (140), vs. Hou. (246) 10/3/99, Jaguars (204), at Pit. (216) PASSING NET YARDS PASSING 1996 1997 2000 10/20/96 at St. Louis
158 Game 0 3 3 3 3 3 MOST Seasor 26 25 Game 6 6 5 FEWES Seasor 17 18 Game 0	12/3/00 vs. Cleveland 10/20/96 at St. Louis 11/14/04 vs. Detroit 10/8/06 vs. New York Jets 12/17/06 at Tennessee FIRST DOWNS BY PENALTY, OPP. 2005 2004 1996 9/29/96 vs. Carolina 10/16/05 at Pittsburgh 11/27/05 at Arizona T FIRST DOWNS BY PENALTY, OPP. 1999 2001 In 39 games TOTAL NET YARDS NET YARDS GAINED	Season 10,855 10,773 Game 907 860 834 833 FEWES Season 9,804 9,9120 9,920 Game 374 386 420 MOST Season 4,110 3,658 Game 420	1996 1998 12/1/96, Jaguars (422), vs. Cin. (485) 10/24/04, Jaguars (414) at Ind. (446) 11/24/96, Jaguars (374), at Bal. (460) (OT) 11/21/99, Jaguars (494), vs. N.O. (339) T NET YARDS GAINED, BOTH TEAMS 2005 2001 1999 11/14/99, Jaguars (132), vs. Bal. (242) 9/3/95, Jaguars (140), vs. Hou. (246) 10/3/99, Jaguars (204), at Pit. (216) PASSING NET YARDS PASSING 1996 1997 2000 10/20/96 at St. Louis 9/22/96 at New England (OT)
158 Game 0 3 3 3 3 MOST Seasor 36 26 25 Game 6 6 5 FEWES Seasor 17 18 Game 0	12/3/00 vs. Cleveland 10/20/96 at St. Louis 11/14/04 vs. Detroit 10/8/06 vs. New York Jets 12/17/06 at Tennessee FIRST DOWNS BY PENALTY, OPP. 2005 2004 1996 9/29/96 vs. Carolina 10/16/05 at Pittsburgh 11/27/05 at Arizona FI FIRST DOWNS BY PENALTY, OPP. 1999 2001 In 39 games TOTAL NET YARDS NET YARDS GAINED 1996	Season 10,855 10,773 Game 907 860 834 833 FEWES Season 9,804 9,910 9,920 Game 374 386 420 MOST Season 4,110 3,704 3,658 Game 420	1996 1998 12/1/96, Jaguars (422), vs. Cin. (485) 10/24/04, Jaguars (414) at Ind. (446) 11/24/96, Jaguars (374), at Bal. (460) (OT) 11/21/99, Jaguars (494), vs. N.O. (339) T NET YARDS GAINED, BOTH TEAMS 2005 2001 1999 11/14/99, Jaguars (132), vs. Bal. (242) 9/3/95, Jaguars (140), vs. Hou. (246) 10/3/99, Jaguars (204), at Pit. (216) PASSING NET YARDS PASSING 1996 1997 2000 10/20/96 at St. Louis
158 Game 0 3 3 3 3 MOST Seasor 36 6 26 25 Game 6 5 FEWES Seasor 17 18 Game 0 MOST Seasor 5,760 5,690	2005 12/3/00 vs. Cleveland 10/20/96 at St. Louis 11/14/04 vs. Detroit 10/8/06 vs. New York Jets 12/17/06 at Tennessee FIRST DOWNS BY PENALTY, OPP. 2005 2004 1996 9/29/96 vs. Carolina 10/16/05 at Pittsburgh 11/27/05 at Arizona FI FIRST DOWNS BY PENALTY, OPP. 1999 2001 In 39 games TOTAL NET YARDS NET YARDS GAINED 1996 2000	Season 10,855 10,773 Game 907 860 834 833 FEWES Season 9,804 9,910 9,920 Game 374 386 420 MOST Season 4,110 3,704 3,658 Game 420 413 375	1996 1998 12/1/96, Jaguars (422), vs. Cin. (485) 10/24/04, Jaguars (414) at Ind. (446) 11/24/96, Jaguars (374), at Bal. (460) (OT) 11/21/99, Jaguars (494), vs. N.O. (339) T NET YARDS GAINED, BOTH TEAMS 2005 2001 1999 11/14/99, Jaguars (132), vs. Bal. (242) 9/3/95, Jaguars (140), vs. Hou. (246) 10/3/99, Jaguars (204), at Pit. (216) PASSING NET YARDS PASSING 1996 1997 2000 10/20/96 at St. Louis 9/22/96 at New England (OT) 9/10/00 at Baltimore
158 Game 0 3 3 3 3 MOST Seasor 36 25 Game 6 5 FEWES Seasor 17 18 Game 0 MOST Seasor 5,760 5,690 5,586	12/3/00 vs. Cleveland 10/20/96 at St. Louis 11/14/04 vs. Detroit 10/8/06 vs. New York Jets 12/17/06 at Tennessee FIRST DOWNS BY PENALTY, OPP. 2005 2004 1996 9/29/96 vs. Carolina 10/16/05 at Pittsburgh 11/27/05 at Arizona FI FIRST DOWNS BY PENALTY, OPP. 1999 2001 In 39 games TOTAL NET YARDS NET YARDS GAINED 1996	Season 10,855 10,773 Game 907 860 834 833 FEWES Season 9,804 9,910 9,920 Game 374 386 420 MOST Season 4,110 3,704 3,658 Game 420 413 375 FEWES	1996 1998 12/1/96, Jaguars (422), vs. Cin. (485) 10/24/04, Jaguars (414) at Ind. (446) 11/24/96, Jaguars (374), at Bal. (460) (OT) 11/21/99, Jaguars (494), vs. N.O. (339) T NET YARDS GAINED, BOTH TEAMS 2005 2001 1999 11/14/99, Jaguars (132), vs. Bal. (242) 9/3/95, Jaguars (140), vs. Hou. (246) 10/3/99, Jaguars (204), at Pit. (216) PASSING NET YARDS PASSING 1996 1997 2000 10/20/96 at St. Louis 9/22/96 at New England (OT) 9/10/00 at Baltimore
158 Game 0 3 3 3 3 3 MOST Seasor 36 26 25 Game 6 6 5 FEWES Seasor 17 18 Game 0 MOST Seasor 5,760 5,586 Game	12/3/00 vs. Cleveland 10/20/96 at St. Louis 11/14/04 vs. Detroit 10/8/06 vs. New York Jets 12/17/06 at Tennessee FIRST DOWNS BY PENALTY, OPP. 2005 2004 1996 9/29/96 vs. Carolina 10/16/05 at Pittsburgh 11/27/05 at Arizona FIRST DOWNS BY PENALTY, OPP. 1999 2001 In 39 games TOTAL NET YARDS NET YARDS GAINED 1996 2000 1999	Season 10,855 10,773 Game 907 860 834 833 FEWES Season 9,804 9,910 9,920 Game 374 386 420 MOST Season 4,110 3,658 Game 420 413 375 FEWES Season	1996 1998 12/1/96, Jaguars (422), vs. Cin. (485) 10/24/04, Jaguars (414) at Ind. (446) 11/24/96, Jaguars (374), at Bal. (460) (OT) 11/21/99, Jaguars (494), vs. N.O. (339) T NET YARDS GAINED, BOTH TEAMS 2005 2001 1999 11/14/99, Jaguars (132), vs. Bal. (242) 9/3/95, Jaguars (140), vs. Hou. (246) 10/3/99, Jaguars (204), at Pit. (216) PASSING NET YARDS PASSING 1996 1997 2000 10/20/96 at St. Louis 9/22/96 at New England (OT) 9/10/00 at Baltimore
158 Game 0 3 3 3 3 MOST Seasor 36 6 26 25 Game 6 6 5 FEWES Seasor 17 18 Game 0 MOST Seasor 5,760 5,690 5,586 Game 538	2005 12/3/00 vs. Cleveland 10/20/96 at St. Louis 11/14/04 vs. Detroit 10/8/06 vs. New York Jets 12/17/06 at Tennessee FIRST DOWNS BY PENALTY, OPP. 2005 2004 1996 9/29/96 vs. Carolina 10/16/05 at Pittsburgh 11/27/05 at Arizona FI FIRST DOWNS BY PENALTY, OPP. 1999 2001 In 39 games TOTAL NET YARDS NET YARDS GAINED 1996 2000 1999 10/20/96 at St. Louis	Season 10,855 10,773 Game 907 860 834 833 FEWES Season 9,804 9,910 9,920 Game 374 386 420 MOST Season 4,110 3,704 3,658 Game 420 413 3,75 FEWES Season 4,170 1,704 1,7	1996 1998 12/1/96, Jaguars (422), vs. Cin. (485) 10/24/04, Jaguars (414) at Ind. (446) 11/24/96, Jaguars (374), at Bal. (460) (OT) 11/21/99, Jaguars (494), vs. N.O. (339) T NET YARDS GAINED, BOTH TEAMS 2005 2001 1999 11/14/99, Jaguars (132), vs. Bal. (242) 9/3/95, Jaguars (140), vs. Hou. (246) 10/3/99, Jaguars (204), at Pit. (216) PASSING NET YARDS PASSING 1996 1997 2000 10/20/96 at St. Louis 9/22/96 at New England (OT) 9/10/00 at Baltimore
158 Game 0 3 3 3 3 3 MOST Seasor 36 26 25 Game 6 6 5 FEWES Seasor 17 18 Game 0 MOST Seasor 5,760 5,586 Game	12/3/00 vs. Cleveland 10/20/96 at St. Louis 11/14/04 vs. Detroit 10/8/06 vs. New York Jets 12/17/06 at Tennessee FIRST DOWNS BY PENALTY, OPP. 2005 2004 1996 9/29/96 vs. Carolina 10/16/05 at Pittsburgh 11/27/05 at Arizona FIRST DOWNS BY PENALTY, OPP. 1999 2001 In 39 games TOTAL NET YARDS NET YARDS GAINED 1996 2000 1999	Season 10,855 10,773 Game 907 860 834 833 FEWES Season 9,804 9,910 9,920 Game 374 386 420 MOST Season 4,110 3,658 Game 420 413 375 FEWES Season	1996 1998 12/1/96, Jaguars (422), vs. Cin. (485) 10/24/04, Jaguars (414) at Ind. (446) 11/24/96, Jaguars (374), at Bal. (460) (OT) 11/21/99, Jaguars (494), vs. N.O. (339) T NET YARDS GAINED, BOTH TEAMS 2005 2001 1999 11/14/99, Jaguars (132), vs. Bal. (242) 9/3/95, Jaguars (140), vs. Hou. (246) 10/3/99, Jaguars (204), at Pit. (216) PASSING NET YARDS PASSING 1996 1997 2000 10/20/96 at St. Louis 9/22/96 at New England (OT) 9/10/00 at Baltimore

2,882	2006	MOST GROSS YARDS P	ASS
Game		Season	
31	12/26/04 vs. Houston	3,835 1997	
45	9/3/95 vs. Houston	3,768 1998	
54	12/8/02 vs. Cleveland	3,757 2001	
68	10/13/02 at Tennessee	Game	

MOST NET YARDS PASSING ALLOWED

Season	
3,559	1998
3,512	1995
0.504	400-

3,504 1997 Game 440

9/25/00 at Indianapolis 359 10/24/04 at Indianapolis 356 11/24/96 at Baltimore (OT) 352 12/3/01 vs. Green Bay

FEWEST NET YARDS PASSING ALLOWED Season

2.890 1999 2,946 2005 3.078 2006 Game

-9 12/3/00 vs. Cleveland 10/8/06 vs. New York Jets 45 54 12/7/03 vs. Houston 12/17/06 at Tennessee

MOST NET YARDS PASSING, BOTH TEAMS

Season

7.424 1996 7.208 1997 Game

669

12/1/96, Jaguars (356), vs. Cin. (313) 11/24/96, Jaguars (292), at Bal. (356) (OT) 648 645 10/24/04, Jaguars (286), at Ind. (359) 643 9/22/96, Jaguars (413), at N.E. (230) (OT)

FEWEST NET YARDS PASSING, BOTH TEAMS Season

5.960 2006 6.026 2002 6.136 2005 Game

125 9/3/95, Jaguars (45), vs. Hou. (80) 145 12/26/04, Jaguars (31), vs. Hou. (114) 176 10/8/06, Jaguars (131), vs. N.Y.J. (45) 179 10/3/99, Jaguars (80), at Pitt. (99)

MOST GROSS YARDS PASSING

Season 4.367 1996 3.947 2000 3.922 1997 Game

432 9/22/96 at New England (OT) 421 10/20/96 at St. Louis

386 9/10/00 at Baltimore

FEWEST GROSS YARDS PASSING Season

3.019 2002 3.060 2006 3.144 1995 Game

> 54 12/26/04 vs. Houston 69 9/3/95 vs. Houston 73 12/8/02 vs. Cleveland 12/10/06 vs. Indianapolis

SING ALLOWED

440 9/25/00 at Indianapolis 368 10/24/04 at Indianapolis 367 12/19/04 at Green Bay 11/24/96 at Baltimore (OT) 366

FEWEST GROSS YARDS PASSING ALLOWED

Season 3.223 2005 3,263 1999 3,278 2006 Game

> 33 12/3/00 vs. Cleveland 12/7/03 vs. Houston 71 71 10/8/06 vs. New York Jets 80 9/3/95 vs. Houston

MOST PASSING ATTEMPTS

Season 557 1996 545 2000 535 1999 Game

10/10/04 at San Diego 54 52 10/20/96 at St. Louis 9/10/00 at Baltimore 50 48 10/15/95 vs. Chicago

FEWEST PASSING ATTEMPTS

Season 446 2006 462 2002 463 1998 Game

13 10/13/02 at Tennessee 14 12/8/02 vs. Cleveland 14 12/10/06 vs. Indianapolis 15 9/29/02 vs. New York Jets

MOST PASSING ATTEMPTS, OPPONENT

Season 577 1998 544 2001 532 1997 Game 51

11/10/02 vs. Washington 3 times, last 12/10/06 vs. Indianapolis

FEWEST PASSING ATTEMPTS. OPPONENT Season

458 2000 2005 482 497 2004 Game

15 12/17/06 at Tennessee

16 3 times, last 10/1/00 vs. Pittsburgh

MOST PASS COMPLETIONS Season

353 1996 333 2000

321 2001 Game

37 10/20/96 at St. Louis 36 10/10/04 at San Diego 30 10/15/95 vs. Chicago







29	10/3/04 vs. Indianapolis
29	10/8/00 vs. Baltimore

FEWEST PASS COMPLETIONS

eason	
266	2006
268	2002
269	1998

Game

7	10/13/02 at Tennessee	
8	9/19/04 vs. Denver	

8 12/10/06 vs. Indianapolis 9 5 times, last 10/8/06 vs. New York Jets

MOST PASS COMPLETIONS, OPPONENT

eason	
354	2001
325	1998
320	1997

Game 31 11/24/96 at Baltimore (OT) 30 12/19/04 at Green Bay

30 10/12/98 vs. Miami 29 11/9/97 vs. Kansas City 29 11/27/05 at Arizona

FEWEST PASS COMPLETIONS, OPPONENT

season		
258	2000	
285	2005	
291	1996,	1999

Game 7 11/17/96 at Pittsburgh 7 12/3/00 vs. Cleveland

MOST TOUCHDOWN PASSES

12/17/06 at Tennessee

Season 24 1998 22 2000 21 2005 20 1997, 2001 Game

4 11/29/98 at Cincinnati

3 In 15 games

MOST TOUCHDOWN PASSES, OPPONENT Season

28 1995 24 1996, 1997

Game 5

12/26/99 at Tennessee 5 9/10/00 at Baltimore 4 In 3 games

MOST INTERCEPTIONS THROWN Season

20 1996 17 2003 15 1995, 2000

Game

5 10/20/96 at St. Louis 4 11/12/06 vs. Houston 12/17/95 at Detroit 4

FEWEST INTERCEPTIONS THROWN Season

6 2005 9 1997, 2002 11 1999, 2004

Game

In 96 games

MOST INTERCEPTIONS THROWN, OPP.

Season

20 2006 19 1999, 2005 16 2004

FEWEST INTERCEPTIONS THROWN, OPP.

Season

12 2000, 2001

MOST TIMES SACKED

Season 63 2001

57 1995 54 2000

Game

8 12/9/01 at Cincinnati 12/16/01 at Cleveland In 3 games

MOST TIMES SACKED, OPPONENT Season

57 48 1997 47 2005

43 2001

Game

9 11/7/99 at Atlanta 6 In 7 games

FEWEST TIMES SACKED Season

28

2003 30 2006 32 2004, 2005 Game

0 In 13 games

Season 17 1995

> 24 2003 30 1998

Game

0 In 31 games

MOST CONSECUTIVE GAMES WITH A PASSING TOUCHDOWN

FEWEST TIMES SACKED, OPPONENT

13 9/10/95 at Cin. through 12/10/95 vs. Ind. 10 10/22/00 vs. Was. through 9/9/01 vs. Pit. 11/25/01 vs. Bal. through 9/15/02 at K.C.

MOST CONSECUTIVE GAMES WITH A PASSING TOUCHDOWN, OPPONENT

9/8/96 vs. Hou, through 12/22/96 vs. Sea. 9/20/98 vs. Bal. through 12/20/98 at Min.

MOST 300-YARD PASSING GAMES BY AN INDIVIDUAL

Season

6 1996

1997, 1999, 2000, 2004

MOST 300-YARD PASSING GAMES BY AN INDIVIDUAL, OPPONENT Season

3 1996, 1997, 2004

RUSHING

MOST RUSHING YARDS

Season

2.541 2006 2.102 1998 2.091 1999

Game

375 12/10/06 vs. Indianapolis 244 12/3/00 vs. Cleveland 243 12/21/03 vs. New Orleans

240 11/19/00 at Pittsburgh 239 11/14/04 vs. Detroit

FEWEST RUSHING YARDS Season

1.600 2001 1.650 1996

1.705 1995 Game

12 10/2/05 vs. Denver 26 10/1/00 vs. Pittsburgh

29 9/29/96 at New England (OT)

32 10/1/06 at Washington 39 10/31/04 at Houston 40 9/22/97 vs. Pittsburgh

MOST RUSHING YARDS ALLOWED

Season

2.071 2002 2.003 1995 2.000 1998

Game

246 11/12/95 vs. Seattle 219 12/1/02 vs. Pittsburgh 219 12/26/04 vs. Houston 209 10/1/00 vs. Pittsburgh

FEWEST RUSHING YARDS ALLOWED Season

2003 1.406

1.444 1999 1.460 2006

Game 11/20/06 vs. New York Giants 25 26 9/18/06 vs. Pittsburgh

28 12/23/01 at Minnesota 12/12/04 vs. Chicago 31

12/10/06 vs. Indianapolis

MOST RUSHING YARDS, BOTH TEAMS Season

4.160 2002 4,102 1998 4.001 Game

421 10/30/05, Jaguars (221), at St. Louis (200) 409 12/10/06, Jaguars (375), vs. Indianapolis (34) 407 11/12/95. Jaguars (161), vs. Seattle (246) 387 11/19/00, Jaguars (240), at Pittsburgh (147) 334 12/28/98, Jaguars (129), vs. Pittsburgh (205)

FEWEST RUSHING YARDS, BOTH TEAMS Season

3.211 2001 3.431 1996

3.454 1997

Game

gg 12/3/01, Jaguars (62), vs. Green Bay (37) 112 11/20/05, Jaguars (49), at Tenn. (63)

12/9/01, Jaguars (62), at Cincinnati (60) 122 131 12/12/04, Jaguars (90) vs. Chicago (31) 132 10/31/04, Jaguars (39) at Houston (93)

135 11/14/99, Jaguars (47), vs. Baltimore (88) 135 9/10/00, Jaguars (46), at Baltimore (89)

MOST RUSHING ATTEMPTS

Season

514 1999 513 2006 502 2005

Game

50 11/14/04 vs. Detroit

12/3/00 vs. Cleveland 47

9/25/05 at New York Jets 47 46 9/19/99 at Carolina

46 10/29/06 at Philadelphia

45 3 times, last 12/21/03 vs. New Orleans

FEWEST RUSHING ATTEMPTS Season

372 2001 410 1995 1996 431 Game

> 11 9/22/96 at New England (OT)

11 10/26/03 vs. Tennessee

10/2/05 vs. Denver 11 12 10/31/04 at Houston

11/4/01 at Tennessee 14

MOST RUSHING ATTEMPTS, OPPONENT Season

504 1995

487 2002 469 2001

Game

44 10/1/00 vs. Pittsburgh 44 12/26/04 vs. Houston

44 10/2/05 vs. Denver

42 3 times, last 11/12/06 vs. Houston

FEWEST RUSHING ATTEMPTS. OPPONENT Season

373 1999 420 2006

434 2005 Game

11

11/7/99 at Atlanta 13 10/5/03 vs. San Diego

14 3 times, last 12/12/04 vs. Chicago

HIGHEST RUSHING AVERAGE

Season

2006 4.95 4.59 2002 4.32 1998 4.31 2003

Game

8.93 12/10/06 vs. Ind. (43 att., 375 vards) 8.09 10/12/98 vs. Mia. (23 att., 186 yards) 7.90 10/30/05 at St.L (28 att., 221 yards) 7.00 12/30/01 vs. K.C. (26 att., 182 vards)

LOWEST RUSHING AVERAGE Season

3.79 1997

3.83 1996 3.90 2005

Game

1.11 10/2/05 vs. Den. (11 att., 12 yards) 1.53 9/22/97 vs. Pit. (26 att., 40 yards) 1.60 11/20/05 at Ten. (30 att., 49 yards)



1.63	10/1/00 vs. Pit. (16 att., 26 yards)	333	2000
1.81	11/14/99 vs. Bal. (26 att., 47 yards)	321 Game	2001
	ST RUSHING AVERAGE, OPPONENT	37	10/20/96 at St. Louis
Season 4.44	ı 1998	36 30	10/10/04 at San Diego 10/15/95 vs. Chicago
4.25	2002	29	10/3/04 vs. Indianapolis
4.06	2004	29	10/8/00 vs. Baltimore
Game 6.63	10/6/02 vs. Phil. (30 att., 199 yards)	MOST	RECEPTIONS, OPPONENT
6.15	11/12/95 vs. Sea. (40 att., 246 yards)	Seasor	
6.13	11/19/00 at Pit. (24 att., 147 yards)	354	2001
LOWES	T RUSHING AVERAGE, OPPONENT	325 320	1998 1997
Season		Game	1007
3.18	2003	31	11/24/96 at Baltimore (OT)
3.43 3.48	2001 2006	30 30	10/12/98 vs. Miami 12/19/04 at Green Bay
Game	2000	00	12, 10, 0 1 at Groon Bay
1.34			ST RECEPTIONS
1.70 1.76	12/10/06 vs. Indianapolis (20 att. 34 yards) 12/9/01 vs. Green Bay (21 att., 37 yards)	Seasor 266	2006
0	12, 5, 5 : 15: 61-55: 24, (2 : 411, 5 : 741-45)	268	2002
	TOUCHDOWNS SCORED RUSHING	269	1998
Season 23	2006	Game 7	10/13/02 at Tennessee
20	1997, 1999	8	12/10/06 vs. Indianapolis
19	1998, 2002	8	9/19/04 vs. Denver
Game 5	10/12/97 vs. Philadelphia	9	5 times, last 12/21/03 vs. New Orleans
5	12/3/00 vs. Cleveland	FEWES	ST RECEPTIONS, OPPONENT
4	4 times, last 12/10/06 vs. Ind.	Seasor 258	1 2000
MOST '	TOUCHDOWNS SCORED RUSHING,	285	2005
OPPON	IENT	291	1996, 1999
Season 17	ı 1995	Game 7	11/17/96 at Pittsburgh
15	2001	7	12/3/00 vs. Cleveland
Game		8	12/18/05 vs. San Francisco
4 3	11/12/95 vs. Seattle In 6 games	8	12/17/06 at Tennessee
0	in o games	MOST	RECEIVING YARDS
	100-YARD RUSHING GAMES BY AN	Seasor	
INDIVIE Season		4,367 3,947	1996 2000
9	2000	3,922	1997
8	1998	Game	0/00/00 111 5 1 1/07
7	2003, 2006	432 421	9/22/96 at New England (OT) 10/20/96 at St. Louis
MOST	100-YARD RUSHING GAMES BY AN	386	9/10/00 at Baltimore
	DUAL, OPPONENT	MOST	DECEMBE VARRE OPPONENTS
Season 6	1998	Seasor	RECEIVING YARDS, OPPONENTS
5	2002	3,835	1997
MOST	CONCECUTIVE CARACC WITH A	3,768	1998
	CONSECUTIVE GAMES WITH A NG TOUCHDOWN	3,757 Game	2001
8	11/21/99 vs. N.O. through 9/3/00 at Cle.	440	9/25/00 at Indianapolis
8 7	11/12/06 vs. Hou. through 12/31/06 at K.C. 9/8/02 vs. Ind. through 10/27/02 vs. Hou.	368 367	10/24/04 at Indianapolis 12/19/04 at Green Bay
1	9/8/02 vs. IIId. II IIOUGII 10/21/02 vs. Hou.	366	11/24/96 at Baltimore (OT)
	CONSECUTIVE GAMES WITH A		,
RUSHII 7	NG TOUCHDOWN, OPPONENT 10/28/01 at Bal. through 12/9/01 at Cin.	FEWES Seasor	ST RECEIVING YARDS
7	11/17/02 vs. Was. through 12/29/02 at Ind.	3,019	2002
	· ·	3,060	2006
	RECEIVING	3,144 Game	1995
MOST	RECEPTIONS	54	12/26/04 vs. Houston
_			0/0/05
Season 353	ı 1996	69 73	9/3/95 vs. Houston 12/8/02 vs. Cleveland

į
1

79	12/10/06 vs. Indianapolis
84	10/13/02 at Tennessee

FEWEST RECEIVING YARDS, OPPONENT

Season	
3,223	2005
3,263	1999
3,278	2006

Game

33	12/3/00 vs. Cleveland
71	10/8/06 vs. New York Jets
71	12/7/03 vs. Houston
80	9/3/95 vs. Houston

MOST RECEIVING TOUCHDOWNS

24	1998
22	2000
21	2005
20	1997, 2001
Game	

11/29/98 at Cincinnati

In 15 games

MOST RECEIVING TOUCHDOWNS, OPPONENT Season

28	1995	
24	1996, 1997	
\		

Game

5 12/26/99 at Tennessee 5 9/10/00 at Baltimore In 3 games

HIGHEST RECEIVING AVERAGE

0000011		
12.5	1997	
12.4	1996,	1998
C		

Game 22.1 11/9/97 vs. Kansas City (9 for 199) 19.2 12/28/98 vs. Pittsburgh (10 for 192)

HIGHEST RECEIVING AVERAGE, OPPONENT Season

13.2	2000
12.2	1996
12.0	1997
Game	

20.4 11/16/97 vs. Tennessee (9 for 184) 19.4 11/15/98 vs. Tampa Bay (10 for 194)

MOST 100-YARD RECEIVING GAMES BY AN INDIVIDUAL Season

12 1999, 2000

9 1996

PUNTING

		 OIVI	
//OST	PLINTS		

Season	
85	1998
84	2004
83	2005
82	1995, 2001
Game	

9 10/29/95 at Pittsburgh 9

11/14/99 vs. Baltimore 9 9/25/00 at Indianapolis

9 9/19/04 vs. Denver 10/16/05 at Pittsburgh

FEWEST PUNTS

Season		
66	1007	

69 1996, 2003 Game

> 0 10/20/96 at St. Louis In 10 games

MOST PUNTING YARDS

1998
2004
1995

Game

10/16/05 at Pittsburgh (9 punts) 422 397 9/19/04 vs. Denver (9 punts) 389 9/25/00 at Indianapolis (9 punts) 388 10/8/95 vs. Pittsburgh (8 punts)

FEWEST PUNTING YARDS Sageon

2,853	2003
2,920	2006
2,964	1997

Game

0 10/20/96 at St. Louis (0 punts) 20 12/10/06 vs. Indianapolis (1 punt) 10/3/04 vs. Indianapolis (1 punt) 33 10/24/04 at Indianapolis (1 punt)

MOST PUNTS OPPONENT

Season		
96	1999	

90	2006, 2000	
ame		

G 12 12/3/00 vs. Cleveland 10 9/20/98 vs. Baltimore 10 12/7/03 vs. Houston

FEWEST PUNTS, OPPONENT Season

oouoo	
61	1995
65	2002
71	1996
Game	

10/15/95 vs. Chicago 12/17/95 at Detroit 1 1 10/13/02 at Tennessee 12/1/02 vs. Pittsburgh 1

MOST PUNTING YARDS, OPPONENT Sageon

OCUSOII	
3,976	1999
3,822	200
Game	

517 12/3/00 vs. Cleveland (12 punts) 9/20/98 vs. Baltimore (10 punts) 491

FEWEST PUNTING YARDS, OPPONENT Season

2,518 2002 2,564 1995 Game

12/17/95 at Detroit (1 punt) 28 29 10/15/95 vs. Chicago (1 punt)

MOST PUNTS, BOTH TEAMS

Game 18

9/20/98, Jaguars (8), vs. Baltimore (10) 11/14/99, Jaguars (9), vs. Baltimore (9) 18

9/3/95, Jaguars (8), vs. Houston (9) 17 12/3/00, Jaguars (5), vs. Cleveland (12) 17





FEWEST PUNTS, BOTH TEAMS

Game

- 2 10/15/95, Jaguars (1), vs. Chicago (1)
- 3 9/8/96, Jaguars (1), vs. Houston (2)
 - 3 9/22/97, Jaguars (1), vs. Pittsburgh (2)

HIGHEST PUNTING AVERAGE

Season

- 45.0 1998 (85 punts)
- 1997 (66 punts) 44.9
- 44.2 2002 (81 punts)

Game (minimum 4 punts)

- 10/19/97 at Dallas (5 punts) 53.8
- 53.2 9/29/02 vs. New York Jets (5 punts)

HIGHEST PUNTING AVERAGE, OPPONENT Season

- 44.1
- 2004 (74 punts) 43.5 1998 (78 punts)
- 42.8 2005 (88 punts)
- Game (minimum 4 punts) 57.5 11/4/01 at Tennessee (4 punts)
 - 53.2 9/10/06 vs. Dallas (5 punts)
 - 52.7 12/2/99 vs. Pittsburgh (6 punts)
 - 52.3 9/26/04 at Tennessee (4 punts)

PUNT RETURNS

MOST PUNT RETURNS

Season

- 53 2005
- 46 2000
- 45 1998, 1999, 2006

Game

- 7 12/3/00 vs. Cleveland
- 7 11/13/05 vs. Baltimore
- 7 12/18/05 vs. San Francisco
- 6 in 4 games

MOST PUNT RETURN YARDS

Season

- 581 1998
- 462 1999 2005
- 415 Game

134 9/13/98 vs. Kansas Citv

- 82
- 9/24/95 vs. Green Bay
- 78 9/19/04 vs. Denver

HIGHEST PUNT RETURN AVERAGE

Season

- 12.9 1998 (45 for 581 yards) 11.4 1997 (36 for 412 yards)
- 11.1 2002 (28 for 311 yards)
- 11.1 2003 (34 for 376 yards)

Game (minimum 4 returns)

20.5 9/24/95 vs. Green Bay (4 for 82 yards) 10/6/96 at New Orleans (4 for 70 vards)

MOST PUNT RETURNS, OPPONENT Season

- 45 1995
- 44 1996

Game

- 9/29/96 vs. Carolina 6
- 6 11/17/96 at Pittsburgh
- 9/17/00 vs. Cincinnati 6
- 9/7/03 at Carolina 6
- 11/14/04 vs. Detroit

MOST PUNT RETURN YARDS, OPPONENT Season

- 478 2000
- 429 2004

Game

- 199 11/14/04 vs. Detroit
- 11/26/06 at Buffalo 104
- 102 9/7/03 at Carolina

HIGHEST PUNT RETURN AVERAGE, OPP. Season

- 12.6 2000 (38 for 478 yards)
- 11.8
- 2006 (29 for 343 yards) 2004 (38 for 429 yards) 11.3

Game (minimum 4 returns)

- 33.2 11/14/04 vs. Detroit (6 for 199 yards) 18.8
 - 10/16/05 at Pittsburgh (5 for 94 yards)
- 17.4 9/23/01 vs. Tennessee (5 for 87 yards)

KICKOFF RETURNS

MOST KICKOFF RETURNS Season

- 74 1995
- 67 1996, 2003

Game

- 12/17/95 at Detroit 9
 - 11/12/95 vs. Seattle
 - 12/1/02 vs. Pittsburgh

MOST KICKOFF RETURN YARDS

Season

- 1.532
- 1.463 1996 1.366 1998
- Game

223 10/25/98 at Denver

- 209 12/17/95 at Detroit
- 198 12/26/99 at Tennessee

HIGHEST KICKOFF RETURN AVERAGE Season

- 23.9 2005 (50 for 1,197 yards)
- 2006 (49 for 1,136 yards) 23.2
- 22.4 1998 (61 for 1,366 yards)
- 21.8 1996 (67 for 1.463 vards)
- Game (minimum 4 returns) 33.5 10/6/96 at New Orleans (4 for 134 yards)
 - 32.0 12/26/99 at New Orleans (6 for 192 vards)

MOST TOUCHDOWNS, KICKOFF RETURN Game

- 12/3/95 at Denver
- 12/7/97 vs. New England 1
- 1 12/26/99 at Tennessee 11/18/01 at Pittsburgh
- 1 11/27/05 at Arizona 1
- 12/10/06 vs. Indianapolis 1

MOST KICKOFF RETURNS, OPPONENT

- Season 77 1997
 - 76 1998

Game

- 9/10/00 at Baltimore 9
 - 9 12/3/00 vs. Cleveland
 - 12/10/00 vs. Arizona

MOST KICKOFF RETURN YARDS, OPP. Season

1.858 1998

1.730 1997 Game 235 12/10/00 vs. Arizona 198 12/6/98 vs. Detroit

HIGHEST KICKOFF RETURN AVERAGE, OPP. Season

24 4 1998 (76 for 1,858 yards) 23.7 1995 (54 for 1,278 yards) 23.7 2005 (56 for 1,327 yards)

Game (minimum 4 returns)

39.4 9/6/98 at Chicago (5 for 197 yards) 36.3 11/28/99 at Baltimore (4 for 145 yards)

MOST TOUCHDOWNS, KICKOFF RETURN. OPPONENT

Game

12/10/95 vs. Indianapolis 1

1 9/6/98 at Chicago

12/23/00 at New York Giants 1

INTERCEPTIONS

MOST INTERCEPTIONS

Season

20

2006 19 1999, 2005 2004

16

Game

11/26/95 vs. Cin.; 12/24/95 vs. Cle.; 8/31/97 at Bal.; 9/12/99 vs. S.F.; 11/7/99 at Atl.: 10/8/00 vs. Bal.: 11/10/02 vs. Was.; 12/19/04 at GB.; 1/2/05 at Oak.: 10/16/05 at Pit.: 10/30/05 at StL; 11/13/05 vs. Bal.; 9/10/06 vs. Dal.; 10/8/06 vs. N.Y.J.; 11/5/06 vs. Ten.

MOST INTERCEPTIONS, OPPONENT Season

1996 20

17 2003

Game

10/20/96 at St. Louis 5 11/12/06 vs. Houston

12/17/95 at Detroit

MOST INTERCEPTION RETURN YARDS Season

330 1999 280 2006

193 2002

Game

110 11/5/06 vs. Tennessee (3 ints) 90 9/12/99 vs. San Francisco (3 ints)

69 1/2/00 vs. Cincinnati (2 ints)

MOST INTERCEPTION RETURN YARDS, OPP. Season

370 1996 299 2001 216 1998

Game

177 10/20/96 at St. Louis (5 ints) 153 12/17/06 at Tennessee (3 ints) 132 11/22/98 at Pittsburgh (3 ints)

MOST INTERCEPTIONS RETURNED FOR A **TOUCHDOWN** Season

1999 3

2 2005 1

1995, 2006

Game

11/5/06 vs. Tennessee 10/22/95 at Cleveland 1

1 9/12/99 vs. San Francisco

9/26/99 vs. Tennessee 1 1

11/28/99 at Baltimore 1 10/16/05 at Pittsburgh 11/13/95 vs. Baltimore

MOST INTERCEPTIONS RETURNED FOR A TOUCHDOWN, OPPONENT Season

3 1996, 1998

Game 2 2

12/17/06 at Tennessee 11/22/98 at Pittsburgh

In 10 games

PENALTIES

MOST PENALTIES

Season 127 1996

121 1995, 1998, 2005

Game

9/22/96 at New England (OT) 17

15 10/13/96 vs. New York Jets

15 10/2/05 vs. Denver

FEWEST PENALTIES Season

2002 89 90 1999

Game

0 12/1/02 vs. Pittsburgh 1

12/22/96 vs. Atlanta

9/3/00 at Cleveland 1

MOST YARDS PENALIZED Season

1.006

1996, 2005 970 1995

Game

148

9/22/96 at New England 10/13/96 vs. New York Jets

123 122 11/30/97 vs. Baltimore

FEWEST YARDS PENALIZED

Season

685 2002 703 2000

Game

0 12/1/02 vs. Pittsburgh 3 12/22/96 vs. Atlanta

MOST PENALTIES, OPPONENT

Season 130 2005

118 2004 109 1998

Game

1/1/06 vs. Tennessee 18

11/26/95 vs. Cincinnati 14

13 12/12/04 vs. Chicago

3 times, last 10/9/05 vs. Cincinnati

FEWEST PENALTIES, OPPONENT Season

2006 80









Game

1

O 12/14/97 at Buffalo

1 12/23/00 at New York Giants

12/3/06 at Miami

MOST YARDS PENALIZED, OPPONENT

Season

1.055 2005 966 2004

Game

149 10/12/05 vs. Miami 140 1/1/06 vs. Tennessee 129 11/12/95 vs. Seattle

FEWEST YARDS PENALIZED, OPPONENT Season

684 2006 717 2002

728 Game

Ω 12/14/97 at Buffalo

1999

10 5 times, last 12/23/03 at Tennessee

SACKS

MOST SACKS

Season

57 1999

48 1997

47 2005 43 2001

Game

9 11/7/99 at Atlanta

6 In 6 games

MOST SACKS, OPPONENT

Season

63 57 1995

Game

R

12/9/01 at Cincinnati

8 12/16/01 at Cleveland

MOST CONSECUTIVE GAMES WITH NO SACKS ALLOWED

9/26/99 vs. Ten.; 10/29/00 at Dal.; 12/10/00 vs. Ari.; 9/15/02 at K.C.; 9/28/03 at Hou.; 11/9/03 at Ind.; 11/30/03 vs. T.B.; 11/20/06 vs. N.Y.G.

OPPONENTS RECORDS / REGULAR SEASON

PASSING

MOST YARDS PASSING

- 440 Peyton Manning, Indianapolis (9/25/00, 23 of 36)
- 368 Peyton Manning, Indianapolis (10/24/04, 27 of 39)
- 367 Brett Favre, Green Bay (12/19/04, 30 of 44)
- 366 Vinny Testaverde, Baltimore (11/24/96, 31 of 50)
- 362 Brett Favre, Green Bay (12/3/01, 24 of 42)

MOST PASS ATTEMPTS

- Vinny Testaverde, Balt. (11/24/96) 50
- 50 Rich Gannon, K.C. (11/9/97)
- 50 Shane Matthews, Wash. (11/10/02)
- 50 Peyton Manning, Ind. (12/10/06)
- 49 Dan Marino, Miami (10/12/98)
- 48 Jon Kitna, Cin. (11/11/01)
- 48 Donovan McNabb, Phil. (10/6/02)

MOST PASS COMPLETIONS

- Vinny Testaverde, Baltimore (11/24/96) 31
- 30 Brett Favre, Green Bay (12/19/04)
- 30 Dan Marino, Miami (10/12/98)
- Rich Gannon, Kansas City (11/9/97) 29 29 Kurt Warner, Arizona (11/27/05)
- 5 times, last Tom Brady,
- New England (12/24/06)

MOST CONSECUTIVE PASS COMPLETIONS

- Rodney Peete, Philadelphia (10/12/97)
- 10 Tom Brady, New England (12/24/06) Neil O'Donnell, Pittsburgh (10/29/95)
- David Carr, Houston (11/17/02)
- 9 Tim Couch, Cleveland (12/8/02)

MOST TOUCHDOWN PASSES

- Steve McNair, Tennessee (12/26/99)
- Tony Banks, Baltimore (9/10/00)

- John Elway, Denver (12/3/95) 4
- Peyton Manning, Indianapolis (9/25/00)

MOST PASSES HAD INTERCEPTED

- Jeff Blake, Cincinnati (11/26/95)
 - Vinny Testaverde, Cleveland (12/24/95)
- Vinny Testaverde, Baltimore (8/31/97)
- 3 Brett Favre, Green Bay (12/19/04)
- 3 Kerry Collins, Oakland (1/2/05) 3
- Tommy Maddox, Pitt. (10/16/05) 3 Jamie Martin, St. Louis (10/30/05)
- Kyle Boller, Baltimore (11/13/05) 3 Drew Bledsoe, Dallas (9/10/06)
- 3 Chad Pennington, N.Y. Jets (10/8/06)
- Vince Young, Tennessee (11/5/06)

LONGEST PASS PLAYS

- Jamie Martin (St. Louis) to 83t Kevin Curtis (10/30/05)
- 79t Trent Dilfer (Tampa Bay) to Reidel Anthony (11/15/98)
- 77t Brad Johnson (Washington) to
- Albert Connell (10/22/00) 76t Peyton Manning (Indianapolis) to
- Marvin Harrison (9/25/00) Peyton Manning (Indianapolis) to 70
- Marcus Pollard (11/9/03)
- 68t Jeff Blake (Cincinnati) to Carl Pickens (9/10/95)
- Mark Brunell (Washington) to Santana Moss (10/1/06)

RUSHING

MOST RUSHING YARDS

- Steven Jackson, St. Louis (10/30/05) 25 attempts
- 176 Shawn Alexander, Seattle (10/7/01), 31 attempts
- Eddie George, Tennessee (10/16/00), 165 30 attempts

- 160 Anthony Thomas, Chicago (1/6/02), 33 attempts
- 158 Domanick Davis, Houston (12/26/04), 31 attempts
- 143 Eddie George, Houston (9/8/96), 17 attempts

MOST RUSHING ATTEMPTS

- Terry Allen, Washington (9/28/97), 122 yards
- 33 Anthony Thomas, Chicago (1/6/02), 160 yards
- 33 Larry Johnson, Kansas City (12/31/06), 138 yards
- 31 4 times, last Domanick Davis, Houston (12/26/04), 158 yards

MOST RUSHING TOUCHDOWNS

- Terrell Davis, Denver (10/25/98)
- Travis Henry, Buffalo (9/14/03)
- Larry Johnson, Kansas City (12/31/06)
- 2 14 times, last Willis McGahee, Buffalo (11/26/06)

LONGEST RUN FROM SCRIMMAGE

- 86t Joey Galloway, Seattle (11/12/95) 76 Eddie George, Houston (9/8/96)
- Corey Dillon, Cincinnati (11/29/98)

LONGEST TOUCHDOWN RUNS FROM **SCRIMMAGE**

- 86t Joey Galloway, Seattle (11/12/95)
- 45t Kordell Stewart, Pittsburgh (11/19/00)
- 44t Tiki Barber, N.Y. Giants (11/3/02)

RECEIVING

MOST RECEPTIONS

- 14 Tim Brown, Oakland (12/21/97)
- 14 David Boston, San Diego (10/5/03)
- 12 Wayne Chrebet, N.Y. Jets (10/13/96)

MOST RECEIVING YARDS

- 211 Albert Connell, Washington (10/22/00), 7 receptions
- 196 Yancey Thigpen, Pittsburgh (10/26/97), 11 receptions
- 193 Amani Toomer, N.Y. Giants (12/23/00), 8 receptions
- David Boston, San Diego (10/5/03), 181 14 receptions

MOST RECEIVING TOUCHDOWNS

- 3 Curtis Conway, Chicago (10/15/95)
- 3 Carl Pickens, Cincinnati (12/1/96)
- Irving Fryar, Philadelphia (10/12/97) 3 Albert Connell, Washington (10/22/00)
- Santana Moss. Washington (10/1/06)

LONGEST RECEPTIONS

- 83t Kevin Curtis (St. Louis) from Jamie Martin (10/30/05)
- 79t Reidel Anthony (Tampa Bay) from Trent Dilfer (11/15/98)
- 77t Albert Connell (Washington) from Brad Johnson (10/22/00)
- 76t Marvin Harrison (Indianapolis) from Peyton Manning (9/25/00)
- 70 Marcus Pollard (Indianapolis) from Pevton Manning (11/9/03)
- 68t Carl Pickens (Cincinnati) from

Jeff Blake (9/10/95) 68t

Santana Moss (Washington) from Mark Brunell (10/1/06)

TOTAL YARDS FROM SCRIMMAGE

- (rushing and receiving)
- 212 Terrell Davis, Denver (10/25/98),
- 136 rushing, 76 receiving 211 Albert Connell, Washington
- (10/22/00), 0 rushing, 211 receiving
- 207 Eddie George, Tenn. (10/16/00),
 - 165 rushing, 42 receiving
- 200 Joey Galloway, Seattle (11/12/95), 86 rushing, 114 receiving
- 200 Steven Jackson, St. Louis 10/30/05, 179 rushing, 21 receiving

COMBINED YARDS

- (rushing/receiving/returns) 269 Reidel Anthony, Tampa Bay (11/15/98),
- 0 rushing, 126 receiving, 143 returns
- 257 Eddie Drummond, Detroit (11/14/04), 0 rushing, 0 receiving, 257 returns
- 237 Joey Galloway, Seattle (11/12/95), 86 rushing, 114 receiving, 37 returns
- Adam Jones, Tennessee (11/20/05) 226 226 returns
- 216 Tim Dwight, Atlanta (11/7/99), 0 rushing, 47 receiving, 169 returns

PUNTING

MOST PUNTS

- 12 Chris Gardocki. Cleveland. (12/3/00),517 yards
- 10 Kyle Richardson, Baltimore (9/20/98), 491 yards

HIGHEST GROSS PUNTING AVERAGE (minimum 4 punts)

- 57.5 Craig Hentrich, Tenn. (11/4/01), 4 punts 53.2
- Mat McBriar, Dallas (9/10/06), 5 punts
- 52.7 Josh Miller, Pittsburgh (12/2/99), 6 punts

LONGEST PUNTS

- 80 Brian Moorman, Buff. (9/12/04), net 68
- 75 Josh Miller, Pittsburgh (12/2/99), net 55
- 75 Kyle Larson, Cincinnati (10/9/05) net 75
- 73 Craig Hentrich, Tenn. (11/5/06), net 73

MOST PUNTS INSIDE THE 20

- 5 Rich Camarillo, Hou. (9/3/95), 9 punts
- Josh Miller, Pitt. (11/18/01), 8 punts
- Chris Gardocki, Pitt. (9/18/06), 8 punts

PUNT RETURNS

MOST PUNT RETURNS

- Craig Yeast, Cincinnati (9/17/00) 6
- Steve Smith, Carolina (9/7/03)
- 6 Eddie Drummond, Detroit (11/14/04)
- 5 By 9 players

MOST PUNT RETURN YARDS

- 199 Eddie Drummond, Detroit (11/14/04), 6 returns
- 104 Roscoe Parrish, Buffalo (11/26/06), 2 returns
- 102 Steve Smith, Carolina (9/7/03), 6 returns



LONGEST PUNT RETURNS

- 83t Eddie Drummond, Detroit (11/14/04)
- Peter Warrick, Cincinnati (12/17/00)
- 82t Terrence Wilkins, Ind. (9/24/06)
- Roscoe Parrish, Buffalo (11/26/06)

HIGHEST PUNT RETURN AVERAGE (minimum 3 returns)

- 33.2 Eddie Drummond, Detroit (11/14/04), 6 for 199 yards
- 29.0 Peter Warrick, Cincinnati (12/17/00), 3 for 87 yards
- Terrence Wilkins, Ind. (9/24/06), 27.3 3 for 82 yards

MOST FAIR CATCHES

Seven times. last time. Dexter Wvnn. Houston (11/12/06)

KICKOFF RETURNS

MOST KICKOFF RETURNS

- MarTay Jenkins, Arizona (12/10/00), 193 yards
- Nate Jacquet, Minnesota (12/23/01). 155 yards
- 8 Justin Miller, New York Jets (10/8/06), 172 vards

MOST KICKOFF RETURN YARDS

- Glvn Milburn, Chicago (9/6/98). 5 returns
- 196 Adam Jones, Tennessee (11/20/05)
- 193 MarTay Jenkins, Arizona (12/10/00), 8 returns

MOST KICKOFF RETURN TOUCHDOWNS

- Aaron Bailey, Indianapolis (12/10/95), 95 yards
- 1 Glyn Milburn, Chicago (9/6/98), 88 yards
- 1 Jason Sehorn, N.Y. Giants (12/23/00), 38 yards (onside kick)

LONGEST KICKOFF RETURNS

- Aaron Bailey, Indianapolis (12/10/95)
- 88t Glyn Milburn, Chicago (9/6/98)
- 85 David Dunn, Cincinnati (11/23/97)
- 85 Adam Jones, Tennessee (11/20/05)

HIGHEST KICKOFF RETURN AVERAGE (minimum 3 returns)

- 43.3 Corey Harris, Baltimore (11/28/99), 3 for 130 yards
- 39.4 Glyn Milburn, Chicago (9/6/98), 5 for 197 yards
- 37.7 Will Blackwell, Pittsburgh (9/22/97), 4 for 151 vards

INTERCEPTIONS

MOST INTERCEPTIONS

- 3 Samari Rolle, Tennessee (12/26/99)
- 2 9 times, last Tyrone Poole, New England (12/14/03)

MOST INTERCEPTION RETURN YARDS

- 130 Dewayne Washington, Pitt. (11/22/98)
- 106 Anthony Parker, St. Louis (10/20/96)
- 97 Anthony Henry, Cleveland (12/16/01)

LONGEST INTERCEPTION RETURN

- 97t Anthony Henry, Cleveland (12/16/01) Anthony Parker, St. Louis (10/20/96) 92t
- 83t Adam Jones, Tennessee (12/17/06)

INTERCEPTIONS RETURNED FOR A TD

Dewayne Washington, Pitt. (11/22/98)

SACKS

MOST SACKS

3.0 11 times, last Montae Reagor, Indianapolis (9/18/05)

TACKLES

MOST TACKLES

- Keith Brooking, Atlanta (12/28/03)
- 14 4 times, last Lance Briggs, Chicago (12/12/04)

FUMBLES

MOST FORCED FUMBLES

- Tony Parrish, Chicago (9/6/98)
- John Randle, Minnesota (12/20/98)
- Jamie Sharper, Baltimore (9/10/00)
- 2 Al Wilson, Denver (10/2/05) Shantee Orr, Houston (12/24/05)

MOST FUMBLE RECOVERIES

- Bobby Houston, N.Y. Jets (9/17/95)
- Samari Rolle, Tennessee (9/23/01)
- Kimo von Oelhoffen, Pittsburgh (11/18/01)

SCORING

POINTS

- 19 Jeff Reed, Pittsburgh, (12/1/02), 6 FGs, 1 XP
- 18 9 times, last Larry Johnson, Kansas City (12/31/06), 3 TDs

TOUCHDOWNS

9 times, last Larry Johnson, K.C. 3 (12/31/06), 3 rush.

FIELD GOALS

- Jeff Reed, Pittsburgh, (12/1/02)
 - 5 Adam Vinatieri, N.E. (9/22/96) (OT)
- Matt Stover, Baltimore (10/8/00)

EXTRA POINTS

- 6 Todd Peterson, Seattle (11/12/95)
- 5 By 8 players

LONGEST FIELD GOALS

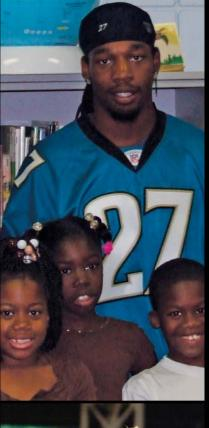
- *63 Jason Elam. Denver (10/25/98)
- 53 Al Del Greco, Houston (10/1/95)
- 53 Gary Anderson, Minn. (12/20/98) Tied NFL record

BLOCKED KICKS

MOST BLOCKED KICKS (FGs, PATs)

1 9 times, last Juran Bolden, Atlanta (12/28/03)









JAGUARS IN THE COMMUNITY

The Jacksonville Jaguars Community Relations Department works by creating and implementing a broad scope of community support. We are committed to being a contributing member of the Jacksonville community by executing a variety of programs and services that positively impact and enhance all facets of our community. Through teamwork and partnerships we will continue to empower the people to be successful.

Our players recognize the effect they have on the people who they come in contact with on a daily basis. While Tuesdays are generally the only day off for our players during the regular season, it doesn't stop most NFL players from using the day to go to work in their communities.

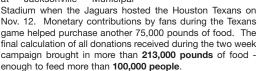
- Jaguars Family Food Drive
- HabiJax
- Hospital Visits
- Gatorade Junior Training
- Jaguars Readers
- Morgan Stanley Community Leader
- Prostate Cancer Awareness
- Operation Blessing
- Jaguars Rookie Club
- Shop with the Jaguars
- Taste of the NFL
- What Moves U Military Visits

FOOD DRIVE

Oct. 30, 2006 launched the Jaguars 12th Annual Food Drive. At the time, the food bank's supplies were at their lowest level in six years, and with the holidays approaching, the need was great. Winn-Dixie donated a 42,000-pound truckload of food to launch the drive.

First Coast area residents donated 96,600 pounds of canned goods at Winn-Dixie stores during the two-week period, as well as

Jacksonville Municipal



Since the team's inception in 1995, the Jaguars have organized an annual holiday food drive each fall in conjunction with the Lutheran Social Services Second Harvest



Food Bank.

Jaguars staff, players and coaches' wives along with players, cheerleaders and the team mascot volunteer to support this community-wide effort, which culminates with a food collection on game day.

GATORADE JUNIOR TRAINING CAMP

The Jacksonville Jaguars Gatorade Junior Jr. Training camp is a free, year-round, grass roots program, which is run by the Jaguars for elementary school kids between the ages of 6 and 12. Gatorade Junior Training Camp is a program which features educational benefits along with recreational benefits in a safe and fun environment while at the same time puts an emphasis on fun for the day instead of winning and testing skills.

HABIJAX

The Jaguars' annual HabiJax homebuilding blitz kicks-off each spring to offer a hand to those less fortunate. Led by Wayne and Delores Weaver, Jaguars staff, players and cheerleaders invest sweat and labor into making the dream of a future homeowner a reality.

HabiJax is the largest affiliate homebuilder within the Habitat for Humanity organization and continues to make progress through the tireless efforts of countless vol-



unteers and the Delores Barr Weaver Golf Tournament, which has sponsored 65 houses representing a cash contribution in excess of \$2.2 million since its inception in 1996.

Friends of HabiJax,

founded by Delores in 2001, the Weaver Family Foundation and the Jaguars together have sponsored 153 houses which represents a contribution in excess





of \$5.7 million. Delores says "HabiJax builds houses and families build homes." Each year, members of the Jaguars front office, The ROAR cheerleaders and players get together for a day of building.

Since 2001, the Jaguars have sponsored 15 houses for HabiJax. Of those fifteen houses, four have been worked on by the Jaguars staff, players and cheerleaders.

HOMETOWN HUDDLE

Each fall, the Jaguars partner with the United Way of Northeast Florida for a hands-on community service project called Hometown Huddle.

The eighth annual Hometown Huddle You Can...Succeed, Achieve and Accomplish Life Skills Workshop took place last fall where juniors and seniors from three area high schools received information and helpful tips on resume writing/job training as well as life and social skills. The aim was to instill in the minds of the students that no matter what obstacles are forthcoming, if they apply themselves everyday to doing their best and are true to themselves, they will discover that they have taken one step closer in meeting the goals and dreams they have established for themselves. Four Jaguars players, including Pro Bowl cornerback Rashean Mathis, helped reinforce this message.

HOSPITAL VISITS

Players make several visits to Wolfson Children's Hospital to meet with kids, sign autographs or to push the Wolfie Cart, a special cart that nurses take around to all the children's rooms containing items such as candy, soft drinks, books, balloons, and stuffed animals. You name it, this cart has it.



JAGUARS COACH OF THE WEEK

Since 1996, the Jaguars have recognized the hard work, dedication and selflessness of area high school coaches in Northeast Florida and in 2003 the Jaguars partnered with the Jacksonville Quarterback Club. Ten weekly winners are chosen during the high school season and each winner is awarded a plaque and \$1,000 for his school. During the final regular season home game, the Coach of the Year is announced at the 50-yard line in a pre-game ceremony. The coach of the year winner receives \$2,000.

JAGUARS/MORGAN STANLEY COMMUNITY LEADER

Jacksonville Jaguars running back Alvin Pearman was named the 2006 Jaguars/Morgan Stanley Community Leader of the Year. As a result, Children's Home Society/Buckner Division received a \$6,000 donation on behalf of Pearman from team sponsor

Morgan Stanley.



"When you get involved in organizations and give of your time, you don't think about the way the community will view you or honor you like today," said Pearman. "It truly is a blessing and I thank the Lord every day for what he is continuing to do in my life and continuing to do through me."

Since 2001, the Jaguars and Morgan Stanley have partnered for this annual award presented monthly during the odemonstrates exemplary community involvement. Previous

NFL season to the Jaguars player who demonstrates exemplary community involvement. Previous winners include: 2001 - SS Donovin Darius, 2002 - LB Wali Rainer, 2003 - LS Joe Zelenka, 2004 - WR Ernest Wilford and 2005 - CB Scott Starks.

JAGUARS READERS

This is a special reading program at local elementary schools supported by Jaguars front office staff since 1997. Staff volunteers commit to spend an hour each week at the school where students read some of their favorite books.







JAGUARS ROOKIE CLUB FOOTBALL CAMP

In June of 2003 the Jaguars established the "Rookie Club" for all incoming rookies to assist in the transition from college to the NFL. In 2005, this rookie club held a "Got Skills" football clinic sponsored by Winn Dixie for 200 youths in the Jacksonville area. This clinic was





held on the practice fields at Jacksonville Municipal Stadium and included instruction, gift bags, autographs and food.

MILITARY VISITS

Since the first of the year Jaquars players have made a number of visits to both local military bases. Mayport Naval Station and NAS JAX. While on these visits players were given the opportunity to tour a naval

vessel, eat lunch with the military personnel, and offer words of encouragement and appreciation to our local service men and women returning or preparing to

deploy overseas.



Last summer the Jaquars Rookie Class received special treatment on their tour of the USS Kennedy. "It takes special people to go out there and put their life on the line everyday like these people do," said second-year tight end Marcedes Lewis. "I appreciate it, and I know the rest of the rookies do too. Just coming out here and getting a chance to do this really opens our eyes." During their tour the players were shown all the amenities of the ship including meeting some of the ships crew. For some of the players this was their first time on ship.

OPERATION BLESSING



The 8th Annual Operation Blessing event took place at A. Philip Randolph Park, an open event for those living in the surrounding neighborhoods to come out and take part in this special day led by former safety Donovin Darius serving as spokesperson for the program. Helping out Jacksonville families one bag at a time, last season's event helped many families in need on the Eastside Jacksonville.

"The Jaguars franchise is dedicated to positively impacting the Jacksonville community with the message of care. Each year, the Jaquars have an opportunity to demonstrate their support in the community through their Thanksgiving Food Distribution program



in partnership with Wachovia Bank, Winn-Dixie and Operation Blessing," Pam Erickson, vice president of procurement and corporate relations.

Each November Jaguars players, led by SS Donovin Darius and over 250 Wachovia & Winn-Dixie Store volunteers, off-load truckloads of groceries and distribute non-perishable food items donated by growers, food processors and manufacturers that support Operation Blessing International. Since it's

inception over 21,000 families have been served.



POP WARNER JUNIOR JAGUARS BOWL

Since 1996, the Jaquars have sponsored the Pop Warner Junior Jaquars Bowl at Alltel Stadium in cooperation with the Greater Jacksonville Pop Warner Association. Thousands of players, cheerleaders and families have enjoyed the fun and spirit of this bowl game format. Participants (8-14 years old) must sign a pledge card with their parents and make a commitment not to use tobacco, alcohol or illegal drugs in order to be involved. The Jaguars have awarded approximately 1,200 tickets to Jaguars home games each fall to Pop Warner youth and coaches as part of the program. The Junior Jaguars Bowl is a three-day event which includes a host party Friday night at the Pepsi Plaza, games played at seven area sites on Saturday and a chance to attend a Jaquars regular season game on Sunday. More than 90 teams participate each year from states as far away as Indiana, Pennsylvania and North Carolina.

PRACTICE LIKE THE PROS

In 2004 the Jaguars introduced a program called "Practice Like the Pros" which gave six NFL Flag and six Pop Warner teams a chance to practice on the Jaguars' practice fields during training camp. Teams held practices prior to the Jaquars night practices and were invited to stay and



watch practice from a covered area and receive autographs from Jaguars players following practice. Last season 16 teams participated in the program.

PROSTATE CANCER AWARENESS

This past season, Baptist Cancer Institute held two free Prostate Screenings where Jaguars defensive end Reggie Hayward attended the second screening to lend his support and encourage men, especially those living in Northeast Florida, to get checked for prostate cancer.



Hayward, although out for a majority of the season due to a season ending injury, wanted to make sure he stuck with his commitment to attend and help raise awareness about this disease. "I hope that by joining in this awareness and prevention campaign, we will help save lives," says Hayward. "There's a greater possibility of beating and avoiding the advancement of this type of cancer in men if they would get checked...it's all about early detection!"

Offensive tackle Maurice Williams joined Hayward by serving as spokesperson for the second consecutive year. Williams attended the first of the two screenings to continue to help raise awareness about prostate cancer.

SHOP WITH THE JAGUARS

The Jacksonville Jaguars and DICK'S Sporting Goods teamed up for the second consecutive year to host a holiday shopping spree for inner city kids living in Jacksonville and Alachua County, Florida. This program is designed to bring holiday joy to children from various community agencies in Jacksonville.



TASTE OF THE NFL

The 4th Annual Jacksonville Jaguars Taste of the NFL was triumphant in bringing in over \$92,000 to benefit the LSS Second Harvest Food Bank.


Branching out from the national event held every year at the Super Bowl, Jacksonville is one of several NFL cities which have launched a local Taste of the NFL dinner to help raise awareness in the fight against hunger. Since our inception in 2003, over \$365,000 has been raised for LSS Second Harvest Food Bank.

WHAT MOVES U

To address the continuing decline of physical education programs in many of America's schools and diminishing amount of exercise among today's children, the Jaguars in partnership with the Jaguars Foundation, the American Heart Association Jacksonville chapter and Baptist Health will officially launch a pilot What Moves U program for 6th grade classes in select middle schools starting in the 2007-08 school year.

This awareness program includes a unique curriculum supplement designed to incorporate physical activity in classroom lessons and encourage physical activity to an increasingly inactive generation of children. This program will be seen in many schools including private and after school programs in the surrounding five counties: Duval, Baker, St. Johns, Nassau & Clay.

Jaguars running back Alvin Pearman is serving as team spokesman for this program and is committed, determined and ready to get kids excited about staying physically active through various outdoor activities.



"There's no better time than now for the NFL to put an emphasis on the importance of physical activity," said Pearman. "Once kids get active it's easier for them to stay active, that's one of the main points of this program. It is to give kids a head start and encourage them that getting active is not only important but it's fun!"

For information contact the Jaguars Community Relations Department at 904.633.2265 or log onto www.jaguars.com

RADIO BROADCASTERS

Brian Sexton and former Jaguars defensive end Jeff Lageman are in their fifth season together calling all Jaguars games on WOKV AM & FM (690, 106.5). Sexton, 38, called every game in the Jaguars' first 12 seasons and is one of just a handful of observers who have witnessed every Jaguars game played. Sexton anchors the Jaguars Radio Network's coverage on game day and is also the host of 'The Jack Del Rio Show' on Tuesdays and 'Jaguars This

Week' on Wednesdays on WOKV. He also hosts 'The Jack Del Rio Show' and 'The Coggin Pregame Show' on Sunday mornings prior to kickoff on WTEV-TV, CBS 47.

Lageman, 40, played for the Jaguars from 1995 to '98 and was the team's first captain. He started 37 of 40 games played in the Jaguars' first four seasons, making 175 tackles and 12.5 sacks. In 10 NFL seasons, including his first six with the New



In the Jaguars radio booth: Jeff Lageman and Brian Sexton

York Jets, Lageman started 118 of 122 games played. He was a first-round draft choice of the Jets in 1989, the 14th player selected overall. After his retirement he joined the Jaguars' preseason TV booth as color analyst for the 1999 to 2002 preseasons. He is a co-host of the "Jaguars This Week" radio show along with Sexton and Vic Ketchman on Wednesday nights on WOKV. He also serves as co-host of "THE Jaguars Show" on WTEV.

PRESEASON TELEVISION

Three of the Jaguars' preseason games in 2007 will be telecast locally in Jacksonville on WTEV-TV, CBS 47, with the game against Green Bay on Thursday, August 23 nationally broadcast on FOX. NFL Network broadcaster Paul Burmeister calls the play-by-play for the first time and former Jaguars Pro Bowl tackle Tony Boselli returns for his second tour as the team's preseason color analyst.

Boselli was the first draft pick of the Jaguars and played in 91 games in his six seasons in Jacksonville. He made five consecutive Pro Bowl starts and is the only former Jaguar to be inducted into the team's 'Pride of the Jaguars.'

Burmeister serves as one of the NFL



PLAY-BY-PLAY



COLOR ANALYST

Network's personalities as host of Playbook and Inside Training Camp. He has previously called NFL Europe League games and co-anchored draft coverage for the NFI Network.

JAGUARS RADIO NETWORK

The Jaguars' flagship stations are WOKV AM & FM (690, 106.5). The Jaguars Radio Network extends to 11 affiliates in Florida and Georgia.

WOKV-AM & FM Jacksonville, covers the Jacksonville market

WFOY-AM 1240 St. Augustine, covers the St. Augustine area

WELE-AM 1380 Ormond Beach, covers Daytona Beach

WHFX-FM 107.7 Brunswick, Ga., covers the southeast portion of Georgia

WHOO-AM 1080 Orlando, covers central Florida

WIFO-FM 105.5 Jesup, Ga., covers east coast of Georgia

WIYD-AM 1260 Palatka, covers between St. Augustine and Gainesville

WIXC-AM 1060 Melbourne, covers between Titusville and Fort Pierce WNFB-FM 94.3

Lake City, covers north Florida from Georgia to Gainesville WPSL-AM 1590 Port St. Lucie, covers east coast from Fort Pierce to Stuart

WRUF-AM 850 Gainesville, cover Gainesville to Ocala

WBMQ-AM 630 Savannah, Ga., covers Savannah and Hilton Head, SC

BROADCAST LINEUP

DAY	SHOW	TIME	STATION
Mon.	Jaguars Reporters	6:00 p.m.	WOKV AM 690
	THE Jaguars Show	7:00 p.m.	WTEV-TV, Ch. 47
Tues.	The Jack Del Rio Show	6:00 p.m.	WOKV AM 690
Wed.	Jaguars This Week	6:00 p.m.	WOKV AM 690
Sun.	Jaguars Tailgate Show	3 hours before kickoff	WOKV/WJGL FM 96.9
	Suddath Pregame Show	1 hour before kickoff	WOKV/WJGL FM 96.9
	The Jack Del Rio Show		
	Presented By Wachovia	11:00 a.m.	WTEV-TV, Ch. 47
	Coggin Pregame Show	11:30 a.m.	WTEV-TV, Ch. 47
	Winn-Dixie Postgame Show	Immediately after game	WOKV/WJGL FM 96.9
	Bank of America		
	Scoreboard Show	Follows postgame show	WOKV/WJGL FM 96.9
MonFri.	The Jaguars Report	Morning Drive	Throughout the Jaguars Radio Network

JAXSON DE VILLE MASCOT

NFL Experience: 12th year **Height:** 8.5 paws (about 7 feet)

Weight: 403

Birthdate: Not sure, but he celebrates each day as if it's his birthday. His birthplace is Jacksonville (where else would a cat have teal

spots?)

How Acquired: Was a stray cat found during the building of Jacksonville Municipal Stadium.

First Appearance: August 18, 1996, Jaguars vs. 49ers preseason game

College: Denied admission due to size, but got his MBA from an on-line college, which he uses quite often when he wants to sound important.

SEASON: Has never seen action in an NFL-sanctioned game ... Has played in several halftime games against some very tough Pop Warner teams (9- and 10-year olds) and has done quite well ... Head coach Jack Del Rio said he was "very impressed" with Jaxson during spring mini-camps ... Currently lobbying the league for bigger helmets so he can play this year ... Until then, will remain a starter at his All-Pro position, "Left Outt". Loook for Jaxson to lay some kids out again this year in his annual Mascot vs. Pop Warner game at a halftime near you.

STATS: Completed his 11th straight season as "The Self-Proclaimed Best Mascot in Sports" ... Best statistics include most pizzas consumed in one game (56) and highest rappel off a score-board (175 feet) ... First mascot ever to go overseas to visit our troops ... Has never been tackled, sacked, intercepted or blocked — mostly because he never plays (but that's beside the point) ... Most loved and hated mascot in the NFL ... Has hugged and kissed more than 250,000 people during his 4,500-plus appearances over the last eleven years ... Speaking of appearances ...

OFFSEASON: Jaxson de Ville does not have an "offseason," as he does appearances year-round at any event where a 403-pound cat is needed ... so give him a call and find out why every-one loves Jaxson!

For appearances call: (904) 633-6544



JACKSONVILLE MUNICIPAL STADIUM



On August 18, 1995, when the Jacksonville Jaguars played their first home preseason game in their new stadium, it marked the first time in sports history that an expansion team had played its first home game in its inaugural season in a new stadium or arena. Not only that, but it was built faster than any major-league stadium had ever been built in North America.

In the short period of 19 1/2 months, the old Gator Bowl was demolished and a new stadium arose on the shores of the St. Johns River. And, very quickly, it was called the best stadium in the country. Just before the Jaguars kicked off their first regular-season game on September 3, 1995, NBC broadcaster Don Criqui said, "There isn't a better football facility in America." In its 10th year of operation, the stadium was the host site of Super Bowl XXXIX, the biggest single-day sporting event in the world.

Jacksonville Municipal Stadium underwent a \$63 million renovation in preparation for Super Bowl XXXIX. Among the additions were the MPS Group Terrace Suite, a 25,000-square-foot sports bar called the Bud Zone, a 20,000-square-foot Sky Bar, 20 new escalators and four new elevators. A new secure perimeter fence was also installed around the stadium, along with two new

state of the art scoreboards and renovations to the clubs and suites.

The practice fields that were used from 1995 through 2003 were converted into a 400,000-square-foot entertainment zone adjacent to the stadium, known as the Pepsi Plaza. For Jaguars game days, this area includes tailgate cabanas for pregame hospitality, an interactive game area, and a stage for pregame and postgame entertainment.

Jacksonville Municipal Stadium signature features include the two Crown Royal Touchdown Clubs, which are located on the East and West sides of the stadium. The Crown Royal Touchdown Clubs and all 11,200 club seats are located at midfield, rather than being spread out horizontally through the stadium. Each Club provides more than 70,000 square feet of air-conditioned comfort with a variety of food and beverage selections. In all, 75 percent of the seats in Jacksonville Municipal Stadium are located on the sides, with just 25 percent behind the end zones.

Jacksonville Municipal Stadium seats 67,164, but additional temporary seats can be added behind the South End Zone — expanding the capacity to well over 82,000 — for the annual Florida-Georgia game and Super Bowl XXXIX.

THE ROAR



The ROAR of the Jaguars was formed in 1995 and has been an integral part of the Jaguars' entertainment package during all home games. Under the direction of manager Christy Stechman Zynda, these professional cheerleaders captivate Jaguars fans with their explosive, high-energy routines. When not on the playing field, members of The ROAR serve as goodwill ambassadors for the Jaguars by participating in various corporate, community and charitable events throughout Florida and around the world.

NAME	AGE	OCCUPATION	HOMETOWN	EXP
Allison	23	Copywriter and website designer	Warsaw, Ind.	1
Amanda H.	23	Product data specialist at financial firm	Jacksonville	1
Amanda M.	28	Mother and interior design student	Jacksonville	6
Courtney	21	Student – communications major	Jacksonville	4
Danielle	23	Labor and delivery nurse	Deltona, Fla.	4
Devin	18	Student	Jacksonville	1
Emily C.	19	Student – nursing major	Savannah, Ga.	1
Emily D.	21	Student - communications major	Jacksonville	2
Erin	19	Student - court reporting	Jacksonville	2
Jade	24	Dental solutions specialist	Palatka, Fla.	1
Jennifer	37	Aviation proposal coordinator	Jacksonville	3
Joshlyn	20	Student – nursing major	Jacksonville	1
Joyletta	27	Mother and registered nurse	Opelika, Ala.	6
Katie	22	Student – event management major	Bradenton, Fla.	1
Keana	22	Student – biology major (pre-dentistry)	Pensacola, Fla.	1
Kelli	18	Student	Groveport, Ohio	1
Kelsey	19	Student – dietetics major	Jacksonville Beach	2
Kena	22	Student – biology major (pre-dentistry)	Pensacola, Fla.	1
Kristen	24	Teacher and behavior analyst	Columbia, S.C.	3
Kristina	22	Student – business administration major	Jacksonville	2
Laurie	22	Student – health administration major	Richmond, Va.	3
Liana	29	Attorney	Jacksonville	4
Mandy	23	Graduate student – nuclear medicine major	Jacksonville	2
Michelle	26	Stock market investor/partner in health business	Tallahassee, Fla.	2
Missy	24	High school teacher	Jacksonville	5
Monica	18	Student	Jacksonville	1
Nicole	27	Mother of two children	Jacksonville	1
Phillipa	37	Mother/manager of assistant directors of nursing	Nassau, Bahamas	11
Rachel	22	Student – elementary education major	Cooper City, Fla.	1
Sunny	27	Graduate student in dietetics and nutrition	Asheville, N.C.	4
Tiffany	26	Kindergarten teacher	Agana, Guam	7
Tisha	34	Manager and rebate analyst	Tacoma, Wash.	7





2007 NFL SCHEDULE

R	ES	Е		s	N
			Α		

(All times Eastern) HALL OF FAME WEEK

Sunday, Aug. 5 Pittsburgh vs. New Orleans (Canton, Ohio)8:00

WEEK ONE Thursday, Aug. 9

Indianapolis at Dallas	8:00
Cincinnati at Detroit	7:30
Friday, Aug. 10	
Buffalo at New Orleans	8:00
Atlanta at New York Jets	7:00
New England at Tampa Bay	7:30
St. Louis at Minnesota	8:00
Saturday, Aug. 11	
Washington at Tennessee	8:00
Green Bay at Pittsburgh	7:30
Jacksonville at Miami	7:30
Kansas City at Cleveland	7:30
Carolina at New York Giants	8:00
Chicago at Houston	8:00
Arizona at Oakland	10:00
Sunday, Aug. 12	
Seattle at San Diego	8:00
_ Monday, Aug. 13	
Denver at San Francisco	8:00
Philadelphia at Baltimore	7:00
WEEK TWO	
Thursday, Aug. 16	
Miami at Kansas City	8:00
Friday, Aug. 17	
Minnesota at New York Jets	8:00
Atlanta at Buffalo	7:00
Carolina at Philadelphia	7:00
Tennessee at New England	8:00
Saturday, Aug. 18	
San Diego at St. Louis	8:00
Houston at Arizona	4:00
Detroit at Cleveland	7:00
New Orleans at Cincinnati	7:30

WEEK THREE

Monday, Aug. 20

Tampa Bay at Jacksonville Denver at Dallas

Pittsburgh at Washington

Seattle at Green Bay Oakland at San Francisco

Chicago at Indianapolis

Cincinnati at Atlanta

Sunday, Aug. 19 New York Giants at Baltimore

WEEK IIIIEE	
Thursday, Aug. 23	
Jacksonville at Green Bay	8:00
New Orleans at Kansas City	8:30
Friday, Aug. 24	
New England at Carolina	8:00
Tennessee at Buffalo	7:00
St. Louis at Oakland	10:00
Saturday, Aug. 25	
Detroit at Indianapolis	7:00
Tampa Bay at Miami	7:30
Baltimore at Washington	8:00
Dallas at Houston	8:00
New York Jets at New York Giants	8:00
San Francisco at Chicago	8:00
Minnesota at Seattle	9:00
Cleveland at Denver	9:00
San Diego at Arizona	10:00
Sunday, Aug. 26	
Philadelphia at Plttsburgh	8:00

Monday, Aug. 27

WEEK FOUR Thursday, Aug. 30

Buffalo at Detroit	7:00
New York Giants at New England	7:30
New York Jets at Philadelphia	7:30
Washington at Jacksonville	7:30
Cleveland at Chicago	8:00
Dallas at Minnesota	8:00
Green Bay at Tennessee	8:00
Houston at Tampa Bay	8:00
Kansas City at St. Louis	8:00
Miami at New Orleans	8:00
Pittsburgh at Carolina	8:00
Arizona at Denver	9:00
Oakland at Seattle	10:00
San Francisco at San Diego	10:00
Friday, Aug. 31	
Baltimore at Atlanta	7:30
Indianapolis at Cincinnati	7:30

REGULAR SEASON

WEEK ONE Thursday, Sept. 6

0.20

1.00

Now Orleans at Indianar

New Orleans at Indianapolis	8:30
Sunday, Sept. 9	
Denver at Buffalo	1:00
Pittsburgh at Cleveland	1:00
Philadelphia at Green Bay	1:00
Kansas City at Houston	1:00
Tennessee at Jacksonville	1:00
Atlanta at Minnesota	1:00
New England at New York Jets	1:00
Carolina at St. Louis	1:00
Miami at Washington	1:00
Detroit at Oakland	4:15
Chicago at San Diego	4:15
Tampa Bay at Seattle	4:15
New York Giants at Dallas	8:15
Monday, Sept. 10	
Baltimore at Cincinnati	7:00
Arizona at San Francisco	10:15

WEEK TWO	
Sunday, Sept. 16	
Houston at Carolina	1:00
Cincinnati at Cleveland	1:00
Atlanta at Jacksonville	1:00
Green Bay at New York Giants	1:00
Buffalo at Pittsburgh	1:00
San Francisco at St. Louis	1:00
New Orleans at Tampa Bay	1:00
Indianapolis at Tennessee	1:00
Seattle at Arizona	4:05
Minnesota at Detroit	4:05
Dallas at Miami	4:05
New York Jets at Baltimore	4:15
Kansas City at Chicago	4:15
Oakland at Denver	4:15
San Diego at New England	8:15
Monday, Sept. 17	
Washington at Philadelphia	8:30

WEEK THREE Sunday, Sept. 23

Arizona at Baltimore

San Diego at Gre	en Bay	1:00
Indianapolis at Ho	ouston	1:00
Minnesota at Kan	ısas City	1:00
Buffalo at New Er	ngland	1:00
Miami at New Yo	rk Jets	1:00
Detroit at Philade	lphia	1:00
San Francisco at		1:00
St. Louis at Tamp		1:00
Jacksonville at D	enver	4:05

8:00

7:30 8:00

8:00

8:00 10:00

8:00

8:00

Cleveland at Oakland	4:05	New York Jets at Cincinnati	4:05	
Cincinnati at Seattle	4:05	Kansas City at Oakland	4:05	
Carolina at Atlanta	4:15	Chicago at Philadelphia	4:15	
New York Giants at Washington	4:15	St. Louis at Seattle	4:15	
Dallas at Chicago	8:15	Pittsburgh at Denver	8:15	
Monday, Sept. 24		Monday, Oct. 22		
Tennessee at New Orleans	8:30	Indianapolis at Jacksonville	8:30	
Tomicooco at Hote Orioano	0.00		0.00	
WEEK FOUR		WEEK EIGHT		
(Open dates: Jacksonville, New Orleans,		(Open dates: Arizona, Atlanta, Baltimore,	Dallas.	
Tennessee, Washington)		Kansas City, Seattle)	24	
Sunday, Sept. 30		Sunday, Oct. 28		
Houston at Atlanta	1:00	Indianapolis at Carolina	1:00	
New York Jets at Buffalo	1:00	Detroit at Chicago	1:00	
Baltimore at Cleveland	1:00	Pittsburgh at Cincinnati	1:00	
St. Louis at Dallas	1:00	New York Giants at Miami (London)	1:00	
Chicago at Detroit	1:00	Philadelphia at Minnesota	1:00	
Oakland at Miami	1:00	Cleveland at St.Louis	1:00	
Green Bay at Minnesota	1:00	Oaklandat Tennessee	1:00	
Tampa Bay at Carolina	4:05	Buffalo at New York Jets	4:05	
Seattle at San Francisco	4:05	Houston at San Diego	4:05	
Pittsburgh at Arizona	4:15	Jacksonville at Tampa Bay	4:05	
Denver at Indianapolis	4:15	Washington at New England	4:15	
Kansas City at San Diego	4:15	New Orleans Saints at San Francisco	4:15	
Philadelphia at New York Giants	8:15	Monday, Oct. 29	0.00	
Monday, Oct. 1	8:30	Green Bay at Denver	8:30	
New England at Cincinnati	0.30	VA/EEN BIIDIE		
WEEK FIVE		WEEK NINE		
(Open dates: Cincinnati, Minnesota, Oak	land	(Open dates: Chicago, Miami, New York Gi	ants, St.	
Philadelphia)	iaiiu,	Louis)		
Sunday, Oct. 7		Sunday, Nov. 4	1.00	
Miami at Houston	1:00	San Francisco at Atlanta Cincinnati at Buffalo	1:00 1:00	
Jacksonville at Kansas City	1:00	Denver at Detroit	1:00	
Cleveland at New England	1:00	Green Bay at Kansas City	1:00	
Carolina at New Orleans	1:00	San Diego at Minnesota	1:00	
New York Jets at New York Giants	1:00	Jacksonville at New Orleans	1:00	
Seattle at Pittsburgh	1:00	Washington at New York Jets	1:00	
Arizona at St. Louis	1:00	Arizona at Tampa Bay	1:00	
Atlanta at Tennessee	1:00	Carolina at Tennessee	1:00	
Detroit at Washington	1:00	Seattle at Cleveland	4:05	
Tampa Bay at Indianapolis	4:05	New England at Indianapolis	4:15	
San Diego at Denver	4:15	Houston at Oakland	4:15	
Baltimore at San Francisco	4:15	Dallas at Philadelphia	8:15	
Chicago at Green Bay	8:15	Monday, Nov. 5		
Monday, Oct. 8 Dallas at Buffalo	0.20	Baltimore at Pittsburgh	8:30	
Dallas at Bullaio	8:30	MEEK 40		
WEEK SIX		WEEK 10		
(Open dates: Buffalo, Denver, Detroit, Indi	(Open dates: Houston, New England, New Yo	ork Jets,		
Bii I I O E : I				
Sunday, Oct. 14		Sunday, Nov. 11	1.00	
St. Louis at Baltimore	1:00	Atlanta at Carolina Minnesota at Green Bay	1:00 1:00	
Minnesota at Chicago	1:00	Denver at Kansas City	1:00	
Miami at Cleveland	1:00	Buffalo at Miami	1:00	
Washington at Green Bay	1:00	St. Louis at New Orleans	1:00	
Houston at Jacksonville	1:00	Cleveland at Pittsburgh	1:00	
Cincinnati at Kansas City	1:00	Jacksonville at Tennessee	1:00	
Philadelphia at New York Jets	1:00	Philadelphia at Washington	1:00	
Tennessee at Tampa Bay	1:00	Cincinnati at Baltimore	4:05	
Carolina at Arizona	4:05	Detroit at Arizona	4:15	
New England at Dallas	4:15	Dallas at New York Giants	4:15	
Oakland at San Diego	4:15	Chicago at Oakland	4:15	
New Orleans at Seattle	8:15	Indianapolis at San Diego	8:15	
Monday, Oct. 15		Monday, Nov. 12		
New York Giants at Atlanta	8:30	San Francisco at Seattle	8:30	
WEEK SEVEN		VA/EEI/ 44		
(Open dates: Carolina, Cleveland, Green	Bay San	WEEK 11		
Diego)	-,, 50	Sunday, Nov. 18	1:00	
Sunday, Oct. 21		Tampa Bay at Atlanta Cleveland at Baltimore	1:00	
Baltimore at Buffalo	1:00	New England at Buffalo	1:00	
Minnesota at Dallas	1:00	Arizona at Cincinnati	1:00	
Tampa Bay at Detroit	1:00	Washington at Dallas	1:00	
Tennessee at Houston	1:00	Carolina at Green Bay	1:00	
New England at Miami	1:00	New Orleans at Houston	1:00	
San Francisco at New York Giants	1:00	Kansas City at Indianapolis	1:00	
Atlanta at New Orleans	1:00	San Diego at Jacksonville	1:00	
Arizona at Washington	1:00			



Tennessee at Kansas City Baltimore at Miami New York Jets at New England Arizona at New Orleans Jacksonville at Pittsburgh Green Bay at St. Louis Atlanta at Tampa Bay Indianapolis atOakland Philadelphia at Dallas Detroit at San Diego Washington at New York Giants	1:00 1:00 1:00 1:00 1:00 1:00 1:00 4:05 4:15 4:15
Monday, Dec. 17 Chicago at Minnesota	8:30
WEEK 16	0.00
Thursday, Dec. 20	
Pittsburgh at St. Louis	8:15
Saturday, Dec. 22	
Dallas at Carolina	8:15
Sunday, Dec. 23 New York Giants at Buffalo	1:00
Green Bay at Chicago	1:00
Cleveland at Cincinnati	1:00
Kansas City at Detroit	1:00
Houston at Indianapolis	1:00
Oakland at Jacksonville	1:00
Washington at Minnesota	1:00
Miami at New England	1:00
Philadelphia at New Orleans	1:00
Atlanta at Arizona	4:05
Baltimore at Seattle	4:15
New York Jets at Tennessee	4:15
Tampa Bay at San Francisco	8:15
Monday, Dec. 24	
Denver at San Diego	8:00
WEEK 17	
Saturday, Dec. 29	
New England at New York Giants	8:15
Sunday, Dec. 30	00
Seattle at Atlanta	1:00
Pittsburgh at Baltimore	1:00
New Orleans at Chicago	1:00
San Francisco at Cleveland	1:00
Detroit a Green Bay	1:00
Jacksonville at Houston	1:00
Tennessee at Indianapolis	1:00
Cincinnati at Miami	1:00
Buffalo at Philadelphia	1:00
Carolina at Tampa Bay	1:00
Dallas at Washington	1:00
St. Louis at Arizona	4:15
Minnesota at Denver	4:15
San Diego at Oakland	4:15
Kansas City at New York Jets	8:15

1:00

Buffalo at Cleveland

POSTSEASON

Saturday, January 5
AFC and NFC Wild-Card Games
Sunday, January 6
AFC and NFC Wild-Card Games
Saturday, January 12
AFC and NFC Divisional Playoffs
Sunday, January 13
AFC and NFC Divisional Playoffs
Sunday, January 20
AFC and NFC Championship Games
Sunday, February 3
Super Bowl XLII at University of Phoenix
Stadium, Glendale, AZ
Sunday, February 10
Pro Bowl at Honolulu, Hawaii

MEDIA INFORMATION

CREDENTIALS: Credential requests are honored only for working media on specific assignment for a recognized news organization or sports publication. Credentials are not issued to freelance writers or photographers unless requested by a recognized news organization or sports publication. Independent web sites cannot be credentialed. All credential requests must be submitted in writing on company letterhead to Dan Edwards, Vice President of Communications and Media, Jacksonville Jaguars, One Stadium Place, Jacksonville, FL 32202, or by fax to (904) 633-6055. Requests must be received at least one week prior to a home game.

PARKING: Parking in lots surrounding the stadium is limited. Every effort will be made to accommodate requests for parking passes, but parking cannot be provided for all credentialed media. The appropriate parking pass will be required for access to all stadium parking lots on game days. Television trucks which provide satellite, uplink or microwave functions will be parked in the TV truck compound near Gate 1, and a parking pass is required.

MEDIA ENTRANCE, CREDENTIAL WILL CALL: The media entrance at the stadium is Gate 1, at the southwest corner of the stadium. The appropriate game credential must be presented at the media entrance for admission to the stadium. Game credentials not picked up in advance will be available on game day at the media will-call window at Gate 1. The Media Will Call window will open three hours prior to kickoff. Parking passes will not be left at the Will Call window.

PHOTOGRAPHERS: Sideline access for NFL games is limited to photographers on assignment for a recognized news organization or sports publication. No one except network television personnel and authorized game personnel will be admitted to the field without a camera. All field photographers must remain outside the bench areas and outside the yellow border surrounding the playing field. The photographers check-in location is near the media entrance in the service hallway.

POSTGAME INTERVIEWS AND LOCKERROOM ACCESS: Members of the media needing to conduct postgame interviews will be given access to the Jaguars' interview room after each game, as well as the home and visiting lockerrooms. Jaguars head coach Jack Del Rio conducts his postgame news conference in the team meeting room. The visiting head coach will be available in a room off the visitors lockerroom.

DURING THE WEEK

MEDIA WORKROOM: The media workroom in the stadium is located just inside the media entrance. This room is available to working media during business hours throughout the week. High speed internet access, phones, Jaguars updates and NFL news releases, and other information is available.

PLAYER INTERVIEWS: The Jaguars lockerroom is open to accredited media for specific interview periods during the week. Players are available on Mondays, Wednesdays, Thursdays and Fridays. All interviews should be arranged through the Jaguars communications department. Interviews may be conducted in person or by phone, but please call in advance to schedule.

MEDIA WEBSITE: The Jaguars' media website can be accessed on the worldwide web at: www.jaguars.com/pr and on the NFL's Web Site at: www.nfl.com. Daily updates, transcripts, injury reports and other news is posted as well.

HOW TO REACH THE JAGUARS' COMMUNICATIONS STAFF

RYAN ROBINSON — Phone: (904) 633-6598; E-mail: robinsonr@jaguars.nfl.com HUNTER ROBINSON — Phone: (904) 633-6581; E-mail: robinsonh@jaguars.nfl.com ALISA ABBOTT — Phone: (904) 633-6590; E-mail: abbotta@jaguars.nfl.com DAN EDWARDS — Phone: (904) 633-6202: E-mail: edwardsd@jaguars.nfl.com





