JACKSONVILLE JAGUARS
2005 MEDIA GUIDE









Improving lives for 50 years.

Over the past five decades, Baptist Health has been here to improve people's lives at every stage—from the beginning of life through the senior years. Today, our circle of care includes five, full-service hospitals, including the new Baptist Medical Center South and Wolfson Children's Hospital. In 2005, we celebrate

our 50th anniversary and the opening of our new, riverfront Heart Hospital at Baptist Downtown. To learn more, visit us at e-baptisthealth.com.







2005 SCHEDULE

The official website of the NFL's Jacksonville Jaguars.

Schedule | Roster | Depth Chart | Tickets | FanShop

Team
Gameday
News
Tickets
Multimedia
History
Cheerleaders
Fanzone
Fan Services
Community
Foundation
Broadcasting
Alltel Stadium
Fan Shop
Contests/Promotions
Message Board



FORTICKETS CALL 904.633.2000 **OR LOG ON TO JAGUARS.COM**

TODAY!

Home > Gameday > 2005 Schedule

2005 PRESEASON SCHEDULE


Aug. 13		MIAMI DOLPHINS	7:30	WTEV
Aug. 20		at Tampa Bay Buccaneers	7:30	WTEV
Aug. 25	F	ATLANTA FALCONS	8:00	ESPN
Sept. 1	7	at Dallas Cowbovs	8:00	WTEV

2005 REGULAR SEASON SCHEDULE

Sept. 11 (SEATTLE SEAHAWKS	1:00	FOX
Sept. 18 🔱	at Indianapolis Colts	1:00	CBS
Sept. 25 🐷	at New York Jets	1:00	CBS
Oct. 2	DENVER BRONCOS	1:00	CBS
Oct. 9	CINCINNATI BENGALS	8:30	ESPN
Oct. 16	at Pittsburgh Steelers	1:00	CBS
Oct. 23	BYE		
Oct. 30 🗽	at St. Louis Rams	1:00	CBS
Nov. 6	HOUSTON TEXANS	1:00	CBS
Nov. 13	BALTIMORE RAVENS	1:00	CBS
Nov. 20	at Tennessee Titans	1:00	CBS
Nov. 27	at Arizona Cardinals	4:05	CBS
Dec. 4	at Cleveland Browns	1:00	CBS
Dec. 11 🔱	INDIANAPOLIS COLTS	1:00	CBS
Dec. 18 🕞	SAN FRANCISCO 49ERS	1:00	FOX
Dec. 24	at Houston Texans	1:00	CBS
Jan. 1	TENNESSEE TITANS	4:05	CBS

JACKSONVILLE JAGUARS, LTD.

One Alltel Stadium Place, Jacksonville, Florida 32202 • (904) 633-6000 • (904) 633-2000 (Tickets) • (904) 633-6050 (Fax) Official Website: www.jaguars.com



THE 2005 JACKSONVILLE JAGUARS MEDIA GUIDE

The 2005 Jacksonville Jaguars Media Guide was written by Hunter Robinson, Coordinator of Communications

Editorial assistance by Dan Edwards, Vice President of Communications and Media; and Alisa Abbott, Executive Assistant to VP, Communications and Media

Design by Dalton Agency

Printed by Hartley Press, Jacksonville, Fla.

Copyright © 2005 Jacksonville Jaguars Ltd.



TABLE OF CONTENTS

Jaguars All-Time Scorers
Jaguars Special Teams Scores
Nine Consecutive 100-Yard Games 176 Rushing TDs Allowed from 2003-04 138 Second in Receiving Yards (1996-04) 150 Second in Receptions (1996-04)
Seven Consecutive 1,000-Yard Seasons .153 Smith in Elite Company
Top Home/Road Attendances
NFL Schedule (2005 Weekly) .365 Partners .10 Playoff Game Summaries (1996-99) .313 Preseason Television .361 Pro Bowlers .171 Pronunciation Guide .193 Radio Broadcasters .360 Radio Network .361
RECORDS Individual Records .318 Opponents Records .342 Postseason Records .347 Team Records .331
The Roar



STAFF DIRECTORY

EXECUTIVE

WAYNE WEAVER SANDY DODD NANCY HOEY

Chairman and Chief Executive Officer Manager, Executive Office Assistant to Office Manager

COACHING Head Coach

DAVE CAMPO CARL SMITH MIKE SMITH PETE RODRIGUEZ KEN ANDERSON MARK ASANOVICH PAUL BOUDREAU LES EBERT RAY HAMILTON ANDY HECK
TODD HOWARD
MARK MICHAELS
KENNEDY POLA
ALVIN REYNOLDS ALFREDO ROBERTS BRIAN VANGORDER STEVE WALTERS DEVIN BONIK

DANA HUETHER

JACK DEL RIO

Assistant Head Coach/Secondary Offensive Coordinator Defensive Coordinator Special Teams Coordinator Quarterbacks Coach Strength and Conditioning Coach Offensive Line Coach Assistant Strength and Conditioning Coach Defensive Line Coach Assistant Offensive Line Coach Assistant Defensive Line Coach Assistant Special Teams Coach Running Backs Coach Defensive Backs Coach Tight Ends Coach Linebackers Coach Wide Receivers Coach

Executive Assistant to the Head Coach

PLAYER PERSONNEL

Assistant to Head Coach

PRO PERSONNEL

COLLEGE SCOUTING

JAMES HARRIS Vice President, Player Personnel Executive Assistant to Vice President, Player Personnel LORI MASON

CHARLES BAILEY Director, Pro Personnel CHARLES DAILEY LOUIS CLARK GENE SMITH TERRY McDONOUGH TIM MINGEY ANDY DENGLER CHRIS DRIGGERS MARTY MILLER Assistant Director, Pro Personnel Director, College Scouting **Executive Scout Executive Scout** Regional Scout Regional Scout Regional Scout Regional Scout ART PERKINS KADAR HAMILTON **BLESTO Scout** LARRY WRIGHT JR. CHRIS PRESCOTT Pro Scout Scouting Assistant DANA SMITH

Administrative Assistant, College Scouting

FOOTBALL OPERATIONS

FOOTBALL SUPPORT

TIM WALSH BAHATI VAN PELT MATT BIRNIE

PAUL VANCE

PAM YONGE SKIP RICHARDSON

LISA GILLEENY MICHAEL RYAN MIKE PERKINS DREW HAMPTON JOE SHEEHAN ANDRE' TUCKER ANDY WAGNER

BRETT GREENE JIM SORENSON

GEORGE PELLICER DR. CARLOS TANDRON DR. DAVID MURRAY

FOOTBALL OPERATIONS Senior Vice President, Football Operations/General Counsel Executive Assistant to Senior Vice President, Football Operations Executive Director, Football Operations/Facilities

Senior Manager, Salary Cap Administrator/Financial Forecasting Manager, Player Relations and Youth Football Coordinator, Team Travel and Salary Cap Administration Administrative Assistant, Football Operations/Facilities Head Athletic Trainer/Physical Therapist

Video Director Equipment Manager Assistant Athletic Trainer Assistant Athletic Trainer Video Assistant

Video Assistant Assistant Equipment Manager Assistant Equipment Manager Head Team Physician

Chief Medical Officer

COMMUNICATIONS AND MEDIA

COMMUNICATIONS

BROADCASTING

COMMUNITY RELATIONS

INTERNET

DAN EDWARDS ALISA ABBOTT HUNTER ROBINSON RYAN ROBINSON CHRIS SINCLAIR BRIAN SEXTON JOE FORTUNATO JEFF IMPERIAL JASON FOLLADORI NYREE BOWEN CHRIS MILLMAN DAN GADD VIC KETCHMAN

Vice President, Communications and Media Executive Assistant to VP, Communications and Media

Coordinator, Communications Coordinator, Communications Director, Broadcasting Voice of the Jaguars Manager, Radio Manager, Television Production Assistant Production Assistant

Coordinator, Community Relations Community Relations Assistant Multimedia Specialist Senior Editor, jaguars.com





BUSINESS DEVELOPMENT

TIM CONNOLLY Senior Vice President, Business Development

TERESA MICHAEL Exec. Assistant to Senior Vice President, Business Development

RHONDA CHARLES Executive Assistant, Legal/Development Executive Director, Ticket Sales and Marketing SCOTT LOFT

TIM BISHKO Director, Ticket Operations

DANA JOHNSON Sales Support and Special Projects Manager

JIM SCOTT Ticket Operations Manager

GEOFF DUNNUCK Fan Services Manager AMY MENENDEZ Coordinator, Suite Services SHAWN BURNS Fan Services Executive BRIAN FARMER Fan Services Executive MEGHAN HYNES Fan Services Executive

DAVID PIKE Ticket Operations Representative

TRACEY VAN SLYKE Administrative Assistant to Executive Director, Ticket Sales

GLEN FISHER Senior Sales Executive MARK SHAINBROWN Senior Sales Executive ROBERT TILKA Senior Sales Executive JAKE BYE Sales Executive BRIAN HOPKINS Sales Executive RUSSELL RENDON Sales Executive

Director, Special Events/Promotions TIM BEACH

MARK EISENSTADT Senior Producer, Special Events and Game Day Entertainment

CURTIS DVORAK Mascot Coordinator

CHRISTY STECHMAN ZYNDA Manager, Cheerleading Programs MARKETING JENNIFER PERKINS Director, Marketing

TICKET SALES / MARKETING

SPECIAL EVENTS

FINANCE

FACILITIES

KERRI SOLOMON Coordinator, Marketing

CORPORATE SPONSORSHIP MACKY WEAVER Executive Director, Corporate Sponsorship

Manager, Media Sales **ROLLIN ISBELL**

BILL HOUSTON Senior Account Executive, Corporate Sponsorship TIM McCARTHY Senior Account Executive, Corporate Sponsorship

RHONDA SHIELDS Senior Account Executive, Media Sales **GARY HIATT** Senior Account Executive, Media Sales MATT WOODS Account Executive, Corporate Sponsorship NICOLA HAYES Account Coordinator, Corporate Sponsorship CARYN HART Account Representative, Corporate Sponsorship KIM JACKSON SELVIG Administrative Assistant, Corporate Sponsorship

STADIUM OPERATIONS/FINANCE

BILL PRESCOTT Sr. Vice President, Stadium Operations/Chief Financial Officer KITTY CASH Exec. Asst. to Senior Vice President, Stadium Operations/CFO

ANGELA GARRY Manager, Accounting BRIAN D'ERRICO Assistant Controller KAREN AVERY Ticketing Accountant AUDRA POTTS Sponsorship Accountant

JESSE KNAPP Office Services JIM ROLLINS Office Services/Telex Coordinator

ANGELA MEANS Receptionist INFORMATION TECHNOLOGY

Executive Director, Information Technology BRUCE SWINDELL MIKE WEBB Manager, Technical Services and Support

SHANNON GRAY Programmer Analyst Programmer Analyst GREG READ JASON DEAN Help Desk Coordinator Help Desk Technician QUENTIN BULLOCK

DANNY CHAMPAGNE Web Designer/CRM Administrator

STEVE HALL Wehmaster

HUMAN RESOURCES

DIANA GREENSTEIN Manager, Human Resources HOLLY KUNKEL Senior Human Resources Coordinator BILLIE JO REYNOLDS Human Relations Generalist

JACKSONVILLE JAGUARS FOUNDATION

DFLORES BARR WEAVER Chair and Chief Executive Officer PETER RACINE **Executive Director**

CYNDI HAWKS Administrative Assistant MARJORIE SABIO MARQUINEZ Program Officer TAREK TARET Program Officer

BONITA DOLL Executive Assistant to Delores Barr Weaver





MISSION STATEMENT

Believing that youth represent the community's future, the Jacksonville Jaguars Foundation is committed to serving the greater Jacksonville area through strategic financial, networking and volunteer support benefitting economically and socially disadvantaged youth and families. By building upon our city's strengths, we seek to realize the positive potential of our young people in need. In doing so, we aim to serve as a model to other sports franchises.

PROGRAMS:

GRANTMAKING: When the Jaguars were named as the 30th franchise in 1993; the Weaver's vision was to give back to the community in a substantive manner. The Foundation was announced on September 14; 1994; and awarded its first grants in 1995 before the team played its first game. From March 1995 through July 2005; the Jaguars Foundation has allocated more than \$8.5 million in grants. This level of giving is among the top few in professional sports. Through a fair and objective evaluation process; grants are allocated to serve the needs of economically and socially disadvantaged youth throughout Northeast Florida.

STRAIGHT TALK™: Straight Talk is a unique partnership with local media and Blue Cross and Blue Shield of Florida to help prevent teen pregnancy; HIV/AIDS and other sexually transmitted infections. Under the leadership of Foundation Chair and CEO; and Jaguars owner; Delores Barr Weaver; WJXT-4; WJCT-7; WTŁV-12; WJWB-17; WJXX-25; WAWS-



39; WTEV-47; Comcast Cable; Cox Radio (WAPE; 95.1); The Florida Times-Union/jacksonville.com; Clear Channel Radio (WJBT; 92.7); Clear Channel Outdoor; and PRI Productions collaborate to produce an annual prime time television town half forum; "Teens & Sex...the Real Truth." The show offers

candid information on teens and sex and the consequences faced by sexually active teenagers. Broadcast each May; the 2005 show was hosted by Jennifer Candelino and featured Jaguars player Ephraim Salaam; ROAR member; Sunny Hill; and radio personalities Jay Styles and DJ Dr. Doom; a panel of experts; guest testimonials; a middle school studio audience; an exciting student PSA contest; and; a message from players in the Jaguars Lockerroom. The Straight Talk program; in partnership with the Weaver Family Foundation; has also awarded more than one million dollars in grants to local programs specifically deal-

ing with this issue. Information can be accessed at straightfalk.jack-sonville.com created in partnership with Jacksonville.com/The Florida-Times Union.

HONOR ROWS®: In partnership with Reebok and Altel; this unique program; now in its 11th year; uses seats at Jaguars home games as incentives for youth ages 9 to 17 to set and achieve



ambitious but realistic goals. Youth can earn their seat to a game for academic achievement; behavioral improvement and participation in community service projects. In addition; all Honor Rows youth pledge to remain free from illegal drugs; alcohol and tobacco. In 2005; 4;400 seats have been awarded to about 40 nonprofit agencies. A volunteer committee reviews all Honor Rows proposals. At the game, participants receive a meal, Honor Rows t-shirt and hat; and special recognition by the Weavers and fans. The United Way of Northeast Florida mobilizes game-day volunteers who ensure the overall safety and enjoyment of the participants.

Beyond Honor Rows; the Jaguars Foundation awards seats to other charitable organizations; including HabiJax; for volunteer recognition; Sailors Aweigh; for youth whose parents are on deployment with the Navy; youth football associations; Ronald McDonald House; and others who meet Foundation guidelines for support. Each season, the Foundation allocates approximately 11;300 seats for charitable purposes with an in-kind value exceeding \$400;000.

THE OFFICIAL PLAYBOOKS® READING PROGRAM: Through a partnership with

Pepsi; Reebok and local libraries; this award winning innovative program was begun to inspire young people to read. In The Official Playbooks; Jaguars owners; players; coaches; cheerleaders and senior staff recommend books they found particularly motivating as youth or as adults today. Youth can pick-up The Official Playbooks

during the football season at local libraries. Playbooks can also be accessed year-round at jaguars.com where children can submit book reports and are eligible to win prizes. The Foundation also awards approximately \$300,000 annually to programs that promote literaey. In addition; players; cheerleaders and team mascot Jaxson de Ville visit dozens of schools; libraries and youth-serving agencies to encourage reading.

ANTI-TOBACCO INITIATIVE: The team and the Foundation have taken a nationally recognized leadership position in the local and professional sports community against tobacco use. The signature "Jaguars Don't Smoke" logo; shows a vibrant Jaguar squashing a pack of cigarettes under its paw; appears on the scoreboard and signage throughout AŁŁTEŁ Stadium: Jaguars' publications and autograph cards; and on television. The stadium has never engaged in



tobacco advertising or product sales. The Jaguars set an exceptional precedent as the first team in the NFL to have tobacco advertising removed from their game-day program; since followed by the entire league.

AWARDS AND RECOGNITION: The Jaguars Foundation's Straight Talk program won the 2005 Wilmer Shields Rich Bronze Award for Excellence in Communications by the Council on Foundations. The Jaguars Foundation itself was named Jacksonville's Outstanding Foundation by the Association of Fundraising Professionals-Florida First Coast Chapter (AFP) in November 2003. The Foundation also received the 2003 Governor's Community Investment Award in recognition of its juvenile justice crime and youth violence prevention programs. This award was also received in 1996 for the Honor Rows program. Other awards include: WTŁV-12 Top of the Class Award (1996) for Playbooks; Bridge Builder Award (1997); Grantmakers in Health Award (1995 and (96)); and Florida Department of Education's Commissioner's Business Recognition Award (2001). The Jaguars Foundation's innovative programs have been recognized in national media; including the January/February 2005 issue of FOUNDATION News and Commentary; as well as in articles in the New York Times; Forbes; Grantmanship Center Magazine; St. Anthony Messenger; and on the "Osgood File" radio program. Also: through the Robert Wood Johnson Foundation and the Sports Philanthropy Project; the Jaguars Foundation works with other professional teams' foundations to help increase the level of philanthropy in professional sports.

SPONSORS: The Jaguars Foundation's programs are funded in part by Reebok; Altely Blue Cross Blue Shield of Florida; Pepsi; and The Robert Wood Johnson Foundation.

> **Jacksonville Jaquars Foundation** One Alltel Stadium Place Jacksonville, FL 32202 633-KIDS • 633-LOVE (fax) www.jaguars.com/foundation

WEAVER

CHAIR/CEO, JAGUARS FOUNDATION

Defores Barr Weaver, a native of Columbus; Georgia and coowner/partner of the Jaguars; is a woman possessed by the opportunity to make a difference in her adopted hometown of Jacksonville. Defores has a sincere interest in many areas of need and through the Weaver Family Foundation; she and husband; Wayne; have supported the work of many local agencies. The Weavers have been married 50 years and have two children; Brad and Leigh; a fifteen-and-a-half-year-old granddaughter; Morgan and a two-and-a-half year old grandson; Nash. Leigh and her friend; Beau Gage; are the artists of TOUCHDOWN; the 16' long and 6' high bronze jaguar that stands outside the West Touchdown Club at Alttel Stadium.



Defores is committed to helping families and young people in the Jacksonville community lead self-sufficient; meaningful lives. Under her leadership; all seven local television stations and their affiliates; Comeast Cable; Cox Radio; Clear Channel Radio and Outdoor; as well as the local newspaper and their website Jacksonville.com; have joined in partnership to address the problem of teen pregnancy; AIDS; and increased male responsibility. Teen pregnancy is a major personal concern for Defores and is being addressed by the Foundation and local media in the effort to develop a quality prevention program for teens and to heighten awareness of adults in Jacksonville. The annual Straight Talk program is broadcast each May. In addition; the Jaguars Foundation; in partnership with the Weaver Family Foundation; has also awarded more than one million dollars in grants to local programs specifically addressing the issue of teen pregnancy and sexually transmitted disease.

When asked about being a member of the public speaking circuit; Delores laughs and says; "It is interesting to note that until November 36; 1993; no one seemed to care what I was interested in; what good work I might be doing or what I had to say." Then she gives the credit to the Jaguars who topen the doors and I must walk through as many as I can." As to accomplishments; Delores is most proud of the Jaguars Foundation and the impact it has made on behalf of economically and socially disadvantaged children in the greater Jacksonville area. For Delores, the Foundation was a dream come true in September, 1994. In March 1995, six months before the Jaguars played their first game; grants to eight local agencies in the amount of \$140,000 were made and through July; 2005; the Foundation has allocated more than \$8.5 million in grants. When talking about the Foundation; she is quick to credit Jaguars partners for their generous financial support and staff for their commitment to supporting programs that will have a long-term impact.

In addition to her concerns for Jacksonville's children; Delores has set a personal goal to help level the playing field of life for women and minorities. She is dedicated to eliminating sexism; racism and classism from the hearts; minds and vocabulary of our society.

Locally; Defores serves on the Governing Boards of the Jacksonville Community Foundation; USO Council; Ritz Theatre and LaVilla Museum; and she serves as Trustee of the United Way of Northeast Florida. She also serves on the Advisory Boards of Ronald McDonald House; The Bridge of Northeast Florida; and the Cathedral Arts Project; Inc.; the Honorary Board of Dreams Come True and WJCT Public Broadcasting; as well as the Edward Waters College Board of Visitors. Defores is a staunch supporter of the four local domestic violence shelters: Betty Griffin House; Hubbard House; Micah's Place and Quigley House; as well as Planned Parenthood; and is a member of The International Women's Forum. She is Chair of the Defores Barr Weaver Golf Tournament benefiting HabiJax; Jacksonville's affiliate of Habitat for Humanity. Since its inception in 1996; the tournament has sponsored 54 houses; representing a cash contribution in excess of \$1.8 million. In addition; she is the Founder of FRIENDS of HabiJax. Through the Florida Sales Tax Refund Program to build low-income housing; a total of 25 organizations are designated Charter Members of FRIENDS and together they have sponsored 145 houses. The two entities have sponsored a total of 198 houses; representing a cash contribution to HabiJax in excess of \$7 million. Defores says; "We can build houses for children; but then we must pray they will have a family to make it a home."

Nationally; Delores is a member of the Governing Boards of Martha Graham Dance Company and NFL Charities; both of New York; Taste of the NFL/Hunger Related Events of Minnesota; and the Dana-Farber Marathon Challenge and the Dana-Farber Cancer Institute of Boston; and a Founding Member of the Sports Philanthropy Project in New England. Delores and Wayne created the Claudia Adams Barr Program in Basic Cancer Research at the Dana-Farber in memory and honor of her mother who lost her battle with cancer in 1957. Delores refers to cancer as her only known enemy and believes the answer to cures; and the eventual elimination of that dreaded disease; will be found at the workbench of research. The Weavers were instrumental in creating the Marathon Challenge; which provides an opportunity for participants in the Boston Marathon to raise funds for the work of the Barr Program. Since its inception in 1990; the Challenge has raised over \$22 million.

And yes; Defores was a football fan long before the Jaguars; she attends every game; and readily admits she is both nervous and excited on gameday.

RACINE

EXECUTIVE DIRECTOR, JAGUARS FOUNDATION

Peter Racine joined the Foundation in September of 2000. For the past 25 years; he has developed and administered programs for abused; neglected; homeless and runaway children; including eight years as Executive Director of the Northeast Florida Exchange Club Center for the Prevention of Child Abuse. From 1987 to 1992; as Executive Director for Covenant House in Honduras; Central America; he established the agency's programs in Honduras for street children. Prior to that; he worked at Covenant House in Houston; New York City; and Toronto;



Canada. Racine has been a partner in various national and international initiatives; including: Community Partnerships for Protecting Children; sponsored by the Edna McConnell Clark Foundation; Early Childhood Violence Prevention Project; funded by the U. S. Centers for Disease Control and Prevention; Outreach to Urban Street Children; supported by the European Economic Community and the Sports Philanthropy Project; in partnership with The Robert Wood Johnson Foundation.

Racine received his B.A. at Rutgers University in New Jersey; and his M.T.S. at Catholic Theological Union in Chicago. He and his wife; Kelly; have one daughter; Miriam.

MARJORIE SABIO MARQUINEZ PROGRAM OFFICER

Marjorie Sabio Marquinez has been with the Jaguars Foundation since its inception in 1994. She served as Coordinator of Grants and Special Programs prior to being promoted to Program Officer in the spring of 2001. Currently; her responsibilities include Straight Talk; the Foundation's teen pregnancy prevention initiative; Playbooks; the reading program; grantmaking and evaluation.

Marquinez received her B.A. in English; with a concentration in Communication from Boston College in 1996. She and her husband Rodnie live in Jacksonville.



TAREK TABET PROGRAM OFFICER

Tarek G. Tabet joined the Jaguars Foundation as a Program Officer in 2001. His responsibilities include grantmaking and evaluation; as well as management of the Honor Rows and General Charitable Use seating programs. Before joining the Foundation; he served as Program Director and Community Planner at the Jacksonville Community Council Inc.; where he managed the Forward initiative for emerging leaders.

Tabet was born in Beirut; Lebanon. He earned his B.S. from Syracuse University and a M.A. from Regent University. He and his wife; Itona; have three boys; Wesley; Christian and Jonathan.



FOUNDATION BOARD — Defores Barr Weaver (Chair/CEO); Lawrence J. DuBow (Treasurer); Elizabeth P. Petway; J. Wayne Weaver and Peter M. Racine (ex officio).

COMMUNITY ADVISORY COUNCIL — The Honorable Brian Davis, Circuit Court Judge, Nassau County, Elizabeth Means, R.N., Vice President, Community Relations and Education, Shands Jacksonville, Pamela Y. Paul, Community Volunteer, Kirk Swenson, Vice President of Community Impact, United Way of Northeast Florida, and Nina Waters, President, The Community Foundation.


HONOR ROWS VOLUNTEER COMMITTEE — Keri Corey; Richard Feacher; Noah Henderson; J. Greg Hurst; William Keator; Janet Owens; Joe Pierce; Ken Reddick; and Matthew Schellenberg

STRAIGHT TALK ADVISORY COMMITTEE — Blue Cross Blue Shield of Florida medical director (vacant); Issac Delke; M.D.; Shands; and Linda Dinerman; M.D.

FOUNDATION STAFF — Peter M. Racine (Executive Director); Cyndi Hawks (Administrative Assistant); Marjorie Sabie Marquinez (Program Officer); Tarek G. Tabet (Program Officer); and Benita Dolf (Executive Assistant to Defores Barr Weaver)




JAGUARS PARTNERS






















10





WAYNE WEAVER CHAIRMAN AND CHIEF EXECUTIVE OFFICER

The Jacksonville Jaguars organization, in its first decade in the National Football League, established itself as the most successful expansion franchise in league history with four playoff appearances in the team's first five seasons. As their second decade begins with the team's 11th season, the Jaguars are on the verge of returning to the playoffs for the first time since 1999 after falling short of that goal by just one win last year. It was a decade of great success as well as great challenge for the organization, and the outlook is bright for the future.

Wayne Weaver brought the NFL to Jacksonville with a passion and a vision. Through playoff berths, two division titles and two AFC Championship game appear-

"Our commitment and our resolve have never been greater. Everything we do is in the interest of winning and building a championship team, and a strong, successful organization from top to bottom. We face challenges and obstacles like everyone else, and we work hard to overcome them. I feel strongly that our goals are within reach."

- Wayne Weaver

ances, Weaver has built this young franchise to succeed. When change was needed, he directed an overhaul of the football operation in 2003 to refocus the organization on its goal - winning championships. In the NFL, winning is what matters, and Weaver is intent on winning again and directing the Jaguars back into the upper echelon of the league.

In hosting Super Bowl XXXIX in Jacksonville on February 6 of this year, the Jaguars put an exclamation point on the first decade of NFL football in Jacksonville. The smallest city to host the league's crown jewel, Jacksonville saw its leaders and citizens work together to create a successful and memorable Super Bowl experience.

Champions of the AFC Central Division in 1998 and '99, the Jaguars' four consecutive playoff seasons were from 1996 to '99. Those achievements are the result of Weaver's commitment to winning. One goal remains: a Super Bowl championship. But first, he knows, the team must get back into the playoffs.

"Our commitment and our resolve have never been greater," Weaver says of the 2005 season. "Everything we do is in the interest of winning and building a championship team, and a strong, successful organization from top to bottom. We face challenges and obstacles like everyone else, and we work hard to overcome them. I feel strongly that our goals are within reach."

Jaguars football began on November 30, 1993, when Weaver surprised the football world by winning an NFL expansion franchise for the city of Jacksonville. In 1994 he presided over the building of one of the NFL's showpiece stadiums, and in the 1995 season his inaugural team claimed four victories.

In 1996 Weaver watched his secondyear dream team win seven games in a row including two in the playoffs, and advance to within one game of the Super Bowl. That year's playoff victory in Denver







is regarded as one of pro football's biggest upsets ever. The 1997 Jaguars won 11 games, more than any third-year NFL team has ever won, and in 1998 the Jaguars won their first division title and the franchise hosted its first-ever home playoff game. In 1999 the Jaguars finished with the NFL's best record, a 14-2 mark, as the team hosted the AFC Championship game. And in 2000 Weaver led the effort to bring the Super Bowl to Jacksonville, as the city was selected in a vote of his fellow owners.

One of the nation's most successful entrepreneurs, Weaver brought his enthusiasm and business acumen to Jacksonville, a city that was yearning for professional football. He wanted a model franchise and a team that would contend for the playoffs in a short time. He also wanted success both on the field and in the community. Weaver serves as the Jaguars' chairman and chief executive officer, overseeing the day-to-day operations of the team while allowing his staff the autonomy to do its jobs. That's the Weaver way, and it has long proven to be a winning way.

But if football is his passion, Weaver also takes pride and joy in his other businesses. He is chairman and the Weaver family is majority owner of Shoe Carnival, Inc., one of the nation's fastest-growing shoe retailers that is based in Evansville, Ind. He also serves as chair-

man and CEO of Liz Claiborne Shoes, a wholesale distributor to upscale department stores across the country that is headquartered in Jacksonville. Previously Weaver was co-owner, president and CEO of Nine West Group, Inc., the leading designer and marketer of women's footwear.

Throughout his business career, Weaver has maintained a commitment to philanthropic endeavors. Since the awarding of the Jaguars franchise, Wayne and Delores Weaver have focused their charitable efforts through the Weaver Family Foundation and the Jaguars Foundation.

Weaver is a member of six NFL committees: Finance, Audit, Investment, Business Ventures, Special Committee on League Economics, and Hall of Fame. He is past chairman of the Fashion Footwear Association of New York, and also serves on the boards of Stein Mart, the Cummer Museum of Arts and Gardens, the Jacksonville Zoo and the Alliance for World Class Education.

Weaver was born on January 14, 1935 in Columbus, Ga. A high-school graduate, he rose through the ranks of Brown Group, Inc., a major St. Louis-based shoe company. After serving as senior vice president, he departed in 1978 to become president and CEO of Nine West. Wayne and Delores live in Jacksonville. They have been married for 50 years and have a daughter Leigh, a son Bradley, a 14-year-old granddaughter Morgan, and a two-year-old grandson Nash.





Paul Vance was promoted to senior vice president, football operations in November, 2001 after serving as general counsel to the team since the inception of the Jaguars. Vance is responsible for the Jaguars' salary cap strategy and planning and contract negotiations. He also oversees the team training and medical functions, the team video and equipment departments and team travel and logistics. He continues to serve as general counsel.

Vance is credited with developing, with former Coach Tom Coughlin, the plan to solve the Jaguars' salary cap problems for the 2002 season. The plan involved the drastic but necessary decision to offer Pro Bowl tackle Tony Boselli, Gary Walker and Seth Payne to the Houston Texans in the Expansion Draft, as well as the implementation of fiscal restraint in player contracts and acquisition for the 2002 and 2003 seasons. As of 2004, the Jaguars have emerged with one of the healthiest cap situations in the NFL.

Since taking over in 2001, Vance has been responsible for the negotiation of extensions for veterans such as Fred Taylor, Jimmy Smith, Brad Meester, Maurice Williams, Chris Naeole, Kyle Brady, Chris Hanson and Paul Spicer and contracts with free agents including Deon Grant, Mike Peterson and Reggie Hayward. Notable rookies signed during this period include John Henderson, Byron Leftwich, Rasheen Mathis, Mike Pearson, Vince Manuwai and Reggie Williams.

After the coaching change was announced at the end of the 2002 season, Vance assisted owner Wayne Weaver in the identification and interview of prospective

candidates. The process led to the signing of head coach Jack Del Rio and vice president of player personnel James Harris. Del Rio, Harris and Vance have established a close working relationship that emphasizes consideration and balance of all coaching, player personnel and salary cap aspects in the player acquisition and roster building process.

Vance has been with the Jaguars since July 1994, following 21 years of private practice in Connecticut. While there, he represented Wayne Weaver during the expansion process. Since coming to Jacksonville, he has been of counsel with the Jacksonville office of Foley & Lardner, which serves as the primary law firm of the Jaguars.

Vance graduated from the University of Rochester in 1969 with a degree in economics. While at Rochester, he played baseball and captained the school's basketball team. He received his J.D. in 1973 from Columbia, where he was a Harlan Fiske Stone Scholar.

Vance serves on the board of MaliVai Washington Kids Foundation. He is a member of the Business Advisory Council of the University of North Florida Coggin School of Business. He has also served as a member of the steering committee of Downtown Visions, Inc., which successfully organized а business improvement district in downtown Jacksonville. Vance was born November 12, 1947 in Buffalo, N.Y. He and his wife, Jane, live in Jacksonville. They have four children: daughters, Kerry and Jamie, and sons, Jordan and Derek.







Bill Prescott is the senior vice president, stadium operations/chief financial officer for the Jaguars. He oversees the financial operations and information technology of the team. He is responsible for managing the Jaguars' portion of ALLTEL Stadium year-round, as well as the relationships with SMG (facility and game day operations) and Centerplate and Levy Restaurants (concession operations). Prescott also interacts with the NFL and city of Jacksonville on financial matters.

Prescott oversaw the design and construction of the recent \$63 million renovation of ALLTEL Stadium which included amenities such as escalators, the Bud Zone, and the newTerrace Suite, in addition to remodeling of the clubs and suites, retrofitting the scoreboards for new 24'x84' video displays, and the opening of the new Pepsi Plaza in the location of the old practice fields. All of the renovations were completed in time for Super Bowl XXXIX, which was played on February 6 of this year.

Prescott is also responsible for the financial operations of other Wayne Weaver-related entities, such as the DAR

Group, the Jacksonville Jaguars Foundation and the Weaver Family Foundation. He has been involved with the Jaguars since their inception and has also handled the Weavers' finances since 1980. Prescott met Weaver while he worked as a tax manager for Deloitte & Touche. In 1989, Prescott joined Grill, Gilhuly, Prescott & Co. CPAs as a partner, where he continued to work with the Weavers.

A native of the Bronx, N.Y., Prescott is a graduate of Pace University with a degree in accounting and a master's degree in taxation. He is a member of the American Institute of Certified Public Accountants, the Connecticut Society of CPAs and the Financial Executive Institute. He holds CPA licenses in both Connecticut and Florida. Prescott was recently appointed chairman for the Mohawk District of the Boy Scouts of North Florida, an urban scouting program serving the at risk youth of Jacksonville. His hobbies include tennis and skiing. Prescott was born May 7, 1956. He has two sons, Christopher and Michael. He and his wife, Kim, live in Ponte Vedra Beach.







SENIOR VICE PRESIDENT, BUSINESS DEVELOPMENT

Tim Connolly joined the Jaguars in March of 2003 as the team's Vice President of Development. He was responsible for the Jaguars' Super Bowl XXXIX project, an initiative to help fund the capital improvements to ALLTEL Stadium for the 2005 Super Bowl. In October of 2004, Connolly was named senior vice president, business development and now directs the ticket sales/marketing, ticket operations/customer service, and the special events teams in addition to developing and sustaining new branding and business opportunities.

Connolly previously spent two years with the Minnesota Vikings and seven years with the Kansas City Chiefs. He served as executive vice president and general manager of the Vikings in 1998 and '99. The Vikings posted a 25-7 regular season mark (the most Vikings wins ever in back-to-back seasons), earned two playoff appearances and participated in the NFC championship game (1998 season). While a member of the Kansas City Chiefs' front office from 1989 through 1995, the Chiefs won 72 regular season games and 3 playoff games. The Chiefs posted an 8-7-1 record in 1989; only their second winning season in 15 years, and then earned six consecutive playoff appearances between 1990-1995, including Championship Game in 1994, During this six year stretch, the Chiefs recorded more wins and playoff appearances than in any other six-year period in Chiefs history.

Connolly is recognized in NFL circles for building strong front office teams and

delivering record-level stadium revenues. In 1999, the Vikings sold the most season tickets in the franchise's 39-year history -16,000 more than the previous season. In Kansas City, Connolly served as the Chiefs' executive vice president and chief operating officer. He played a key role in the franchise's turnaround effort. When Connolly arrived in Kansas City in 1989, the Chiefs had 25,000 season ticket owners and an average attendance of 47,500 per game. By 1991 Arrowhead Stadium reached sold-out status, beginning a consecutive sell-out streak that has reached 100-plus games. By 1994 the Chiefs led all NFL teams in attendance, and would continue to do so through the end of the decade, averaging almost 77,000 per game.

Connolly began his business career in 1971 with the IBM Corporation and was recognized frequently as a top sales performer and manager. In January of 1986 he was named president and CEO of Bell Atlantic's Cellular Phone Company. In 1987 Bell Atlantic (now Verizon) became the first major cellular company in the world to achieve profitability.

Connolly is a 1971 graduate of George Washington University, is very active in the community and has served on several boards including the Ronald McDonald House (Washington, D.C.) and the Governors Small Business Advisory Roard.

He has three grown children - Jenny, Brie and John, and resides with his wife, Nyunok in Jacksonville.







JAMES HARRIS VICE PRESIDENT, PLAYER PERSONNEL

James Harris – known as "Shack" to just about everyone familiar with him – is responsible for all Jaguars player acquisitions, including the annual college draft, free agency, trades, undrafted player signings and the scouting and signing of players from other professional leagues. Harris was named vice president of player personnel for the Jaguars on January 23, 2003. He came to Jacksonville from the Baltimore Ravens, where he played an important role in all aspects of the team's personnel decisions and acquisitions.

Since joining the Jaguars, Harris and his player personnel staff, working closely with Jack Del Rio and the coaching staff, have made significant contributions through the acquisition of 27 drafted players in addition to several key veteran free agents.

A veteran of 30 years in the NFL, Harris played quarterback for 12 seasons before embarking on what is now his 18th year in personnel. His career in scouting began in 1987 as a scout for the Tampa Bay Buccaneers (1987-92). From 1993-96, Harris served as assistant general manager of the New York Jets. Named director of pro personnel for the Baltimore Ravens in 1997, he spent six years with the Ravens where he earned a Super Bowl ring with the Ravens' victory in Super Bowl XXXV in 2000.

As a player, Harris was a pioneer. An eighth-round draft choice of the Buffalo Bills in 1969, he played quarterback for the Bills (1969-71), Los Angeles Rams (1973-76) and San Diego Chargers (1977-81) over 12 seasons. During his stint with the Bills, Harris was the first black in league history to open a regular season as a starting quarterback. In 1976, Harris led the NFC with an 89.8 passer rating, highlighted by a 436-yard passing day against the Miami Dolphins that season. Harris was named

MVP of the 1975 Pro Bowl after throwing for two TDs in a 14-13 victory over the AFC.

In May of 2003 and again in June of 2004, Sports Illustrated named Harris one of the top 50 most influential minorities in sports, writing that his background as one of the first black quarterbacks in the NFL and being the first to start a playoff game groomed him as a leader and a terrific talent evaluator. In March of 2005, Harris was named one of the 50 most powerful blacks in Sports by Black Enterprise.

Harris played for one of college football's greatest coaches, the legendary Eddie Robinson of Grambling State. The Tigers won or shared the SWAC title in each of Harris' four seasons with the team (1965-68). He was named MVP of the 1967 Orange Blossom Classic and was named Pittsburgh Courier Player of the Year in 1968. Harris was a legendary athlete at Carroll High School in his hometown of Monroe, La., winning 39 consecutive games.

Harris earned a bachelor's degree in education and was subsequently nominated as a distinguished alumnus for his contributions to American society during his NFL career.

He is an inductee of the Atlanta Right and Wrong Hall of Fame, the SWAC Hall of Fame, the Grambling Athletic Hall of Fame and the Louisiana Sports Hall of Fame and also serves on the NFL's subcommittee on college relations. He is a member of the Fritz Pollard Alliance and a founding member of the Field Generals: The African American Quarterbacks Club, a non-profit group founded by and composed of NFL greats dedicated to teaching and preserving the history of the African American quarterback.

He was born in Monroe, La. on July 20, 1947. He and his wife, Vickie, reside in Jacksonville.





DAN EDWARDS VICE PRESIDENT, COMMUNICATIONS AND MEDIA

Dan Edwards was promoted to vice president of communications and media on May 9, 2003. He is responsible for overseeing all aspects of the Jaguars' internal and external communications, including media relations, community relations, publications, the team's award-winning web site (www.jaguars.com) and the team's Emmy-winning in-house broadcasting department. jaguars.com was ranked 16th among 131 pro sports websites in 2004. The broadcasting department received a 2002 regional Emmy Award for its special "Making of an NFL Broadcast."

Hired more than a year before the team's first game, Edwards is now in his 22nd season in the NFL and his 12th year with the Jaguars. He was named executive director of communications on May 4, 1994, and he took over responsibility for the broadcasting department in 2001. In 2003 the organization's community relations department and Internet content were added to Edwards' responsibilities. Formerly the public relations director for the Pittsburgh Steelers (1987-93), he brought to the Jaguars 10 years of NFL experience working with the Pittsburgh Steelers, Miami Dolphins and the league office.

After receiving a scholarship from NFL Charities and serving as a public relations intern in the NFL office in 1984, Edwards spent the 1984 season working in publicity for the Miami Dolphins, who played in Super Bowl XIX that year. In 1985 Edwards joined the Steelers as assistant public relations director, and in 1987 he was named director of public relations. In 1991, the

Steelers' public relations department received the coveted Pete Rozelle Award, which is presented annually by the Pro Football Writers of America to the NFL's top PR staff. Edwards' Jaguars staff was voted one of three finalists for the award in both 1996 and '98. He has also worked for the NFL Super Bowl staff at 17 Super Bowls in addition to the 1990 Pro Bowl.

Prior to entering the NFL, Edwards worked in professional baseball, spending one season as an administrative assistant with the Eugene (Ore.) Emeralds, a single-A affiliate of the Cincinnati Reds. He played football and baseball for Montgomery College (Md.) before transferring to the University of Oregon. Edwards received his undergraduate degree in business administration/management from the Charles H. Lundquist College of Business at the University of Oregon in 1981, and a master's degree in sports administration/facility management from Ohio University in 1984.

Edwards served as chairman of the communications strategy and media hospitality committees for the Jacksonville Super Bowl Host Committee, which hosted Super Bowl XXXIX in Jacksonville. He is a past member of the board of directors for the Florida Sports Awards, and he also served on the Sport Management Advisory Council for Flagler College. He was born January 15, 1959 in Denver, and he grew up in the Washington, D.C. area. Edwards and his wife Tricia have four children: sons Christian and Preston and daughters Danielle and Victoria.







HEAD COACH

JAGUARS: 3RD SEASON

Jack Del Rio directed a steady course of improvement in his first two seasons as head coach of the Jaguars. Last year Jacksonville was one of five NFL teams to show an improvement of four wins or more over the previous season. Del Rio's goal for 2005 is to take the Jaguars to the playoffs, something the franchise has not experienced since 1999. Del Rio's young team narrowly missed achieving that goal last season, falling one win short of a playoff berth.

"We have made significant progress toward building the kind of team we are determined to have - one with a mindset that is smart, tough and unselfish," Del Rio says of this year's squad. "Our focus is very clear. It's time for us to take that next step."

Now in his third season as the second head coach in franchise history, Del Rio has posted records of 5-11 and 9-7. The Jaguars' four-win improvement last year put them with Pittsburgh, San Diego, Atlanta and the New York Jets as the only teams that improved by four or more wins.

Named head coach on January 17, 2003, Del Rio is now in his 20th year in the NFL and his ninth in coaching. At 42, Del Rio is the second-youngest head coach in the NFL, just four months older than Tampa Bay's Jon Gruden. He has played for, coached with, and learned from some of the best coaches in all of football. He was recruited to play at Southern California by John Robinson, and in the NFL he played under Bum Phillips, Jim Mora, Frank Gansz, Jimmy Johnson and Dennis Green, Among other notable coaches he teamed with during his 11-year playing career are Dom Capers, Dave Campo, Dave Wannstedt, Tony Dungy, Monte Kiffin, Tom Moore, Norv Turner, Butch Davis and Mike Tice, As an assistant coach for six seasons, Del Rio worked on the staffs of Hall of Famer Mike Ditka, Super Bowl winner Brian Billick, and Super Bowl participant John Fox. Among those he was on coaching staffs with are Marvin Lewis and Mike Nolan.

In leading the Jaguars to a 9-7 mark last year, Del Rio posted the team's first winning record in five seasons along with a secondplace finish in the division, the team's highest since 1999. Among the other notable achievements were first-ever road wins at The Coliseum. The RCA Dome and Lambeau Field. The team posted a 5-3 record in road games after failing to win on the road the previous year, and was 7-3 in non-division contests.

BALTIMORE HEAD COACH BRIAN BILLICK

"It was clear Jack was not going to be an assistant very long. He has what head coaches need - the ability to teach and motivate, the work ethic, the football knowledge. Jack's bright and has a presence. Plus, he played a long time in this league, and understands better than most how much you can ask of a player."

Despite losing several defensive ends to injury, the defense led the league in red zone efficiency and ranked seventh in scoring defense, and 11th overall in yards allowed. The special teams, which ranked last in the NFL in 2003, made significant improvement in jumping 16 spots to rank 16th last season.

In taking over the Jaguars in 2003, Del Rio was the architect of a defense that improved to sixth overall in the NFL, and second against the run. He had inherited a team that had not been in the top 10 in total defense since 1999, ranking 20th in 2002. The defense allowed only one 100-vard rusher in 2003, while the offense allowed just 28 sacks, the fewest in team history, and Fred Taylor rushed for a team-record 1,572 yards with Byron Leftwich starting 13 games as a rookie. The Jaguars' 5-11 record included six losses by seven points or less.

The vast improvement in defense was no coincidence since Del Rio was only one year removed from taking the Carolina Panthers defense from 31st in the league to second overall, as defensive coordinator of the



Panthers in 2002. Coming off a 1-15 season, the Panthers defense allowed only 290.4 yards per game, led the NFL in fewest rushing yards per attempt, and ranked second in fewest yards per play, third down efficiency, and sacks (52). The Panthers allowed the fifth-fewest points in the league, did not

OAKLAND HEAD COACH NORV TURNER

"There was no question in my mind he was going to be a good coach. I was excited for him when he got the opportunity in Jacksonville, and I think he's done a fine job."

allow a 300-yard passer, and didn't yield a 100-yard rusher until the season finale.

From 1999 to 2001, Del Rio served as linebackers coach for the Baltimore Ravens, helping the team win Super Bowl XXXV over the New York Giants. For those three vears, in which the Ravens finished second in total defense three times. Del Rio coached the Ravens' talented linebacker corps which featured Peter Boulware, Jamie Sharper and Ray Lewis, the NFL's Defensive Player of the Year in 2000 and the MVP of Super Bowl XXXV. During the Ravens' Super Bowl championship season in 2000, the defense set the NFL 16-game record by allowing only 165 points and recording four shutouts, one shy of the post-1970 record. The group also led the NFL with 49 forced turnovers. The defense continued its domination in the playoffs, allowing just one touchdown in four games.

Del Rio began his coaching career with two seasons in New Orleans, as assistant strength coach in 1997 and linebackers coach in 1998 under Ditka.

An 11-year NFL veteran, Del Rio was drafted in the third round by the Saints in 1985. He was named to the NFL's All-Rookie team and earned the Saints' Rookie of the Year award that year. Following two seasons in New Orleans, Del Rio played for the Kansas City Chiefs, Dallas Cowboys and Minnesota Vikings. He led the Vikings in tackles three straight years and played in the Pro Bowl following the 1994 season. During his career, Del Rio recorded 1,078 tackles, registered 12 quarterback sacks, made 13 interceptions and started more than 100 consecutive games between 1989 and 1994. He went to

the playoffs once with the Cowboys and three times with the Vikings.

Del Rio was a four-year starter from 1981 to '84 at Southern California, where he earned consensus All-America honors as a senior and was runner-up for the Lombardi Award. The Trojans were 30-15-1 during his four seasons, three times ranked among the top 15 teams in the country. He played in the 1982 Fiesta Bowl and was co-MVP of the 1985 Rose Bowl. He led the Trojans in tackles for a loss three years in a row and played in the East-West Shrine Game and the Japan Bowl. Del Rio finished his college career with 340 tackles, 58 tackles for loss, five fumble recoveries and one interception.

Drafted out of high school by the Toronto Blue Jays in 1981, Del Rio batted .340 while playing catcher on Southern California's baseball team in 1983 and '84. He was a teammate of current New York Yankees pitcher Randy Johnson and former major league slugger Mark McGwire.

PHILANTHROPY: The Del Rios have been active in community causes in and around the Jacksonville area since their arrival in 2003. Together they have been instrumental in raising and distributing more than \$250,000. They raised funds for Seamark Ranch through sales of the 2003 JagNet Cookbook, and through the 2004 Jack Del Rio Charity Golf Classic. They also helped to raise money through the American Cancer Society Relay For Life and for The Freedom Alliance Fund. Among the many other charities and events the Del Rios have been involved with over the last two years are The Salvation Army, Cystic Fibrosis, The Ronald McDonald House, Devereaux Day School, St. Catherine Laboure Manor, and Hubbard House.

Del Rio graduated from Hayward (Calif.) High School and holds a political science degree from the University of Kansas, which he earned while playing for the Chiefs. Born April 4, 1963 in Castro Valley, Calif., he and his wife, Linda, have three daughters: Lauren, Hope and Aubrey, and a son, Luke.

BACKGROUND: College: Linebacker, Southern California 1981-84. Pro Career: Linebacker, New Orleans Saints 1985-86, Kansas City Chiefs 1987-88, Dallas Cowboys 1989-91, Minnesota Vikings, 1992-95. Pro coach: New Orleans Saints 1997-98, Baltimore Ravens 1999-2001, Carolina Panthers 2002, Jacksonville Jaguars (head coach) 2003-05

In the past six seasons; Jack Del Rio has been associated with some of the NFL's stinglest defenses:

Year Team	Avg. Points Allowed	NFL Rank	Avg. Total Yards/Game	NFL Rank	
1999 Bałtimore	17.3	6	263.9	2	
2000 Bałtimore	10.3	1	247.9	2	Super Bowl Champion
2001 Baltimore	16.5	4	277.9	2	AFC Wild Card
2002 Carolina	18.9	5	290.4	2	
2003 Jacksonville	20.7	18	291.1	6	
2004 Jacksonville	17.5	7	320.9	11	2nd place; AFC South
Average - 6 years	16.9	7	282.0	4	





Dave Campo was named assistant head coach/secondary on February 17, 2005 bringing the Jaguars 16 years of NFL experience including three as a head coach. He had spent the two previous seasons as the Cleveland Browns' defensive coordinator.

The Browns' 2003 defense ranked 15th in the NFL, the club's best overall defensive ranking since 1994 when they finished seventh. Cleveland also posted a sack in 15 of 16 games and ranked third in the NFL in inside the 20 touchdown percentage.

Before joining the Browns, Campo spent the previous 14 seasons with the Dallas Cowboys, including 11 seasons as an assistant and the last three as head coach from 2000 to 2002.

During his tenure in Dallas, he helped the team win consecutive Super Bowl championships in 1992 and 1993 and again in 1995.

In Campo's first two seasons as head coach, the Cowboys defense finished third in the NFL in passing defense and the team finished fourth in total defense in 2001. From 2001 to '02, the Dallas defense ranked among the NFL's elite allowing teams to average 3.7-yards a rush and allowed only 22 rushing touchdowns in 32 games. In 2002, the Cowboys ranked eighth in the NFL with 19 interceptions.

In four of the five years that Campo directed the Dallas defense as coordinator, the Cowboys finished the year ranked among the NFL's top 10 units, including a pair of top three finishes.

Prior to becoming defensive coordinator on Jan. 24, 1995, Campo directed a

secondary that had grown into one of the team's deepest and most productive units. His 1994 squad led the NFL in pass defense and tied for fourth in the NFL with 22 interceptions. All-Pro strong safety Darren Woodson became the first Dallas defensive back to earn a starting Pro Bowl berth since Everson Walls.

Campo, 58, was hired by Dallas in 1989 after spending two years at the University of Miami as the secondary coach. At Miami, he helped the Hurricanes to a two-year record of 23-1 and the 1987 National Championship. Safety Bennie Blades was the 1987 Jim Thorpe Award winner before being selected with the third pick in the NFL draft by the Detroit Lions.

Campo began his career at his alma mater, Central Connecticut State, where he spent the 1971-72 seasons. He then moved to the University of Albany (1973), Bridgeport (1974), the University of Pittsburgh (1975), Washington State (1976), Boise State (1977-79), Oregon State (1980), Weber State (1981-82) and Iowa State (1983). In addition to starring at defensive back in college, Campo twice earned All-East honors at shortstop at Central Connecticut State. Born July 18, 1947, he attended Robert E. Fitch High in Groton, Conn. He and his wife, Kay, have six children: Angie, Eric, Becky, Tommy, Shelbie and Michael.

COACHING BACKGROUND: Central Conn. State 1971-72, Albany 1973, Bridgeport 1974, Pittsburgh 1975, Washington State 1976, Boise State 1977-79, Oregon State 1980, Weber State 1981-82, Iowa State 1983, Syracuse 1984-86, Miami 1987-88, Dallas Cowboys 1989-2002, Cleveland Browns 2003-04, Jacksonville Jaguars 2005





Carl Smith, who brings 32 years of collegiate and professional coaching experience, joined the Jaguars on January 25, 2005 as offensive coordinator.

Smith spent the previous season at the University of Southern California, where he served as quarterbacks coach. In his one season at USC, he mentored Heisman Trophy winner Matt Leinart and the Trojans won the national championship.

He went to USC after spending three seasons (2001-03) as the quarterbacks coach with the Cleveland Browns.

In Cleveland, Smith helped quarterback Tim Couch throw for a career-high 18 touchdowns in 2002, the most by a Brown since Bernie Kosar had 18 in 1991. He also helped quarterback Kelly Holcomb post a 92.9 passer rating while completing over 58 percent of his passes.

Smith, 57, began his coaching career as a graduate assistant at Cal Poly-San Luis Obispo in 1971 and Colorado in 1972. He became the Buffaloes' linebackers coach in 1973 before moving to Southwestern Louisiana, where he handled the defensive line, defensive backs and was offensive coordinator.

He then spent three years as the offensive coordinator at Lamar and the 1982 season as the offensive coordinator at North Carolina State before moving to the pros.

Smith was with the USFL's Philadelphia (later Baltimore) Stars for three seasons (1983-85), handling special teams the first year and quarterbacks and wide receivers the next two years when the team captured USFL titles.

He spent the next 11 seasons, from 1986 to 1996, as the offensive coordinator and quarterbacks coach with the New Orleans Saints. While in New Orleans and later New England, he coached with current Jaguars offensive line coach Paul Boudreau and wide receivers coach Steve

Walters. Together for nine season, the three totalled 90 wins and made the playoffs six times.

Smith's offenses in New Orleans annually ranked among the league leaders. The Saints ranked second in the NFL in scoring (26.4 points) in 1987 and led the league in third-down conversions in 1988. The Saints allowed only 168 sacks from 1990-96, the fewest in the NFL during that span.

After New Orleans he served with New England for three seasons, as assistant head coach and quarterbacks coach for the first season and tight ends coach for his final two years.

In the NFL, his teams have advanced into the playoffs seven times, as the Saints did so four times (1987-90-91-92 while winning the NFC West title in 1991), the Prowns did so in 1997 and 1998, and the Browns did in 2002. He wrote for NFL.com in 2000.

He was a two-year (1969-70) letterman defensive back at Cal Poly-San Luis Obispo after transferring from Bakersfield (Calif.) Junior College, where he played quarterback in 1966 and 1967. He earned his bachelor's (1971) and master's (1972) degrees in physical education from Cal Poly-SLO, as well as a teaching credential.

Born April 26, 1948, Smith played at Wasco (Calif.) High, where he starred in football, basketball and baseball. He and his wife Dianne, have three sons: Tracy, Tyler, and Nicholas.

COACHING BACKGROUND: Cal Poly-San Luis Obispo 1971, Colorado 1972-73, Southwestern Louisiana 1974-78, Lamar 1979-81, North Carolina State 1982, Philadelphia/ Baltimore Stars (USFL) 1983-85, New Orleans Saints 1986-96, New England Patriots 1997-99, Cleveland Browns 2001-03, Southern California 2004, Jacksonville Jaguars 2005





MIKE SMITH **DEFENSIVE COORDINATOR**

JAGUARS: 3RD SEASON

Mike Smith enters his third year as defensive coordinator for the Jaguars. In his second year last season, Smith led the defense to the NFL's top ranking in red zone efficiency and his squad ranked seventh in scoring defense. His run defense continue to be stout, allowing only seven rushing touchdowns last season after ranking second in the NFL in 2004.

Leading the way for Smith's 11th-ranked defense was the defensive tackle tandem of Marcus Stroud and John Henderson, who both earned trips to the Pro Bowl. Stroud, in his second consecutive trip, finished with 80 tackles and 4.5 sacks. Henderson, who earned his first honor, led the linemen with 98 tackles and 5.5 sacks.

Linebacker Mike Peterson led the defense in tackles for the second consecutive season with 178 and Rashean Mathis, who earned defensive player of the week honors, and Donovin Darius combined for 10 interceptions and four fumble recoveries.

Smith was named the Jaguars' defensive coordinator on January 21, 2003. A veteran of 24 years of coaching, Smith, 45, has experience in one form or another with almost every position on defense and on special teams.

Prior to joining the Jaguars, he spent the previous four seasons with the Baltimore Ravens, helping them to their Super Bowl championship in 2000. The Ravens' 2000 defense set an NFL 16-game record by allowing only 165 points. From 1999 to 2001, Smith was the Ravens' defensive assistant/defensive line coach, and in 2002 he was the linebackers coach, replacing Jack Del Rio, who became defensive coordinator of the Carolina Panthers. In 2002, Smith coached All-Pro Ray Lewis and Pro Bowler Peter Boulware, who had his finest NFL season, and he was instrumental in the development of second-year pro Ed Hartwell, who made a team-leading 196 tackles. From 1999 to 2001, Smith worked on all aspects of the defensive game plan and also assisted with special teams.

A native of Daytona Beach and a player in the Canadian Football League, Smith had a 12-year stint at Tennessee Tech (1987-98), the last three as the defensive coordinator. He joined the Tennessee Tech staff as defensive line coach, then served as special teams coordinator from 1988 to '95. He tutored the line for nine seasons before being promoted to defensive coordinator and linebackers coach in 1996. With Smith as defensive coordinator, the Golden Eagles' defense finished in the top 10 in the nation in both 1997 and '98. In 1998. Smith was promoted to defensive coordinator/assistant head coach.

Before joining Tennessee Tech, Smith was the defensive line coach and recruiting coordinator at Morehead (Ky.) State. He served as a part-time assistant coach at San Diego State in 1982, and then spent the next three seasons (1983-85) coaching the Aztecs' linebackers. It was at San Diego State where he worked with Brian Billick, who brought him to Baltimore in 1999.

Smith played linebacker for the Winnipeg Blue Bombers of the CFL in 1982. He played collegiately at East Tennessee (1977-81), where he was named defensive MVP twice at linebacker. As a senior, he led the team with 186 tackles. Smith was a star athlete at Father Lopez High in Daytona Beach and earned All-State honors as a linebacker in 1975. He was born November 30, 1959 in Chicago. He and his wife, Julie, have a daughter, Logan (5/13/00), and live in Jacksonville.

COACHING BACKGROUND: San Diego State 1982-85, Morehead State 1986, Tennessee Tech 1987-98. Baltimore Ravens 1999-2002, Jacksonville Jaguars 2003-05





Pete Rodriguez was brought to Jacksonville on February 9, 2004 as the Jaguars' special teams coordinator. In the process of the 2004 season, Rodriguez turned his special teams unit into one of the best in the AFC.

Rookie placekicker Josh Scobee was selected in the fifth round of the NFL draft and under Rodriguez's tutelage connected on 24 of 31 field goals and all 21extra point attempts. He earned AFC Special Teams Player of the Week honors after hitting all four field goal attempts at Indianapolis including the 53-yard game winner.

Chris Hanson returned after missing most of 2003 to punt 84 times for 42.8-yard average, ranking sixth in the AFC with 28 punts inside the 20. The kickoff coverage team drastically improved under Rodriguez. The Jaguars ranked tops in the AFC, allowing opponents to start at the 25 yard line.

Rodriguez, 65, is a veteran of 17 NFL coaching seasons, including six with the Seattle Seahawks. In 2003 he left his mark on the Seahawks' unit, highlighted with Alex Bannister being named to the Pro Bowl. Rookie kicker Josh Brown connected on 22 of 24 field goal attempts inside the 48-yard line. Tom Rouen placed 29 punts inside the 20 against only three touchbacks.

He is widely regarded as one of the top special teams coaches in the NFL, as evidenced by being named Special Teams Coach of the Year in 1992 and Special Teams Coach of the Decade in the '90s by the Dallas Morning News. Rodriguez has tutored five Pro Bowl punters.

Rodriguez entered the NFL as the Los Angeles Raiders special teams coach (1988-89), and served in the same capacity with the Phoenix Cardinals (1990-93) before joining the Washington Redskins staff (1994-97). Prior to entering the NFL he worked with the USFL's Michigan Panthers as a defensive line coach from 1983-84. He also coached with the USFL's Denver Gold (1985) and Jacksonville Bulls (1986), while spending one year in the CFL with the Ottawa Rough Riders (1987).

Rodriguez broke into coaching as a graduate assistant at Arizona (1968-69) and later served as defensive coordinator at Western Illinois (1970-73), Florida State (1974-75), Iowa State (1976-78) and Northern Iowa (1986). He served as head coach at Western Illinois from 1979-82.

Born July 25, 1940, he earned his bachelor's and master's degrees from Western State College in Colorado, and a masters of education from the University of Arizona. Rodriguez and his wife, Sherry, have four children, daughters Regina, Marla and Lori, and son John. They also have four grandchildren, Colby, Riley, Nya and Miles.

COACHING BACKGROUND: Arizona 1968-69, Western Illinois 1970-73, Florida State 1974-75, Iowa State 1976-78, Western Illinois (head coach) 1979-82, Michigan Panthers (USFL) 1983-84, Denver Gold (USFL) 1985, Jacksonville Bulls (USFL) 1986, Ottawa Rough Riders (CFL) 1987, Los Angeles Raiders 1988-89, Phoenix Cardinals 1990-93, Washington Redskins 1994-97, Seattle Seahawks 1998-2003, Jacksonville Jaguars 2004-05





One of the top quarterbacks in NFL history, Ken Anderson begins his third season with the Jaguars as quarterbacks coach after serving as the team's wide receivers coach last season. Anderson is in charge of one of the youngest positions on the team with Byron Leftwich, David Garrard and Quinn Gray. The position features Leftwich, who enters his third season in the NFL after passing for just under 3,000 yards and 15 touchdowns, while Garrard started two games with 374 passing yards and three scores last year.

Anderson, 56, played for the Cincinnati Bengals for 16 seasons and was an assistant coach there for 10 years. He joined the team's staff in 1993 and was the quarterbacks coach for three seasons, offensive coordinator from 1996 to 2000, and then quarterbacks coach in 2001-02. Nearly two decades since retiring as a player, Anderson still continues to dominate the Bengals' record book with his career passing marks. He holds the club's all-time marks in completions (2,654), passing yards (32,838) and touchdown passes (197). Twice he has been among the 15 finalists for election to the Pro Football Hall of Fame. He still holds the NFL record for highest completion percentage in a season: 70.55 in 1982. He won four NFL passing titles, which is tied for third-most in NFL history behind Sammy Baugh and Steve Young, and was named four times to the Pro Bowl. He led the league three times in lowest interception percentage, which is tied for second most all-time behind Baugh. Anderson played in 192 games and led the Bengals to an appearance in Super Bowl XVI against the San Francisco 49ers. He had career totals of 2,654 completions in 4,475 attempts for 32,838 yards and 197 touchdowns. He also rushed for 2,220 yards and 20 touchdowns. He is the 24th ranked passer (at 81.9) in NFL history after ranking 10th when he retired.

When Anderson joined the pro coaching ranks as Bengals quarterbacks coach in 1993, he helped quarterback Jeff Blake chip away at a few of his own Cincinnati marks. In 1995, Blake supplanted Anderson in the categories of most completions in a season (326) and most consecutive games with a TD pass (21). He guided Jon Kitna to a single-season record for pass attempts (581 in 2001) and more than 3,000 yards passing in back-to-back seasons.

Until joining the Jaguars, Anderson had played and coached for only the Bengals since completing a record-setting college career at Augustana (III.) in 1970. He was a third-round pick from the small school, the 67th selection in the draft. His 16 years of service as a player (1971-86) are the most in Bengals history. Prior to joining the Bengals as a coach, he worked six years in Cincinnati as a sportscaster. Anderson was born February 15, 1949 in Batavia, III. He has a son, Matt (6/5/75), and two daughters, Megan (10/24/78) and Molly (2/27/83). He and his wife, Cristy, live in Jacksonville.

COACHING BACKGROUND: Cincinnati Bengals 1993-2002, Jacksonville Jaguars 2003-05







Mark Asanovich is in his third season as the strength and conditioning coach for the Jaguars and his 11th season as an NFL coach. In his first two seasons in Jacksonville, the Jaguars have been one of the healthiest and most physical teams in the NFL.

Asanovich, 46, brought to the Jaguars a new strength and conditioning regime that emphasizes individual supervision of player workouts. The cornerstone of his program is to "coach reps rather than merely count reps." It is his belief that players who are coached in the weightroom will develop better results from what is inspected rather than what is expected.

With the support of Jaguars owner Wayne Weaver, Asanovich oversaw a \$300,000 renovation of the Jaguars weightroom since the 2003 offseason conditioning program.

"Wayne Weaver has given us the resources to win and Jack Del Rio and his staff have given us their support," Asanovich said. "The players have responded and have garnered the results."

In 2002, Asanovich was the assistant strength and conditioning coach of the Baltimore Ravens. He was the head strength and conditioning coach of the Tampa Bay Buccaneers from 1996 through

2001, working under former coach Tony Dungy.

Asanovich spent the 1995 season as assistant strength and conditioning coach for the Minnesota Vikings. From 1987 to '95, he was the strength and conditioning coach at Anoka High School (Minneapolis, Minn). In 1984, he began his coaching career as a graduate assistant coach at Ohio State, staying there two years. In 1986 he coached at The Citadel.

Asanovich has published several articles in his field of study and served as a member of the Minnesota Governor's Council on Health & Physical Fitness. He earned a bachelor's degree in education from St. Cloud State and a master's degree in exercise science from Ohio State.

Asanovich was born May 20, 1959 in Duluth, Minn. He played guard and line-backer at Duluth East High School and attended St. Cloud State. He and his wife, Allisen, have two daughters, Haley (8/25/00) and Gracie (11/1/02). They live in Orange Park.

COACHING BACKGROUND: Ohio State 1984-85, The Citadel 1986, Anoka High School (Minn.) 1987-95, Minnesota Vikings 1995, Tampa Bay Buccaneers 1996-2001, Baltimore Ravens 2002, Jacksonville Jaguars 2003-05







Paul Boudreau is in his third year as the Jaguars offensive line coach. One of the team's strengths the last two seasons under Boudreau, the offensive line continued to develop even with the loss of left tackle Mike Pearson after four games last season. The line allowed only 32 sacks while helping the Jaguars to rush for 1,850 yards.

In 2003 the offensive line broke the Jaguars record by allowing only 28 sacks, including only six in the final eight games. Boudreau was instrumental in the development of rookie guard Vince Manuwai and in moving Brad Meester to center after three years at guard. His line blocked for running back Fred Taylor, whose 1,572 yards rushing was a team record.

Boudreau, 56, was hired on January 27, 2003 and brought a reputation as one of the outstanding offensive line coaches in the NFL. He joined the Jaguars from the Carolina Panthers, where he spent two seasons. Under his tutelage, the Panthers set a club record of only 31 sacks allowed in 2001 after giving up 69 the previous year. In 2002, Carolina allowed 44 sacks for the season but none in four games.

In addition to working with the Panthers, Boudreau has overseen stellar offensive lines in New Orleans, Detroit, New England and Miami. He has coached lines that blocked for eight 1,000-yard rushers, including Barry Sanders and Curtis Martin.

His NFL run of success began in 1987 in New Orleans, where the Saints were perennially ranked among the league leaders in fewest sacks allowed. Overall, the Saints placed in the top three in that category four times in Boudreau's seven seasons. In those seven years, New Orleans allowed a total of only 167 sacks (23.9 per season), third lowest in the NFL. In 1992, they surrendered a league-low 15 sacks.

A move to Detroit in 1994 resulted in more

success, as the Lions led the NFL in total offense in 1995, and running back Barry Sanders attained the 1,500-yard rushing plateau in all three of Boudreau's seasons. During Boudreau's stay in Detroit, offensive tackle Lomas Brown and center Kevin Glover were Pro Bowl selections. Boudreau moved to New England in 1997 and coached two seasons with the Patriots. In his first season, he helped the Patriots win their second consecutive division title, a first in franchise history. His offensive line allowed just 30 sacks and ranked fourth in the NFL in sacks allowed per pass attempt (18.7 pass plays/sack). As coach of Miami's offensive line (1999-2000), he developed a unit that paved the way for Lamar Smith to rush for 1,139 yards, giving the Dolphins their first 1,000-yard rusher since 1996, and surrendered just 28 sacks, tied for the fourth-lowest total in the NFL.

Prior to entering the NFL, Boudreau was the offensive line coach for the Edmonton Eskimos of the Canadian Football League from 1983 to '86. As a college coach, he worked at Boston College, Maine, Dartmouth, and Navy. He also spent a season coaching at Oxford (Mass.) High.

Boudreau was born December 30, 1949 in Arlington, Mass. He was a letterman in both football and baseball at Boston College (1971-73). He and his wife, Joan, have a son, Paul (6/2/75), and a daughter, Jill (9/22/77). Paul is an assistant football coach at Brown University. He has a granddaughter Kalyn and grandson Zach.

COACHING BACKGROUND: Oxford (Mass.) High 1973, Boston College 1974-75, Maine 1976-78, Dartmouth 1979-81, Navy 1982, Edmonton Eskimos (CFL) 1983-86, New Orleans Saints 1987-93, Detroit Lions 1994-96, New England Patriots 1997-98, Miami Dolphins 1999-2000, Carolina Panthers 2001-2002, Jacksonville Jaguars 2003-05





Les Ebert is in his second season as Jacksonville's assistant strength and conditioning coach. Ebert is responsible for assisting strength and conditioning coach Mark Asanovich in all areas of the club's strength and conditioning program, which emphasizes individual supervision of player workouts.

Ébert, 32, spent the 2003 season as a part-time assistant strength and conditioning coach in Jacksonville. He, along with Asanovich, helped strengthen the Jaguars' offensive and defensive lines that proved to be the anchor of the Jaguars. In his first season in Jacksonville, the offensive line allowed the fewest sacks in team history and the defense ranked second in the league in run defense.

Prior to joining the Jaguars, Ebert spent three seasons, from 1999 to 2001, as the assistant strength and conditioning coach with the Tampa Bay Buccaneers.

In his three seasons in Tampa Bay, Ebert helped establish arguably one of the fittest squads in the NFL. During his threeyear span, the Buccaneers sent 21 players to the Pro Bowl including Warren Sapp, Derrick Brooks, John Lynch and Mike Alstott, who made three consecutive trips each. Each year the team got stronger as the year progressed. In the final nine games of the regular season from 1999 to 2001 the teams' record was 8-1, 7-2, and 6-3. Those finishes led to three consecutive playoff appearances.

Born October 1, 1972 in Brainerd, Minn., Ebert was strength and conditioning coach at Blaine (Minn.) High School in 1998. In 1997, Ebert served as the Buccaneers' season long strength and conditioning intern.

Ebert earned a bachelor's degree in physical education from the University of Minnesota-Duluth and a master's degree in physical education from Emporia State University (Kan.). Ebert is a certified member of the National Strength and Conditioning Association.

Ebert played center and defensive end at Centennial (Minn.) High School. He and his wife, Rebecca, reside in Orange Park.

COACHING BACKGROUND: Tampa Bay Buccaneers 1999-2001, Jacksonville Jaguars 2004-05







Under Ray Hamilton the Jaguars defensive line has established its identity with the Pro Bowl tandem of Marcus Stroud and John Henderson at tackle. After losing five ends to IR last season, Hamilton will try to cement the position with the addition of unrestricted free agent Reggie Hayward at one end and with the return of Paul Spicer and Rob Meier along with rookie Bobby McCray.

The defensive line combined for 25 sacks last season while allowing only four running backs to rush for over 100 yards. The unit ranked 11th in rushing defense in the NFI

Hamilton is a longtime NFL veteran who played nine years for the New England Patriots and coached 16 years in the NFL before coming to Jacksonville in 2003. He joined the Jaguars after coaching the defensive line for Cleveland for two seasons. In his first season, the Browns tied for fourth in the AFC with 43 sacks. He spent three seasons as New England's line coach (1997-99), and then joined the Jets for the 2000 season. His 1998 defensive line tallied 25 of the team's 36 sacks, the seventh-best total in the NFL, and New England's 1997 defense registered 45 sacks.

Hamilton, 54, served a prior stint as defensive line coach with the Jets (1995-96), where he was instrumental in the development of defensive end Hugh Douglas, who was named the 1995 NFL Defensive Rookie of the Year. Hamilton spent the 1993 and '94 seasons as defensive line coach for the Los Angeles Raiders, where he helped develop Chester McGlockton and the front line of a defense that combined for 83 sacks in his two seasons with the Raiders. In 1992, Hamilton was the defensive line coach at the University of Tennessee, following stints as defensive line coach with the Tampa Bay

Buccaneers (1991) and head coach of the Bay State Titans (1990), a semipro team that featured defensive tackle Eric Swann, the sixth overall choice in the 1991 NFL draft. Hamilton began his coaching career in 1985, spending five seasons as an assistant defensive line coach with New England. He helped the Patriots to their first AFC Championship title and a Super Bowl XX appearance in his first season as a New England coach.

Hamilton was a 14th-round draft choice by the Patriots and a fixture on New England's defensive line from 1973 to '81. He established a Patriots rookie record with seven sacks while starting every game in his first season. Known affectionately as "Sugar Bear" during his playing career, he went on to start a team-record 110 consecutive games and currently ranks fifth on the Patriots' all-time sack list with 54. He played in 132 games in nine seasons.

Hamilton was born January 20, 1951 in Omaha, Neb. He graduated from Oklahoma with a degree in business. He was named All-Conference as a defensive tackle as a junior and senior. Hamilton received a master's degree in public administration in 1977 from Suffolk University while playing for the Patriots.

He has two sons: Kadar (8/24/76) and Damon (6/5/79). Kadar graduated from Stanford and is the Jaguars' BLESTO Scout. Damon graduated from the Wharton School at the University of Pennsylvania. Ray and his wife, Phyllis live in St. Augustine.

COACHING BACKGROUND: New England Patriots 1985-89, Bay State Titans (semipro, head coach) 1990, Tampa Bay Buccaneers 1991, Tennessee 1992, Los Angeles Raiders 1993-94, New York Jets 2000, Cleveland Browns 2001-02, Jacksonville Jaquars 2003-05





Former NFL player and collegiate coach Andy Heck joined the Jaguars coaching staff on February 9, 2004 as the offensive assistant/assistant offensive line coach. Now in his second season in Jacksonville he assists the offensive coaching staff in all aspects of game preparation, and he serves as assistant to Paul Boudreau in coaching the offensive line.

Heck, 38, is a former long-time NFL standout. He recently completed his third season at the University of Virginia, the final year as tight ends coach. He served the previous two seasons as a graduate assistant coach, working with the tight ends.

Heck tutored All-American tight end Heath Miller, who set numerous Atlantic Coast Conference records for a tight end in receiving and scoring. An outstanding blocker, Miller was recently selected in the first round of the 2005 NFL draft by the Pittsburgh Steelers.

Prior to joining the Virginia staff, Heck played in the NFL for 12 seasons as a standout offensive lineman. He finished his playing career with the Washington Redskins, where he played for two seasons. As the starting left tackle in 1999, he blocked for an offense that ranked second in the NFL. From 1994 to 1998, he was a five-year starter for the Chicago Bears. In

1995, he gave up no sacks as part of an offensive line that yielded the fewest sacks in the NFL.

Heck was drafted in the first round (15th overall) by the Seattle Seahawks, where he was a unanimous All-Rookie selection in 1989. A five-year starter with the Seahawks, he played three seasons without missing a snap.

Heck's fifth grade teacher, Marylou Winkler of Annandale, Va., was named NFL Teacher of the Year in January of 1994, after being nominated by Heck. She received \$5,000 from the NFL and the school received a \$10,000 scholarship in both their names.

A 1989 graduate of Notre Dame, Heck received a bachelor's degree in American studies. A first-team All-American, he cocaptained the 1988 national championship team that finished 12-0. Heck started at tight end for the first three seasons at Notre Dame before moving to tackle in spring drills in his senior season.

Heck was born January 1, 1967 in Fargo, North Dakota. He and his wife, Jennifer, have four children: Jonathan, Charlie, Molly and Evelyn, and live in Ponte Vedra Beach.

COACHING BACKGROUND: Virginia 2001-03, Jacksonville Jaguars 2004-05







Todd Howard is in his third season with Jacksonville as the Jaguars' assistant defensive line coach. He assists the defensive coaching staff in all aspects of game preparation, including scouting reports, the statistical analysis of opponents' tendencies and the preparation of playbooks.

He, along with defensive line coach Ray Hamilton, oversee the Jaguars defensive line including Pro Bowl defensive tackles Marcus Stroud and John Henderson. Howard also helps teach the young linemen including Bobby McCray and Anthony Maddox.

Howard, 40, has 11 years of experience coaching in college and four in the NFL, in addition to having played in the NFL for two seasons. He spent three seasons as the linebackers coach at Louisiana Tech, following two years (1998-1999) as a defensive assistant with the St. Louis Rams, who won the Super Bowl in Howard's second season. With the Rams, he assisted with the linebackers in the area of pass-rushing techniques, as well as working on defensive game preparation, film evaluation and quality control.

For one month before joining the Jaguars, Howard was the associate head coach and co-defensive coordinator at Southwest Texas State. He began his coaching career in 1991 at Texas A&M and was a member of three Southwest Conference champion coaching staffs. He coached at Grinnell (Iowa) College from 1994 to '97, and served as the defensive coordinator from 1996 to '97. He was a member of the NFL's minority coaching program with the Washington Redskins in their 1997 training camp, helping on defense.

Howard was a third-round draft choice of the Kansas City Chiefs in 1987, and he played in the NFL for two seasons as an inside linebacker and special teams player. He also played for the Barcelona Dragons of the World League in 1991 and '92. Howard was All-Conference and honorable mention All-America at Texas A&M, where he started for three seasons (1984-86). He received a degree in sociology in 1991 and a master's in human resources in 1995.

Howard was born February 18, 1965 in Bryan, Texas. He and his wife, Susan, have three children: Trey (10/11/91), David (8/10/93) and Ava (8/29/96). They live in Jacksonville.

COACHING BACKGROUND: Texas A&M 1991-93, Grinnell (Iowa) College 1994-97, St. Louis Rams 1998-99, Louisiana Tech 2000-02, Jacksonville Jaguars 2003-05







Mark Michaels was named Jaguars assistant special teams coach on March 2, 2005. He rejoins special teams coordinator Pete Rodriguez, who served along with Michaels in Seattle from 2001 to 2003.

Michaels joined the Seattle Seahawks on February 8, 2001, as assistant special teams coach, and was promoted to special teams coordinator in 2004 after Rodriguez left for Jacksonville.

Last season he coached placekicker Josh Brown, who finished second in the league converting 23 of 25 field goal attempts (92.0 percent) and his squad had the fourth-fewest special teams penalties in the league.

In 2003, his unit featured Pro Bowler Alex Bannister, who helped contribute to 29 punts downed inside the 20, third in the NFL. The Seahawks also led the NFL in lowest opponent punt return average (4.8).

Entering his seventh NFL season, Michaels was the Cleveland Browns quality control coach in 1999 before being promoted to special teams coach for the 2000 season.

Under his guidance, the Browns were second in the NFL in 2000 with four special teams takeaways and were one of five teams without a punt or placekick blocked. Rookie Dennis Northcutt placed sixth in the AFC (10th NFL) with a 10.7 yard punt return average. Punter Chris Gardocki finished fifth in the NFL with a

37.3 net punting average.

Before joining the professional ranks, Michaels spent five seasons coaching at the collegiate level. He coached linebackers and special teams for one season at Massachusetts in 1998, after serving in the same capacity at Brown University for four seasons. He helped coach the Minutemen to the 1998 I-AA National Championship.

Breaking into coaching at New Haven in 1987, he left in 1991 to become the head coach of the Helsinki (Finland) Roosters, guiding them to the Finnish National Championship, before coaching linebackers for the Utah Pioneers of the Professional Spring Football League in 1992-93

A 1986 graduate of the University of Connecticut, Michaels was a two-time All-New England first-team pick and the Yankee Conference Co-Defensive Player of the Year in 1985. He holds UConn's career sack record with 27.

Michaels was born August 15, 1963 in Kingston, Pa. He and his wife, Mary, have a daughter, Grace Elizabeth, and a son, Max.

COACHING BACKGROUND: New Haven 1987-90, Helsinki (Finland) Roosters 1991, Utah Pioneers (Pro Spring League) 1992-93, Brown 1994-97, Massachusetts 1998, Cleveland Browns 1999-2000, Seattle Seahawks 2001-04, Jacksonville Jaguars 2005







Kennedy Pola was named the Jaguars' third running backs coach on January 28, 2005 replacing Anthony Lynn. He is responsible for the development of the Jaguars young running backs behind Fred Taylor. He will be working with young draft picks LaBrandon Toefield, Greg Jones and this year's fourth round pick, Alvin Pearman.

Pola, 41, completed his first season in the NFL with the Cleveland Browns in 2004. Under his tutelage Browns running backs Lee Suggs and William Green combined for 1,329 rushing yards and four touchdowns along with 262 receiving yards and a touchdown.

He joined the Browns after working as running backs coach (2000, 2002-03) and special teams coordinator (2001-03) at the University of Southern California. Pola helped groom running back Justin Fargas, a 2002 NFL second-round draft pick, along with Tom Malone, the 2003 first-team All-Pac 10 punter.

Overall at USC, Pola coached two firstteam all-conference special teams contributors and a second-team All-Pac 10 running back, as well as several honorable mention honorees. He helped the Trojans capture the Associated Press 2003 National Championship.

Pola began his collegiate coaching career as a graduate assistant at UCLA (1992-93) and helped the Bruins reach the Rose Bowl in his final season. He then spent three seasons as running backs coach at San Diego State, guiding two rushers, Wayne Pittman (1994) and

George Jones (1995), to 1,000-yard seasons. Pola also worked with the special teams in 1996, when the Aztecs produced a first-team All-America punter, Noel Prefontaine, as well as the Lou Groza Award (nation's top place-kicker) runner-up, Peter Holt. After two seasons as running backs coach at the University of Colorado, Pola returned to San Diego State and spent the 1999 season as line-backers coach.


A four-year standout at Southern California (1982-85), Pola started at full-back for four seasons after being moved from linebacker during his freshman year.

Pola comes from a football family. His brother, Al, played collegiate football at Penn State (1985-87). He has two nephews, Troy Polamalu (Pittsburgh Steelers) and Nicky Sualua (Dallas Cowboys, Cincinnati Bengals), who have played in the NFL, and three additional nephews who played Division I-A college football.

Pola was born on Nov. 22, 1963 in Pago Pago, American Samoa, and was named after John F. Kennedy, who was assassinated the day Pola was born. He earned a bachelor's degree in history from USC in 1987. Pola and his wife, Diane, have three sons: Kennedy Christopher, Matthew Aoatoa and Raymond Trey.

COACHING BACKGROUND: Crespi (Calif.) High 1986-88, Westlake (Calif.) High 1989-91, UCLA 1992-93, San Diego State 1994-96, Colorado 1997-98, San Diego State 1999, Southern California 2000-03, Cleveland Browns 2004, Jacksonville Jaguars 2005





Alvin Reynolds is in his third season as the Jaguars defensive backs coach. The secondary features one of the strongest pair of safeties in the AFC in Donovin Darius and Deon Grant. Third-year pro Rashean Mathis continues to make strides as a bonifide star at cornerback under Reynolds.

In the secondary, Reynolds has an infusion of new talent to mold including draft picks Scott Starks, Gerald Sensabaugh and Chris Roberson. Last year's sixth round draft choice Chris Thompson looks to make a move in the lineup along with veterans Terry Cousin and Kenny Wright.

Reynolds has over a decade of NFL coaching experience, developing his craft in Denver, Baltimore and Carolina under such coaches as Wade Phillips, Mike Shanahan, Ted Marchibroda, George Seifert and John Fox.

Reynolds, 46, was hired by the Jaguars as the defensive backs coach in 2003 after spending four seasons (1999-2002) as a defensive assistant with the Panthers. He was in Baltimore for the first three seasons of the Ravens franchise (1996-1998), serving as secondary coach. He began his coaching career as a defensive assistant in Denver, spending three seasons with the Broncos (1993-95). During his career, Reynolds has worked with some of the top defensive backs in the NFL, including safeties Steve Atwater and Dennis Smith in Denver and Rod Woodson in Baltimore. In Carolina, he worked with then-defensive coordinator Jack Del Rio, helping with tape breakdown, game plan preparation and statistical tendencies. He also assisted with the Panthers' secondary. Reynolds began his coaching career at his alma mater, Indiana State, in 1982 as a graduate assistant. He was named the team's secondary coach in 1983, and in 1990 became

assistant head coach and recruiting coordinator, in addition to serving as secondary coach. He coached two All-America players, including former NFL star Vencie Glenn.

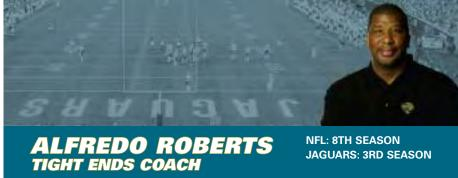
As a player at Indiana State (1978-81), Reynolds starred at strong safety and received two votes for the Heisman Trophy as a senior. His four-year career statistics included 225 tackles, 21 passes defensed, five fumble recoveries and five interceptions. In addition to his football accomplishments, Reynolds was president of the University Club and served as a member groups, including several President's Committee on Ethnic Diversity, the Indiana Black Expo, the Charles T. Hyte University Center and the Minority Students Retention Program Committee. While in Denver, he was active in 100 Black Men of America, which emphasizes education and job training.

Reynolds was born June 24, 1959, in Pineville, La. He attended West Jefferson High School in Harvey, La., and was an All-America football player and two-time Most Valuable Player on the track team. He received a degree in business management from Indiana State in 1982 and a master's degree in political science from the school in 1990. Reynolds and his wife, Carla Antonia, reside in St. Augustine with son Alvin Jr. (9/2/85) and daughter Ana Gabriella Naomi (6/12/02).

COACHING BACKGROUND: Indiana State 1982-92, Denver Broncos 1993-95, Baltimore Ravens 1996-98, Carolina Panthers 1999-2002, Jacksonville Jaguars 2003-05







Alfredo Roberts is in his third season as Jaguars tight ends coach. Roberts was considered one of the best blocking tight ends during his six-year NFL playing career. With the Jaguars he tutors veterans Kyle Brady and Todd Yoder, in addition to promising young players in George Wrighster and Brian Jones.

Roberts attended the University of Miami from 1983 to 1987 where he received a degree in Criminal Justice. While at Miami he was a member of two national championship teams. The first was under Howard Schnellenberger in 1983, which was the school's first championship, and again in 1987 under Jimmy Johnson. Roberts played on five bowl teams for the Hurricanes, in two Orange Bowls, two Fiesta Bowls and one Sugar Bowl.

Selected in the eighth round of the 1988 draft by the Kansas City Chiefs, Roberts played tight end for the Chiefs for three seasons. He joined the Dallas Cowboys in 1991 and was part of the two Super Bowl champion teams under Jimmy Johnson, in 1992 and 1993. Roberts played in all 16 games for five straight seasons until his career ended in 1994 following a 1993 foot injury.

Roberts co-owned a successful restaurant in Dallas, Cowboy Café, from 1993 until starting his coaching career in 1999. In 1999 he joined the inaugural coaching staff at Florida Atlantic University under Schnellenberger. Roberts served as the receivers coach for his last two years on the staff before joining the Jaguars in 2003.

While Roberts maintains a busy schedule he still finds time to give back. In 1991 the Home Sweet Home Foundation was established. Roberts heads the charity that is committed to providing residential and ancillary services to individuals with physical, mental and emotional challenges. He also is on the board of directors of Hands On Broward, a charity which mentors children of prisoners.

Roberts and his wife, Angel, have been married 14 years and have three children: twin sons Avery and Austin (12/3/95) and daughter Alyssa (6/10/00). They live in Jacksonville.

COACHING BACKGROUND: Florida Atlantic 1999-2002, Jacksonville Jaguars 2003-05







Brian VanGorder was named linebackers coach for the Jaguars on January 10, 2005 after four seasons as Georgia's defensive coordinator. VanGorder inherits a wealth of talent with the Jaguars with starters Mike Peterson, Akin Ayodele and Daryl Smith, along with Greg Favors, Jorge Cordova and rookie draft pick Pat Thomas.

VanGorder, 46, was named defensive coordinator and linebackers coach at Georgia in 2001, after serving the 2000 season as defensive coordinator at Western Illinois.

Last season, the Bulldogs finished 10-2 under VanGorder, including a 24-21 win over Wisconsin in the Outback Bowl to finish ranked seventh in the nation. His defense ranked eighth in the nation and ninth in points allowed.

In 2003, he was named the winner of the Frank Broyles Assistant Coach of the Year Award as the nation's top assistant coach after being a finalist for the honor in 2002. VanGorder was part of a staff that led Georgia to a four-year record of 42-10, one SEC championship, two SEC eastern division titles, three consecutive bowl game victories, and three straight national top-six finishes.

He helped mold the 2003 SEC Eastern Division Champion Bulldog defense that finished second nationally in scoring defense, fourth in total defense and sixth in passing defense. He was also part of the 2002 Bulldog defense that finished first in the SEC and fourth nationally in scoring defense, first in the SEC in red zone defense, and allowed only 31 second half points in the final seven games of the season. In addition, the Bulldogs finished 13-1, won the SEC Championship and Sugar Bowl, and were ranked third in the nation.

In 2002 he was also named the seventh recipient of the Valvoline Southern Sports Tonight Assistant Coach of the Year award.

Under VanGorder six defensive players have been drafted in the first two rounds of the NFL draft including DT Johnathan Sullivan, S Thomas Davis and DE David Pollack in the first round, and LBs Boss Bailey and Odell Thurman and S Sean Jones in the second round.

VanGorder, who is a former head coach at Wayne State University, also served as defensive coordinator at Central Michigan in 1998-99.

His Western Illinois defense in 2000 was ranked 12th nationally in Division I-AA in both passing defense and total defense, and allowed only 17.6 points per game in compiling a 9-2 record. He also coached LB Edgerton Hartwell, 2000's Buck Buchanon Award winner as the best defensive player in Division I-AA.

Prior to CMU, VanGorder was the assistant head coach and defensive coordinator at Central Florida for one season and was the linebacker coach and special teams coordinator for two seasons.

From 1992 to 1994, VanGorder served as the head coach at his alma mater, Wayne State University. In 1993, his team recorded the first winning season in over a decade.

VanGorder was born April 17, 1959 in Jackson, Mich. He and his wife, Pollie, have five children: Molloy, Morgan, Mack, Montgomery and Mallone.

COACHING BACKGROUND: Grand Valley State 1989-91, Wayne State 1992-94, Central Florida 1995-97, Central Michigan 1998-99, Western Illinois 2000, Georgia 2001-04, Jacksonville Jaguars 2005







Steve Walters was named the Jaguars wide receivers coach on January 28, 2005 after six seasons with the Tennessee Titans. He inherits the most intriguing prospect in Jaguars history in first round pick Matt Jones. Walters will attempt to convert Jones from college quarterback to NFL receiver like he did with the Titans' wide receiver, Drew Bennett.

Walters' corps includes five-time Pro Bowler Jimmy Smith along with Reggie Williams, Troy Edwards, Ernest Wilford Cortez Hankton and Jones.

Walters, a 33-year veteran of coaching, including 22 in the NFL, completed his sixth season with the Titans as wide receivers coach. Walters joined the Titans coaching staff in 1999 after spending two seasons as wide receivers coach with New England.

Last year, Titans WR Derrick Mason became the only player in franchise history to record four consecutive 1,000-yard receiving seasons, as he tallied 96 receptions for 1,168 yards and seven touchdowns. Walters also has developed young talent as Drew Bennett had a career-year with 80 receptions for 1,247 yards and 11 touchdowns.

The maturation of Mason over the last four seasons led to eye-popping numbers. His four year totals (4610 yards on 343 receptions and 29 touchdowns) are the among the best in the franchise in 40-years. Walters has developed Bennett, who came to the Titans as a walk-on player at UCLA as a part-time quarterback and wide receiver, into the perfect complementary receiver to Mason.

In 2001, the Titans tandem of Derrick Mason and Kevin Dyson totaled 1,953 yards and 16 touchdowns. The 16 touchdowns ranked third in the league among receiving tandems. Additionally, Mason and Dyson each posted 100-yard performances in the same game in consecu-

tive weeks – a feat that had not been accomplished since 1961.

Walters spent two coaching stints with New England. He began his NFL coaching career with New England in 1992, serving as defensive backs coach for three seasons before serving as wide receivers coach with the New Orleans Saints for 11 seasons (1986-96). During his tenure in New Orleans, his wide receivers set the record for most single-season receptions in franchise history.

Walters began his coaching career as a graduate assistant at VirginiaTech in 1971. After two seasons, he accepted his first full-time position coaching receivers at Tampa University in 1973. He coached the defensive backs for two seasons at Northeast Louisiana before moving on to Morehead State as the quarterbacks and receivers coach. From 1977-78, Walters served as wide receivers coach at the University of Tulsa. In 1979, he coached quarterbacks at Memphis State before spending two seasons as secondary coach at Southern Methodist.

Born June 16, 1948 in Springdale, Ark., Walters played defensive back at the University of Arkansas. He lettered in football and basketball at Springdale High in Arkansas. He earned his bachelor's degree at Arkansas and added his master's degree in physical education from Morehead State in 1976. Steve and his wife Susan are the parents of two children, Kirk and Kasey.

COACHING BACKGROUND: Virginia Tech 1971-72, Tampa 1973, Northeast Louisiana 1974-75, Morehead State 1976, Tulsa 1977-78, Memphis State 1979, Southern Methodist 1980-81, New England Patriots 1982-84, Alabama 1985, New Orleans Saints 1986-96, New England Patriots 1997-98, Tennessee Titans 1999-2004, Jacksonville Jaguars 2005





Charles Bailey brought 23 years of scouting and front office experience with him when he was named the Jaguars' director of pro personnel on May 13, 2003. He continues to upgrade the Jaguars roster in 2005. Since his arrival, the team has signed several key unrestricted free agents during the offseason, including Deon Grant and Greg Favors (both of whom started for the Carolina Panthers in the 2003 Super Bowl), in addition to Reggie Hayward and Todd Yoder. His unrestricted free agent signees this offseason include Reggie Hayward, Kenny Wright and Tony Williams.

Bailey is responsible for overseeing the scouting and evaluation of all pro personnel, as well as advance scouting. He spent 14 seasons with the Pittsburgh Steelers and New Orleans Saints, helping both of those teams to several playoff appearances.

Bailey was the Saints' assistant general manager of football operations from 1999 to 2001, and spent the 2002 season as the organization's director of community affairs/assistant director of government affairs. As the Saints' assistant general

manager, Bailey was responsible for scouting and evaluating talent for the Saints around the NFL, as well as college scouting and other administrative duties. He also served as a member of the executive board for the 2002 Super Bowl Host Committee in New Orleans.

Bailey was with the Steelers from 1989 to '99 and was an integral part of the club's Super Bowl XXX appearance after the 1995 season. In his 10 years with the Steelers, he served three years in college scouting and seven years as the club's propersonnel coordinator. Bailey joined the Steelers following eight years of scouting with National Football Scouting, Inc. (1981-88).

A native of Winston-Salem, N.C., Bailey spent six years on the coaching staff at Winston-Salem State (1975-1980). He attended North Carolina Central, where he was a scholarship student-athlete from 1969 to '73. After graduation, he earned his master's degree from North Carolina A&T. Bailey and his wife, Carolyn, have three children, daughters Kahmil and Aundrea, and a son, Charles.

JAGUARS SAFETIES SCORES

In 10 seasons; the Jaguars have scored nine safeties on defense and special teams.

· · · · · · · · · · · · · · · · · · ·	· ·	
DATE	OPPONENT	RESULT
Sept. 26; 1999	vs. Tennessee	Hentrich runs out of endzone
Oct. 3; 1999	at Pittsburgh	Ball out of endzone
Oct. 3; 1999	at Pittsburgh	Smeenge sack of Stewart in endzone
Nov. 11; 2001	vs. Cineinnati	Brackens sack of Kitna in endzone
Dec. 30; 2001	vs. Kansas City	Stryzinski runs out of endzone
Oct. 27; 2002	vs. Houston	Westmoreland blocked punt out of endzone
Nov. 24; 2002	at Dallas	Meier tackle of Tucker in endzone
Nov. 21; 2004	vs. Tennessee	Favors sack of McNair in endzone
Dec. 12; 2004	vs. Chicago	Smith sack of Hutchinson in endzone





GENE SMITH DIRECTOR, COLLEGE SCOUTING

After seven years as a Jaguars college scout, Gene Smith was promoted to director of college scouting in 2000, and he has guided the team's NFL draft for the last five years. His responsibilities include the scouting and evaluation of hundreds of college players on an annual basis, as well as directing a staff of seven college scouts. Smith also has some additional pro personnel responsibilities, including the evaluation of selected unrestricted free agents.

Smith is one of 17 staff members who celebrated their 10th anniversary with the Jaquars last year.

Smith was previously the team's college scout responsible for the southeast United States. He joined the Jaguars on May 1, 1994 and was originally the team's scouting representative for the northeast with the BLESTO scouting combine, which he joined in February 1994. He was the southeast regional scout for BLESTO in 1995 before becoming solely the southeast regional scout for the Jaguars, Smith

had previously been an assistant coach at the college level for eight years. He worked at Edinboro University from 1989 to 1994, serving as an assistant coach, recruiting coordinator, and strength and conditioning coordinator. From 1986 to '88 Smith worked at Ohio University, where he began his college coaching career as a graduate assistant and later served as an assistant coach.

Smith graduated from Heidelberg University, serving as captain of the football team while playing as a defensive lineman. He graduated in 1986 with a degree in education and in 1987 received his master's degree with emphasis in athletic administration from Ohio University. He also served as a captain of the Monroeville (Ohio) High School football team, under head coach Steve Ringholz.

Born December 31, 1963, Smith is a native of Monroeville, Ohio. He and his wife, Debbie, have two daughters, Alana Rose and Carlie Grace. They live in Fleming Island.



ASSISTANT DIRECTOR, PRO PERSONNEL

Louis Clark was promoted to assistant director, pro personnel on May 13, 2003 after serving as a college scout for the Jaguars since 1997. A former wide receiver for the Seattle Seahawks and Green Bay Packers, Clark assists Charles Bailey in the scouting and evaluation of pro personnel.



He handles the advance scouting, and also assists in college player evaluation.

Clark attended Mississippi State, where he played wide receiver from 1983 to '86. He graduated with a degree in educational psychology in 1994. Clark was selected in the 10th round of the 1987 college draft by the Seahawks. He played six seasons in Seattle. In 1993, Clark signed with Green Bay as an unrestricted free agent and spent his final season with the Packers.

Following his playing career, he spent four years in private business. Clark was born July 3, 1964 in Tupelo, Miss. He and his wife, Carla, have a son, Antonio, and a daughter, Antonece. They live in Jacksonville.



Terry McDonough was named a Jaguars executive scout on May 13, 2003. He scouts the top collegiate players throughout the country. Additionally, McDonough does crosschecks, attends all major all-star practices and selective spring player workouts of the top draft-eligible players. He also has some additional pro personnel responsibilities.

McDonough joined the Jaguars from the Baltimore Ravens, for whom he scouted the eastern half of the country for the previous three years as the Ravens' eastern college supervisor. He also helped evaluate free agent prospects for the propersonnel department during the free agency period, working with James Harris.

A Boston native, McDonough began his NFL scouting career with an internship with the San Francisco 49ers in 1989. Following his graduation from Massachusetts with a sports management degree, he was named player personnel director of the Barcelona Dragons of the World League in 1990. While with the

Dragons (1990-92), McDonough handled a variety of personnel assignments, serving as West Coast scout for the league and helping each team prepare for the WFL drafts. McDonough toured both NFL and CFL training camps to grade potential WFL players. The 1991 Barcelona team finished with a 9-3 record, losing the league title to London in the World Bowl. The following season, the Dragons captured the European title.

In 1992, McDonough was hired by the Cleveland Browns as the southeast area scout, and he moved to Baltimore with the franchise in 1996.

At Hingham (Mass.) High School, McDonough was All-Conference as a running back in football as well as in baseball, and he also lettered in basketball. He transferred to Bridgton Academy, where a serious knee injury that required reconstructive surgery ended his playing career. McDonough has three children, Patrick, Caroline, and Brendan, and lives in Raleigh, N.C.





TIM MINGEY EXECUTIVE SCOUT

Tim Mingey has been with the Jaguars since 1994, serving as a college scout for nine years before being named executive scout in 2003. He has the responsibility of scouting the southeast region of the United States. Additionally, Mingey does selective crosschecks and attends all major all-star practices and spring player workouts of the top draft-eligible players. He also coordinates the post-draft college free agency process and has some additional pro personnel responsibilities.

Mingey is one of 17 staff members who celebrated their 10th anniversary with the Jaguars last season.

Before joining the Jaguars, Mingey spent 11 years as a college assistant coach and then 10 years as a recruiting coordinator. His college coaching career began in 1973 as defensive coordinator/inside linebackers coach at St. Joseph College (Ind.), where he had been a three-year varsity letterman as a defensive

sive back. He was a graduate assistant at Western Michigan from 1974 to '75, then served as defensive coordinator at Loyola Academy in 1976 before returning to Western Michigan as an assistant coach from 1977 to '81. In 1982, Mingey was coach of the secondary at East Carolina, and in 1983 he coached at Miami (Ohio) University as defensive coordinator/inside linebackers coach.

In 1984, he was named the recruiting coordinator at the United States Military Academy. He served there until 1987, and then spent 1988 to '90 as recruiting coordinator atTennessee. In 1991, Mingey returned for three more years at the U.S. Military Academy before joining the Jaguars.

Mingey received a bachelor of science degree in physical education from St. Joseph College in 1972 and a master of arts in physical education in 1976 from Western Michigan. Mingey was born January 1, 1950 in Chicago.



ANDY DENGLER REGIONAL SCOUT

Andy Dengler has been a Jaguars college scout since 1998. Since 2003, he has been responsible for scouting the midwest United States. Dengler

joined the Jaguars from the National Football Scouting combine, where he was an area scout in the northeast and mid-Atlantic regions the previous four years. He has some additional pro personnel responsibilities as well.

40



Previously, he was an assistant head coach, offensive line coach and defensive backfield coach at St. Joseph's (Ind.) College (1992-95); offensive coordinator, interim head coach and offensive line coach at Tiffin University (1990-92); a graduate assistant at Bowling Green (1988-90); and an assistant high school coach in Circleville, Ohio.

He received a degree in history at Heidelberg College and a master's in secondary education at Bowling Green. He was born Sept. 9, 1963 in Berea, Ohio, He and his wife, April, live in Circleville, Ohio, with their daughters Emily and Abigail.



Chris Driggers is in his eight year in scouting with the Jaguars. He has been a college scout for six years following two years as a scouting assistant and three years in football operations. He scouts the southwest United States for the Jaguars and has some additional pro personnel responsibilities.

Driggers joined the Jaguars on October 11, 1994 as the salary cap administrator, assisting in preparing player contract proposals, salary cap administration and negotiating player contracts. He became a scouting assistant in 1998, assisting in the evaluation of free agents and college and pro players. He is one of 17 staff members who celebrated their 10th anniversary with the Jaguars last season.

Driggers, a native of Jacksonville, graduated from the University of Alabama with a degree in finance. He and his wife, Alyson, have three sons, Thomas, Travis and Tyler.



Kadar Hamilton was hired on June 21, 2004, as the southeast area scout for the BLESTO scouting organization. He is responsible for providing evaluations, background and resources on draft eligible players to the team. A former strong safety and special teams player, Hamilton attended training camps with the St. Louis Rams and New England Patriots. His NFL Experience

also includes a stint with the NFL Europe League's Barcelona Dragons.

Following his pro playing career, he spent four years in the private sector. Kadar's father, Ray, is the Jaguars defensive line coach.

Hamilton earned a bachelor's degree in economics from Stanford University in 1998. He has a 4-year old son, Xander, and lives in Smyrna, Ga.





Marty Miller is in his fourth season with the Jaguars, joining the organization on February 21, 2002 as the team's scouting assistant. As a regional scout he works the northeast United States, as well as the scouting of players in the Canadian Football League. Previously, Miller assisted in the pro scouting department, evaluating players in the NFLEL, the CFL, the Arena League and

doing some advance scouting of NFL teams

and their practice squads.

Miller previously worked as director of football administration for the Los Angeles Xtreme of the XFL. He has also worked as a staff assistant for the San Diego Chargers and the Kansas City Chiefs. He is the son of Les Miller, a longtime NFL personnel director, and he has a brother, Matt, who coaches at Kansas State. A graduate of Pacific Christian College, Miller was born on February 28, 1969. He and his wife, Kerinda, live in Jacksonville with daughter, Channing.



ART PERKINS REGIONAL SCOUT

Art Perkins joined the Jaguars as their West Coast region scout on May 13, 2003. He spent six years in the same capacity with the Baltimore Ravens. Perkins' experience as a professional football player, coach, and administrator spans more than 30 years. He also has some additional pro personnel responsibilities.

A fourth-round draft choice of the Los Angeles Rams in 1962, Perkins was named to the All-Rookie team as a running back. His playing career lasted nine years as a running back for the Rams (1962-64) and in the CFL with the Winnipeg Blue Bombers from 1964 to '66

and Edmonton Eskimos from 1967 to '70.

Perkins landed his first coaching job in 1972 as offensive coordinator for the semipro L.A. Mustangs. He directed the Mustanas' offense before ioining Compton (Calif.) College, where he spent 24 years. Perkins started out as an offensive coach (1974-77) before being promoted to director of cooperative education. In that position (1977-79), he coordinated a program between upper level management of large American companies and college students to provide the students with practical experience and training that would enhance their employment opportunities after gradua-



tion. Beginning in 1979, Perkins served as a physical education professor and head football coach at Compton College. He also held the title of athletic director from 1979 to '89. Perkins served as a personnel scout for the New York Jets (1994-96) before joining the Ravens in 1997. With both the Jets and Ravens, he worked closely with James Harris.

He received a master's degree from Pepperdine University and also attended California State University at Dominguez Hills and North Texas State. He and his wife, Elise, have a son, Jacque. They live in Los Angeles.



LARRY WRIGHT SCOUT

Larry Wright Jr. was hired as a scout on February 1, 2003. He assists in scouting college players, evaluating players in the Arena League, scouting NFL restricted and unrestricted free agents and evaluating players on other teams' rosters, as well as assisting in advanced scouting of Jaguars' opponents.

Wright was the head coach at Ringgold (La.) High School in 2001 and '02, and previously was a graduate assistant at

Grambling, a scouting intern with the Baltimore Ravens, and a strength and conditioning coach for the Grambling basketball team.

He earned a degree in sociology at LouisianaTech, where he was a three-year letterman and team captain, and received a master's degree in sports administration at Grambling. He and his wife, Vincincia, have a daughter, Victoria. They live in Jacksonville.



Chris Prescott was promoted to scouting assistant on May 13, 2003 after serving as a scouting intern for the previous year. He assists in the day-to-day operations of the scouting department, as well as some college scouting and the evaluation of unrestricted NFL free agents and players in the NFL Europe League, Canadian Football League and Arena League. He also works with and hosts unrestricted free agents in the spring.

Prescott played safety for four years at

Western New England (Springfield, Mass.), where he received a degree in sport management. A native of Bridgeport, Conn., he interned for the Bridgeport Bluefish minor-league baseball team (1999) and for Madison Square Garden (2000), where he worked for the Hartford Wolfpack (New York Rangers minor-league hockey affiliate) and the New England Seawolves (Arena League). Prescott was born October 28, 1979. He is single and lives in Jacksonville.





Mike Perkins is the Jaguars' video director, and his primary responsibilities include compiling and editing all game and practice tapes for coaches' analysis, cataloging NFL game tapes and producing "cut-ups." He also manages all video equipment and design of the Jaguars'

video department, including implementing the team's state-of-the art Pinnacle

editing system. Perkins was one of 17

staff members who celebrated their 10th anniversary with the Jaguars last season.

Perkins was hired by the Jaguars on May 12, 1994 after serving as video coordinator for three years at Syracuse. Prior to that, he served with the Tampa Bay Buccaneers as assistant video director from 1987 to '90. Perkins was born May 24, 1967 in Tuscaloosa, Ala. Perkins and his wife, Jennifer, live in Jacksonville.



Drew Hampton was named equipment manager on July 2, 1998 after serving one year as assistant equipment manager. His responsibilities include ordering, issuing and maintaining all uniforms and footwear, players' protective equipment, coaches' and support staff apparel, as well as ordering and maintaining all field equipment and supervising its transport for home and away games. In 2004, Hampton was named the National Football League's "Equipment Manager of the Year" by vote of his peers, and was pre-

sented the Whitey Zimmerman Award.

Jacksonville, Before coming to Hampton had worked in the New York Jets' equipment room on a part-time and full-time basis since he was 13 years old. His father, Bill Hampton, was the Jets' equipment manager for 39 years until retiring in 2001 (he moved to Florida and now assists his son on game days). Drew's brother Bill Jr. was vice president of operations for the Cleveland Browns, and another brother, Clay, is the equipment manager for the Jets. Hampton was born July 29, 1966 in Long Island, N.Y. He and his wife, Janine, have three daughters: Paige, Peyton and Haley.





Michael Ryan has been the Jaguars' head athletic trainer since June 1, 1994, after serving as assistant athletic trainer/physical therapist for the New York Giants since May 1988. In 2003, Ryan and his staff won the prestigious Ed Block Courage Award, given to the NFL's top athletic training staff.

This is his 18th season in the NFL and Ryan is one of 17 staff members who celebrated their 10th anniversary with the Jaguars.

Ryan is president of the Professional Football Athletic Trainers' Society Research and Education Foundation and the author of numerous sports medicine articles. He continues to lecture on various sports medicine topics throughout the United States and in Mexico and Europe, and he was the keynote speaker at the grand opening of the Kennedy Space Center Rehab and Fitness Center. His career has included working as an athletic training intern with the Giants during preseason

training camps from 1984 to '86.

Ryan attended Central Connecticut State, where he received a bachelor's degree in athletic training in 1985. He was a scholarathlete, earning six varsity letters in cross country, indoor and outdoor track. He also earned a degree in physical therapy from the University of Connecticut in 1988.

An avid runner, Ryan has participated in countless unique races and triathlons, including Ironman Triathlons in Hawaii (1994), New Zealand (1996), Canary Island (1998), Brazil (2000) and Idaho (2004), the Escape from Alcatraz Triathlon, and the 2002 World Championship Duathlon, in which he finished 14th in his age group. Other races include the 1992 and '99 Running with the Bulls in Pamplona, Spain, the Race Up the Empire State Building in New York and the 1996 Boston Marathon. Ryan was born February 5, 1963 in Framington, Mass. He and his wife, Samantha, live in Ponte Vedra.



Devin Bonik joined the Jaguars as the assistant to the coaching staff/special projects on April 10, 2003. He works directly with the coaching staff providing administrative support as well as acting as a liaison between coaching and other departments

within the organization. He coordinates schedules for mini-camps, training camp and the regular season, as well as the calendar for the entire year. He also works with the coaches in providing statistical



analysis and putting together the scouting reports for upcoming opponents.

Bonik came to the Jaguars from Forever Sports Inc., a company he founded in 1987 that operates residential youth football camps featuring instruction from NFL players and college coaches. In 14 years, more than 25,000 youth attended football camps held in 17 NFL cities. Bonik

was an assistant coach at Oklahoma State in 1985 and '86, after serving as an administrative assistant at Conoco Oil from 1982 to '84. He received a degree in business administration in 1982 from Oklahoma State, where he played outside linebacker for three seasons under Jimmy Johnson. Bonik was born May 16, 1961 in Corning, N.Y. He is single and lives in Jacksonville.



Dr. Carlos Tandron is in his fifth season the Jaguars' head team physician after

HEAD TEAM PHYSICIAN

Dr. Carlos landron is in his fifth season as the Jaguars' head team physician after serving as the Jaguars' associate orthopaedic surgeon from 1995 to 2000. He is responsible for all orthopaedic matters dealing with injuries to joints and muscles, as well as surgical procedures.

Dr. Tandron is a graduate of Georgia Tech University and Emory Medical School in Atlanta, and he did his internship and residency at Emory University Affiliated Hospitals. He maintains a private practice at Jacksonville Orthopaedic

Institute and is a member of the active staff at Baptist Medical Center. He is a member of the NFL Team Physician Society, the American Board Orthopaedic Surgeons and American Medical Association, Dr. Tandron is a team physician for Jacksonville University, Florida Community College-Jacksonville and Bishop Kenny High School. Dr. Tandron was born July 3, 1958 in Santa Clara, Cuba. He and his wife, Jenny, have two sons, Carlos and Max, and two daughters, Alexia and Marissa.



Dr. David Murray is in his 11th season as the team's chief medical officer. He is responsible for all matters dealing with

illnesses and non-orthopaedic injuries for the players, coaching and administrative staffs.

Dr. Murray is a graduate of Yale University and the West Virginia



University School of Medicine. He did his internship and residency in internal medicine at Shands Jacksonville, and is board certified in internal medicine, sports medicine and geriatrics. A director of Emergency Resources Group, Dr. Murray actively practices emergency medicine at its six hospitals in northeast Florida. Sports medicine has long been an interest of Dr. Murray. He was involved with the Jacksonville Tea Men of the North American Soccer League (1980 to '81) and the Jacksonville Bulls of the USFL (1984 to

'86). Presently a member of the Jacksonville Sports Medicine program, he is involved in the pre-participation screening of public school athletes in the area, as well as college athletes at Jacksonville University and the University of North Florida.

Born July 7, 1947 in Spencer W. Va., Dr. Murray and his wife, Cynthia are active in the preservation of the historic San Marco section of Jacksonville. They are the parents of a son, David, and a daughter, Lida.



Dr. Andy Ruffett received his bachelor's degree from Dartmouth College in 1974 (magna cum laude) and received his Ph.D in clinical psychology from Purdue University in 1980. Since completing his internship training at the Indiana University Medical Center, he has worked as a clinical psychologist and neuropsychologist in a variety of inpatient and out-


patient settings.

He has been in full-time private practice in Jacksonville since 1988, specializing in adult neuropsychological assessment.

Dr. Ruffett has been married for 31 years to his wife, Susan, who is a reading coach for teachers in the Duval County School System. He and his wife have two grown children.









DR. BRUCE STEINBERG ASSOCIATE ORTHOPAEDIC





Scott Loft, who joined the organization in August 2002, was named executive director of ticket sales and marketing for the Jaguars in 2004. He is responsible for all aspects of ticket sales, including season and group ticket sales, sales management, ticket operations, customer service, premium seat sales and service, and ticket marketing.

Prior to joining the Jaguars, Loft was vice president of sales for the Nashville Predators of the National Hockey League. He was one of the first employees of the expansion team and was responsible for forming the ticket sales and service departments in an attempt to sell 12,000 season tickets in six months to gain the NHL franchise. The Predators sold more than 12,000 tickets in that

time, the first NHL or NBA franchise to do so. The Predators played to more than 90 percent capacity and received a 95 percent "outstanding" or "good" customer service rating from their fans during Loft's four seasons with the franchise. Before joining the NHL, he spent one season as vice president of ticket sales for the Chicago Wolves of the International Hockey League, and nine seasons as director of ticket sales of the NBA's Philadelphia 76ers.

Loft received a bachelor's degree in sports administration from Ball State in 1988 and a master's degree in sports management from Temple in 1990. He lives in Fleming Island, Fla. with his wife Cathy and nine-year old son Josh.



After serving four years as director of security for the Jaguars, Skip Richardson was named director of football operations in 1999 before being promoted to executive director this year. He oversees all

administrative matters for the football operations department, including player programs, team travel and security, as well as coordination and management of the team's facilities. He is a member of the NFL security task force that was established after September

48



11, 2001. Richardson also worked with Paul Tagliabue's staff regarding security for Super Bowl XXXIX in Jacksonville.

In 2000, the Jaguars were honored with the "Most Outstanding Player Development Program" award at NFL meetings in San Diego.

A veteran of 23 years in law enforcement, Richardson joined the Jaguars on July 21, 1995. He still directs every phase of security for the team, as well as handling security matters involving the NFL office. He works closely with local, state and federal law enforcement agencies. Richardson was previously a police S.W.A.T. team supervisor for the Jacksonville Sheriff's Office and planned security for all special events held in Jacksonville, such as the annual Florida-

Georgia game, the Gator Bowl and the Jazz Festival. Richardson retired as a supervisor from the Jacksonville Sheriff's Office in 1995.

He received a degree in criminology from Florida State University. A native of Jacksonville, Richardson is active in the Police Athletic League. Richardson in past years has been active in Big Brothers/Big Sisters and the Jacksonville Symphony Guild. He is a member of the American Society for Industrial Security, National Association of Chiefs of Police, and the Florida Association of Licensed Investigators.

Richardson was born December 31, 1953. He and his wife, Ann, have a son, Brett, and a daughter, Kristen.



Bruce Swindell is responsible for the development, procurement, implementation and management of computer-related technology and training within the Jaguars organization. This support extends to all facets of the organization, and includes database and application development and support, network administration, help desk support and hardware maintenance.

Promoted to executive director this year, Swindell guided the development of the team's award-winning website (www.jaguars.com) when it went online in 1996. Swindell joined the Jaguars on November 29, 1994, following 21 years of

service in the U.S. Navy. Prior to joining the Jaguars, he managed a software development and maintenance facility and served as a database administrator in Charleston, S.C. During his Naval career, he served in various locations throughout the United States and the world, including lceland, Puerto Rico and the British Indian Ocean Territories.

Swindell was born December 1, 1954 in Woodbury, N.J., and received a degree in business administration from Limestone College in Gaffney, S.C. He and his wife, Jane, have a son, Wade, and a daughter, Erica.







MACKY WEAVER EXECUTIVE DIRECTOR, CORPORATE SPONSORSHIP

Macky Weaver was named to the position of executive director in May of 2004. He is responsible for overseeing the sales and service of all sponsor inventory associated with the Jaguars and Alltel Stadium.

In addition, he is responsible for the sales of the Jaguars media department, including Jaguars radio and TV broadcasting as well as jaguars.com, the team's website. Unique to the NFL, this allows the Jaguars unprecedented con-

trol of the sales efforts of the team.

He originally joined the Jaguars on May 15, 1994 as an account executive in corporate sponsorship. He was promoted director of corporate sponsorship in December of 1997.

Weaver was born May 21,1965 in Atlanta and moved to Jacksonville in 1976. He received a degree in economics from the University of Georgia in 1987. He and his wife, Reppard, have two sons, Jimmy and Evans.



TIM BEACH DIRECTOR, SPECIAL EVENTS/PROMOTIONS

Tim Beach is in his first season as director of special events/promotions. He is responsible for Jaguars game operations, including the game day entertainment, promotions, large screen video displays, audio operations, half-time events, cheerleading team, mascot programs, and most of the Jaguars nongame events.

He came to the Jaguars on April 4th, 2005 from the New York Islanders Hockey Club and New York Dragons Arena Football Club where he was the vice president of game operations and events. He started his career in 1989 with the New York Yankees, as the assistant director of video operations. He joined the Islanders in 1992 as the team's first-ever director of game events. In 1998 he left the Islanders for the Mighty Ducks of Anaheim to become the manager of game entertainment. He returned to the Islanders in January of 2001. He has worked over 2,500 professional sporting events and has been a part of the game



day personnel of the Jets, Yankees, New York/New Jersey Metrostars, New York Rangers, World Cup of Soccer (1994), and the World Cup of Hockey (1996, 2004).

Beach graduated from Quinnipiac

College in Hamden, Conn. in 1990 with a degree in mass communications. He was born on May 17, 1968 in Kings Park, N.Y. He is single and resides in Jacksonville.



Timothy Bishko has been the director of ticket operations for the Jaguars since 2000. He is responsible for ticket operations and ticket distribution. Bishko joined the Jaguars in September 1994 as a ticket specialist, and he worked his way up the ranks to his current position. Prior to joining the Jaguars, he was an intern in the athletic department at Jacksonville

University.

Bishko received an associate degree in sports administration from Becker College in 1991 and a bachelor's degree in sport management from the University of Massachusetts in 1994. He was born November 3, 1971 in Hadley, Mass. Bishko is single and lives in Jacksonville.



Jennifer Perkins served as director of creative services since May 2, 2002 until being named director of marketing this year. She had been the Jaguars' manager of creative services for the previous two years. She is responsible for advertising and marketing initiatives for ticket sales, corporate sponsorship and event promotions, as well as brand management for the team.

Prior to joining the Jaguars, she worked for Cook Marketing Communications for

seven years. She was an account executive for the last four years and handled the Jaguars' account from 1997 to 2000 until joining the team.

Perkins graduated from Hollins College in Roanoke, Va. in 1993 with a degree in communications. She was born on July 24, 1971 in Rochester, Minn. and grew up in Jacksonville. Perkins and her husband, Mike, live in Jacksonville.





CHRIS SINCLAIR DIRECTOR, BROADCASTING

Chris Sinclair was named director of broadcasting on January 14, 2004. He oversees the combined efforts of the Jaguars television and radio productions, as well as other special broadcast projects. In addition to overseeing creative and production aspects of all programming, he is also responsible for the maintenance and supervision of the Jaguars Television Network, and works in conjunction with the Jaguars' television partner to create and execute programming.

The Jaguars broadcasting department has received three Emmy Awards for

excellence in sports television programming. Sinclair also co-produces the Jaguars Radio game broadcasts.

Sinclair joined the Jaguars in 1994, and has served as a production assistant, the executive radio producer, and the manager of broadcasting in his 11 years with the club.

He graduated from the S.I. Newhouse School of Public Communications at Syracuse University with a degree in broadcast journalism.

Sinclair was born April 27, 1972 in Arlington Heights, Illinois. He and his wife, Kristina, live in Jacksonville.

JAGUARS TOPS IN RED ZONE DEFENSE IN 2004

The Jaguars led the NFL in red zone defense in 2004. They allowed opponent to score a touchdown only 38.3 percent of the time in the red zone.

RK	TEAM	POSS	PTS	TD	FG	TD PCT
1.	Jacksonville Jaguars	47	178	18	17	38.3
2.	Bakimore Ravens	4 5	173	18	16	40.0
3.	New Englad Patriots	49	176	20	12	40.8
4.	Chicago Bears	54	211	23	17	42.6
5.	Buffale Bills	4 5	200	20	20	44.4
6.	Arizona Cardinals	51	227	23	21	45.1
7.	Philadelphia Eagles	4 6	184	22	10	47.8
	Indianapolis Colts	46	193	22	13	47.8



JAGUARS STAFF



ALISA ABBOTT

EXECUTIVE ASSISTANT TO VP OF COMM. & MEDIA



TICKETING ACCOUNTANT



MATT BIRNIE

COORDINATOR, TEAM TRAV
EL/SALARY CAP ADMIN.



NYREE BOWEN

COORDINATOR,
COMMUNITY RELATIONS



QUENTIN BULLOCK
HELP DESK TECHNICIAN



SHAWN BURNS
FAN SERVICES EXECUTIVE



JAKE BYE
SALES EXECUTIVE



KITTY CASH

EXECUTIVE ASSISTANT TO SR VP STADIUM OPS/CFO



DANNY CHAMPAGNE
WEB DESIGNER/CRM
ADMINISTRATOR



RHONDA CHARLES

EXECUTIVE ASSISTANT,
LEGAL/DEVELOPMENT



JASON DEAN
HELP DESK
COORDINATOR



BRIAN D'ERRICO
ASSISTANT CONTROLLER



SANDY DODD

MANAGER, EXECUTIVE OFFICE



BONITA DOLL

EXECUTIVE ASSISTANT TO DELORES BARR WEAVER



FAN SERVICES MANAGER



MASCOT COORDINATOR









54

JAGUARS STAFF



MANAGER, RADIO



MULTIMEDIA SPECIALIST



ANGELA GARRY MANAGER, ACCOUNTING



LISA GILLEENY ADMINISTRATIVE ASSISTANT, FOOTBALL OPS/FACILITIES



SHANNON GRAY PROGRAMMER ANALYST



BRETT GREENE ASSISTANT VIDEO DIRECTOR



DIANA GREENSTEIN MANAGER, HUMAN RESOURCES



STEVE HALL WEBMASTER



CARYN HART ACCOUNT REPRESENTATIVE CORPORATE SPONSORSHIP



CYNDI HAWKS ADMINISTRATIVE ASSISTANT, FOUNDATION



NICOLA HAYES ACCOUNT COORDINATOR, CORPORATE SPONSORSHIP



GARY HIATT SR. ACCOUNT EXECUTIVE, MEDIA SALES



NANCY HOEY EXECUTIVE ASSISTANT TO EXECUTIVE OFFICE



BRIAN HOPKINS SALES EXECUTIVE



BILL HOUSTON SR. ACCOUNT EXECUTIVE, CORPORATE SPONSORSHIP



DANA HUETHER EXECUTIVE ASSISTANT TO HEAD COACH



FAN SERVICES EXECUTIVE

JEFF IMPERIAL MANAGER, TELEVISION



KIM JACKSON-SELVIG

ADMINISTRATIVE ASSISTANT, CORPORATE SPONSORSHIP MANAGER, MEDIA SALES

JAGUARS STAFF



DANA JOHNSON SALES SUPPORT/SPECIAL PROJECTS MANAGER



VIC KETCHMAN SENIOR EDITOR, jaguars.com



OFFICE SERVICES



HOLLY KUNKEL SR. COORDINATOR, HUMAN RESOURCES



LORI MASON EXECUTIVE ASSISTANT TO VP PLAYER PERSONNEL



TIM McCARTHY SR. ACCOUNT EXECUTIVE, CORPORATE SPONSORSHIP



ANGELA MEANS RECEPTIONIST



AMY MENENDEZ COORDINATOR, SUITE SERVICES



TERESA MICHAEL EXECUTIVE ASSISTANT TO SR VP BUSINESS DEVELOP.



CHRIS MILLMAN COMMUNITY RELATIONS ASSISTANT



GEORGE PELLICER ASSISTANT EQUIPMENT MANAGER



DAVID PIKE TICKET OPERATIONS REPRESENTATIVE



SPONSORSHIP ACCOUNTANT



GREG READ PROGRAMMER ANALYST



SALES EXECUTIVE



HUMAN RESOURCES GENERALIST



COORDINATOR, COMMUNICATIONS



COORDINATOR, COMMUNICATIONS



OFFICE SERVICES/ TELEX COORDINATOR



JIM SCOTT TICKET OPERATIONS MANAGER



JAGUARS STAFF



VOICE OF THE JAGUARS



MARK SHAINBROWN SENIOR SALES EXECUTIVE



JOE SHEEHAN ASSISTANT ATHLETIC TRAINER



SR. ACCOUNT EXECUTIVE, MEDIA SALES



ADMINISTRATIVE ASSISTANT, COLLEGE/PRO SCOUTING



KERRI SOLOMON COORDINATOR, MARKETING



JIM SORENSON ASSISTANT EQUIPMENT MANAGER



SENIOR SALES EXECUTIVE



ANDRE' TUCKER ASSISTANT ATHLETIC TRAINER



BAHATI VAN PELT MANAGER, PLAYER RELA-TIONS/YOUTH FOOTBALL



TRACY VAN SLYKE ADMINISTRATIVE ASSISTANT, TICKET SALES/MARKETING



ASSISTANT VIDEO DIRECTOR



TIM WALSH SR. MANAGER, SALARY CAP ADMIN/FINANCIAL FORECAST



MIKE WEBB MANAGER, TECHNICAL SERVICES/SUPPORT



ACCOUNT EXECUTIVE, CORPORATE SPONSORSHIP



PAM YONGE EXECUTIVE ASSISTANT TO SR. VP FOOTBALL OPS



MANAGER, CHEERLEADERS




WHAT TO LOOK FOR IN 2005

- The Jaguars to have a winning season in back-to-back years and for the sixth time in 11 years in the NFL.
- Marcus Stroud to return to the Pro Bowl for a third straight year and for John Henderson to go to the Pro Bowl for the second consecutive season.
- Fred Taylor to have his fourth consecutive 1,000 yard season and sixth in his eight seasons in the NFL. With 552 all-purpose yards in 2005, Taylor would surpass 10,000 career all-purpose yards and would be the second Jaguars player to do so. He enters 2005 with 9,448 yards.
- Jimmy Smith to have his ninth 1,000-yard season of his career. Smith currently ranks 12th all-time with 792 career receptions and 14th all-time with 11,264 receiving yards. With 59 catches, he will move into the top seven in all-time receptions and with 882 receiving yards will move into the top 10 in receiving yards.
- Donovin Darius to lead the secondary in tackles for the eighth consecutive season and to have over 100 tackles for the seventh time in eight seasons.
- Donovin Darius to break the Jaguars career record for interceptions, held by Aaron Beasley with 15. Darius enters 2005 with 14 career interceptions.
- Brad Meester to extend his team record of starting all 80 career games since being drafted in 2000.
- Mike Peterson to lead his team in tackles for the fourth consecutive season and to surpass 100 tackles for the sixth time in seven seasons in the NFL. With 127 tackles, he would surpasses 1,000 tackles for his career.
- Akin Ayodele to record his fourth consecutive 100-tackle season with the Jaguars. He has averaged 130 tackles a season and at that rate will become only the third Jaguar to surpass 500 career tackles in Jacksonville.
- Deon Grant to start all 16 games for the fifth consecutive season and record at least two interceptions for the fifth straight season.
- <None>

NFL HEAD COACHES WITH NFL PLAYING EXPERIENCE


Jack Del Rio has the second longest playing tenure in the NFL among active head coaches. He played 11 season in the NFL. Here are the current head coaches with the longest stay in the NFL as a player:

COACH	YEARS IN NFL	COACH	YEARS IN NFL
Mike Tice	14	Marty Schottenheime	er 6
Jack Del Rio	11	Jeff Fisher	4
Herman Edwards	10	Bill Cowher	4
Jim Haslett	9	Tony Dungy	3
Mike Mularkey	9		





JACKSONVILLE JAGUARS PLAYERS



HEIGHT: 6-0 WEIGHT: 225

COLLEGE: WASHINGTON **BIRTHDATE:** MAY 6, 1981

BIRTHPLACE: **BOYNTON BEACH, FLORIDA ROOKIE FREE AGENT 2004 HOW ACQUIRED:**

NFL EXPERIENCE: **1ST YEAR**





RICH ALEXIS RUNNING BACK

GAMES PLAYED/STARTED: 2004 (ps) **NFL TOTALS**: 0 games, 0 starts

TRANSACTIONS: Signed as a rookie free agent on 4/25/04 ... Waived on 9/5/04 ... Signed to practice squad 9/6/04.

PRO: Well-built running back who started 22 games in college, rushing for 2,371 yards and 28 touchdowns ... Spent the entire 2004 season on the Jaguars practice squad after being waived in final cuts ... Will look to add depth in the backfield and on special teams in 2005 ... One of three players from Washington on the Jaguars roster ...

2004: Signed by the Jaguars as an undrafted rookie in 2004 ... Waived in final cuts at training camp and resigned to the practice squad ... Spent the entire season on the Jaguars practice squad ... Rushed for 55 yards on 31 carries with one touchdown in four games during the preseason.

COLLEGE: Started the first seven games of senior year, leading team with 566 rushing yards and four touchdowns ... Added 163 yards on 15 receptions ... As a junior played in 11 games, starting eight contests, leading the team with 688 yards and 10 touchdowns ... Added 266 receiving yards ... Played in every game as a

sophomore, starting three and finished with 391 yards and five touchdowns ... Tallied 109 receiving yards ... Played in every game as a freshman, starting four, leading the team with 738 yards and nine touchdowns with 38 yards receiving ...

CAT FACT

> One of three players on the Jaguars roster who played together at Washington. The others are wide receiver Reggie Williams and offensive tackle Khalif Barnes.

Majored in film study.

PERSONAL: Single ... Lives in Coral Springs, Fla. ... Played one season at Pope John Paul II High in Coral Springs, Fla. ... Rushed for 700 yards and 13 touchdowns as a senior ... Full name: Richard Alexis.

THE FIRST TEN SEASONS

	Here's how NFL expansion teams fared in their first 10 seasons:									
	TEAM	YEARS	RECORD	PCT	TEAM	YEARS	RECORD	PCT		
	Miami	1966-75	82-55-3	.596	Carolina	1995-04	71-89-0	.444		
ı	Jacksonville	1995-04	82-78-0	.513	Seattle	1976-85	68-81-0	.402		
ŝ	DaWas	1960-69	67-65-6	.507	Atlanta	1966-75	46-90-4	.343		
į	Cineinnati	1968-77	70-69-1	.504	Tampa Bay	1976-85	46-102-1	.312		
i i	Minneseta	1961-70	64-70-7	.479	New Orleans	1967-76	34-102-5	.259		

HEIGHT: 5-9 WEIGHT: 195

COLLEGE: KANSAS STATE
BIRTHDATE: FEBRUARY 9, 1978
BIRTHPLACE: EULESS, TEXAS

HOW ACQUIRED: VETERAN FREE AGENT 2004

NFL EXPERIENCE: 2ND YEAR



GAMES PLAYED/STARTED: 2003 (14/0), 2004 (5/0)

NFL TOTALS: 19 games, 0 starts

TRANSACTIONS: Signed by San Francisco as an undrafted rookie free agent on 4/27/01 ... Waived by San Francisco 8/30/01 ... Signed by Minnesota 3/27/02 ... Released by Minnesota on 9/1/02 ... Signed to Jaguars practice squad 11/5/02 ... Signed by Jacksonville 9/16/03 ... Waived on 9/5/04 ... Signed as a free agent on 12/1/04.

PRO: Talented young running back and kick returner who will compete for time at running back and on special teams ... Stepped in for an injured Jermaine Lewis and developed into one of the better kick returners in the NFL ... Starred in NFL Europe in the spring of 2003, setting a league record for kickoff return yardage (915) ... Resigned by the Jaguars on Dec. 5, 2004 after originally signing on Jan. 7, 2003 ...

2004: Appeared in five games after being resigned on Dec. 1 ... Originally waived in final cuts on Sept. 5 ... Served as primary kickoff and punt returner after Jermaine Lewis was injured ... Returned 15 punts for 144 yards (9.6-yard average) with two fair catches ... Returned 11 kickoffs for 210 yards (19.1-yard average) and caught two passes for eight yards ...

2003: Appeared in 14 games after taking over for the injured Jermaine Lewis in week three ... Finished the season ranked fourth in AFC in punt returns with a 12.0 average and 15th in kickoff returns with a 20.3 average ... Broke the team's single season record for kickoff return yardage with 831 yards on 41 attempts ... Broke team's single-season records for KORs, topping 33 by Shyrone Stith in 2000. Also rushed one time for five yards and caught one pass for six yards ... In first NFL game at Indianapolis Sept. 21, had one punt return for no yards and two KORs for 84 yards, including 61-yarder in fourth guarter that set up team's only TD ... Caught three passes for 20 yards, including fiveyard TD pass from Byron Leftwich for first NFL touchdown Nov. 12 at Baltimore ... Also returned two punts for five yards (two FC) and five kickoffs for 94 yards (29 long) ... Totaled 119 all-purpose yards ... Returned two punts for 41 yards (one FC),

CAT FACTS

- In 1998, became the only player in college football to return punts for touchdowns in three-straight games and to twice return punts for touchdowns in back-to-back games
- Starred in NFL Europe League in spring of 2003, leading league in combined yards

including season-best 27-yarder with 1:28 remaining to set up game-winning TD Nov. 9 vs. Indianapolis ... Returned two punts for 67 yards (three FC) Nov. 23 at N.Y. Jets ... Returns included a 52-yarder that is tied for fifth longest in team history. Also returned four kickoffs for 74 yards (25 long) ...

2002: Had two stints on Jaguars' practice squad during the regular season ... Signed to Jaguars' practice squad on Nov. 5 and released on Nov. 12 ... Re-signed to practice squad on Dec. 17 for final two weeks ... Spent preseason with Minnesota Vikings but waived on Sept. 1 (had been



signed on March 27) ...

2001: Spent training camp with San Francisco 49ers but waived on Aug. 30 ... Out of football in the fall ... Signed by 49ers as an undrafted rookie on April 27.

COLLEGE: Four-year starter as a recordsetting kick returner ... Returned punts for 1,646 yards and seven touchdowns during his career, setting a school and Big 12 record ... Ranks second in NCAA history for career punt return yards ... In 1998, became the only player in college football to return punts for touchdowns in three-straight games and to twice return punts for touchdowns in back-toback games ... Rushed for 783 yards on 168 carries with eight touchdowns during his career ... Also caught 12 passes for 142 yards with two TDs and returned 10 kickoffs for 269 yards ... Sidelined with an ankle injury for four games as a senior in 1998 when he started three of nine games ... Selected All-America first-team by America Football Coaches Association and second-team from The Sporting News as a junior ... Finalist for Mosi Tatupu Award, given annually to the nation's top special teams player ... First team All-Big 12 and earned Big 12 Player of the Week honors twice ... As a sophomore, named first-team All-America by Football Writers Association and The Sporting News and first-team All-Big 12 ... Scored four TDs on punt returns, breaking school and conference records ... Played in 10 games as a freshman mostly on special teams ... Returned 30 punts for 403 yards and a TD, ranking second in Big 12 and 16th in nation ... Redshirted as a true freshman in 1994 ... Majored in social science.

PERSONAL: Single ... Lives in Liberty, Mo. ... Attended Liberty (Mo.) High School, where he rushed for 1,471 yards and 19 touchdowns as a senior while earning All-America honors ... First team All-Conference at running back and defensive back as a junior and senior ... Once gained 287 yards on 18 carries and scored six touchdowns in a game ... All-Conference centerfielder in baseball ... Actively supports team community initiatives and teammates initiatives ... Participates in charity golf events ... Full name: David Allen.

DAVID ALLEN'S NFL STATISTICS

REGULAR SEASON									
RUSHING	GP/GS	NO	YDS	AVG	LG		TD		
2003 Jacksonville	1 4 ⊁ 0	4	8	2.0	6		0		
2004 Jacksonville	5∤ 0	0	0	0.0	0		0		
NFL totals: 2 years	19⊬ 0	4	8	2.0	6		0		
RECEIVING	GP/GS	NO	YDS	AVG	LG		TD		
2003 Jacksonville	14/ O	6	60	10.0	31		1		
2004 Jacksonville	5⊁ 0	2	8	4.0	5		0		
NFL totals: 2 years	19⊬ 0	8	68	8.5	31		1		
KICKOFF RETURNS	S GP/GS	NO	YDS	AVG	LG		TD		
2003 Jacksonville	14/ O	41	831	20.3	61		0		
2004 Jacksonville	5∤ 0	11	210	19.1	25		0		
NFL totals: 2 years	19⊬ 0	52	1;041	20.0	61		0		
PUNT RETURNS	GP/GS	NO	FC	YDS	AVG	LG	TD		
2003 Jacksonville	14/ O	27	15	324	12.0	52	0		
2004 Jacksonville	5∤ 0	15	2	144	9.6	32	0		
NFL totals: 2 years	19/ 0	42	17	468	11.1	52	9		



HEIGHT: 6-0 WEIGHT: 209



42 MARCELL ALLMOND CORNERBACK

GAMES PLAYED/STARTED: 2004 (0/0)

NFL TOTALS: 0 games, 0 starts

TRANSACTIONS: Signed by Baltimore as a rookie free agent on 4/30/04 ... Waived by Baltimore on 8/31/04 ... Signed to Jaguars practice squad on 12/8/04.

PRO: Quick and physical corner with good speed, who is looking to add depth to the defensive secondary ... Signed with the Baltimore Ravens as an undrafted rookie free agent in 2004 ... Went to training camp with Baltimore, and was released August 31 ... Signed by Jacksonville Dec. 8 and spent the final four weeks of the season on the Jaguars practice squad ... Allocated by the Jaguars to the Hamburg Sea Devils of the NFL Europe League ... Played in all 10 game and started two. Led team with 65 tackles, three interceptions, three forced fumbles and one sack ...

2004: Spent the final four weeks of the 2004 season on the Jaguars practice squad ... Signed as an undrafted rookie free agent by Baltimore before being released August 31 ... Former wide receiver who was converted to cornerback after his sophomore year at the University of Southern California.

COLLEGE: Two-year starter at cornerback after moving from wide receiver ... Recorded 30 receptions for 477 yards and two touchdowns as a freshman and sophomore ... Tallied 86 tackles (68 solo), 10

passes defensed and four interceptions in final two seasons on defense ... Added 18 career kickoff returns for 374 yards ... Also competed in hurdles and the decathlon on

CAT FACT

While at USC, Marcell recorded 30 receptions for 477 yards and two touchdowns, 86 tackles and two interceptions and added 18 kickoff returns for 374 yards

the track team ... Majored in public policy and management.

PERSONAL: Single ... Lives Los Angeles, Calif. ... Attended St. Paul High in Sante Fe Springs, Calif. ... Earned 1998 Super Prep All-America and USA Today All-USA honorable mention honors ... Recorded over 900 yards receiving and intercepted five passes as a senior ... Also lettered in basketball ... Full name: Marcell Trevon Allmond.





VETERANS



HEIGHT: 6-2
WEIGHT: 246

COLLEGE: PURDUE

BIRTHDATE: SEPTEMBER 17, 1979
BIRTHPLACE: IRVING, TEXAS

HOW ACQUIRED: 3RD ROUND OF 2002 DRAFT

NFL EXPERIENCE: 4TH YEAR



51 AKIN AYODELE LINEBACKER

GAMES PLAYED/STARTED: 2002 (16/3), 2003 (16/16), 2004 (16/16)

NFL TOTALS: 48 games, 35 starts

TRANSACTIONS: Originally drafted in the third round (98th overall) of the 2002 draft.

PRO: Quick and versatile athlete who is expected to continue playing an integral role in the Jaguars' 2005 defense ... Can play both strongside and weakside linebacker, as well as defensive end in passing situations ... Ranked second on team in tackles each of the last two years with 150 and 131, respectively ... Has seven takeaways and six sacks in three seasons ...

2004: Ranked second on the team for the second consecutive season with 131 tackles (82 solo), surpassing 100 tackles for the third consecutive season ... Tallied two sacks, one forced fumble, one fumble recovery and blocked one field goal ... In the season opener recorded eight tackles (six solo) and one forced fumble Sept. 12 at Buffalo ... Recovered one fumble with eight tackles (six solo) Sept. 19 against Denver ... Made nine tackles (seven solo) Oct. 10 at San Diego ... Had career game on Oct. 17 against Kansas City with teamhighs of two sacks (of Trent Green) and 15 tackles (nine solo) ... Collected second double-digit tackle total of season on Nov. 14 against Detroit with 11 tackles (six solo) ... Recorded first career blocked field goal (of Kris Brown) in regular-season home Dec. 26 against Houston ... Recorded eight tackles and one for a loss Dec. 12 vs. Chicago ... Finished season with nine tackles (six solo) Jan. 2 at Oakland ...

2003: Ranked second on the team with a career-high 150 tackles (97 solo), surpassing 100 tackles for second straight year ... Notched two interceptions and three fumble recoveries for five takeaways, tied for

third most in a season in team history ... Tied for third in AFC among defensive players with three fumble recoveries ... Made a team-high 11 tackles (eight solo), including one sack (of Rodney Peete), an interception off Jake Delhomme (returned for 13 yards) and one QB pressure in the season opener Sept. 7 at Carolina ... Registered his first career TD Nov. 2 at Baltimore when he picked up a fumble and raced 15 yards for aTD to tie the game at 10 ... Grabbed his second interception of the year in the season finale Dec. 28 at

CAT FACTS

- Akinola is an African word that means "a warrior who has gone through many wars and has never been defeated"
- > Worked as a Dallas Cowboys ballboy while in high school in Texas

Atlanta (off Michael Vick) returning it two yards ... Started all 16 games at linebacker for the first time in his career ...

2002: Finished rookie season fourth on team with 108 tackles (51 solo) and second in special teams tackles with 13 (tied) ... Marked only fifth rookie in Jaguars history to make 100 tackles on defense ... Played in all 16 games, making three starts at strongside linebacker ... Also saw considerable playing time as a rush end on passing downs ... Added three sacks, one interception, two forced fumbles, two passes defensed, one tackle for loss and led team with 13 QB pressures ... Made first NFL start at strongside linebacker in second



NFL game on Sept. 15 at Kansas City because of injury to Eric Westmoreland, making seven tackles on defense and one on special teams ... Had season's best game Dec. 8 vs. Cleveland, making 10 tackles, one interception (offTim Couch) and one sack (of Couch). Interception was his first, and he returned it 22 yards to set up a field goal for a 20-14 lead just prior to Cleveland's lastplay, Hail Mary pass for the victory ... Was 89th player drafted overall.

COLLEGE: Three-year starter as a rush end ... Transferred from Coffeyville (Kan.) Community College ... Named first-team All-Big Ten as a senior and second-team All-Conference as a sophomore and junior ... Tied with Jeff Zgonina (1989-92) for second on school's all-time list with 29 sacks, topped only by Roosevelt Colvin (33, 1995-98) ... Ranks fourth on school list with 54 tackles behind the line, surpassed only by Keena Turner (58, 1976-79), Colvin (61) and Zgonina (72) ... Finished his career with 194 tackles (131 solo), five fumble recoveries, four forced fumbles and 11 pass deflections ... Played in three bowl games: 2001 Sun, 2000 Rose and 1999 Outback ... All-Big Ten firstteam selection and team Most Valuable Player as a senior in 2001 ... Started every game at strongside defensive end ... Ranked second in the conference with nine sacks and 20 tackles for loss (and sixth on school's season list) ... Recorded 64 tackles (48 solo) with two fumble recoveries and three forced fumbles, and deflected four passes ... Secondteam All-Big Ten selection by both league's coaches and media as a junior ... Second on team with two interceptions and tied for third with six pass deflections ... Recorded 66 tackles (38 solo) with two fumble recoveries ... Second-team All-Big Ten Conference choice

by the media, adding honorable mention from coaches as a sophomore ... Started every game at right defensive end, making 64 tackles (45 solo) with 11 sacks and 19 tackles for loss ... Only Roosevelt Colvin (12.5 in 1997 and 15 in 1998) and Jeff Zgonina (13 in 1992) had more sacks in a season ... Named second-team All-Mission and Conference Defensive Player of the Year as a redshirt freshman at Coffeyville (Kan.) Community College ... Totaled 101 tackles, with seven sacks, three forced fumbles and three fumble recoveries ... Redshirted as a freshman in 1997 ... Graduated in 2001 with a double major in sports psychology and law and society.

PERSONAL: Single ... Lives in Irving, Texas ... Attended MacArthur High in Irving, Texas, where he was first-team All-District as senior after making 35 tackles and five sacks and catching eight passes for 242 yards as a tight end ... Named Jaguars 2003 Walter Payton Man of the Year nominee ... Named NFL Extra Effort Award winner for the month of November in 2003 ... Named the 2003 Blue Cross/Blue Shield Community Champion of the Year, where \$2,500 was donated to the Muscular Dystrophy Association on his behalf ... Makes regular visits to Wolfson Children's Hospital and local elementary and middle schools Actively supports Foundation's Playbooks ... Supports the charitable efforts of his teammates ... Akinola is an African word that means "a warrior who has gone through many wars and has never been defeated" ... Name pronounced: AY-kin ay-DELL ... Full name: Akinola James Ayodele.

AKIN AYODELE'S NFL STATISTICS

REGULAR SEASON											
TACKLES	GP/GS	TKL	SOLO	ASST	ST	SACKS	FF	FR			
2002 Jacksonville	16⊬ 3	108	51	57	13	3.0	2	0			
2003 Jacksonville	16/16	150	97	53	2	1.0	1	3			
2004 Jacksonville	16/16	131	82	49	0	2.0	1	1			
NFL totals: 3 years	48/35	389	230	159	15	6.0	4	4			
INTERCEPTIONS	GP/GS	NC) YI	DS	AVG	LG	TI				
2002 Jacksonville	16⊬ 3	1	2	2	22.0	22	0				
2003 Jacksonville	16/16	2	1	5	7.5	13	0				
2004 Jacksonville	16/16	0	6	9	0.0	9	0				
NFL totals: 3 years	32/19	3	3	7	12.3	22	0				

ADDITIONAL STATISTICS: 15-yard fumble recovery for a touchdown at Balt. on 11/2/03; Blocked field goal vs. Hou. on 12/26/04

HEIGHT: 6-6 WEIGHT: 278

COLLEGE: PENN STATE BIRTHDATE: **JANUARY 14, 1972**

BIRTHPLACE: NEW CUMBERLAND, PENNSYLVANIA

HOW ACQUIRED: UFA 1999 (N.Y. JETS)

NFL EXPERIENCE: 11TH YEAR



KYLE BRADY TIGHT END

GAMES PLAYED/STARTED: 1995 (15/11), 1996 (16/16), 1997 (16/16), 1998 (16/16, 2/2), 1999 (13/12, 2/1), 2000 (16/15), 2001 (16/16), 2002 (16/16), 2003 (16/15), 2004 (11/8)

NFL TOTALS: 150 games, 140 starts JAGUARS TOTALS: 88 games, 82 starts POSTSEASON TOTALS: 4 games, 3 starts

TRANSACTIONS: Originally drafted by the Jets in the first round (ninth overall) of the 1995 draft ... Signed as an unrestricted free agent (transition player) on 2/16/99.

PRO: Big, strong tight end with good quickness and excellent blocking ability ... From 1999 to 2003, had 204 receptions to rank fifth among NFL tight ends in that time ... The Jaguars' fourth-leading alltime receiver behind Jimmy Smith, Keenan McCardell and Fred Taylor ... Had his 52-game starting streak snapped in 2003, but passed the 3,000-yard receiving mark (3.154) for his career ... First alternate to the Pro Bowl in 2001 ... Former first-round draft choice of New York Jets has realized his potential with the Jaguars ... Every-down player who has missed only nine games in 10 NFL seasons, seeing action in 150 contests with 140 starts ... Has helped Jaguars rush for 11,735 yards over the last six seasons, including four years with more than 2,000 yards ... Has career totals of 311 receptions for 3,255 yards (10.5-yard average) and 22 touchdowns ... Has two-thirds of those numbers (218 catches for 2,306 yards) in six seasons with Jacksonville (compared to 93 catches for 949 yards in four years with New York Jets) ... First-round draft choice of Jets in 1995, was the ninth player chosen overall and the first of 12 tight ends picked that year ... Joined Jaguars as an unrestricted free agent (transition player) from the New York Jets in 1999 ...

2004: Tied for seventh on the team with 14 receptions for 103 yards and one touchdown ... Missed first five games after a finger injury in preseason which required surgery ... Started eight of the 11 games played including his 150th career game in the season finale at Oakland on Jan. 2... Caught a season-high three passes against Kansas City on Oct. 17 and against Detroit on Nov. 14 ... Scored on a 21-yard strike from Byron Leftwich in the franchise's firstever win at Indianapolis on Oct. 24 ...

CAT FACTS

- Xyle is a Civil War buff who often visits the Gettysburg battlefield and has also visited the Antietam and Manassas Battlefields
- Xyle got his pilot's license in 2004

2003: Ranked fifth on the team with 29 receptions for 281 yards and one TD ... Played in all 16 games for the fourth straight season (seventh time in career), missing only one start ... Played in 125th NFL game Sept. 14 vs. Buffalo and tied for team lead with 5 catches for 42 yards (26 long) ... Did not start vs. Tennessee Oct. 26, snapping streak of 52 consecutive starts, but played as primary TE. Caught three passes for 31 yards (14 long) ... Started Nov. 9 vs. Indianapolis and caught two passes for 25 yards (21 long) ... Moved into third place on team's all-time receiving list with 193 catches, passing Pete Mitchell ... Made 70th start at TE as a Jaguar Nov. 30

66



vs. Tampa and caught three passes for 32 yards, including 10-yardTD pass from Byron Leftwich for team's first score and his first TD of the season ...

2002: Started all 16 games for fifth time in career and second time as a Jaguar ... Ranked fourth on team with 43 receptions for 461 yards (10.7-yard average, 42t long) and four touchdowns, all three totals being second most of his eight-year career ... One of six players on offense to start every game ... ScoredTDs in four games: 10/6 vs. Philadelphia, 11/17 at Houston, 12/1 vs. Pittsburgh and 12/8 vs. Cleveland ... Scored on a 42-yard TD on Dec. 1 vs. Pittsburgh for longest reception of career (previous: 36 on 10/29/00 at Dallas) ...

2001: Started all 16 games for first time as a Jaguar ... Finished third on team with 36 receptions for 386 yards (10.7 average, 20t long) and two touchdowns ... Receptions and yards were both second-highest totals of his career at the time ... One of seven players on offense to start every game ... Scored touchdowns on Oct. 18 vs. Buffalo and Nov. 4 at Tennessee ... Did not have any catches for first time as a Jaguar on Sept. 23 vs. Tennessee and Nov. 11 vs. Cincinnati ... Had 21 catches in season's final seven games ... Had season-high five receptions for 51 yards on Dec. 30 vs. Kansas City ...

2000: Had most-productive season of career, with 64 receptions for 729 yards, doubling his previous career highs in both categories ... Also had one two-point conversion for second straight year ... Reception total ranked sixth among NFL tight ends, behind Kansas City's Tony Gonzalez (93), San Diego's Freddie Jones (71), Tennessee's Frank Wycheck (70), Philadelphia's Frank Lewis (69) and Baltimore's Shannon Sharpe (67) ... Yardage total ranked fifth behind only Gonzalez (1,203), Sharpe (810), Jones (766) and Lewis (735) ... Also broke Jaguars'

record for catches and yards by a tight end set by Pete Mitchell in 1996 (52 for 575 yards) ... Was 18th among AFC receivers, highest ranking ever for a Jaguars tight end ... Averaged 11.4 yards per catch and scored three touchdowns ... Named to USA Today's All-Joe team, which recognizes players who are overlooked or ignored, the hard-working "guys named Joe" ... Tied his career high with five receptions twice in season's first six games, then broke out with back-to-back games of eight catches for 111 yards (Oct. 22 vs. Washington) and 10 catches for 138 yards and one TD (Oct. 29 at Dallas). Became team's only tight end ever with successive 100-yard games ...

1999: Third on team with 32 receptions for 346 yards (10.8-yard average) and one touchdown in first season in Jacksonville ... Also scored on a two-point conversion ... Started 12 of 13 games played, missing three with a knee injury ... Received a game ball along with the offensive line and fellow TE Damon Jones Sept. 19 at Carolina when team rushed for 214 yards ... Had season-high five receptions in first game vs. his former team Oct. 11 at N.Y. Jets to lead the Jaguars in receiving for the first time. Received another offensive game ball ... Scored his firstTD as a Jaguar on a pass from Jay Fiedler Oct. 17 vs. Cleveland. Added a two-point conversion reception from Fiedler for the second one of his career ... Gained then-career-high 65 yards on four receptions on Nov. 28 at Baltimore before leaving the game in the third quarter with a sprained MCL in his left knee ... Missed the next three games, his first since 1995 season and ending his teambest streak of 60 consecutive starts (49 with Jets and 11 with Jaguars) ... Returned for the final two games of regular season and had three catches in each game ... Played but did not start in a three-wide receiver set in Jan. 15 Divisional Playoff game vs. Miami and had no receptions ... Started in two-TE set in AFC Championship game vs. Tennessee and

BRADY FIFTH IN TIGHT END RECEPTIONS SINCE 1999

In the last six seasons; the Jaguars! Kyle Brady has the fifth most receptions of any tight end in the NFL. Here are the NFL's top receiving tight ends since 1999:

	•		-						
RK	TEAM	1999	2000	2001	2002	2003	2004	TOTAL	
1.	Tony Gonzalez, Kansas City	76	93	73	63	71	102	478	
2.	Freddie Jones, Arizona	56	71	35	44	55	45	306	
3.	Shannon Sharpe; Baltimore	23	67	71	61	62	-	284	
4.	Frank Wycheck; Tennessee	69	70	60	40	16	-	255	
5.	Kyle Brady, Jacksonville	32	64	36	43	29	24	228	
6.	Mareus Pollard; Indianapolis	34	30	47	43	40	29	223	
₹.	Chad Lewis; Philadelphia	8	69	41	42	23	29	212	
8.	Wesley Walls; Carolina/Green Bay	y 63	31	43	19	20	-	176	



had postseason-best five catches for 44 yards, including the first playoff TD of his career ... As Jets' transition player, signed offer sheet with Jaguars on Feb. 16 ...

1998: Finished his fourth and final season in New York with 30 receptions for 315 yards (10.5 average) and five touchdowns, all career highs with the team ... Started all 16 games for third straight year ... Had the first multiple-TD game of his career Oct. 19 at New England, catching two scoring passes from Vinny Testaverde. Tied his career high with five catches in that game ... Had a clutch 20yard TD catch Nov. 1 at Kansas City to tie the game 17-17 in the fourth quarter ... Caught one pass for 17 yards against Jacksonville in Jan. 10 Divisional Playoffs ... Finished the playoffs with three receptions for 28 yards ...

1997: Started all 16 games for the second straight year, catching 22 passes for 238 yards (10.8 average) and two touchdowns

1996: Started all 16 games for the first time, one of only eight Jets to do so ... Caught 15 passes for 144 yards (9.6 average) and one TD ... Scored his lone TD of the season on an 11-yard catch in the season finale vs. Miami ...

1995: Played in 15 games, making 11 starts, and tied for fifth on the team in receptions and receiving yardage with 26 catches for 252 yards and two TDs ... Made his first NFL start in the season opener at Miami and caught three passes for 39 yards ... Had his best game of the season on Sept. 17 vs. Jacksonville with five receptions for 48 yards and scored on a 20-yard TD pass from Boomer Esiason ... Missed a game for the first time in his career Dec. 17 at Houston because of an ankle injury suffered the previous week ... Selected in the first

round of the draft, the ninth player taken overall and the first tight end.

COLLEGE: A two-time All-Big Ten selection and consensus All-America choice as a senior in 1994... Helped lead his team to an undefeated season, a Big Ten championship and school's first-ever Rose Bowl victory as a senior ... Ranked seventh on school's all-time reception list and third in receiving yards by a tight end with 76 catches for 940 yards and nine touchdowns ... Graduated in 1995 with a degree in exercise and sports science.

PERSONAL: Married (Kristi) with son, Kellen ... Lives in Jacksonville ... One of the most highly sought-after prep players at Cedar Cliff High in Camp Hill, Pa. ... Parade magazine and USA Today All-America and Gatorade Player of the Year in Pennsylvania as a senior ... Awarded the Bobby Dodd Award as the nation's top offensive lineman by the Touchdown Club of Atlanta ... Also lettered in basketball and baseball ... Hosted Kyle Brady 3-Star Football Camp at the Police Athletic League in 2002 ... Participated with teammate Donovin Darius in the Jaguars Foundation's Straight Talk program: "Teens & Sex: The Real Truth 2002," a teen-oriented one-hour live community forum addressing the consequences of teen sex ... Active with the Fellowship of Christian Athletes ministry ... NFL Extra Effort Award recipient in December 2000 for his community involvement ... Frequently attends youth fellowship programs at area high schools ... Jaguars 2002 NFL Man of the Year ... Donated \$6,300 following 2002 season to the Kids Kare program at Wolfson Children's Hospital to help fund the purchase of a new ambulance ... Actively supports the charitable efforts of his teammates and team ... Full name: Kyle James Brady.

KYLE BRADY'S NFL STATISTICS

		RE	GULAR	SEASON	1		
RECI	IVING	GP/GS	NO	YDS	AVG	LG	TD
1995	New York Jets	15/11	26	252	9.7	29	2
1996	New York Jets	16/16	15	144	9.6	25	1
1997	New York Jets	16/16	22	238	10.8	24	2
1998	New York Jets	16/16	30	315	10.5	35	5
1999	Jacksonville	13/12	32	346	10.8	30	1
2000	Jacksonville	16/15	64	729	11. 4	36	3
2001	Jacksonville	16/16	36	386	10.7	20t	2
2002	Jacksonville	16/16	43	4 61	10.7	42t	4
	STATE OF THE PERSON NAMED IN	BRIDGE CO.					



2003 Jacksonville	16/15	29	281	9.7	26	1	
2004 Jacksonville	11∤8	14	103	7.4	21	1	
NFL totals: 10 years	150/140	311	3;255	10.5	42t	22	
Januare totale: 6 yre	88483	212	2,386	10.6	42t	12	

POSTSEASON

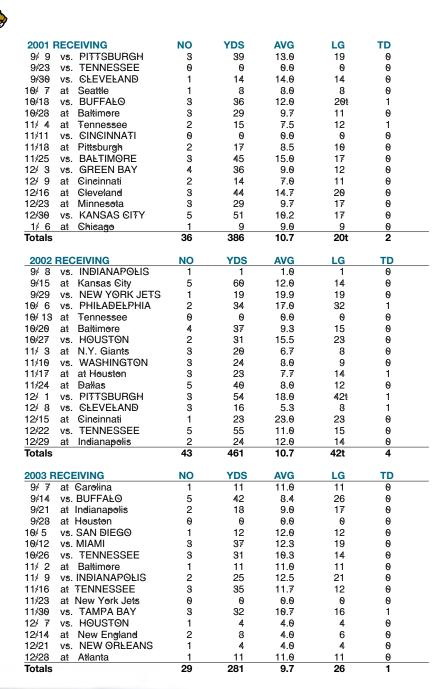
RECEIVING	GP/GS	NO	YDS	AVG	LG	TD	
1998 New York Jets	2/ 2	3	28	9.3	17	0	
1999 Jacksonville	2⊁ 1	5	44	8.8	17	1	
NFL total: 9 years	4/ 3	8	72	9.0	17	1	

ADDITIONAL STATISTICS: Kickoff returns: 2 for 25 yards in 1995; 2 for 26 yards in 1996; 1 for 0 yards in 1997; 1 for 20 yards in 1998; 1 for 15 yards in 2004; Special teams tackles: 4 in 1995; 1 in 2001

Two-point conversions: 1 in 1996; 1 in 1999; 1 in 2000

KYLE BRADY'S GAME-BY-GAME RECEIVING AS A JAGUAR

4000 F	DECENTAL C	NO	VDC	AVC	1.0	TD	
9/12	RECEIVING vs. SAN FRANCISCO	NO 2	YDS 13	AVG 6.5	LG 9	TD 0	
9/12	at Carolina	3	22	7.3	9	0	
9/26	vs. TENNESSEE	2	12	6.0	9	0	
10/ 3	at Pittsburgh	2	20	10.0	13	0	
10/11	at NEW YORK JETS	5	42	8.4	10	0	
10/17	vs. CLEVELAND	2	21	10.5	13	1	
10/31	at Cincinnati	2	29	14.5	25	9	
11/ 7	at Atlanta	1	11	11.0	11	0	
11/14	vs. BALTIMORE	2	17	8.5	12	0	
11/21	vs. NEW ORLEANS	1	30	30.0	30	0	
11/28	at Baltimore	4	65	16.3	2 4	0	
12/ 2	vs. PITTSBURGH		ive (knee)	16.3	2 4	Ø	
12; 2 12;13	vs. DENVER		ive (knee)				
12/13	at Cleveland		ive (knee)				
12/19		3	32	10.7	1.4	0	
1/2 2	at Tennessee	3	32 32	10.7	1 4 12	0 0	
 Totals	vs. CINCINNATI	32	3∠ 346	10.8	30	1	
1/15	vs. MIAMI	<u> </u>	9	0.0	<u> </u>	0	
1/23	vs. TENNESSEE	5	44	8.8	17	1	
	eason totals	5	44	8.8	17	1	
Postseason totals		5	44	0.0	17	'	
2000	RECEIVING	NO	YDS	AVG	LG	TD	
9/ 3	at Cleveland	5	85	17.0	27	0	
9/10	at Baltimore	2	12	6.0	8	0	
9/17	vs. CINCINNATI	4	27	6.8	9	0	
9/25	at Indianapolis	2	12	6.0	7	0	
10 ∕ 1	vs. PITTSBURGH	3	37	12.3	19	Θ	
10⊬8	vs. BAŁTIMORE	5	4 5	9.0	11	0	
10/16	at Tennessee	2	11	5.5	6	0	
10/22	vs. WASHINGTON	8	111	13.9	30	0	
10/29	at Dallas	10	138	13.8	36	1	
11/12	vs. SEATTLE	2	30	15.0	19	0	
11/19	at Pittsburgh	5	62	12. 4	30	Θ	
11/26	vs. TENNESSEE	3	28	9.3	11	0	
12/ 3	vs. CŁEVEŁAND	3	41	13.7	22	0	
12/10	vs. ARIZONA	2	21	10.5	13	1	
12/17	at Cincinnati	4	38	9.5	13	0	
12/23	at N.Y. Giants	4	31	7.8	10	1	
Totals		64	729	11.4	36	3	





2004 R	RECEIVING	NO	YDS	AVG	LG	TD			
9/12	at Buffalo		Inactive (finge	Inactive (finger)					
9/19	vs. DENVER		Inactive (finge	er)					
9/26	at Tennessee	Inactive (finger)							
10⊬ 3	vs. INDIANAPOŁIS	Inactive (finger)							
10/10	at San Diego	Inactive (finger)							
10/17	vs. KANSAŠ ©ITY	3	18	6.0	10	0			
10/24	at Indianapolis	2	25	12.5	21	1			
10/31	at Houston	0	0	0.0	0	0			
11/1 4	vs. DETROIT	3	27	9.0	15	0			
11/21	vs. TENNESSEE	1	12	12.0	12	0			
11/28	at Minnesota	1	4	4.0	4	0			
12/ 5	vs. PITTSBURGH	0	0	0.0	0	0			
12/12	vs. CHICAGO	1	2	2.0	2	0			
12/19	at Green Bay	1	3	3.0	3	0			
12/26	vs. HOUSTON	1	4	4.0	4	0			
1/ 2	at Oakland	1	8	8.0	8	0			
Totals		14	103	7.4	21	1			

KYLE BRADY'S 100-YARD GAMES

DATE	OPPONENT	NO	YDS	AVG	LG	TD	
10/22/00	vs. Washington	8	111	13.9	30	9	_
10/29/00	at Dallas	10	138	13.8	36	1	

KYLE BRADY'S SINGLE-GAME CAREER HIGHS

REGULAR SEASON

Receptions: 10 (10/29/00 at Dallas)

Yards receiving: 138 (10/29/00 at Dallas)

Longest reception: 42 (12/1/02 from Mark Brunell vs. Pittsburgh)

Touchdown receptions: 2 (10/19/98 at New England) Longest touchdown reception: 42 (12/1/02 vs. Pittsburgh)

POSTSEASON

Receptions: 5 (1/23/00 vs. Tennessee)
Yards receiving: 44 (1/23/00 vs. Tennessee)

Longest reception: 17 (1/10/99 vs. Jacksonville and 1/23/00 vs. Tennessee)



HEIGHT: 6-2 WEIGHT: 320

COLLEGE: OKLAHOMA

BIRTHDATE: DECEMBER 19, 1974
BIRTHPLACE: LAWTON, OKLAHOMA

HOW ACQUIRED: VETERAN FREE AGENT 2005

NFL EXPERIENCE: 8TH YEAR

78 MARTIN CHASE DEFENSIVE TACKLE

GAMES PLAYED/STARTED: 1998 (0/0), 1999 (3/0), 2000 (9/0), 2001 (16/3), 2002 (13/1, 2/0), 2003 (13/2), 2004 (0/0)

NFL TOTALS: 54 games, 6 starts

POSTSEASON TOTALS: 2 games, 0 starts

TRANSACTIONS: Originally drafted by Baltimore in the fifth-round (124th overall) of the 1998 draft ... Waived by Baltimore on 8/27/00 ... Claimed off waivers by New Orleans on 8/28/00 ... Traded by New Orleans to Washington on 8/20/03 ... Signed as an unrestricted free agent by New York Giants on 3/17/04 ... Waived by New York Giants on 2/23/05 ... Signed as a veteran free agent on 3/4/05.

PRO: Veteran tackle who adds instant depth to the Jaguars defensive front ... Combination of size and strength make him an effective run-stopper ... Signed by Jaguars as a veteran free agent on March 4 ... Spent the entire 2004 season on the Giants injured reserve list after sustaining a knee injury, and was waived on February 23, 2005 ... Has spent time with New York, Washington, New Orleans and Baltimore after originally being drafted by the Ravens in the fifth round of the 1998 NEI draft ...

2004: Missed the entire season after signing with the New York Giants as an unrestricted free agent on March 17, 2004 ... Placed on injured reserve on Aug. 30 after sustaining a knee injury in the preseason ...

2003: Played in 13 games with two starts for Washington and finished the season with 19 tackles (13 solo) ... Started at left defensive tackle for injured Jermaine Haley at Atlanta on Sept. 14 and recorded four tackles ... Finished with three tackles (two solo) in a reserve role vs. Giants on Sept. 21 ... Recorded a season-high five tackles (three solo) at Philadelphia on Oct. 3 ... Started at defensive tackle at Buffalo on Oct. 19 and recorded one tackle before leaving the game with a left calf

strain ...

2002: Played in 13 games with one start ... Finished the season with 23 tackles (14 solo) ... Posted one tackle vs. Pittsburgh on Oct. 6 ... Started Nov. 17 at RDT for an

CAT FACT

Martin suffers from Asthma and has been very active and involved with the American Lung Association with his former teams

injured Grady Jackson at Atlanta, and recorded three solo tackles ...

2001: Saw the most extensive duty of career, appearing in all 16 games with three starts for New Orleans ... Had 28 tackles and one sack for minus-8 yards ... After serving as a backup for the first 13 games, stepped into a starting role for the final three games when Norman Hand suffered a season-ending foot injury ... Had first career sack (of Chris Weinke) for an eight-yard loss vs. Carolina on Dec. 2 ... Had a career-high six tackles vs. Washington on Dec. 30 ...

2000: Claimed off waivers at the end of the preseason by the Saints and saw limited action in nine games and both playoff contests, finishing with four tackles (three solo) ... Had a solo tackle in Saints debut vs. Detroit on Sept. 3 ... Saw limit-



ed action in NFC Wild Card playoff game vs. St. Louis on Dec. 30 ... Also appeared in NFC Divisional Playoff at Minnesota ...

1999: On inactive list in all but three games for the Ravens ... Saw first NFL action vs. Cleveland on Sept. 26, playing on 20 plays and recording two assisted tackles ...

1998: Spent rookie year on injured reserve with ankle injury ... Originally drafted by the Ravens in the fifth round of the 1998 NFL draft with the 124th overall selection.

COLLEGE: Four-year performer and threeyear starter at Oklahoma ... Totaled 174 tackles (17 for a loss) and 14.5 sacks ... Also recovered three fumbles, forced another and picked off a pass in four years ... Started every game at RDT in 1997 and posted 60 tackles (49 solo) and tied a school record with 14 sacks, resulting in 91 yards lost ... Started all 11 games in 1996 (five at RDE, one at LDE and the final five games at LDT) and recorded 51 tackles (33 solo) ... Saw action in 11 games in 1995, starting eight at RDT, and finished the season with 38 tackles (25 solo), a recovered fumble, and a pass defense ... Appeared in five games as a reserve nose guard in 1994, recording 25 tackles (12 solo) to go along with a half sack and a pass defensed ... Majored in communications.

PERSONAL: Single ... Lives in Dallas, Texas ... Two-time first-team All-State and honorable mention USA Today All-USA performer at Eisenhower (Lawton, Okla.) High ... As a senior, recorded 111 tackles (59 solo), four sacks, 20 QB pressures, and four fumble recoveries for touchdowns ... Suffers from Asthma and has been very active and involved with the American Lung Association ... Born Dec. 19, 1974 in Lawton, Okla. ... Full name: Cecil Martin Chase.

MARTIN CHASE'S NFL STATISTICS

REGULAR SEASON										
TACKLES	GP/GS	TKL	SOLO	ASST	ST	SACKS	FF	FR		
1998 Baltimore	0/0	Inju	ired Rese	erve (anl	kle)					
1999 Baltimore	3/ 0	3	2	1	0	0.0	0	0		
2000 New Orleans	9/ 0	4	3	1	0	0.0	0	0		
2001 New Orleans	16/3	21	15	6	0	1.0	0	0		
2002 New Orleans	13/1	23	14	9	0	0.0	0	0		
2003 Washington	13/2	19	13	6	0	0.0	0	0		
2004 New York Giant	s 0/0	Inju	ired Rese	erve (kne	ee)					
NFL Totals: 7 years	54/6	70	46	24	0	1.0	0	0		

POSTSEASON

TACKLES	GP/GS	TKL	SOLO	ASST	ST	SACKS	FF	FR
2000 New Orleans	2/0	2	2	0	0	0	0	0

THE TURNSTILE COUNT TOP HOME ATTENDANCES **ATTENDANCE** DATE **OPPONENT** W/L SCORE Dec. 5; 2004 Pittsburgh Steelers 16-17 76;877 Ł 75,206 Jan. 23; 2000 * **Tennessee Titans** 14-33 75:173 Jan. 15: 2000 * Miami Dolphins W 62-7 74:143 Dec. 28: 1998 Pittsburgh Steelers W 21-3 74:051 Oct. 12; 1998 Miami Dolphins W 28-21 Dec. 7: 1997 73:446 **New England Patriots** Ŀ 20-26 TOP ROAD ATTENDANCES

	07.12 7.11 7.11.127.11.10.20			
DATE	OPPONENT	W/L	SCORE	
Jan. 10; 1999 *	New York Jets	F	24-34	
Nov. 3; 2002	New York Giants	Ł	24-17	
Oet. 11; 1999	New York Jets	W	16-6	
Sept. 15; 2002	Kansas City Chiefs	W	23-16	
Dec. 23; 2000	New York Giants	Ł	25-28	
	Jan. 10; 1999 * Nov. 3; 2002 Oct. 11; 1999 Sept. 15; 2002	Jan. 10; 1999 * New York Jets Nov. 3; 2002 New York Giants Oct. 11; 1999 New York Jets Sept. 15; 2002 Kansas City Chiefs	Jan. 10; 1999 * New York Jets L Nov. 3; 2002 New York Giants L Oct. 11; 1999 New York Jets W Sept. 15; 2002 Kansas City Chiefs W	Jan. 10; 1999 * New York Jets E 24-34 Nov. 3; 2002 New York Giants E 24-17 Oct. 11; 1999 New York Jets W 16-6 Sept. 15; 2002 Kansas City Chiefs W 23-16

^{*} Płayoff game

HEIGHT: 6-0 WEIGHT: 195

COLLEGE: TEXAS A&M

BIRTHDATE: NOVEMBER 12, 1977
BIRTHPLACE: ORANGE, TEXAS

HOW ACQUIRED: VETERAN FREE AGENT 2005

NFL EXPERIENCE: 5TH YEAR

81 CHRIS COLE WIDE RECEIVER

GAMES PLAYED/STARTED: 2000 (8/0, 0/0), 2001 (16/2), 2002 (0/0), 2003 (11/0), 2004 (0/0)

NFL TOTALS: 35 games, 2 starts

POSTSEASON TOTALS: 0 games, 0 starts

TRANSACTIONS: Originally drafted by Denver in the third round (70th overall) of the 2000 NFL draft ... Signed by Oakland as an unrestricted free agent on 4/7/04 ... Waived by Oakland on 8/31/04 ... Signed as a veteran free agent on 1/20/05.

PRO: Veteran receiver with excellent quickness, who also has the ability to return kicks ... Has registered 12 catches for 164 yards (13.6), with a long of 21 yards in 35 career games ... Has returned 59 kicks for 1,391 yards (23.6), with a long of 52 in four NFL seasons ... Has spent NFL time in Denver and Oakland ... Signed with Jacksonville on January 21, 2005 ...

2004: Went to training camp with the Oakland Raiders before being released August 31 ... Spent the 2004 season out of football ...

2003: Saw action in 11 games for Denver and was inactive for one game with a sprained left ankle before being placed on injured reserve with ribs/shoulder injuries ... Caught three passes for 36 yards, rushed twice from scrimmage for eight yards, averaged 23.8 yards as the team's primary kick returner with 30 returns for 714 yards ... Added two special teams tackles ... Ranked eighth in the AFC in KOR average at the time of injury ... In the opener at Cincinnati on Sept. 7, returned two kickoffs for 64 yards, with a season-best long of 34 yards ... At San Diego on Sept. 14, returned three kicks for 60 yards and added a special teams tackle ... Against Detroit on Sept. 28, made first reception of the season for 12 vards and returned one kick for 24 yards

CAT FACT

Fifth-year veteran who has recorded 164 receiving yards and 2,106 kickoff return yards in four seasons with the Denver Broncos

... Returned two kicks for 60 yards at Minnesota on Oct. 19, while adding a carry for eight yards and a special teams tackle, but sprained left ankle in the game ... In Week 9 vs. New England on Nov. 3, bounced back from an ankle injury and recorded season highs in both kick returns (six) and return yardage (141) and caught one pass for 18 yards ... Returned two kicks for 51 yards at Oakland on Nov. 30 before leaving the game in the second quarter with strained rib cartilage and a shoulder injury ...

2002: Missed the entire season after being placed on injured reserve with a dislocated right wrist ...

2001: Played in all 16 games and started two ... Caught nine passes for 128 yards with a long of 21, while posting eight special teams tackles and one forced fumble ... Ranked third in the AFC (T10th NFL) in kickoff return average (23.5), returning 48 kicks for 1,127 yards, with a long of 52. The 48 returns tied the franchise record set by Chris Watson in 1999, while the yardage total ranked fifth all-

VETERANS

COLE

74



time ... Made first NFL start at Miami on Dec. 2, with Rod Smith out (ankle), and set career highs with four receptions for 43 yards ... Saw most extensive action vs. Washington on Nov. 18, catching first two NFL receptions for 37 yards, including a long of 21 on first NFL catch ... Returned seven kickoffs for 162 yards at Oakland on Nov. 5, tying the Broncos' single-game record, last reached by Glyn Milburn in 1995 (11/26 vs. Houston) ... Posted longest career return of 52 yards at San Diego on Oct. 21, totalling a career-high 182 yards on six returns ...

2000: Saw action in eight games and was inactive for the other eight ... Played in four straight games (Weeks 2-5) after being inactive for the season-opener, but then missed five weeks because of a dislocated left elbow suffered vs. New England on Oct. 1 ... Returned 11 kicks for 264 yards with a long of 37, and posted six special teams tackles ... Returned a season-high five kickoffs for 122 yards with a long of 31 vs. Kansas City on Sept. 24 ... Saw first NFL action vs. Atlanta on Sept. 10 and posted one special teams tackle and one kickoff return for 17 yards ... Declared inactive for the AFC Wild Card Game at Baltimore.

COLLEGE: One of the leading receivers in

Texas A&M history ... Caught 89 passes for 1,383 yards and eight touchdowns in career with the traditionally run-oriented Aggies, and added four catches for 32 yards in three bowl games ... Ranks 10th on the school's career receptions list and sixth in yards, while posting a per-catch average of 16 yards ... Best numbers came as a junior in 1998, starting nine of 13 games and leading the Aggies in receptions (38), receiving yards (667) and touchdowns (5), while posting a 17.6 yards-percatch average. Yardage total ranked sixth on the Aggies' single-season list ... Played as a true freshman in 1996, then caught 25 passes for 333 yards as a sophomore ... Closed career with 22 catches for 363 vards in 1999 ... Was a member of Aggie Athletes Involved, a community outreach program ... Majored in sociology.

PERSONAL: Single ... Lives in Littleton, Colo. ... Named second-team All-State after catching 53 passes for 860 yards and 14 touchdowns as a senior at West Orange-Stark High in Orange, Texas ... Ranked among the state's leading receivers in Class 4A, and helped lead team to the state semifinals ... Also qualified for the state track meet in the long jump and triple jump as a senior ... Full name: Charles Christopher Cole.

CHRIS COLE'S NFL STATISTICS

REGULAR SEASON										
RECEIVING	GP/GS	NO	YDS	AVG	LG	TD				
2000 Denver	8⊁ 0	0	0	0.0		0				
2001 Denver	16/2	9	128	14.2	21	0				
2002 Denver	9⊁ 9	Injur	red Reserv	e (dislocate	ed wrist)					
2003 Denver	11⊁ 0	3	36	12.0	18 ^	0				
NFL totals: 4 years	35/2	12	164	13.7	21	0				
KICKOFF RETURNS	S GP/GS	NO	YDS	AVG	LG	TD				
2000 Denver	8⊁ 0	11	26 4	24.0	37	0				
2001 Denver	16/2	48	1:127	23.5	52	0				
2002 Denver	9⊁ 9	Injur	red Reserv	e (dislocate	ed wrist)					
2003 Denver	11⊁ 0	30	714	23.8	34	0				
NFL totals: 4 years	35/2	89	2;106	23.7	52	0				

ADDITIONAL STATISTICS: Rushing: 1 earry for 0 yards and 1 earry for 8 yards in 2003; Special teams tackles: 6 in 2000; 8 in 2001; 2 in 2003; forced one fumble in 2001 and recovered one fumble in 2003.



HEIGHT: 6-6 WEIGHT: 325

COLLEGE: WEST VIRGINIA BIRTHDATE: **SEPTEMBER 18, 1970**

BIRTHPLACE: RICHLANDS, VIRGINIA **HOW ACQUIRED: UFA 2004 (NEW ENGLAND)**

NFL EXPERIENCE: 13TH YEAR



MIKE COMPTON GUARD

GAMES PLAYED/STARTED: 1993 (8/0, 1/0), 1994 (2/0, 0/0), 1995 (16/7, 1/1), 1996 (15/15), 1997 (16/16, 1/1), 1998 (16/16) 1999 (15/15, 1/1), 2000 (16/16), 2001 (16/16, 3/3), 2002 (16/16), 2003 (2/2), 2004

NFL TOTALS: 151 games, 119 starts JAGUARS TOTALS: 13 games, 0 starts **POSTSEASON TOTALS:** 9 games, 5 starts

TRANSACTIONS: Originally drafted by Detroit in the third round (68th overall) of the 1993 NFL draft ... Signed by Patriots as an unrestricted free agent on April 2, 2001 ... Signed as an unrestricted free agent on 3/9/04.

PRO: Versatile lineman who has played every position along the offensive line and even spent some time long-snapping ... Looking to compete for a starting spot at guard and provide depth behind Brad Meester at center ... Was a member of the Super Bowl-champion New England Patriots in 2001 and 2003 ... Has played in 151 games with 119 starts (105 at LG, nine at C, five at LT) in 10 seasons ...

2004: Played in 13 games for the Jaguars after signing as an unrestricted free agent on Mar. 9 from New England ... Replaced injured Maurice Williams at right tackle on Oct. 3 vs. Indianapolis ... Replaced injured Vince Manuwai at left guard on Oct. 17 vs. Kansas City ... Played in 150th career game on Dec. 26 in home-finale against Houston ...

2003: Started the first two games of the season at left guard ... Placed on injured reserve on Sept. 22, 2003 after suffering a foot injury at Philadelphia on Sept. 14, 2003 ... Ended his string of 34 straight starts on Patriots offensive line when he was placed on injured reserve ... Was part of an offensive line that paved the way Was part of an offensive line that paved the way for 105 yards rushing on 21 carries in the season opener at Buffalo Sept. 7 ...

CAT FACTS

- > Coached high school baseball in Richlands, Va. in the 1995-97 offseasons
- > In college, Mike was an Athletic Director's Academic Honor Roll student, earning a 4.0 GPA
- > Mike has started 105 games at left guard, nine at center and five at left tackle

2002: Started all 16 games - 15 at left guard and one at center ... Part of offensive line that allowed only 31 sacks in 2002, the lowest total since 1997 (30), and also did not allow a sack in four games in 2002, the first time the Patriots have accomplished that feat since 1995.

2001: Started all 16 regular season games on the offensive line ... One of three Patriots offensive linemen to start all 19 games (Joe Andruzzi and Greg Robinson-Randall) ... Helped pave the way for running back Antowain Smith's four 100-yard games, the highest singleseason total since Robert Edwards recorded four in 1998 ...

2000: Started every game for the Detroit Lions, opening the season at center before switching to guard for the fourth through the 10th game ... Returned to start at center for the final five games of

76



the regular season ... Moved to left guard to stabilize a position that had lost three players due to injuries and started Weeks 4-10 ...

1999: Started 15 regular season games and one playoff game for the Lions ... Started 15 of the 16 games, including the playoffs, at center after starting the previous three seasons at left guard ... His one other start came at left tackle in place of Ray Roberts in the season finale at Minnesota (1/2/00) ... Missed season opener at Seattle (9/12) with a left knee injury, but returned to starting lineup for the remainder of the season ... His start at left tackle in the season finale was the fifth of his career at that position, having started two games at that spot midway through 1997 and in the first two games of 1995.

1998: Started every game at left guard ... Played at a high level throughout the season, both in pass protection and in paving the way for Barry Sanders' 10th 1,000-yard rushing season in a row ... He was on the field for every offensive play for the Lions during the season ... Spent considerable time playing center vs. Tampa Bay (9/28) after Jim Pyne left the game with a pulled groin ... Accepted the role as team's long-snapper in PAT and field goal placements for fourth straight season.

1997: Enjoyed a solid season, starting all 16 games, plus the team's NFC wild-card playoff game at Tampa Bay (12/28)... Played with a broken bone in his hand for the final four games of the season, including the playoffs, but did not miss any playing time ... Started 14 games at left guard, shifting to left tackle at Tampa Bay (10/12) and vs. N.Y. Giants (10/19) with Ray Roberts out due to a knee injury ... Major part of an offensive line that opened holes as Sanders set an NFL record with 14 straight 100-yard rushing games and became only the third player ever to rush for over 2,000 yards in a season ... Sanders treated him and the other four starting offensive linemen with a trip to Honolulu for the Pro Bowl in February 1998.

1996: Started 15 games at left guard ... Missed just one game vs. Seattle (11/17) after suffering a sprained ankle at San Diego (11/11) ... Returned to lineup the following week at Chicago (11/24) and remained there for the final four games of the season ... Served as club's snapper for field goals and PAT's for the second consecutive year.

1995: Started seven of 16 regular season games and handled the long-snapping

responsibilities on field goals and extra points ... Also served as Detroit's primary backup at left tackle, both guard positions and at center ... Started the first two games of his career at left tackle (a position he had not previously played) due to the contract holdout of Lomas Brown ... Made his NFL starting debut at Pittsburgh (9/3) where he spent the afternoon battling Pittsburgh All-Pro linebacker Greg Lloyd, who recorded just three tackles ... Started at left tackle again the following week at Minnesota (9/10), but was shifted to left guard on the second play of the game to replace injured Doug Widell ...

1994: Saw action in just two games in short-yardage situations ... Active, but did not play in 14 other regular season games and the NFC wild-card game at Green Bay (12/31) ... Served as snapper on field goals and PATs in preseason.

1993: Saw action in eight games as a reserve his rookie season ... Made his NFL debut vs. Seattle (10/17), giving center Kevin Glover relief late in the game ... Also filled in at center for Glover late in the game vs. Tampa Bay (11/7) ... Played on special teams in the final five regular season games and the playoff game vs. Green Bay (1/8).

COLLEGE: Earned consensus first-team All-American and All-Big East Conference honors by The Sporting News, the Poor Man's Guide to the NFL Draft, Football News and Associated Press as a senior at West Virginia ... One of the six recipients of the NCAA's Top Scholar/Athlete Award ... Finalist for the 1992 Lombardi Award, given to the top lineman in college football ... Did not allow a sack or pressure all year and averaged five knockdown blocks per game. Earned first-team All-Big East Conference honors by AP his junior year ... Recipient of the Ira E. Rogers Award, given to the Mountaineer who shows high leadership and academic qualities as well as football performance ... He was also an Athletic Director's Academic Honor Roll student, earning a 4.0 grade point average ... Graduated with a teaching degree in physical education and health education.

PERSONAL: Single, with three children, Jessica, Joshua and Sarah ... Lives in Jacksonville ... Earned All-Southwest District, All-State, Blue Chip All-American and All-District Lineman of the Year honors at Richlands (Va.) High ... Full name: Michael Eugene Compton.



HEIGHT: 6-2 WEIGHT: 210

COLLEGE: NOTRE DAME
BIRTHDATE: OCTOBER 18, 1977

BIRTHPLACE: SWAINSBORO, GEORGIA
HOW ACQUIRED: VETERAN FREE AGENT 2003

NFL EXPERIENCE: 4TH YEAR



35 DEKE COOPER SAFETY

GAMES PLAYED/STARTED: 2001 (0/0), 2002 (10/0), 2003 (14/10), 2004 (16/0) **NFL TOTALS:** 40 games, 10 starts

JAGUARS TOTALS: 30 games, 10 starts

TRANSACTIONS: Originally signed by Arizona as an undrafted rookie free agent on 4/28/00 ... Waived by Arizona on 8/22/00 ... Signed as a free agent by Arizona on 1/11/01 ... Waived by Arizona on 9/2/01 ... Signed by Cleveland to practice squad on 9/20/01 ... Released by Cleveland on 10/9/01 ... Signed as a free agent by Carolina on 1/16/02 ... Waived by Carolina on 9/1/03 ... Signed as a veteran free agent on 10/17/03.

PRO: Talented and versatile young safety who is looking to compete for a starting job in the defensive secondary and a role on special teams ... Started 10 games at free safety in 2003 and played in every game in 2004 ... Excels on special teams ... Former NFL Europe star ... Was named NFLE Defensive Player of the Year in the spring of 2002 after leading the league in interceptions for the second consecutive year with five, and collecting 51 tackles and eight passes defensed ... Has also spent time in Carolina, Cleveland and Arizona ...

2004: Played in every game for the first time in career ... Ranked 11th on squad with 35 tackles (23 solo) and added one interception, one sack and one fumble recovery ... Finished third on the team with 12 special teams tackles ... Tallied five tackles (three solo) in Sept. 19 win over Denver ... Recorded only interception of the season on Oct. 17 in home win against Kansas City ... Had five unassisted tackles against Houston on Dec. 26 ... Finished year with first sack of career among season-high seven tackles (three solo) in Jan. 2 win at Oakland ...

2003: Signed on Sept. 16 to bolster special teams units but earned a starting job

at free safety after Rashean Mathis was moved to cornerback ... Started 10 games and ranked seventh on the team with 74 tackles ... Added one interception and one fumble recovery ... Tied for third on the team with 11 special teams tackles ... Saw first action on defense as a Jaguar on Oct. 12 vs. Miami ... Made first

CAT FACTS

- Deke opened a youth recreation center with his brother, Donald, in his hometown of Swainsboro, Ga.
- He and his brother will host the third-annual "Deke Cooper Youth Outreach" camp

NFL start at free safety on Oct. 26 vs. Tennessee after secondary shuffle caused by injury to Jason Craft. Led team with 13 tackles (11 solo) ... Made first career interception (off Peyton Manning) with 11 seconds remaining to seal victory vs. Indianapolis Nov. 9 ...

2002: Attended training camp with Carolina before being waived on Sept. 1 and signed to the practice squad on Sept. 3 ... Signed to the active roster by Carolina on Sept. 10 and played in 10 games, notching four special teams tackles and one tackle on defense ... Allocated to NFL Europe by Carolina in



the spring ... Named NFLE Defensive Player of the Year after leading the league in interceptions for the second consecutive season with five ...

2001: Signed as a free agent by Arizona on Jan. 11, attended training camp with the Cardinals before being waived on Sept. 2... Signed to the Cleveland Browns practice squad on Sept. 20, but was released on Oct. 9 ... Allocated to NFL Europe by Arizona in the spring ... Started all 10 games and earned first team All-NFL Europe honors after leading the league with six interceptions and producing 55 tackles, one forced fumble, 14 passes defensed and 10 special teams stops ...

2000: Originally signed by Arizona as an undrafted rookie free agent on April 28 ... Went to training camp with the Cardinals prior to being waived Aug. 22.

COLLEGE: Played in 45 games with 25 starts and totaled 203 tackles, six interceptions, four fumble recoveries, seven forced fumbles and five passes defensed, returning one fumble for a touchdown ... As a senior in 1999 started all 12 games at free safety and collected 70 tackles, two interceptions.

tions, two fumble recoveries, three forced fumbles and two passes defensed ... Made five starts as a junior and registered 78 tackles, one interception, two fumble recoveries and three forced fumbles ... Contributed as a reserve free safety in all 13 contests with two starts as a sophomore in 1997, totalling 26 tackles ... As a true freshman in 1996, switched from wide receiver to safety early in the season and played in 10 games with six starts ... Ranked second on the team with three interceptions and also contributed 29 tackles, one fumble recovery and two passes defensed ... Also caught one pass for nine yards as a receiver ... Graduated with a degree in sociology and computer applications.

PERSONAL: Single ... Lives in Jacksonville ... Attended Evansville (Ind.) North High where he was a finalist for the 1995 "Mr. Football" award as a senior after switching from wide receiver to running back ... Gained 925 yards rushing and eight touchdowns on 88 carries and 353 yards receiving and three touchdowns on 16 receptions ... Also played safety in addition to lettering in track ... Full name: John Delvicchio Cooper.

DEKE COOPER'S NFL STATISTICS

REGULAR SEASON											
TACKLES	GP/GS	TKL	SOLO	ASST	ST	SACKS	FF	FR			
2002 Carolina	10/0	1	1	0	4	0.0	0	0			
2003 Jacksonville	14/10	74	37	37	11	0.0	0	1			
2004 Jacksonville	16/ 0	35	23	12	12	1.0	1	0			
NFL totals: 3 years	40/10	110	61	49	27	1.0	1	1			
Jaguars totals: 2 yrs	30/10	109	60	49	23	1.0	1	1			
INTERCEPTIONS	GP/GS	NO	YDS	AVG	LG	TD					
2002 Carolina	10≠0	0	0	0.0		0					
2003 Jacksonville	1 4 /10	1	12	12.0	12	0					
2004 Jacksonville	16∤ 0	1	0	0.0	0	0					
NFL totals: 3 years	40/10	2	12	12.0	12	0					
Jaguars totals: 2 yrs	30/10	2	12	12.0	12	0					



HEIGHT: 6-1 WEIGHT: 241

COLLEGE: **NEVADA-RENO** BIRTHDATE:

SEPTEMBER 25, 1981 BIRTHPLACE: SAN DIEGO, CALIFORNIA

3RD ROUND OF 2004 DRAFT **HOW ACQUIRED:**

NFL EXPERIENCE: 2ND YEAR



JORGE CORDOVA LINEBACKER/DEFENSIVE END

GAMES PLAYED/STARTED: 2004 (IR) NFL TOTALS: 0 games, 0 starts

TRANSACTIONS: Originally drafted in the third round (86th overall selection) of the 2004 draft.

PRO: A true hybrid who can play both linebacker and defensive end ... Will be a defensive pass rush specialist for the Jaguars after showing great rush ability off the edge in college, collecting 29.5 sacks and 44 tackles for loss in four seasons ... Sixth defensive end drafted by Jacksonville and second-highest behind Brackens in 1996 First Jacksonville player ever drafted from Nevada-Reno ...

2004: Went to training camp with Jacksonville after being drafted with the 86th overall selection of the draft ... Suffered a knee injury (torn ACL) in camp and went on injured reserve August 30 and missed the entire season.

COLLEGE: Started every game (42) for the Wolfpack ... Twice named the team's Outstanding Defensive Player ... Totaled 311 tackles (183 solos) with 29.5 sacks for minus 186 yards, 44 stops for losses of 213 yards, 10 quarterback pressures, five fumble recoveries, eight forced fumbles, seven pass deflections and two blocked kicks ... Only Matt Clafton (388, 1988-91) and DeShon Myles (528, 1994-97) made more tackles at Nevada ... All-Western Athletic Conference first-team and Defensive Player of the Year by The NFL Draft Report as a senior ... Recipient of the Golden Helmet Award, given to the team's MVP ... Lined up at strongside defensive end, recording a career-high 97 tackles (54 solos) with 11.5 sacks for

minus 70 yards, 17 stops for losses of 80 yards and three quarterback pressures ... Had one fumble recovery and four forced

CAT FACT

Gained national attention when George Lopez wore Jorge's Jaguars jersey on "The George Lopez Show" in 2005

fumbles ... Deflected two passes and blocked a pair of kicks ... Served as team co-captain for the third-straight year ... Named the team's Outstanding Defensive Player as a junior ... Served as squad co-captain ... Started the final 11 games at strong-side defensive end ... Recorded 54 tackles (31 solos) with nine sacks and 14 stops for losses Recovered a fumble and caused two others ... Also deflected a pass ... Majored in human development and family counseling.

PERSONAL: Single ... Lives in Murrieta, Calif. ... Attended Murrieta (Calif.) High ... Lettered twice in football and basketball ... Earned All-League honors and All-County honorable mention in basketball and second-team All-League, team MVP, and team Defensive Player of the Year in football ... In 1998, both football and basketball teams won league championships and the basketball team repeated the feat in 1999 ... Full name: Jorge Cordova (pronounced HOR-hay).

80

HEIGHT: 5-9 WEIGHT: 185

COLLEGE: SOUTH CAROLINA
BIRTHDATE: APRIL 11, 1975
BIRTHPLACE: MIAMI, FLORIDA

HOW ACQUIRED: VETERAN FREE AGENT 2005

NFL EXPERIENCE: 9TH YEAR

21 TERRY COUSIN CORNERBACK

GAMES PLAYED/STARTED: 1997 (6/0), 1998 (16/12), 1999 (16/9), 2000 (15/0), 2001 (16/2, 1/0), 2002 (16/16), 2003 (13/13, 4/1), 2004 (16/5)

NFL TOTALS: 114 games, 57 starts POSTSEASON TOTALS: 5 games, 1 start

TRANSACTIONS: Originally signed by Chicago as a rookie free agent 4/25/97 ... Waived by Chicago 8/27/00 ... Signed by Atlanta off waivers 8/28/00 ... Signed by Miami as an unrestricted free agent 3/15/01 ... Signed by Carolina as an unrestricted free agent 3/19/02 ... Signed by Giants as a free agent 3/18/04 ... Waived by Giants 2/22/05 ... Signed as a veteran free agent 3/8/05.

PRO: Veteran corner who will bring needed experience to the Jaguars secondary ... Has started 55 of 114 games in career ... Played in Super Bowl XXXVIII as a member of the Carolina Panthers ... Has played with Chicago, Atlanta, Miami, Carolina, and New York Giants before signing with Jacksonville on March 8, 2005 ...

2004: Played in all 16 games for the fifth time in eight seasons ... Only season with N.Y. Giants ... Finished with 39 tackles (32 solo), three passes defensed and one interception returned for six yards ... Started six games at free safety from Week 11-15 ...

2003: Started 13 regular season games at left cornerback and had 57 tackles and three guarterback pressures, five defensed and two sacks ... Played in all four postseason games with one start and recorded 22 tackles and three passes defensed ... Had seven tackles, two passes defensed and one special teams tackle in Super Bowl XXXVIII vs. New England ... Started as an extra defensive back and had eight tackles and one pass defensed in the NFC Championship Game at Philadelphia ... Left Philadelphia game on Nov. 30 after suffering a calf injury and missed next three games ... Tied season-high with eight tackles at Dallas on Nov. 23 ... Recorded second sack of the season (of Patrick Ramsey) against Washington on Nov. 16 ...

2002: Registered career-highs with 16 starts and 82 tackles and led the Panthers with a personal-best 19 passes defensed ... Tied career-high with two interceptions and

had six special teams tackles ... Had season-high eight tackles at Green Bay on Sept. 29, at Atlanta on Oct. 20, and at Cleveland on Dec. 1 ... Earned first career

CAT FACT

One of three Jaguars who played in Super Bowl XXXVIII. Cousin and Deon Grant played for Carolina and Mike Compton played for New England.

NFC Defensive Player of the Week recognition for performance at New Orleans on Dec. 29 after producing two interceptions and a sack of Saints running back Deuce McAllister, adding a fumble recovery, five tackles, a season-high four passes defensed and one special teams tackle ...

2001: Played in 16 games with two starts for the Dolphins and registered 58 tackles, two sacks, one forced fumble and four passes defensed as the third cornerback for a unit that led the NFL in pass defense ... Posted 13 tackles and a fumble recovery on special teams ... Played in Miami's playoff game and had two tackles and a pass defensed ... Accounted for two tackles and a fumble recovery on special teams vs. New England on Oct. 7 ... Started in place of the injured Sam Madison vs. Denver on Dec. 2 and responded with seven tackles and a pass defensed ... At New England on Dec. 22, tackled Tom Brady for first NFL sack and



forced a fumble on the play ... Notched two tackles vs. Atlanta on Dec. 30, including a sack of Michael Vick marking backto-back games with a sack ...

2000: Played 15 games for Atlanta, primarily on special teams and as a dime back ... Finished with six tackles on defense and four stops on special teams ...

1999: Played in 16 games with nine starts at right cornerback for Chicago ... Tied for second on the team with two interceptions and posted 52 tackles, a forced fumble, one fumble recovery and two passes defensed ... Also contributed seven tackles and a forced fumble on special teams ... Collected a season-high eight tackles at Oakland on Sept. 26 in first start of the season ... Had an interception at Minnesota on Oct. 10 and a forced fumble and fumble recovery on the same play vs. Philadelphia on Oct. 17 ... Matched season-high with seven tackles at Detroit on Nov. 25 ... Intercepted second pass of the year vs. Detroit on Dec. 19 ...

1998: Played in 16 games with 12 starts for the Bears ... Started the season at nickel back before becoming the starter at left cornerback after an injury to Tom Carter ... Ranked second on the team with 18 passes defensed and also registered 73 tackles, one interception, two fumble recoveries and a forced fumble ... Posted first NFL start vs. Detroit on Oct. 4 and collected four tackles and a pass defensed ... Had nine tackles, two passes defensed and the first forced fumble and first fumble recovery of NFL career at Arizona on Oct. 11 ... Blocked an

extra point attempt by Jason Hanson at Detroit on Nov. 15 ... Recovered a fumble at Atlanta on Nov. 22 ... First career interception was off Brett Favre at Green Bay on Dec. 13 ...

1997: Played in six games and had three tackles and a pass defensed on defense and four special teams tackles ... Received first NFL action at Miami on Oct. 27.

COLLEGE: Four-year letterman at South Carolina ... Ended career with 203 tackles and five interceptions ... Recognized as the Gamecocks most outstanding defensive back following spring practice and most improved defensive player as a senior after registering a team-high 10 passes defensed along with 51 tackles and two interceptions ... Also averaged 18.4 yards on 14 kickoff returns for 258 yards ... Majored in retail.

PERSONAL: Married (Carmen) with daughters Zahria Sanoe and Zoe Milan ... Lives in Miami ... A Habitat for Humanity supporter, Cousin has also worked on several fundraisers for the Cystic Fibrosis Association and has talked to students about the importance of hard work and education ... Served a coaching internship with West Charlotte High during the 2003 offseason and donated 10 tickets to student-athletes ... An All-County running back and named team's Most Valuable Offensive Player as a senior at Miami Beach High after rushing for 739 yards and 11 touchdowns ... Full name: Terry Sean Cousin.

TERRY COUSIN'S NFL STATISTICS

		R	EGUL	AR SEAS	SON				
	TACKLES	GP/GS	TKL	SOLO	ASST	ST	SACKS	FF	FR
	1997 Chicago	6/ 0	3	2	1	4	0.0	0	0
	1998 Chicago	16/12	73	55	18	3	0.0	1	2
	1999 Chicago	16/9	52	39	13	7	0.0	1	1
	2000 Atlanta	15/ 0	6	4	2	4	0.0	0	0
	2001 Miami	16/ 2	58	48	10	13	2.0	1	1
	2002 Carolina	16/16	82	57	25	6	1.0	0	1
	2003 Carolina	13/13	57	40	17	0	2.0	0	0
	2004 N.Y. Giants	16/ 5	39	32	7	0	0.0	0	0
	NFL totals: 8 years	114/57	370	277	93	37	5.0	3	5
	INTERCEPTIONS	GP/GS	NO	YDS	AVG	LG	TD		
	1998 Chicago	16/12	1	0	0.0	0	0		
	1999 Chicago	16/9	2	1	0.5	1	0		
	2002 Carolina	16/16	2	4	2.0	4	0		
	2004 N.Y. Giants	40/ 5	4	6	6.0	6	0		
	2004 N. f. Glants	16/ 5		O	0.0	U	U		
	NFL totals: 8 years	114/57	6	11	1.8	6	0		
			_	11	1.8				
	NFL totals: 8 years	114/57	POST	11 ISEASO	1.8 N	6	0	EE	ER
	NFL totals: 8 years TACKLES	114/57 GP/GS	POST TKL	11 ISEASO SOLO	1.8 N ASST	6 ST	0 SACKS	FF 0	FR
- Marie	NFL totals: 8 years TACKLES 2001 Miami	114/57 GP/GS 1/ 0	POST TKL 2	11 ISEASO SOLO 2	1.8 N ASST 0	6 ST 0	SACKS	0	0
	NFL totals: 8 years TACKLES	114/57 GP/GS	POST TKL	11 ISEASO SOLO	1.8 N ASST	6 ST	0 SACKS		

HEIGHT: 6-1 WEIGHT: 225

COLLEGE: SYRACUSE

BIRTHDATE: AUGUST 12, 1975

BIRTHPLACE: CAMDEN, NEW JERSEY

HOW ACQUIRED: 1ST ROUND OF 1998 DRAFT

NFL EXPERIENCE: 8TH YEAR



GAMES PLAYED/STARTED: 1998 (14/14, 2/2), 1999 (16/16, 2/2), 2000 (16/16), 2001 (11/11), 2002 (14/14), 2003 (16/16), 2004 (16/16)

NFL TOTALS: 103 games, 103 starts
POSTSEASON TOTALS: 4 games, 4 starts

TRANSACTIONS: Drafted in the first round (25th overall) of the 1998 draft.

PRO: Tough, physical safety has led Jaguars' secondary in tackles each of his seven NFL seasons ... Jaguars all-time leading tackler with 790 tackles surpassing Kevin Hardy's previous team record of 789 ... Team's franchise player and starting strong safety has the most starts of any defensive player in Jaguars history (103) ... First-round draft choice in 1998 is a hard-hitting strong safety who averages more than 100 tackles a year ... Highestdrafted defensive back in Jaguars history was voted second alternate to the Pro Bowl in 2001 and first alternate in 2002 ... Named to several All-Rookie teams in 1998 and selected second-team All-Pro by Football Digest in 1999 ... Durable player, who has missed only nine games in seven NFL seasons (missed only three plays in 2000 and five plays in 1999) ... Has started all 103 NFL games in which he has played ... Started the first 14 games of his career as a rookie in 1998, becoming the fifth Jaguars rookie to start on opening day ... Has career statistics of 790 tackles (500 solo), two sacks, seven forced fumbles and five fumble recoveries, as well as 14 interceptions for 185 yards and 13 special teams tackles ... Jaguars' leader among

2004: Ranked third on team with a career-high 125 tackles (78 solo) while starting all 16 games for fourth time in career ... Led Jaguars' secondary in tackles for seventh consecutive season. Became the team's leading tackler in Jaguars history with 790 tackles, surpassing Kevin Hardy (789) ... Posted career-highs with five interceptions for 80 yards, four fumble recoveries

veterans with a 37 1/2-inch vertical jump ...

and two forced fumbles ... In season opener at Buffalo on Sept. 12, recorded seven tackles, one forced fumble and two fumble recoveries ... Eclipsed the 700-tackle plateau in a win against Kansas City on Oct. 17 ... Received defensive game ball on Oct. 24 at Indianapolis, tallying nine tackles and forcing and recovering a

CAT FACTS

- Highest drafted defensive back in Jaguars history has led team's secondary in tackles each of his seven seasons and is the leading tackler in franchise history
- Has started all 103 games in which he has played, which is the most starts of any defensive player in Jaguars history
- Donovin hosts a free football camp every summer to area kids in Jacksonville

fumble ... Started 100th career game against Chicago on Dec. 12 and recorded four tackles and an interception ... Was ejected for illegal hit on Robert Ferguson in the Green Bay game on Dec. 19 ... Led team with 12 tackles and two interceptions in season-finale at Oakland on Jan. 2

2003: Ranked third on team with 118 tack-





les (65 solo) while starting all 16 games for third time in career ... Jaguars' second all-time leading interceptor was named first alternate to the Pro Bowl in '02 ... Played all 75 defensive snaps in 75th NFL game Sept. 28 at Houston, making a team-high 12 tackles (five solo) ... Made his first interception of the season and ninth of his career Nov. 9 vs. Indianapolis, moving ahead of Chris Hudson into second place in Jaguars history (however fumbled and lost ball on INT return) ... Started at SS in the season finale Dec. 28 at Atlanta and saw action on all 62 plays, making seven tackles (4 solo) and a pass defensed ...

2002: Named first alternate to the Pro Bowl ... Started 14 games at strong safety, missing two with a shoulder injury ... Finished third on team (tops among defensive backs) with 116 tackles (74 solo), as well as one sack, one interception, one forced fumble and one special teams tackle ... Added five passes defensed, one tackle for loss and four QB pressures ... Saw action on every play in 12 games and had 10 or more tackles in six games ... Underwent offseason shoulder surgery and missed most of preseason, but returned in time for season opener ...

2001: Missed five games but was named second alternate to the Pro Bowl ... Started all 11 games in which he played ... Ranked second on team with 99 tackles (74 solo), one interception, seven passes defensed, five tackles for loss, and two QB pressures ... Also partially blocked a punt and made two special teams tackles ... Marked his first season under 100 tackles, but averaged a careerhigh 9.0 stops per game ... Had 10 or more tackles in five games ... Made his seventh career interception in the Sept. 9 season opener vs. Pittsburgh, picking off Kordell Stewart and returning the ball 39 yards (career long and tied for the fourth longest in team history). Also made six tackles and partially blocked a punt to set up a touchdown to receive special teams game ball. Suffered a fractured left hip in the game (kept playing) and then missed the next five games, marking the longest inactive streak of his NFL career ...

2000: Started all 16 games at strong safety for the second straight season and led team's secondary and ranked second on the defense with 112 tackles (careerhigh 80 solo), one sack, five passes defensed, three tackles for loss, three QB pressures and one forced fumble ... Tied for team lead with two interceptions, returning them 26 yards (21 long) ... Also blocked a punt and partially blocked another ... Played every play in 15 of 16 games, missing just three plays all season ... Had eight or more tackles in seven games ... Led or shared team lead in tackles in three games ...

1999: Started all 16 games after switching to strong safety ... Led the defensive backs and finished second on the team with a career-high 115 tackles (68 solo), as well as 12 passes defensed and two QB pressures ... Also got his first interceptions in the regular season, nabbing four for 37 yards (9.3-yard average, 29 long) to finish second on the team ... Made four tackles on special teams ... Named second-team All-Pro by Football Digest ... Led or shared team lead in tackles in three games and had seven or more tackles in 11 games ... Made his first NFL interception off San Francisco's Steve Young in the fourth quarter of the Sept. 12 season opener ... Started both playoff games, recovering two fumbles in Jan. 15 Divisional Playoff vs. Miami ... Totaled 12 tackles and one pass defensed in the postseason ...

1998: All-Rookie team performer who started the first 14 games of his career at safety ... Missed the last two regular-season games with hip/groin/abdominal injury but returned to start both playoff games ... Finished fourth on team and tops among defensive backs with 105 tackles (61 solo) ... Added two passes defensed, three QB pressures, two

	JA	GUARS ROOKIES STA	ARTIN	G ON OPENING DAY
	YEAR	PLAYERS	YEAR	PLAYERS
	1995	Brian De Marco; Pete Mitchell;	2000	Brad Meester; Kiwaukee Thomas
		James Stewart	2001	Marlon McCree; Maurice Williams
ú	1996	Kevin Hardy	2002	None
ı	1997	None	2003	Rashean Mathis; Vince Manuwai
	1998	Donovin Darius	2004	Reggie Williams; Daryl Smith
В	1000	Fornanda Bryant		



forced fumbles and one fumble recovery, which he returned 83 yards for a touchdown ... Had four games with 10 or more tackles ... Named to All-Rookie teams by Pro Football Writers of America/Pro Football Weekly, Football News and Football Digest ... Named Defensive Rookie of the Month for November, after making 42 tackles, two forced fumbles and one fumble recovery for a TD in five games in the month ... Won a starting job during the preseason, becoming the team's only rookie starter on opening day in 1998 and just the fifth in franchise history. Got the first interception of his career in Jan. 10 Divisional Playoff at New York Jets, picking off Vinny Testaverde in the endzone late in the fourth quarter. Made 15 tackles (13 solo) and added two passes defensed ... Selected with the 25th pick in the first round, the sixth defensive back drafted overall behind Charles Woodson, Duane Starks, Terry Fair, Tebucky Jones and Sean Williams.

COLLEGE: Set school's career record for tackles by a defensive back (379 in four seasons) ... Also had 12 interceptions for 73 yards, six forced fumbles, six tackles for loss and one sack ... Played in the Fiesta Bowl, Liberty Bowl and Gator Bowl ... Also handled deep snapping duties all four years ... All-America first-team choice as a senior in 1997 by the American Football Coaches Association and The Sporting News ... Unanimous choice for Big East All-Conference and Defensive Player of the Year ... Started every game at free safety ... Team captain ... Won the Bill Horr Award, given to team's Most Valuable Player ... Recipient of the Bob Grieve Award for competitiveness and dedication ... All-ECAC firstteam pick as a senior in 1997, leading the conference and ranking eighth in the nation with seven interceptions for 56 yards in returns ... Led his team with 119 tackles (70 solo), and had one sack and three tackles for loss. Also deflected five passes and forced a fumble ... All-Big East Conference first-team pick in 1996 when he started 11 games at free safety ...

Recorded 103 tackles (62 solo) with two interceptions ... All-Big East Conference first-team choice as a sophomore in 1995 when he started every game at free safety ... Team leader with 131 tackles (79 solo), and deflected nine passes and had two interceptions ... Played in nine games as a backup in 1994, seeing action at free and strong safety ... Made 26 tackles (18 solo), with four deflections and one interception ... Redshirted as a freshman in 1993 ... Also participated on the track team, lettering in both indoor and outdoor as a hurdler ... Qualified for the 1995 IC4A Outdoor Championships in the 400meter hurdles ... During his last two years of college, cared for his two younger brothers full-time in an apartment in Syracuse, N.Y. ... Graduated in 1997 with a degree in exercise science and a minor in coaching.

PERSONAL: Married (Alemnesh) with four children ... Lives in Jacksonville ... Super Prep All-America, adding All-Northeast and All-East honors from Blue Chip Illustrated and Tom Lemming's Prep Football Report at Woodrow Wilson High in his native Camden, N.J. ... All-South Jersey and All-Delaware Valley selection ... Added All-State second-team accolades ... Played wide receiver and defensive back ... Intercepted seven passes and caught 10 touchdown passes as a senior ... Also performed as a hurdler on the track team ... Has made community involvement a priority since joining the Jaguars ... Hosts a free, one-day youth "Sharpen Your Skills" football camp to help local youth improve their skills and attitudes to help them reach their full potential ... Recently established the Donovin Darius Children's Foundation to focus his efforts in serving youth ... Jaguars 2001 Community Leader of the Year for his on-going community involvement ... Named Jaguars' "Hometown Hero" at 2002 Jaspers Awards show ... Spokesman for team's annual Gift of Life holiday blood drive ... Volunteers annually with Jacksonville's Communities In Schools program at Ribault Middle School, talking to students about impor-

JAGUARS CAREER INTERCEPTIONS LEADERS

RK.	NAME	INT.	RK.	NAME	INT.
1.	Aaron Beasley (1996-2001)	15	4.	Dave Thomas (1995-99)	7
2.	Donovin Darius (1998-2004)	14		Marlon McCree (2001-02)	7
3.	Chris Hudson (1995-98)	8		Jason Craft (1999-2003)	7
	,			Rashean Mathis (2003-04)	7



tant decisions they will face as teenagers and adults ... Speaks to two schools a month about the importance of making the right choices ... Supports community blood drives organized by the Florida-Georgia Blood Alliance ... Also supports several programs of the Jacksonville Jaguars Foundation, including the Playbooks reading initiative and Straight Talk anti-teen pregnancy program ... Has supported several local youth sports organizations and is active in his church, Potter's House Christian Fellowship ... Jaguars'

2002 United Way spokesman and a spokesman for sickle cell anemia ... NFL's December 2002 NFL Extra Effort Award winner and 2002 recipient of Jaguars/Blue Cross and Blue Shield of Florida Community Champions Award for his exceptional ongoing community involvement ... Directed \$3,500 from those awards to his youth foundation ... Hosts annual youth football camp ... Supports holiday food distribution initiative, Operation Blessing ... Inducted in 2004 to the South Jersey Hall of Fame ... Full name: Donovin Lee Darius.

DONOVIN DARIUS' NFL STATISTICS

REGULAR SEASON										
TACKLES	GP/GS	TKL	SOLO	ASST	ST	SACKS	FF	FR		
1998 Jacksonville	14/14	105	61	44	4	0.0	2	1		
1999 Jacksonville	16/16	115	68	47	4	0.0	0	0		
2000 Jacksonville	16/16	112	80	32	0	1.0	1	0		
2001 Jacksonville	11/11	99	74	25	2	0.0	0	0		
2002 Jacksonville	14/14	116	74	42	1	1.0	1	0		
2003 Jacksonville	16/16	118	65	53	2	0.0	1	1		
2004 Jacksonville	16/16	125	78	47	0	0.0	2	4		
NFL totals: 7 years	103/103	790#	500	290	13	2.0	7	6		
INTERCEPTIONS	GP/GS	NO	YDS	AVG	LG	TD				
1998 Jacksonville	14/14	0	0	0.0	0	0				
1999 Jacksonville	16/16	4	37	9.3	29	0				
2000 Jacksonville	16/16	2	26	13.0	21	0				
2001 Jacksonville	11/11	1	39	39.0	39	0				
2002 Jacksonville	14/14	1	3	3.0	3	0				
2003 Jacksonville	14/14	1	4	4.0	4	0				
2004 Jacksonville	16/16	5*	80	16.0	37	0				
NFL totals: 7 years	103/103	14	189	13.5	39	0				

* Team leader

#Team record

POSTSEASON									
TACKLES	GP/GS	TKL	SOLO	ASST	ST	SACKS	FF	FR	
1998 Jacksonville	2/ 2	23	15	8	0	0	0	0	
1999 Jacksonville	2/ 2	12	8	4	0	0	0	2	
NFL totals: 3 years	4/ 4	35	23	12	0	0	0	2	
INTERCEPTIONS	GP/GS	NO	YDS	AVG	LG	TD			
1998 Jacksonville	2/ 2	1	1	1.0	1	0			

ADDITIONAL STATISTICS: 1 touchdown on 83-yard fumble return (11/1/98 at Baltimore); 1 blocked punt in 2000



EDWARDS

HEIGHT: 5-10 WEIGHT: 195

COLLEGE: LOUISIANA TECH BIRTHDATE: APRIL 17, 1977

BIRTHPLACE: SHREVEPORT, LOUISIANA
HOW ACQUIRED: VETERAN FREE AGENT 2003

NFL EXPERIENCE: 7TH YEAR



GAMES PLAYED/STARTED: 1999 (16/6), 2000 (14/1), 2001 (16/0, 2/0), 2002 (14/0), 2003 (13/11), 2004 (16/4)

NFL TOTALS: 89 games, 22 starts JAGUARS TOTALS: 29 games, 15 starts POSTSEASON TOTALS: 2 games, 0 starts

TRANSACTIONS: Originally drafted by Pittsburgh in the first round (13th overall) of the 1999 draft ... Traded to St. Louis on 8/31/02 ... Released by St. Louis on 8/31/03 ... Signed as a veteran free agent on 9/23/03.

PRO: Veteran wide receiver with good speed and quickness who was second-leading receiver with 50 catches in 2004 ... Signed with the Jaguars on Nov. 23, 2003 after being released by St. Louis at the end of training camp ... Showed explosive playmaking ability in his first game as a Jaguar, catching a Byron Leftwich pass and racing 84 yards for aTD, the longest pass reception in franchise history ... Played one season for the Rams (2002) and three seasons in Pittsburgh (1999-2001) ... Originally a first round selection (13th overall) in 1999 NFL draft ...

2004: Played in every game, while starting four contests ... Ranked second on the team with 50 receptions for 533 yards and one touchdown. The 50 receptions marked the second-most for his career behind the 61 catches in 1999 with Pittsburgh as a rookie ... Caught at least two passes in 15 of 16 games ... Added 15 kickoff returns for 335 yards including a long of 45 yards and had three punt returns for 26 yards ... Recorded season-high five catches for with 37 yards at Buffalo on Sept. 14 ... Tied season-high twice - at Houston on Oct. 31 with 43 receiving yards and at home against Pittsburgh on Dec. 5. Also had a seasonhigh 90 yards and a touchdown against the Steelers ... Made 200th catch of career in finale at Oakland Jan. 2 ...

2003: Started 11 of 13 games played after signing with the team in week three ... Ranked third on the team with 35 receptions for 487 yards (13.9 avg., 84 long) and three

touchdowns ... All three totals were the second highest of his career and the most since his rookie season in 1999 ... In his first game Sept. 28 at Houston caught three passes for 111 yards, including 84-yard TD pass from Byron Leftwich that is longest play from scrimmage in Jaguars history ... Marked first

CAT FACT

> Troy is a motorcycle enthusiast and is the founder and president of "The Realist Bike Club" based in Shreveport, La.

career 100-yard game ... Made first start at WR as a Jaguar Oct. 5 vs. San Diego. Caught 3 passes for 39 yards, including 18-yard TD pass from Byron Leftwich ... Led team with six catches for 67 yards (25 long) Nov. 16 at Tennessee ... Grabbed two passes for 27 yards in the season finale Dec. 28 at Atlanta, including 15-yard TD pass from Leftwich ...

2002: Played in 14 games ... Finished with 18 receptions for 157 yards, two touchdowns and long of 48 yards ... Rushed three times for 21 yards with long of 27 ... Also returned 10 kickoffs for 21.1-yard average ...

2001: Played in all 16 contests for Pittsburgh ... Finished with 19 receptions for 283 yards ... Led Steelers with 462 kickoff return yards on 20 kickoff returns for a 23.1-yard average, including a long of 81 yards ... Returned 10 punts for 83 yards, an 8.3-yard average ...

2000: Finished season with 18 receptions



for 215 yards ... Also returned 15 kickoffs for 298 yards, for a 19.9 average ...

1999: Established Steelers record for receptions by rookie (61), tying WR Hines Ward for team honors ... Also finished with team-high 714 receiving yards, which ranks second on Steelers all-time list for receiving yards by a rookie ... Selected the team's Rookie of the Year by Pittsburgh Chapter of the Football Writers of America (Joe Greene Great Performance Award) ... Started six games, including final five ... Was 13th player and third wide receiver drafted after Torry Holt and David Boston.

COLLEGE: One of the most prolific receivers in NCAA history ... Shattered all of Louisiana Tech's career, season and single-game receiving records ... First-team All-America as senior ... Named Offensive Player of the Year by The Sports Network ... Won the 1998 Fred Biletnikoff Award, given to nation's top receiver ... Led nation in receptions as senior with 140 catches for 1,996 yards ... Two receptions shy of the NCAA single-season record of 142 set by Manny Hazard of Houston in 1989 ... Set national record with 1,996 receiving yards as a senior ... Scored 31 touchdowns as a senior to shatter previous school single-season record of 17 ... Registered 27 touchdown

receptions to tie a national record set by Jerry Rice (1984) ... Scored school single-season record 188 points as senior, the second-highest total ever by a collegian, trailing only Barry Sanders of Oklahoma State (234 in 1988) ... Hauled in a school-record 21 catches for a NCAA-record 405 yards and three touchdowns in 1998 season-opener against Nebraska ... Registered 4,352 yards receiving, the third-highest figure in collegiate history ... Ranks third in school history with 991 kickoff return yards ... Set school career records with 56 touchdowns and 344 points ... Chosen Louisiana Player of the Year by the Louisiana Sports Writers Association ... Led nation with 102 receptions (1,707 yards) ... Majored in general studies.

PERSONAL: Married (Kanyatta) with sons, Troy, Jr. and Tru ... All-Louisiana, All-District, All-City, Shreveport Times Most Valuable Player and team MVP as a running back at Huntington High in Shreveport, La. ... Set city single-season record with 32 touchdowns and rushed 199 times for 1,689 yards, leading the school to its first-ever playoff appearance ... Full name: Troy Edwards.

TROY EDWARDS' NFL STATISTICS

	R	EGULAR	SEASO	V			
RECEIVING	GP/GS	NO	YDS	AVG	LG	TD	
1999 Pittsburgh	16⊬ 6	61	714	11.7	41	5	
2000 Pittsburgh	1 4 / 1	18	215	11.9	27	9	
2001 Pittsburgh	16⊁ 0	19	283	14.9	57	0	
2002 St. Łouis	14× 0	18	157	8.7	48	2 3	
2003 Jacksonville	13/11	35	487	13.9	84t		
2004 Jacksonville	16∤ 4	50	533	10.7	36	1	
NFL totals: 6 years	89/22	201	2;389	11.8	84t	11	
Jaguars totals: 2 yrs	29/15	85	1;020	12.0	84t	4	
KICKOFF RETURNS	GP/GS	NO	YDS	AVG	LG	TD	
1999 Pittsburgh	16⊁ 6	12	234	18.0	44	0	
2000 Pittsburgh	1 4 / 1	15	298	19.9	37	9	
2001 Pittsburgh	16⊁ 0	20	462	23.1	81	0	
2002 St. Łouis	14× 0	10	211	21.1	32	0	
2003 Jacksonville	13/11	1	20	20.0	20	0	
2004 Jacksonville	16 ∤ 4	15	335	22.3	45	0	
NFL totals: 6 years	89/22	73	1;560	21. 4	81	0	
Jaguars totals: 2 yrs	29/15	16	355	22.2	45	0	
PUNT RETURNS	GP/GS	NO	YDS	AVG	LG	TD	
1999 Pittsburgh	16⊬ 6	25	234	9.4	41	0	
2001 Pittsburgh	16⊬ 0	10	83	8.3	28	0	
2004 Jacksonville	16∤ 4	3	26	8.7	14	0	
NFL totals: 6 years	89/22	38	343	9.0	41	0	

ADDITIONAL STATISTICS: Rushing: 3 for 4 yards in 2000; 5 for 28 yards and 1 TD in 2001; 1 for 23 yards in 2001 (playoffs); 3 for 21 yards in 2002; 2 for 2 yards in 2004; 1 100-yard game on 9/28/04 at Houston (3-111-1)

ACCUSED BY THE REAL PROPERTY.	CONTRACTOR AND ADDRESS OF THE PARTY OF THE P	FUJIJ	EAJUIT			
RECEIVING	GP/GS	NO	YDS	AVG	LG	TD
2001 Pittsburgh	2 0	3	22	7.3	9	0

HEIGHT: 6-1 WEIGHT: 244

COLLEGE: MISSISSIPPI STATE
BIRTHDATE: SEPTEMBER 30, 1974

BIRTHPLACE: ATLANTA, GEORGIA HOW ACQUIRED: UFA 2004 (CAROLINA)

NFL EXPERIENCE: 8TH YEAR

55 GREG FAVORS

GAMES PLAYED/STARTED: 1998 (16/4), 1999 (15/0, 4/0), 2000 (16/15, 1/1), 2001 (16/12), 2002 (6/0), 2003 (16/14, 4/3), 2004 (15/11)

NFL TOTALS: 100 games, 56 starts

JAGUARS TOTALS: 15 games, 11 starts

POSTSEASON TOTALS: 9 games, 4 starts

TRANSACTIONS: Originally drafted by Kansas City in the fourth round (120th overall) of the 1998 draft ... Waived by Kansas City on 9/6/99 ... Signed by Tennessee on 9/12/99 ... Signed as an unrestricted free agent by Indianapolis on 4/9/02 ... Released by Indianapolis on 11/7/02 ... Signed by Buffalo as a free agent on 11/19/02 ... Signed by Carolina as an unrestricted free agent on 3/25/03 ... Signed as an unrestricted free agent on 3/24/04.

PRO: Hard-nosed and intense player with pass rush ability who returns to linebacker after filling in last season at defensive end ... Signed by the Jaguars as an unrestricted free agent in 2004 ... Eighth-year pro who has spent time in Kansas City (1998), Tennessee (1999-01), Indianapolis (2002), Buffalo (2002) and Carolina (2003) ... Played in Super Bowl XXXIV for Tennessee in 1999 and started in Super Bowl XXXVIII for Carolina in 2003 ...

2004: Started 11 of 15 games, recording 39 tackles (27 solo), 5.5 sacks, and a safety. The 5.5 sacks equalled his previous career best and tied for the team lead with John Henderson ... Moved to defensive end in Week Six after a rash of injuries at the position ... Started final 11 games at end with eight at RDE and three at LDE ... In first start against Kansas City on Oct. 17, recorded five solo tackles, one sack, two passes defensed and five pressures ... Made 50th career start vs. Tennessee on Nov. 21 and tallied season-high 10 tackles, four pressures and two sacks of Steve McNair. The second resulted in his first career safety ... Played in 99th career game vs. Houston on Dec. 26 and recorded three tackles and one sack of David Carr ...

2003: Started 14 of 16 games in the regular season notching 82 tackles, one forced fumble, one quarterback hurry and one pass defensed ... Won starting job when Mark Fields was diagnosed with Hodgkins

disease in the preseason ... Part of an effort that held Tampa Bay to 60 rushing yards

CAT FACT

> Greg filled in at defensive end in 2004 with 11 starts and tied for the team lead with 5.5 sacks

and only 2.7 yards per carry in Week 2 at Tampa Bay Sept. 14 ... Started at SLB and posted six tackles in addition to causing a first quarter fumble at Indianapolis Oct. 12. Forced fumble led to a John Kasay field goal. ... Contributed a defensive effort that held the Colts offense to 20 points in addition to a 25 percent third-down efficiency ... On Oct. 26 at New Orleans started at SLB and tied a season-high with eight tackles...Started three of four postseason contests including Super Bowl XXXVIII, where he collected six tackles ... Finished the postseason with 17 tackles, one sack and one pass defensed ...

2002: Signed as an unrestricted free agent by Indianapolis on April 9 ... Was inactive for the first eight games of the year before being released Nov. 7 ... Signed by Buffalo as a free agent on Nov. 19 and contributed on special teams in the final six games of the year, accounting for seven special teams tackles ...

2001: Played in all 16 games with 12 starts



and matched his then-career best of 61 tackles in addition to totaling 1.5 sacks, one interception, three passes defensed and three special teams tackles ...

2000: Started at outside linebacker in 15 of 16 games played and established career highs with 61 tackles and 5.5 sacks to go along with two forced fumbles and two passes defensed ... Also started the Titans' only playoff game, registering three tackles ...

1999: Claimed off waivers by Tennessee from Kansas City Sept. 8 ... Saw action in 15 games, playing primarily on special teams and finishing the season with 16 special teams tackles ... Played in all four of the Titans' postseason contests, including Super Bowl XXXIV against St. Louis Jan. 30, and notched three special teams tackles ...

1998: Appeared in all 16 games on special teams and made four starts at inside linebacker ... Tallied 23 tackles, two sacks, one forced fumble and one pass defensed ... His 16 special teams stops ranked third on the team ... Was fourthround draft choice of Kansas City.

COLLEGE: Played in 38 games for the Bulldogs with 28 starts and ended his career as the school's all-time leader with 24.5 sacks in addition to totaling 215 tackles, one interception, six forced fumbles, three fumble recoveries and seven passes

defensed ... Made the switch from guarterback to strong safety as a freshman before being switched to linebacker as a sophomore and defensive end as a junior ... A consensus first-team All-SEC selection at defensive end as a senior in 1997 ... As a senior led team with seven sacks and also contributed 62 tackles, one fumble recovery, four forced fumbles and nine quarterback pressures ... As a junior defensive end in 1996 set a school record with 12.5 sacks, collected 101 tackles and led the team with 25 guarterback pressures and added two fumble recoveries, two forced fumbles and five passes defensed ... Notched 50 tackles as an outside linebacker his sophomore year in 1995 and tallied two tackles as a reserve strong safety his redshirt freshman season in 1994 ... Was redshirted as a freshman in 1993 and moved from guarterback to strong safety while playing on the scout team ... Competed in the long jump on Mississippi State's outdoor track team in 1994 ... Graduated with a degree in educational psychology.

PERSONAL: Married (Trevena) with three daughters: Tanecia, Kendra and Janai' ... Lives in College Park, Ga. ... Attended Southside High in Atlanta, Ga., where he started at quarterback his final two seasons and threw for 559 yards and totaled 18 touchdowns ... Also earned All-State honorable mention in basketball as a senior ... Full name: Gregory Bernard Favors.

GREG FAVORS' NFL STATISTICS

REGULAR SEASON									
TACKLES	GP/GS	TKL	SOLO	ASST	ST	SACKS	FF	FR	
1998 Kansas City	16⊁ 4	23	15	8	16	2.0	1	0	
1999 Tennessee	15⊁ 0	0	0	0	16	0.0	0	1	
2000 Tennessee	16/15	61	37	24	0	5.5	2	0	
2001 Tennessee	16/12	61	34	27	3	1.5	0	0	
2002 Ind./Buff.	6∤ 0	0	0	0	7	0.0	0	0	
2003 Carolina	16/1 4	82	55	27	0	0.0	1	0	
2004 Jacksonville	15/11	39	27	12	1	5.5	0	0	
NFL totals: 7 years	100/56	266	168	98	43	14.5	7	1	
INTERCEPTIONS	GP/GS	NO	YDS	AVG	LG	TD			
2000 Philadelphia	16/15	1	9	9.0	9	0			

ADDITIONAL STATISTICS: 1 safety on 11/21/04 vs. Tennessee

POSTSEASON								
TACKLES	GP/GS	TKL	SOLO	ASST	ST	SACKS	FF	FR
1999 Tennessee	4∤ 0	0	0	0	3	0.0	Θ	Θ
2000 Tennessee	1/ 1	3	1	2	0	0.0	0	Θ
2003 Carolina	4/ 3	17	8	9	0	1.0	0	Θ
NFL totals: 7 years	9/4	20	9	11	0	0.0	0	0

HEIGHT: 6-6 WEIGHT: 350 COLLEGE: **BAYLOR**

BIRTHDATE:

SEPTEMBER 9, 1975 BIRTHPLACE: HOUSTON, TEXAS

VETERAN FREE AGENT 2003 HOW ACQUIRED:

NFL EXPERIENCE: **4TH YEAR**



GAMES PLAYED/STARTED: 1999 (0/0), 2000 (3/2), 2001 (0/0), 2002 (5/0), 2003 (0/0), 2004 (0/0) NFL TOTALS: 8 games, 2 starts

TRANSACTIONS: Originally drafted by New England in the fifth round (154th overall) of the 1999 draft ... Waived by New England on 9/19/00 ... Signed by New Orleans to practice squad on 9/26/00 ... Signed by Washington as a free agent on 10/3/00 ... Waived by Washington on 9/2/01 ... Signed by Carolina to practice squad on 11/7/01 ... Released by Carolina on 8/23/03 ... Signed as a free agent on 12/29/03.

PRO: Big and physical lineman who is looking to provide versatility and depth along the offensive line ... Has two career starts ... Played in a career-high five games for Carolina in 2002 ... Made first NFL start for New England at left guard in the 2000 regular season opener ...

2004: Spent the first 15 weeks on the Jaguars' practice squad ... Elevated to the 53-man active roster for the final two weeks, but was not active ...

2003: Went to training camp with the Carolina Panthers, but was released before the season opener ... Out of football for the season ...

2002: Appeared in a career-high five contests, contributing on special teams and at right tackle ... Did not play in one contest and was inactive for 10 games ...

2001: Attended training camp with the Washington Redskins before being waived on September 2 ... Signed to the Panthers' practice squad Nov. 7, where he spent the final nine weeks of the season ...

2000: Started at left guard in the Patriots' first two games of the season before being waived Sept. 19 ... Signed to the New Orleans practice squad on Sept. 26 ... Signed as a free agent by Washington Oct. 3 ... Played in one contest for the Redskins, at Pittsburgh Dec. 16, and was inactive for 10 games ...

1999: Inactive for 15 of 16 games, dressed but did not play versus Denver Oct. 24.

COLLEGE: Moved from the defensive line to the offensive line prior to his junior year

CAT FACTS

- Derrick hopes to own a clothing store and real estate business in hometown of Houston after his playing career has ended
- Lettered on the Baylor track team in 1995, finishing fourth in both the indoor and outdoor Southwest Conference finals in the shot put

at Baylor ... Started all 11 games at right tackle as a senior in 1998 and earned firstteam All-Big 12 and third-team All-America honors while becoming the first Bears offensive lineman to go through an entire season without allowing a sack in the 1990s ... Majored in education.

PERSONAL: Married (Nicholette) ... Lives in Houston, Texas ... Attended Aldine High in Houston, where as a senior he posted 80 tackles, six sacks and two blocked kicks ... Placed third in the state shot put championships as a senior ... Lettered on the Baylor track team in 1995 and finished fourth in both the indoor and outdoor Southwest Conference finals in the shot put. Full name: Derrick W. Fletcher.

HEIGHT: 6-0 WEIGHT: 252

COLLEGE: UTAH **BIRTHDATE**: **MARCH 4, 1977**

BIRTHPLACE: HONOLULU, HAWAII

VETERAN FREE AGENT 2003 HOW ACQUIRED:

NFL EXPERIENCE: **8TH YEAR**



CHRIS FUAMATU-MA'AFALA RUNNING BACK

GAMES PLAYED/STARTED: 1998 (12/0), 1999 (10/0), 2000 (7/1), 2001 (16/5, 2/0), 2002 (8/0, 2/0), 2003 (13/0), 2004 (7/1)

NFL TOTALS: 73 games, 7 starts

JAGUARS TOTALS: 20 games, 1 start POSTSEASON TOTALS: 4 games, 0 starts

TRANSACTIONS: Originally drafted by Pittsburgh in the sixth round (178th overall) of the 1998 draft ... Released by Pittsburgh on 8/31/03 ... Signed as a free agent on 9/3/03.

PRO: Bruising back who gives the Jaguars depth at running back and provides a veteran presence in the locker room ... Can play running back or fullback ... Played first five seasons with Pittsburgh before being released in 2003 ... Signed by Jaguars on Sept. 3 to bolster their running back and special teams corps ...

2004: Played in seven games and rushed for 69 yards on 20 carries (3.5 average, 10 long), and one touchdown ... Caught four passes for 19 yards ... Played as reserve RB on Oct. 10 at San Diego, rushing four times for six yards and a touchdown and adding three receptions for 20 yards ... Ran six times for 20 yards against Pittsburgh on Dec. 5 ... Had season-high 25 yards rushing on four carries against Houston on Dec. 26 ...

2003: Played in 13 games and rushed for 144 yards on 35 carries with one touchdown in first season in Jacksonville ... Caught one pass for two yards ... Saw most extensive action of the season Nov. 16 at Tennessee after Fred Taylor went down to injury. Was primary ballcarrier in fourth quarter and rushed nine times for 40 yards (both season highs) ... Played as reserve RB and on special teams Nov. 23 at N.Y. Jets. Rushed two times for two yards, including one-yardTD for team's only touchdown and first score as a Jaguar. ...

2002: Played in just eight games in final

season in Pittsburgh ... Finished with 115 yards on 23 carries ... Also had two receptions for 12 yards ...

CAT FACT

> One of four Polynesian born players on the Jaguars roster (Chris Naeole, Vince Manuwai and Chad Owens)

2001: Proved value when Jerome Bettis suffered a groin injury that forced him to miss the final five games of the season ... Experienced best and healthiest season after being hampered by injuries during first three seasons ... Filled in admirably, starting five games, and recorded his first 100-yard game ... Finished with a careerhigh 453 yards on 120 carries for a 3.4-yard average ... Also scored two rushing TDs ... Had 16 receptions for 127 yards and one receiving TD ... Saw limited action in the AFC Championship game (1/27) because of the return of Bettis ...

2000: Played in six games until suffering a fractured foot in the Oct. 22 Cleveland game ... Did not return for the rest of the season and was placed on reserved/injured list Dec. 20 ... Finished with 149 yards and one TD on 21 carries ... Also caught 11 passes for 107 yards ...

1999: Was hampered through the early portion of the season with a hamstring

92



injury ... Accumulated most of playing time on special teams ... Finished with nine special-teams tackles (six solos) and a forced fumble ... Played in just 10 games ... Was slowed in the preseason with a high-ankle sprain suffered prior to the Carolina game Aug. 20 ...

1998: Played in 12 games, mostly on special teams as a rookie ... Tallied seven carries for 30 yards and two touchdowns ... Also added nine receptions for 84 yards and one score ... Originally a sixth round draft pick (178th overall) out of Utah by the Steelers.

COLLEGE: Finished career ranked third on Utah's all-time career rushing list with 2,638 yards ... Started seven games in 1997, finishing second on the team with 814 yards and four touchdowns on 154 carries ... Gained 143 yards on 26 carries in win against Louisville ... Rushed for 125 yards on 23 carries in 15-10 win against New Mexico ... Was a 1996 All-Western Athletic Conference first-team pick ... Voted Team Most Valuable Player in 1996 ... Led team with 168 carries for 982 yards (5.8 avg.) and nine touchdowns ... Caught 10 passes for 80 yards ... Rushed for 236 yards and scored

three touchdowns in 34-7 victory vs. Texas-El Paso, the second best single-game performance in school history to Eddie Johnson's 248 yards vs. Texas-El Paso in 1984 ... Voted WAC Freshman of the Year ... Named team's Newcomer of the Year and Offensive Most Inspirational Player of the Year ... Earned Ute Player of the Game honors vs. Texas-El Paso, Wyoming and Utah State ... Led team with 834 yards and nine touchdowns on 141 carries ... Became first freshman in Utah history to rush for more than 100 yards in four games ... Had first career 100-yard rushing performance vs. UTEP with 16 carries for 130 yards ... Gained 180 yards on 19 carries, including a 39-yard touchdown against Utah State ... Majored in general studies.

PERSONAL: Married (Adriana) ... Lives in Jacksonville ... Was a two-time All-State selection at St. Louis High in Honolulu ... Earned MVP honors and rushed for 893 yards on 97 carries during senior season as the team won its ninth consecutive state championship ... His brother Roy Ma'afala was an offensive lineman at Utah (1991-1994) ... Last name pronounced: fu-ah-MA-too ma-ah-FA-la ... Full name: Chris Fuamatu-Ma'afala.

CHRIS FUAMATU-MA'FALA'S NFL STATISTICS

	RI	EGULAR	SEASOI	V			
RUSHING	GP/GS	NO	YDS	AVG	LG	TD	
1998 Pittsburgh	12 / 0	7	30	4.3	10t	2	
1999 Pittsburgh	10 / 0	1	4	4.0	4	0	
2000 Pittsburgh	7∤ 1	21	149	7.1	23	1	
2001 Pittsburgh	16⊬ 5	120	453	3.4	46	2	
2002 Pittsburgh	8∤ 0	23	115	5.0	17	0	
2003 Jacksonville	13/ 0	35	144	4 .1	18	1	
2004 Jacksonville	₹/ 1	20	69	3.5	10	1	
NFL totals: 7 years	73/ 7	227	984	4.3	4 6	7	_
Jaguars totals: 2 yrs	20/ 1	55	213	3.9	18	2	_
RECEIVING	GP/GS	NO	YDS	AVG	LG	TD	
1998 Pittsburgh	12/ 0	9	84	4.3	26ŧ	1	
1999 Pittsburgh	10/ 0	0	0	0.0	_	^	
	10/ 0	U	G	0.0	0	0	
2000 Pittsburgh	7/ 1	11	107	9.7	9 25	0	
2000 Pittsburgh 2001 Pittsburgh							
	7⊁ 1	11	107	9.7	25	0	
2001 Pittsburgh	7/ 1 16/ 5	11 16	107 127	9.7 7.9	25 5 4	9 1	
2001 Pittsburgh 2002 Pittsburgh	7/ 1 16/ 5 8/ 0	11 16	107 127 12	9.7 7.9 6.0	25 5 4 6	0 1 0	
2001 Pittsburgh 2002 Pittsburgh 2003 Jacksonville	7/ 1 16/ 5 8/ 0 13/ 0	11 16 2 1	107 127 12 2	9.7 7.9 6.0 2.0	25 5 4 6 2	0 1 0 0	_

ADDITIONAL STATISTICS: Special teams tackles: 14 in 1998; 9 in 1999; 7 in 2000; 6 in 2002; 2 in 2003; 1 forced fumble in 1999; 1 blocked punt in 2002; 1 100-yard game on 12/23/01 vs. Detroit (26-126-0)

RUSHING	GP/GS	NO	YDS	AVG	LG	TD
2001 Pittsburgh	2∤ 0	12	30	2.5	8	0
2002 Pittsburgh	2/ 0	2	4	2.0	3t	1
RECEIVING	GP/GS	NO	YDS	AVG	LG	TD
2002 Pittsburgh	2∤ 0	3	25	8.3	10	0

HEIGHT: 6-1 WEIGHT: 244

> COLLEGE: EAST CAROLINA BIRTHDATE: FEBRUARY 14, 1978

BIRTHPLACE: EAST ORANGE, NEW JERSEY

HOW ACQUIRED: 4TH ROUND 2002 DRAFT

NFL EXPERIENCE: 4TH YEAR



DAVID GARRARD QUARTERBACK

GAMES PLAYED/STARTED: 2002 (4/1), 2003 (2/0), 2004 (4/2)

NFL TOTALS: 10 games, 3 starts

TRANSACTIONS: Originally drafted in the fourth round (108th overall) of the 2002 draft.

PRO: Young and talented quarterback who enters his third-consecutive season as the backup to Byron Leftwich ... Has battled back from offseason surgery in his fight against Crohn's disease in 2004 ... One of only eight players who have started at quarterback for Jaguars ... Multi-dimensional athlete with strong arm who can also run ... Fourth-year quarterback who resigned with the Jaguars in the 2005 offseason ... Third of four quarterbacks drafted by Jaguars, following Rob Johnson (fourth round, 1995) and Jonathan Quinn (third round, 1998) and before Byron Leftwich (first round, 2003) ... Ranks second among Jaguars rookie quarterbacks in attempts, completions and passing yards ...

2004: Appeared in four games, while starting two contests ... Completed 38 of 72 passes for 374 yards and two touchdowns for a quarterback rating of 71.2 ... Rushed 12 times for 76 yards and one score ... Started for an injured Byron Leftwich (knee) against Detroit on Nov. 14. Completed 19 of 36 passes for 198 yards and two touchdowns. Led the game-winning drive in overtime, adding seven rushes for 42 yards ... Started second consecutive game against Tennessee on Nov. 21 completing 13 of 27 passes for 129 yards and one interception. Rushed five times for 34 yards and one touchdown ...

2003: Appeared in two games, completing nine of 12 passes for 86 yards and one touchdown for a quarterback rating of 122.2 ... Was the backup to first round pick Byron Leftwich for the final 12 weeks of

CAT FACTS

- > Had historical NCAA bowl game against Byron Leftwich in college, a 64-61 thriller that set numerous records
- > Had offseason surgery in battle against Crohn's disease in 2004

the season after starter Mark Brunell injured his elbow at Indianapolis Sept. 21 ... Made first appearance of the season Oct. 26 vs. Tennessee on final drive of game. Completed nine of 12 passes for 86 yards, including five-yard TD pass to George Wrighster ... Saw action on one play in second quarter of Nov. 30 game vs. Tampa Bay when Leftwich left game ...

2002: Appeared in four games in rookie season as team's backup quarterback, starting the season finale ... Completed 23 of 46 passes (50 percent) for 231 yards, one touchdown and two interceptions and passer rating of 53.8 ... Also fourth on team with 25 rushes for 139 yards (5.6 average, 41t long) and two TDs ... Dressed as No. 2 OB but did not play in five games and inactive as third QB in seven games ... Saw first NFL action on team's final two drives on Sept. 29 vs.





N.Y. Jets, taking five snaps ... Played final three quarters on Oct. 13 at Tennessee after Mark Brunell was injured. Completed four of seven passes for 53 yards, with no TDs and two interceptions (41.7 passer rating). Also ran seven times for team-high 71 yards and two TDs. Became team's first quarterback to score two TDs in a game. His 41-yard TD run is the longest run ever by a Jaguars QB, and his 71 yards rushing is the most ever by a Jaguars QB. Threw an interception on his first NFL pass attempt and was sacked three times ... Inactive as No. 3 QB next seven games, then became No. 2 QB again for final four games ... Played in fourth quarter of Dec. 22 game vs. Tennessee after Brunell's injury and played final two series, completing six of 13 passes for 43 yards and one TD for a passer rating of 80.0. Touchdown pass was four-yarder to Jimmy Smith with eight seconds remaining and marked first of NFL career and team's only TD of game. Also ran five times for 26 yards ... Made first NFL start in Dec. 29 season finale at Indianapolis in place of Brunell and completed 13 of 26 passes for 135 yards for passer rating of 65.4. Also rushed 11 times for 44 yards, was sacked three times, losing one fumble. Became only eighth player to start a game at quarterback for Jaguars ... Won job as No. 2 quarterback in preseason, when he completed 39 of 68 passes for 449 yards, two TDs and two interceptions (74.9 passer rating) and rushed 25 times for 149 yards and one TD ... Drafted in the fourth round, the 108th selection overall and fifth quarterback drafted (after David Carr, Joey Harrington, Patrick Ramsay and Josh McCown).

COLLEGE: Rewrote school's record books in four seasons ... Threw for 60 touchdowns and ran for 21 scores ... Starter since midway through his freshman year

... Holds school's career records with 10,238 yards in total offense (second in Conference USA history behind Chris Redman), 9,029 yards passing (second in conference history), 666 completions (fourth) and 60 touchdown passes (third) ... Attempted 1,169 passes and rushed 516 times for 1,209 yards and 21 touchdowns ... Started 38 of 44 games, throwing for at least 2,000 yards four straight seasons ... Second-team All-Conference USA as a sophomore, junior and senior ... Played in three bowl games: 2001 GMAC, 2000 Galleryfurniture.com Bowl and 1999 Mobile Alabama Bowl ... Threw for a school game-record 414 yards and three TDs vs. Louisville, breaking Jeff Blake's school mark ... Redshirted as a true freshman in 1997 ... Majored in construction management.

PERSONAL: Married (Mary) ... Lives in Attended Jacksonville ... Southern Durham (N.C.) High, where he was a Prep Stars All-America choice and rated best guarterback in the state ... Started 40 games, gaining 9,023 yards in total offense with 113 touchdowns ... Responsible for 31 touchdowns as a senior ... As a junior, threw for 1,800 yards with 32 TDs and rushed for 1,400 yards with 24 scores ... Served as Jaguars' 2002 spokesman for American Lung Association of Florida's Unpuffables anti-tobacco program geared toward fifth-graders ... Involved with Baptist Cancer Institute in Jacksonville to promote breast cancer education and research ... Made frequent visits to local children's hospital and local elementary schools ... Participates in charity golf tournaments ... Actively supports the charitable efforts of his teammates ... Full name: David Douglas Garrard ... Last name pronounced: guh-RARD.

DAVID GARRARD'S NFL STATISTICS

	REGULAR SEASON										
PASSING	GP/GS	ATT	CMP	PCT	YDS	TD	INT	LG	RTG		
2002 Jacksonville	4/ 1	46	23	50.0	231	1	2	22	53.8		
2003 Jacksonville	2/ 0	12	9	75.0	86	1	0	28	122.2		
2004 Jacksonville	4/ 2	72	38	52.8	374	2	1	36t	71.2		
NFL totals: 3 years	10/3	130	70	54.0	691	4	3	36t	69.7		
RUSHING	GP/GS	NO	YDS	AVG	LG	TD					
2002 Jacksonville	4/ 1	25	139	5.6	41t	2					
2003 Jacksonville	2/ 0	0	0	0.0	0	0					
2004 Jacksonville	4/2	12	76	6.3	12	1					
NFL totals: 3 years	10/ 3	37	215	5.8	41t	3					

SACKED-YARDS: 2002: 7-40; 2003: 0-0; 2004: 6-35; (Totals 13-75)

HEIGHT: 6-0 WEIGHT: 239

COLLEGE: GEORGIA

BIRTHDATE: **OCTOBER 16, 1979** BIRTHPLACE: MACON, GEORGIA

HOW ACQUIRED: ARIZONA PRACTICE SQUAD 2003

NFL EXPERIENCE: **3RD YEAR**

TONY GILBERT LINEBACKER

GAMES PLAYED/STARTED: 2003 (8/0), 2004 (16/0)

NFL TOTALS: 24 games, 0 starts

TRANSACTIONS: Originally drafted by Arizona in the sixth round (210 overall) of the 2003 draft ... Released by Arizona on 9/1/03 ... Signed to Arizona practice squad on 9/2/03 ... Signed off the Arizona practice squad on 10/29/03.

PRO: Promising young linebacker who adds quality depth to the linebacking corps and contributes on special teams ... Signed by the Jaguars Oct. 29, 2003 off the Arizona practice squad ... Waived in final cuts with Arizona after being drafted in the sixth round of the 2003 NFL draft out of Georgia ... Allocated to NFL Europe in 2005 by the Jaguars to the Rhein Fire ... Led team and was second in the league with 67 tackles. Also recorded one interception, four passes defensed and four special teams tackles ...

2004: Appeared in all 16 games playing primarily on special teams ... Made six special teams tackles for the season ... Saw action on defense for seven plays at MLB week two vs. Denver ... Had two special teams tackles each vs. Broncos and Oct. 10 at San Diego ...

2003: Appeared in eight games playing primarily on special teams ... Notched seven special teams tackles for the season ... Played on special teams, making two tackles, one of them on the opening kickoff of his first NFL game Nov. 9 vs. Indianapolis ... Played on special teams making one tackle and served as special teams captain Nov. 30 vs. Tampa Bay.

COLLEGE: As a senior earned All-Southeastern Conference second-team honors ... Started every game at middle linebacker and tied for the team lead with a career-high 114 tackles (76 solos). Also recorded 2.5 sacks for minus 17 yards, 15 stops for losses of 46 yards, and 13 quarterback pressures. ... Caused one fumble and deflected two passes ... Added 10 tackles against Arkansas in the SEC title game ... Closed out career with eight tackles against Florida State in the Sugar Bowl ... As a junior earned Associated Press All-Conference

CAT FACT

> Played in college under Jaguars linebackers coach Brian VanGorder along with tackle Marcus Stroud

honorable mention and team most-valuable-player ... Started every game at middle linebacker, recording 99 tackles, two sacks, and six stops for losses. Also caused a fumble. ... Redshirted as true freshman ... Majored in special education.

PERSONAL: Single ... Lives in Macon, Ga. ... Attended Central (Macon, Ga.) High ... As a senior named 4-A all-state first-team by the Atlanta Journal-Constitution and the Georgia Sports Writers Association ... Named one of the Top 50 in Georgia by the Atlanta Journal-Constitution and all-middle Georgia first-team as a junior and senior ... Also earned first-team All-City honors after being named team's captain as a senior, recording 105 tackles and two interceptions ... Played on the varsity basketball squad and threw the shot put for the track team ... Selected to play in the 1998 Georgia-Florida All-Star game ... Full name: Antonio C. Gilbert.

NFL STATISTICS: Special teams tackles: 7 in 2003, 6 in 2004

VETERANS

96

HEIGHT: 6-2 WEIGHT: 210

COLLEGE: TENNESSEE
BIRTHDATE: MARCH 14, 1979

BIRTHPLACE: AUGUSTA, GEORGIA
HOW ACQUIRED: UFA 2004 (CAROLINA)

NFL EXPERIENCE: 6TH YEAR

37 DEON GRANT SAFETY

GAMES PLAYED/STARTED: 2000 (IR), 2001 (16/16), 2002 (16/16), 2003 (16/16, 4/4), 2004 (16/16)

NFL TOTALS: 64 games, 64 starts

JAGUARS TOTALS: 16 games, 16 starts POSTSEASON TOTALS: 4 games, 4 starts

TRANSACTIONS: Originally drafted by Carolina in the second round (57th overall) of the 2000 draft ... Signed as an unrestricted free agent on 3/11/04.

PRO: Gifted athlete with great instincts for making plays on the ball ... Took over the starting job at free safety after signing with the Jaguars as an unrestricted free agent on March 11, 2004 ... Reunited with his former defensive coordinator from Carolina in Jack Del Rio ... Durable player has started 64 consecutive games after spending his entire rookie campaign on injured reserve after fracturing his left hip ... Ranked second on the Panthers defense with five interceptions in 2001, helping the defense set a team single-season record and tie for third in the NFL with 24 interceptions ... Gained valuable postseason experience in 2003 during the Panthers run to the Super Bowl ...

2004: Started 16 games for the fourth consecutive season, registering his second-highest career tackle total with 84 (63

CAT FACTS

- Deon was rated the top defensive back in the country by the Sporting News following his senior campaign at Josey High in Augusta, Ga.
- Made a remarkable comeback from a fractured and dislocated hip in 2000, to finish second on the team in interceptions with five in 2001

solo) and ranked sixth on the team ... Recorded two interceptions, one fumble recovery, one sack and 11 passes defensed ... One of four Jaguars defensive backs that started every game in 2004, along with

HARD TO GET ON THE BOARD VS. THE JAGUARS

In 2004; the Jaguars allowed the seventh-fewest points in the NFL. They allowed 280 points after allowing 331 points the previous season. Here are the top teams in the NFL in 2004:

RK	TEAM	POINTS ALLOWED	
1.	Pittsburgh Steelers	251	
2.	New England Patriots	260	
	Philadelphia Eagles	260	
4.	New York Jets	261	
5.	Washington Redskins	265	
6.	Bałtimore Ravens	268	
7.	Jacksonville Jaguars	280	



SS Donovin Darius, LCB Rashean Mathis and RCB Dewayne Washington, marking only the second time that has been accomplished in Jaguars history (1999) ... Recorded seven tackles and two passes defensed in a win at Indianapolis on Oct. 24 ... Set season-highs with eight tackles against Kansas City on Oct. 17 and at Houston on Oct. 31 ... Started his 60th consecutive game against Pittsburgh on Dec. 5 and responded with seven tackles and а nine-yard sack οf Ben Roethlisberger ... On Dec.19 against Green Bay in Lambeau Field made a spectacular interception off Brett Favre in the back of the endzone to thwart the Packers' comeback attempt and also recovered a fumble ... In home-finale against Houston on Dec. 26 picked off a David Carr pass to mark the eighth time a Jaguars defender has had back-to-back games with an interception ... Finished the season at Oakland on Jan. 2 with his 64th consecutive start in the NFL ...

2003: Started 16 games for the third consecutive season, registering a careerhigh 105 tackles in addition to 13 passes defensed, five quarterback hurries, three interceptions, one sack and one fumble recovery in final season in Carolina ... Started at free safety on Sept. 28 vs. Atlanta and led the team with a careerhigh 12 tackles in addition to two quarterback hurries. Named AP defensive player of the week. ... Accounted for five tackles, two passes defensed and his first interception of the season Nov. 23 at Dallas, Interception came off Dallas guarterback Quincy Carter on a Hail-Mary to close out the first half. ... On Dec. 7 at

Atlanta, was second on the team with 10 tackles in addition to two passes defensed, one interception and his first sack of the season. Sack and interception came against Falcon quarterback Michael Vick. Interception came with 14 seconds left in regulation on the three yard line to send the game into overtime. ... In the season finale Dec. 28, led the defensive backs with six tackles in addition to two quarterback hurries, one batted pass and his third interception of the season ... Interception came off Giants quarterback Jesse Palmer. Played key role in limiting Giants to 175 yards total offense. ... Started all four postseason contests including Super Bowl XXXVIII, where he collected eight tackles and one pass defensed ... Finished the postseason notching 31 tackles, one quarterback hurry, 3 passes defensed and one interception ...

2002: Deon started all 16 games at free safety ... Produced 83 tackles in addition to finishing second on the team with three interceptions and 15 passes defensed ... Had one forced fumble and one fumble recovery for a defense that ended the season without allowing an individual 300-yard passer and ranked fourth in pass defense, the highest ranking in team history ... The unit also ranked second in the NFL in third down efficiency and fifth in opposing quarterback rating. Earned his first career NFC Defensive Player of the Week recognition at Minnesota on Sept. 22 after recording a team-record three interceptions off Vikings quarterback Daunte Culpepper ...

2001: After spending his rookie season

JAGUARS DEFENSIVE SCORES

In nine seasons; the Jaguars have scored 10 touchdowns on defense.

	DATE	ODDONENT	DI AVED	COORE
	DATE	OPPONENT	PLAYER	SCORE
	Oct. 22; 1995	at Cleveland	Mickey Washington	48-yard interception return
	Dec. 28; 1996 *	at Buffalo	Clyde Simmons	20-yard interception return
	Nov. 2; 1997	at Tennessee	Chris Hudson	32-yard fumble return
	Nev. 1; 1998	at Bałtimore	Donovin Darius	83-yard fumble return
	Nev. 8; 1998	vs. Cineinnati	Aaron Beasley	90-yard fumble return
	Sept. 12; 1999	vs. San Francisco	Aaron Beasley	93-yard interception return
	Sept. 26; 1999	vs. Tennessee	Aaron Beasley	35-yard interception return
	Nov. 28; 1999	at Baltimore	Tony Brackens	16-yard interception return
	Jan. 15; 2000 *	vs. Miami	Tony Brackens	16-yard fumble return
	Sept. 30; 2001	vs. Cleveland	Aaron Beasley	40-yard fumble return
ú	Dec. 3; 2001	vs. Green Bay	Ainsley Battles	60-yard fumble return
	Nov. 2; 2003	at Baltimore	Akin Ayodele	15-yard fumble return
	* Płavoff game			



on injured reserve, was one of three Panthers defensive players to start all 16 games ... Finished the season ranked second on the team with five interceptions and 12 passes defensed ... Recorded 74 tackles, one sack and two special teams tackles ... Helped the defense tie for third in the NFL and set a team single-season record with 24 interceptions ... Team's 36 take-aways tied for the second-highest total in team history, equaling the 1995 total ... Made two interceptions in finale vs. New England Jan. 6 ...

2000: Dislocated and fractured left hip during seven-on-seven drills in a training camp practice against the Detroit Lions (7/26) and was placed on injured reserve on Aug. 20.

COLLEGE: A first-team All-America selection by The Sporting News, Football News, Walter Camp and the American Football Coaches Association and a second team pick by The Associated Press ... All-SEC first team choice, the Associated Press SEC Defensive Player of the Year and a finalist for the Jim Thorpe Award, given annually to the nation's top defensive back as a junior in 1999. Led the nation with nine interceptions, the second highest total in Tennessee history, which he

returned for 167 yards, the third highest single season total in school annals, and a touchdown. Starter in all 12 contests, he finished second on the team with 69 tackles, eight passes defensed and a forced fumble while posting three two-interception contests ... Started all 12 games at free safety as a sophomore and registered 62 tackles, five interceptions, two fumble recoveries and six passes defensed, helping the Volunteers claim a national championship in 1998 ... Appeared in every game as a freshman in 1997, accounting for 10 tackles and a forced fumble ... Majored in electrical engineering.

PERSONAL: Single with one daughter, DeYon Imorie Grant ... Lives in Atlanta, Ga. ... Attended Josey High in Augusta, Ga., where he was a first-team USA Today All-America and rated the best defensive back in the country and the ninth ranked defender overall by The Sporting News after posting 99 tackles, six interceptions, five forced fumbles and four fumble recoveries as a senior in 1996, playing both cornerback and free safety ... Caught 28 passes for 622 yards with eight touchdowns in his final year ... Full name: Deon D'Marquis Grant.

DEON GRANT'S NFL STATISTICS

	R	EGUL	AR SEAS	SON				
TACKLES	GP/GS	TKL	SOLO	ASST	ST	SACKS	FF	FR
2000 Carolina	Injur	ed Res	erve (hip)				
2001 Carolina	16/16	74	48	26	2	1.0	0	0
2002 Carolina	16/16	83	57	26	0	0.0	1	1
2003 Carolina	16/16	105	68	37	0	1.0	0	1
2004 Jacksonville	16/16	84	63	21	0	1.0	0	1
NFL totals: 5 years	64/64	346	236	110	2	3.0	1	3
INTERCEPTIONS	GP/GS	NO	YDS	AVG	LG	TD		
2000 Carolina	Injur	ed Res	erve (hip)				
2001 Carolina	16/15	5	96	19.2	43	0		
2002 Carolina	16/16	3	16	5.3	10	0		
2003 Carolina	16/16	3	25	8.3	25	0		
2004 Jacksonville	16/16	2	4	2.0	4	0		
NFL totals: 5 years	64/64	13	141	10.8	43	0		

POSTSEASON

TACKLES	GP/GS	TKL	SOLO	ASST	INT	SACKS	FF	FR
2003 Carolina	4/4	31	19	12	1	0.0	0	0



HEIGHT: 6-3 WEIGHT: 240

COLLEGE: FLORIDA A&M **BIRTHDATE**: MAY 21, 1979

BIRTHPLACE: FORT LAUDERDALE, FLORIDA FIRST-YEAR FREE AGENT 2003 HOW ACQUIRED:

NFL EXPERIENCE: 2ND YEAR



QUINN GRAY QUARTERBACK

GAMES PLAYED/STARTED: 2003 (0/0), 2004 (0/0)

NFL TOTALS: 0 games, 0 starts

TRANSACTIONS: Signed as an undrafted rookie free agent 4/21/02.

PRO: Talented young quarterback with a strong arm who has filled role as third quarterback ... Appeared in NFL Europe in 2003 and led the Frankfurt Galaxy to the World Bowl ...

2004: Won the third quarterback job in training camp and spent the entire season on the active roster ... Did not see any action on the season ... Served as backup quarterback for David Garrard for two games while Byron Leftwich was out with injury ...

2003: First-year quarterback out of Florida A&M who was signed off practice squad to the 53-man roster on Dec. 20 ... Was inactive for two games Dec. 21 vs. New Orleans and Dec. 28 at Atlanta ... Allocated to NFL Europe League in the spring of 2003 and led the Frankfurt Galaxy to the championship ...

2002: Went to training camp with Jaguars ... Appeared in the fourth quarter of three preseason games, completing five of eight passes for 55 yards and one interception ... Waived in final cuts on Sept. 2 ... Originally signed as an undrafted rookie on April 21.

COLLEGE: Played in 39 games and finished career with 7,368 passing yards and 57 touchdowns ... Started every game as a senior in 2001, completing 210 of 415 passes (50.6 percent) for 2,717 yards and 19 touchdowns ... Rushed 83

times for 213 yards and seven touchdowns ... Started all 12 games as a junior, with 239 completions in 464 attempts (51.5 percent), 2,896 yards and 23 touchdowns with only nine interceptions ... Rushed 93 times for 305 yards and 12 touchdowns ... Played in 13 games as a sophomore, completing 104 of 210 passes for 1,670 yards and 15 TDs and 10

CAT FACTS

- Led the Frankfurt Galaxy to the World Bowl Championship in spring of 2003
- > One of three African-American quarterbacks, along with Byron Leftwich and David Garrard, on the same opening day roster for the first time in NFL history in 2004

interceptions ... As a redshirt freshman, played in three games as a backup quarterback, completing nine of 24 passes for 95 yards ... Redshirted as a true freshman in 1997 ... Majored in physical education.

PERSONAL: Single ... Lives in Fort Lauderdale ... Attended Dillard High in Fort Lauderdale, where he earned All-District and All-Region honors ... Lettered in football, basketball and baseball as a pitcher ... Actively supports team community initiatives ... Actively supports the charitable efforts of his teammates ... Full name: Quinn Grav.

VETERANS

100

HEIGHT: 6-4 WEIGHT: 265

COLLEGE: TENNESSEE
BIRTHDATE: JULY 3, 1980

BIRTHPLACE: PHILADELPHIA, PENNSYLVANIA
HOW ACQUIRED: FIRST-YEAR FREE AGENT 2004

NFL EXPERIENCE: 1ST YEAR



47 OMARI HAND DEFENSIVE END

GAMES PLAYED/STARTED: 2004 (1/0)

NFL TOTALS: 1 game, 0 starts

TRANSACTIONS: Originally signed as an undrafted rookie by San Diego on 4/29/03 ... Waived by San Diego on 8/31/04 ... Signed to Jaguars practice squad on 12/23/04.

PRO: Young defensive end who made the transition from linebacker in college ... Played at Tennessee with Pro Bowl defensive tackle John Henderson and safety Deon Grant ... Allocated by the Jaguars to NFL Europe ... Recorded 22 tackles, three sacks and one pass defensed in 10 games with the Amsterdam Admirals. Started six games and started in the World Bowl. Collected one tackle and a pass defensed in the Admirals' 27-21 win in the championship ...

2004: Signed by the Jaguars on Dec. 23, 2004 and spent the final two weeks of the regular season on the practice squad ...

2003: Played in one game for San Diego after being signed as an undrafted rookie free agent on April 29, 2003 ... Signed to the active roster on Nov. 29 after spending the majority of the season on the practice squad ... Played in season finale against Oakland on Dec. 28 and recorded two unassisted tackles.

COLLEGE: Only player on defensive line to start every game as a senior in 2002 ... Finished college career with 103 tackles, 9.5 tackles for loss and 3.5 sacks ... Majored in civil engineering.

PERSONAL: Single ... Lives in Tallahassee, Fla. ... Earned All-State and

CAT FACT

Omari was a college teammate of defensive tackle John Henderson and safety Deon Grant at the University of Tennessee

All-District as a tight end and defensive end at Lincoln High in Tallahassee ... Also lettered in basketball and competed in the high jump on the track team ... Brother, Ato, finished ninth in judo at the 2000 Summer Olympics in Sydney, Australia ... Full name: Omari Sean Hand.

OMARI HAND'S NFL STATISTICS

REGULAR SEASON

 TACKLES
 GP/GS
 TKL
 SOLO
 ASST
 ST
 SACKS
 FF
 FF

 2003
 San Diego
 1/0
 2
 2
 0
 0
 0.0
 0
 0





HEIGHT: 6-0 WEIGHT: 200

COLLEGE: TEXAS SOUTHERN BIRTHDATE: JANUARY 20, 1981

BIRTHPLACE: NEW ORLEANS, LOUISIANA

HOW ACQUIRED: ROOKIE FREE AGENT 2003

NFL EXPERIENCE: 3RD YEAR



85 CORTEZ HANKTON WIDE RECEIVER

GAMES PLAYED/STARTED: 2003 (16/0), 2004 (12/0)

NFL TOTALS: 28 games, 0 starts

TRANSACTIONS: Signed as an undrafted rookie free agent 4/29/03.

PRO: Quick, young wide receiver who emerged as a significant third-down threat ... Excellent route runner who also has the ability to get downfield ... One of only four Jaguars to play in all 16 games as an undrafted rookie, joining FB Patrick Washington (2001), PK Seth Marler (2003), and TE Brian Jones (2004) ...

2004: Played in 12 games ... Tenth on team with nine catches for 81 yards and two touchdowns ... Added four special teams tackles ... Caught first NFL touchdown on a seven-yard pass from Byron Leftwich at San Diego on Oct. 10 ... Set season highs with three catches for 28 yards and the game-winning touchdown against Kansas City on Oct. 17 ... Had three receptions for 27 yards vs. Tennessee on Nov. 21 ...

2003: Played in all 16 games ... Registered 17 catches for 166 yards which tied for sixth on team ... Saw action in first NFL game on Sept. 7 at Carolina ... Played as fourth WR and on special teams ... Played as third WR Sept. 14 vs. Buffalo after injury to Jermaine Lewis and caught three passes for 42 yards (16 long) ... Caught one pass for 16 yards to convert a third-and-12 play in third quarter scoring drive Nov. 9 vs. Indianapolis ... Had most productive game of the year against Houston Dec. 7

with season- and team-high four receptions for 49 yards.

COLLEGE: Three-year starter who established himself as one of Division I-AA's elite wide receivers ... Had career totals of 175

CAT FACT

> Cortez's cousin wide receiver Karl Hankton is a member of the Carolina Panthers

receptions for 3,400 yards and 30 TDs ... Started every game as a senior, catching 64 passes for 1,270 yards and 13 touchdowns ... Set school record with at least one TD catch in 10 consecutive games ... Led team with 61 receptions for 941 yards (15.4 average) and nine TDs as a junior ... Set school single-season record, as he averaged 24.9 yards a catch ... Totaled 33 receptions for 822 yards and three TDs ... Graduated with a degree in business management.

PERSONAL: Single ... Lives in New Orleans, La. ... Attended St. Augustine High in New Orleans ... Lettered in both football and track ... Full name: Cortez Hankton.

CORTEZ HANKTON'S NFL STATISTICS

RECEIVING	GP/GS	NO	YDS	AVG	LG	TD
2003 Jacksonville	16 / 0	17	166	9.8	22	0
2004 Jacksonville	12 0	9	81	9.0	14t	2
NFL totals: 2 years	28/ 0	26	247	9.5	22	2

ADDITIONAL STATISTICS: Special teams tackles: 5 in 2003; 4 in 2004

COLLEGE: MARSHALL

BIRTHDATE: OCTOBER 25, 1976 BIRTHPLACE: SENIOA, GEORGIA

HOW ACQUIRED: VETERAN FREE AGENT 2001

NFL EXPERIENCE: 5TH YEAR

2 CHRIS HANSON PUNTER



GAMES PLAYED/STARTED: 1999(1/0), 2000 (IR), 2001 (16/0), 2002 (16/0), 2003 (5/0), 2004 (16/0)

NFL TOTALS: 54 games, 0 starts JAGUARS TOTALS: 53 games, 0 starts

TRANSACTIONS: Originally signed by Cleveland as an undrafted rookie 4/23/99 ... Waived by Cleveland on 8/31/99 ... Signed by Green Bay to active roster on 9/1/99 ... Waived by Green Bay on 9/14/99 ... Signed by Green Bay to practice squad on 9/16/99 ... Released from practice squad by Green Bay on 10/12/99 ... Signed by Miami to practice squad on 12/29/99 ... Waived by Miami on 8/15/01 ... Signed as a veteran free agent on 8/18/01.

PRO: Strong, athletic punter who has developed into one of the best in the NFL ... Bounced back in 2004 from missing 11 games in 2003 after suffering a non-football leg injury Oct. 9 ... Pro Bowler in 2002 ... In second Jaguars season, led AFC in both gross punting and net punting ... Second Jaguars punter to play in the Pro Bowl, joining Bryan Barker (1997) ... Tied with Barker for Jaguars career record for gross punting average (43.5 yards) ... In 56 NFL games, has 274 career punts for 11,885 yards, with 32 touchbacks and 82 inside the 20, with a long of 69 ... Team's surprise player of 2001 when he had 37.1-yard net punting average (fourth in NFL) and 43.6-yard gross average (sixth in NFL) ... Training camp pickup in 2001 who beat out a fifth-round draft choice (David Leaverton) for the job to replace Barker ... Left-footed punter had previous stints with Cleveland Browns, Green Bay Packers and Miami Dolphins ... Punted for Green Bay in 1999 season opener and spent 2000 season on Miami Dolphins' injured reserve list after suffering torn ACL in right (non-kicking) knee in NFL Europe ... Also holds for placekicks ...

2004: Played in all 16 games for the third time in four years ... Punted 84 times for 3,592 yards (42.8 avg.) with nine touchbacks and 28 inside the 20 ... Finished with a net average of 35.5 ... In season-opener at Buffalo on Sept. 12, punted six times for 47-yard average, with a career-long 69 yarder ... Set career-high with nine punts

CAT FACTS

- He and his wife Kasey donated time and \$2,800 to the CHILD Cancer Fund in 2004
- Second punter in team history to be voted to the Pro Bowl (Bryan Barker 1997)

and four inside the 20 against Denver on Sept. 19 ... Finished season on a high. Had eight punts with three inside the 20 vs. Chicago on Dec. 12, and had seven punts in each of the final three games with eight punts downed inside the 20 ...

2003: Played in just five games before injuring his leg in a locker room accident Oct. 9 and going on injured reserve for the remainder of the season Oct. 10 ... Punted 23 times for 1,001 yards (43.5 avg.) with one touchback and four inside the 20 ... Had a punt blocked for the first time in his career and the first time in team history in week one at Carolina ...

2002: Voted to Pro Bowl (team's only player on AFC squad) ... Finished season first in AFC in both gross punting (44.2-yard average) and net punting (37.6 average) ... Had the most downed punts in the NFL (18) ... Set career highs for gross and net punting, fewest touchbacks (10) and most kicks inside the 20 (27) ... Made two tackles on punt coverage ... Had career long punts of 64 yards in

ON VETERANS

103



Sept. 8 season opener vs. Indianapolis and Nov. 10 vs. Washington ... On Sept. 29 vs. N.Y. Jets, punted five times for 53.2 gross average, the second-highest single-game mark in team history behind Bryan Barker's 53.8 on 10/19/97 ... Punted season-high eight times on Oct. 27 vs. Houston for 44.1 gross average, and made one tackle on punt coverage ... Had stellar game Nov. 10 vs. Washington, punting five times for 48.2 gross average with four inside the 20 and 64 long. Had no kicks returned for net average of 48.2 yards, setting a team singlegame record (previous: 46.8 by Barker on 11/2/97). Pinned Redskins at their own 19-, 5-, 7- and 6-yard lines to receive a special teams game ball ... Had third straight game with no touchbacks Nov. 17 at Houston, with six punts for 43.0 average, 3 In20 and 51 long. Received a special teams game ball ... Continued hot streak a week later at Dallas, with six punts for 44.5 average, no TB, 4 In20 and 55 long (punts downed at Dallas 11-, 12-, 6- and 1-yard lines) ...

2001: Came out of nowhere to win team's punting job, replacing Pro Bowler Bryan Barker, the only punter in franchise's first six seasons ... Signed as veteran free agent on Aug. 18 to provide competition for David Leaverton, the team's fifth-round draft choice ... Punted in only two preseason games, but showed enough potential to get the nod ... Appeared in all 16 games, punting 82 times for 3,577 yards, a 43.6-yard average, with 12 touchbacks, 24 inside the 20 and 59 long ... Gross average was fifth in AFC and sixth in NFL ... His 37.1-yard net punting average was third in AFC and fourth in NFL ... Ranked ninth in AFC with 24 kicks inside the 20 ... Tied for second-most punts in a season in franchise history, and net average was fourthhighest ever ...

2000: Signed by Miami on Feb. 8 and allocated to NFL Europe League ... Played for Barcelona Dragons, punting 50

times for 42.8-yard average ... Suffered a torn ACL in his right (non-kicking) knee in team's season finale while kicking off ... Placed on injured reserve on July 21 and missed entire season ...

1999: Spent preseason with Cleveland, playing in three games and averaging 43.7 yards on 10 punts (53 long, 4 ln20, 0 TB) ... Waived on Aug. 31 and signed with Green Bay on Sept. 1 after Josh Bidwell was diagnosed with testicular cancer ... Waived on Sept. 14 by Packers, who signed Louie Aguiar... Originally signed as an undrafted rookie with Cleveland Browns on April 23.

COLLEGE: Four-year letterman who had career average of 39.9 yards on 228 punts, including a long of 70 ... Had best season as a sophomore, amassing a 44.5-yard average on 52 punts ... Majored in business management.

PERSONAL: Married (Kasey) with son (Christian) ... Lives in Jacksonville ... Attended East Coweta (Ga.) High ... Volunteers with the Community Asthma Partnership in Jacksonville ... Attends local awareness events and appears in a public service announcement, speaks at area elementary schools and supports local causes by attending community fundraisers, including those for the Boy Scouts and military community ... Speaks to children at area elementary schools ... Appeared on a poster with teammate and fellow asthma sufferer Jimmy Smith promoting awareness for the disease ... Hosted golf tournament benefiting families whose children are undergoing cancer treatment ... Donated personal funds to the CHILD Cancer Fund for each punt downed inside opponent's 20-yard line in 2004 totaling \$2,800 ... Participates in charity golf tournaments ... Full name: Christopher David Hanson.

CHRIS HANSON'S NFL STATISTICS

				ROS	5	NET		IN		
PUNTING	GP/GS	NO	YDS	AVG	FC	AVG	TB	20	LG	BK
1999 Green Bay	1/ 0	4	157	39.3	0	38.5	0	0	44	0
2001 Jacksonville	16/ 0	82	3,577	43.6	15	37.1	12	24	59	0
2002 Jacksonville	16/ 0	81	3,583	44.2	11	37.6	10	27	64	0
2003 Jacksonville	5/ 0	23	1,001	43.5	2	31.1	1	4	58	1
2004 Jacksonville	16/ 0	84	3,592	42.8	13	35.5	9	28	69	0
NFL totals: 5 yrs	54/0	274	11,910	43.5	38	35.9	32	82	69	1
Jaguars totals: 4 yrs	53/0	270	11,753	43.5	38	35.9	32	82	69	1

ADDITIONAL STATISTICS: Special teams tackles: 1 in 2001; 2 in 2002; 2 in 2003; 1 in 2004

HEIGHT: 6-5 WEIGHT: 280

COLLEGE: IOWA STATE
BIRTHDATE: MARCH 14, 1979
BIRTHPLACE: DOLTON, ILLINOIS

NFL EXPERIENCE: 5TH YEAR

HOW ACQUIRED:



97 REGGIE HAYWARD DEFENSIVE END

UFA 2005 (DENVER)

GAMES PLAYED/STARTED: 2001 (6/2), 2002 (9/0), 2003 (16/2, 1/0), 2004 (16/15, 1/1) **NFL TOTALS:** 47 games, 19 starts

POSTSEASON TOTALS: 9 games, 0 starts

TRANSACTIONS: Originally drafted by Denver in the third round (87th overall) of the 2001 draft ... Signed as an unrestricted free agent on 3/2/05.

PRO: Fifth-year defensive end who developed into the Broncos' top pass rusher, leading the team with a career-high 10.5 sacks in 2004 to tie for third in the AFC ... Signed by the Jaguars as an unrestricted free agent on March 2 ... Has 22 career sacks in four NFL seasons ... Posted a fourgame streak with at least one sack in 2004 to mark the longest such streak by a Bronco since 1996 (DE Alfred Williams) ... Recorded a 76-yard interception return at New Orleans that marked the longest non-scoring interception return in team history ... Totaled two three-sack games in career and tied a Broncos rookie record with his three sacks against Seattle in 2001 ... Drafted by the Broncos in the third round (87th overall) of the 2001 draft ...

2004: Denver's top pass-rushing threat played in 16 games with 15 starts, and led the Broncos in sacks with 10.5 ... Sack total set career high and was third-highest total in the AFC ... Totaled 60 tackles (45 solo), one 76-yard interception, five pass breakups, one forced fumble and one fumble recovery ... Posted a four-game streak with at least one sack to mark the longest such streak by a Bronco since 1996 (DE Alfred Williams) ... Recorded the teams' lone sack in their AFC Wild Card Game at Indianapolis ... Made first start of the season at Jacksonville on Sept. 19 and totaled six tackles and one sack ... Recorded 100th career tackle in a five-tackle game at Oakland on Oct. 17 ... Made first career interception in the fourth quarter at New Orleans and took it 76 yards to the Saints' five-yard line. His 76-yard interception return was the longest non-scoring interception return in team history and was the fourth-longest overall interception return by a Bronco ... Tallied three sacks of quarterback Billy Volek at Tennessee on Dec. 25, tying a career high set Dec. 9, 2001 vs. Seattle. Finished with four tackles, a forced fumble on a sack and one pass breakup ...

CAT FACTS

- Posted a four-game stretch with at least one sack, which was the longest streak for Denver since 1996
- Intercepted his first pass in 2004 and returned it 76 yards

2003: Played in all 16 games, starting two ... Recorded 44 tackles (32 solo), including a then career-high 8.5 sacks that tied for 10th most in the AFC ... Added five pass deflections, two forced fumbles and two fumble recoveries ... Registered three solo tackles and a fumble recovery in the Broncos' AFC Wild Card game at Indianapolis ... In the season opener at Cincinnati on Sept. 7, posted a sack of Jon Kitna and had eight tackles while adding a deflected pass, a forced fumble and a recovered a fumble ... Started for first time vs. Oakland on Sept. 22 and recorded three tackles, including a season-high 2.5 sacks of Rich Gannon ... Recorded just one solo tackle vs. San Diego on Nov. 16, but the lone tackle was a sack of Chargers quarterback Doug Flutie. Forced and recovered the ball on the play ... Tallied three tackles



at Oakland on Nov. 30, including 1.5 sacks and a pass breakup ...

2002: Played in a reserve role in nine games and made 10 tackles (seven solo) before being placed on injured reserve with a fractured right hand on Dec. 4 ... The injury occurred in Denver's 30-27 overtime loss at San Diego on Dec. 1 ... Was declared inactive for three games ...

2001: Played in each of the final six games as a rookie after being declared inactive for the first 10 ... Finished with 22 tackles (16 solo), including three sacks ... Played in first NFL game at Dallas on Nov. 22 and registered two solo tackles ... Played vs. Seattle on Dec. 9, registering five tackles (four solo) and first three career sacks (on Matt Hasselbeck). The three sacks were the most in a game (12/14/01 vs. Oak.) by a Bronco in 2001 and tied the franchise record for a rookie held by Rulon Jones while tying for the seventh-best effort overall in club history. ... Made first NFL start vs. Oakland on Dec. 30, replacing Kavika Pittman at right defensive end (injured reserve) ... Drafted in the third round of the 2001 draft with the 87th choice overall.

COLLEGE: First-team All-Bia Conference selection as a senior at lowa State after two consecutive seasons of honorable mention consideration ... A three-year starter who never missed a game in college (44 games with 33 starts) and did not redshirt ... Totaled 229 career tackles (147 solo), 16.5 sacks, four passes defensed, five forced fumbles and five fumble recoveries ... Received the Arthur Floyd Scott Award as a senior, given annually to the team's outstanding defensive lineman, and was a team captain and Most Valuable Player ... Majored in sociology.

PERSONAL: Single ... Lives in Chicago ... All-America selection by Reebok, Prep. Football Report and Super Prep at Thornridge High in Dolton, III., as a senior. Named one of the top players nationally by Prep Football Report and earned firstteam All-State honors from Champaign News-Gazette. ... Also played tight end and served as the team's punter, as well as lettering in basketball, earning All-Conference honors as a junior and a senior ... Also lettered in track ... Full name: Reginald Joseph Hayward Jr.

REGGIE HAYWARD'S NFL STATISTICS

REGULAR SEASON								
TACKLES	GP/GS	TKL	SOLO	ASST	ST	SACKS	FF	FR
2001 Denver	6/ 2	22	16	6	0	3.0	0	0
2002 Denver	9/ 0	10	7	3	0	0.0	0	0
2003 Denver	16/ 2	44	32	12	0	8.5	2	2
2004 Denver	16/15	60	45	15	0	10.5	1	1
NFL totals: 4 years	47/19	136	100	36	0	22.0	3	3

ADDITIONAL STATISTICS: 1 interception for 76 yards at N.O. 11/21/04

POSTSEASON								
TACKLES	GP/GS	TKL	SOLO	ASST	ST	SACKS	FF	FR
2003 Denver	1/ 0	3	3	0	0	0.0	0	1
2004 Denver	1/ 1	2	2	0	0	1.0	0	0
NFL totals: 4 years	2/ 1	5	5	0	0	1.0	0	1

DOUBLE TROUBLE

The Jaguars' defensive tackles; Marcus Stroud and John Henderson; combined to notch 13 sacks in 2002 and eight sacks in 2003. In 2004; they combined for 10 sacks; which was the third-best mark in the NFL among DT tandems.

RK.	TEAMMATES	TEAM	SACK TOTALS
1.	Rod Coleman (11.5); Ed Jasper (2.0)	Falcons	13.5
2.	Kevin Williams (12.0); Spencer Johnson (1.0)	Vikings	13.0
3.	John Henderson (5.5), Marcus Stroud (4.5)	Jaguars	10.0
	Corey Simon (5.5); Darwin Walker (4.5)	Eagles	10.0
5.	Cornelius Griffin (6.0); Joe Salavela (2.0)	Redskins	8.0

HENDERSON

HEIGHT: 6-7 WEIGHT: 328

COLLEGE: TENNESSEE
BIRTHDATE: JANUARY 9, 1979

BIRTHPLACE: NASHVILLE, TENNESSEE HOW ACQUIRED: 1ST ROUND 2002 DRAFT

NFL EXPERIENCE: 4TH YEAR

98 JOHN HENDERSON DEFENSIVE TACKLE



GAMES PLAYED/STARTED: 2002 (16/13), 2003 (16/16), 2004 (16/16) NFL TOTALS: 48 games, 45 starts

TRANSACTIONS: Originally drafted in the first round (ninth overall) of the 2002 draft.

PRO: Big, physical Pro Bowl tackle who teams with Marcus Stroud to give the Jaguars one of the NFL's biggest and best interior defensive lines ... Earned first trip to the Pro Bowl after 2004 season. Along with Stroud (second consecutive trip), marked the most Jaguars in the Pro Bowl since 2001 ... Has not missed a game in three-year career, starting 45 of 48 games ... Jaguars No. 1 draft choice in 2002, tied a team singlegame record with three sacks in his first NFL start and finished with 6.5 sacks for the year (tops among rookie defensive tackles) and 79 tackles in first NFL season ... Highestdrafted defensive lineman ever by Jaguars and second defensive tackle drafted overall in 2002 ... Outland Trophy winner in 2000, would have been selected among top five picks in 2001 draft but returned for senior year to have chance to win NCAA national championship ... Tall and extremely quick, racking up 15.5 sacks in three seasons ...

2004: Started all 16 contests for the secondconsecutive season ... Finished season ranked fourth on team with a career-high 98 tackles (78 solo) ... Tied for the team lead with 5.5 sacks along with Greg Favors ... Also recorded 39 quarterback pressures, five passes defensed, five tackles for a loss and recovered a fumble ... In win at Tennessee on Sept. 26 recorded seven tackles, six quarterback pressures and a half sack ... Tallied six tackles, two passes batted down and two pressures in Jaguars' first ever win in Indianapolis on Oct. 24 ... Received defensive game ball on Nov. 14 against Detroit with seven tackles, one pass batted down and three pressures ... At Minnesota on Nov. 28 registered second career multi-sack game with two sacks of Daunte Culpepper along with nine tackles ... Received second defensive game ball of the season against Chicago on Dec. 12, tallying 10 tackles, one tackle for

a loss, one sack and two pressures ... Set season-high 11 tackles (seven solo), one sack of David Carr and two pressures in home season-finale against Houston on Dec. 26 ... Recovered a fumble along with four tackles at Oakland on Jan. 2 ...

CAT FACT

Joined Marcus Stroud as the only Jaguars to earn trips to the Pro Bowl after the 2004 season

2003: Started all 16 contests for the first time in career ... Finished second NFL season ranked sixth on team with 77 tackles (60 solo), 3.5 sacks (tied for third) and 33 QB pressures ... Led team with 13 tackles for loss ... Started at DT Sept. 7 at Carolina, making seven tackles (six solo), including a sack (of Jake Delhomme), one pass defensed and team-high five pressures ... Most productive outing came in Week four at Houston Sept. 28, making 12 tackles (six solo), including a half-sack (of David Carr), two tackles for a loss, two passes defensed and a forced fumble ... Oct. 12 vs. Miami made four solo tackles, including a TFL and one forced fumble (first of career). Served as defense team captain ... Made 25th NFL start Nov. 30 vs. Tampa Bay, making two solo tackles, four pressures. Batted down two passes on Bucs' final two plays of game ...

2002: Played in all 16 games as a rookie, making 13 starts ... Totaled 79 tackles and 6.5 sacks (tied for lead with Marcus Stroud) ... Led all NFL rookie defensive tackles in sacks ... Made three sacks in his first NFL start, tying a team single-game record ... Added six passes defensed, four tackles for loss, eight QB pressures, one fumble



recovery and a blocked field goal attempt ... Played in DT rotation in his first three NFL games, seeing action on about half of the defensive plays ... Made first NFL start on Oct. 6 vs. Philadelphia in place of injured Larry Smith, making seven tackles, including three sacks of Donovan McNabb to tie team's single-game record set by Kelvin Pritchett (10/5/97 vs. Cincinnati). Received a defense game ball ... Drafted in the first round, the ninth overall choice and second defensive tackle selected after Ryan Sims.

COLLEGE: Standout pass rusher suffered through an assortment of injuries as a senior, but still garnered most national postseason honors ... Three-year starter made 165 tackles (130 solo) during his career ... Made 20.5 sacks, ranking fifth on school's all-time record list ... Also registered 39 stops behind the line and deflected seven passes, while recovering five fumbles and causing four others ... Played in three bowl games: 2001 Citrus, 2000 Cotton and 1999 Fiesta ... Returned for his senior year in 2001, and was named an Outland Trophy Finalist and All-America first-team selection by the Football Writers Association, American Football Coaches Association, Walter Camp, The Sporting News and Associated Press ... Added All-Conference first-team honors from league's coaches, Associated Press and Football News ... Started 10 games at left defensive tackle ... Recorded 48 tackles (33 solo) with 4.5 sacks and nine tackles for loss. Credited with 12 QB pressures, deflected three passes and recovered two fumbles. Hampered during the early part of season by a high ankle sprain suffered in the season opener. Battled through the injury to make a solid contribution, but the injury sidelined him for two games (he was re-injured in ninth game). ... Outland Trophy Winner as a junior. All-America first-team pick by Associated Press. Football News Defensive Player of the Year semifinalist. Bronko Nagurski Trophy finalist. All-SEC first-team choice by the Associated Press, The Sporting News and College Sports Central. SEC Defensive Player of the Year by Associated Press and College Sports Central ... Touchdown Club of Columbus Award of Distinction ... Tennessee Sports Hall of Fame Male Amateur Athlete of the Year ... Started all year at left defensive tackle ... Recorded 71 tackles (64 solo) with a career-high 12 sacks (third-best total in school history) and 21 tackles for loss ... Only Jonathan Brown (13.5 in 1997) and Reggie White (15 in 1983) had more sacks in a season at Tennessee ... Had nine QB pressures and two pass deflections, recovered three fumbles and forced four others ... Started the last seven games at left defensive tackle as a sophomore ... Finished with 43 tackles (30 solo), four sacks and nine tackles for loss ... As a partial qualifier as a freshman in 1998, was a member of the squad but ineligible for competition ... Majored in psychology.

PERSONAL: Single with a son, Ja'Mari (3), and daughter, Talia (1) ... Lives in Nashville, Tenn. ... Attended Pearl-Cohn High in Nashville, where he was an All-America selection as a senior in 1997 by Parade, USA Today, Blue Chip Illustrated, National Recruiting Advisor, Super Prep ... Ranked No. 7 in The Sporting News Top 100 ... Ranked No. 1 in state by Knoxville News-Sentinel and Chattanooga Times ... Firstteam All-State as picked by Associated Press and state sports writers ... All-District, All-Region and All-Metro pick ... Named Gatorade Player of the Year for Tennessee ... Selected to play in Tennessee-Kentucky All-Star game ... As a senior, made 150 tackles and two sacks ... Also played tight end, catching 45 passes for 560 yards and 11 touchdowns ... School won back-to-back state championships his final two years ... All-State as a junior, making 145 tackles and 15 sacks, while adding 37 catches for 470 yards and nine TDs at tight end ... All-State in basketball, but was injured much of his senior season ... Visited several local libraries during rookie season to promote Jaguars Foundation reading initiative ... Has volunteered with Big Brothers and Big In 2003, participated in the Sisters ... "Tackling Campbell's Chunky Soup Hunger" program, donating 427 cans of soup to Second Harvest Food Bank ... Full name: John Nathan Henderson.

JOHN HENDERSON'S NFL STATISTICS

REGULAR SEASON TACKLES GP/GS **SOLO ASST** ST **SACKS** FR TKL 20 0 0 2002 Jacksonville 16/13 79 59 6.5 1 2003 Jacksonville 16/16 77 60 17 0 3.5 1 1 98 78 2004 Jacksonville 16/16 20 0 5.5 0 1 NFL totals: 3 years 48/45 254 197 57 15.5

ADDITIONAL STATISTICS: 1 blocked field goal in 2002

BIRTHPLACE: HAZELHURST, GEORGIA

HOW ACQUIRED: VETERAN FREE AGENT 2005

NFL EXPERIENCE: 2ND YEAR



12 NATE HYBL QUARTERBACK

GAMES PLAYED/STARTED: 2003 (0/0), 2004 (0/0)

NFL TOTALS: 0 games, 0 starts

TRANSACTIONS: Originally signed by Cleveland as an undrafted rookie free agent on 5/2/03 ... Waived by Cleveland on 12/14/04 ... Signed as a veteran free agent on 3/4/05.

PRO:Young quarterback who competes for the third spot behind Byron Leftwich and David Garrard ... Allocated by Cleveland to NFL Europe in 2004 and played in nine games, including seven starts, and completed 76 of 131 passes for 654 yards with two touchdowns and three interceptions for a rating of 66.8 ...

2004: Spent the offseason with Cleveland but was waived in the preseason ... Resigned for two weeks on the Browns practice squad on Nov. 30 before being waived on Dec. 14 ...

2003: Joined the Browns as an undrafted rookie free agent out of Oklahoma ... After being waived at the end of training camp was signed to the Browns' practice squad for the first three weeks of the regular season ... Signed to the active roster on Sept. 27 ... Was the backup QB behind Tim Couch vs. Cincinnati on Sept. 28, and at Pittsburgh on Oct. 5 ... Listed as third QB for the final 11 weeks of the regular season behind QBs Couch and Kelly Holcomb.

COLLEGE: Totaled a 19-3 record as a starter and ranked third on the school's career passing list at Oklahoma ... As a senior in 2002 completed 209 of 363 passes for 2,538 yards with 24 touchdowns and only eight interceptions ... Closed out collegiate career with 19 of 29 passing for 240 yards and two touchdowns in a 34-14 win over Washington State in the Rose Bowl ... As a junior in 2001, earned All-Big 12 Academic first team ... Started 10 games and got the start in the Cotton Bowl ... Set a Cotton Bowl mark with 24 completions,

surpassing the previous best of 21 by Roger Staubach (Navy) and Steve Sarkisian (BYU) ... Enjoyed the eighth- and ninth-best passing days in school history

CAT FACT

Only NCAA athlete to own national championship rings at two different Division I schools in two different sports (Georgia's 1999 golf team and Oklahoma's 2000 football team)

with 350 yards against NorthTexas and 347 against Tulsa ... Won the football team's scholar award ... In 1999, arrived at Oklahoma during the summer and was forced to sit out due to NCAA transfer rules ... Member of the scout team and selected as the Co-Offensive Scout Team Player of the Year by the coaches ... Majored in marketing.

PERSONAL: Single ... All-State first-team by the Atlanta Journal-Constitution and the Georgia Sports Writers Association at Jeff Davis High in Hazelhurst, Ga. ... Graduated early to attend Georgia in the spring semester of 1998 ... In high school, coached by his father, Tom, and threw for more than 3,600 yards and 38 touchdowns for career ... Also saw time at free safety, punter and placekicker and made 102 of 107 PATs during career and posted a 39.6-yard punting average ... Threetime All-State selection and named Golfer-of-the-Year in middle Georgia ... Full name: Nate Hybl.

VETERANS

109



HEIGHT: 6-3 WEIGHT: 236

COLLEGE: IDAHO STATE
BIRTHDATE: MARCH 2, 1981

BIRTHPLACE: NEWPORT BEACH, CALIFORNIA HOW ACQUIRED: VETERAN FREE AGENT 2005

NFL EXPERIENCE: 2ND YEAR



GAMES PLAYED/STARTED: 2003 (14/0), 2004 (0/0)

NFL TOTALS: 14 games, 0 starts

TRANSACTIONS: Originally drafted by Minnesota in the sixth round (180th overall) in 2003 draft ... Waived by Minnesota on 7/23/04 ... Claimed by Cincinnati on 7/26/04 ... Waived by Cincinnati on 8/23/04 ... Signed by New York Giants on 1/20/05 ... Waived by New York Giants on 3/24/05 ... Signed as a veteran free agent on 6/23/05.

PRO: Strong-legged punter who has spent time with three teams before being signed with Jacksonville on June 23 ... Originally a sixth-round draft selection of the Minnesota Vikings in 2003 ...

2004: Claimed off waivers from Minnesota by Cincinnati on July 26, but was waived in the preseason on August 23

2003: Played in 14 games for the Vikings ... Punted 56 times for 2,191 yards and a 39.1-yard gross average ... Also recorded 12 punts inside the 20, a long of 55 yards and five touchbacks ... Had one punt blocked and collected one special teams tackle ... Originally drafted with the 180th overall selection by Minnesota, marking the highest drafted punter by the Vikings since 1978 when selecting Mike Deutsch in the ninth round.

COLLEGE: Ended Idaho State career with a 46.3 yard average on 100 punts ... Recorded 37 punts of over 50 yards ... Twice named All-Conference and earned All-America honors as a junior ... Broke NCAA record for punting average in a game against Cal Poly, when he averaged

61.5 yards on six punts (80, 52, 49, 51, 67

CAT FACT

Became the first Vikings punter since Greg Coleman in 1976 to rush for a first down on a 15-yard scramble following a botched snap against Seattle on Dec. 7, 2003

and 70) ... Named All-Conference player of the week three times ... Led the NCAA with a 46.3 yard average and 44.3 yard net average as a junior ... Played in two seasons at Idaho State after transferring from Orange Coast (Calif.) College ... Majored in health.

PERSONAL: Single ... Three-year letterman at Newport Harbor High in Newport Beach, Calif. ... Averaged 42.3 yards per punt as a senior ... Earned All-State and All-County honors ... Active in the community with Special Olympics, Salvation Army and National High School Tuesday ... Full name: Eddie Johnson.

EDDIE JOHNSON'S NFL STATISTICS

GROSS IN **PUNTING** GP/GS **AVG YDS AVG** 20 55 2003 Minnesota 32.6 14/0 56 2,191 39.1 19 5 12 1

ADDITIONAL STATISTICS: Special teams tackles: 1 in 2003

COLLEGE: ARKANSAS-PINE BLUFF **BIRTHDATE**: **AUGUST 23, 1981**

BIRTHPLACE: **BASTROP LOUISIANA HOW ACQUIRED: ROOKIE FREE AGENT 2004**

NFL EXPERIENCE: 2ND YEAR



BRIAN JONES TIGHT END

GAMES PLAYED/STARTED: 2004 (16/0)

NFL TOTALS: 16 games, 0 starts

TRANSACTIONS: Signed as an undrafted rookie free agent on 4/25/04.

PRO: Young tight end with good speed and guickness who has emerged as a legitimate weapon in the passing game ... One of only two undrafted rookies to make the 2004 opening day roster (David Richardson was the other) ... Saw action in all 16 contests, becoming the fourth undrafted player in team history to accomplish that feat, joining PK Seth Marler (2003), WR Cortez Hankton (2003), FB Patrick Washington (2001) ...

2004: Played in all 16 games, catching six passes for 87 yards and one touchdown ... Became one of only 13 undrafted rookies ever to make the Jaguars opening day roster ... Caught first NFL pass for 17 yards, and scored a two-point conversion Oct. 3 vs. Indianapolis ... Had one catch for 10 yards Oct. 10 at San Diego ... Grabbed one pass for 18 yards Oct. 31 at Houston ... Caught a career-high two passes for 28 yards including his first NFL touchdown Nov. 28 at Minnesota. Scored on a 26-yard pass from Byron Leftwich in the second quarter.

COLLEGE: Played two seasons Arkansas-Pine Bluff after transferring from Louisiana-Lafayette ... Started in 10 games as a senior. Caught 30 passes for 493 yards and three touchdowns. ... Started 10 games as a junior. Had 35 receptions for 421 yards and three touch-

CAT FACT

Brian is one of only four Jaguars to play in all 16 games as an undrafted rookie free agent. The others are PK Seth Marler (2003), WR Cortez Hankton (2003) and FB Patrick Washington (2001)

downs. ... Sat out season after transferfrom Louisiana-Lafayette Arkansas-Pine Bluff ... Played in 11 games as a sophomore ... Caught five passes for 30 yards ... Played in eight games, starting two as a freshman ... Caught six passes for 38 yards ... Majored in education.

PERSONAL: Married (Na'Quisha) with sons Brontavious (2/16/00) and Zavion (6/11/01) ... Lives in Bastrop, La. ... Played at Bastrop (La.) High ... Recorded 30 receptions for 500 yards and eight touchdowns as a senior ... Earned All-District and All-State honors ... Full name: Brian Jones.

BRIAN JONES' NFL STATISTICS

RECEIVING GP/GS NO **YDS** AVG LG TD 16/ 0 14.5 26ŧ 2004 Jacksonville 6 87 1

ADDITIONAL STATISTICS: Special teams tackles: 6 in 2004; 1 two-point conversion in 2004

VETERANS



HEIGHT: 6-1
WEIGHT: 250

COLLEGE: FLORIDA STATE BIRTHDATE: MAY 9, 1981

BIRTHPLACE: COLUMBIA, SOUTH CAROLINA
HOW ACQUIRED: 2ND ROUND OF 2004 DRAFT

NFL EXPERIENCE: 2ND YEAR



33 GREG JONES FULLBACK/RUNNING BACK

GAMES PLAYED/STARTED: 2004 (16/3)

NFL TOTALS: 16 games, 3 starts

TRANSACTIONS: Originally drafted in the second round (55th overall) of the 2004 draft.

PRO: Strong, hard-nosed back who can be utilized both as a running back and a fullback ... Possesses good quickness and has the ability to pick up tough yards in shortyardage situations ... Finished rookie season ranked third on the team in rushing with 62 carries for 162 yards and three touchdowns ... Third-highest drafted running back by Jacksonville (55th overall) behind Fred Taylor and James Stewart, both first round picks ... Selected with choice obtained from Green Bay in exchange for third and fourth round picks ...

2004: Split time between running back and fullback ... Started three games and rushed 62 times for 162 yards and three touchdowns ... Rushed two times for seven vards including a key fourth-and-one conversion on the fourth quarter game-winning drive Sept. 26 at Tennessee ... Made first NFL start at fullback Oct. 10 at San Diego and caught first career pass for one yard ... Rushed eight times for 12 yards including first career touchdown, and caught one pass for nine yards Nov. 14 vs. Detroit ... Registered nine carries for 20 yards and one touchdown in the win at Lambeau Field Dec. 19 ... Made second start of the season, first at RB for the injured Fred Taylor, and rushed nine times for 38 yards vs. Houston Dec. 26 ...

Started and rushed 16 times for 30 yards and one touchdown in season finale Jan. 2 at Oakland.

CAT FACT

Second Second

COLLEGE: Started 21 of 42 games, carrying 480 times for 2,535 yards and 23 touchdowns, adding 153 yards on 24 receptions. 2,535 yards and 23 scores rank sixth on the school's career-record lists ... Served as team captain as a senior. Led the team with 618 yards and seven touchdowns on 144 carries. Caught nine passes for 52 yards. ... Graduated with a degree in sports management.

PERSONAL: Married (Dana) with son Greg Jones, Jr. ... Cousin of boxing great Joe Frazier ... Lives in Beaufort, S.C. ... Attended Battery Creek High in Beaufort, S.C. ... Rushed for over 1,600 yards and 18 touchdowns as a senior. Registered seven sacks. ... Named All-State as a senior ... Competed in sprints on the track team ... Full name: Greg Jones.

GREG JONES' NFL STATISTICS

	R					
RUSHING	GP/GS	NO	YDS	AVG	LG	TD
2004 Jacksonville	16∤ 3	62	162	2.6	12	3
RECEIVING	GP/GS	NO	YDS	AVG	LG	TD
2004 Jacksonville	16/3	3	13	4.3	9	0

ADDITIONAL STATISTICS: 5 kickoff returns for 90 yards in 2004; Special teams

tackles: 7 in 2004

HEIGHT: 6-0
WEIGHT: 213
COLLEGE: FLORIDA

BIRTHDATE: JULY 2, 1982

BIRTHPLACE: DECATUR, GEORGIA

HOW ACQUIRED: WAIVERS 2005 (GREEN BAY)

NFL EXPERIENCE: 1ST YEAR

13 KELVIN KIGHT WIDE RECEIVER

GAMES PLAYED/STARTED: 2004 (1/0)

NFL TOTALS: 1 game, 0 starts

TRANSACTIONS: Originally signed by St. Louis as an undrafted rookie free agent on 4/30/04 ... Waived by St. Louis on 8/10/04 ... Signed by Green Bay to the practice squad on 9/6/04 ... Waived by Green Bay on 6/14/05 ... Claimed off waivers on 6/16/05.

PRO: Young and fast wide receiver who competes for a spot on the active roster ... First season in the NFL in 2004 hampered by injuries ... Placed on injured reserve on December 14, 2004 with a quadricep injury while on the practice squad ... Allocated by Green Bay to the Frankfurt Galaxy in spring 2005 but missed entire NFL Europe season on injured reserve list ... Played collegiately at Florida ...

2004: Played in one game for Green Bay and was inactive for three weeks after being promoted from the practice squad ... Signed by Green Bay to the practice squad on Sept. 6 ... Originally signed as an undrafted rookie by St. Louis on April 30 but was waived on Aug. 10 in the preseason.

COLLEGE: Played in 48 games at Florida with 20 starts ... Finished career with 90 receptions for 1,282 yards and six touchdowns ... Started all 13 games as a senior tying for team lead with 39 receptions for 591 yards and three touchdowns. Finished as one of three Gators with at least 500 yards receiving and one of four with at least 35 receptions. ... Played in all 13 games with six starts as a junior ... Ranked

CAT FACT

One of four Jaguars who played collegiately at the University of Florida along with running back Fred Taylor, linebacker Mike Peterson and offensive tackle Mike Pearson

third on team with 37 catches for 511 yards. Tied for second on team with eight catches for 20 yards or more. ... Played in all 11 games as a sophomore recording eight receptions for 93 yards and two scores ... Played in 11 of 12 games as a true freshman, starting one. Registered six receptions for 87 yards. ... Majored in sociology.

PERSONAL: Single ... Lives in Lithonia, Ga. ... Attended Lithonia (Ga.) High ... Named two-time All-State first-team selection ... Caught 43 passes for 682 yards and four touchdowns as a senior. Also returned three punts and three kickoffs for touchdowns. ... Started at point guard on the basketball team ... Full name: Kelvin Jerome Kight.



HEIGHT: WEIGHT: 240

COLLEGE: MARSHALL **BIRTHDATE:**

JANUARY 14, 1980 WASHINGTON, D.C. **BIRTHPLACE:**

HOW ACQUIRED: 1ST ROUND OF 2003 DRAFT

NFL EXPERIENCE: **3RD YEAR**



GAMES PLAYED/STARTED: 2003 (15/13), 2004 (14/14)

NFL TOTALS: 29 games, 27 starts

TRANSACTIONS: Originally drafted in the first round (seventh overall) of the 2003 draft.

PRO: One of the most successful rookie quarterbacks in NFL history ... Has all the makings of a bona fide star in the NFL ... Started 14 games last season and missed two with knee injury ... Has 77.8 career passer rating with 29 TDs and 26 INTs, in addition to five rushing TDs ... Finished rookie season with 2,819 passing yards, fourth-highest total for a rookie quarterback in NFL history behind Peyton Manning (3,739), Chris Weinke (2,931) and Rick Mirer (2,833) ... Jaguars No. 1 draft choice in 2003, tied for 11th in AFC with a 73.0 passer rating, which was the fourth highest of the 37 quarterbacks who had been drafted in the first round since 1983 ... Team finished season 4-1 when he did not throw an interception and 1-7 when he was intercepted ... Was record-setting passer in college ... Seventh overall selection in 2003 is highest-drafted guarterback ever by Jaguars (fourth in franchise history) ... Already has second-most passing yards among all-time Jaguars quarterbacks ... Was ninth quarterback to start a game in franchise history and has secondmost victories (13) behind Mark Brunell (63) ...

2004: Established as the Jaguars starting quarterback in 14 games ... Finished the season with 2,941 passing yards, completing 267 of 441 (60.5 percent) with 15 touchdowns and 10 interceptions ... Ranked 10th in AFC with 82.2 passer rating ... In season-opener at Buffalo on

Sept. 12 completed 18 of 36 passes for 147 yards including game-winning TD pass to Ernest Wilford with no time remaining on the clock ... On Sept. 26 at Tennessee led another fourth-quarter

CAT FACT

> Finished his rookie campaign in 2003 with the fourth-highest total passing yards ever for a rookie quarterback (2,819) behind Peyton Manning, Chris Weinke and Rick Mirer

game-winning drive. Completed 14 of 20 passes for 124 yards and one touchdown and finished with a QB rating of 102.9 ... Started against Indianapolis on Oct. 3 and completed 29 of 41 passes for 318 yards and one touchdown and finished with a QB rating of 101.5. 41 attempts and 318 yards passing were the second-most of career (42 attempts vs. Miami 10/12/03, 336 yards vs. San Diego 10/5/03) ... A week later at San Diego, completed a career-high 36 of 54 passes for 357 yards, 1 TD and 2 INT. Attempts and yards were also career-highs. ... On Oct. 17 vs. Kansas City led third game-winning fourth-quarter drive of the season. Completed 24 of 36 passes for 298 yards and two touchdowns including the gamewinner to Cortez Hankton with 49 seconds left in regulation. Finished with a passer rating of 110.6 and received the offensive game ball ... Started 20th career-game at Indianapolis on Oct. 24 and notched third 300-yard game in last four starts.

VETERANS





Completed 23 of 30 passes for 300 yards with two touchdowns and one interception and led team to its fourth come from behind victory in the fourth guarter. Started the game completing 10 straight passes and finished with a QB rating of 116.0. Had thrown a TD pass in 12 straight games which was the longest active streak in the AFC ... Broke team record with 15 consecutive completions including last five vs. Kansas City and first 10 of this game, topping previous record of 13 by Mark Brunell ... Completed 25 of 40 passes for 227 yards at Houston on Oct. 31, leaving the game for two plays in the second quarter with an injured left knee, but returned to finish the game ... Inactive next two weeks vs. Detroit and Tennessee. Broke string of 21 consecutive starts ... On primetime vs. Pittsburgh on Dec. 5 completed 16 of 27 passes for 268 yards and one TD. With 268 yards passing, surpassed the 5,000-yard mark (5,213) for career ... Vs. Chicago on Dec. 12 completed 25 of 45 passes for 242 yards, with two touchdowns and was not sacked for the first time since 11/30/03 vs. Tampa Bay ... Started 25th contest at Green Bay on Dec. 19 and completed nine of 20 passes for 121 vards, with two touchdowns and no interceptions and finished with a QB rating of 98.1. It was the sixth multiple touchdown game of career and the second time producing back-to-back multiple touchdown games in career ... In home finale vs. Houston on Dec. 26, suffered a mild concussion in the first quarter, but returned to the game before being relieved in the fourth quarter by backup David Garrard ...

2003: Took over the starting job in Week 4 at Houston Sept. 28 after Mark Brunell injured his left elbow the week prior ... Finished

the season with 2,819 passing yards, 14 touchdowns and 16 interceptions ... Tied for 11th in AFC with a 73.0 passer rating, which is the fourth highest of the 37 guarterbacks who have been drafted in the first round since 1983 ... Saw first NFL action Sept. 14 vs. Buffalo on team's final drive. Completed seven of eight passes for 92 yards, including first NFL TD pass to George Wrighster. Had passer rating of 154.2 ... On Sept. 21 at Indianapolis played on final drive of game, completing four of five passes for 32 yards, including eightyardTD pass to Matthew Hatchette ... Made first NFL start Sept. 28 at Houston and completed 17 of 36 passes for 231 yards, one TD and three INTs. Also rushed two times for 11 yards, but lost fumble on final drive, leading to Texans' winning TD ... Most productive game came in first start in ALLTEL Stadium ... Led Jaguars to 27-21 victory over San Diego ... Completed 19 of 28 passes for 336 yards, two TD and no INTs for passer rating of 132.4. Passer rating was fourth-highest single-game rating in team history and yards passing was 11th-highest total and most of any Jaguars QB other than Brunell. ... Threw TD passes of 18 vards to Trov Edwards and 60 vards to Fred Taylor. Became seventh Jaguars QB to win a game. Led team to 436 yards on offense, most in more than a year ... Ended year with a TD (pass or rush) in 13 of 15 games played ... Thirteen starts tied for ninth most by a rookie in Jaquars history ... Was sacked only 19 times, fewest ever for a Jaguars starting quarterback ... On Nov. 2 at Baltimore started and completed 22 of 34 passes for 208 yards, one TD and one INT for passer rating of 79.0 ... Sacked four times for minus-22 yards and fumbled three times, losing two ... Connected with

STARTING RECORDS OF JAGUARS QUARTERBACKS

	Steve Beuerlein	Mark Brunell	Rob Johnson	Steve Matthews	Jamie Martin	Jonathan Quinn	Jay Fiedler	David Garrard	Byron Leftwich
	1995	1995-03	1995-97	1997	1998, 2000	1998-01	1999	2002-04	2003-04
1995	1-5	3-7	عد	2.	عد	٠.	عد.	a.	
1996	э.	9-7	عد.	عد.	عد	عد.	عد.	عد.	عد
1997	۵.	9-5	1-0	1-0	عد	۵.	عد.	عد	عد.
1998	э.	10-3	عد.	عد.	9-1	1-1	عد.	عد.	عد
1999	۵.	13-2	عد.		عد	۵.	1-0	عد	عد.
2000	۵.	7-9	٠.	عد.	۵.	ه.	عد.	عد.	عد.
2001	۵.	6-9	عد.		عد	9-1	عد.	عد	عد.
2002	۵.	6-9	عد.		عد	۵.	عد.	9-1	عد.
2003	۵.	9-3	عد.	عد.	عد	عد.	عد.	عد.	5-8
2004	هد.	عد.	عد		3.	عد.	عد.	1-1	8-6
Total	s 1-5	63-54	1-0	1-0	0-1	1-2	1-0	1-2	13-14



David Allen for 5-yard TD pass in fourth quarter but threw INT to Ray Lewis on final series when trying to tie game ... Started and led Jaguars to last-minute victory Nov. 9 vs. Indianapolis completing 12 of 22 passes for 179 yards, one TD for passer rating of 96.6 (third highest of the and higher season than Peyton Manning's 82.4) ... Won second game as team's starting QB, more than any player other than Mark Brunell's 63 (went into game tied with five other Jaguars QBs who had won one game each) ... Scored second TD of season on four-yard draw play and threw 43-yard TD pass to Jimmy Smith to give Jaguars 21-20 lead ... Produced at least one TD in eight straight games (running or passing) at the start of his career, tied for second-longest streak of players who began their careers since 1970 (trails only Mark Rypien's 11 and is tied with Oliver Luck) ... Started and led Jaguars to victory over defending Super Bowl champion Tampa Bay Buccaneers Nov. 30 on ESPN "Sunday Night Football." Completed 20 of 34 passes for 224 yards, two TDs for passer rating of 98.2 (second highest of season), including 48-yard TD pass to Jimmy Smith in fourth quarter. Was not sacked and rushed three times for three yards ... On Dec. 14 at New England started and completed 21 of 40 passes for 288 yards with one TD and two INTs. Threw 27-yard TD pass to Kevin Johnson in the fourth quarter ... In the season finale at Atlanta Dec. 28 completed 19 of 32 passes for 167 yards, one TD. Rushed three times for season-high 33 yards. Threw 15-yard touchdown pass to Troy Edwards.

COLLEGE: One of the most prolific passers in college football history, setting Mid-American Conference career records for passing yards and total offense ... Three-year starter who led one of college football's most explosive offenses ... Completed 939 of 1,442 passes (65.1 percent) for 11,903 yards, 89 touchdowns and only 28 interceptions, while amassing 12,090 yards of total offense on 1,632

LEFTWICH RANKED FOURTH-BEST SINCE 1983

Of the 37 quarterbacks drafted in the first round from 1983-2003 — since the great quarterback draft of 1983 — the Jaguars¹ Byron Leftwich had the fourth-highest passer rating for his rookie season (2003). In addition, Leftwich passed for the fourth-most yards by a rookie in NFL history (2:819).

PLAYER, TEAM	YEAR	GP/GS	ATT	СОМР	PCT	YARDS	TD	INT	RATING
Dan Marino, Mia.	1983	11/9	296	173	58.4	2;210	20	6	96.0
Jeff George; Ind.	1990	13/12	334	181	54.2	2,152	16	13	73.8
Tim Couch, Cle.	1999	15/14	399	223	55.9	2;447	15	13	73.2
Byron Leftwich, Jax.	2003	15/13	418	239	57.2	2,819	14	16	73.0
Peyton Manning; Ind.	1998	16/16	575	326	56.7	3,739	26	28	71.2
Bernie Kosar, Cle.	1985	12/10	248	124	50.0	1;578	8	7	69.3
Rick Mirer; Sea.	1993	16/16	486	274	56.4	2;833	12	17	67.0
Cade McNown; Chi.	1999	15/6	235	127	54.0	1;465	8	10	66.7
Drew Bledsoe; N.E.	1993	13/12	429	214	49.9	2;494	15	15	65.0
David Carr, Hou.	2002	16/16	444	233	52.5	2;592	9	15	62.8
Kyle Boller, Bal.	2003	9/9	223	115	51.6	1;250	7	9	62.1
Kerry Collins; Car.	1995	15/13	433	214	49.4	2;717	14	19	61.9
Donovan McNabb, Phi.	1999	12/6	216	106	49.1	948	8	7	60.1
Joey Harrington, Det.	2002	14/12	429	215	50.1	2;294	12	16	59.9
Heath Shuler, Was.	1984	11/8	265	120	45.3	1;658	10	12	59.6
Trey Aikman; Dał.	1989	11/11	293	155	52.9	1;749	9	18	55.7
John Elway, Den.	1983	11/10	259	123	47.5	1;663	7	14	54.9
Ryan Leaf, S.D.	1998	10/9	245	111	45.3	1;289	2	15	39.0
Notable non-qualifiers	s (listed	l in order	of att	empts)					
Vinny Testaverde, T.B.	. 1987	6 /4	165	71	43.0	1;081	5	6	60.2
Akili Smith, Cin.	1999	7/4	153	80	52.3	805	2	6	55.6
Jim Everett, Rams	1986	6 / 5	147	73	49.7	1;018	8	8	67.8
Tommy Maddox, Den	.1992	13/4	121	66	54.5	757	5	9	56.4
Michael Vick; Atl.	2001	8/2	113	50	44.2	785	2	3	62.7
David Klingler, Cin.	1992	4/4	98	47	48.0	530	3	2	66.3
Tony Eason, N.E.	1983	16/4	95	46	48.4	557	1	5	48.4



plays, ranking second on the school's alltime record lists behind Chad Pennington ... His 11,903 yards passing and 12,090 yards in total offense both set conference records ... Started 35 of 44 games played ... As a senior was sixth in voting for the Heisman Trophy and All-Mid American Conference first-team selection ... Earned MAC's Vern Smith Leadership Award for second time and became the first repeat winner of conference's Offensive Player of the Year in a decade. Finalist for the Walter Camp National Offensive Player of the Year Award. Semifinalist for the Davey O'Brien Quarterback Award. Started 12 games, completing 331 of 491 passes (67.4 percent) for 4,268 yards, 30 touchdowns and 10 interceptions. Scored three times on 37 carries. Gained 4,267 yards in total offense. Passed for more than 400 yards five times and over 300 yards four times ... In preseason, had a rod inserted into his left tibia after suffering a shin fracture in February ... In Akron game, suffered a lower leg (left shin) injury in first quarter of team's 34-20 loss ...

Missed one play, returned for a nine-play touchdown drive, then was taken to an area medical facility for X-rays. Returned to stadium midway through third quarter and what followed was one of the most memorable scenes in college football when he limped back onto the field and led Marshall to a touchdown. During team's fourth-quarter comeback attempt, hopped around on one leg and had to be carried downfield by his linemen after several long gains. Finished the game (played only two quarters) completing 26 of 38 passes for 307 yards (19 of 30 for 259 yards after being injured). Missed following game, then returned for final four games ... Graduated with a degree in business.

PERSONAL: Single ... Lives in Jacksonville ... Attended H.D. Woodson High in Washington, D.C. ... Lettered in football, basketball and baseball ... Named All-Metro, George Michael's Golden 11 and Offensive Player of the Year as a senior ... Full name: Byron Antron Leftwich.

BYRON LEFTWICH'S NFL STATISTICS

	REGULAR SEASON									
PASSING	GP/GS	ATT	CMP	PCT	YDS	TD	INT	LG	RTG	
2003 Jacksonville	15/13	418	239	57.2	2,819	14	16	84t	73.0	
2004 Jacksonville	14/14	441	267	60.5	2,941	15	10	65	82.2	
NFL totals: 2 years	29/27	859	506	58.9	5,760	29	26	84t	77.8	
RUSHING	GP/GS	NO	YDS	AVG	LG	TD				
2003 Jacksonville	15/13	25	108	4.3	18	2				
2004 Jacksonville	14/14	39	148	3.8	17	2				
NFL totals: 2 years	29/27	64	256	4.0	18	4				

SACKED-YARDS: 2003: 19-90: 2004: 25-114 (Totals 44-204)

BYRON LEFTWICH'S GAME-BY-GAME PASSING

2003 P	ASSING	ATT	CMP	YDS	PCT	TD	INT	LG	SACKS	RTG
9/ 7	at Carolina		Ð	id not pla	ıy					
9/14	vs. BUFFAŁO *	8	7	92	87.5	1	0	29	0-0	154.2
9/21	at Indianapolis *	5	4	32	80.0	1	0	14	0-0	132.9
9/28	at Houston	36	17	231	47.2	1	3	84t	0-0	42.7
10 / 5	vs. SAN DIEGO	28	19	336	67.9	2	0	60t	3-23	132.4
10/12	vs. MIAMI	42	24	256	57.4	0	3	31	4-12	45.3
10/26	vs. Tennessee	27	15	158	55.6	1	2	49t	2-5	54.2
11/ 2	at Bałtimore	34	22	208	64.7	1	1	27	4-22	79.0
11/9	vs. INDIANAPOLIS	22	12	179	54.5	1	0	43t	0-0	96.6
11/16	at Tennessee	31	15	151	48.4	0	2	25	1-6	35.8
11/23	at New York Jets	33	17	172	51.5	0	1	22	1-0	54.1
11/30	vs. TAMPA BAY	34	20	224	58.8	2	0	48t	0-0	98.2
12/ 7	vs. HOUSTON	29	18	19 4	62.1	1	0	32t	1-12	93.2
12/14	at New England	40	21	288	52.5	1	2	67	1-6	63.3
12/21	vs. NEW ORLEANS	17	9	131	52.9	1	2	30	1-0	58.3
12/28	at Atlanta	32	19	167	59.4	1	0	16	1-4	83.7
Totals		418	239	2,819	57.2	14	16	84t	19-90	73.0

^{*} Did not start



2004 P	ASSING	ATT	CMP	YDS	PCT	TD	INT	LG	SACK	S RTG
9/12	at Buffalo	36	18	147	50.0	1	2	45	2-5	46.9
9/19	vs. DENVER	16	8	120	50.0	1	Θ	31	1-4	95.8
9/26	at Tennessee	20	14	124	70.0	1	Θ	25	2-7	102.9
10⊬ 3	vs. INDIANAPOŁIS	41	29	318	70.7	1	0	40	1-7	101.5
10/10	at San Diego	54	36	357	66.7	1	2	38	3-8	75.9
10/17	vs. KANSAŠ CITY	36	24	298	66.7	2	Θ	64t	4-21	110.6
10/24	at Indianapolis	30	23	300	76.7	2	1	65	3-14	116.0
10/31	at Houston	40	25	227	62.5	Θ	2	28	1-7	57.0
11 / 14	vs. DETROIT		In	active (k	nee)					
11/21	vs. TENNESSEE		In	active (k	nee)					
11/28	at Minnesota	34	19	235	55.9	1	Θ	43	2-10	87.3
12/5	vs. PITTSBURGH	27	16	268	59.3	1	Θ	56	2-9	105.2
12/12	vs. CHICAGO	45	25	242	55.6	2	1	31t	0-0	76.3
12/19	at Green Bay	20	9	121	45.0	2	Θ	31t	1-6	98.1
12/26	vs. HOUSTON	14	6	35	42.9	0	1	9	2-16	20.5
1/ 2	at Oakland	28	15	149	53.6	0	1	46	1-0	54.0
Totals		441	267	2,941	60.5	15	10	65	25-114	82.2

BYRON LEFTWICH'S GAME-BY-GAME RUSHING

2003 F	RUSHING	NO	YDS	AVG	LG	TD	
9/ 7	at Carolina	Did	not play				
9/14	vs. BUFFAĿ© *	0	Ó	0.0	0	0	
9/21	at Indianapolis *	0	0	0.0	0	0	
9/28	at Houston	2	11	5.5	9	0	
1 9 / 5	vs. SAN DIEGO	2	-1	-0.5	0	0	
10/12	vs. MIAMI	5	24	4.8	11	1	
10/26	vs. TENNESSEE	0	0	0.0	0	0	
11/ 2	at Baltimore	0	0	0.0	0	0	
11∤ 9	vs. INDIANAPOŁIS	3	6	2.0	4 t	1	
11/16	at Tennessee	1	1	1.0	1	0	
11/23	at New York Jets	0	0	0.0	0	0	
11/30	vs. TAMPA BAY	3	3	1.0	6	0	
12/ 7	vs. HOUSTON	1	-2	-2.0	-2	0	
12/14	at New England	3	10	3.3	5	0	
12/21	vs. NEW OŘŁEANS	2	23	11.5	12	0	
12/28	at Atlanta	3	33	11.0	18	0	
Totals		25	108	4.3	18	2	
	RUSHING	NO	YDS	AVG	LG	TD	
9/12	at Buffalo	2	11	5.5	8	0	
9∤19	vs. DENVER	2	8	4.0	10	0	
9/26	at Tennessee	3	5	1.7	3	0	
10⊬ 3	vs. INDIANAPOŁIS	9	0	0.0	9	0	
10/10	at San Diego	3	10	3.3	7	1	
10/17	vs. KANSAŠ CITY	3	25	8.3	17	1	
10/24	at Indianapolis	2 2	3	1.5	3	0	
10/31	at Houston	2	5	2.5	4	0	
11/1 4	vs. DETROIT			active (knee			
11/21	vs. TENNESSEE		In	a ct ive (knee	e)		
11/28	at Minnesota	9	0	0.0	. 0	0	
12£ 5	vs. PITTSBURGH	1	4	4.0	4	0	
12/12	vs. CHICAGO	4	8	2.0	6	0	
12/19	at Green Bay	3	9	3.0	11	0	
12/26	vs. HOUSTON	4	19	4.8	9	0	
_1≯ 2	at Oakland	10	41	4.1	15	0	
Totals		39	148	3.8	17	2	

BYRON LEFTWICH'S SINGLE-GAME CAREER HIGHS

Pass attempts: 54 (10/10/04 at San Diego)
Pass completions: 36 (10/10/04 at San Diego)
Yards passing: 357 (10/10/04 at San Diego)

Touchdowns passing: 2 (six times, last 12/19/04 at Green Bay)

Longest pass completion: 84t (9/28/03 at Houston to Troy Edwards)

HEIGHT: 6-1 WEIGHT: 305

COLLEGE: DELTA STATE

BIRTHDATE: NOVEMBER 22, 1978
BIRTHPLACE: MOULTRIE, GEORGIA

HOW ACQUIRED: 4TH ROUND OF 2004 DRAFT

NFL EXPERIENCE: 1ST YEAR



GAMES PLAYED/STARTED: 2004 (2/0)

NFL TOTALS: 2 games, 0 starts

TRANSACTIONS: Originally drafted in the fourth round (118th overall) of the 2004 draft.

PRO: Strong and extremely quick lineman who competes for the third tackle spot and bring quality depth along the defensive line ... Was on active roster for five games in 2004 after spending first 12 weeks on Jaguars practice squad ... Fourth-round draft choice in 2004 is the sixth-highest defensive tackle ever drafted by Jacksonville ...

2004: Saw action in two games after spending the first 12 weeks of the season on the Jaguars practice squad ... Was activated Dec. 3 and finished the season with one solo tackle in two games ... Played three snaps and collected his first solo tackle Dec. 5 vs. Pittsburgh ... Saw action as a reserve DT in the season finale at Oakland Jan. 2.

COLLEGE: Emerging talent whose long, strange trip through the collegiate ranks concluded with a very happy ending, as he was selected the Gulf South Conference's Defensive Player of the Year as a senior, the first player in school history to earn such honors ... Signed with Florida State coming out of high school but was not academically eligible to enroll ... Performed as an inside linebacker at Jones County College in 1997, shifting to defensive end the following year ... Was out of school for the next three seasons ... Worked in a furniture store in Hattiesburg, Miss. for two years before joining Delta State ... Started 22 games at nose guard, recording 150 tackles (104 solo) with 10.5 sacks, 34 stops for losses, three fumble recoveries, two forced fumbles and a safety ... Earned All-America selection by American Football Coaches Association, All-Gulf South Conference first-team and Conference

CAT FACTS

Led Jones County Junior College to the 1998 National Championship as a sophomore

Defensive Player of the Year as a senior ... Started 11 games at nose tackle, registering 84 tackles (61 solo), 5.5 sacks, 16 tackles for a loss, and eight pressures. Also had two forced fumbles, a fumble recovery and a safety. ... AP Little All-America and All-Conference first team picks as a junior ... Started 11 games with 66 tackles (43 solo), five sacks, 18 stops for losses and four pressures. Added two fumble recoveries. ... Majored in physical education and recreation ... First-team All-America and MVP for Jones County Junior College in Ellisville, Miss. ... Led Bobcats to 1998 National Championship as a sophomore ... In two seasons, recorded 265 tackles, 40 for a loss, 24 sacks, forced 15 fumbles and recovered 10 fumbles.

PERSONAL: Single with daughter Madison Nicole ... Lives in Funston, Ga. ... Attended Monroe (Albany, Ga.) High ... Named all-conference and all-district from 1995-1997 ... Played in the 1997 Georgia-Florida All-Star game ... Full name: Anthony Maddox.

NFL STATISTICS: 1 solo tackle in 2004



HEIGHT: 6-2 WEIGHT:

COLLEGE: HAWAII

JULY 12, 1980 BIRTHPLACE: HONOLULU, HAWAII

3RD ROUND OF 2003 DRAFT **HOW ACQUIRED:**

NFL EXPERIENCE: **3RD YEAR**

BIRTHDATE:



VINCE MANUWAI

GAMES PLAYED/STARTED: 2003 (15/14), 2004 (16/16)

NFL TOTALS: 31 games, 30 starts

TRANSACTIONS: Originally drafted in the third round (72nd overall) of the 2003 draft.

PRO: Strong and talented guard considered one of the steals in the 2003 draft ... As a rookie, started 14 of 15 games played (tied for the eighth-most starts of any rookie in Jaguars history) and started every game last season ... Third-round pick was second guard drafted after Erie Steinbach (second round: Bengals) ... First player drafted by Jaguars out of Hawaii ... Second-highest drafted guard ever by Jaguars (Brad Meester; 60th in 2000) ...

2004: Started every game at left guard ... One of four offensive linemen who started every game, along with RT Maurice Williams, RG Chris Naeole and C Brad Meester ... Helped Fred Taylor rush for 1,224 yards and Jaguars quarterbacks were sacked only 32 times all season ... Started first half of game against Kansas City on Oct. 17 but left after suffering a knee sprain ... Missed two series at Minnesota on Nov. 28 with an ankle sprain ... Made 30th career start in season finale at Oakland on Jan. 2 ...

2003: Only sixth Jaguars rookie to start season opener on offense ... Started 14 of 15 games played ... Allowed only five sacks and had just three penalties called against him ... Part of an offensive line that surrendered only 28 sacks and paved the way for running back Fred Taylor to rush for a franchise-record 1,572 yards ... Started first NFL game at LG Sept. 7 at Carolina ... Became only sixth Jaguars offensive rookie to start on opening day. Rotated in lineup with backup Jamar Nesbit ... On Nov. 9 vs. Indianapolis started at LG and played entire game, as team rushed for second-most yards of the season (179) and did not allow any sacks. Suffered foot injury but continued to play ... Missed game for the first time Nov. 16 at Tennessee ... On Dec. 21 vs. New Orleans, started and played most of game, as Fred Taylor rushed for 194 yards and team rushed for season-high 243 yards.

CAT FACTS

- > Belonged to the Kalihi Kai Canoe Paddling Club in High School
- > One of four Polynesian born players on the Jaguars roster (Chris Naeole, Chad Owens and Chris Fuamatu-Ma'afala)

COLLEGE: Three-year starter who could play any position on the line ... Did not allow a quarterback sack in his last 35 games as a starter ... All-America first-team choice by College Football News as a senior. All-Conference first-team pick. ... Recipient of the Warrior Club Award (team's best player) ... Started all year at right guard. Helped offense average 495.6 yards per game. ... Majored in sociology.

PERSONAL: Single, with daughter Kawaipiilama (4), and sons Kalamaikapo (8), Lototoa (2) and Taimua (1)... Lives in Honolulu, Hawaii ... Attended Farrington High in Honolulu ... Earned three letters in both football and track and two letters in basketball and one in paddling ... All-State pick in football ... First-team All League in the discus ... Full name: Vincent Keoni Manuwai ... Last name pronounced: MAHnew-whv.

120

HEIGHT: 6-1
WEIGHT: 200
COLLEGE: TULANE

BIRTHDATE: MARCH 27, 1981
BIRTHPLACE: ATLANTA, GEORGIA

HOW ACQUIRED: ROOKIE FREE AGENT 2003

NFL EXPERIENCE: 3RD YEAR



GAMES PLAYED/STARTED: 2003 (16/0), 2004 (IR)

NFL TOTALS: 16 games, 0 starts

TRANSACTIONS: Signed as an undrafted rookie free agent on 4/30/03.

PRO: Third-year placekicker with strong leg who missed the entire 2004 season after being placed on injured reserve with a quadriceps injury ... Will compete with second-year pro Josh Scobee for the placekicking job ... One of only four Jaguars to play in all 16 games as an undrafted rookie, joining Washington (2001), Cortez Hankton (2003) and Brian Jones (2004) ... Career recordholder at Tulane, scoring 333 points in four years on 66 of 91 FGAs and 135 of 143 PATS ... Lou Groza Award winner as nation's best kicker as a junior ... Finished rookie season ranked 12th in AFC with 90 points (30 of 30 PATS, 20 of 33 FGAs) ...

2004: Placed on injured reserve on Aug. 10 after injuring quadriceps in training camp ... Missed the entire season ...

2003: Made 20 of 33 field goals (60.6 percent) and 30 of 30 extra points ... Finished season ranked 12th in AFC with 90 points ... Scored most points by a Jaguars play-

CAT FACTS

Seth is a member of the North American Fishing Club and National Wild Turkey Federation

er since 2000 (Mike Hollis, 105) ... Had three touchbacks on 61 kickoffs ... Saw first NFL action Sept. 7 at Carolina ... Scored five points in first NFL game on two PATS and one of two FGAs. Hit on 40yard FG but had 55-yard attempt blocked on final play of game ... On Sept. 14 vs. Buffalo scored five points on two PATs and one of two FGAs ... Hit on FGA of 44 yards but was wide right on 48-yarder ... Scored seven points at Indianapolis Sept. 21, hitting only PAT attempt and two of four FGAs. Connected from 49 and 37 yards, but hit right upright on 46-yarder (after bad snap) and was wide right from 41 yards ... Had best game Oct. 5 vs. San Diego, when he collected a season-high

UNDRAFTED ROOKIES ON OPENING DAY ROSTERS

,	YEAR	PLAYER
-	1995	TE Gordon Łaro
	1996	CB Rashid Gayle
	1997	CB Kevin Devine, DE Jabbar Threats
	1998	None
	1999	FB Stacey Mack
:	2000	None
	2001	RB Elvis Joseph; WR Randal Williams; FB Patrick Washington
:	2002	None
:	2003	PK Seth Marler; WR Cortez Hankton; DT Matt Leonard
:	2004	TE Brian Jones; CB David Richardson



nine points on three PATS and two of two FGAs. Hit FGs from 53 and 27 yards, the former tying team-record long set by Mike Hollis twice ... Registered nine points Dec. 7 vs. Houston. Hit on all three PATs and two of three FGAs. Hit from 35 and 28 yards but was wide right from 41 yards ... Scored eight points in the home finale Dec. 21 vs. New Orleans. Hit on both PATs and two of three FGAs, hitting from 43 and 35 but having 21-yarder blocked.

COLLEGE: All-Conference second-team selection as a senior ... Led team in scoring with 89 points on 20 of 33 field goals and 29 of 33 extra point attempts. Also handled punting duties, averaging 42.9 yards on 72 kicks. ... Ranked second in

nation, as he made 93.7 percent of his field goal attempts (15 of 16) as a junior ... Finished second on team in scoring with 84 points and won the Groza Award ... First-team All-Conference and Football Writers Association All-America ... All-Louisiana second-team choice as a sophomore ... Only freshman to make All-Conference USA second team ... Graduated with a degree in management and marketing.

PERSONAL: Single ... Lives in Lilburn, Ga. ... Attended Parkview High in Lilburn, Ga., where he kicked 10 of 14 field goal attempts as a senior and 29 of 32 extra points ... Full name: Michael Seth Marler.

SETH MARLER'S NFL STATISTICS

REGULAR SEASON										
SCORING	GP/GS	PAT	ATT	FG	FGA	PC'	T LG	PTS		
2003 Jacksonville	16⊁ 0	30	30	20	33	60.0	5 53	90		
2004 Jacksonville		Injur	ed reserve	e (qu	adrice	98)				
NFL totals: 2 years	16/ 0	30	30	20	33	60.	5 53	90		
FG ACCURACY	1-19	20-29	30-39	40	-49	50 +	TOTAL	PCT		
2003 Jacksonville	0×0	10/11	4/8	5	12	1/2	20/33	60.6		
2004 Jacksonville		Injui	red reserv	e (qu	adrice	ອຣ)				
NFL totals: 2 years	0/0	10/11	4/8	5,	/12	1/2	20/33	60.6		

ADDITIONAL STATISTICS: 1 special teams tackle in 2003; 3 touchbacks in 2003

SETH MARLER'S SINGLE-GAME CAREER HIGHS

Points: 9 (10/5/03 vs. San Diego, 12/7/03 vs. Houston)

Extra points: 4 (11/9/03 vs. Indianapolis)

Field goals: 2 (6 times - last 12/21/03 vs. New Orleans) Field goal attempts: 4 (9/21/03 at Indianapolis) Longest field goal: 53 (10/5/03 vs. San Diego)

Saturday; July 30 Jaguars training camp practice begins Saturday; Aug. 14 First preseason game; Dolphins at Jaguars

Tuesday; Aug. 30 Rosters cut to 65 Sunday; Sept. 4 Rosters cut to 53

Sunday; Sept. 11 Regular-season opener; Seahawks at Jaguars

Tuesday, Oct. 18 Trading deadline

Sunday, Jan. 1 Regular season ends, Titans at Jaguars

Sat./Sun. Jan. 7/8 Wild-Card Weekend Sat./Sun. Jan. 14/15 Divisional Playoffs

Sunday; Jan. 22 AFC and NFC Conference Championships

Sunday; Feb. 5 Super Bowl XL in Detroit
Sunday; Feb. 12 AFC-NFC Pro Bowl in Honolulu



HEIGHT: 6-1 WEIGHT: 195

COLLEGE: BETHUNE-COOKMAN
BIRTHDATE: AUGUST 27, 1980
BIRTHPLACE: NASHVILLE, GEORGIA

HOW ACQUIRED: 2ND ROUND OF 2003 DRAFT

NFL EXPERIENCE: 3RD YEAR



27 RASHEAN MATHIS CORNERBACK

GAMES PLAYED/STARTED: 2003 (16/16), 2004 (16/16)

NFL TOTALS: 32 games, 32 starts

TRANSACTIONS: Originally drafted in the second round (39th overall) of the 2003 draft.

PRO: Big, speedy corner who is a future star. Has excellent ball-hawking skills ... Became only the fifth Jaguar to make 16 starts as a rookie, starting six games at free safety and 10 at cornerback ... Followed that with 16 starts last year, tying for the team lead with five interceptions ... Joined OT Brian DeMarco (1995), CB Fernando Bryant (1999), G Brad Meester (2000) and OT Maurice Williams (2001) as Jaguars rookies who started 16 games ... Missed only two snaps all season ... Native of Jacksonville ... Was one of college football's best ever at intercepting the football (14 in 2002, 31 total) ... First player chosen by Jaguars out of Bethune-Cookman ...

2004: Started all 16 games for the second consecutive season ... Shared team lead with five interceptions and 22 passes defensed ... Recorded 71 tackles (54 solo), one forced fumble and returned one punt for eight yards ... Settled into the left cornerback spot after switching from safety in rookie season ... Received defensive game ball for best performance of the season on Sept. 26 at Tennessee, with six solo tackles, one tackle for a loss, one interception, one pass defensed, one forced fumble and a quarterback pressure ... Received second defensive game ball against Detroit on Nov. 14, recording three solo tackles, six passes defensed and one interception ... Had another career-day against Green Bay in Lambeau Field on Dec. 19. Tallied six tackles, five passes defensed and a careerhigh two interceptions off Brett Favre ... Finished season at Oakland on Jan. 2 with six tackles, four passes defensed and an interception off Kerry Collins ...

2003: Started all 16 games with six at free safety and 10 at cornerback ... Second-round draft choice finished season fifth on

CAT FACTS

- > Attended Englewood High in Jacksonville
- One of only five Jaguars to make 16 starts as a rookie, with six at FS and 10 at CB. (Fernando Bryant, Brian DeMarco, Maurice Williams and Brad Meester)

team with 91 tackles (72 solo) ... Added two interceptions and one fumble recovery ... Third-highest-drafted defensive back ever chosen by Jaguars after Donovin Darius (No. 25 in 1999) and Fernando Bryant (No. 26 in 1999) ... Started at FS in first NFL game Sept. 7 at Carolina, seeing action on all 61 plays ... Became only the sixth Jaguars defensive rookie to start on opening day ... Made two solo tackles, one interception (of Jake Delhomme) and one pass defensed ... Had one PR for one yard and one FC ... Started at FS Oct. 12 vs. Miami, but played final third of game at RCB in place of injured Jason Craft ... On Oct 26 vs. Tennessee, made first NFL start at RCB in place of injured Jason Craft and played on all 65 plays. Started final 10 games at RCB ... Nov. 21 at Indianapolis had season-high 10 solo tackles and two passes defensed ... At Tennessee Nov. 16, made one interception (off Steve McNair) ... Started at RCB Dec. 21 vs. New Orleans.



and played on all 64 plays, making eight tackles (five solo), a fumble recovery and three passes defensed.

COLLEGE: Three-time Division I-AA AII-America who intercepted 31 passes in four years ... Played both cornerback and free safety, in addition to excelling as a punt returner and a sprinter on track team ... Three-time All-Conference ... First defensive back to win the Buck Buchanan Award (Division I-AA's top defensive player), after shattering I-AA season records for interceptions and interception return yards as a senior ... Finished career with 200 tackles (144 solo), 41 pass deflections, three fumble recoveries and three forced fumbles ... Started 43 of 45 games played ... 31 interceptions topped I-AA career-record of 28 by Dave Murphy of Holy Cross (1986-89) and 667 interception return yards broke all-time record of 488 yards by William & Mary's Darren Sharper (1993-96) ... Unanimous All-America and All-Mid-Eastern Athletic Conference first-team pick as a senior. MEAC Player of the Year, team MVP and captain. ... Started every game at free safety, setting NCAA season records with 14 interceptions for 455 yards and threeTDs, breaking marks of 12 pass thefts by Dean Cain of Princeton (1987) and 280 yards by Murray State's William Hampton (1995) ... Made 72 tackles (51 solo), with 17 pass deflections, a fumble recovery, a forced fumble and a blocked field goal in 13 games ... Returned 22 punts for 145 yards and two kickoffs for 39 yards ... On offense,

caught three passes for 71 yards and two TDs ... Also returned a fumble recovery for a TD ... Set conference and school record with 188 yards on three interceptions against Florida Atlantic, including 83-yard TD ... Had two interceptions against Morgan State and two more vs. Delaware State, gaining 109 yards, including a 100-yard TD, and blocked a 40-yard FG attempt ... Scored on a 26yard reception against North Carolina A&T and a 55-yard interception vs. Howard ... All-America third-team selection by Football Gazette and All-MEAC first team as a junior ... Played free safety, making 44 tackles (29 solo) ... Made four interceptions for 65 yards and seven pass deflections, and recovered and forced a fumble ... Returned 24 punts for 387 yards and two TDs and returned two kickoffs for 18 yards ... Second-team All-America choice as a sophomore and All-MEAC first-team selection in first season at free safety ... Led Division I-AA with 11 interceptions for 157 yards ... Also returned nine punts for 108 yards ... Set MEAC single-game-record with four interceptions vs. Delaware State ... Against Florida A&M, returned a missed field goal 105 yards for a TD ... Majored in physical education.

PERSONAL: Single ... Lives in Jacksonville ... Attended Englewood High in Jacksonville ... Second-team All-State, first-team All-Conference and All-City selection ... Full name: Rashean Jamil Mathis.

RASHEAN MATHIS' NFL STATISTICS

TACKLES	GP/GS	TKL	SOLO	ASST	ST	SACKS	FF	FR
2003 Jacksonville	16/16	91	72	19	3	0.0	0	1
2004 Jacksonville	16/16	71	54	17	1	0.0	1	0
NFL totals: 2 years	32/32	162	126	36	4	0.0	1	1
INTERCEPTIONS	GP/GS	NO	YDS	AVG	LG	TD		
2003 Jacksonville	16/16	2	0	0.0	0	0		
2004 Jacksonville	16/16	5#	42	8.4	21	0		
NFL totals: 2 years	32/32	7	42	6.0	21	0		
PUNT RETURNS	GP/GS	NO	FC	YDS	AVG	LG	TD	
2003 Jacksonville	16/16	2	3	7	3.5	6	0	
2004 Jacksonville	16/16	1	0	8	8.0	8	0	
NFL totals: 2 years	32/32	3	3	15	5.0	8	0	

ADDITIONAL STATISTICS: 1 kickoff return for 7 yards in 2003



WEIGHT: 261

COLLEGE: FLORIDA

BIRTHDATE: AUGUST 8, 1981
BIRTHPLACE: MIAMI, FLORIDA

6-6

HOW ACQUIRED: 7TH ROUND OF 2004 DRAFT

NFL EXPERIENCE: 2ND YEAR

HEIGHT:



GAMES PLAYED/STARTED: 2003 (16/7)

NFL TOTALS: 16 games, 7 starts

TRANSACTIONS: Originally drafted in the seventh round (249th overall) of the 2004 draft.

PRO:Tall, quick and physical defensive end who has outstanding speed off the edge ... Was pushed into duty in 2004 after four defensive ends were lost to season-ending injuries ... Started seven games and finished the season with 25 tackles and 3.5 sacks ... Drafted in the seventh round (249th overall) ... Considered one of the steals of the 2004 draft ...

2004: Played in all 16 games starting seven contests ... Collected 25 tackles (18 solo), and 3.5 sacks on the season ... Drafted in the seventh round with the 249th selection overall ... Made first NFL start Sept. 26 at Tennessee and collected two assisted tackles (one for loss) ... Registered three tackles, one pass defensed, and one quarterback pressure Oct. 3 vs. Indianapolis ... Notched his first career sack Oct. 10 at San Diego ... Had his best outing of the season Nov. 28 at Minnesota when he tallied three tackles, one sack, one forced fumble, and three passes defensed ... Totaled three solo tackles, one sack, and one forced fumble at Green Bay Dec. 19 ... Grabbed two solo tackles (one for loss), and six quarterback pressures in the season-finale at Oakland Jan. 2.

COLLEGE: Appeared in 36 games, starting 15 times including 13 games in the final two years ... Recorded 107 tackles with 14.5 sacks, 20.5 stops for losses, 31 quarterback pressures, two pass deflections, a

forced fumble and a fumble recovery ... All-Southeastern Conference second-team

CAT FACT

> Bobby started seven games as a rookie in 2004 after five Jaguars defensive ends went on injured reserve

selection as a senior. Named the team's Most Outstanding Defensive Lineman. ... Played in 12 games as a senior, starting eight at weakside defensive end ... Bothered in fall drills with turf toe, eventually sitting out the Georgia contest ... Finished with 50 tackles (34 solo) and led the team with 9.5 sacks and 11.5 stops for losses. Deflected two passes and caused a fumble. ... All-SEC second-team pick by The Sporting News as a junior ... Played in every game, starting in five ... Recorded 45 tackles with 2.5 sacks, and 6.5 stops for losses. Had 14 quarterback pressures and blocked a kick. ... Recipient of UF's Most Improved Freshman Award ... Majored in recreation program delivery.

PERSONAL: Married (Alexandria) with son, Bobby III ... Lives in Miami, Fla. ... Attended Homestead (Miami, Fla.) High ... Named to PrepStar's All-America Team as a senior ... Had 32 tackles with seven quarterback sacks ... Full name: Bobby L. McCray.

BOBBY McCRAY'S NFL STATISTICS

REGULAR SEASON

TACKLES GP/GS TKL SOLO **ASST SACKS** FF FR ST 2004 Jacksonville 16/7 25 18 0 3.5 2 0



COLLEGE: NORTHERN IOWA
BIRTHDATE: MARCH 23, 1977
BIRTHPLACE: IOWA FALLS, IOWA

HOW ACQUIRED: 2ND ROUND OF 2000 DRAFT

NFL EXPERIENCE: 6TH YEAR



GAMES PLAYED/STARTED: 2000 (16/16), 2001 (16/16), 2002 (16/16), 2003 (16/16), 2004 (16/16)

NFL TOTALS: 80 games, 80 starts

TRANSACTIONS: Originally drafted in the second round (60th overall) of the 2000 draft.

PRO: Tough, durable sixth-year player who successfully made the transition from guard to center in 2003 after three years as starter at left guard ... Returned to his collegiate position, though he had never played center in an NFL game, and anchored one of the best offensive lines in the NFL in 2003 ... Has started 80 straight games at left guard and center, never missing a game during his career ... String of 80 consecutive games is the most in Jaguars history, and is the only Jaguars player to start the first 80 regular-season games after being drafted ... Converted to guard by the Jaguars after playing center all four years in college ... Second-round draft choice in 2000 has the potential to be a Pro Bowler ... Was the eighth rookie in franchise history to start the season opener and the third rookie to start all 16 games ... First center chosen in the 2000 draft, selected with the 60th pick in the draft ... Tied with Michael Cheever (1996) as highest-drafted centers ever by the team ...

2004: Started all 16 games for fifth consecutive season and extended his team record of 80 consecutive starts ... Anchored offensive line that gave up only 32 sacks all year and paved the way for the Jaguars to rush for 1,850 yards ... Did not miss one play the entire season at center ... Was one of four offensive linemen to start all 16 contests ... Helped the offense rush for 239 yards against Detroit

on Nov. 14 ... Part of an offensive line that did not allow a sack against Chicago on Dec. 12 ... Helped the offense rush for 197 yards at Green Bay on Dec. 19 in Lambeau Field ... Started his 80th consecutive game in season finale at Oakland on Jan. 2 ...

2003: Started all 16 games for fourth consecutive season and missed only 14 snaps all year, breaking Kevin Hardy's

CAT FACTS

- Parad has started all 80 games of his career, the longest streak in franchise history
- Started 32 games at center last two seasons after starting the first 48 games of his career at guard

team record of 58 consecutive starts ... Allowed only half a sack and had just two penalties called against him ... Anchored offensive line that gave up only 28 sacks all year and paved the way for FredTaylor to rush for a franchise-record 1,572 yards ... Started at center in the season opener Sept. 7 at Carolina, marking first NFL start at that position after 48 starts at LG ... Served as offense team captain Oct. 12 vs. Miami ... Started at center Nov. 9 vs. Indianapolis, as team rushed for 179 yards, and did not allow any sacks ... Served as offense team captain ... Started at center Nov. 30 vs. Tampa Bay and played entire game in 60th NFL con-



test, as Fred Taylor rushed for 118 yards and team did not allow a sack ... Was mic'd by ESPN for entire game on "Sunday Night Football" ... Started in home season finale vs. New Orleans on Dec. 21 when the Jaguars rushed for a season-high 243 yards including Fred Taylor's 194 yards, which ranked as the most yards ever at ALLTEL Stadium ... In season-finale at Atlanta on Dec. 28, blocked for Taylor's 121 yards rushing, marking his sixth 100-yard game in the final eight games of 2003 ... Offensive line allowed only six sacks in the final eight games ...

2002: One of six players on offense to start every game, doing so for third straight season ... Team's left guard helped tutor rookie Mike Pearson at left tackle ... Did not miss an offensive snap all season, one of only two Jaguars players to do so ... Helped Jaguars rush for 2,089 yards for the season, including 1,314 by Fred Taylor ...

2001: Started all 16 games for the second straight season at left guard ... Was one of seven players on offense and 10 on team to start every game ... Became the first Jaguars player to start his first 32 games after being drafted ... One of four Jaguars offensive linemen to start every game, joining Zach Wiegert, Maurice Williams and Jeff Smith ... Played all but three snaps all season ... Missed three plays on Nov. 4 at Tennessee with a finger injury, marking his first missed plays since college ... Received an offensive game ball along with rest of offensive line on Dec. 23 at Minnesota as team rushed for 214 yards, tied for third most in team history ...

2000: Started all 16 games at left guard as a rookie ... Named to All-Rookie teams by Pro Football Writers, Pro Football Weekly and Football News ... Ranked fifth-best rookie offensive lineman in the NFL by Pro Football Weekly ... Allowed only 6.5 sacks all season, three of them in his fourth NFL game on Sept. 25 at Indianapolis to Ellis Johnson, then improved greatly as season went on ... Played every snap of every game, the only player on the team to do so ... One of three Jaguars offensive linemen to start every game in 2000, joining Tony Boselli and Brenden Stai ... Became thenonly third Jaguars rookie to start all 16 games, joining Brian DeMarco (1995) and Fernando Bryant (1999) ... In Sept. 3 season opener at Cleveland, started at left guard in his first NFL game and became only the seventh rookie to start a Jaguars opening game (joining Brian DeMarco, James Stewart, Pete Mitchell, Kevin Hardy, Donovin Darius and Fernando Bryant)...

On Nov. 19 at Pittsburgh, received an offense game ball along with Fred Taylor, Kyle Brady and the rest of the offensive line following Taylor's record 234-yard rushing performance.

COLLEGE: Named to Division I-AA Associated Press and Coaches All-America team ... Four-year starter at center and three-time Gateway Conference first-team honoree for Division I-AA power ... Named to the 1999 GTE Academic All-America team ... Played in the East-West Shrine game ... All-Gateway Conference and Academic All-Gateway first-team pick at center as a senior in 1999 ... All-America second-team choice by Football Gazette in 1998, earning third-team honors from Associated Press ... Member of the All-America Farm Team, GTE District VII Academic Team selection and member of the Academic Director's Association Academic All-Star team, as well as unanimous All-Gateway and Academic All-Gateway Conference first-team pick ... Started every game, earning team's Best Blocker Award ... All-Gateway Conference and Academic All-Gateway first-team selection in 1997, when he started every game ... All-Gateway Conference secondteam pick and a member of conference's Newcomer Team as a redshirt freshman in 1996, when he moved into the starting lineup ... Redshirted as a freshman in 1995 ... Graduated with a degree in business management and a 3.76 G.P.A.

PERSONAL: Married (Jamie) with daughters Lily (3) and Emma ... Lives in Jacksonville ... Two-time All-District selection as a linebacker, adding All-State firstteam honors as a lineman in his senior year at Aplington-Parkersburg (lowa) High ... Helped lead team to state title as a junior ... Lettered in football, basketball, baseball and track ... Graduated with a 3.8 grade point average ... Participates in numerous charity golf events during the offseason ... Actively supports numerous team community programs, including Jaguars Foundation's on-going reading initiative (Playbooks) and the Honor Rows program, in which local at-risk youth earn seats to Jaguars games after achieving academic and/or behavioral goals ... Actively supports team community initiatives ... Participates in charity golf tournaments ... Participated in HabiJax build ... Supports the Children's Miracle Network ... Full name: Bradley Ryan Meester.

HEIGHT: WEIGHT: 293

COLLEGE: WASHINGTON STATE BIRTHDATE: AUGUST 29, 1977

BIRTHPLACE: VANCOUVER, BRITISH COLUMBIA

HOW ACQUIRED 7TH ROUND OF 2000 DRAFT

NFL EXPERIENCE: **6TH YEAR**



2 ROB MEIER DEFENSIVE TACKLE

GAMES PLAYED/STARTED: 2000 (16/0), 2001 (16/0), 2002 (16/7), 2003 (16/0), 2004 (11/8)

NFL TOTALS: 75 games, 15 starts

TRANSACTIONS: Originally drafted in the seventh round (241st overall) of the 2000 draft.

PRO: Sixth-year versatile defensive lineman who adds depth along the defensive line ... Moved inside to defensive tackle in 2003 ... Last season started eight games at defensive end before being placed on injured reserve with a broken leg ... Ended streak of 75 consecutive games played since being drafted in 2000 ... In 2002, started seven games at right defensive end after injury to Tony Brackens ... Seventh-round draft choice in 2000 NFL draft ...

2004: Played in first 11 games before being placed on injured reserve with fractured left fibula ... Ended streak of 75 consecutive games played since being drafted in 2000 ... Started a career-high eight games at defensive end, making 33 tackles (21 solo), a half sack, three tackles for a loss and nine quarterback pressures ... In first start of the season at Tennessee on Sept. 26, recorded five tackles and split a sack of Steve McNair with John Henderson ... Against Kansas City on Oct. 17 registered five tackles and four quarterback pressures ... Had seasonhigh six tackles vs. Tennessee on Nov. 21 ... Started and played in 75th consecutive game at Minnesota on Nov. 28 before leaving with a fractured left fibula in the second half ...

2003: Played in all 16 games for fourth straight season, making 30 tackles (25 solo), 1.5 sacks, one forced fumble and one fumble recovery at both defensive tackle and defensive end ... In the home

opener Sept. 14 vs. Buffalo, played in DT rotation, making one solo tackle and a pass defensed and played on special teams in 50th NFL game ... Played in rotation at DT and DE Nov. 2 at Baltimore on 28 of 53 plays, making four solo tackles, including one TFL ... On Nov. 16 at Tennessee, played as reserve DT on 15 plays, making two tackles, including a shared sack with Hugh Douglas (of Steve

CAT FACT

Nob was the number one overall pick in the 2000 CFL draft by hometown British Columbia Lions

McNair) ... Had most productive game of the season Dec, 7 vs. Houston. Played as reserve DT on 22 plays, making three solo tackles, including a sack (of Dave Ragone), one forced fumble, one TFL and one QB pressure ...

2002: Played in all 16 games for third straight season, making seven starts at right defensive end after injury to Tony Brackens ... Had most productive season of his career, with 32 tackles (20 solo), two sacks, two tackles for loss, eight QB pressures and one forced fumble ... Saw limited action as reserve early in season ... Got first NFL full sack on Sept. 15 at Kansas City (of Trent Green) ... Made second sack Oct. 13 at Tennessee (of Steve McNair), forcing a fumble ... Made first NFL start a week later at Baltimore, mak-



ing three tackles ... Started next six games ... Made a safety Nov. 24 at Dallas, tackling a Cowboys player (G Ross Tucker) who fell on a fumble in the end zone ... Moved back to reserve DE for final five games of season but still played in rotation ... Had seasonhigh six tackles on Dec. 1 vs. Pittsburgh ...

2001: Played in all 16 games for second straight season ... Played as backup left defensive end behind Renaldo Wynn ... Made 21 tackles (12 solo), as well as three QB pressures and 1 tackle for loss ... Tied for third on team with 16 tackles on special teams ... As blocking back on kickoff returns, returned two kickoffs for 14 yards ... Had season-high four defensive tackles in Sept. 9 season opener vs. Pittsburgh ... Made three special teams tackles in two games: Nov. 18 at Pittsburgh and Dec. 23 at Minnesota ... Returned a short kickoff for eight yards at Pittsburgh, and a week later another one for six yards at Baltimore ...

2000: Played in all 16 games in his first season, one of only five rookies to do so at that time ... Made 17 tackles (six solo) on defense, adding half a sack and four tackles for loss, as well as seven special teams tackles ... Played primarily on special teams early in the season, seeing action on only eight defensive plays in the first six games ... Saw first extended action on defense in Oct. 16 Monday night game at Tennessee, playing 21 of 59 plays and making three tackles (one for loss) ... A week later vs. Washington (10/22) had most extensive playing time following ejection of Tony Brackens, seeing action on 37 of 54 plays and making two tackles (one for loss) on defense and one on special teams ... With injuries sidelining Renaldo Wynn and Joel Smeenge on Oct. 29 at Dallas, played half of game in defensive end rotation, making two solo tackles (one for loss). Received a defensive game ball along with five other defensive linemen as team ended five-game losing streak ...

Played in DE rotation Dec. 3 vs. Cleveland, making season-high four tackles (two solo) and sharing a sack with Brant Boyer (of Spergon Wynn). Added one special teams tackle ... Drafted in the seventh round, the 241st pick overall.

COLLEGE: Started 25 games (including the last 23) in four seasons, never missing a game ... Played both defensive end and defensive tackle, making 133 career tackles ... Played in the Blue-Gray All-Star game following his senior season ... Started all 12 games as a senior in 1999, when he was All-Pac 10 Conference honorable mention ... Finished with career-high 65 tackles (35 solo), including team-high 12 for losses, adding two sacks and recovering one fumble ... Started all 11 games in 1998 and finished sixth with 51 tackles (43 solo) and tied for second with eight tackles for losses. Added two sacks and blocked a kick. ... Returned a fumble 52 yards for a touchdown in season-opening win over Illinois, and had another fumble recovery ... Played in all 12 games in 1997, starting twice and making 16 tackles and one sack ... Played in all 11 games in 1996, mainly on special teams, with two tackles ... Redshirted as a freshman in 1995 ... Graduated with a degree in business.

PERSONAL: Lives Sinale ... Jacksonville ... Played defensive end and tight end at Sentinel High in West Vancouver, British Columbia, Canada ... Also played basketball and rugby ... Offensive Most Valuable Player and team captain as a senior in football and captain of basketball team ... All-Provincial League selection as a senior, making 58 tackles ... Also played club hockey ... Attends numerous team-related fundraisers ... Represented Jaguars during Super Bowl XXXVIII in San Diego for annual Taste of the NFL hunger-relief fundraiser ... Full name: Robert Jack Daniel Meier.

ROB MEIER'S NFL STATISTICS

REGULAR SEASON								
TACKLES	GP/GS	TKL	SOLO	ASST	ST	SACKS	FF	FR
2000 Jacksonville	16⊁ 9	17	11	6	7	0.5	0	0
2001 Jacksonville	16⊁ 9	21	12	9	16	0.0	0	0
2002 Jacksonville	16∤ ₹	32	20	12	0	2.0	1	0
2003 Jacksonville	16⊁ 9	30	25	5	0	1.5	1	1
2004 Jacksonville	11/8	33	21	12	0	0.5	0	0
NFL totals: 5 years	75/15	133	89	44	23	4.5	2	1

ADDITIONAL STATISTICS: 2 kickoff returns for 14 yards (8 long) in 2001; 1 safety in 2002



COLLEGE: COLORADO

BIRTHDATE: DECEMBER 25, 1974
BIRTHPLACE: KAILUA, HAWAII

HOW ACQUIRED: UFA 2002 (NEW ORLEANS)

NFL EXPERIENCE: 9TH YEAR



GAMES PLAYED/STARTED: 1997 (4/0), 1998 (16/16), 1999 (15/15), 2000 (16/16, 2/2), 2001 (16/16), 2002 (16/16), 2003 (16/16), 2004 (16/16)

NFL TOTALS: 115 games, 111 starts

JAGUARS TOTALS: 48 games, 48 starts

POSTSEASON TOTALS: 2 games, 2 starts

TRANSACTIONS: Originally drafted by New Orleans in the first round (10th overall) of the 1997 draft ... Signed as an unrestricted free agent on 4/8/02.

PRO: Tough, physical ninth-year guard who has started every game but one over the last seven seasons, and has current streak of 88 consecutive starts ... Started all 16 games in 2004 for fifth straight year (sixth time in career) ... Team's only offensive player not to miss any snaps in 2003 (played on all 1,091 offensive plays) ... Former first-round draft choice in 1997 (10th overall selection), played five seasons for Saints before joining Jaguars in 2002 and manning the right guard position all season ... Durable player, having started 111 games, missing only game in week nine of 1999 season ... Played every offensive snap in first season with Jaguars ... Excellent trap-blocker who also possesses speed and power ... The native of Hawaii is an agile player who made five tackles following turnovers and has also recovered a fumble ... First guard to be drafted in top 10 since 1983 (when Chris Hinton went No. 4 to Denver, and Bruce Matthews went No. 9 to Houston) ... One of four current Jaguars who were born in Hawaii ...

2004: Started all 16 games for fifth consecutive season and sixth time in seven seasons ... Helped anchor offensive line that gave up only 32 sacks all year and paved the way for the Jaguars to rush for 1,850 yards ... Only missed five plays the entire season at right guard ... Started his 100th game in season-opener at

Buffalo on Sept. 12 ... Helped the offense rush for 239 yards against Detroit on Nov. 14 ... One of five offensive linemen that did not allow a sack against Chicago on Dec. 12 ... Helped the offense rush for 197 yards at Green Bay on Dec. 19 in Lambeau Field ... Ended season at Oakland on Jan. 2, starting 48th consecutive game for the Jaguars and 88th consecutive overall ...

CAT FACT

Chris used to round up and brand cattle at Kualoa Ranch in Hawaii, where movies such as "Jurassic Park," "Pearl Harbor" and "Mighty Joe Young" have been filmed, as well as TV shows "Magnum P.I." and "Fantasy Island"

2003: Started all 16 contests for fourth straight year (fifth time in career) ... Only offensive player not to miss any snaps (played on all 1,091 offensive plays) ... Part of offensive line that gave up only 28 sacks all year and helped pave the way for Fred Taylor to rush for a franchise record 1,572 yards .. Teamed with rookie guard Vince Manuwai to give the Jaguars the only pair of Hawaiian born guards in the NFL ... Started his 80th NFL game Sept. 7 at Carolina ... On Nov. 9th vs. Indianapolis, started at RG, as team



rushed for 179 yards and did not allow any sacks ... Marked 25th game as a Jaguar ... Started at RG Nov. 30 vs Tampa Bay, as Fred Taylor rushed for 118 yards and team did not allow a sack ... On Dec. 7 vs. Houston, started at RG, as Fred Taylor rushed for 163 yards ... Started in home season-finale vs. New Orleans on Dec. 21 when the Jaguars rushed for a seasonhigh 243 yards including Fred Taylor's 194 yards, which ranked as the most yards ever at ALLTEL Stadium ... Made 95th NFL start in the season finale Dec. 28 at Atlanta, and blocked for Taylor's 121 yards rushing, marking his sixth 100-yard game in the final eight games of 2003 ... Offensive line allowed only six sacks in the final eight games ...

2002: One of six players on offense to start every game in first season with Jaguars ... Did so for third straight year and fourth time overall ... Manned right guard position ... One of only two offensive players that did not miss an offensive snap the entire season ... Helped Jaguars rush for 223 yards (third most in team history) on Sept. 29 vs. N.Y. Jets ... Signed by Jaguars as unrestricted free agent on April 5 from the New Orleans Saints ...

2001: Started all 16 games at right guard for second straight season ... Made one fumble recovery Oct. 7 vs. Minnesota ... Made one tackle after an interception on Dec. 23 at Tampa Bay ...

2000: Started all 16 regular-season games at right guard ... Made one tackle after a turnover (Nov. 26 at St. Louis) ... Also started both postseason games, Dec. 30 vs. St. Louis (first playoff victory in franchise history) and Jan. 6 at Minnesota ...

1999: Started and played in 15 games, all at right guard ... Inactive for Nov. 7 game vs. Tampa Bay because of a knee injury ... Posted a tackle following turnovers in Games 14 and 15 ...

1998: One of only two Saints players to start all 16 games on offense (joining TE Cameron Cleeland), and just one of five players on the Saints team to start every game ... Took over at right guard in second NFL season ... Made one tackle on a turnover (Nov. 22 at San Francisco) and also recovered a fumble (Dec. 20 at Arizona) ...

1997: Played in only four games as a rookie after being hampered by knee and ankle injuries ... Suffered a knee injury during training camp that sidelined him until after start of regular season ... Inactive for Aug.

31 season opener vs. St. Louis ... Played as a reserve at right guard vs. San Diego (9/7), at San Francisco (9/14), at Detroit (9/21) and at N.Y. Giants (9/28) ... Sustained an ankle injury in Giants game and was inactive next two games ... Finally placed on injured reserve on Oct. 17 ... Chosen in the first round of the draft. the 10th overall selection ... Marked the earliest the Saints had drafted a guard since 1972 (Royce Smith, No. 8 overall) and marked only the fourth time in Saints' history that a guard was selected in the first round (joining John Shinners in 1969, Smith in 1972, and Schumacher in 1975).

COLLEGE: Three-year starter at right guard, allowing only one sack ... As a senior in 1996, named All-America first-team by Associated Press, American Football Coaches Association, Walter Camp and Football News, adding second-team honors from The Sporting News ... All-Big 12 Conference first-team pick ... Started all 11 games at right guard, allowing no sacks and only one QB pressure ... Recorded 58 knockdowns and 16 touchdown-resulting blocks ... Recipient of the John Mack Award, given to team's Most Outstanding Offensive Player ... Unanimous All-Big Eight Conference first-team pick as a junior after starting every game at right guard ... Did not give up a sack and allowed only two pressures for a team ranked sixth in the nation, averaging 486.6 yards per game in total offense and eighth in passing offense ... Graduated with a degree in sociology and 3.0 G.P.A.

PERSONAL: Married (Tara) with daughter Azure Ke'alohilani (9/10/95) and son Christian Kaiwikani (5/6/98) ... Lives in Jacksonville ... Attended Kahuku High in Kaaawa, Hawaii ... All-America first-team selection by Prep Football Report, adding second-team accolades from Blue Chip Report and honorable mention from USA Today as a senior ... All-Far West pick by Super Prep Magazine ... Two-way tackle, making 56 tackles with five sacks, eight passes deflected, four forced fumbles and three fumble recoveries as a senior ... Earned two letters in football and one in wrestling ... Twice named to the school's honor roll ... Graduated with a 3.0 G.P.A. ... Actively supports numerous team community programs ... Participates in local charity golf tournaments and supports charitable efforts of his teammates ... Last name pronounced: nay-OH-lee ... Full name: Christopher Kealoha Naeole.

HEIGHT: WEIGHT:

COLLEGE: PRINCETON

BIRTHDATE: JANUARY 26, 1980

BIRTHPLACE: MARLTON, NEW JERSEY

HOW ACQUIRED: VETERAN FREE AGENT 2004

NFL EXPERIENCE: 4TH YEAR



62 DENNIS NORMAN

GAMES PLAYED/STARTED: 2001 (0/0), 2002 (0/0), 2003 (1/0, 1/0), 2004 (0/0)

NFL TOTALS: 1 game, 0 starts

POSTSEASON TOTALS: 1 game, 0 starts

TRANSACTIONS: Originally drafted by Seattle in the seventh round (222nd overall) of the 2001 draft ... Waived by Seattle on 10/15/04 ... Signed as a veteran free agent on 12/7/04.

PRO:Young and athletic tackle with loads of potential ... Fourth-year center who was signed by the Jaguars on Dec. 7, 2004 ... Spent three seasons in Seattle ... Inactive for first four games of 2004 season before being waived on Oct. 16 ...

2004: Signed by Jacksonville on Dec. 7 after being waived by Seattle on Oct. 15 ... Did not see any action for either team in 2004 ... Was inactive for first four games with Seattle and inactive for final four for Jacksonville ...

2003: Made his NFL debut on the field-goal unit at Green Bay on Oct. 5 and also played on the unit in the Wild Card Game at Green Bay (1/4/04) ... Was declared inactive the other 15 games of the regular season

2002: Dressed, but did not play, vs. St. Louis on Dec. 22 and at San Diego on Dec. 29 ... Declared inactive the other 14 games of the season ...

2001: Declared inactive for all 16 games ... Originally selected by Seattle as the second of three seventh-round draft picks, 22nd in the round (222nd overall) in the 2001 NFL draft.

COLLEGE: A three-year letterwinner that was named first-team All-lvy League his final three seasons ... Started 26 of 29 career games played after missing his

freshman year due to a broken left leg ... One of four players to be named All-lvy League three times (Derek Graham, Damani Leech, Matt Evans) ... Only tackle

CAT FACT

Dennis is the first Jaguars player from Princeton and was originally the highest Princeton player ever drafted in the NFL

and the sixth player overall ever drafted from Princeton ... First Princeton player chosen since Judd Garrett by Philadelphia in 1990 ... Second-highest choice ever from Princeton (center Jon Schultheis was chosen in the seventh-round, 182nd overall, by Philadelphia) ... Won the Heptagonal championship in discus (168-8) as a sophomore ... Majored in computer science engineering.

PERSONAL: Single ... Lives in Brunswick, Ga. ... A three-time letterwinner in track, two-time letterwinner in basketball and football at Cherokee (N.J.) High ... Won Group IV discus championship senior year and was named All-South Jersey in track ... Member of the National Honor Society and a National Merit Scholar ... Full name: Dennis M. Norman.

HEIGHT: 6-7 WEIGHT: 302

COLLEGE: FLORIDA

BIRTHDATE: AUGUST 22, 1980
BIRTHPLACE: TAMPA, FLORIDA

HOW ACQUIRED: 2ND ROUND OF 2002 DRAFT

NFL EXPERIENCE: 4TH YEAR

72 MIKE PEARSON OFFENSIVE TACKLE

GAMES PLAYED/STARTED: 2002 (16/11), 2003 (16/16), 2004 (4/4)

NFL TOTALS: 36 games, 31 starts

TRANSACTIONS: Originally drafted in the second round (40th overall) of the 2002 draft.

PRO: Talented fourth-year offensive tackle who started 31 games in three seasons and played in 36 consecutive games before suffering a knee injury last year ... Will compete with 2005 second round draft choice Khalif Barnes for starting job at left tackle ... Second-round draft choice who took over at left tackle after departure of perennial All-ProTony Boselli (was nicknamed "Baby Boselli" in college after his idol) ... Was drafted to take over at left tackle and did so in sixth game of 2002 and followed up starting all 16 games in 2003 ... Jaguars' highest-drafted offensive tackle other than Boselli along with Brian DeMarco (1995) ...

2004: Played and started in four games before injuring his left knee against Indianapolis on Oct. 3 ... Had streak of 31 consecutive starts and 36 consecutive games played before being placed on injured reserve on Oct. 5 ... Underwent reconstructive surgery ...

2003: Played and started in all 16 games ... Member of an offensive line that allowed the fewest sacks in team history with 28, and blocked for Fred Taylor, who rushed for a career-high and team-record 1,572 yards ... Helped tutor rookie Vince Manuwai who started 14 games at left guard ...

2002: Played in all 16 games, starting final 11 games of the season ... Played on extra point and field goal units in first five games ... Took over at left tackle in Game 6 after injury to Maurice Williams caused a shuffle at both offensive tackle positions. Made first NFL start Oct. 20 at Baltimore,

playing entire game, going up against Ravens' Michael McCrary and Peter Boulware, as Fred Taylor rushed for 151 yards ... Played every offensive snap in all 11 starts ... On Nov. 10 vs. Washington (coached by his college coach, Steve Spurrier), held Bruce Smith to one solo

CAT FACTS

- Member of an offensive line in 2003 that allowed only 28 sacks, the fewest in team history
- Instead of a golf tournament, Mike hosted a charity skeet shooting event in 2004

tackle and no sacks ... Declared for NFL draft as a junior and selected in the second round, the 40th choice overall and fifth offensive tackle drafted after Mike Williams, Bryant McKinnie, Levi Jones and Marc Columbo.

COLLEGE: Three-year letterman (left school a year early) ... Received school's offensive leadership award in 2001 ... Two-time Southeastern Conference All-Academic selection ... Played in 33 games with 31 starts ... Played in three bowl games: 2001 Orange, 2000 Sugar, 1999 Citrus ... All-America first-team choice as a junior in 2001 by the National Sports Bureau, Football Writers Association and The Sporting News ... Consensus All-SEC first-team pick and SEC Academic Honor



Roll member ... Started every game at left tackle ... As a sophomore, All-SEC first-team pick by conference's coaches, adding second-team honors from The Sporting News and Associated Press ... Recipient of school's James W. Kynes Ironman Award ... SEC Academic Honor Roll selection ... Started every game at left tackle after being injured during summer break (missed virtually all of August drills after suffering a fractured skull in a motor vehicle incident on July 25) ... First-team freshman All-America selection by The Sporting News in 1999, when he was named school's outstanding freshman and SEC Academic Honor Roll selection ... Played in 10 of 12 games, with eight starts, becoming a starter in the sixth game ... Did not see any game action as a true freshman in 1998 and was redshirted (worked with the scout team at offensive tackle) ... Graduated in 2001 with a degree in business adminis-

PERSONAL: Married (Melissa) ... Lives in Seffner, Fla. ... One of nation's top prep offensive linemen in 1997 at Armwood High in Seffner, Fla. ... First-team USA

tration.

Today All-America selection and named to Parade All-America team ... Ranked among top 10 players in nation and the top offensive lineman by The Sporting News ... Named to Super Prep All-America Team, which also ranked him among the top two offensive linemen in the country and among the top 25 players overall ... Named to PrepStar's All-America Dream Team and to Florida's Super Seniors Team ... First-team (5A) All-State selection ... Superior student posted 4.26 weighted G.P.A. in a honors course program ... Member of National Honor Society, Latin Honor Society and president of the Fellowship of Christian Athletes ... Appeared in a PSA for a local clothing donation organization Actively supports numerous team community programs ... Visits Wolfson Children's Hospital and participates in local charity golf tournaments ... Active locally with Fellowship of Christian Athletes ... Hosted a charity skeet shooting event ... Full name: Michael Wayne Pearson.

	GAMES STA	RTED E	Y JAGU	JARS ROOKIES	
NO.	PLAYER	YEAR	NO.	PLAYER	YEAR
16	OT Brian DeMareo	1995	7	LB T.J. Slaughter	2000
16	©B Fernando Bryant	1999	7	DE Bobby McCray	2004
16	© Brad Meester	2000	6	FB Patrick Washington	2001
16	QT Maurice Williams	2001	5	S Travis Davis	1995
16	CB/S Rashean Mathis	2003	5	TE Pete Mitchell	1995
15	LB Kevin Hardy	1996	5	DT Seth Payne	1997
15	WR Reggie Williams	2004	3	TE Damon Jones	1997
14	S Donovin Darius	1998	3	©B Kiwaukee Thomas	2000
14	G Vince Manuwai	2003	3	RB Elvis Joseph	2001
13	DT John Henderson	2002	3	LB Akin Ayodele	2002
13	QB Byron Leftwich	2003	3	WR Ernest Wilford	2004
13	LB Daryl Smith	2004	3	RB Greg Jones	2004
12	⊙T Tony Boselli	1995	2	© Michael Cheever	1996
12	RB Fred Taylor	1998	2	LB Eric Westmoreland	2001
11	S Marlon McCree	2001	2	QB Jonathan Quinn	1998
11	O∓ Mike Pearson	2002	2	WR R. Jay Soward	2000
9	LB Bryan Sehwartz	1995	1	DE Tony Brackens	1996
8	RB James Stewart	1995	1	RB Tavian Banks	1998
8	DT Renałdo Wynn	1997	1	QB David Garrard	2002
7	CB Aaron Beasley	1996	1	TE George Wrighster	2003



WEIGHT: 195
COLLEGE: NORTHERN ARIZONA

BIRTHDATE: NOVEMBER 27, 1978
BIRTHPLACE: PHOENIX, ARIZONA

HOW ACQUIRED: FIRST-YEAR FREE AGENT 2003

NFL EXPERIENCE: 1ST YEAR



GAMES PLAYED/STARTED: 2001 (ps), 2002 (2/0), 2003 (4/0), 2004 (4/0) **NFL TOTALS:** 10 games, 0 starts

TRANSACTIONS: Signed to practice squad on 10/30/03 ... Waived by Baltimore on 9/8/93 ... Signed to Baltimore practice squad on 11/19/02 ... Waived by Oakland on 9/2/02 ... Originally drafted by Oakland in the fifth round (158th overall) of 2001 draft.

PRO: Re-signed by Jacksonville on Jan. 25 after playing in four games last season ... Was waived on Oct. 13, 2004 ... Activated to the 53-man roster on Nov. 27, 2003 after being signed to the Jaguars practice squad on Oct. 30 ... Waived in final cuts with Baltimore after splitting time during the 2002 season on the practice squad and the active roster of the Ravens and the Raiders ... Played for the Frankfurt Galaxy in NFL Europe in 2005. Ranked second on the team with 60 tackles after starting all 10 games. ... Spent the 2002 offseason with the Amsterdam Admirals of the NFL Europe League ... Originally a fifth round draft choice of the Raiders in the 2001 NFL draft ...

2004: Played in first four games of the season and was inactive for the fifth game at San Diego ... Recorded one special teams tackle ...

2003: Signed by the Jaguars on Oct. 30 and activated to the 53-man roster on Nov. 27 ... Played in final four games of the season ... Recorded nine special teams tackles ... Had a team-high four tackles at New England ...

2002: Was inactive for Games 12-14 and played in final two games for Baltimore ... Posted two special teams tackles ... Inactive for Divisional playoff game ... Was waived after training camp with Oakland on Sept. 2 and was signed by Baltimore on Nov. 19 to the practice squad ...

2001: Spent the season on the Raiders practice squad after being a fifth round draft choice of the Raiders and the 158th overall selection in the 2001 NFL draft.

CAT FACT

Originally a fifth round draft pick of the Oakland Raiders, who also spent time with Baltimore

COLLEGE: Played in every game in college career at both linebacker and safety ... Finished with 271 tackles and was a two-time All-Conference first-team honoree ... Led the team with 75 tackles (34 solo) as a senior ... Tied for team lead in forced fumbles with two and third in tackles for a loss with 10 ... Voted team's Most Valuable Player and was chosen as the Defensive Player of the Year ... As a junior totaled 106 tackles (55 solo), 4.5 sacks, four passes defensed, forced and recovered a fumble and blocked a kick ... As a sophomore tallied 73 tackles with 2.5 sacks and five passes defensed ... Majored in hotel and restaurant management.

PERSONAL: Single ... Lives in Phoenix, Ariz. ... Was a four-year letterman at South Mountain High in Phoenix ... A two-time defensive Player of the Year and two-time All-State honoree ... Named to the Super All-State Dream Team ... Worked with the South Phoenix Youth Center while in high school ... Full name: Raymond Perryman.

NFL STATISTICS: Special teams tackles: 9 in 2003; 1 in 2004

HEIGHT: 6-1 WEIGHT: 235

COLLEGE: FLORIDA BIRTHDATE: **JUNE 17, 1976**

BIRTHPLACE: GAINESVILLE, FLORIDA

UFA 2003 (INDIANAPOLIS) HOW ACQUIRED:

NFL EXPERIENCE: **7TH YEAR**



MIKE PETERSON LINEBACKER

GAMES PLAYED/STARTED: 1999 (16/13, 1/1), 2000 (16/16, 1/1), 2001 (9/9), 2002 (16/16, 1/1), 2003 (16/16), 2004 (16/16)

NFL TOTALS: 89 games, 86 starts

JAGUARS TOTALS: 32 games, 32 starts POSTSEASON TOTALS: 3 games, 3 starts

TRANSACTIONS: Originally drafted by Indianapolis in the second round (36th overall) of the 1999 draft ... Signed as an unrestricted free agent on 3/13/03.

PRO: Dynamic player who has blossomed into one of AFC's top young linebackers ... Led the Jaguars in tackles for last two seasons ... Signed with Jaguars as unrestricted free agent on March 13, 2003, starting at middle linebacker for the first time in career ... Spent four seasons as weakside linebacker with Indianapolis Colts before moving to middle linebacker with the Jaguars ... Has proven to be very durable, having started 86 of 89 games in his career ... Started all 16 games in 2000, 2002, 2003 and 2004 ... Has missed only seven games in six seasons ... Led the Jaguars in tackles in 2004 and 2003 and led the Indianapolis Colts in tackles in 2000 and 2002 ... Averages 146 tackles per year during his career ... Big-play performer who has 10 career interceptions and five fumble recoveries ... In six years, has made 873 career tackles and 10.5 sacks ... Second-round draft choice has 36 career games with 10 or more tackles ...

2004: Started all 16 games for the Jaguars at middle linebacker for the second consecutive season ... Led the team with a career-high 178 tackles (102 solo) and five sacks. The five sacks marked only the second time in Jaguars history that a linebacker had five or more sacks. joining Kevin Hardy, and the 178 tackles ranked fourth in team history ... Started all 16 games for the fourth time in career

... Totaled 10 or more tackles 10 times ... Named defensive captain by teammates ... Began season with a 15-tackle performance at Buffalo on Sept. 12 ... Recorded 14 tackles and a sack of Steve McNair at Tennessee on Sept. 26 ... Received defensive game ball in efforts

CAT FACT

Mike's brother Adrian played running back at Georgia Southern and was drafted by Chicago Bears in 2002, and his cousin Freddie Solomon played wide receiver for Philadelphia Eagles from 1995 to '99

against Kansas City on Oct. 17 with 15 tackles, one sack of Trent Green, one forced fumble and a pass defensed. ... Broke Jaguars record for most consecutive games leading the team in tackles (nine) against Detroit on Nov. 14 with 12 tackles and one sack of Joey Harrington. The previous record was eight straight games by Hardy Nickerson ... Had season-high of 18 tackles against Houston on Dec. 26 along with a sack of David Carr ...

2003: Started all 16 games for the Jaguars at middle linebacker after signing as an unrestricted free agent from Indianapolis ... Led team with 167 tackles (87 solo) and three interceptions ... Had five total takeaways (three interceptions

136



and two fumbles) which ranked third-most in team history ... Started all 16 games for the third time in career ... Finished with a team-high 18 tackles and a sack (first as a Jaguar) at New England ... Had back-to-back games with an interception at the New York Jets and at home against Tampa Bay ... Totaled 10 or more tackles nine times ...

2002: Started all 16 games at outside linebacker ... Made team-leading 173 tackles (99 solo) ... Added three interceptions (returned for 96 yards, with a long of 53) and seven passes defensed ... Also played special teams, making 16 tackles ... Led team in tackles in nine games and had at least 10 tackles in nine games ... In two games against Jaguars, made 24 tackles (12 in each game) ... Got fifth career interception on Oct. 13 against Baltimore. Also led team with 10 tackles ... Grabbed second interception in two games on Oct. 21 at Pittsburgh, returning it 31 yards ... Made third interception of the season and returned it 53 yards to set up a touchdown on Nov. 24 at Denver. Also led team with 10 tackles ... On Dec. 8 at Tennessee, registered a season- and career-high 18 tackles ... Started in Wild-Card Playoff on Jan. 4 at N.Y. Jets, making eight tackles ...

2001: Started first eight games of the season before suffering a knee injury in eighth game ... Despite limited playing time, finished fifth on team in tackles with 85 (51 solo), adding 1.5 sacks, one fumble recovery, two interceptions, four passes defensed and four OB pressures ... Had three games with 10 or more tackles ... Led team in tackles in four games ... Recorded team-high 16 tackles and a half-sack on Sept. 23 vs. Buffalo ... On Oct. 25 at Kansas City, totaled team-high 12 tackles, one QB pressure and one interception (13 yards) ... Had nine tackles, one sack, one OB pressure, two passes defensed and one fumble

recovery Nov. 4 at Buffalo ... Suffered knee injury on Nov. 11 vs. Miami ... Led team in tackles before the injury ... Was not placed on injured reserve, but listed as inactive seven of the next eight games, starting only on Dec. 30 at St. Louis ...

2000: Started all 16 games at right linebacker ... Led team with then-career-high 160 tackles (95 solo) ... Added six QB pressures, two interceptions, three passes defensed and three special teams tackles ... Recorded double-digit tackles in eight games ... Recorded first career interception in Sept. 25 Monday night game vs. Jaguars (off Mark Brunell), along with six tackles ... Tallied then-career-high 16 tackles on Oct. 1 at Buffalo, and 15 more tackles on Oct. 22 vs. New England ... Recorded 14 tackles and two QB pressures Nov. 19 at Green Bay, and then 13 tackles and two special teams tackles a week later vs. Miami ... Recorded fourth consecutive double-digit tackle outing with 15 tackles Dec. 3 at N.Y. Jets ... Made one interception and seven tackles Dec. 24 vs. Minnesota ... Started Wild-Card Playoff on Dec. 30 at Miami, making 14 tackles and deflecting two passes ...

1999: Named to All-Rookie teams chosen by Pro Football Writers of America/Pro Football Weekly, Football News and Football Digest ... Played in all 16 games, starting the final 13 contests (played only on special teams in first three games) ... Ranked second on team with 110 tackles (68 solo) ... Tied for fourth on team with three sacks ... Added seven QB pressures, one pass defensed, one fumble recovery and 15 special teams tackles ... Earned first career start at right linebacker on Oct. 10 vs. Miami, making 11 tackles ... A week later at N.Y. Jets, posted 10 tackles, two QB pressures and two special teams tackles ... Made first career sack Oct. 24 vs. Cincinnati, adding seven tackles ... Had

JAGUARS LEADING SINGLE-SEASON TACKLERS

Linebacker Mike Peterson signed with Jacksonville in 2003 as an unrestricted free agent from Indianapolis and proved right away the difference he can make on a defense. He has led the Jaguars in tackling the last two seasons with 178 and 167 tackles; which rank fourth and fifth in Jaguars history.

TACKLES	<u>PLAYER</u>	TACKLES	<u>PLAYER</u>
230	LB Hardy Nickerson (2001)	165	ŁB Eddie Robinson (1996)
188	ŁB Wałi Rainer (2002)	165	LB Bryan Schwartz (1997)
186	LB Kevin Hardy (1998)	161	LB Bryan Schwartz (1995)
178	LB Mike Peterson (2004)	161	LB Eddie Robinson (1997)
167	LB Mike Peterson (2003)	153	ŁB Kevin Hardy (1999)



season-high 14 tackles on Nov. 7 vs. Kansas City ... Made team-high 10 tackles and one sack on Nov. 28 vs. N.Y. Jets ... Recorded 10 tackles, one first NFL fumble recovery and one pass defensed on Dec. 5 at Miami ... Made six tackles, one sack and three QB pressures on Dec. 12 vs. New England ... In Jan. 16 Divisional Playoff game vs. Tennessee, started at right linebacker and made 10 tackles ... Drafted in the second round, the 36th choice overall (and fifth linebacker select-Chris after Claiborne, Katzenmoyer, Al Wilson and Barry Gardner) on a pick obtained in a trade with St. Louis for Marshall Faulk.

COLLEGE: Started 24 of 42 games ... Helped school to four consecutive bowl

2002 Indianapolis

NFL totals: 6 years

games, including 1999 Orange Bowl ... Career totals include 249 tackles (141 solo), three forced fumbles, 13 tackles for losses and 8.5 sacks ... Named to Associated Press All-SEC first-team as a senior in 1998 ... Majored in sociology.

PERSONAL: Single Lives Gainesville, Fla. ... Attended Santa Fe (Fla.) High, where he was a two-time All-State selection and member of Blue Chip Illustrated All-Southeast regional team as a defensive back ... Brother Adrian running back at Georgia Southern, where he received the Walter Payton Award in 1999 ... Adrian was drafted by Chicago Bears in 2002 ... Cousin Freddie Solomon played wide receiver for Philadelphia Eagles (1995-99) ... Full name: Porter Michael Peterson.

MIKE PETERSON'S NFL STATISTICS REGIII AR SEASON

REGULAR SEASON											
TACKLES	GP/GS	TKL	SOLO	ASST	ST	SACKS	FF	FR			
1999 Indianapolis	16/13	110	68	42	14	3.0	0	1			
2000 Indianapolis	16/16	160	95	65	3	0.0	0	0			
2001 Indianapolis	9/9	85	51	34	0	1.5	0	1			
2002 Indianapolis	16/16	173	99	74	0	0.0	0	0			
2003 Jacksonville	16/16	167	87	80	0	1.0	2	2			
2004 Jacksonville	16/16	178	102	76	0	5.0	1	1			
NFL totals: 6 years	89/86	873	502	371	17	10.5	3	5			
INTERCEPTIONS	GP/GS	NO	YDS	AVG	LG	TD					
1999 Indianapolis	16/13	0	0	0.0	0	0					
2000 Indianapolis	16/16	2	8	4.0	5	0					
2001 Indianapolis	9/9	2	18	9.0	13	0					
2002 Indianapolis	16/16	3	96	32.0	53	0					
2003 Jacksonville	16/16	3	8	2.7	7	0					
2004 Jacksonville	16/16	0	0	0.0	0	0					
NFL totals: 6 years	89/86	10	130	13.0	53	0			•		
POSTSEASON											
TACKLES	GP/GS	TKL	SOLO	ASST	ST	SACKS	FF	FR			
1999 Indianapolis	1/ 1	10	4	6	1	0	0	0			
2001 Indianapolis	1/ 1	14	5	9	0	0	0	0			

RUSHING TOUCHDOWNS ALLOWED FROM 2003-04

16

Since Jack Del Rio arrived in Jacksonville in 2003; the Jaguars are tied for fourth in the NFL in rushing touchdowns allowed.

RK	TEAM	RUSHING TDs ALLOWED (2003-04)
1.	Tampa Bay Buccaneers	14
2.	Baltimore Ravens	15
3.	Buffalo Bills	17
4.	Jacksonville Jaguars	19
	Houston Texans	19
	New England Patriots	19

COLLEGE: CINCINNATI

BIRTHDATE: SEPTEMBER 13, 1976
BIRTHPLACE: INDIANAPOLIS, INDIANA

HOW ACQUIRED: VETERAN FREE AGENT 2004

NFL EXPERIENCE: 8TH YEAR



90 DERRICK RANSOM DEFENSIVE TACKLE

GAMES PLAYED/STARTED: 1998 (7/0), 1999 (10/0), 2000 (10/0), 2001 (16/16), 2002 (13/10), 2003 (5/0), 2004 (10/0)

NFL TOTALS: 71 games, 26 starts

JAGUARS TOTALS: 10 games, 0 starts

TRANSACTIONS: Originally drafted by Kansas City in the sixth round (181st overall) in the 1998 draft ... Waived by Kansas City on 8/31/03 ... Signed by Arizona on 9/16/03 ... Signed as a veteran free agent on 6/15/04.

PRO: Eighth-year defensive tackle who spent time with Kansas City and Arizona before signing with the Jaguars in 2004 ... Provides quality and experienced depth to the defensive line ... Has played in 71 games and started 26, recording 142 career tackles, 4.5 sacks and one forced fumble ...

2004: Played in 10 games for Jaguars after signing as a free agent on June 15 ... Recorded 16 tackles with a half sack ...

2003: Played in five games for Arizona ... Recorded four tackles before missing 11 games with injury ...

2002: Saw duty in 13 games with 10 starts at nose tackle in fifth and final year in Kansas City ... Was inactive for three games with a left foot sprain ... Had 42 tackles, three tackles for loss, one forced fumble, a pass defensed and blocked a FG ...

2001: Started 16 games at nose tackle ... Collected a career-high 76 tackles (36 solo) to rank second on the squad among the defensive linemen ... Added seven tackles for loss, a career-high three sacks, nine QB pressures and a fumble recovery ...

2000: Played in 10 games with one tackle and first career sack of Drew Bledsoe ...

CAT FACT

Derrick would like to pursue a career in finance following his football days

1999: Played in seven games, recording one tackle on defense.

COLLEGE: Played in 44 games with 39 starts, finishing with 161 tackles, 15.0 sacks, two fumble recoveries, five forced fumbles and 26 tackles for loss ... Recipient of the John Pease Award, presented to the club's top defensive lineman, for the second straight year ... Graduated with a degree in finance.

PERSONAL: Married (Karen) with daughter, Kailah (7), and twins Drew (3) and Maia (3) ... Lives in Jacksonville, Fla. ... An All-Conference and All-County pick at Lawrence Central High in Indianapolis ... Had 22 catches for 455 yards and three touchdowns at tight end as a senior ... Full name: Derrick Wayne Ransom, Jr.

DERRICK RANSOM'S NFL STATISTICS


REGULAR SEASON									
TACKLES	GP/GS	TKL	SOLO	ASST	ST	SACKS	FF	FR	
1998 Kansas City	7∤ 0	1	1	0	0	0.0	0	Θ	
1999 Kansas City	10⊬0	1	1	0	0	1.0	0	0	
2000 Kansas City	10 ∕ 0	2	2	0	Θ	0.0	0	0	
2001 Kansas City	16/16	76	36	40	0	3.0	1	Θ	
2002 Kansas City	13/10	42	20	22	0	0.0	0	1	
2003 Arizona	5⊁ 0	4	3	1	0	0.0	0	0	
2004 Jacksonville	10 ∕ 0	16	9	7	0	0.5	0	0	
NFL totals: 7 years	71/26	142	72	70	0	4.5			

HEIGHT: 6-0 WEIGHT: 202

COLLEGE: **CAL POLY-SLO BIRTHDATE**: **SEPTEMBER 9, 1981**

BIRTHPLACE: LOS ANGELES, CALIFORNIA **ROOKIE FREE AGENT 2004 HOW ACQUIRED:**

NFL EXPERIENCE: 2ND YEAR



DAVID RICHARDSON CORNERBACK

GAMES PLAYED/STARTED: 2004 (2/0)

NFL TOTALS: 2 games, 0 starts

TRANSACTIONS: Signed as an undrafted rookie free agent on 4/26/04.

PRO: Big, strong cover corner who is looking to contribute and add quality depth to the secondary and special teams ... Was one of two undrafted rookies to make the 2004 Opening Day roster (TE Brian Jones) ...

2004: Played in two games primarily on special teams ... Dressed for Green Bay game Dec. 19, but did not play ... One of 13 undrafted rookies to make Opening Day roster in team history ... Played special teams in first NFL game Dec. 26 vs. Houston ... Saw action on special teams in the season-finale at Oakland Jan. 2.

COLLEGE: Playmaking cornerback who notched 10 interceptions at Cal Poly including two returned for scores ... Earned AFCA All-America honors ... As a senior started all 11 games ... Led the team with five INTs and two TD returns ... Added 50 tackles, seven passes defensed and a sack ... As a junior started all 11 games, tallying 57 tackles with three for a loss and three interceptions ...

Recorded 46 tackles, two sacks and two interceptions as a sophomore, starting all 11 games ... Received medical red-

CAT FACT

> David became the first Jaguars player in 2004 that attended Cal Poly-SLO. Offensive coordinator Carl Smith also graduated there

shirt after freshman season ... Played as a true freshman with 14 tackles ... Graduated with a degree in recreational administration.

PERSONAL: Single ... Lives in Los Angeles, Calif. ... Attended St. Bernard High in Playa del Rey, Calif. ... Earned All-Conference honors ... Two-time All-conference ... As a senior had nine INTs and 530 yards receiving with seven TDs ... Full name: David Richardson.

STRONG FINISHERS

In 2004; the Jaguars finished with a record of 8-3 in games decided by 7 points or less; including 5-2 in games decided by 3 points or less. Their 8 wins in 7-point games in 2004 eclipsed the previous record in 1996 when they were 7-5 in such games. The franchise is 43-45 all-time in games decided by a touchdown or less; including 12-9 the last two seasons under Jack Del Rio. In 3-point games; the Jaguars! 5-2 mark last season was the best mark in team history; topping the previous best of 4-2 in 1996. The Jaguars are 21-22 all-time in games decided by 3 points or less; including 6-4 the last two seasons under Del Rio:

FINAL MARGIN	1995	1996	1997	1998	1999	2000	2001	2002	2003	2004	TOTAL
7 points or less	3-5	7-5	4-4	5-2	4-1	2-5	3-6	3-8	4-6	8-3	43-45
3 points or less	2-2	4-2	2-0	1-2	3-1	1-3	9-3	2-5	1-2	5-2	21-22

BIRTHDATE: **OCTOBER 10, 1979**

BIRTHPLACE: WINDSOR, ONTARIO, CANADA **HOW ACQUIRED: ROOKIE FREE AGENT 2003**

NFL EXPERIENCE: **3RD YEAR**



BRETT ROMBERG CENTER

GAMES PLAYED/STARTED: 2003 (0/0), 2004 (1/0)

NFL TOTALS: 1 game, 0 starts

TRANSACTIONS: Signed as an undrafted free agent on 4/29/03.

PRO: Young interior lineman who provides depth for the Jaguars ... Spent the entire 2004 season on the active roster, and saw action in one game ... Former undrafted rookie who spent the first 10 weeks of the 2003 season on the practice squad before being activated to the 53man roster on Nov. 12 ... Three-year starter and consensus All-America at Miami (Fla.) ... One of three foreign born players with the Jaguars, along with Reggie Williams and Rob Meier ...

2004: Spent the entire season on the Jaguars active roster ... Dressed for six games and saw action at Tennessee on Sept. 26 ... Inactive for 10 games ...

2003: Signed by the Jaguars on Apr. 29 as an undrafted rookie free agent out of Miami (Fla.) ... Dressed for the game at Tennessee after being activated from the practice squad on Nov. 12 ... Spent first 10 weeks on practice squad.

COLLEGE: Three-year starter at both guard and center ... Consensus All-America and All-Big East Conference selection as a senior ... Winner of the Dave Rimington Award, given to nation's premier center ... Started every game and did not allow any QB sacks in 810 plays ...

named CBSsportsline.com All-America first-team choice as a junior ...

CAT FACT

Brett is one of three foreign born players with the Jaguars along with Reggie Williams and Rob Meier

One of five finalists for the Rimington Award ... All-Big East Conference firstteam pick by The Sporting News as a sophomore ... Vital contributor in an offensive line that allowed only three QB sacks in 340 passing plays ... Redshirted as a freshman in 1999 ... Graduated with a degree in business administration.

PERSONAL: Married (Emily) ... Lives in Miami, Fla. ... Helped deliver holiday turkeys to local soup kitchens and homeless shelters as part of Jaquars Holiday Food Distribution ... Makes school visits ... Actively supports team community initiatives ... Participates in charity golf tournaments ... Actively supports the charitable efforts of his teammates ... Full name: Brett Christopher Romberg.

JAGUARS IN THE AIR

The Jaguars will travel approximately 17,900 miles to their 2005 road games (including preseason).

Arizona Dawas	2;050 1:000	Cleveland Houston	900 870	Tennessee	491
Dawas	1,000	เลอบระเอก	379	Tampa Bay	225
New York Jets	950	Pittsburgh	835		
St. Łouis	905	Indianapolis	694		

VETERANS

BIRTHPLACE: CHICAGO, ILLINOIS

HOW ACQUIRED: VETERAN FREE AGENT 2004

NFL EXPERIENCE: 8TH YEAR



76 EPHRAIM SALAAM OFFENSIVE TACKLE

GAMES PLAYED/STARTED: 1998 (16/16, 3/3), 1999 (16/16), 2000 (14/10), 2001 (14/13), 2002 (16/16), 2003 (14/14), 2004 (15/12)

NFL TOTALS: 105 games, 97 starts

JAGUARS TOTALS: 15 games, 12 starts

POSTSEASON TOTALS: 3 games, 3 starts

TRANSACTIONS: Originally drafted by Atlanta in seventh round (199th overall) in 1998 draft ... Signed as an unrestricted free agent by Denver on 4/16/02 ... Waived by Denver on 3/2/04 ... Signed as a veteran free agent on 3/26/04.

PRO: Veteran offensive tackle that started 12 games on the left side in 2004 after Mike Pearson injured his knee in Week 4 ... Signed with the Jaguars on Mar. 26 after spending two seasons in Denver ... Blocked for Clinton Portis, who rushed for over 1,500 yards both seasons ... Made an instant impact in the lineup, starting all 16 games in 2002 ... Joined the Broncos in 2002 after signing as an unrestricted free agent from Atlanta, where he spent his first four NFL seasons ... A four-year starter at right tackle for the Falcons, starting 71 of the 76 regular season games, and made a successful transition to left tackle with the Broncos ... One of only four players in NFL history to start 19 games in his rookie season (1998), combining the regular season and playoffs ... Was Atlanta's seventh-round draft choice in 1998 (199th overall) out of San Diego State ...

2004: Started at left tackle in 12 games after Mike Pearson went down with a knee injury in Week 4 against Indianapolis ... Played in 15 games, missing only one game. Has now missed only seven games in seven seasons ... Helped the offense rush for 239 yards against Detroit on Nov. 14 ... Started and played in his 100th career game at Minnesota on Nov. 28 ... One of five offensive linemen that did not allow a sack against Chicago on

Dec. 12 ... Helped the offense rush for 197 yards at Green Bay on Dec. 19 in Lambeau Field ...

CAT FACTS

- > Ephraim has served as movie critic for the Falcons and Broncos as well as for the NFL on the NFL Network
- He competed in the Cayman Island Challenge on the NFL Network in 2004 and 2005

2003: Started at left tackle in 14 games, helping the Broncos rush for a franchise-record 2,629 yards, while tying for the fourth-fewest sacks allowed in team history ... Inactive for two games, after leaving the game at Minnesota (10/19) in the fourth quarter because of cartilage damage in his right knee ... Underwent arthroscopic surgery Oct. 21 to repair torn cartilage and missed two weeks ... Returned to the starting lineup vs. San Diego

2002: Started all 16 games, 15 at left tackle and one at right tackle at Baltimore (9/30) ... Underwent arthroscopic surgery on his right ankle Jan. 8, 2003 ...

2001: Played in 14 games and started 13 at right tackle, missing the Falcons' opener at San Francisco (9/9) and the

VETERANS

SAL

14:



finale at St. Louis (1/6/02) because of an ankle sprain ... Played on special teams only at Indianapolis (12/16), because of an ankle sprain suffered the week before vs. New Orleans (12/9) ...

2000: Started 10 of the 14 games played at right tackle ...

1999: Started all 16 games at right tackle for the second consecutive season to begin career ... Injured ankle and missed much of the fourth quarter at St. Louis (10/17), but returned to the starting lineup a week later at Pittsburgh (10/25) ...

1998: Earned the starting right tackle position coming out of training camp as a rookie and started all 16 regular season games and three postseason games, including Super Bowl XXXIII vs. Denver (1/31/99) ... Helped open holes for NFC rushing champion Jamal Anderson (1,846 yds.), who posted 12 100-yd. games on the season ... Became the first Falcons rookie to start all 16 games since 1993 (LG Lincoln Kennedy) and just the fourth player in NFL history to start all 19 games (regular and postseason) in a rookie season.

COLLEGE: Three-year starter as both a right and left tackle at San Diego State,

playing in 31 career games ... As a freshman lined up at defensive end, but was moved to the offensive line as a starter in 1995 ... Teammate and roommate of New Orleans Saints tackle Kyle Turley at SDSU, and also averaged 4.4 ppg for the Aztecs' basketball team ... Powerful inside moves to the hoop earned him the nickname "Shaq of the WAC." ... Skipped two grades in elementary school and he enrolled at SDSU as a 16-year old freshman ... Majored in child development.

PERSONAL: Single Lives Sacramento, Calif. ... Two-time All-League and second-team All-Metro choice during three-year career as a two-way lineman at Florin High School in Sacramento, Calif ... Also a standout on the basketball team and earned two Bronze Panther academic awards ... Brother played on the defensive line for legendary coach Eddie Robinson at Grambling and his father was a basketball player at South Carolina ... He and his mother, Dr. Malikah Salaam, head up the EMS Foundation, which helps underprivileged children further their education ... Full name: Ephraim Mateen Salaam ... First name is pronounced "EE-frum."

	BIGGEST WINS AND WORST LOSSES							
BIGGEST WINS								
POINTS	DATE	OPPONENT	SCORE					
55	Jan. 15; 2000 *	vs. Miami	62-7					
48	Dec. 3; 2000	vs. Cleveland	48-0					
38	Sept. 12; 1999	vs. San Francisco	41-3					
34	Dec. 10; 2000	vs. Arizona	44-10					
31	Oct. 31; 1999	at Cincinnati	41-10					
30	Dec. 23; 2001	at Minnesota	33-3					
27	Sept. 7; 1997	vs. N.Y. Giants	40-13					
27	Dec. 7; 2003	vs. Houston	27-0					
	ВІ	GGEST LOSSES						
		ODDONENT	SCORE					
POINTS	DATE	OPPONENT	COOTIL					
POINTS 44	DATE Dec. 17; 1995	at Detroit	44-0					
44	Dec. 17; 1995	at Detroit	44-0					
44 40	Dec. 17; 1995 Dec. 20; 1998	at Detroit at Minnesota	44-0 50-10					
44 40 29	Dec. 17; 1995 Dec. 20; 1998 Sept. 25; 2000	at Detroit at Minnesota at Indianapolis	44-0 50-10 43-14					
44 40 29 27	Dec. 17; 1995 Dec. 20; 1998 Sept. 25; 2000 Dec. 26; 1999	at Detroit at Minnesota at Indianapolis at Tennessee	44-0 50-10 43-14 41-14					
44 40 29 27 25	Dec. 17; 1995 Dec. 20; 1998 Sept. 25; 2000 Dec. 26; 1999 Nov. 17; 1996	at Detroit at Minnesota at Indianapolis at Tennessee at Pittsburgh	44-0 50-10 43-14 41-14 28-3					
44 40 29 27 25 25	Dec. 17; 1995 Dec. 20; 1998 Sept. 25; 2000 Dec. 26; 1999 Nov. 17; 1996 Dec. 27; 1997 *	at Detroit at Minnesota at Indianapolis at Tennessee at Pittsburgh at Denver	44-0 50-10 43-14 41-14 28-3 42-17					

HEIGHT: 6-1 WEIGHT: 190

COLLEGE: **LOUISIAN**A TECH **BIRTHDATE**: **JUNE 23, 1982** BIRTHPLACE: LONGVIEW, TEXAS

HOW ACQUIRED: 5TH ROUND OF 2004 DRAFT

NFL EXPERIENCE: 2ND YEAR



O JOSH SCOBEE PLACEKICKER

GAMES PLAYED/STARTED: 2004 (16/0) NFL TOTALS: 16 games, 0 starts

TRANSACTIONS: Originally drafted in the fifth round (137th overall) in the 2004 draft.

PRO: One of the team's most pleasant surprises in 2004 ... Possesses powerful kicking leg ... Totaled 11 touchbacks on 58 kickoffs in 2004, the most in team history ... Connected on 77.4 percent of his kicks (24 of 31) last season ... Finished the season ranked 13th in the AFC in percentage and second among rookie kickers ... Won a preseason battle with Jeff Chandler for the job after Seth Marler was injured ... Led the team in scoring with 93 points ... Was the second placekicker taken in the 2004 draft after Nate Kaeding in the third round ...

2004: Led the team in scoring with 93 points after connecting on 24 of 31 field goals and 21 of 21 extra points ... Finished the season ranked 13th in the AFC in field goal percentage and tied for third in touchbacks ... Registered 11 touchbacks on 58 kickoffs ... Scored seven points on two of two field goals and notched 1 touchback in the season opening win Sept. 12 at Buffalo ... Collected a season-high 13 points on four of four field goals and one extra point including the game-winning 53yard field goal with 38 seconds remaining in the game Oct. 24 at Indianapolis ... Was named AFC Special Teams Player of the Week ... Registered 10 points on three of three field goals, and one extra point Nov. 28 at Minnesota ... Placed four of five kickoffs in endzone for touchbacks ... Scored seven points on two of two field goal attempts in the season finale at Oakland Jan. 2.

COLLEGE: One of the premier placekickers in the country, who not only excelled on field goals from long distances, but

CAT FACTS

- After his NFL playing career is over, Josh plans on beginning his second career as a professional bowler on the Professional Bowlers tour
- Josh holds the Louisiana Tech school record for most made field goals with 66 surpassing Matt Stover's previous record of 64

also on kickoffs ... Won the kicking job as a true freshman ... Went on to set school career records, connecting on 66 of 92 field goals and 145 of 153 extra point attempts for 343 points, breaking the previous marks of 64 field goals by Matt Stover (1986-89), 129 PATs and 279 points by Marty Kent (1994-97) ... Only Jason Elam of Hawaii (79, 1989-92) kicked more field goals in Western Athletic Conference history ... 343 points rank fourth in WAC annals, topped only by Elam (395), Marshall Faulk of San Diego State (376, 1991-93) and Derek Mahoney of Fresno State (351, 1990-93) ... First-team All-WAC choice as a senior ... Led the conference and ranked seventh in the nation by making an average of 1.75 field goals per game ... Led the team with 94 points on 21 of 31 field goals and also made all 31 extra points ... Second-team All-WAC selection as a



junior ... Ranked second in the WAC with an average of 1.33 field goals per game ... Second on the team in scoring with 78 points, connecting on 16 of 21 field goals and 30 of 35 extra points ... Only 36 of 67 kickoffs were returned ... As a sophomore AII-WAC earned second-team Semifinalist for the Lou Groza Award, given to the nation's top kicker ... Earned All-America honorable mention from College Football News ... Connected on 19 of 23 field goals and 45 of 46 extra points for a career-high 102 points ... 45 PATs topped the school season-record of 42 by Trent Wierick in 1998 ... Took over placekicking and kickoff chores as a true freshman ... 11 of 59 kickoffs resulted in touchbacks ... Also scored 69 points on 10 of 17 field goals and 39 of 41 extra points ... Majored in sociology.

PERSONAL: Single ... Lives in Longview, Texas ... Attended Longview (Texas) High ... Handled punting and placekicking chores, earning first-team All-District honors as a kicker and second-team All-East Texas accolades as a punter ... Converted 23 of 23 extra points and six of nine field goals as a senior ... Full name: Joshua Taylor Scobee.

JOSH SCOBEE'S NFL STATISTICS

REGULAR SEASON								
SCORING	GP/GS	PAT	ATT	FG	FGA	PC1	r LG	PTS
2004 Jacksonville	16∤ 0	21	21	24	31	77.4	53	93
FG ACCURACY	1-19	20-29	30-39	40	-49	50 +	TOTAL	PCT
2004 Jacksonville	0 / 0	10/10	8∤11	5	*7	1/3	24/31	77.4

ADDITIONAL STATISTICS: 3 special teams tackles in 2004; 11 touchbacks on 58 kickoffs in 2004

JOSH SCOBEE'S SINGLE-GAME CAREER HIGHS

Points: 13 (10/24/04 at Indianapolis) Extra points: 4 (12/19/04 at Green Bay) Field goals: 4 (10/24/04 at Indianapolis) Field goal attempts: 5 (12/5/04 vs. Pittsburgh) Longest field goal: 53 (10/24/04 at Indianapolis)

JAGUARS ALL-TIME SCORING

Płacekicker Josh Scobee scored 93 points in his rookie season; ranking seventh in Jaguars history in totał points. His 93 points also ranked second-most by a rookie. Here is a list of the Jaguars all-time leading scorers:

POINTS	PLAYER
764	PK Mike Hollis (1995-2001); 175 FG; 239 PAT
382	WR Jimmy Smith (1995-2004); 63 TD; 2 2-PT
334	RB Fred Taylor (1998-2004); 55 TD; 2 2-PT
228	RB James Stewart (1995-99); 38 TD
190	WR Keenan McCarde# (1996-2001); 30 TD; 5 2-PT
120	RB Stacey Mack (1999-2002); 20 TD
93	PK Josh Scobee (2004); 24 FG; 21 PAT
90	QB Mark Brune# (1995-2003); 14 TD; 3 2-PT
90	PK Seth Marler (2003); 20 FG; 30 PAT
76	TE Kyle Brady (1999-2004); 12 TD; 2 2-PT
72	RB Natrone Means (1996-97); 12 TD
	<u> </u>



VETERANS



COLLEGE: MISSISSIPPI STATE
BIRTHDATE: NOVEMBER 21, 1973

BIRTHPLACE: DALLAS, TEXAS

HOW ACQUIRED: VETERAN FREE AGENT 2005

NFL EXPERIENCE: 9TH YEAR



73 BRENT SMITH GUARD/OFFENSIVE TACKLE

GAMES PLAYED/STARTED: 1997 (0/0, 0/0), 1998 (8/7, 2/2), 1999 (16/4, 1/0), 2000 (16/2, 2/0), 2001 (0/0), 2002 (0/0), 2003 (16/16), 2004 (4/1)

NFL TOTALS: 60 games, 30 starts

POSTSEASON TOTALS: 5 games, 2 starts

TRANSACTIONS: Originally drafted by Miami in the third round (96th overall) in the 1997 draft ... Signed by Jets on 5/6/03 ... Released by New York Jets on 11/9/04 ... Signed as a veteran free agent on 2/22/05.

PRO: Veteran lineman who competes for a role on the offensive line ... Signed by Jacksonville on Feb. 22 ... Has played with Miami and New York Jets ...

2004: Played in four games for Jets, starting in Week 5 before being released on Nov. 9 ... Did not play for any other teams ...

2003: Started at right guard in all 16 games, contributing to Curtis Martin's 1,308 rushing yards on the year ... Marked the first time started 16 games in a season in career ... Started in 50th career game played at Indianapolis in Week 10, and helped lead the way for Martin's third 100-yard rushing game of the season ... Made the start in win over Pittsburgh in Week 14, contributing to Martin's 174 rushing yards ... Made Jets debut in Week 1 at Washington, marking first regular season action since 2000 ...

2002: Placed on Miami's injured reserved list on Aug. 27 after suffering a torn anterior cruciate ligament in his right knee ...

2001: Missed the entire season after being placed on the injured reserved list on July 27 after suffering a torn anterior cruciate ligament in his left knee ...

2000: Played in all 16 regular season games, including two starts ... Appeared in two playoff games as a reserve ...

1999: Played in all 16 games, making four starts ... Appeared in postseason contest at Jacksonville as a reserve ...

1998: Played in eight regular season games, making seven starts after being

CAT FACT

> Brent missed the 2001 and 2002 seasons after injuring his right and left knees

inactive for each of the first eight contests due to a tear in abdominal musculature as well as a small inguinal hernia ... Appeared in first NFL game starting at right guard vs. Indianapolis ... Started at left guard in first round playoff game vs. Buffalo and opened at left tackle in Divisional contest at Denver ...

1997: Was inactive for 14 contests and dressed but did not play in the other two ... Inactive for first round playoff game at New England ... Originally drafted in third round (96th overall) in 1997 NFL draft.

COLLEGE: Three-year starter ... First-team All-Conference as a senior, starting every game at left tackle, and honorable mention as a junior ... Converted to OL following sophomore season from defensive end ... Majored in educational psychology and criminology.

PERSONAL: Married (Ginger) and has a daughter Lindsey and two sons, Wyatt and Carson ... Lives in Pontotoc, Miss. ... Attended Pontotoc (Miss.) High lettering in football and track ... Full name: Gary Brent Smith.

HOW ACQUIRED: 2ND ROUND OF 2004 DRAFT

2ND YEAR NFL EXPERIENCE:



2 DARYL SMITH LINEBACKER

GAMES PLAYED/STARTED: 2004 (15/13) NFL TOTALS: 15 games, 13 starts

TRANSACTIONS: Originally drafted in the second round (39th overall) in the 2004 draft.

PRO: Fast, playmaking linebacker who has displayed the physical and mental ability to play all three linebacker positions ... Made 13 starts as a rookie, tying for third-most in team history ... Ranked eighth on the team with 78 tackles, two sacks, one interception and one fumble recovery ...

2004: Started 13 games and played in 15 ... Was slowed by a knee injury in the middle of the season, but still managed to finish eighth on the team in tackles with 78, and record two sacks, one interception and one fumble recovery ... Started at outside linebacker in his first NFL game Sept. 12 at Buffalo and collected eight tackles ... Grabbed first career interception Oct. 3 vs. Indianapolis off Peyton Manning ... Suffered sprained knee Oct. 31 at Houston and was inactive the next week vs. Detroit ... Made nine tackles including the first sack and safety of his career Dec. 12 vs. Chicago ... Totaled five tackles, one sack and one fumble recovery Dec. 19 at Green Bay ... Notched a season-high 11 tackles, three pass defensed, including one in the endzone in the fourth quarter that saved a game-tying touchdown in the season finale Jan. 2 at Oakland.

COLLEGE: Captain who led the team in tackles twice in four seasons ... Played most of 2002 with a dislocated elbow ... Started 44 of 46 games, recording 383 tackles (207 solos) with 15 sacks for minus 72 yards, 48 stops for losses of 123 yards, three interceptions for 89 yards in returns, 12 pass deflections, four fumble recoveries

CAT FACT

Was one of six Jaguars rookies to play at least 15 games in 2004

and three forced fumbles ... 383 tackles rank 11th on the school's all-time record list ... All-Atlantic Coast Conference honorable mention as a senior ... Served as team captain at middle linebacker ... Finished second on the team with a career-high 129 tackles ... Had 3.5 sacks, 17 stops for losses and a quarterback pressure ... Recovered a fumble and caused two others ... Deflected a pair of passes ... Made at least 10 tackles in seven contests ... Majored in biology.

PERSONAL: Single ... Lives in Albany, Ga. ... Attended Dougherty County (Albany, Ga.) High ... Named to the Atlanta Journal-Constitution's Top 75 in Georgia Recorded 103 tackles, five sacks, four caused fumbles and two interceptions as a senior ... Added 117 tackles and seven sacks as a junior ... Played in the Georgia-Florida All-Star Game ... Also lettered in baseball ... Full name: Daryl Lamont Smith.

0

DARYL SMITH'S NFL STATISTICS

REGULAR SEASON

TACKLES GP/GS TKL SOLO ASST **SACKS** 43 3 2004 Jacksonville 15/13 78 35 2.0 Θ **INTERCEPTIONS** GP/GS NO **YDS** AVG LG 2004 Jacksonville 15/13 Θ 0.0 Θ

ADDITIONAL STATISTICS: 1 safety on 12/12/04 vs. Chicago

VETERANS

HEIGHT: 6-1 WEIGHT: 202

COLLEGE: JACKSON STATE
BIRTHDATE: FEBRUARY 9, 1969

HOW ACQUIRED: VETERAN FREE AGENT 1995

DETROIT, MICHIGAN

NFL EXPERIENCE: 13TH YEAR

BIRTHPLACE:

82 JIMMY SMITH WIDE RECEIVER



GAMES PLAYED/STARTED: 1992 (7/0, 3/0), 1993 (R/NFI), 1995 (16/4), 1996 (16/9, 3/3), 1997

(16/16, 1/1), 1998 (16/15, 2/2), 1999 (16/16, 2/2), 2000 (15/14),

2001 (16/16), 2002 (16/16), 2003 (12/12), 2004 (16/16) **NFL TOTALS:** 162 games, 134 starts **JAGUARS TOTALS:** 155 games, 134 starts **POSTSEASON TOTALS:** 11 games, 8 starts

TRANSACTIONS: Originally drafted by Dallas in second round (36th overall) in 1992 draft ... Waived by Dallas on 7/12/94 ... Signed by Philadelphia on 7/20/94 ... Waived by Philadelphia on 8/31/94 ... Signed as free agent on 2/24/95.

PRO: One of the NFL's most prolific receivers ... In last nine years, has 792 receptions for 11,264 yards ... With 792 career receptions ranks 12th in NFL history, and his 11,264 yards ranks 14th all time ... Surpassed the 1,000-vard mark receiving seven straight seasons from 1996 to 2002, a feat accomplished by only four other players in NFL history. Ranks behind only Jerry Rice (11 straight 1,000-yard seasons) and Tim Brown (eight straight), and is tied with Lance Alworth and Cris Carter (seven straight) ... Surpassed 1,000 yards in eight of the last nine seasons ... Voted to the Pro Bowl five straight years from 1997-2001 (started in 1998 and '99) ... Was the third player in NFL history with 110 or more receptions in two different seasons ... Led NFL with 116 receptions in 1999, and had 112 in 2001, one behind league leader Rod Smith ... Set team records with 116 receptions and 1,636 yards in 1999, both career highs ... Had a careerhigh eight touchdowns in 1998, 2000 and 2001 ... Has played in team-record 155 games, with 134 starts ... Only non-kicker to play in Jaguars' first 96 games, missing game for the first time on Oct. 29, 2000 ... Longest-tenured Jaquar, having signed with the team on Feb. 28, 1995 as a veteran free agent ... Has at

least one reception in 146 of his last 147

CAT FACTS

- With 696 receptions for 9,804 yards receiving from 1996 to 2003, had more catches for more yards than any other receiver in NFL history other than Jerry Rice and Marvin Harrison in any eightyear span
- > Was voted to five straight Pro Bowls from 1997 to 2001
- > Had seven straight 1,000-yard receiving seasons, tied for the fourth-longest streak in NFL history
- > Holds all four major career receiving records for the Jaguars — receptions (792), receiving yards (11,264), average per catch (14.2) and receiving TDs (61)
- > Longest-tenured Jaguar caught 116 passes in 1999, the seventh-highest single-season total in NFL history, and had 112 receptions in 2001. Was third player in NFL history with 110 or more catches in two seasons
- In 2000 game at Baltimore, caught 15 passes for 291 yards, marking fifthmost yards receiving in a game in NFL history

games ... Had a team-record streak of 87 consecutive games with at least one reception (95 including postseason) that



was broken in the 2000 season finale when he missed half the game after taking a hard hit to the head (streak had begun on Oct. 29, 1995) ... Has 43 career 100-yard receiving games, plus two in the playoffs ... Holds 28 Jaguars records ... Team's alltime leader in the four major statistical categories for receivers: 792 receptions for 11,264 yards, 14.2-yard average and 61 touchdowns ... Team's all-time leader with 63 career touchdowns (61 receiving, one on a blocked punt, one on a kickoff return) ... Jaguars' all-time leader in total yards from scrimmage (11,263) and all-purpose yards (11,852) ... Twelve-year veteran already has more receptions than 19 of the 20 receivers who have been inducted into the Pro Football Hall of Fame ... Had remarkable season in 2001, when he returned in time for the season opener after undergoing three abdominal procedures in the spring, spending 35 days in the hospital. Completed season with 112 receptions for 1,373 yards ... Ranks first, second, fourth, eighth, ninth, 11th and 12th on Jaguars' single-season receiving list (116 catches in 1999, 112 in 2001, 91 in 2000, 83 in 1996, 82 in '97, 80 in 2002 and 78 in '98) ... Has the five highest singleseason receiving yardage totals in Jaguars history (1,636 yards in 1999, 1,373 in 2001, 1,324 in '97, 1,244 in '96 and 1,213 in 2000) ... Reached the 8,000-yard-receiving mark in his 115th NFL game, tied for the eighthfastest player in NFL history to do so. The fastest were: Lance Alworth (83 games), Jerry Rice (94), Isaac Bruce (103), Michael Irvin (107), Gary Clark (108), James Lofton (110), Sterling Sharpe (111) and Herman Moore (115) ... Became the 14th player to reach 11,000 career yards ... With 116 receptions in 1999 and 112 in 2001, became the fifth player in NFL history to catch 110 or more passes in two different seasons (others: Sterling Sharpe, Jerry Rice, Cris Carter and Herman Moore; joined by Harrison in 2002) ... Has 43 100-yard performances in 162 career games ... Holds team's single-game marks for receiving vardage (291) and touchdowns (three) ... Led the AFC in receiving yards in 1996 (although he started only nine games) and ranked third in both '97 and '98, second in '99, sixth in 2000, fourth in 2001 and ninth in 2002 ... Has scored a touchdown in three consecutive games four times during his Jaguars career ... Also owns most of team's postseason receiving records, with 37 catches for 617 yards (16.7 average, 70t long) and seven touchdowns ... Scored touchdowns three different ways in one game in 1995 (receiving, on a kickoff return and on a blocked punt return) ... Led NFL in receiving in 1999 with 116 catches, which was the sixth-highest single-season total in NFL history ... Became only the second player in NFL history to lead the league in receiving the same year that his

SMITH 12TH AND 14TH AMONG ALL-TIME RECEIVERS

Jaguars WR Jimmy Smith is 12th on the NFL's all-time receiving list and 14th in career receiving yards. Smith has 792 career receptions for 11;264 yards. Here are the lists:

ALL.	TIME LEADERS — RECEPTION	ONS		ALL-TIME LEADERS — YAI	RDAGE
1.	Jerry Rice* (1985-04)	1;549	1.	Jerry Rice* (1985-04)	22,895
2.	Cris Carter (1987-02)	1,101	2.	Tim Brown* (1988-04)	14,934
3.	Tim Brown* (1988-04)	1;094	3.	James Lofton (1978-93)	14;004
4.	Andre Reed (1985-00)	951	4.	Cris Carter (1987-02)	13,889
5.	Art Monk (1980-95)	940	5.	Henry E#ard (1983-98)	13;777
6.	Irving Fryar (1984-00)	851	6.	Andre Reed (1985-00)	13;198
₹.	Marvin Harrison* (1996-04)	845	₹.	Steve Largent (1976-89)	13,089
8.	Larry Centers (1990-03)	827	8.	Irving Fryar (1984-00)	12,785
9.	Steve Largent (1976-89)	819	9.	Art Monk (1980-95)	12;721
10.	Shannon Sharpe (1990-03)	815	10.	Charlie Joiner (1969-86)	12;146
11.	Henry Ellard (1983-98)	814	11.	Michael Irvin (1988-99)	11;904
12.	Jimmy Smith* (1992-93, 95-04)	792	12.	Don Maynard (1958; 60-73)	11;834
13.	Isaac Bruce* (1994-04)	777	13.	Isaae Bruee* (1994-04)	11;753
14.	James Łofton (1978-93)	764	14.	Jimmy Smith* (1992-93, 95-04	4)11,264
15.	Keenan McCarde#* (1991-04)	755	15.	Marvin Harrison* (1996-04)	11;185
16.	Charlie Joiner (1969-86)	750	16.	Gary Clark (1985-95)	10;856
	Michael Irvin (1988-99)	750	17.	Stanley Morgan (1977-90)	10;716
18.	Andre Rison (1989-00)	743	18.	Harold Jackson (1968-83)	10;372
19.	Marshall Faulk* (1994-04)	723	19.	Lance Alworth (1962-72)	10;266
20.	Red Smith* (1995-04)	712	20.	Andre Rison (1989-00)	10;205
	* Active		21.	Shannon Sharpe (1990-03)	10;060



team led the league in rushing (only other player was San Francisco's Billy Wilson in 1954) ... Marked only the 23rd time in NFL history a player had 100 receptions in a season (was the 19th player) ... Had game of his career in 2000 at Baltimore, when he caught 15 passes for 291 yards and three touchdowns. Reception total is tied for seventh most in NFL history, and yardage total is the fifth highest ... From 1996 to 2001, the Smith-Keenan McCardell tandem combined for 1,061 receptions, more than any other duo over any six-year span in NFL history ... Smith and McCardell were also only the second tandem in NFL history in which each player had 1,000 yards receiving in the same season four times, tying the NFL record held by Minnesota's Jake Reed and Cris Carter ... Also became the eighth tandem in NFL history to post back-to-back 1,000-yard seasons (1996 and '97, then again in 2000 and 2001) ... Along with McCardell, holds the NFL record with nine games in which both players had 100-yards receiving in the same game, breaking the mark previously set by New York Jets' Don Maynard and George Sauer (who combined for 100-yards seven times in the 1960s) and since tied by Minnesota's Cris Carter and Randy Moss ... Played for a Super Bowl champion (1992 and '93 when he was with the Cowboys) ... Spent two years with the Dallas Cowboys (1992 and '93) and did not play football in 1994 ... Joined Jaguars as a veteran free agent on Feb. 28, 1995 ... Was Dallas' secondround draft choice in 1992, seeing action in seven games that year ...

2004: Started all 16 games for the fifth time in the last eight years ... Missed only five games over past 10 seasons, spanning 160 games ... Caught a teamhigh 74 passes for 1,172 yards and six touchdowns ... Eclipsed 1,000 yards receiving in eight of the last nine sea-

sons ... In first action of the season at Buffalo, set up game-winning drive with 45-yard reception on fourth-and-14 ... Recorded first 100-yard game of season on Oct. 10 at San Diego with eight catches for 113 yards ... Matched 113 yard on five catches on Oct. 24 in first ever win at Indianapolis. Added a touchdown and a season-long 65-yard reception ... Set season-highs with nine receptions for 117 yards at Houston on Oct. 31 ... Put up third-consecutive 100-yard game (seven catches for 109 yards) against Detroit on Nov. 14 and had a 36-yard game-winning touchdown ... Started and played in his 150th career game at Minnesota on Nov. 28. Caught four passes for 68 yards to become the 14th player in NFL history to surpass 11,000 yards receiving ... Recorded first multi-touchdown game since Sept. 9, 2001 vs. Pittsburgh. Caught four passes for 87 yards and two touchdowns, including a 31-yarder at Green Bay on Dec. 19 ...

2003: Started 12 games, missing one or more games in a year for only the second time in nine seasons after being suspended by NFL for first four games ... Caught a team-high 54 passes for 805 yards and four touchdowns ... Snapped a streak of seven consecutive seasons with at least 1,000 yards receiving which ranks fourth in NFL history, tied with Lance Alworth and Cris Carter ... In first action of the season against San Diego on Oct. 5, caught eight passes for 137 yards, marking his 38th career 100-yard game ... Caught first touchdown pass of the season and first career score from Byron Leftwich against Tennessee on Oct. 26 ... Recorded a season-high 10 receptions for 136 yards against Tampa Bay at ALLTEL Stadium on ESPN Sunday Night Football on Nov. 30. The game marked the Jaguars 10th anniversary since inception. Caught a 48-yard bomb from Leftwich for the game-winner. ... The fol-

SMITH SECOND IN NFL RECEIVING YARDS 1996-2004

Over the last nine seasons; Jaguars WR Jimmy Smith has amassed the second-most receiving yardage in the NFL behind only Marvin Harrison.

Ri	K. PLAYER, TEAM	1996	1997	1998	1999	2000	2001	2002	2003	2004	TOTAL
1.	Marvin Harrison; Ind.	836	866	776	1;663	1;413	1;524	1,722	1;272	1;113	11;185
2	Jimmy Smith, Jax.	1,244	1,324	1,182	1,636	1,213	1,373	1,027	805	1,172	10,976
3.	Terre# Owens; S.F.	520	936	1;097	754	1;451	1;412	1;300	1;102	1;200	9;772
4.	Isaac Bruce; STŁ	1;338	815	457	1;165	1;471	1;106	1;022	981	1;292	9;647
5.	Rod Smith; Den.	237	1;180	1,222	1;020	1;602	1;343	1;027	845	1;144	9,620
6.	Randy Moss; Min.			1;313	1;413	1;437	1;233	1;347	1;632	767	9;142
7.	Tim Brown; Oak.	1;104	1;408	1,012	1;344	1;128	1;165	930	567	200	8;854



lowing week against Houston on Dec. 7 caught a 32-yard touchdown for the first points of a 27-0 blowout ... On Dec. 14 at New England hauled in a 67-yarder from Leftwich for his third-longest career reception. Eclipsed 10,000 yards receiving in the game and finished the season with 10,092 yards receiving all-time. Marked the 18th player to go over 10,000 yards receiving in league history ... Became one of only four active players with 10,000 yards receiving including Jerry Rice (22,478), Tim Brown (14,738) and Marvin Harrison (10,072) ... One of only six active players with at least 718 receptions including Jerry Rice (1,519), Tim Brown (1,069), Larry Centers (822), Marvin Harrison (752) and former teammate Keenan McCardell (724) ... Missed first four games of the season after being suspended by the league for violating the league's substance abuse policy ...

2002: Started all 16 games for fourth time in career ... Led team in all receiving categories, with 80 receptions for 1,027 yards (12.8 average, 47 long) and seven touchdowns ... Surpassed 1,000 yards receiving for seventh consecutive season, tying for the fourth-longest streak in NFL history with Hall of Famer Lance Alworth ... Ranked 11th in AFC in receiving and tied for ninth with 1,027 receiving yards Scored 44 points (seven TDs, one twopoint conversion), ranking third on team ... Finished season 19th in NFL history with 664 career receptions and 20th with 9,287 receiving yards (began season in 31st place in receptions and 42nd place in receiving yardage) ... Caught five or more passes in eight games ... Led or shared team lead in receptions in nine games and in receiving yardage in 11 games ... One of six players on offense to start every game ... Also tied for eighth in AFC with 22 catches on third downs ... Had only two 100-yard receiving games ... Missed all four preseason games because of a contract holdout, signing a new contract on Sept. 1 ... Started season opener on Sept. 8 vs. Indianapolis and led team with eight catches for 104 yards and scored on a twopoint conversion. Marked 36th career 100yard game ... On Sept. 15 at Kansas City caught five passes for 83 yards, including 37-yard TD from Mark Brunell on 4th-and-5 play in second quarter ... Next game vs. N.Y. Jets (Sept. 29), caught only one pass for 10 yards, marking his fewest catches since the 2000 season finale ... In Game 4 vs. Philadelphia, caught four passes for 91 yards to become the 26th player in NFL history to make 600 receptions ... Caught seven passes for 63 yards on Oct. 20 at Baltimore, moving into 24th place on NFL's career receiving list, passing Keith Byars with 613 catches ... On Oct. 27 vs. Houston, shared team lead with four catches for team-high 80 yards, including 25-yardTD reception from Brunell (48thTD) of career, 40th TD pass from Brunell) ... In Nov. 3 Sunday night game at N.Y. Giants, caught team- and season-high 10 passes for 123 yards, including nine-yard TD pass from Brunell. Marked 37th career 100-yard games, and TD was his third of season and 49th of career ... With 632 career receptions, moved up two spots into 22nd place on NFL's all-time receiving list, passing Rob Moore (628) and Hall of Famer Raymond Berry (631). With 8,931 receiving yards, moved into 31st place on that list ahead of Mark Duper (8,869) ... Led team with six catches for 70 yards on Nov. 17 vs. Houston, including 13-yard TD pass from Brunell. Moved into top 20 on NFL's all-time receiving list, passing Hall of Famer Don Maynard (633) and Drew Hill (634). Also moved into 26th place on NFL's receiving yardage list, moving up five spots ahead of Roy Green (8,965), Wes Chandler (8,966), Mark Clayton (8,974), Hall of Famer Fred Biletnikoff (8.974) and Jacksonville native Harold Carmichael (8,985). Became the 26th player in NFL history to surpass 9,000 yards receiving. TD was the 50th of his career, extending his team record and game was his 100th

SMITH SECOND IN NFL IN RECEPTIONS 1996-2004

Over the last nine seasons; Jaguars WR Jimmy Smith has caught the second-most receptions in the NFL.

RK	. PLAYER, TEAM	1996	1997	1998	1999	2000	2001	2002	2003	2004	TOTAL
1.	Marvin Harrison; Ind.	64	73	59	115	102	109	143	94	86	845
2.	Jimmy Smith, Jax.	83	82	<i>7</i> 8	116	91	112	80	54	74	770
3.	Rod Smith; Denver	16	70	86	79	100	113	89	74	79	707
4.	Tim Brown; Oakland	90	104	81	90	76	91	81	52	24	689
5.	Keenan McCardell, S.D.	85	85	64	78	94	93	61	84	31	675
6.	Keyshawn Johnson; Dal	. 63	70	83	89	71	106	76	45	70	673
₹.	Terrell Owens; Phil.	35	60	67	60	97	93	100	80	77	669



career start ... Vs. former team at Dallas (11/24), caught eight passes for 90 yards, moving into 24th place on NFL's all-time list, up two spots ahead of Tony Martin (9,065) and Shannon Sharpe (9,069) ... On Dec. 1 vs. Pittsburgh, caught three passes for 26 yards, including sevenyard TD pass from Brunell with 1:06 remaining to pull within 25-23 for 51stTD of his career. On NFL's career receiving yardage list, moved into 23rd place, passing Hall of Famer Charley Taylor (9,110). Also moved into a tie with Taylor for 19th place on the career receiving list ... At Cincinnati, caught team-leading seven passes for 98 yards, including 26yard TD pass from Brunell on fourth down play to give team lead for good. Moved up three spots to 21st on NFL's all-time receiving yardage list, passing Anthony Miller (9,148), Shannon Sharpe (9,169) and Herman Moore (9,174). Marked the 50th receiving touchdown of his career ... On Dec. 22 vs. Tennessee, caught three passes for 14 yards, including four-yardTD pass from David Garrard on final series of game ... In Dec. 29 season finale at Indianapolis, caught three passes for team-leading 35 yards. During game, moved into 18th place on NFL's all-time receiving list, passing Hall of Famer Ozzie Newsome (662) but finished game with 664 career receptions and was passed by Indianapolis' Marvin Harrison (665). With 9,287 receiving yards, also moved into the top 20 on NFL's all-time receiving yardage list, passing Hall of Famer Raymond Berry (9,275)...

2001: Made remarkable comeback from three offseason abdominal operations ... Selected for fifth straight Pro Bowl ... Finished season with 112 receptions, one behind league-leader Rod Smith of Denver and four short of Jaguars record ... Had 1,373 receiving yards, the second-highest single-season total in team history, to rank second in AFC and fourth in NFL ... Tied his Jaguars record with

eight TD receptions, matching marks he set in 1998 and 2000 ... Started all 16 games for the third time ... Became only the third player in NFL history to catch 110 or more passes in two different seasons (others: Jerry Rice and Cris Carter) ... Third on team with 48 points scored, behind Mike Hollis and Stacey Mack ... Ranked second in both AFC and NFL in receptions and second in AFC and fourth in NFL in receiving yards ... Caught five or more passes in all 16 games ... Led or shared team lead in receiving and receiving yardage in 10 games ... One of seven Jaguars offensive players who started all 16 regular-season games ... Made 68 first downs on his 112 catches, ninth among AFC receivers ... Also third in AFC with 27 catches on third downs ... Topped 1,000-yard receiving mark for sixth straight season ... Had six 100-yard receiving games (tied for second in the league with Marvin Harrison behind David Boston's nine) ... Combined with Keenan McCardell for 205 receptions and 2,483 yards, both totals the most of any team's top two wideouts. Their 205 receptions were the second-highest total ever for a tandem in NFL history (record: 231 by Detroit's Herman Moore and Brett Perriman in 1995) ... Underwent three abdominal surgeries in April and May and spent 35 days in the hospital ... Did not play in first two preseason games, then returned to the starting lineup vs. Kansas City and caught a 27-yardTD pass from Mark Brunell in the first quarter ... Started Sept. 9 season opener vs. Pittsburgh and led team with eight catches for 126 yards and two touchdowns. Broke team's career record of 38 touchdowns he shared with James Stewart. Had 30th 100-yard game of his career and marked his fifth game with two or more TDs. Received an offense game ball ... Had game-high seven receptions for 87 yards on Sept. 23 vs. Tennessee. Played in his 97th Jaguars game, breaking Bryan Barker's franchise record ... Caught six passes for 70 yards on Oct. 7

SMITH FROM 1996 TO 2002 SURPASSED ONLY BY TWO

From 1996 to 2002; Jaguars WR Jimmy Smith caught 642 passes for 8;999 yards. Only two receivers in NFL history — future Hall of Famers Jerry Rice and Marvin Harrison — have ever had more receiving yards in any seven-year period.

PLAYER	YEARS	RECEPTIONS	YARDS
Jerry Rice	1990-1996	704	10;013
Marvin Harrison	1997-2003	695	9;236
Jimmy Smith	1996-2002	642	8,999



at Seattle, reaching the 500-reception mark for his career ... Caught seven passes for team-high 119 yards on Oct. 28 at Baltimore, including 35-yard TD pass from Brunell. Marked his 31st career 100-yard game. Along with Keenan McCardell, who also had 100 receiving yards, set NFL record with ninth game in which both players had 100 receiving yards in same game (had shared record with Minnesota's Cris Carter and Randy Moss) ... Caught seven passes for 120 yards, both game highs, on Nov. 4 at Tennessee ... Had game-high eight receptions for 63 yards on Nov. 11 vs. Cincinnati, including five-yard TD pass from Brunell ... On Nov. 18 at Pittsburgh, caught five passes for 68 yards and ran reverse for minus-three yards on first NFL carry ... In Dec. 3 Monday night game vs. Green Bay, caught eight passes for 116 yards, both game highs ... Caught nine passes for 119 yards on Dec. 9 at Cincinnati, and scored on 17-yard TD pass from Brunell. Surpassed the 1,000-yard mark for the sixth straight season, becoming only the fifth player in NFL history to do so (others: Jerry Rice 11, Tim Brown 8, Cris Carter 8, and Lance Alworth 7). Received an offense game ball ... Caught five passes for 52 yards on Dec. 16 at Cleveland, including four-yard TD pass from Brunell. Reached the 8,000-yardreceiving mark in his 115th NFL game, tied for the eighth-fastest player in NFL history to do so. The fastest were: Lance Alworth (83 games), Jerry Rice (94), Isaac Bruce (103), Michael Irvin (107), Gary Clark (108), James Lofton (110), Sterling Sharpe (111) and Herman Moore (115). Became the 49th player to reach 8,000 career yards ... Led team with eight catches for 122 yards on Dec. 23 at Minnesota. Reached 100 receptions for the season, becoming only the sixth player in NFL history to catch 100 or more passes in two different seasons (others: Sterling Sharpe, Jerry Rice, Cris Carter, Herman Moore and Marvin Harrison). Marked his sixth 100-yard game

of season and 35th of career. Had 35 100yard performances in 116 career games, a 30.4 percentage that was the second highest of current NFL players (Minnesota's Randy Moss had 22 100-yarders in 62 games, a 32.3 percentage) ... Caught five passes for 51 yards on Dec. 30 vs. Kansas City, going to 105 receptions for the season and becoming only the fifth player in NFL history to catch 105 or more passes in two different seasons (others: Sharpe, Rice, Carter and Moore). With teammate McCardell surpassing the 1,000-yard mark for the season, became only the second tandem in NFL history in which each player had 1,000 yards receiving in the same season four times, tying the NFL record held by Minnesota's Jake Reed and Cris Carter ... In Jan. 6 season finale at Chicago, caught seven passes for 63 yards, including a three-yard TD pass from Brunell for his eighth receiving score of the year, tying his team single-season record ...

2000: Earned his fourth straight invitation to the Pro Bowl after he caught 91 passes for 1,213 yards (13.3-yard average, 65t long) and eight touchdowns ... Ranked second on team in receptions (three behind Keenan McCardell) and led team in receiving yardage (six ahead McCardell) ... Eight TDs tied his career high and team record ... Started 14 of 15 games played, missing game on Oct. 29 at Dallas with a hamstring injury and snapping a string of 96 consecutive games played (including playoffs). Had been team's only non-kicker never to miss a game in franchise's first 96 contests ... Caught at least one pass in his first 14 games and was shut out in the season finale, breaking a streak of 86 consecutive games with at least one reception, which had been the sixth-longest streak among active players ... Third on team with 48 points scored, behind Mike Hollis and Fred Taylor ... Ranked seventh in AFC and 11th in NFL in receptions and sixth in AFC

SMITH HAD SEVEN CONSECUTIVE 1,000-YARD SEASONS

Jaguars WR Jimmy Smith surpassed the 1;000-yard mark receiving seven straight seasons; a feat accomplished by only four other players in NFL history; and tied for fourth all time behind Jerry Rice (11 straight 1;000-yard seasons); Tim Brown and Cris Carter (8 straight); and tied with Lance Alworth (7 straight).

PLAYER	YEARS	TEAM	1,000+	
Jerry Rice	1986-96	San Francisco	11	
Tim Brown	1993-00	Oakland	8	
©ris ©arter	1993-00	Minneseta	8	
Jimmy Smith	1996-02	Jacksonville	7	
Lance Alworth	1963-69	San Diego	7	



and 12th in NFL in receiving yards ... Caught three or more passes in 11 games ... Led or shared team lead in receiving in eight games ... In season's second game, Sept. 10 at Baltimore, had career day with 15 receptions for 291 yards and three TDs. Yardage total is fifth highest in NFL history (record: 336 by Willie Anderson), and 15 catches tied for sixth most in NFL history and second in team history (McCardell had 16 on 10/20/96). Scored on passes of 45, 43 and 40 yards, and broke team record of two TD catches in a game. Marked his second 200-yard game, both team records ... Through three games, his total of 27 receptions tied for the fifth most in NFL history (most is 31 by Jets' Clark Gaines in 1980) ... Scored two touchdowns in Sept. 26

Monday night game at Indianapolis while catching team-high nine passes for 132 yards, giving him eight 100-yard games in his last 11 games dating back to 1999. Through the first quarter of the season, led NFL in all three receiving categories — receptions (36), yards (516) and TDs (six) ... Started in Oct. 16 Monday nighter at Tennessee but left game in second quarter with a bruised right knee. Caught just one pass for nine yards but extended his streak to 79 straight games with at least one reception ... Did not start on Oct. 22 vs. Washington due to knee injury and played mostly on third downs until leaving game in second quarter due to a hamstring injury. Ended a streak of 28 consecutive starts dating to Nov. 22, 1998 ... Missed his first game ever as a Jaguar on Oct. 29 at Dallas, snapping a streak of 96 straight appearances ... Returned to starting lineup Nov. 12 vs. Seattle and had game-high 10 catches for 117 yards. Along with McCardell, broke NFL record with eighth game in which both players had 100-yard receiving games (breaking mark set by Don Maynard and George Sauer of N.Y. Jets). Ten catches marked eighth career game with double-digit catches ... Had team-high six receptions for 104 yards on Dec. 3 vs. Cleveland and surpassed 1,000 yards for the fifth straight season ... Had fifth 100-yard game of season on Dec. 10 vs. Arizona when he led team

with eight receptions for 147 yards,

including season-long 65-yard TD pass from Jamie Martin for his first TD since Week 4 and third-longest of his career. Marked second straight 100-yard game. With McCardell hitting 1,000-yard mark, became the sixth tandem in NFL history in which both players had 1,000-yard seasons the same year three times, tied for second most with four other duos behind Minnesota's Cris Carter and Jake Reed (4) ... Led team with nine receptions for 58 yards on Dec. 17 at Cincinnati, including four-yard TD pass from Brunell. Tied team's career record of 38 touchdowns held by James Stewart (1995-99) and tied own season record of eight TD receptions set in 1998. Moved into second place in team history with 230 career points, passing Stewart's 228 points ... Suffered major blow to head midway through first quarter of Dec. 23 season finale, not returning until final two drives. Did not have any receptions for first time since Oct. 22, 1995, snapping a streak of 86 consecutive games with at least one catch ...

1999: Had one of the finest seasons ever for an NFL receiver, leading NFL with 116 receptions for 1,636 yards (14.1-yard average, 62 long) and six touchdowns ... Named second-team All-Pro by Associated Press, Football Digest and College & Pro Football Newsweekly, and All-AFC by Pro Football Weekly and Football News ... Receptions and yards set Jaguars' single-season records (previous: 85 catches by McCardell in 1996 and '97, and 1,324 yards by Smith in 1997) ... His 116 receptions ranked sixth in a season in league history (Herman Moore, 123 in 1995; Jerry Rice, 122 in 1995; Cris Carter, 122 in both 1994 and '95; and Isaac Bruce, 119 in 1995) ... Reception total was NFL's most since 1995 ... Became one of only 19 players in NFL history to record 100 or more receptions in a season ... Finished second in NFL in receiving yards with a team-record total ... His 1,636 yards ranked sixth all time (Jerry Rice, 1,848 in 1995; Isaac Bruce, 1,781 in 1995; Charley Hennigan, 1,746 in 1961; Herman Moore, 1,686 in 1995; and Marvin Harrison, 1,663 in 1999) ... Had nine 100yard games, tied for league lead with Harrison and tied for fourth in NFL histo-

mith, Jax.

NFL TOUCHDOWN RECEPTIONS 1996-2004

1.	Marvin Harrison, Ind.	98	5.	Jimmy Smith, J.
2.	Terre# Owens; SF/Phi.	95		Isaac Bruce; StŁ
3.	Randy Moss: Minn.	90	7.	Tim Brown, Oak,

vn, Oak./T.B. 54 52 Antonio Freeman: GB/Phi. 8. Joe Horn; K.C./N.O.

58 58



ry (11: Michael Irvin in 1995; 10: Charley Hennigan in 1961 and Herman Moore in 1995) ... Had three separate streaks of three consecutive 100-yard games ... Had 100-yard games in six of last seven regular-season games (seven of eight, including playoffs) ... Led or shared team lead in receiving in 11 games and in receiving yards in 13 games ... One of only four Jaguars offensive players who started all 16 regular-season games ... Made 86 first downs on his 116 catches, tops among league receivers ... Also topped NFL with 33 catches on third downs ... Selected as the recipient of Jasper Award for Florida Pro Football Player of the Year and Jaguars MVP ... Opened season Sept. 12 vs. San Francisco with his 16th career 100-yard game. Totaled six receptions for 139 yards, including a 57-yarder from Brunell ... Posted his second straight 100-yard game (115) and equaled his career-high with 10 receptions on Sept. 19 at Carolina. Marked the second time (also 1997) that he began a season with two 100-yard outings ... Had his second straight 10-catch game and third consecutive 100-yard outing on Sept. 26 vs. Tennessee (10 receptions for 129 yards and one TD) ... Had breakout Sunday night game on Nov. 21 vs. New Orleans with a then-career-high 220 yards and one TD on nine receptions to earn an offense game ball. Caught passes of 57, 46t and 43 yards. His yardage figure was then the second best in team history (record: 232 by Keenan McCardell on 10/20/96 at St. Louis) and the second best in the NFL in 1999 ... Led team with 10 receptions on Nov. 28 at Baltimore, marking his third 10-catch game of the season, to move into a tie for NFL lead with 75 catches through 12 weeks. Gained 132 yards, including an eight-yard TD pass from Brunell in fourth guarter. Received an offense game ball along with Brunell and McCardell. Topped 1,000 yards for the season, marking his fourth consecutive 1,000-yard campaign. Also caught a conversion two-point pass. With

McCardell's 102 yards, marked the sixth time two Jaguars wide receivers had 100 yards in the same game and the fifth time by Smith and McCardell ... On Dec. 2 vs. Pittsburgh, tied team records for singleseason receptions (85) and consecutive 100-yard games (three, for the fifth time) while turning in his fourth 10-catch game of season. Finished with 10 receptions for 124 yards and one TD (27-yarder from Mark Brunell in third quarter for 30th career TD). Along with McCardell (5-113), marked the sixth time the two players both had 100 yards in same game, tying for the second most in NFL history. Took over the NFL receiving lead for the first time ... Broke team's single-season receiving record on Dec. 13 at Denver with his 86th reception of season, finished with team-leading five catches to reach 90 for the season (previous: 85 by McCardell in 1996 and '97) ... Shared team lead with eight receptions for 134 yards on Dec. 19 at Cleveland. Broke then-team records for single-season receiving yards with 1,367 (topping his own 1,324 in 1997), and 100-yard receiving games in a season with seven (breaking his six in 1997) ... On Dec. 26 at Tennessee, topped 100 receptions for the season to become one of only 19 players in NFL history to do so. Finished with four catches for 104 yards, including a season-best 62yarder. Marked his eighth 100-yard game of the season, but he fell nine catches behind Indianapolis' Marvin Harrison in receptions with one game remaining ... In Jan. 2 season finale vs. Cincinnati, capped his best season with 14 receptions for 165 yards to finish as the NFL reception leader with 116. Total was the sixth-best in NFL history, and the single-game figure of 14 topped his previous best of 10 set five times and was then the second most in team history to McCardell's 16. His yardage total of 165 was then the third most in team history and his second most of the season. Earned a game ball along with quarterback Jay Fiedler and

MOST RECEPTIONS IN A GAME

Two Jaguars players ranked among the top eight in receptions in one game in NFL history.

NO.	PLAYER	GAME	DATE
20	Terre# Owens	San Francisco vs. Chicago	Dec. 17; 2000
18	Tom Fears	Ł.A. Rams vs. Green Bay	Dec. 3; 1950
17	Cłark Gaines	N.Y. Jets vs. San Francisco	Sept. 21; 1980
16	Sonny Randle	St. Łouis vs. N.Y. Giants	Nov. 4; 1962
16	Jerry Rice	San Francisco vs. Ł.A. Rams	Nov. 20; 1994
16	Keenan McCardell	Jacksonville vs. St. Louis	Oct. 20, 1996
16	Troy Brown	New England vs. Kansas City	Sept. 22; 2002
15	Jimmy Smith	Jacksonville at Baltimore	Sept. 10, 2000
	(tied with others)		



McCardell, as both wide receivers tied the NFL record (set by N.Y. Jets' Don Maynard and George Sauer) with their seventh game in which both had 100 receiving yards. Marked his ninth 100yard game of the season and 24th of his career ... Named AFC Offensive Player of the Month for December (four 100-yard games, 41 receptions for 582 yards and one TD in the final five games) ... Started both playoff games ... Had his second postseason 100-yard receiving game on Jan. 15 vs. Miami in the Divisional Playoffs, leading the team with 136 yards and two TDs on five receptions. Scored on an eight-yard pass from Brunell to cap team's first possession and later sprinted to a team postseason-record 70yard score on a pass from Jay Fiedler in the third quarter ... Made five receptions for a game-high 92 yards in the Jan. 23 AFC Championship game Tennessee...

1998: Named second-team All-Pro by Associated Press and voted to the Pro Bowl as an AFC starter ... Ranked third in the AFC and fifth in the NFL with 1,182 receiving yards, seventh in the AFC with 78 receptions, and tied for seventh in the AFC with a career-high eight receiving TDs ... Finished as team's leading receiver for the first time ... Topped 1,000-yard receiving mark for the third straight season, setting a team record ... Had five 100-yard receiving games (tied for second in the league behind Antonio Freeman's six) and one more in the playoffs ... Averaged 15.2 yards per reception ... Caught three or more passes in 14 of 16 games ... Led or shared team lead in receiving in nine games ... Started off the season Sept. 6 at Chicago with a fouryard game-winning reception with 29 seconds remaining to beat the Bears 24-23. Caught nine passes for 90 yards ... Reached 200 career receptions and topped 3,000 receiving yards the next week vs. Kansas City, with four catches for 57 yards and one TD ... Had a team-

leading 116 yards on just two receptions (72t, 44) on Sept. 20 vs. Baltimore. Scored on a 72-yard pass from Brunell that was at the time the longest TD from scrimmage in team history. Marked the third game in which he and McCardell each had 100 receiving yards ... Suffered a strained hamstring in the second quarter of Oct. 12 Monday night game vs. Miami and did not return. Had season-low of one catch for 41 yards ... Had team-leading 121 yards on eight receptions Oct. 25 at Denver, the 12th 100-yard game of his career and fourth time he and McCardell each surpassed 100 yards in the same game ... Had four receptions for 75 yards and a 37-yard TD on Nov. 1 at Baltimore ... Had an 18-yard TD catch among four receptions for 44 yards on Nov. 8 vs. Cincinnati ... Did not start but played extensively Nov. 22 at Pittsburgh due to upper back pain suffered throughout the week. Shared the team lead with five receptions for 71 yards and one TD. Marked his first non-start since 11/10/96 vs. Baltimore, ending a streak of 32 consecutive starts ... Posted three straight 100-yard receiving games next three weeks. Had seven catches for 110 yards and one TD on Nov. 29 at Cincinnati, then scored his career-best and team-record eighth receiving TD of the season Dec. 6 vs. Detroit on an 11-yard pass from Jamie Martin. Led the team with seven receptions for 112 yards. Got his third straight 100-yard game Dec. 13 vs. Tennessee with six receptions for 103 yards. Marked his 15th career 100-yard game, fifth of the season, and third time in his career with three straight 100-yard outings. Also topped 1,000 receiving yards for the third straight season ... Made his fifth postseason start in his eighth postseason game Jan. 3 vs. New England and scored on a 37-yard pass from Brunell in the fourth quarter for a 19-10 lead. Finished with five receptions for 56 yards ... Posted his first multiple-TD game and first 100-yard receiving game in team's postseason his-

MOST YARDS RECEIVING IN A GAME

Jimmy Smith's performance of 15 receptions and 291 yards on September 10; 2000 at Baltimore ranks as the fifth-most receiving yards in a game in NFL history.

RK	PLAYER	TEAM	DATE	YARDS	TD
1.	Willie Anderson	Ł.A. Rams	Nov. 26; 1989	336	1
2.	Stephone Paige	Kansas ©ity	Dec. 22; 1985	309	2
3.	Jim Benton	©leveland	Nov. 22; 1945	303	1
4.	Cloyce Box	Detroit	Dec. 3; 1950	302	4
5.	Jimmy Smith	Jacksonville	Sept. 10, 2000	291	3



tory in Jan. 10 Divisional Playoff game at New York Jets, leading the team with five receptions for 104 yards and two TDs. Scored team's first points on a 52-yard TD catch (then the longest in team postseason history) on the final play of the first half. Added a 19-yard TD in the third quarter. With five postseason TDs, broke the team record previously shared with Natrone Means (3) ...

1997: Voted to the Pro Bowl for first time in his career ... Caught 82 passes to rank second on Jaguars (behind McCardell's 85), third in the AFC and seventh in the NFL ... Had a career-high and teamrecord 1,324 receiving yards, first on the team, third in the AFC and fourth in the NFL ... His 1,324 receiving yards was the 51st-highest total in NFL history ... His 16.1-yard average per catch was the sixth best in the league for players with 50 or more receptions ... Had all four of his TDs in the first seven games ... Had six 100yard games, tied for third in the league behind Oakland's Tim Brown and Arizona's Rob Moore, who had seven each ... Had 11 plays of 25 or more yards, tied with McCardell and five other players for seventh most in the NFL ... Tied McCardell for the sixth-most third down receptions in the AFC (22) ... Combined with McCardell for 167 receptions and 2,488 yards, the third-most receptions and second-most yards of any team's top two wideouts ... One of nine Jaguars (four on offense) to start all 16 regular-season games ... Led or shared the team lead in receiving in 10 games ... In the Aug. 31 season opener at Baltimore, had the fifth 100-yard game of his career with six receptions for 106 yards and two TDs to earn a game ball. Marked the second two-TD game of career and his fourth 100-yard outing in team's last six games ... Posted his second

consecutive 100-yard game Sept. 7 vs. New York Giants, finishing with a teamhigh eight receptions for 117 yards. Marked his second time with back-to-back 100-yard games ... Had a breakout game Sept. 22 vs. Pittsburgh in team's debut on "Monday Night Football" with his third straight 100-yard outing, sixth in his last eight regular-season games, and careerhighs in receptions (10) and receiving yards (164) to earn an offense game ball. Also scored a TD. His reception total topped his previous best of eight (set three times), and his receiving yards bested his career high of 162 (12/1/96 vs. Cincinnati) ... Broke the team record with his 29th consecutive game with a reception on Oct. 5 vs. Cincinnati, topping the mark of 28 he shared with Pete Mitchell ... Was held to a season-low two receptions for 13 yards vs. his former team Oct. 19 at Dallas, though he had a TD reception. Marked his fewest catches in 21 games dating back to 9/8/96 ... Got his fourth 100yard game of the season Nov. 9 vs. Kansas City with 112 yards on four catches, including a career-long 75-yard catch-andrun from Brunell, though he was caught from behind inside the one-yard line. Set a then-record for the longest play from scrimmage in team history ... Led team with 158 receiving yards on eight catches to earn an offense game ball Nov. 16 vs. Tennessee. Broke his team single-season record with his fifth-100-yard receiving game. His yardage total was then the third best of his career ... Had his third straight 100-yard game the next week, with five catches for 106 yards at Cincinnati. The outing gave him his second straight 1,000-yard season, sixth 100-yard game of the season and 10th of his career. Along with McCardell's 109 yards, marked the third time in team history that two wide receivers had 100 yards in same game ...

SMITH IN ELITE COMPANY

In 1999; Jaguars WR Jimmy Smith had one of the finest seasons ever for an NFL receiver. He ranked sixth (now eighth) on the NFL's all-time single-season list for receptions (116); sixth (now eighth) on the list for receiving yards (1;636) and tied for fourth (now tied for sixth) for most 100-yard receiving games (9).

RECEPTIONS			RECEIVING YARD	S	100-YARD GAMES			
Player	Year	Rec	Player	Year	Yards	Player	Year	No
Marvin Harrison	2002	143	Jerry Rice	1995	1;848	Michael Irvin	1995	11
Herman Moore	1995	123	Isaae Bruee	1995	1,781	Charley Hennigan	1961	10
Jerry Rice	1995	122	Charley Hennigan	1961	1,746	Herman Moore	1995	10
Cris Carter	1995	122	Marvin Harrison	2002	1;722	Marvin Harrison	2002	10
Cris Carter	1994	122	Herman Moore	1995	1,686	Torry Holt	2003	10
Isaae Bruee	1995	119	Marvin Harrison	1999	1,663	Jimmy Smith	1999	9
Torry Holt	2003	117	Torry Holt	2003	1,696	(11 others tied v	vith Sn	nith)
Jimmy Smith	1999	116	Jimmy Smith	1999	1.636	,		



Missed getting his 11th career 100-yard game Nov. 30 vs. Baltimore, finishing with 93 yards on four catches ... With McCardell going over 1,000 receiving yards on Dec. 14 at Buffalo, they became the eighth tandem in NFL history in which each player posted back-to-back 1,000-yard seasons ... Had six receptions for 93 yards in the Dec. 21 season finale to increase his consecutive-game receiving streak to 40 ... Shared the team lead with McCardell in the Dec. 27 Wild-Card playoff at Denver, making six receptions for 55 yards ...

1996: Team's second-leading receiver with a career-high 83 catches and leader in receiving TDs with seven ... Received the Mackey Award for leading AFC in receiving yards with 1,244 ... Averaged a team-high 15.0-yards per catch, better than the six AFC players who had more receptions ... Started nine of 16 games played, taking over the starting job prior to Game 12 after Andre Rison was released ... Posted four 100-yard games in having the first 1,000-yard season of his career ... Ranked seventh in the AFC in receptions, second in the NFL in thirddown receptions (29) and tied for 11th in AFC in first downs gained (60) ... Was team's leading receiver in six games ... Combined with McCardell for 168 receptions and 2,373 yards, the second-most receptions and second-most yards of any team's top two wideouts ... Also returned two kickoffs for 49 yards and made three tackles on special teams ... Played as team's third wide receiver in the first half of the season ... Caught a 51-yard Hail Mary pass for a touchdown on the last play of the first half for the Jaguars' first points in a comeback from 22-0 deficit Sept. 22 at New England ... Made his first start of the season Oct. 13 vs. New York Jets with Rison sidelined by a hamstring injury and responded with the first 100-yard game of his career to earn an offense game ball. Finished with a team-leading five catches for 135 yards, including a 15-yard TD. Had a then-career-best 62-yard reception. Also had an 86-yard TD catch nullified by a holding penalty ... Started the next two weeks, once for Rison and the second time in a three-wide receiver set ... Replaced the departed Rison in the starting lineup Nov. 24 at Baltimore and responded with a then-career-high eight receptions for 131 yards. Yardage figure was then the second best of his career and marked his second 100-yard game of the season and his career. Received offense game ball for the second time ... A week later, became the first Jaguar to post back-to-back 100-yard games, catching a team-leading seven passes for a then-career-high 162 yards. Had receptions of 49 and 41 yards, and picked up first downs on each of the seven catches ... Reached the 1,000-yard mark for the season Dec. 8 at Houston, joining McCardell as the 26th tandem in NFL history to both gain 1,000 receiving yards ... Posted his third 100-yard game in four weeks and scored team's only two TDs Dec. 15 vs. Seattle, finishing with a teamleading eight catches for 124 yards to earn the offense game ball. HadTD catches of 12 and 39 yards to break team's single-season record with seven TD receptions. Took over as team's receiving yardage leader for the first time, moving ahead of McCardell ... Took over the AFC lead in receiving yards when he caught five passes for 75 yards in the season finale vs. Atlanta ... Started all three postseason games and finished third on team with 11 receptions for 174 yards and two touchdowns ... Started for the first time in the second postseason game of his career in the Dec. 28 Wild-Card game at Buffalo and led the team with five receptions, including a critical twoyard TD on a screen pass in the fourth guarter to tie the game at 27-27 ... Led the team with 71 receiving yards on three catches on Jan. 4 at Denver in the Divisional Playoffs, including a 16-yard TD catch in the fourth quarter to give the Jaguars a 30-20 lead with 3:39 remaining ... Made three receptions for 45 yards in the Jan. 12 AFC Championship game at New England ...

1995: Tied for team lead with five touchdowns and was the only player to score TDs three different ways, with three receiving, one on a kickoff return and one on a blocked punt return ... Made 22 receptions for 288 yards to rank sixth on the team and was the top kickoff returner with a 22.5-yard average on a team-high 24 returns ... Also tied for third in special teams tackles with 11 ... Started four of 16 games played ... Had all of his 22 receptions and five touchdowns in the second half of the season ... Only wide receiver on the team to play in every game ... Played as a reserve wide receiver in the first eight games, as well as returning kickoffs and on special teams ... Made his first NFL reception Oct. 29 at Pittsburgh and four for the game ... Was Steve

Beuerlein's target on a two-point conversion attempt at the end of a 17-16 loss at Tampa Bay on Nov. 19, catching the pass but unable to keep both feet in bounds ... Made his first NFL start Nov. 26 vs. Cincinnati for injured Willie Jackson and responded with his first NFLTD reception, a 31-varder from Beuerlein. Finished with four catches for 55 yards to rank second on the team ... Had a big game Dec. 3 at Denver, scoring three touchdowns three different ways - a 14-yard reception, an 89-yard kickoff return and on a blocked punt recovered in the endzone. Marked his second straight game with a TD while personally scoring the team's last four TDs. Scored the franchise's firstTD off a blocked punt at end of the first half after Mike Dumas blocked Tom Rouen's kick into the endzone. Kickoff return TD came on a kick fielded by Desmond Howard, who ran five yards, stopped and threw across the field to Smith, who ran up the left sideline to cover the final 89 yards for the first touchdown on a kickoff return in franchise history. His third TD was on a 14-yard pass from Beuerlein ... Made his second start of the season Dec. 10 vs. Indianapolis and had a team-leading seven receptions for 79 yards and one TD, a four-yarder from Mark Brunell, which extended his streak to three consecutive games with a TD catch and gave him a total of five TDs in a threegame stretch ... Signed with Jacksonville as a veteran free agent on Feb. 28 ...

1994: Was waived by the Dallas Cowboys on July 11 and signed by Philadelphia on July 19 ... Spent preseason with the Eagles, catching five passes for 68 yards and returning 13 kickoffs for 265 yards (20.4 average) ... Waived by the Eagles Aug. 29, one day after the final cuts ... Out of football rest of the year ...

1993: In the preseason, was Dallas Cowboys' receiving leader with 13 catches for 197 yards until undergoing an emergency appendectomy prior to the final preseason game ... Was placed on the reserve/non-football injury list on Sept. 2 for the entire season ...

1992: Suffered a broken right leg in training camp July 19 and spent the first five weeks of the regular season on injured reserve ... Returned to practice Sept. 28 and was placed on team's active roster on Oct. 7 ... Played in seven of the last 12 regular-season contests and three in the playoffs, including Super Bowl XXVII ... Had no receptions but made one tackle on special teams ... Drafted in the second round.

the 36th player overall and third wide receiver behind Desmond Howard and Carl Pickens.

COLLEGE: Completed his career with 107 receptions for 2,047 yards (19.1-yard average) and 16 touchdowns, adding 19 rushing attempts for 138 yards and one TD ... As a senior, led team with 43 receptions for 804 yards (18.4 average) to earn second-team All-SWAC honors ... Played in the Senior Bowl ... In his junior year, teamed with Tim Barnett (former Kansas City Chief) as the top wide receiver tandem in the nation ... Had a team-leading 40 catches for 877 yards (21.3 avg.) and nine TDs as a junior... Graduated in 1992 with a degree in business management.

PERSONAL: Married (Sandra) with a son Jimmy Lee III (10/21/95), twins Jaden and Dalys (4/8/01) and son Dyson (4/3/03) ... Lives in Jacksonville ... Attended Calloway High in Jackson, Miss., earning All-Conference honors ... Served as honorary chairman in 2002 for American Lung Association of Florida's 2002 Oxygen Ball fundraiser ... Jaguars' 1999-2000 NFL-United Way co-spokesman with Keenan McCardell ... Has asthma and partnered with the American Lung Association of Florida for an ongoing asthma awareness campaign. Has done a public service announcement with then-Jacksonville Mayor John Delaney and appeared on poster with teammate and fellow asthma sufferer Chris Hanson ... Annually donates \$100 per reception and \$500 per touchdown to Wolfson Children's Hospital. Funds are utilized in part for the hospital's Jimmy Smith Scholarship Fund, which insures that no child or adult with asthma will be turned away from the asthma education programs due to a lack of health insurance or inability to pay. Other asthma-related community efforts included serving as honorary chairman for the Christmas Seals Campaign of Northeast Florida and participating in the American Lung Association's Open Airways for Schools Program ... For last seven years, has hosted the Jimmy Smith/Keenan McCardell Football Camp for 200 kids, teaching football skills ... Recognized as the 1999 Volunteer of the Year by the American Lung Association and Thoracic Societies of Florida, Georgia and South Carolina for his support in helping victims of lung-related diseases ... 1999 honorary chairman for "Chairs that Care" fundraiser to benefit Wolfson Children's Hospital. Personalized and signed a child-sized



chair made by Ethan Allen Home Interiors and covered in football leather donated by Wilson Athletics. Of the nine celebrities who designed and signed chairs — including Michael Jordan, Bill Cosby, Barbara Bush, Elton John, John Travolta and Jeff Gordon — Smith's chair brought the highest donation (\$10,000). Funds were used for the re-design of the Neonatal Intensive Care Unit, critical

research in childhood asthma and the expansion of the Bone Marrow Transplant Unit ... His father, Jimmy Sr., attended Jackson State and was drafted by the Cincinnati Bengals as a tight end in 1968 ... Full name: Jimmy Lee Smith Ir

JIMMY SMITH'S NFL STATISTICS

		REGUL	AR SEAS	ON		
RECEIVING	GP/GS	NO	YDS	AVG	LG	TD
1992 Dallas	7/ 0	0	0	0.0	0	0
1993 Dallas	Reser	ve/non-f	ootball inj	ury (apper	ndectomy	/)
1995 Jacksonville	16/4	22	288	13.1	33	3
1996 Jacksonville	16/9	83	@1,244	15.0	62	7
1997 Jacksonville	16 / 16	82	#1;324	*16.1	#75	4
1998 Jaeksonville	16∤15	*78	*1;182	*15.2	72t	#8
1999 Jacksonville	16∤16	%116	*1;636	*14.1	62	*6
2000 Jacksonville	15∤1 4	91	*1;213	*13.3	65ŧ	#8
2001 Jacksonville	16/16	*112	*1;373	*12.3	35t	*8
2002 Jaeksonville	16/16	*80	*1;027	*12.8	47	*7
2003 Jacksonville	12/12	*54	*805	14.9	67	*4
2004 Jacksonville	16/16	*74	*1;172	*15.8	65	*6
NFL totals: 12 years	162/134	792	11;264	14.2	75	61
Jaguars totals: 10 y	rs155∤134	#792	#11;26 4	#1 4 .2	75	#61
KICKOFF RETURNS	GP/GS	NO	YDS	AVG	LG	TD
1995 Jacksonville	16 ∤ 4	*24	*540	*22.5	89t	1
1996 Jacksonville	16⊬ 9	2	49	24.5	29	0
NFL totals: 12 years	118/90	26	589	22.7	89ŧ	1

* Team leader # Team record % NFL leader @AFC leader

**ADDITIONAL STATISTICS: Rushing — 1 for minus-3 yards in 2001; 1 for 2 yards in

2002; Special teams tackles — 11 in 1995; 3 in 1996; 1 TD on a blocked punt in 1995; 2-point conversions — 1 in 1999; 1 in 2002

POSTSEASON

RECEIVING	GP/GS	NO	YDS	AVG	LG	TD	
1992 Dallas	3∤ 0	0	0	0.0	0	0	
1996 Jacksonville	3⊬3	11	174	15.8	44	2	
1997 Jacksonville	1⊁ 1	6	55	9.2	16	9	
1998 Jacksonville	2 / 2	10	160	16.0	52ŧ	3	
1999 Jacksonville	2 / 2	10	228	22.8	70t	2	
NFL totals: 12 years	11∤ 8	37	617	16.7	70t	7	

JIMMY SMITH'S SINGLE-GAME CAREER HIGHS

Receptions: 15 (9/10/00 at Baltimore)
Yards receiving: 291 (9/10/00 at Baltimore)

Longest reception: 75 (11/9/97 vs. Kansas City from Mark Brunell)

Longest touchdown reception: 72t (9/20/98 vs. Baltimore from Mark Brunell)

Touchdowns receiving: 3 (9/10/00 at Baltimore)

Kickoff returns: 4 (three times; last time 12/10/95 vs. Indianapolis)

Kickoff return yards: 92 {12/10/95 vs. Indianapolis) Longest kickoff return: 89t {12/3/95 at Denver) Touchdowns on kickoff return: 1 {12/3/95 at Denver)



Receptions: 6 (12/27/97 at Denver) Yards receiving: 136 (1/15/00 vs. Miami)

Longest reception: 70t (1/15/00 vs. Miami from Mark Brunell)

Touchdowns receiving: 2 (1/10/99 at New York Jets and 1/15/00 vs. Miami)

1995 RECEIVING		JIMMY SMITH	'S G	AME-BY	-GAME	RECEIV	ING	
19/29 at Pittsburgh	1995 R	RECEIVING	NO	YDS	AVG	LG	TD	
11/12 vs. SEATYLE								
11/26 vs. CINČINNÁTI	11/12							
11/26 vs. CINČINNÁTI	11/19	at Tampa Bav	1	16	16.0	16	0	
12/3 at Denver 2 39 19.5 25 1 12/10 vs. INDIANAPOLIS 7 79 11.3 33 1 12/17 at Detroit 1 9 9.0 9 0 0 12/17 at Detroit 1 9 9.0 9 0 0 12/17 at Detroit 1 9 9.0 9 0 0 12/12 vs. CLEVELAND 2 27 13.5 20 0 0 12/12 vs. CLEVELAND 2 27 13.5 20 0 0 12/12 vs. CLEVELAND 2 27 13.5 20 0 0 0 0 0 0 0 0	11/26		4	55	13.8	31t	1	
12/17 at Detroit 1 9 9.0 9 0 12/24 vs. CLEVELAND 2 27 13.5 20 0 12/24 vs. CLEVELAND 2 27 13.5 20 0 15/25 vs. CLEVELAND 2 27 13.5 20 0 15/25 vs. CLEVELAND 2 27 13.5 20 0 15/25 vs. CLEVELAND 2 288 13.1 33 3 19/26 vs. PITTSBURGH 3 25 8.3 9 0 9/ 1 vs. PITTSBURGH 3 25 8.3 9 0 9/ 1 vs. PITTSBURGH 3 25 8.3 9 0 9/ 1 vs. PITTSBURGH 3 25 8.3 9 0 9/ 1 vs. HOUSTON 2 10 5.0 5t 1 9/ 1 vs. HOUSTON 2 10 5.0 5t 1 9/ 1 vs. Houston 4 55 13.8 19 0 9/ 22 vs. CAROLINA 4 64 16.0 26 1 16/ 6 at New Orleans 7 61 8.7 11 0 16/ 6 at New Orleans 7 65 9.3 14 0 16/ 7 vs. NEW YORK JETS 5 135 27.0 62 1 16/ 9/29 at St. Louis 7 65 9.3 14 0 16/ 11/10 vs. BALTIMORE 3 74 24.7 35 0 11/ 11/11 at Pittsburgh 6 60 16.0 14 0 11/ 12 at Baltimere 8 131 16.4 39 0 12/ 1 vs. GINCINNATI 7 162 23.1 49 0 12/ 2 at Houston 5 61 12.2 27 0 12/ 28 at Houston 5 61 12.2 27 0 12/ 28 at Buffale 5 58 11.6 15 1 15/ 12 at Denver 3 71 23.7 44 1 15/ 12 at New England 3 45 15.0 62 *7 15/ 28 at Buffale 5 58 11.6 15 1 16/ 4 at Bentwer 6 106 17.7 28t 2 1997 RECEIVING NO YDS AVG LG TD 16/ 20 at Pittsburgh 4 50 14.3 24 0 16/ 12 vs. PIHLADELPHIA 5 51 16.2 2 0 16/ 20 at Pittsburgh 4 50 12.5 15 0 16/ 2 at Tennessee 5 50 10.0 18 0 16/ 3 vs. PITTSBURGH 4 50 12.5 5 0 16/ 4 at Buffale 5 55 16.0 22 0 16/ 5 vs. CINCINNATI 4 57 14.3 24 0 16/ 9 vs. KANSAS CITY 4 112 28.0 75 0 11/ 2 at Tennessee 5 50 10.0 18 0 11/ 3 at Cincinnati 5 106 21.2 46 0 12/ 1 at Oakland	12/ 3		2		19.5	25		
12/24 vs. SLEVELAND 2 27 13.5 20 0	12/10	vs. INDIANAPOLIS	7	79	11.3	33	1	
Totals	12/17	at Detroit	1	9	9.0	9	0	
1996 RECEIVING	12/2 4	vs. CŁEVEŁAND	2	27	13.5	20	0	
9/ 1	Totals		22	288	13.1	33	3	
9/ 8 vs. HOUSTON 2 10 5.0 5t 1 9/15 at Oakland 4 55 13.8 19 0 9/12 at New England 6 95 15.8 5t 1 1 9/29 vs. CAROLINA 4 64 16.0 26 1 1 16/ 6 at New Orleans 7 61 8.7 11 0 10/13 vs. NEW YORK JETS 5 135 27.0 62 1 10/20 at St. Louis 7 65 9.3 14 0 10/27 at Cincinnati 3 47 15.7 26 1 11/10 vs. BALTIMORE 3 74 24.7 35 0 11/17 at Pittsburgh 6 60 10.0 14 0 11/24 at Baltimore 8 131 16.4 39 0 12/ 1 vs. CINCINNATI 7 162 23.1 49 0 12/ 1 vs. CINCINNATI 7 162 23.1 49 0 12/ 1 vs. SEATTLE 8 124 15.5 39t 2 12/22 vs. ATLANTA 5 75 15.0 29 0 12/15 vs. SEATTLE 8 124 15.5 39t 2 12/22 vs. ATLANTA 5 75 15.0 29 0 12/28 at Buffale 5 58 11.6 15 1 1/ 4 at Denver 3 71 23.7 44 1 1/12 4 New England 3 45 15.0 22 0 Postseason totals 11 174 15.8 44 2 1997 RECEIVING NO YDS AVG LG TD 8//31 at Baltimore 4 50 10.6 17.7 28t 2 9/ 6 vs. NEW YORK GIANTS 8 117 14.6 14 0 9/22 vs. PITTSBURGH 10 164 16.4 41 1 9/28 at Washington 4 52 13.0 22 0 10/-5 vs. CINCINNATI 4 57 14.3 24 0 10/-12 vs. PIHLABELPHIA 5 10 10 10 10 10 10 10 10 10 10 10 10 10	1996 R	RECEIVING	NO	YDS	AVG	LG	TD	
9/15 at Oakland	9½ 1	vs. PITTSBURGH	3	25	8.3	9	9	
9/22 at New England 6 95 15.8 51t 1 9/29 vs. CAROLINA 4 64 16.0 26 1 10/16 at New Orleans 7 61 8.7 11 0 10/13 vs. NEW YORK JETS 5 135 27.0 62 1 10/20 at St. bouis 7 65 9.3 14 0 10/27 at Gineinnati 3 47 15.7 26 1 11/17 vs. BALTIMORE 3 74 24.7 35 0 11/17 at Pittsburgh 6 60 10.0 14 0 11/24 at Balkimere 8 131 16.4 39 0 11/24 at Balkimere 8 131 16.4 39 0 12/24 at Balkimere 8 131 16.4 39 0 12/24 at Houston 5 61 12.2 27 0 12/25 vs. SEATTLE 8 124 15.5 39t 2 12/28 at Houston 5 75 15.0 29 0 12/28 at Buffalo 5 75 15.0 29 0 12/28 at Buffalo 5 75 15.0 29 0 12/28 at Buffalo 5 158 11.6 15 1 1/4 at Denver 3 71 23.7 44 1 1/21 at New England 3 45 15.0 22 0 10/27 RECEIVING NO YDS AVG LG TD 8/31 at Balkimere 6 106 17.7 28t 2 9/6 vs. NEW YORK GIANTS 8 117 14.6 14 0 9/28 at Washington 4 52 13.0 22 0 10/29 at Washington 4 52 13.0 22 0 10/21 vs. CINCINNATI 4 57 14.3 24 0 10/21 vs. PHILADELPHIA 5 51 10.2 10 0 10/21 vs. CINCINNATI 4 57 14.3 24 0 10/21 vs. PHILADELPHIA 5 51 10.2 10 0 11/2 vs. PHILADELPHIA 5 51 10.2 10 0 11/2 at Tennessee 5 50 10.0 18 0 11/2 at Central At 12 28.0 75 0 11/2 at Tennessee 5 50 10.0 18 0 11/2 at Tennessee 5 50 10.0 18 0 11/2 at Tennessee 5 50 10.0 18 0 11/2 at Central At 12 28.0 75 0 11/2 at Central At 14 0 12/2 at Central At 12 28.0 75 0 11/2 at Central At 12 28.0 75 0 11/2 at Central At 12 28.0 75 0 11/2 at Cent	9∤8	vs. HOUSTON	2	10	5.0	5ŧ	1	
9/29 vs. CAROLINA 4 64 16.0 26 1 10// 6 at New Orleans 7 61 8.7 11 0 10//13 vs. NEW YORK JETS 5 135 27.0 62 1 10//20 at St. beuis 7 65 9.3 14 0 10//27 at Cineinnati 3 47 15.7 26 1 11//10 vs. BALTIMORE 3 74 24.7 35 0 11//11 at Pittsburgh 6 60 10.0 14 0 11//24 at Batkimere 8 131 16.4 39 0 11//24 at Batkimere 8 131 16.4 39 0 12// 1 vs. CINCINNATI 7 162 23.1 49 0 12// 1 vs. SEATTLE 8 124 15.5 39t 2 12//22 vs. ATLANTA 5 75 15.0 29 0 12//22 vs. ATLANTA 5 75 15.0 29 0 12//23 at Buffalo 5 58 11.6 15 1 11// 4 at Denver 3 71 23.7 44 1 11//2 at New England 3 45 15.0 22 0 14//2 at New England 3 45 15.0 22 0 1997 RECEIVING NO YDS AVG LG TD 8//31 at Batkimere 6 106 17.7 28t 2 19//28 at Washington 4 52 13.0 22 0 19//29 at Datkas 2 13 6.5 7t 1 10//29 at Datkas 2 13 6.5 7t 1 11//29 at Datkas 2 13 6.5 7t 1 11//29 at Tennessee 5 50 10.0 18 0 11//29 at Cineinnati 5 106 21.2 46 0 11//29 at Cineinnati 5 106 21.2 46 0 11//29 at Buffalo 2 51 25.5 40 0 10//21 at Oakland 6 93 15.5 40 0	9/15	at Oakland	4	55	13.8	19	0	
10/- 6 at New Orleans 7 61 8.7 11 0 10/13 vs. NEW YORK JETS 5 135 27.0 62 1 10/20 at St. Louis 7 65 7 65 7 26 1 10/27 at Gineinnati 3 47 15.7 26 1 11/10 vs. BALTIMORE 3 74 24.7 35 0 11/17 at Pritsburgh 6 60 10.0 14 0 11/24 at Battimore 8 131 16.4 39 0 12/4 at Battimore 8 131 16.4 39 0 12/4 at Battimore 5 61 12.2 27 0 12/15 vs. SINCINNATI 7 162 23.1 49 0 12/4 s. SEATTLE 8 124 15.5 39t 2 12/22 vs. ATLANTA 5 75 15.0 29 0 0 0 0 0 0 0 0 0	9/22	at New England	6	95	15.8	51ŧ	1	
16/13 vs. NEW YORK JETS 5 135 27.0 62 1 16/20 at St. Louis 7 65 9.3 14 0 16/27 at Cincinnati 3 47 15.7 26 1 11/16 vs. BALTIMORE 3 74 24.7 35 0 11/17 at Pittsburgh 6 60 10.0 14 0 11/24 at Bakimore 8 131 16.4 39 0 12/2 1 vs. CINCINNATI 7 162 23.1 49 0 12/3 at Houston 5 61 12.2 27 0 12/15 vs. SEATTLE 8 124 15.5 39t 2 12/22 vs. ATLANTA 5 75 15.0 29 0 12/18 at Buffalo 5 58 11.6 15 1 1/4 at Denver 3 71 23.7 44 1 1/12 at New England 3 45 15.0 22 0 Postseason totals 11 174 15.8 44 2 1997 RECEIVING NO YDS AVG LG TD 8/31 at Bakimore 6 106 17.7 28t 2 9/6 vs. NEW YORK GIANTS 3 117 14.6 14 0 9/22 vs. PHITSBURGH 10 164 16.4 41 1 9/28 at Washington 4 52 13.0 22 0 16/19 vs. CINCINNATI 4 57 14.3 24 0 16/19 at Dakas 2 13 6.5 7t 1 16/26 at Pittsburgh 4 50 12.5 15 0 11/16 vs. TENNESSEE 8 158 19.8 35 0 11/23 at Cincinnati 5 106 21.2 46 0 11/30 vs. BALTIMORE 4 93 23.3 44 0 12/2 1 at Dakland 6 93 15.5 40 0 Totals 82 *1,324 16.1 75 4	9/29	vs. CAROŁĬNA	4	64	16.0	26	1	
10/20 at St. Leuis	19∕6	at New Orleans	7	61	8.7	11	0	
10/27 at Cineinnati 3 47 15.7 26 1 11/10 vs. BALTIMORE 3 74 24.7 35 0 11/17 at Pittsburgh 6 60 19.0 14 0 11/24 at Batkimere 8 131 16.4 39 0 12/2 1 vs. CINCINNATI 7 162 23.1 49 0 12/3 8 at Houston 5 61 12.2 27 0 12/15 vs. SEATTLE 8 124 15.5 39t 2 12/22 vs. ATLANTA 5 75 15.0 29 0 Totals 83 @1,244 *15.0 62 *7 12/28 at Buffale 5 58 11.6 15 1 1/3 4 at Denver 3 71 23.7 44 1 1/3 2 at New England 3 45 15.0 22 0 Postseason totals 11 174 15.8 44 2 1997 RECEIVING NO YDS AVG LG TD 8/31 at Batkimere 6 106 17.7 28t 2 9/46 vs. NEW YORK GIANTS 8 11.7 14.6 14 0 9/22 vs. PITTSBURGH 10 164 16.4 41 1 9/28 at Washington 4 52 13.0 22 0 10/15 vs. CINCINNATI 4 57 14.3 24 0 10/19 at Datkas 2 13 6.5 7t 1 10/26 at Pittsburgh 4 50 12.5 15 0 11/30 vs. BALTIMORE 4 93 23.3 44 0 11/30 vs. BALTIMORE 4 93 23.3 44 0 12/21 at Oakland 6 93 15.5 40 0 Totals 75 4 16.1 75 4 Totals 75 14.3 16.1 75 4 Totals 75 14.3 16.5	10/13	vs. NEW YORK JETS	5	135	27.0	62	1	
11/10 vs. BALTIMORE 3 74 24.7 35 0 11/17 at Pittsburgh 6 60 10.0 14 0 0 11/24 at Batkimore 8 131 16.4 39 0 0 12/4 at Batkimore 8 131 16.4 39 0 0 12/4 at Houston 5 61 12.2 27 0 0 12/15 vs. SEATTLE 8 124 15.5 39t 2 12/22 vs. ATLANTA 5 75 15.0 29 0 0 0 0 0 0 0 0 0	10/20	at St. Łouis	7	65	9.3	14	0	
11/17 at Pittsburgh 6 60 10.0 14 0 11/24 at Baltimere 8 131 16.4 39 0 12/4 1 vs. GINGINNATI 7 162 23.1 49 0 12/8 at Houston 5 61 12.2 27 0 12/15 vs. SEATTLE 8 124 15.5 39t 2 12/22 vs. ATLANTA 5 75 15.0 29 0 Totals 83 @1,244 *15.0 62 *7 12/28 at Buffale 5 58 11.6 15 1 1/4 at Denver 3 71 23.7 44 1 1/12 at New England 3 45 15.0 22 0 Postseason totals 11 174 15.8 44 2 1997 RECEIVING NO YDS AVG LG TD 3/31 at Baltimere 6 106 17.7 28t 2 9/4 6 vs. NEW YORK GIANTS 8 117 14.6 14 0 9/22 vs. PITTSBURGH 10 164 16.4 41 1 9/28 at Washington 4 52 13.0 22 0 10/26 at Pittsburgh 4 57 14.3 24 0 10/19 at Dallas 2 13 6.5 7t 1 10/26 at Pittsburgh 4 50 12.5 15 0 11/2 at Tennessee 5 50 10.0 18 0 11/30 vs. KANSAS CITY 4 112 28.0 75 0 11/30 vs. BALTIMORE 4 93 23.3 44 0 12/21 at Oakland 6 93 15.5 40 0 Totals 82 *1,324 16.1 75 4	10/27	at Cincinnati	3	47	15.7	26	1	
11/24 at Baltimore 8	11/10	vs. BAŁTIMORE	3	74	24.7	35	0	
12/ 1 vs. GINGINNATI	11/17	at Pittsburgh	6	69	10.0	14	0	
12/4 8	11 / 24	at Bałtimore	8	131	16. 4	39	0	
12/15 vs. SEATTLE	12/ 1	vs. CINCINNATI	7	162	23.1	49	0	
12/22 vs. ATEANTA 5 75 15.0 29 0 Totals 83 @1,244 *15.0 62 *7 12/28 at Buffale 5 58 11.6 15 1 1	12/ 8	at Houston	5	61	12.2	27	0	
Totals 83 @1,244 *15.0 62 *7 12/28 at Buffalo 5 58 11.6 15 1 1/4 at Denver 3 71 23.7 44 1 1/12 at New England 3 45 15.0 22 0 Postseason totals 11 174 15.8 44 2 1997 RECEIVING NO YDS AVG LG TD 8/31 at Balkimore 6 106 17.7 28t 2 9/6 vs. NEW YORK GIANTS 8 117 14.6 14 0 9/22 vs. PITTSBURGH 10 164 16.4 41 1 9/22 vs. PITSBURGH 10 164 16.4 41 1 9/22 vs. PITSBURGH 10 164 16.4 41 1 9/22 vs. PITSBURGH 10 164 16.4 41 1	12/15	vs. SEATTLE	8	124	15.5	39ŧ	2	
12/28 at Buffale 5 58 11.6 15 1 1/4 at Denver 3 71 23.7 44 1 1/12 at New England 3 45 15.0 22 0 Postseason totals 11 174 15.8 44 2 1997 RECEIVING NO YDS AVG LG TD 8/31 at Balkimore 6 196 17.7 28t 2 9/6 vs. NEW YORK GIANTS 8 117 14.6 14 0 9/22 vs. PITTSBURGH 10 164 16.4 41 1 9/22 vs. PITTSBURGH 10 164 16.4 41 1 9/28 at Washington 4 52 13.0 22 0 10/12 vs. PIHEADELPHIA 5 51 10.2 21 0 10/19 at Dalkas 2 13 6.5 7t 1	12/22	vs. ATLANTA	5	75	15.0	29	0	
1/4 at Denver 3 71 23.7 44 1 1/12 at New England 3 45 15.0 22 0 Postseason totals 11 174 15.8 44 2 1997 RECEIVING NO YDS AVG LG TD 8/31 at Baltimore 6 106 17.7 28t 2 9/6 vs. NEW YORK GIANTS 8 117 14.6 14 0 9/22 vs. PITTSBURGH 10 164 16.4 41 1 1 9/28 at Washington 4 52 13.0 22 0 0 10/12 vs. CINGINNATI 4 57 14.3 24 0 0 10/12 vs. PHILADELPHIA 5 51 10.2 21 0 0 10/12 vs. PHILADELPHIA 5 51 10.2 21 0 0 10/12 0 10/12 0 10/12 0 10/12 0 10/12 0 <td< td=""><td>Totals</td><td></td><td>83</td><td>@1,244</td><td>*15.0</td><td>62</td><td>*7</td><td></td></td<>	Totals		83	@1,244	*15.0	62	*7	
1/12 at New England 3 45 15.0 22 0 Postseason totals 11 174 15.8 44 2 1997 RECEIVING NO YDS AVG LG TD 8/31 at Baltimere 6 196 17.7 28t 2 9/4 6 vs. NEW YORK GIANTS 8 117 14.6 14 0 9/22 vs. PITTSBURGH 10 164 16.4 41 1 9/28 at Washington 4 52 13.0 22 0 10/4 5 vs. CINCINNATI 4 57 14.3 24 0 10/12 vs. PHILADELPHIA 5 51 10.2 21 0 10/19 at Dallas 2 13 6.5 7t 1 10/26 at Pittsburgh 4 50 12.5 15 0 11/4 2 at Tennessee 5 50 10.0 18 0 11/4 9 vs. KANSAS CITY 4 112 28.0 75 0 11/10 vs. TENNESSEE 8 158 19.8 35 0 11/23 at Gineinnati 5 106 21.2 46 0 11/30 vs. BALTIMORE 4 93 23.3 44 0 12/4 7 vs. NEW ENGLAND 5 51 10.2 16 0 12/14 at Buffalo 2 51 25.5 40 0 10tals 82 *1,324 16.1 75 4	12/28	at Buffalo	5	58	11.6		1	
Postseason totals	1/ 4	at Denver	3	71	23.7	44	1	
Postseason totals	1/12			45	15.0	22		
8/31 at Baltimore 6 106 17.7 28t 2 9/ 6 vs. NEW YORK GIANTS 8 117 14.6 14 0 9/22 vs. PITTSBURGH 10 164 16.4 41 1 9/28 at Washingten 4 52 13.0 22 0 10/ 5 vs. GINGINNATI 4 57 14.3 24 0 10/12 vs. PHILADELPHIA 5 51 10.2 21 0 10/19 at Dallas 2 13 6.5 7t 1 10/19 at Dallas 2 13 6.5 7t 1 10/26 at Pittsburgh 4 50 12.5 15 0 11/ 2 at Tennessee 5 50 10.0 18 0 11/ 9 vs. KANSAS CITY 4 112 28.0 75 0 11/19	Postse		11	174	15.8	44	2	
9/ 6 vs. NEW YORK GIANTS 8 117 14.6 14 0 9/22 vs. PITTSBURGH 10 164 16.4 41 1 9/28 at Washington 4 52 13.0 22 0 10/ 5 vs. CINCINNATI 4 57 14.3 24 0 10/12 vs. PHILADELPHIA 5 51 10.2 21 0 10/19 at Dallas 2 13 6.5 7t 1 10/26 at Pittsburgh 4 50 12.5 15 0 11/ 2 at Tennessee 5 50 10.0 18 0 11/ 9 vs. KANSAS CITY 4 112 28.0 75 0 11/16 vs. TENNESSEE 8 158 19.8 35 0 11/23 at Cincinnati 5 106 21.2 46 0 11/30 vs. BALTIMORE 4 93 23.3 44 0 12/ 7 vs. NEW ENGLAND 5 51 10.2 16 0 12/14 at Buffalo 2 51 25.5 40 0 12/21 at Oakland 6 93 15.5 40 0 Totals 82 *1,324 16.1 75 4		RECEIVING	NO	VDO				
9/22 vs. PITTSBURGH 10 164 16.4 41 1 9/28 at Washington 4 52 13.0 22 0 19/ 5 vs. GINGINNATI 4 57 14.3 24 0 10/12 vs. PHIŁADEŁPHIA 5 51 10.2 21 0 10/19 at Dal/as 2 13 6.5 7t 1 10/26 at Pittsburgh 4 50 12.5 15 0 11/ 2 at Tennessee 5 50 10.0 18 0 11/ 9 vs. KANSAS GITY 4 112 28.0 75 0 11/16 vs. TENNESSEE 8 158 19.8 35 0 11/23 at Gineinnati 5 106 21.2 46 0 11/30 vs. BAŁTIMORE 4 93 23.3 44 0 12/ 7 vs. NEW ENGŁAND 5 51 10.2 16 0 12/14 at Buffało 2 51 25.5 40 0 12/21 at Oakland 6 93 15.5 40 0 Totals 82 *1,324 16.1 75 4	1997 R			YDS	AVG	LG	TD	
9/28 at Washington 4 52 13.0 22 0 10/ 5 vs. CINCINNATI 4 57 14.3 24 0 10/12 vs. PHILADELPHIA 5 51 10.2 21 0 10/19 at Dallas 2 13 6.5 7t 1 10/26 at Pittsburgh 4 50 12.5 15 0 11/ 2 at Tennessee 5 50 10.0 18 0 11/ 9 vs. KANSAS CITY 4 112 28.0 75 0 11/16 vs. TENNESSEE 8 158 19.8 35 0 11/23 at Cincinnati 5 106 21.2 46 0 11/30 vs. BALTIMORE 4 93 23.3 44 0 12/ 7 vs. NEW ENGLAND 5 51 10.2 16 0 12/14 at Buffalo 2 51 25.5 40 0 12/21 at Oakland 6 93 15.5 40 0 Totals 82 *1,324 16.1 75 4								
10/ 5 vs. CINCINNATI 4 57 14.3 24 0 10/12 vs. PHIŁADEŁPHIA 5 51 10.2 21 0 10/19 at Dałkas 2 13 6.5 7t 1 10/26 at Pittsburgh 4 50 12.5 15 0 11/ 2 at Tennessee 5 50 10.0 18 0 11/ 2 at Tennessee 5 50 10.0 18 0 11/ 9 vs. KANSAS CITY 4 112 28.0 75 0 11/10 vs. TENNESSEE 8 158 19.8 35 0 11/23 at Cincinnati 5 106 21.2 46 0 11/30 vs. BAŁTIMORE 4 93 23.3 44 0 12/ 7 vs. NEW ENGŁAND 5 51 10.2 16 0 12/14 at Buffało 2 51 25.5 40 </td <td>8/31</td> <td>at Bałtimore</td> <td>6</td> <td>106</td> <td>17.7</td> <td>284</td> <td>2</td> <td></td>	8/31	at Bałtimore	6	106	17.7	284	2	
10/12 vs. PHILADELPHIA 5 51 10.2 21 0 10/19 at Dallas 2 13 6.5 7t 1 10/26 at Pittsburgh 4 50 12.5 15 0 11/ 2 at Tennessee 5 50 10.0 18 0 11/ 9 vs. KANSAS CITY 4 112 28.0 75 0 11/16 vs. TENNESSEE 8 158 19.8 35 0 11/23 at Cincinnati 5 106 21.2 46 0 11/30 vs. BALTIMORE 4 93 23.3 44 0 12/ 7 vs. NEW ENGLAND 5 51 10.2 16 0 12/14 at Buffalo 2 51 25.5 40 0 12/21 at Oakland 6 93 15.5 40 0 12/21 at Oakland 6 93 15.5 40	8/31 9/ 6	at Bałtimore vs. NEW YORK GIANTS	6 8	106 117	17.7 14.6	28ŧ 14	2 0	
10/19 at Dallas 2 13 6.5 7t 1 10/26 at Pittsburgh 4 50 12.5 15 0 11/ 2 at Tennessee 5 50 10.0 18 0 11/ 9 vs. KANSAS CITY 4 112 28.0 75 0 11/16 vs. TENNESSEE 8 158 19.8 35 0 11/23 at Cincinnati 5 106 21.2 46 0 11/30 vs. BAŁTIMORE 4 93 23.3 44 0 12/ 7 vs. NEW ENGŁAND 5 51 10.2 16 0 12/14 at Buffało 2 51 25.5 40 0 12/21 at Oakland 6 93 15.5 40 0 Totals 82 *1,324 16.1 75 4	8/31 9/ 6 9/22	at Baltimore vs. NEW YORK GIANTS vs. PITTSBURGH	6 8 10	106 117 164	17.7 14.6 16.4	28t 14 41	2 0 1	
10/26 at Pittsburgh 4 50 12.5 15 0 11/ 2 at Tennessee 5 50 10.0 18 0 11/ 9 vs. KANSAS CITY 4 112 28.0 75 0 11/16 vs. TENNESSEE 8 158 19.8 35 0 11/23 at Cincinnati 5 106 21.2 46 0 11/30 vs. BAŁTIMORE 4 93 23.3 44 0 12/ 7 vs. NEW ENGŁAND 5 51 10.2 16 0 12/14 at Buffało 2 51 25.5 40 0 12/21 at Oakłand 6 93 15.5 40 0 Totals 82 *1,324 16.1 75 4	8/31 9/ 6 9/22 9/28	at Bałtimore vs. NEW YORK GIANTS vs. PITTSBURGH at Washington	6 8 10 4	106 117 16 4 52	17.7 14.6 16.4 13.0	28t 14 41 22	2 0 1 0	
11½ 2 at Tennessee 5 50 10.0 18 0 11½ 9 vs. KANSAS CITY 4 112 28.0 75 0 11½16 vs. TENNESSEE 8 158 19.8 35 0 11½23 at Cincinnati 5 106 21.2 46 0 11½30 vs. BAŁTIMORE 4 93 23.3 44 0 12½ 7 vs. NEW ENGŁAND 5 51 10.2 16 0 12½14 at Buffalo 2 51 25.5 40 0 12½21 at Oakkand 6 93 15.5 40 0 Totals 82 *1,324 16.1 75 4	8/31 9/ 6 9/22 9/28 10/ 5	at Baltimore vs. NEW YORK GIANTS vs. PITTSBURGH at Washington vs. CINCINNATI	6 8 10 4 4	106 117 164 52 57	17.7 14.6 16.4 13.0 14.3	28t 14 41 22 24	2 0 1 0	
11/ 2 at Tennessee 5 50 10.0 18 0 11/ 9 vs. KANSAS CITY 4 112 28.0 75 0 11/16 vs. TENNESSEE 8 158 19.8 35 0 11/23 at Cincinnati 5 106 21.2 46 0 11/30 vs. BAŁTIMORE 4 93 23.3 44 0 12/ 7 vs. NEW ENGŁAND 5 51 10.2 16 0 12/14 at Buffało 2 51 25.5 49 0 12/21 at Oakłand 6 93 15.5 49 0 Totals 82 *1,324 16.1 75 4	8/31 9/6 9/22 9/28 10/5 10/12	at Baltimore vs. NEW YORK GIANTS vs. PITTSBURGH at Washington vs. CINCINNATI vs. PHILADELPHIA	6 8 10 4 4 5	196 117 164 52 57 51	17.7 14.6 16.4 13.0 14.3 10.2	28t 14 41 22 24 21	2 9 1 9 9	
11/16 vs. TENNESSEE 8 158 19.8 35 0 11/23 at Cineinnati 5 106 21.2 46 0 11/39 vs. BAŁTIMORE 4 93 23.3 44 0 12/ 7 vs. NEW ENGŁAND 5 51 10.2 16 0 12/14 at Buffało 2 51 25.5 40 0 12/21 at Oakłand 6 93 15.5 40 0 Totals 82 *1,324 16.1 75 4	8/31 9/6 9/22 9/28 10/5 10/12	at Baltimore vs. NEW YORK GIANTS vs. PITTSBURGH at Washington vs. CINCINNATI vs. PHILADELPHIA at Dallas	6 8 10 4 4 5	106 117 164 52 57 51	17.7 14.6 16.4 13.0 14.3 10.2 6.5	28t 14 41 22 24 21	2 9 1 9 9 9	
11/16 vs. TENNESSEE 8 158 19.8 35 0 11/23 at Cineinnati 5 106 21.2 46 0 11/39 vs. BAŁTIMORE 4 93 23.3 44 0 12/ 7 vs. NEW ENGŁAND 5 51 10.2 16 0 12/14 at Buffało 2 51 25.5 40 0 12/21 at Oakłand 6 93 15.5 40 0 Totals 82 *1,324 16.1 75 4	8/31 9/ 6 9/22 9/28 10/ 5 10/12 10/19	at Bałkimore vs. NEW YORK GIANTS vs. PITTSBURGH at Washington vs. CINCINNATI vs. PHILADELPHIA at Dallas at Pittsburgh	6 8 10 4 4 5 2	196 117 164 52 57 51 13	17.7 14.6 16.4 13.0 14.3 10.2 6.5 12.5	28t 14 41 22 24 21 7t 15	2 0 1 0 0 0 1	
11/23 at Gineinnati 5 106 21.2 46 9 11/30 vs. BAŁTIMORE 4 93 23.3 44 9 12/ 7 vs. NEW ENGŁAND 5 51 10.2 16 9 12/14 at Buffało 2 51 25.5 40 9 12/21 at Oakłand 6 93 15.5 40 9 Totals 82 *1,324 16.1 75 4	8/31 9/ 6 9/22 9/28 10/ 5 10/12 10/19 10/26 11/ 2	at Bałkimore vs. NEW YORK GIANTS vs. PITTSBURGH at Washington vs. CINCINNATI vs. PHILADELPHIA at Bałkas at Pittsburgh at Tennessee	6 8 10 4 5 2 4 5	196 117 164 52 57 51 13 50	17.7 14.6 16.4 13.0 14.3 10.2 6.5 12.5	28t 14 41 22 24 21 7t 15	2 0 1 0 0 0 1 0	
11/30 vs. BAŁTIMORE 4 93 23.3 44 0 12/ 7 vs. NEW ENGŁAND 5 51 10.2 16 0 12/14 at Buffało 2 51 25.5 40 0 12/21 at Oakłand 6 93 15.5 40 0 Totals 82 *1,324 16.1 75 4	8/31 9/6 9/22 9/28 10/5 10/12 10/19 10/26 11/2	at Baltimore vs. NEW YORK GIANTS vs. PITTSBURGH at Washington vs. CINCINNATI vs. PHILADELPHIA at Dallas at Pittsburgh at Tennessee vs. KANSAS CITY	6 8 10 4 5 2 4 5	196 117 164 52 57 51 13 59 59	17.7 14.6 16.4 13.0 14.3 10.2 6.5 12.5 10.0 28.0	28t 14 41 22 24 21 7t 15 18	2 9 1 9 9 1 9	
12/ 7 vs. NEW ENGLAND 5 51 10.2 16 0 12/14 at Buffalo 2 51 25.5 40 0 12/21 at Oakland 6 93 15.5 40 0 Totals 82 *1,324 16.1 75 4	8/31 9/6 9/22 9/28 10/5 10/12 10/19 10/26 11/2 11/9	at Baltimore vs. NEW YORK GIANTS vs. PITTSBURGH at Washington vs. GINGINNATI vs. PHILADELPHIA at Dallas at Pittsburgh at Tennessee vs. KANSAS GITY vs. TENNESSEE	6 8 10 4 5 2 4 5 4 8	196 117 164 52 57 51 13 59 59 112	17.7 14.6 16.4 13.0 14.3 10.2 6.5 12.5 10.0 28.0 19.8	28t 14 41 22 24 21 7t 15 18 75 35	2 9 1 9 9 1 9 9	
12/14 at Buffale 2 51 25.5 40 0 12/21 at Oakland 6 93 15.5 40 0 Totals 82 *1,324 16.1 75 4	8/31 9/6 9/22 9/28 10/5 10/12 10/19 10/26 11/2 11/9 11/16	at Baltimore vs. NEW YORK GIANTS vs. PITTSBURGH at Washington vs. CINCINNATI vs. PHILADELPHIA at Dallas at Pittsburgh at Tennessee vs. KANSAS CITY vs. TENNESSEE at Cincinnati	6 8 10 4 5 2 4 5 4 5 5	196 117 164 52 57 51 13 59 59 112 158 196	17.7 14.6 16.4 13.0 14.3 10.2 6.5 12.5 10.0 28.0 19.8 21.2	28t 14 41 22 24 21 7t 15 18 75 35	2 9 1 9 9 1 9 9 9	
12/21 at Oakland 6 93 15.5 40 0 Totals 82 *1,324 16.1 75 4	8/31 9/6 9/22 9/28 10/5 10/12 10/19 10/26 11/2 11/9 11/16 11/23	at Baltimore vs. NEW YORK GIANTS vs. PITTSBURGH at Washington vs. CINCINNATI vs. PHILADELPHIA at Dallas at Pittsburgh at Tennessee vs. KANSAS CITY vs. TENNESSEE at Gineinnati vs. BALTIMORE	6 8 10 4 5 2 4 5 4 8 5 4	196 117 164 52 57 51 13 59 59 112 158 196 93	17.7 14.6 16.4 13.0 14.3 10.2 6.5 12.5 10.0 28.0 19.8 21.2 23.3	28t 14 41 22 24 21 7t 15 18 75 95 46 44	2 0 1 0 0 0 0 0 0 0 0 0	
Totals 82 *1,324 16.1 75 4	8/31 9/6 9/22 9/28 10/5 10/12 10/19 10/26 11/2 11/4 11/43 11/30 12/7	at Baltimore vs. NEW YORK GIANTS vs. PITTSBURGH at Washington vs. GINGINNATI vs. PHILADELPHIA at Dallas at Pittsburgh at Tennessee vs. KANSAS CITY vs. TENNESSEE at Gineinnati vs. BALTIMORE vs. NEW ENGLAND	6 8 10 4 4 5 2 4 5 4 5 4 5 4 5	196 117 164 52 57 51 13 59 59 112 158 196 93 51	17.7 14.6 16.4 13.0 14.3 10.2 6.5 12.5 10.0 28.0 19.8 21.2 23.3 10.2	28t 14 41 22 24 21 7t 15 18 75 95 46 44 16	2 9 1 9 9 9 9 9 9	
	8/31 9/6 9/22 9/28 10/5 10/19 10/26 11/2 11/9 11/123 11/30 11/30 12/7	at Baltimore vs. NEW YORK GIANTS vs. PITTSBURGH at Washington vs. CINCINNATI vs. PHILADELPHIA at Dallas at Pittsburgh at Tennessee vs. KANSAS CITY vs. TENNESSEE at Cincinnati vs. BALTIMORE vs. NEW ENGLAND at Buffalo	6 8 10 4 4 5 2 4 5 4 5 4 5 2	196 117 164 52 57 51 13 59 50 112 158 196 93 51	17.7 14.6 16.4 13.0 14.3 10.2 6.5 12.5 10.0 28.0 19.8 21.2 23.3 10.2 25.5	28t 14 41 22 24 21 7t 15 18 75 35 46 44 16 40	2 9 1 9 9 9 9 9 9 9 9	
	8/31 9/6 9/22 9/28 10/52 10/52 10/19 10/26 11/26 11/29 11/39 11/39 11/39 12/7	at Baltimore vs. NEW YORK GIANTS vs. PITTSBURGH at Washington vs. CINCINNATI vs. PHILADELPHIA at Dallas at Pittsburgh at Tennessee vs. KANSAS CITY vs. TENNESSEE at Cincinnati vs. BALTIMORE vs. NEW ENGLAND at Buffalo	6 8 10 4 5 2 4 5 4 5 4 5 2 6	196 117 164 52 57 51 13 59 59 112 158 196 93 51 51	17.7 14.6 16.4 13.0 14.3 10.2 6.5 12.5 10.0 28.0 19.8 21.2 23.3 10.2 25.5 15.5	28t 14 41 22 24 21 7t 15 18 75 35 46 44 16 40 40	2 9 1 9 9 9 9 9 9 9 9 9	

12/23	at N.Y. GIANTS	0	0	0.0	0	0	
	at Cineinnati	9	20	6. 4	13		
12/10 12/17	vs. ARIZONA	8	147 58	18. 4	65ŧ	1 1	
12/ 3	vs. CLEVELAND	6	104	17.3	53	0	
11/26	vs. TENNESSEE	3	4 5	15.0	15	0	
11/19	at Pittsburgh	6	85	14.2	21	0	
11/12	vs. SEATTLE	10	117	11.7	34	0	
10/22	at Dallas		ive (h amstrin			Ŭ	
10/10	vs. WASHINGTON	2	17	8.5	12	0	
10/16	at Tennessee	1	9	9.0	9	9	
10⊁ 1 10⊁ 8	vs. BALTIMORE	∠ 8	20 95	11.9	22	0	
9∤25 10⊬ 1	at Indianapolis	9 2	132 20	14.7 10.0	31 12	9	
9∤17 o√25		6 9	41 192	6.8 14 7	13 91	9 2	
9/10 0/17	at Bałtimore vs. CINCINNATI	15 6	291	19.4	45t	3	
9/3	at Cleveland	6	52	8.7	16	1	
	ECEIVING	NO	YDS	AVG	LG	TD	
	ason totals	10	228	22.8	70t	2	_
1/23	vs. TENNESSEE	5	92	18.4	37	9	
1/15	vs. MIAMI	5	136	27.2	70t	2	_
Totals	vs. GINGININATI	%116	*1,636	14.1	62	*6	_
12∤26 1∤ 2	at Tennessee vs. CINCINNATI	4 14	104 165	26.0 11.8	62 20	9 9	
12/19	at Cleveland	8	134	16.8	34	0	
12/13	vs. DENVER	5	55	11.0	25	0	
12/ 2	vs. PITTSBURGH	10	124	12.4	28	1	
11/28	at Bałtimore	10	132	13.2	22	1	
11/21	vs. NEW ORLEANS	9	220	24.4	57	1	
11/14	vs. BAŁTIMORE	7	52	7.4	11	0	
11/ 7	at Atlanta	4	77	19.3	44t	1	
10/31	at Cincinnati	8	89	11.1	23	1	
10/17	vs. CŁEVEŁAND	6	62	10.3	14	0	
10/ 3	at NEW YORK JETS	3	21	7.0	11	0	
9r≥0 10/-3	at Pittsburgh	2	129	9.0	26 15	0	
9∤19 9∤26	at Carolina vs. TENNESSEE	10 10	115 129	11.5	18 28	9 1	
9/12		6 10	139	23.2 11.5	57 19	0	
	VS. SAN FRANCISCO	NO	YDS	AVG	LG 57	TD	
4000 =	EOEN/INIO	NO	V200	41/0			
Postse	ason totals	10	160	16.0	52t	3	
1/10	at New York Jets	5	104	20.8	52t	2	
1/ 3	vs. NEW ENGLAND	5	56	11.2	37t	1	
Totals		*78	*1,182	15.2	72t	#8	_
12/28	vs. PITTSBURGH	3	62	20.6	42	Ö	
12/20	at Minnesota	3	20	6.7	9	õ	
12/13	vs. TENNESSEE	6	103	17.2	38	9	
12/ 6	vs. DETROIT	7	112	16.0	37	1	
11/22	at Cincinnati	3 7	110	15.7	50	1	
11/22	at Pittsburgh	ř 5	r∠ 71	14.2	33t	1	
11/15	vs. CINCINNATI vs. TAMPA BAY	4 7	44 72	11.0 10.3	18 t 19	1 0	
11⊁ 1 11⊁ 8	at Bałtimore	4 4	75 44	18.8	37t	1 1	
10/25	at Denver	8	121	15.1	31 974	0	
10/18	at Buffalo	5	42	8.4	11	0	
10/12	vs. MIAMI	1	41	41.0	41	0	
9/27	at Tennessee	3	46	15.3	30	0	
9/20	vs. BAŁTIMORE	2	116	58.0	72t	1	
9/13	vs. KANSAS CITY	4	57	14.3	22	1	
	at Chicago	9	90	10.0	20	1	
9/ 6	ot Chicogo	_					



2001	RECEIVING	NO	YDS	AVG	LG	TD	
9/ 9	vs. PITTSBURGH	8	126	15.8	34t	2	
9/23	vs. TENNESSEE	7	87	12.4	28	0	
9/30	vs. CŁEVEŁAND	9	88	9.8	24	0	
10⊬ 7	at Seattle	6	70	11.7	21	0	
10/18	vs. BUFFAŁ⊙	6	49	8.2	22	0	
10/28	at Bałtimore	7	119	17.0	35t	1	
11/ 4	at Tennessee	7	120	17.1	30	0	
11/11	vs. CINCINNATI	8	63	7.9	13	1	
11/18	at Pittsburgh	5	68	13.6	21	0	
11/25	vs. BALTIMORE	7	60	8.6	16	1	
12/ 3	vs. GREEN BAY at Cincinnati	8	116 119	14.5	23	9 1	
12⊬ 9 12⊬16	at Cincinnati at Cleveland	9 5	52	13.2 10. 4	22 19	1	
12/10	at Minnesota	8	122	15.3	34	9	
12/20	vs. KANSAS CITY	5	51	10.2	14	9	
1/ 6		7	63	9.0	22	1	
Totals	at Officago	*112	*1,373	12.3	35t	*8	
			,-				
	RECEIVING	NO	YDS	AVG	LG	TD	
9/8	vs. INDIANAPOLIS	8	104	13.0	23	0	
9/15	at Kansas City	5	83	16.6	37t	1	
9/29	vs. NEW YORK JETS	1	10	10.0	10	9	
10/ 6	vs. PHILADELPHIA	4 4	91	22.8	47	0	
10/ 13 10/20		4 7	49	12.3 9.0	22 24	0 0	
10/27	at Bałtimore vs. HOUSTON	<i>r</i> 4	63 80	20.0	25ŧ	1	
11/ 3	at N.Y. Giants	10	123	12.3	32	i	
11/10	vs. WASHINGTON	5	68	13.6	20	9	
11/17	at at Houston	6	70	11.7	21	1	
11/24	at Dallas	8	90	11.3	26	9	
12/ 1	vs. PITTSBURGH	3	26	8.7	12	1	
12/ 8	vs. CLEVELAND	2	23	11.5	17	9	
12/15	at Cincinnati	7	98	14.0	26ŧ	1	
12/22	vs. TENNESSEE	3	14	4.7	7	1	
12/29	at Indianapolis	3	35	11.7	21	9	
Totals		*80	*1,027	12.8	47	*7	
2003	RECEIVING	NO	YDS	AVG	LG	TD	
9/ 7	at Carolina	Sı	ıspended				
9/14	vs. BUFFAŁ⊙	Sı	ıspended				
9/21	at Indianapolis	Sı	ıspended				
9/28	at Houston		ıspended				
10/5	vs. SAN DIEGO	8	137	17.1	36	0	
10/12	vs. MIAMI	6	65	10.8	21	0	
10/26	vs. TENNESSEE	3	60	20.0	49t	1	
11∮ 2 11∮ 9	at Bałtimore vs. INDIANAPOŁIS	5 4	72 87	14.4	27 43t	9 1	
11/16	at TENNESSEE	1	5	21.8 5.0	5	9	
11/13	at New York Jets	6	63	10.5	20	9	
11/30	vs. TAMPA BAY	10	136	13.6	48t	1	
12/ 7	vs. HOUSTON	3	58	19.3	32t	i	
12/14	at New England	2	73	36.5	67	9	
12/21	vs. NEW ORLEANS	2	16	8.0	11	0	
12/28	at Atlanta	4	33	8.3	11	0	
Totals		*54	*805	14.9	67	*4	
2004	RECEIVING	NO	YDS	AVG	LG	TD	
9/12	at Buffalo	4	83	20.8	45	0	
9/19	vs. DENVER	3	69	23.0	31	0	
9/26	at Tennessee	3	58	19.3	25	0	
10⊬3 10⊭10	vs. INDIANAPOLIS	3 8	59	19.7	40	1	
ו של וש	at San Diego	o	113	14.1	28	0	50
				Service Line	-	AND DESCRIPTION OF THE PERSON NAMED IN	and the last of

Totals		*74	*1.172	*15.8	65	*6	
_1⊁ 2	at Oakland	3	22	7.3	9	9	
12/26	vs. HOUSTON	2	17	8.5	12	0	
12/19	at Green Bay	4	87	21.8	31ŧ	2	
12/12	vs. CHICAGO	6	85	14.2	31ŧ	1	
12/ 5	vs. PITTSBURGH	4	52	13.0	19	0	
11/28	at Minnesota	4	68	17.0	43	0	
11/21	vs. TENNESSEE	2	29	14.5	18	0	
11/14	vs. DETROIT	7	109	15.6	36ŧ	1	
10/31	at Houston	*9	*117	13.0	28	0	
10/24	at Indianapolis	5	113	22.6	65	1	
10/17	vs. KANSAS CITY	7	91	13.0	30	0	

^{*} Team leader # Team record % NFL leader

JI	MMY SMITH'S	100-Y/	ARD R	ECEIVI	NG GA	AMES	5
DATE	OPPONENT	NO	YDS	AVG	LG	TD	W/L
10/13/96	vs. N.Y. Jets	5	135	27.0	62	1	W
11/24/96	at Bałtimore	8	131	16. 4	39	0	W
12/1/96	vs. Cineinnati	7	162	23.1	49	0	W
12/15/96	vs. Seattle	8	124	15.5	39t	2	W
8/31/97	at Bałtimore	6	106	17.7	28t	2	W
9/7/97	vs. N.Y. Giants	8	117	14.6	14	0	W
9/22/97	vs. Pittsburgh	10	164	16. 4	41	1	W
11/9/97	vs. Kansas City	4	112	28.0	75	0	W
11/16/97	vs. Tennessee	8	158	19.8	35	0	W
11/23/97	at Cineinnati	5	106	21.2	46	0	Ŀ
9/20/98	vs. Bałtimore	2	116	58.0	72t	1	W
10/25/98	at Denver	8	121	15.1	31	0	Ŀ
11/29/98	at Cincinnati	7	110	15.7	50	1	W
12/6/98	vs. Detroit	7	112	16.0	37	1	W
12/13/98	vs. ¥ennessee	6	103	17.2	38	0	Ŀ
1/10/99	at New York Jets (play	offs) 5	104	20.8	52t	2	Ł
9/12/99	vs. San Francisco	[′] 6	139	23.2	57	0	W
9/19/99	at Carolina	10	115	11.5	18	0	W
9/26/99	vs. Tennessee	10	129	12.9	28	1	Ł
11/21/99	vs. New Orleans	9	220	24.4	57	1	W
11/28/99	at Bałtimore	10	132	13.2	22	1	W
12/2/99	vs. Pittsburgh	10	124	12.4	28	1	₩
12/19/99	at Cleveland	8	134	16.8	34	0	₩
12/26/99	at Tennessee	4	104	26.0	62	Ö	Ŀ
1/2/00	vs. Cincinnati	14	165	11.8	20	0	₩
1/15/00	vs. Miami (playoffs)	5	136	27.2	70t	2	W
9/10/00	at Baltimore	15	291	19.4	45t	3	Ŀ
9/25/00	at Indianapolis	9	132	14.7	31	2	Ŀ
11/12/00	vs. Seattle	10	117	11.7	34	0	Ē
12/3/00	vs. Cleveland	6	104	17.3	53	0	W
12/10/00	vs. Arizona	8	147	18.4	65t	1	W
9/9/01	vs. Pittsburgh	8	126	15.8	341	2	W
10/28/01	at Baltimore	7	119	17.0	35t	1	Ŀ
11/4/01	at Tennessee	7	120	17.1	30	0	Ŀ
12/3/01	vs. Green Bay	8	116	14.5	23	õ	Ē
12/9/01	at Cincinnati	9	119	13.2	22	1	W
12/23/01	at Minnesota	8	122	15.3	34	0	W
9/8/02	vs. Indianapolis	8	104	13.0	23	õ	Ŀ
11/3/02	at New York Giants	10	123	12.3	32	1	Ē
10/5/03	vs. San Diego	8	137	17.1	36	9	w
11/30/03	vs. Tampa Bay	10	136	13.6	48t	1	W
10/10/04	at San Diego	8	113	14.1	28	9	Ŀ
10/24/04	at Indianapolis	5	113	22.6	65	1	W
10/31/04	at Houston	9	117	13.0	28	9	Ŀ
11/14/04	vs. Detroit	7	109	15.6	36t	1	w
11/17/04	vo. Delion	,	100	13.0	301	'	* *

@ AFC leader



JIMMY SMITH'S RECEIVING VS. THE NFL

OPPONENT	GAMES	NO	YDS	AVG	LG	TD
Arizona	1	8	147	18. 4	65ŧ	1
Atlanta	3	13	185	14.2	44t	1
Bałtimore	14	93	1 ;4 79	15.9	72t	10
Buffalo	4	17	225	13.2	45	0
Carolina	2	14	179	12.8	26	1
Chicago	4	22	238	10.8	31t	3
Cineinnati	15	95	1;214	12.8	50	8
Cleveland	9	44	542	12.3	53	2
Dallas	2	10	103	10.3	26	1
Denver	4	18	284	15.8	31	1
Detroit	3	15	230	15.3	37	2
Green Bay	3	12	203	16.9	31ŧ	2
Houston	5	24	342	14.3	32ŧ	3
Indianapolis	7	39	609	15.6	65	6
Kansas City	5	25	394	15.8	75	2
Miami	2	7	106	15.1	41	0
Minnesota	3	15	210	14.0	43	0
New England	3	13	219	16.8	67	1
New Orleans	3	18	297	16.5	57	1
New York Giants	3	18	240	13.3	32	1
New York Jets	5	15	229	15.3	62	1
Oakland	3	13	170	13.1	40	0
Philadelphia	2	9	142	15.8	47	0
Pittsburgh	16	75	1;005	13. 4	42	6
St. Louis	1	7	65	9.3	14	0
San Diego	2	16	250	15.6	36	0
San Francisco	1	6	139	23.2	57	0
Seattle	4	25	320	12.8	39ŧ	2
Tampa Bay	3	18	224	12. 4	48t	1
Tennessee/Houston		77	1,137	14.8	62t	4
Washington	3	11	137	12.5	22	0

JIMMY SMITH VS. HALL OF FAME WIDE RECEIVERS

Jimmy Smith completed his ninth season with the Jaguars (he had no catches in his first two years with the Dallas Cowboys); and already has more receptions and more receiving yards than 17 of the 20 wide receivers who have been inducted into the Pro Football Hall of Fame.

PLAYER	TEAMS	YEARS	REC	YARDS	AVG	TD
Steve Largent	Seattle	1976-89	819	13;089	16.0	100
Jimmy Smith	Dallas, Jax.	1992-93,95-04	792	11,264	14.2	61
James Lofton	G.B.; Rai.; Buf.; Ram; Phi.	1978-93	764	14;004	18.3	75
Charlie Joiner	Hou.; Cin.; S.D.	1969-86	750	12;146	16.2	65
Charley Taylor	Washington	1964-77	649	9;110	14.0	79
Don Maynard	NYG; NYJ; St.L.	1958-73	633	11;834	18.7	88
Raymond Berry	Bałtimore	1955-67	631	9;274	14.7	68
Fred Biletnikoff	Oakland	1965-78	589	8;974	15.2	76
Lance Alworth	S.D.; Dallas	1962-72	542	10;266	18.9	85
John Stallworth	Pittsburgh	1974-87	537	8;723	16.2	63
Bebby Mitchell	Cłev.; Wash.	1958-68	521	7;954	15.3	65
Temmy McDenald	Phil.; Dal.; St.L.; Att.	1957-68	495	8;410	17.0	84
Don Hutson	Green Bay	1935-45	488	7;991	16. 4	99
Paul Warfield	€lev.; Miami	1964-77	427	8;565	20.1	85
Tom Fears	Ł.A. Rams	1948-56	400	5;397	13.4	38
Ełroy Hirseh	Ł.A. Rams	1949-57	387	7;029	18.2	60
Pete Pihos	Philadelphia	1947-55	373	5;619	15.1	61
Dante Łavelli	Cleveland	1946-56	386	6;488	16.8	62
Frank Gifford	N.Y. Giants	1952-60;62-64	367	5;434	14.8	43
Lenny Moore	Bałtimore	1956-67	363	6;039	16.6	48
Lynn Swann	Pittsburgh	1974-82	336	5;462	16.3	51



VETERANS



HEIGHT: 6-3 WEIGHT: 210

COLLEGE: VIRGINIA TECH BIRTHDATE: JULY 31, 1978

BIRTHPLACE: WINTER HAVEN, FLORIDA
HOW ACQUIRED: VETERAN FREE AGENT 2003

NFL EXPERIENCE: 5TH YEAR



41 NICK SORENSEN SAFETY

GAMES PLAYED/STARTED: 2001 (7/0, 3/0), 2002 (16/0), 2003 (14/0), 2004 (16/0)

NFL TOTALS: 53 games, 0 starts

JAGUARS TOTALS: 30 games, 0 starts POSTSEASON TOTALS: 3 games, 0 starts

TRANSACTIONS: Signed as an undrafted rookie free agent by Miami on 4/26/01 ... Waived by Miami on 8/28/01 ... Signed by St. Louis on 10/16/01 ... Waived by St. Louis on 9/1/03 ... Signed as a veteran free agent on 9/17/03.

PRO: Tremendous athlete and special teams performer who led his teams in special teams tackles two consecutive seasons, first with St. Louis in 2002 and with the Jaguars in 2003, and finished tied for third with the Jaguars in 2004 ... Named special teams captain for the 2004 season by his teammates along with Fred Taylor (offensive captain) and Mike Peterson (defensive captain) ... Signed by the Jaguars on Sept. 17 after three seasons with the Rams ... Played in Super Bowl XXXVI in 2001 with the Rams ... Quarterback in college, moved to safety and has the ability to play wide receiver ... Signed with Rams on Oct. 16, 2001 as a free agent after spending three weeks on the practice squad ... Spent the 2001 training camp with the Dolphins after being signed as an undrafted rookie free agent on Apr. 26 ...

2004: Played in all 16 games after being named the team's special teams captain for the season ... Finished tied for third on the team with 12 tackles and forced one fumble against Pittsburgh on Dec. 5 ... Played in 50th career game against Chicago on Dec. 12, recording one tackle ... In team's win in Lambeau Field against Green Bay on Dec. 19 totaled two tackles and recovered the onside kick to seal the victory ... Saw action on six plays on defense replacing an injured

Deon Grant against Houston on Dec. 26 ... Played in 30th game for Jacksonville in the season finale at Oakland on Jan. 2,

CAT FACTS

- Moved to linebacker and safety final two seasons at Virginia Tech after playing quarterback
- Nick was voted special teams captain by his teammates for the 2004 season

on special teams and for one play on defense ...

2003: Signed by the Jaguars in Week 3 ... Played in 14 games serving as the team's special teams captain in nine of the last 10 games of the season ... Made an immediate impact with two tackles in each of the first two games at Indianapolis and at Houston ... Had a game-high three special teams tackles at Tennessee on Nov. 11 ... Recovered an onside kick against Tampa Bay on Nov. 30 ... Finished with a season-high four tackles vs. Houston on Dec. 7 and three tackles against New Orleans in home finale on Dec. 21 ... Twelve of 19 tackles came against AFC South rivals ...

2002: One of Rams' most valuable special teams performers ... Played in 16 games, finishing with a team-best 24 special teams tackles ... Also made four



tackles (two solo) on defense ... Made at least two special teams tackles in seven games, leading or tying for the team-lead five times ... In season opener at Denver (9/8) downed a punt on the three-yard line ... Saw first NFL action on defense vs. Seattle (10/20) with four tackles (two solo) and one tackle for a loss ... Tied for teamlead with three special teams tackles vs. Chicago (11/18) ... Collected a career-high four special teams tackles in season finale vs. San Francisco (12/30) ...

2001: Played in seven regular season and three postseason games on special teams ... Collected four special teams tackles in regular season and two in playoffs ... Tied for team lead and collected career-high three special teams tackles at New Orleans 12/17 ... Made two special teams tackles in NFC Championship Game vs. Philadelphia 1/27 ... Originally signed as an undrafted rookie free agent by the Miami Dolphins on Apr. 26.

COLLEGE: Four-year letterman for Virginia Tech who started at safety and linebacker each of his final two seasons ... Posted 117 total tackles, including 10 for loss, four sacks and an interception in his collegiate career ... Began career as a quarterback, and saw time at that spot as a reserve over his first two seasons ... Completed 42 of 80 passes for 446 yards with four touchdowns and nine interceptions ... Started 11 games at linebacker as a senior ... Finished season with 42 total tackles (25 solo) with five tackles for loss

and one sack ... In junior season took over starting duties at free safety in preseason practice and started 11 contests ... Compiled 70 tackles with three sacks and two tackles for loss ... Began season on defense as sophomore ... Moved to quarterback mid-way through the season ... Started three games and completed 31 of 59 passes for 306 yards, two touchdowns, and six interceptions ... Also carried 43 times for 93 yards ... Won backup quarterback duties as freshman ... Played in five games, completing 11 of 21 passes for 140 yards and two touchdowns with three interceptions ... Redshirted as true freshman ... Graduated with a degree in marketina.

PERSONAL: Single ... Lives in Vienna, Va. ... Lettered three years as a quarterback, defensive back, punter, kicker and long snapper at George C. Marshall High in Vienna, Va. ... Also played forward on the basketball team for three years and shortstop and outfield on the baseball team ... Has done charity work with Athletes in Action ... A permanent fixture in Jacksonville community during the season ... Makes frequent visits to schools and participated in Jaguars Reader's proaram celebration and Jaquars Foundation's Playbooks ... Actively supports team community initiatives ... Participates in charity golf tournaments ... Actively supports the charitable efforts of his teammates ... Enjoys playing the guitar ... Full name: Nicholas Carl Sorensen.

NICK SORENSEN'S NFL STATISTICS

REGULAR SEASON									
TACKLES	GP/GS	TKL	SOLO	ASST	ST	SACKS	FF	FR	
2001 St. Louis	7∤ 0	0	0	0	4	0	0	0	
2002 St. Louis	16∤ 0	4	2	2	24	0	0	0	
2003 Jacksonville	14/0	0	0	0	19	0	0	0	
2004 Jacksonville	16∤ 0	0	0	0	12	0	1	Θ	
NFL totals: 4 years	53/ 0	4	2	2	59	0	1	0	
Jaquars totals: 2 vrs	30/0	0	0	0	31	0	1	0	

ADDITIONAL STATISTICS: Recovered onsides kick vs. TB in 2003; Recovered onsides kick at GB in 2004

POSTSEASON										
TACKLES	GP/GS	TKL	SOLO	ASST	ST	SACKS	FF	FR		
2001 St Fauls	3∤ 6	9	9	9	2	Θ	9	Θ		



HEIGHT: 6-4 WEIGHT: 295

COLLEGE: SAGINAW VALLEY STATE

BIRTHDATE: AUGUST 18, 1975

BIRTHPLACE: INDIANAPOLIS, INDIANA

HOW ACQUIRED: FIRST-YEAR FREE AGENT 2000

NFL EXPERIENCE: 6TH YEAR



95 PAUL SPICER DEFENSIVE END

GAMES PLAYED/STARTED: 1998 (CFL), 1999 (2/0), 2000 (3/0), 2001 (16/4), 2002 (16/4), 2003 (16/1), 2004 (2/2)

NFL TOTALS: 55 games, 11 starts

JAGUARS TOTALS: 53 games, 11 starts

TRANSACTIONS: Signed as an undrafted rookie free agent by Seattle on 4/28/98 ... Waived by Seattle on 8/26/98 ... Signed by Detroit on 2/23/99 ... Waived by Detroit on 8/23/00 ... Signed as a free agent on 8/30/00.

PRO: Underrated pass rusher who played in all 48 games from 2001 to 2003 including nine starts, before missing 14 games last season after being placed on injured reserve ... Started first two games before suffering a fractured right leg in Week 2 against the Broncos ... Started first four games of 2001 when Tony Brackens was injured, final four games of 2002 and in the season-finale in 2003, and played in DE rotation rest of the time ... Regarded as a pass rusher, and has knack to make big plays ... Caught first career interception in 2003, joining Brackens as the only two Jaguars defensive linemen with a regular season interception ... Spent parts of the 1998-2000 seasons playing in Seattle, Saskatchewan, Detroit and Jacksonville ... On Lions' 53-man roster and practice squad for parts of the 1999 season ... Played portions of the 1998 season with the Saskatchewan Rough Riders of the Canadian Football League after being released by Seattle in training camp ... Has career totals of 55 games played, with 134 tackles, seven sacks, one interception, two forced fumbles and two fumble recoveries ...

2004: Played in first two games before being placed on injured reserve on Sept. 23 ... Ended streak of 50 consecutive games played for Jacksonville ... Recorded seven tackles and three quarterback pressures ... Started game against Denver on Sept. 19 and played 43 snaps before fracturing right leg in third quarter ...

2003: Played in all 16 games for the third consecutive year, a streak of 48 consecutive

games for the Jaguars ... Started the season finale at Atlanta for injured Tony Brackens. Recorded 37 tackles (24 solo) and one fumble recovery ... Had first career interception against Houston on Dec. 7 and

CAT FACT

In his spare time, Paul enjoys practicing Wing Chun Kung Fu, a form of Southern Chinese Martial Arts

marked only the second time in franchise history that a defensive lineman intercepted a pass, joining Tony Brackens ... Did not have a sack for the first time in three seasons but did register 21 quarterback pressures, along with five tackles for a loss ... Added five passes defensed ... Tallied five tackles against Tennessee on Oct. 26 ... At New England on Dec. 14 had two assisted tackles and recovered a fumble ... In the Jaguars' finale at Atlanta on Dec. 28 had season-high six tackles, three QB pressures and one pass defensed ...

2002: End of season starter at RDE who had career highs of 45 tackles (28 solo) and four sacks (fourth on team) ... Played in all 16 games for second straight season, starting last four games ... Saw regular action in DE rotation when not starting ... Added one forced fumble, two passes defensed and eight QB pressures ... Had season-high five tackles in three games ... Got sack in Sept. 8 season opener vs. Indianapolis (of Peyton Manning) ... Returned first NFL kickoff for 12 yards in Nov. 3 Sunday night game at N.Y.

VETERANS

SPICE

168



Giants ... Made four tackles, including a sack and forced fumble of Chad Hutchinson in the end zone that led to a safety (credited to Rob Meier) ... Made first start of season Dec. 8 vs. Cleveland and made three solo tackles, including a sack of Tim Couch on Browns' final possession ... Notched another sack next week at Cincinnati (of Jon Kitna), adding five tackles and two QB pressures ... In his four starts, totaled 16 tackles, two sacks and two QB pressures ...

2001: Played in all 16 games for first time in career, making four starts ... Made 41 tackles, two sacks, two passes defensed, three tackles for loss, five QB pressures and one fumble recovery ... Started season's first four games when Tony Brackens was injured ... Made first NFL start in Sept. 9 season opener vs. Pittsburgh and made six tackles, one sack (of Kordell Stewart) and one pass defensed ... Started next three games until Brackens returned to lineup ... In his four starts, totaled 24 tackles, one sack, one pass defensed, two tackles for loss and two QB pressures ... Played in remaining 12 games as a reserve ... Also saw some action on special teams ... Got another sack of Kordell Stewart on Nov. 16 at Pittsburgh, when he added three tackles, one QB pressure and one pass defensed ... Made fumble recovery and two assisted tackles in Jan. 6 season finale at Chicago ... Spent spring playing for the Frankfurt Galaxy in the NFL Europe League, where he played in only five games before suffering an elbow injury, making 13 tackles, 3.5 sacks and one forced fumble ...

2000: Played in three games (inactive for eight others), making four tackles, one sack and one forced fumble ... Spent the preseason with Detroit but was waived on Aug. 22 ... Signed to Jaguars' practice squad on Aug. 30, staying there for five weeks ... Activated to 53-man roster on Oct. 4 ... Played on special teams in his first game as a Jaguar on Oct. 8 vs. Baltimore ... Inactive for next two games, then played nearly half of Oct. 29 game at Dallas, making three tackles, one sack (of Randall Cunningham) and

one forced fumble that was recovered by Brackens and led to a touchdown just before halftime. Received a defense game ball along with five other defensive linemen ... Inactive next four games, played in DE rotation and on special teams on Dec. 10 vs. Arizona, then inactive for final two games ...

1999: Signed by Lions on Feb. 23 and spent parts of the season on team's practice squad and active roster ... Went to Lions' training camp, which was held at his alma mater ... Waived on Sept. 5 in final cuts and signed to team's practice squad on Sept. 7 ... Activated to 53-man roster on Oct. 8 and played in first NFL game two days later vs. San Diego ... Inactive next two games, then played as a reserve Oct. 31 vs. Tampa Bay ... Waived on Nov. 6 and re-signed three days later back to team's practice squad, where he spent the remainder of the season ...

1998: Signed as an undrafted rookie by Seattle Seahawks on April 28 and was waived following training camp on Aug. 25 ... Joined the Saskatchewan Rough Riders and made 12 tackles and four sacks in seven games.

COLLEGE: Played his final two years (1996) and '97) at Saginaw Valley State ... Played in only three games as a junior because of a broken fibula ... Set a school record with 21.5 sacks as a senior ... Named Conference Player of the Year ... Transferred from College of DuPage (Glen Ellyn, III.), where he was an JUCO All-America linebacker in 1995 ... Graduated with a degree in history education.

PERSONAL: Single, with daughters Asha (1/6/95) and Alexis (3/9/97) and son Paul (11/13/98) ... Lives in Aurora, III. ... Attended Northwest (Indianapolis) High ... Heavily involved in local non-profit agency Community Rehabilitation Center, which provides those affected by mental health and other medical conditions the opportunity to remain productive in their communities ... Represents the Jaguars at numerous local fundraisers ... Full name: Paul Spicer.

PAUL SPICER'S NFL STATISTICS

REGULAR SEASON										
TACKLES	GP/GS	TKL	SOLO	ASST	ST	SACKS	FF	FR		
1999 Detroit	2/ 0	0	0	0	2	0.0	0	0		
2000 Jacksonville	3∤ 0	4	2	2	0	1.0	1	0		
2001 Jacksonville	16/ 4	41	22	19	0	2.0	0	1		
2002 Jacksonville	16/ 4	45	28	17	0	4.0	1	0		
2003 Jacksonville	16⊁ 1	37	24	13	0	0.0	0	1		
2004 Jacksonville	2/ 2	7	5	2	0	0.0	0	0		
NFL totals: 6 years	55/11	134	81	53	2	7.0	2	2		
Jaguars totals: 5 yrs	53/11	134	81	53	0	7.0	2	2		

ADDITIONAL STATISTICS: 1 interception for 2 yards in 2003; 1 kickoff return for

12 yards in 2002



HEIGHT: WEIGHT: 6-6

COLLEGE: GEORGIA

BIRTHDATE: BIRTHPLACE:

JUNE 25, 1978 THOMASVILLE, GEORGIA

HOW ACQUIRED:

1ST ROUND OF 2001 DRAFT

NFL EXPERIENCE:

5TH YEAR

MARCUS STROUD DEFENSIVE TACKLE



GAMES PLAYED/STARTED: 2001 (16/9); 2002 (16/16), 2003 (16/16), 2004 (16/16) NFL TOTALS: 64 games, 48 starts

TRANSACTIONS: Originally drafted in the first round (13th overall) of the 2003 draft.

PRO: Fifth-year defensive tackle who ascended into NFL's elite in 2003 ... Named as a starter in back-to-back Pro Bowls, a first in Jaguars history since Tony Boselli started back-to-back Pro Bowls in 1999 and 2000 ... Anchor of the Jaguars defense that finished 2003 as the league's secondranked run defense ... Defense ranked No. 1 in the NFL with a 3.2-yards per carry average in 2003 ... Huge, dominating player who can be NFL's best at his position ... Tied for sixth in team history with 15.5 career sacks ... Massive defensive tackle can clog middle and leave other defenders free to make tackles ... Has very good speed for a defensive tackle ... Teams with John Henderson to give Jaguars possibly NFL's biggest and brightest DT tandem ... Assumed starting role in 2002 and developed into one of team's defensive leaders ... Jaguars first-round draft choice in 2001 started all 16 games in second NFL season and contributed 6.5 sacks ... Has played in all 64 games in first four seasons ... Played in every game in 2001, one of only four Jaguars rookies to do so ... On special teams, is always a threat to block place kicks ... As a rookie, notched Jaguars' first blocked field goal in four years, and blocked his second one in 2002 ... Has four-year career totals of 322 tackles (209 solo), 15.5 sacks, six forced fumbles and two fumble recoveries ... Thirteenth selection in 2001 is secondhighest-drafted defensive lineman ever by Jaguars and the second of three to be chosen in the first round (joining Renaldo Wynn, 21st overall in 1997, and John Henderson, ninth in 2002) ...

2004: Became the first Jaguar since Tony Boselli (1999-2000) to start back-back Pro Bowls ... Started every game for the third consecutive season and extended streak of 64 consecutive games played and 48

CAT FACTS

- Marcus capped off 2004 season with second consecutive trip to Pro Bowl in Honolulu. He was joined by teammate John Henderson.
- > During Pro Bowl week in 2003 in Hawaii, Marcus participated in an NFL football clinic for Special Olympics Hawaii Bowl

straight starts since being drafted in 2001 ... Recorded 80 tackles (63 solo) with 4.5 sacks, two forced fumbles and one fumble recovery ... Ranked second on the team with 32 quarterback pressures, three tackles for a loss and seven deflected passes ... Began season with four tackles, two passes defensed and three quarterback pressures at Buffalo on Sept. 12 ... Set season-high of nine tackles against Denver on Sept. 19 ... Recorded first sack of the season with eight tackles on Sept. 26 at Tennessee ... Sacked Trent Green twice in a win against Kansas City on Oct. 17 along with eight solo tackles and a forced fumble ... Against Tennessee on Nov. 21, recorded five tackles, one sack. one forced fumble and two quarterback pressures ... Recovered first fumble of season and second career at Minnesota on Nov. 28 along with three tackles ... Had five quarterback pressures at Green Bay on Dec.

VETERANS



19 with four tackles and a pass defensed ... Recorded eight tackles and split a sack of David Carr with Bobby McCray against Houston on Dec. 26 ...

2003: Reached pinnacle of three-year career after being voted AFC's starting defensive tackle in the 2003 Pro Bowl ... Started every game for the second consecutive season and extended streak of 48 consecutive games played ... Recorded 101 tackles (82 solo) with 4.5 sacks and one forced fumble ... Added a team-high 37 quarterback pressures, 12 tackles for a loss and five deflected passes ... Anchor of Jaguars defense that finished season as the league's second-ranked run defense, allowing only 87.9 yards per game. Defense ranked No. 1 in the NFL with a 3.2-yards per carry average, and allowed one only running back all season to rush for over 100 yards (Carolina's Stephen Davis rushed for 111 yards in Week One) ... On Sept. 21 at Indianapolis had nine tackles including one tackle for a loss and two pressures of Peyton Manning ... In 20th career start at Houston on Sept. 28 tallied season-high 11 tackles, a half sack of David Carr, three tackles for a loss and two pressures ... Against San Diego on Oct. 5 had six pressures of Drew Brees and one sack along with six tackles ... Sacked Chad Pennington and had a teamhigh four pressures on Nov. 23 at the New York Jets ... Had best game of the year on ESPN Sunday Night Football vs. Tampa Bay on Nov. 30, recording two sacks of Brad Johnson and a forced fumble. It marked his third career multi-sack game ... On Dec. 14 at New England started 30th consecutive game ... Finished the season on Dec. 28 at Atlanta with six tackles and as the defense did not allow a back to rush for over 100 yards for the 15th consecutive week ...

2002: One of six players to start every game on defense, doing so for first time in career ... Tied for seventh on team with 79 tackles (40 solo), seven passes batted down, three tackles for loss, three QB pressures, three forced fumbles and one fumble recovery ... Tied for team lead with 6.5 sacks, which also tied for 19th in AFC ... Made first NFL start in Sept. 8 season opener vs. Indianapolis, making six tackles and one forced fumble. Also deflected 33-yard field goal attempt by Mike Vanderjagt ... Made first sack of NFL career in Game 3, Sept. 29 vs. N.Y. Jets (of Vinny Testaverde), adding four solo tackles ... Had season-high of eight tackles on Oct. 13 at Tennessee and Nov. 17 at Houston ... On Oct. 20 at Baltimore, saw action on every play for first time ever, making five tackles and one forced fumble that was recovered by T.J. Slaughter, leading to team's only touchdown ... Week later vs. Houston, made seven tackles and one fumble recovery that led to a field goal ... Registered two sacks in Sunday night game at N.Y. Giants (of Kerry Collins), adding three solo tackles and three passes defensed. Marked first multi-sack game of career ... Got another sack Nov. 10 vs. Washington, downing Shane Matthews and received a defense game ball ... Notched two more sacks Nov. 17 at Houston, taking down David Carr twice and making eight total tackles. Gave him five sacks in three games. Received a defense game ball ... Upped sack total to 6.5 on Dec. 15 at Cincinnati, sharing a sack of Jon Kitna ...

2001: Played in all 16 games but did not start, as veterans Gary Walker and Seth Payne opened every game ... Ranked 10th on team with 62 tackles (24 solo), and highest total of any Jaguar who did not start a game ... Added 11 QB pressure (fourth on team) and three passes defensed ... Also

PRO BOWL JAGUARS YEAR **PLAYERS** 1995 Nene 1996 QB Mark Brunell, QT Tony Boselli, WR Keenan McCardell 1997 QB Mark Bruneth, OT Tony Bosetti; WR Jimmy Smith; K Mike Hottis; P Bryan Barker 1998 OT Tony Boselli; WR Jimmy Smith 1999 QB Mark Brunell: OT Tony Boselli: OT Leon Searcy: WR Jimmy Smith: DE Tony Brackens; LB Kevin Hardy; FS Carnell Lake OT Tony Boselli; WR Jimmy Smith 2000 2001 WR Jimmy Smith; DT Gary Wałker P Chris Hanson 2002 2003 **DT Mareus Stroud** DT Marcus Stroud: DT John Henderson 2004



blocked a field goal attempt ... In second half of season, played on 58 percent of defensive plays, rotating at defensive tackle with Walker (70 percent) and Payne (64 percent) ... In second half of season, made most of his 62 tackles, including 17 in the final two games ... Saw his first NFL action in Sept. 9 season opener vs. Pittsburgh, making three tackles ... In second NFL game on Sept. 23 vs. Tennessee, led team's defensive linemen with seven tackles and batted down pass from Neil O'Donnell on key play in final series ... In his first game ever on "Monday Night Football," Dec. 3 vs. Green Bay, blocked a field goal attempt by Ryan Longwell for first of his career and Jaguars' first since Clyde Simmons on 9/22/97 vs. Pittsburgh ... Led defensive linemen in tackles in last two games ... Selected in the first round, the 13th choice overall ... Fourth defensive tackle drafted, following Gerard Warren, college teammate Richard Seymour and Damione Lewis.

COLLEGE: Joined Richard Seymour (No. 1 pick of New England in 2001) in giving school the premier defensive tackle tandem in college football in 1999 and 2000 ... Played in 43 games, with 29 starts at left defensive tackle ... Made 142 tackles (77 solo) with 6.5 sacks and 19 tackles for loss ... Despite seeing constant double coverage, registered 55 QB pressures during career and made 17 pass deflections ... Played in four bowl games: 2000 Oahu, 1999 Outback, 1998 Peach and 1997 Outback ... All-Southeastern Conference second-team pick by league's coaches and Associated Press as a senior in 2000 ... Started all year at left defensive tackle, recording 57 tackles (24 solo) with 1.5 sacks and six tackles for loss ... Led team with 24 QB pressures and recovered a fumble ... Ranked second on team with eight pass deflections ... Played in 10 games as a junior at left defensive tackle, starting nine and missing one with an injury ... Finished with 37 tackles (28 solo), two sacks and seven tackles for loss ... Deflected four passes and forced a fumble, and had nine QB pressures ... Played in every game as a sophomore, starting nine times at left defensive end, making 22 tackles (15 solo) with one sack and three tackles for loss ... Forced two fumbles, deflected three passes and posted 12 QB pressures ... Played in every game as a reserve defensive tackle as a freshman in 1997 ... Redshirted as a true freshman in 1996 ... Graduated in 2000 with a degree in sports studies.

PERSONAL: Single ... Lives in Atlanta and Jacksonville ... Attended Brooks County High in Quitman, Ga. ... Named Class A first-team All-State by Atlanta Journal-Constitution and Georgia Sports Writers Association, adding Atlanta Journal-Constitution Super Southern 100 and Top 50 in Georgia, USA Today All-USA honorable mention selection and Sweet 16 honors by the Macon (Ga.) Telegraph as a senior defensive lineman Selected to play in the Georgia-Florida All-Star Game ... Recorded 76 tackles, eight sacks and two fumble recoveries as a senior ... Also started at tight end and had 25 receptions for 307 yards and a touchdown ... Also played basketball ... Member of the National Honor Society ... 2004 Jaguars spokesman for Prostate Cancer Awareness Week ... Visits children at local hospitals and reads to children at local elementary schools ... During Pro Bowl week in Hawaii, participated in an NFL football clinic for Special Olympics Hawaii ... Hosted Marcus Stroud All-Star Football Camp in 2002 at his high school ... Is paying for his mother, Thelma McDonald, to attend nursing school ... Supports Jaguars youth football programs and participates in charity golf tournaments ... Attends numerous team community initiatives year round, including the Gift of Life blood drive ... Full name: Marcus Lavar Stroud.

MARCUS STROUD'S NFL STATISTICS

		REGU	LAR SE	ASON					
TACKLES	GP/GS	TKL	SOLO	ASST	ST	SACKS	FF	FR	
2001 Jacksonville	16⊁ 0	62	24	38	0	0.0	0	0	
2002 Jacksonville	16/16	79	40	39	0	6.5	3	1	
2003 Jacksonville	16/16	101	82	19	0	4.5	1	0	
2004 Jacksonville	16/16	80	63	17	0	4.5	2	1	
NFL totals: 4 years	64/48	322	209	113	9	15.5	6	2	

ADDITIONAL STATISTICS: 1 blocked field goal attempt in 2001 and 2002

HEIGHT:

WEIGHT: 291

MICHIGAN STATE BIRTHDATE: **DECEMBER 13, 1980**

6-5

DETROIT, MICHIGAN BIRTHPLACE: **HOW ACQUIRED: ROOKIE FREE AGENT 2004**

NFL EXPERIENCE 1ST YEAR

JOE TATE GUARD

GAMES PLAYED/STARTED: 2004 (ps) NFL TOTALS: 0 games, 0 starts

TRANSACTIONS: Signed as an undrafted rookie free agent on 4/25/04.

PRO: Versatile and athletic lineman who is looking to provide depth along the offensive line and on special teams ... Undrafted rookie who spent all of 2004 on the Jaguars practice squad after being released after training camp ... A former defensive lineman who made the switch to the offensive line after his sophomore season in college ... Allocated to NFL Europe by Jaguars in spring of 2005 ... Played in six games for the Frankfurt Galaxy, starting three contests ...

2004: Spent the entire season on the Jaguars practice squad after being released Sept. 5 in final cuts ... Signed to practice squad Sept. 6 ... Saw action at guard in three preseason games.

COLLEGE: Former defensive tackle who moved to guard for final two seasons ... Earned All-Big Ten second-team honors and Dr. James Feurig Achievement & Service Award as a senior ... Registered 37 knockdown blocks and allowed 1.5 sacks for an offense that averaged 367.4 yards in

13 games ... Started the last 10 games at left guard as a junior, earning the Big Ten Conference's Outstanding Sportsmanship Award winner ... Appeared in 10 games as

CAT FACT

> Joe spent the spring of 2005 playing in NFL Europe with the Frankfurt Galaxy

a sophomore, including six starts at left guard ... Earned Academic All-Conference honors ... Saw action in nine games as a redshirt freshman ... Farned Academic All-Conference honors ... Graduated with a degree in public policy.

PERSONAL: Single ... Lives in Southfield, Mich. ... Attended Southfield-Lathrup (Mich.) High ... Three-year starter at offensive tackle and defensive tackle ... Full name: Joseph Allen Tate.

WHY JAGUARS?

Finalists in the contest to name the NFL's expansion team in Jacksonville included Sharks, Stingrays and even Panthers, but it was "Jaguars" that was ultimately selected and announced on December 6, 1991. Utilizing the services of the marketing experts from NFL Properties' Creative Services division and with the partners of Touchdown Jacksonville!: the enthusiastic fans of Jacksonville finally had a name to call what just less than two years later would become the 30th franchise to join the NFL.

Although thousands of entries were received when a contest was held to name the team; a majority of hundreds agreed with the name "Jacksonville Jaguars." Of those who submitted the name Jaguars; Jacksonville resident Ray Potts was randomly selected as the contest winner and for his contribution was provided a trip to the Super Bowl that year.

Considered the most aggressive and feared big cats in North America; the Jacksonville Jaguars look to pay tribute to their namesake in championship form.

HEIGHT: 6-1 WEIGHT: 234

COLLEGE: FLORIDA

BIRTHDATE: JANUARY 27, 1976
BIRTHPLACE: PAHOKEE, FLORIDA

HOW ACQUIRED: 1ST ROUND OF 1998 DRAFT

NFL EXPERIENCE: 8TH YEAR



28 FRED TAYLOR RUNNING BACK

GAMES PLAYED/STARTED: 1998 (15/12, 2/2), 1999 (10/9, 2/2), 2000 (13/13), 2001 (2/2), 2002 (16/16), 2003 (16/16), 2004 (14/14)

NFL TOTALS: 86 games, 82 starts

POSTSEASON TOTALS: 4 games, 4 starts

TRANSACTIONS: Originally drafted in the first round (ninth overall) of the 1998 draft.

PRO: Star running back who is a threat to score every time he touches the ball ... Developed into one of the NFL's top backs in his rookie season of 1998, and by 2000 was already breaking records held by O.J. Simpson and approaching others held by Barry Sanders ... Jaguars' career, single-season and single-game rushing leader returned to form in 2002 after missing final 14 games of 2001 with groin injury. ... Rushed for three-consecutive 1,000-yard seasons in 2002, 2003 and 2004 ... Rushed for a team-record 1,572 yards in 2003, ranking fourth in the AFC and sixth in the NFL ... Only 1,000-yard rusher in Jaguars history (1998, 2000, 2002, 2003 and 2004) ... Because of injuries, had missed 24 full games and parts of nine others in first four NFL seasons until starting 46 consecutive games in 2002, 2003 and 2004. Missed final two games last season with a knee injury. ... Big-play performer who set 29 team records in 1998, set an NFL postseason record in '99 (longest run) and shattered most Jaguars rushing records by 2000 ... Now holds 34 Jaguars' records ... Has 18 of the top 19 rushing performances in Jaguars history (234, 194, 183, 181, 165, 163, 152, 151, 147, 145, 145, 144, 142, 137, 136, 128, 128 and 128 yards) ... Has seven of the eight-longest runs in Jaguars' history (77t, 71, 70t, 63t, 62, 52t and 52 yards), as well as the longest run in NFL postseason history (90 yards) ... Also has two of the five-longest pass receptions in

Jaguars' history (78t and 72 yards) ... Highest-drafted running back and second-highest-drafted skill-position player ever by Jaguars was chosen with ninth overall pick in 1998 draft ... Has 55 career touchdowns, second in team history and eight behind leader Jimmy Smith (63) ... In seven seasons, has career totals of 1,637 carries for 7,580 yards (4.6-yard

CAT FACTS

- > Highest Jaguars' career, single-season and single-game rushing leader
- > Has 18 of the top 19 rushing performances in Jaguars' history
- Has seven of the eight-longest runs and two of the five-longest pass receptions in Jaguars' history, and the longest postseason run in NFL history
- > Has scored 55 touchdowns, second in team history behind Jimmy Smith (63)
- > Rushed for 100 yards in nine straight games in 2000, tied for the thirdlongest streak in NFL history
- Only 1,000-yard rusher in Jaguars history (1998, 2000, 2002, 2003 and 2004), has 35 100-yard games in 82 career starts
- Scored 17 touchdowns in 1998, tied for the third most by a rookie in NFL history

average) and 48 rushing touchdowns ... Has caught 225 passes for 1,868 yards (8.3 average) and seven TDs ... Has 35



100-yard rushing games in the regular season (Jaguars 22-13 in those games) and three in the playoffs (2-1) ... Rushed for 100 yards in nine consecutive games in 2000, tied with Walter Payton for the third-longest streak in NFL history behind Barry Sanders (14) and Marcus Allen (11) ... Scored touchdowns in 12 games as a rookie, six in '99 and eight in 2000 before being shut out of the end zone in 2001 ... Scored 37 touchdowns from 1998 to 2000, tied for the third most in the league in that time (Marshall Faulk 48, Randy Moss 44 and Emmitt Smith also 37) ... Has scored two or more TDs in nine games ... Rushed for a then team-record 1,399 yards in 2000, despite missing three full games ... Had the then-12th-best rushing performance in NFL history on Nov. 12, 2000 at Pittsburgh, when he gained 234 yards, a Three Rivers Stadium record ... In 1999, played with a strained hamstring most of the season (missed six games entirely) but exploded in the playoffs with two 100yard games, including an NFL postseason-record 90-yard TD run ... In 1998, scored a team-record 17 touchdowns (second in the NFL), tied for the third most by a rookie in NFL history. The record is 22 held by Gale Sayers (1965), followed by Eric Dickerson with 20 (1983). Randy Moss also had 17 in '98 ... Scored 14 rushing touchdowns in 1998, tied for the third most by a rookie in NFL history. The record is 18 by Eric Dickerson (1983), followed by Ickey Woods with 15 (1988). Gale Sayers (1965), Barry Sanders (1989) and Curtis Martin (1995) also had 14 ... Led all NFL rookies with 1,223 rushing yards and 1,644 total yards, and had six 100-yard rushing games, the most by an NFL rookie since 1995 (Curtis Martin, 9) ... Has 493 rushing yards and three touchdowns in four postseason games ... Second Jaguar to have back-to-back 100-yard rushing games in the postseason, joining Natrone Means (1996) ... First-round draft choice selected with the ninth overall pick in 1998 on a choice obtained from Buffalo in the Rob Johnson trade ... Second running back chosen behind Curtis Enis ...

2004: Started and played in 14 games ... Ended a streak of 46 consecutive starts after injuring his knee in Week 15. 46 game streak was the third-longest active streak in the NFL for running backs ... Rushed for team-high 1,224 yards on 260 carries ... Ranked seventh in the AFC and 10th in the NFL in yards rushing and sixth in the AFC and ninth in the NFL in total yards from scrimmage with 1,569 yards (1,224 rushing, 345 yards receiving) ... Caught 36

passes for 345 yards and one touchdown ... Went over 7,500 yards rushing and finished season 552 yards shy of 10,000 allpurpose yards for career ... Rushed for over 100 yards in five games and team was 3-2 in those games ... For the fifth time in seven seasons went over 1,000 yards (1998, 2000, 2002, 2003 and 2004) ... With 7,580 yards rushing moved into 38th place all-time ... Scored game-winning touchdown with nine seconds remaining for first win ever at the Coliseum at Tennessee on Sept. 26 and rushed for 81 yards ... Moved into fourth-place in team history with 193 receptions in game against Indianapolis on Oct. 3 ... Caught 200th career reception at San Diego on Oct. 10 with season-high seven catches for 44 yards ... Had second-longest reception of 64 yards for a touchdown against Kansas City on Oct. 17 ... Recorded first 100-yard game of the season in his 75th career start at Indianapolis with 20 rushes for 107 yards ... Rushed for three consecutive 100-yard games against Detroit (23 rushes for 144 yards), Tennessee (21 rushes for 103 yards) and at Minnesota with second-most yards on the season with 147 yards on 22 carries ... Surpassed 1,000 yards on the season against Chicago with 21 rushes for 79 yards ... Had top game of the season at Green Bay on Dec. 19 with season-high 165 yards (fifth-most in career and team history) on 22 carries. Left in the second half with a knee injury. Ended streak of 46 consecutive games started the next week vs. Houston ...

2003: Started and played in all 16 games for the second consecutive season ... Rushed for 1,572 yards on 345 carries, both team-records ... Ranked fourth in the AFC and sixth in the NFL in yards rushing and fourth in the AFC and sixth in the NFL in total yards from scrimmage with 1,942 yards (1,572 rushing, 370 yards receiving) ... Caught second-most receptions in career with 48 for 370 yards and one touchdown ... Went over 6,000 yards rushing ... Rushed for over 100 yards in seven games and in six of the final eight games of the season ... For the fourth time in six seasons went over 1,000 yards (1998, 2000, 2002 and 2003) ... Began season at Carolina on Sept. 7 with team-high 122 yards from scrimmage (71 rushing and 51 yards receiving) ... At Indianapolis on Sept. 21 rushed for 24th career 100-yard game with 126 yards on 17 carries. The 7.4 yard average was the fourth-highest in team history. Surpassed 5,000 yards rush-



ing in the third quarter ... In 60th career game on Sept. 28 in Houston scored first rushing touchdown of season ... On Oct. 5 vs. San Diego rushed for 87 yards and one score and had 77 yards receiving including a 60-yard touchdown reception from Byron Leftwich, marking the first two-touchdown game since Dec. 10, 2000 vs. Arizona ... On Nov. 2 at Baltimore made 60th career start led team in total yards with 108 yards ... At home vs. Indianapolis on Nov. 9 rushed for sixth-most yards in team history with 152 and scored two rushing touchdowns ... Tied for second-most carries in team history with 32 at New York Jets on Nov. 23 and finished with 119 yards ... Surpassed 1,000 yards rushing for the fourth time vs. Tampa Bay on Nov. 30. Recorded his fourth 100-yard game with 118 yards on 29 carries. His 61 carries over those two weeks marked the most in any two week span in team history ... On Dec. 7 vs. Houston, rushed for the fourth-highest total in team history with 163 yards rushing and one touchdown. Had a 62 yard run that was the team's fifth longest. ... At New England on Dec. 14 surpassed 6,000 yards rushing and became the 64th NFL player to do so ... Had career game in home finale vs. New Orleans on Dec. 21. Rushed for careerbest 34 carries and 194 yards, good for second-highest rushing total in team history. The 225 combined yards marked the fourth highest total in team history ... In season finale at Atlanta on Dec. 28 rushed for 30th career 100-yard game in 68 starts and seventh of the season. Totaled 121 yards on 22 carries ...

2002: Started and played in all 16 games for first time in career ... Finished season with team-leading 1,314 yards rushing, the third-highest total in team history ... Also totaled 1,722 total yards from scrimmage, setting a then team single-

season record ... Rushed 287 times for 4.6-yard average and eight touchdowns ... Set career high with 49 receptions (second on team) for 408 yards (8.3 average, 72 long) ... Ranked seventh in AFC in rushing, ninth in AFC in yards from scrimmage and 16th with 52 points (eightTDs, two two-point conversions) ... One of six players on offense to start every game ... Led team in rushing in 14 games and in receiving in three games ... His 4.6-yard average per carry ranked fifth among AFC backs ... His 287 carries was only five shy of his 2001 record of 292 carries ... In Sept. 8 season opener, led team with 24 carries for 83 yards and one touchdown and caught four passes for 35 yards. Marked first TD scored since 12/23/00 ... Led team with 114 yards rushing on 20 carries, including 63-yard TD run in fourth quarter to give team 23-9 lead on Sept. 15 at Kansas City. Marked 19th career 100-yard game and first since 12/23/00 at N.Y. Giants. Score gave him 39 career TDs, passing James Stewart for second behind Jimmy Smith on team's all-time list. Run was his longest since 10/16/00 at Tennessee ... Rushed 21 times for 142 yards and caught team-high three passes for 95 yards on Sept. 26 vs. N.Y. Jets. Scored one TD on 22-yard run. Totaled 237 yards from scrimmage for third most in team history, 142 yards rushing were fourth most in team history, 95 yards receiving were the most ever for a Jaguars running back, and 72-yard pass reception on team's first offensive play ranks as second-longest non-scoring play in franchise history. Received offense game ball ... Rushed 25 times for season-high 151 yards and a TD on Oct. 20 at Baltimore, while also catching a team-high eight passes for 46 yards. Accounted for 197 yards from scrimmage, the fifth-highest total of his career, and his 151 yards rushing was the

TAYLOR HAD NINE CONSECUTIVE 100-YARD GAMES

In 2000; Jaguars running back Fred Taylor rushed for more than 100 yards in nine consecutive games; a streak that tied for the third longest in NFL history.

PLAYER	YEAR	CONSECUTIVE 100-YARD GAMES
Barry Sanders	1997	14
Marcus Allen	1985-86	11
Fred Taylor	2000	9
Wałter Payton	1985	9
ତ.J. Simpson	1972-73	7
Earl Campbell	1979	7
Terre₩ Davis	1998	7



fourth-highest single-game total Jaguars history. Became only second player in Ravens' last 61 games to rush for 100 yards when he got his third 100-yard game of season. Also surpassed 4,000 career rushing yards in the game ... Suffered back contusion in second guarter of Nov. 3 Sunday night game at N.Y. Giants. Returned but missed most of second half. Rushed six times for nine yards, a career low in games he started. ... Returned next week at Washington and led team with 82 yards rushing on 21 carries, including 12-yard TD run. Also led team with seven receptions (most since 10/8/00 vs. Baltimore) for 27 yards ... Rushed 20 times for team-high 100 yards and caught three passes for 29 yards on Nov. 24 at Dallas ... Rushed for 80 yards on 13 carries, including 18-yard TD run on Dec. 1 vs. Pittsburgh. Surpassed 1,000 rushing yards for the season for third time in his five-year career ... Started 13th consecutive game for second time in career on Dec. 8 vs. Cleveland, rushing for 145 yards, marking his fifth 100-yard game of the season and 23rd of his career. Scored on a 44-yard TD run for the 44th TD of his career. Also caught two passes for 12 yards ... Started 14th consecutive game for first time in his career on Dec. 15 at Cincinnati ... Started Dec. 22 game vs. Tennessee but missed more than half of game with sprained right ankle ... Started 16th game for first time in career in Dec. 29 season finale at Indianapolis. Rushed for team-high 73 yards on 15 carries, including a nine-yard TD run for team's only touchdown. ...

2001: Missed the final 14 games of the

season with a groin injury ... Played in two games, rushing 30 times for 116 yards (3.9 average, 24 long) and catching two passes for 13 yards (11 long) ... Started in the Sept. 9 season opener vs. Pittsburgh and rushed 24 times for 96 yards and caught one pass for two yards. Had his streak of eight straight games with a touchdown snapped ... In season's second game vs. Tennessee (9/23), rushed six times for 20 yards and caught one pass for 11 yards. Suffered groin injury (partial detachment of adductor tendon from bone) while making a cut in the second quarter and did not return ... Inactive for season's final 14 games ...

2000: Finished season with 1,399 yards rushing (fifth in AFC and sixth in NFL) despite missing three-and-a-half games ... His 4.8-yard average per carry ranked third among AFC backs, and his 14 touchdowns tied for fifth in AFC ... Carried team-record 292 times ... Scored 14 touchdowns (12 rushing, two receiving), the second-highest total in Jaguars history ... Also had 36 receptions for 240 yards (19 long) ... Had 1,639 combined yards (rushing and receiving), five shy of his team record set in 1998 ... Had career game at Pittsburgh, with 234 yards rushing, then the 12th most in a game in NFL history and most ever in Three Rivers Stadium ... Missed season's first three games with a strained MCL suffered in second preseason game vs. N.Y. Giants, and was not 100 percent for next few games ... Saw his first 2000 action on Sept. 25 Monday night game Indianapolis, leading the team with 57 yards on 14 carries ... Carried 17 times for game-high 54 yards on Oct. 8 vs.

TAYLOR MADE FOR THE RECORD BOOKS

On January 3; 1999; in his first career playoff game; Fred Taylor rushed for 162 yards in the Jaguars! Wild-Card victory over New England; marking the third-highest rushing performance by a rookie in NFL postseason history.

YARDS	PLAYER	GAME	DATE
204	Timmy Smith	Washington vs. Denver	Jan. 31; 1988
165	Paul Lowe	L.A. Chargers vs. Houston	Jan. 1; 1961
162	Fred Taylor	Jacksonville vs. New England	Jan. 3, 1999

In addition; Taylor's 248 yards in the two 1998 playoff games ranked fifth all-time among rookies in NFL playoff history for a single playoff season.

PLAYER	TEAM	ROOKIE SEASON	
Timmy Smith	Washington	1987	
Duane Thomas	Dallas	1970	
lekey Woods	Cineinnati	1988	
Earl Campbell	Houston	1978	
Fred Taylor	Jacksonville	1998	
	Timmy Smith Duane Thomas Ickey Woods Earl Campbell	Timmy Smith Washington Duane Thomas Dallas Ickey Woods Cincinnati Earl Campbell Houston	Timmy SmithWashington1987Duane ThomasDallas1970Ickey WoodsCincinnati1988Earl CampbellHouston1978



Baltimore. Scored his first touchdown of season. Also caught season-high seven passes for 45 yards, his most receptions in a game since 9/20/98 ... Had his first 100-game of season and started what would become a nine-game streak in Oct. 16 Monday night game at Tennessee, rushing 20 times for 112 yards. Had 71yard run that was his second longest in regular season ... On Oct. 22 vs. Washington, ran 22 times for 124 yards and caught four passes for 33 yards ... Rushed 31 times for 107 yards and caught two passes for nine yards on Oct. 29 at Dallas. Marked team-record third straight 100-yard game, breaking a record he had set three times previously and shared with James Stewart. His 31 carries marked second most of his career and were one shy of the team record. Received an offense game ball ... Had fourth consecutive 100-yard game on Nov. 12 vs. Seattle, when he rushed 21 times for 103 yards. Also scored on a 10yard run for his second TD of the season, and caught five passes for 34 yards ... Had game of his career on Nov. 19 at Pittsburgh, when he set a team singlegame record and had what was then the 12th-best rushing performance in NFL history with 234 yards on 30 carries. Scored career-high four touchdowns (three rushing, one receiving) for the second-mostTDs ever by a Jaguar (record: 5 by James Stewart), and his 7.8-yard average ranked second on team's singlegame list. Rushing yards were most ever allowed by Steelers, breaking O.J. Simpson's Three Rivers Stadium record of 227 yards, and his four TDs tied Jim Brown's high vs. the Steelers. His 234 yards fell only 44 yards short of Corey Dillon's NFL single-game rushing record. Received an offense game ball along with TE Kyle Brady and the offensive line, and was named AFC Offensive Player of the Week and Miller Lite NFL Player of the Week ... Had 24 carries for 104 yards on

Nov. 26 vs. Tennessee and caught teamhigh four passes for 22 yards, including a 10-yard TD pass from Mark Brunell in the first guarter for a 10-7 lead. Marked his 15th 100-yard game in his first 30 NFL starts, and gave him six 100-yard games for the season, tying his own team record set in 1998 ... In Dec. 3 rout of Cleveland, sat out the fourth quarter but still gained 181 yards on 30 carries, scoring three TDs to earn another offense game ball. Marked his seventh consecutive 100-yard game, breaking his own team record. His 181 yards marked the third-best rushing game in team history and gave him 1,100 yards for season, surpassing the 1,000yard mark for the second time in three years. Surpassed James Stewart as team's career rushing leader with 3,055 yards (Stewart had 2,955 from 1995-99). Also was his third game with three rushing TDs, and 30 carries was his third most in a game ... Rushed 23 times for 137 yards on Dec. 10 vs. Arizona, scoring two TDs. Received third offense game ball in four weeks. Marked eighth consecutive 100-yard game. With 1,237 yards rushing for the season, broke team's single-season record of 1,223 he set in 1998. Scored a rushing TD in fifth straight game, breaking the team record of four set five times previously (three times by Taylor, once each by James Stewart and Natrone Means) ... Had ninth consecutive 100yard game on Dec. 17 at Cincinnati, rushing 32 times for 110 yards and one TD. Extended his team record for 100-yard games and tied for the third-longest streak in NFL history with Walter Payton behind Barry Sanders (14) and Marcus Allen (11). Had 1,010 yards in those nine games, an average of 112.2 per game. Extended his team record for 100-yard games in a season with nine. His 32 carries tied his single-game mark set 12/6/98 vs. Detroit, and with 279 attempts through the game broke his season mark of 264 set in 1998. Marked his sixth

TAYLOR HOT IN THE WINTER

Fred Taylor rushed for four 100-yard games in his last six starts in 2004 after beginning the season with one 100-yard game in his first eight. Here is how Fred Taylor performs by month:

MONTH	RUSHING AVG	100-YARD GAMES	TDS
September	75.5	5	7
October	72.3	6	6
November	96.1	13	13
December/January	102.5	11	22



straight game with a touchdown, extending another team record ... Had 100-yard game streak stopped in Dec. 23 season finale at N.Y. Giants. Started but was injured two plays into the second half (hip pointer) and did not return. Rushed 13 times for 52 yards, with a 44-yard TD run, scoring in his seventh straight game, extending his team record ...

1999: Started nine of 10 games played, missing six entirely with a hamstring injury and was limited in several others ... Finished season second on team with 732 yards on 159 carries (4.6-yard average, 52 long) and six touchdowns ... Ranked 12th in AFC in rushing, and his 4.6 average was tied for fourth ... Was healthy in the postseason, turning in two 100-yard games and finishing with 245 yards on 37 carries (6.6 average, 90t long) and one TD, as well as three receptions for 55 yards (18.3 average, 39t long) and one TD ... Had three 100-yard games during the regular season, in addition to two in the playoffs ... Gained 27 yards on five carries on Sept. 19 at Carolina before suffering a strained left hamstring in the first quarter (did not return) ... Inactive next game (Sept. 26 vs. Tennessee) ... Started Oct. 3 at Pittsburgh and ran eight times for 28 yards before aggravating his hamstring strain in the second quarter. Did not play in the second half ... Inactive next two games (Oct. 11 at N.Y. Jets and Oct. 17 vs. Cleveland) ... Returned to the starting lineup Oct. 31 at Cincinnati and erupted for 128 yards on 15 carries (8.5 average), including 126 yards in the first half to earn the offense game ball. Scampered 35 yards on his first carry of the game and capped that drive with a one-yard TD plunge for his first score of the year. Later had a season-long 52-yard run to set up a TD. Marked the seventh 100-yard game of his career. Total of 128 yards was just one yard less than his season total entering the game ... Turned in his second-straight 100-yard game Nov. 7 at Atlanta, rushing for 124 yards on a season-high 27 carries. Also gained 54 yards on two receptions for 178 combined yards, then the fourth-best total of his career ... Started Nov. 14 vs. Baltimore and ran seven times for 12 yards and caught one pass for three yards before aggravating his left hamstring strain late in the first quarter (did not return) ... Inactive for next three games (Nov. 21 vs. New Orleans, Nov. 28 at Baltimore and Dec. 2 vs. Pittsburgh) ... Returned to action for the first time in a month in Dec. 13 Monday night game vs. Denver as the backup and set up the game-winning field goal after scoring the go-ahead TD on a 38-yard run with 2:35 remaining. Then, after Denver tied the game, had three carries for 22 yards on the game-winning drive to move the ball to Broncos' fiveyard line, setting up the winning field goal on game's final play. Had nine carries for 74 yards, all in the second half after starter James Stewart was injured. ... Made his seventh start of the season and first in five weeks and sparked Dec. 19 win at Cleveland with a game-clinching 41-yard TD run in the fourth guarter. Ran 26 times for 136 yards and one TD as Stewart was inactive. Total of 136 rushing yards was then third best in team history and his second most ... Rushed for 85 yards and scored two TDs on 22 carries in the Jan. 2 season finale vs. Cincinnati ... Started both postseason games ... Rushed for 135 yards and one TD on 18 carries (7.5 average) and scored on his only reception in the Jan. 15 Divisional Playoff vs. Miami. Scored on NFL postseason-record 90-yard run in the first quarter, then scored on a 39-yard reception after taking a short pass

TAYLOR TOPS IN JAGUARS YARDS FROM SCRIMMAGE

In 2004 Fred Taylor collected his third consecutive season with over 1;000 yards rushing and his fifth season with at least 1;500 combined yards from scrimmage. He now has five of the top six marks in team history. Here is a list of the top six combined yards from scrimmage by a Jaguar:

YARDS	PLAYER	YEAR	BREAKDOWN
1;942	Fred Taylor	2003	1,572 rushing, 370 receiving
1,722	Fred Taylor	2002	1;314 rushing; 408 receiving
1;644	Fred Taylor	1998	1;223 rushing; 421 receiving
1;639	Fred Taylor	2000	1,399 rushing, 240 receiving
1;636	Jimmy Smith	1999	9 rushing; 1;636 receiving
1;569	Fred Taylor	2004	1;224 rushing; 345 receiving



from Mark Brunell. Did not play in the second half after Jaguars took a 41-0 lead ... Posted his third 100-yard outing in four postseason games in the Jan. 23 AFC Championship game vs. Tennessee. Rushed for 110 yards on just 19 carries (5.8 average). Became the second Jaguar to have back-to-back 100-yard rushing games in the postseason, joining Natrone Means (1996) ...

1998: Had at the time the best season by a running back in Jaguars history, setting 29 team records ... Rushed 264 times for 1,223 yards (4.6-yard average) and 14 touchdowns and caught 44 passes for 421 yards and three TDs ... Led all NFL rookies with 1,223 rushing yards and 1,644 total yards despite having fewer than seven carries in a game five times ... Finished rookie campaign as the sixthleading rusher in AFC and 10th in NFL ... Led all rookie rushers despite starting only 12 games ... Posted then-teamrecord six 100-yard rushing games, the most by an NFL rookie since 1995 (Curtis Martin, nine) ... Was the only NFL player with TDs of more than 75 yards both running and receiving ... Scored 17 total touchdowns (tied for second in NFL) and 14 rushing TDs, team single-season records ... Tied for the second-most TDs in the NFL behind Terrell Davis (23) ... Only player in NFL with more than 1,200 yards rushing, 12 rushing TDs, a 4.5-yard average per carry, 40 or more receptions and 1,600 yards total offense ... Finished fourth in AFC with 1,644 total yards from scrimmage ... His 4.6-yard rushing average was fifth in NFL ... Finished third in voting for Rookie of the Year by Associated Press, despite having 327 more total yards, two more 100-yard games and as many touchdowns as Minnesota's Randy Moss ... Selected as second alternate running back for the Pro Bowl ... In his first three games as the main ballcarrier, had runs of 52, 49 and 77 yards, making him only the 11th player in the NFL since 1950 to have runs of 40 or more yards in three consecutive games. The other 10 players were: Lenny (1956), Jim Brown (1958), Clarence Peaks (1960), Curtis McClinton (1962), Gale Sayers (1965), Franco Harris (1972), O.J. Simpson (1976), Ottis Anderson (1980), Bo Jackson (1990) and Barry Sanders (1997) ... Named NFL Offensive Rookie of the Month in both September and December, becoming the first player to win the award twice, and was the Miller Lite NFL Player of the Week for his November 15 performance

vs. Tampa Bay ... Missed approximately 10 quarters of action because of injuries (did not start the first two games while playing sparingly behind James Stewart; missed the fourth quarter Oct. 12 vs. Miami with a shoulder injury; did not play Oct. 18 at Buffalo because of a shoulder injury; missed more than a quarter on Oct. 25 at Denver with a mild concussion; and missed three guarters on Nov. 29 at Cincinnati after reaggravating his shoulder injury) ... Selected as the recipient of the Jasper Award for Florida Pro Football Player of the Year ... Started the season as the backup to James Stewart, who rushed for more than 100 yards in the first two games before being injured early in Game 3 ... Saw limited action in the Sept. 6 season opener at Chicago, running once for two yards ... Replaced the injured Stewart on Sept. 20 vs. Baltimore and responded with a thenteam-record 128 yards rushing and 85 receiving for 213 combined yards to earn AFC Offensive Player of the Week honors, in addition to receiving the offense game ball. Ran 23 times for a 5.6-yard average, including a 52-yard TD run on his first carry for the then-longest rushing TD in team history. Also led team with nine receptions for 85 yards (41 long) ... Made his first NFL start Week 4 at Tennessee and turned in his second straight 100yard outing, finishing with 116 yards and one TD on 25 carries (4.6 average) to earn the offense game ball for the second straight week ... Ran for 89 yards on only 12 carries (7.4 average) and scored two TDs in Monday night game Oct. 12 vs. Miami before suffering a sprained left shoulder in the third quarter and leaving the game. On the first play from scrimmage, broke free for a 77-yardTD run that marked the longest run from scrimmage in team history. Added a two-yard TD run in the second guarter to break the team record for TDs by a rookie, eclipsing Stewart's previous mark (three) and rookie rushing TD mark (two) set in 1995 ... Inactive Oct. 18 at Buffalo ... Returned to the lineup Oct. 25 at Denver, but was sidelined early after taking a blow to the head ... Scored two TDs for the second time with a franchise-best 78-yard receiving TD and a one-yard run, earning his fourth offense game ball on Nov. 1 at Baltimore. Turned in 165 combined yards with 87 rushing on 22 carries and 78 receiving on his reception. The 78-yard catch topped the previous record 75-yard non-scoring catch by Jimmy Smith on 11/9/97 vs. Kansas City ... Posted his third 100-yard game Nov. 8 vs. Cincinnati, with



118 yards on 27 carries and his sixth rushing TD. Became the first player in Jaguars history to have three 100-yard rushing games in a season. Total of 27 carries tied for the second most in team history. Marked the sixth straight game in which he played that he scored aTD ... Broke free for a 70-yard game-winning TD run with 2:40 left to clinch a 29-24 comeback win on Nov. 15 vs. Tampa Bay, earning his fifth offense game ball. Finished with 128 rushing yards (fourth 100-yard game) to tie his own team record for rushing yardage and scored three TDs for the first time in his career (also scored on runs of six and three yards). Finished with 196 combined yards (128 rush, 68 receiving) for the then second most of his career and then third most in team history. Broke two team records: total TDs scored in a season (11, topping Stewart's 10 in 1996) and singleseason rushing attempts by a rookie (142, topping Stewart's 137 in 1995). Tied two team records: rushing TDs in a season (nine, matching Natrone Means' in 1997) and consecutive games scoring a TD (four, matching Means' in 1997). Marked the seventh straight game in which he played that he scored at least one TD ... On Nov. 22 at Pittsburgh, scored a team-record 10th rushing TD of the season on a two-yard run, breaking Means' record. Also broke Mean's team mark for consecutive games scoring a rushing TD, with five. Had a breakout game Dec. 6 vs. Detroit with a then-franchise-record 183 rushing yards on a record 32 carries and scored two TDs, becoming the first 1,000-yard rusher in team history with 1,005 yards. Turned in his fifth 100-yard rushing game to earn another offense game ball. Finished with 206 combined yards, including 23 on three receptions. Had a 31-yard run for his eighth play of 30-plus yards on the season. On his first carry, broke Means' team record for single-season rushing yards (823 in 1997), and later broke Jimmy Smith's record for combined yards from scrimmage in a season (1,324 in 1997). Eclipsed his own previous team record of 128 rushing yards, as well as the rushing

attempt record of 29 by James Stewart. Marked his fourth game with two or more TDs ... Got his sixth 100-yard game of the season Dec. 20 at Minnesota, rushing for 105 yards on 23 carries. With 42 receptions on the season broke the team's rookie record, topping Pete Mitchell's 41 catches in 1995. Was team's leading rusher as well as leader in receptions for the third time ... Scored two TDs in the Dec. 28 season finale vs. Pittsburgh and finished his rookie season with 17 total TDs to tie for third among rookies in NFL history, both for rushing TDs and total TDs. Rushed for 71 yards on 21 carries, with a 12-yard TD run, and caught two passes for 21 yards and a nine-yard TD. His 17 TDs tied Randy Moss for second in the NFL behind Terrell Davis (23). Received his seventh offense game ball. ... Started both playoff games ... Posted the third-best game by a rookie running back in NFL postseason history on Jan. 3 vs. New England with 162 yards on a career-high 33 carries. Also scored one touchdown and earned another offense game ball. Scored on 13-yard run in the second quarter for a 12-0 lead and had 46yard run in the first quarter, which was the second-longest run in team's postseason history. Also turned in the third 100-yard rushing game by a Jaguar in postseason (Means had two), and his 162 yards were the second most in team postseason history to Means' 175 on 12/28/96 at Buffalo. His rushing total of 162 ranks third in NFL postseason history for a rookie, trailing only 204 by Washington's Timmy Smith (1/31/88 vs. Denver) and 165 by L.A. Chargers' Paul Lowe (1/1/61 vs. Houston). With 33 carries broke Means' team postseason record of 31 on 12/28/96 at Buffalo and topped Taylor's regular-season mark of 32 carries on 12/6/98 vs. Detroit. Named NFL Offensive Player of the Week for the Wild-Card weekend, becoming the first rookie to win the award ... Limited by New York Jets defense to 86 yards on 20 carries in the Jan. 10 Divisional Playoff game ... His 248 rushing yards in two postseason games moved him to fifth in NFL history for rushing yards by a rookie in postsea-

ROOKIE OF THE YEAR?

In 1998; even though Minnesota's Randy Moss was voted NFL Rookie of the Year by the Associated Press; a comparison of statistics between Fred Taylor and Moss shows that Taylor actually outperformed the Vikings' receiver that season.

		RUSHING PLAYER ATT YDS AVG LG TD						CEIVIN		TOTALS			
PLAYER	ATT	YDS	AVG	LG	TD	NO	YDS	AVG	LG	TD	YDS	TDS	100+
Fred Taylor	264	1;223	4.6	77t	14	44					1;644		
Randy Moss	1	4	4.0	4	0	69	1;313	19.0	61t	17	1;317	17	4



son behind Washington's Timmy Smith (342 in 1987), Dallas' Duane Thomas (313 in 1970), Cincinnati's Ickey Woods (307 in 1988) and Houston's Earl Campbell (264 in 1978) ... Drafted ninth overall and second running back picked after Curtis Enis ... Selected with a choice obtained from Buffalo (along with a fourth-round pick) in exchange for quarterback Rob Johnson.

COLLEGE: Ranked fourth on school's alltime rushing list with 3,075 yards ... Carried 537 times for a 5.7-yard average and 31 touchdowns ... Played in three bowl games in four years ... Team was 14-0 when he rushed for 100 yards ... Third-team All-America selection by Associated Press and The Sporting News as a senior in 1997, when he was a consensus All-Southeastern Conference first-team pick and team captain ... Team's leading rusher with 1,292 yards on 214 carries (6.0-yard average) and 13 touchdowns ... Ranked second in conference and 12th in nation, averaging 117.5 yards per game ... Yardage total ranked fourth on school's single-season list, and only Emmitt Smith (14 in 1989) and Buford Long (14 in 1952) scored more rushing touchdowns in a season ... Joined Smith (1988) as the only players in school history to begin the season with five straight 100-yard rushing performances ... Caught 24 passes (top among running backs and tied for third on team) for 238 yards (9.9 average) ... Closed out his career with 234 yards on 43 carries vs. Penn State in the Citrus Bowl, setting a school bowl-game record for rushing yardage ... As a junior in 1996, appeared in nine games with two starts ... Rushed for 629 yards and five touchdowns on 104 carries (6.0-yard average) and caught eight passes for 120 yards (15.0 average) ... Ran for two touchdowns in a victory over Florida State in the Sugar Bowl for the national championship ... Played in six games as a sophomore, rushing for 281 yards and five TDs on 48 carries (5.9 average) ... Named team's Most Outstanding Running Back as a true freshman in 1994 ... Played in every game, with two starts ... Carried 171 times for 873 yards (5.1-yard average) and eight touchdowns ... Majored in sociology.

PERSONAL: Married (Andrea) with daughter Nataajah (8) and son Inari (2) ... Lives in Jacksonville and West Palm Beach, Fla. ... Parade, USA Today and Blue Chip Illustrated All-America selection at Glades Central High in his native Belle Glade, Fla. ... Also named Florida "Super Senior," as well as All-State and Class 3A Player of the Year and finished second in the voting for Florida's "Mr. Football" accolades in 1993 ... Rushed 150 times for 1,545 yards (10.3 average), scoring 20 touchdowns as a senior ... Enjoys visiting kids at Wolfson Children's Hospital ... Serves as a spokesman for the Leukemia Society of America and Lymphoma Society of America Supports the Jacksonville Housing Partnership, which provides a variety of services to assist low-income families with home ownership ... Serves as spokesman for the Glades Asthma Project, aimed at improving the functioning of children living with asthma in his hometown of Belle Glade, Fla. ... Appeared in posters with an asthma education message designed to promote community awareness and asthma screenings in schools, and to assist parents with home assessments. The twoyear project was funded by the Quantum Foundation of Palm Beach County and the American Lung Association of Southeast Florida ... Full name: Frederick Antwon Taylor.

TAYLOR FOURTH IN RUSHING YARDS PER GAME

Fred Taylor ranks fourth among active NFL running backs with an average of 88.1 rushing yards per game (minimum 50 games). Here's the list:

PLAYER, TEAM	GAMES	RUSHING YARDS	AVG./GAME
Jamał Łewis; Ravens	60	5;763	96.1
Edgerrin James; Colts	81	7;720	95.3
ŁaDainian Tomlinson, Chargers	63	5;899	93.6
Fred Taylor, Jaguars	86	7,580	88.1
Curtis Martin; N.Y. Jets	156	13;366	85.7



FRED TAYLOR'S NFL STATISTICS

REGULAR SEASON											
RUSHING	GP/GS	NO	YDS	AVG	LG	TD					
1998 Jacksonville	15/12	*264	*1;223	4.6	#776	#14					
1999 Jacksonville	10⊬ 9	159	732	4.6	52	6					
2000 Jacksonville	13/13	*292	*1;399	4.8	71	*12					
2001 Jacksonville	2∤ 2	30	116	3.9	24	0					
2002 Jacksonville	16/16	*287	*1;314	4.6	63t	8					
2003 Jacksonville	16/16	#345	#1;572	4.6	62	*6					
2004 Jacksonville	14/14	*260	*1;224	4.7	46	2					
NFL totals: 7 years	86/82	#1;637	#7;580	4.6	₹₹ŧ	48					
RECEIVING	GP/GS	NO	YDS	AVG	LG	TD					
1998 Jacksonville	15/12	44	421	9.6	78t	3					
1999 Jacksonville	10 / 9	10	83	8.3	41	0					
2000 Jacksonville	13/13	36	240	6.7	19	2					
2001 Jacksonville	2∤ 2	2	13	6.5	11	0					
2002 Jacksonville	16/16	49	408	8.3	72	0					
2003 Jacksonville	16/16	48	370	7.7	60t	1					
2004 Jacksonville	14/14	36	345	9.6	64t	1					
NFL totals: 7 years	86/82	225	1,868	8.3	78t	7					

2-pt conversions: 2 in 2002

POSTSEASON

1 0010=10011											
	RUSHING	GP/GS	NO	YDS	AVG	LG	TD				
	1998 Jacksonville	2 / 2	53	*248	4.7	4 6	1				
	1999 Jacksonville	2 / 2	37	*245	6.6	@ 90t	1				
	NFL totals: 7 years	4/ 4	#90	#493	#5.5	@ 90t	2				
	RECEIVING	GP/GS	NO	YDS	AVG	LG	TD				
	1998 Jacksonville	2 / 2	0	0	0.0	0	0				
	1999 Jacksonville	2 / 2	3	55	18.3	39ŧ	1				
	NFL totals: 7 years	4/ 4	3	55	18.3	39ŧ	1				

^{*} Team leader

Team record

@ NFL record

FRED TAYLOR'S SINGLE-GAME CAREER HIGHS

REGULAR SEASON

Rushing yards: 234 (11/19/00 at Pittsburgh) Rushing attempts: 34 (12/21/03 vs. New Orleans)

Longest run: 77t (10/12/98 vs. Miami)

TDs rushing: 3 (3 times: 11/15/98 vs. Tampa Bay; 11/19/00 at Pittsburgh; 12/3/00 vs.

Cleveland)

Receptions: 9 (9/20/98 vs. Baltimore)

Yards receiving: 95 (9/15/02 at Kansas City)

Longest reception: 78t (11/1/98 from Mark Brunell at Baltimore)
Touchdowns receiving: 1 (6 times; last time 10/5/03 vs. San Diego)
Combined yards: 248 (11/19/00 at Baltimore; 234 rushing; 14 receiving)

POSTSEASON

Rushing yards: 162 (1/3/99 vs. New England) Rushing attempts: 33 (1/3/99 vs. New England)

Longest run: 90t (1/15/00 vs. Miami)

TDs rushing: 1 (1/3/99 vs. New England and 1/15/00 vs. Miami)

Receptions: 2 (1/23/00 vs. Tennessee) Yards receiving: 39 (1/15/00 vs. Miami)

Longest reception: 39t (1/15/00 vs. Miami from Mark Brunell)

Touchdowns receiving: 1 (1/15/00 vs. Miami)

Combined yards: 174 (1/15/90 vs. Miami; 135 rushing; 39 receiving)

FRED TAYLOR'S GAME-BY-GAME STATISTICS

1998			D		RECEIVING						
DATE	OPPONENT	ATT	YDS	USHIN AVG	LG	TD	NO	YDS	AVG	LG	TD
9/ 6	at Chicago	1	2	2.0	2	0	0	0	0.0	0	0
9/13	vs. KANSAS CITY	6	44	7.3	20	Ö	0	0	0.0	0	0
9/20	vs. BALTIMORE	23	128	5.6	52ŧ	1	9	85	9.4	41	Ö
9/27	at Tennessee	25	116	4.6	49	1	2	-7	-3.5	-2	0
10/12	vs. MIAMI	12	89	7.4	77t	2	1	2	2.0	2	0
10/18	at Buffalo	- 1	nactive	íshoul	der)						
10/25	at Denver	6	27	4.5	25	0	5	50	10.0	17	1
11/ 1	at Baltimore	22	87	4.0	13	1	1	78	78.0	78t	1
11/ 8	vs. CINCINNATI	27	118	4.4	17	1	1	23	23.0	23	Θ
11/15	vs. TAMPA BAY	20	128	6.4	70t	3	5	68	13.6	30	0
11/22	at Pittsburgh	20	67	3.4	15	1	4	21	5.3	12	0
11/29	at Cineinnati	6	16	2.7	5	0	0	0	0.0	0	0
12 / 6	vs. DETROIT	32	183	5.7	31	2	3	23	7.7	12	0
12/13	vs. TENNESSEE	20	42	2.1	18	1	7	32	4.6	11	0
12/20	at Minnesota	23	105	4.6	23	0	4	25	6.3	13	Θ
12/28	vs. PITTSBURGH	21	71	3.4	15	1	2	21	10.5	12	1
Totals		*264	*1,223	4.6	#77t	#14	44	421	9.6	78t	3
1/ 3	vs. NEW ENGLAND	33	162	4.9	46	1	9	0	0.0	9	9
1/10	at New York Jets	20	86	4.3	29	0	0	0	0.0	0	0
Postse	eason totals	53	248	4.7	46	1	0	0	0.0	0	0

1999			R		RECEIVING						
DATE	OPPONENT	ATT	YDS	AVG	LG	TD	NO	YDS	AVG	LG	TD
9/12	vs. SAN FRANCISCO	9 24	74	3.1	18	0	2	-7	-3.5	1	0
9/19	at Carolina	5	27	5.4	12	0	0	0	0.0	0	0
9/26	vs. TENNESSEE	li li	naetive	(hamst	ring)						
10 / 3	at Pittsburgh	8	28	3.5	12	0	0	0	0.0	0	0
10/11	at NEW YORK JET	S I	nactive	(hamst	ring)						
10/17	vs. CŁEVEŁAND	- II	nactive	(hamst	ring)						
10/31	at Cincinnati	15	128	8.5	52	1	1	3	3.0	3	0
11∤ 7	at Atlanta	27	124	4.6	23	0	2	54	27.0	41	0
11 / 14	vs. BAŁTIMORE	7	12	1.7	11	0	1	3	3.0	3	0
11/21	vs. NEW ORLEANS	6 I	naetive	(hamst	ring)						
11/28	at Bałtimore	li li	naetive	(hamst	ring)						
12/ 2	vs. PITTSBURGH	- II	nactive	(hamst	ring)						
12/13	vs. DENVER	9	74	8.2	384	1	0	0	0.0	0	0
12/19	at Cleveland	26	136	5.2	41t	1	2	13	6.5	7	0
12/26	at Tennessee	16	44	2.8	19	1	1	18	18.0	18	0
_1∤ 2	vs. CINCINNATI	22	85	3.9	17	2	1	-1	-1.0	-1	0
Totals		159	732	4.6	52	6	10	83	8.3	41	0
1∤15	vs. MIAMI	18	135	7.5	90t	1	1	39	39.0	39ŧ	1
_1/23	vs. TENNESSEE	19	110	5.8	31	9	2	16	8.0	9	0
Postse	ason totals	37	245	66	@ 9 ∩+	- 1	3	55	18.3	39+	1

2000			R	USHING	à		RECEIVING					
DATE	OPPONENT	ATT	YDS	AVG	LG	TD	NO	YDS	AVG	LG	TD	
9/ 3	at Cleveland	I	nactive	(knee)								
9/10	at Baltimore	I	nactive	(knee)								
9/17	vs. CINCINNATI	I	nactive	(knee)								
9/25	at Indianapolis	14	57	4.1	12	0	Θ	0	0.0	0	0	
10 ∕ 1	vs. PITTSBURGH	15	24	1.6	13	0	4	14	3.5	11	0	
10 / 8	vs. BALTIMORE	17	54	3.2	13	1	7	45	6.4	15	0	
10/16	at Tennessee	20	112	5.6	71	0	2	27	13.5	19	0	
10/22	vs. WASHINGTON	22	124	5.6	21	0	4	33	8.3	13	0	
10/29	at Dallas	31	107	3.5	14	0	2	9	4.5	5	0	
11/12	vs. SEATTLE	21	103	4.9	19	1	5	34	6.8	15	0	
11/19	at Pittsburgh	30	#234	7.8	34	3	3	14	4.7	16t	1	
11/26	vs. TENNESSEE	24	104	4.3	16	0	4	22	5.5	10t	1	
12 / 3	vs. CLEVELAND	30	181	6.0	28	3	1	6	6.0	6	0	



12/10	٧s.	ARIZONA	23	137	6.0	24	2	1	14	14.0	14	0
12/17	aŧ	Cincinnati	32	110	3.4	15	1	2	13	6.5	8	0
12/23	aŧ	N.Y. GIANTS	13	52	4.0	44t	1	1	9	9.0	9	9
Totals			*292	*1,399	4.8	71	12	36	240	6.7	19	2
2001					USHIN				-	RECEI		
DATE	_	PONENT	ATT	YDS	AVG	LG	TD	NO	YDS	AVG	LG	TD
9∤ 3	at	Cleveland PITTSBURGH	2 4 6	96 20	4.0 3.3	2 4 9	0 0	1	2 11	2.0 11.0	2 11	0 0
9/23		TENNESSEE		naetive		Э	G	'	- ''	11.0		G
9/30		©ŁEVEŁAND		nactive								
10/ 7	at.	Seattle		nactive								
10/18		BUFFALO		nactive								
10/28	aŧ	Bałtimore Parking Park		nactive								
11/ 4	aŧ	Tennessee		nactive								
11/11	٧s.			nactive								
11/18	aŧ	Pittsburgh		nactive								
11∤25 12∤ 3	VS.	BAŁTIMORE GREEN BAY		naetive								
12° 3	vs. at	Cincinnati		nactive nactive								
12/16	at	Cleveland		nactive								
12/23	aŧ	Minnesota		nactive								
12/30	VS.	KANSAS CITY		nactive								
_1⊁ 6	aŧ	Chicago		naetive								
Totals			20	440	~ ~					~ -		
			30	116	3.9	24	0	2	13	6.5	11	0
2002			30				U	2				U
	OP	PONENT	ATT		USHIN AVG		TD	NO		6.5 RECEI AVG	VING	TD
2002	OP Vs.	PONENT INDIANAPOLIS		R	USHIN	G				RECEI	VING	
2002 DATE			ATT	R YDS	USHIN AVG	G LG	TD	NO	YDS	RECEI AVG	VING LG	TD
2002 DATE 9/ 8 9/15 9/29	vs. at	INDIANAPOLIS Kansas City NEW YORK JET	24 20 S 21	83 114 142	3.5 5.7 6.8	G LG 12 63t 25	TD	NO 4 6 3	YDS 35 45 95	8.8 7.5 31.7	VING LG 13 14 72	TD 0 0 0
2002 DATE 9/ 8 9/15 9/29 10/ 6	vs. at vs. vs.	INDIANAPOLIS Kansas Gity NEW YORK JET PHILADELPHIA	24 20 S 21 21	83 114 142 48	USHIN AVG 3.5 5.7 6.8 2.3	12 63t 25 10	TD 1 1 1 0	NO 4 6 3 2	YDS 35 45 95 15	8.8 7.5 31.7 7.5	VING LG 13 14 72 8	TD 0 0 0 0 0
2002 DATE 9/ 8 9/15 9/29 10/ 6 10/ 13	vs. at vs. vs. at	INDIANAPOLIS Kansas City NEW YORK JET PHILADELPHIA Tennessee	24 20 S 21 21 19	83 114 142 48 59	3.5 5.7 6.8 2.3 3.1	G 12 63t 25 10 19	TD 1 1 1 0 0	NO 4 6 3 2 1	YDS 35 45 95 15 5	8.8 7.5 31.7 7.5 5.0	VING LG 13 14 72 8 5	TD 0 0 0 0 0 0 0
2002 DATE 9/ 8 9/15 9/29 10/ 6 10/ 13 10/20	vs. at vs. vs. at at	INDIANAPOLIS Kansas City NEW YORK JET PHILADELPHIA Tennessee Battimore	24 20 S 21 21 19 25	83 114 142 48 59 151	USHIN AVG 3.5 5.7 6.8 2.3 3.1 6.0	G 12 63t 25 10 19 30	TD 1 1 1 0 0 1	NO 4 6 3 2 1 8	YDS 35 45 95 15 5	8.8 7.5 31.7 7.5 5.0 5.8	VING LG 13 14 72 8 5 16	TD 0 0 0 0 0 0 0 0
2002 DATE 9/ 8 9/15 9/29 10/ 6 10/ 13 10/20 10/27	vs. at vs. vs. at at vs.	INDIANAPOLIS Kansas City NEW YORK JET PHILADELPHIA Tennessee Battimore HOUSTON	ATT 24 20 35 21 21 19 25 25	83 114 142 48 59 151 84	USHIN AVG 3.5 5.7 6.8 2.3 3.1 6.0 3.4	G LG 12 63t 25 10 19 30 16	TD 1 1 1 0 0 1 0	NO 4 6 3 2 1 8 3	YDS 35 45 95 15 5 46 22	8.8 7.5 31.7 7.5 5.0 5.8 7.3	VING LG 13 14 72 8 5 16 9	TD
2002 DATE 9/8 9/15 9/29 10/6 10/13 10/20 10/27 11/3	vs. at vs. at at vs. at	INDIANAPOLIS Kansas City NEW YORK JET PHILADELPHIA Tennessee Bałtimore HOUSTON N.Y. Giants	ATT 24 20 5 21 21 19 25 25 6	83 114 142 48 59 151 84 9	USHIN AVG 3.5 5.7 6.8 2.3 3.1 6.0 3.4 1.5	G LG 12 63t 25 10 19 30 16 7	TD 1 1 1 0 0 1 0 0	NO 4 6 3 2 1 8 3	YDS 35 45 95 15 5 46 22 0	RECEI AVG 8.8 7.5 31.7 7.5 5.0 5.8 7.3 0.0	VING LG 13 14 72 8 5 16 9	TD
2002 DATE 9½ 8 9½15 9½29 10½ 6 10½ 13 10½20 10½27 11½ 3 11½10	vs. at vs. at at vs. at vs. at vs. at vs.	INDIANAPOLIS Kansas City NEW YORK JET PHILADELPHIA Tennessee Baltimore HOUSTON N.Y. Giants WASHINGTON	ATT 24 20 S 21 21 19 25 25 6 21	83 114 142 48 59 151 84 9 82	3.5 5.7 6.8 2.3 3.1 6.0 3.4 1.5 3.9	G LG 12 63t 25 19 19 30 16 7	TD 1 1 1 0 0 1 0 1 1 0 1 1 1 1 1 1 1 1 1	NO 4 6 3 2 1 8 3 1 7	YDS 35 45 95 15 5 46 22 0	RECEI AVG 8.8 7.5 31.7 7.5 5.0 5.8 7.3 0.0 3.9	VING LG 13 14 72 8 5 16 9 0	TD
2002 DATE 9/ 8 9/15 9/29 10/ 6 10/ 13 10/20 10/27 11/ 3 11/10 11/17	vs. at vs. at vs. at vs. at vs. at	INDIANAPOLIS Kansas City NEW YORK JET PHILADELPHIA Tennessee Baltimore HOUSTON N.Y. Giants WASHINGTON Houston	24 20 S 21 21 19 25 25 6 21 13	RYDS 83 114 142 48 59 151 84 9 82 56	USHIN AVG 3.5 5.7 6.8 2.3 3.1 6.0 3.4 1.5 3.9 4.3	G LG 12 63t 25 10 19 30 16 7 14 18	TD 1 1 1 0 0 1 0 1 0 0 1 0 0 1 0	NO 4 6 3 2 1 8 3 1 7	YDS 35 45 95 15 5 46 22 0 27	RECEI AVG 8.8 7.5 31.7 7.5 5.0 5.8 7.3 0.0 3.9 0.0	VING LG 13 14 72 8 5 16 9 0	TD
2002 DATE 9/ 8 9/15 9/29 10/ 6 10/13 10/27 11/ 3 11/10 11/17 11/24	vs. at vs. at vs. at vs. at	INDIANAPOLIS Kansas City NEW YORK JET PHILADELPHIA Tennessee Batkimore HOUSTON N.Y. Giants WASHINGTON Housten Datkas	24 20 S 21 21 19 25 25 6 21 13 20	RYDS 83 114 142 48 59 151 84 9 82 56 100	USHIN AVG 3.5 5.7 6.8 2.3 3.1 6.0 3.4 1.5 3.9 4.3 5.0	G LG 12 63t 25 10 19 30 16 7 14 18 13	TD 1 1 0 0 1 0 0 1 0 0 0 0	NO 4 6 3 2 1 8 3 1 7 0	YDS 35 45 95 15 5 46 22 0 27 0	RECEI AVG 8.8 7.5 31.7 7.5 5.0 5.8 7.3 0.0 3.9 0.0 9.7	VING LG 13 14 72 8 5 16 9 0 8	TD
2002 DATE 9/ 8 9/15 9/29 10/ 6 10/ 13 10/20 10/27 11/ 3 11/10 11/17	vs. at vs. at vs. at vs. at	INDIANAPOLIS Kansas City NEW YORK JET PHILADELPHIA Tennessee Battimore HOUSTON N.Y. Giants WASHINGTON Houston Datas PITTSBURGH	24 20 S 21 21 19 25 25 6 21 13	RYDS 83 114 142 48 59 151 84 9 82 56	USHIN AVG 3.5 5.7 6.8 2.3 3.1 6.0 3.4 1.5 3.9 4.3	G LG 12 63t 25 10 19 30 16 7 14 18	TD 1 1 1 0 0 1 0 1 0 0 1 0 0 1 0	NO 4 6 3 2 1 8 3 1 7	YDS 35 45 95 15 5 46 22 0 27	RECEI AVG 8.8 7.5 31.7 7.5 5.0 5.8 7.3 0.0 3.9 0.0	VING LG 13 14 72 8 5 16 9 0	TD
2002 DATE 9/ 8 9/15 9/29 10/ 6 10/ 13 10/20 10/27 11/ 3 11/17 11/24 12/ 1	vs. at vs. at vs. at at vs.	INDIANAPOLIS Kansas City NEW YORK JET PHILADELPHIA Tennessee Battimore HOUSTON N.Y. Giants WASHINGTON Houston Datlas PITTSBURGH	24 20 5 21 21 19 25 25 6 21 13 20 13	83 114 142 48 59 151 84 9 82 56 100 80	USHIN AVG 3.5 5.7 6.8 2.3 3.1 6.0 3.4 1.5 3.9 4.3 5.0 6.2	G LG 12 63t 25 10 19 30 16 7 14 18 13 18t	TD 1 1 0 0 1 0 0 1 0 0 1 0 1 0 1 0 1 0 1	NO 4 6 3 2 1 8 3 1 7 0 3	YDS 35 45 95 15 5 46 22 0 27 0 29	RECEI AVG 8.8 7.5 31.7 7.5 5.0 5.8 7.3 0.0 3.9 0.0 9.7 6.5	VING LG 13 14 72 8 5 16 9 0 8 0 14	TD
2002 DATE 9/ 8 9/15 9/29 10/ 6 10/ 13 10/20 10/27 11/ 3 11/17 11/17 11/24 12/ 1 12/ 8	vs. at vs. at vs. at at vs. at vs. vs. vs. vs. vs.	INDIANAPOLIS Kansas City NEW YORK JET PHILADELPHIA Tennessee Battimore HOUSTON N.Y. Giants WASHINGTON Houston Dattas PITTSBURGH CLEVELAND	24 20 5 21 21 19 25 25 6 21 13 20 13 23	83 114 142 48 59 151 84 9 82 56 100 80 145	USHIN AVG 3.5 5.7 6.8 2.3 3.1 6.0 3.4 1.5 3.9 4.3 5.0 6.2 6.3	G LG 12 63t 25 10 19 30 16 7 14 18 13 18t 44t	TD 1 1 1 0 0 1 0 0 1 0 0 1 1 1 1 1 1 1 1	NO 4 6 3 2 1 8 3 1 7 9 9 3 2 2	YDS 35 45 95 15 5 46 22 0 27 0 29 13	RECEI AVG 8.8 7.5 5.0 5.8 7.3 0.0 9.7 6.5 6.0	VING LG 13 14 72 8 5 16 9 0 14 17 11	TD
2002 DATE 9/8 9/15 9/29 10/6 10/27 11/3 11/17 11/24 12/4 12/4 12/4 12/4 12/42 12/22 12/29	vs. at vs	INDIANAPOLIS Kansas City NEW YORK JET PHILADELPHIA Tennessee Baltimore HOUSTON N.Y. Giants WASHINGTON Houston Dallas PITTSBURGH CLEVELAND Cincinnati	24 20 S 21 19 25 25 6 21 13 20 13 29 18 3 15	83 114 142 48 59 151 84 9 82 56 100 80 145 71 17	USHIN AVG 3.5 5.7 6.8 2.3 3.1 6.0 3.4 1.5 3.9 4.3 5.0 6.2 6.3 3.9 5.7 4.9	G 12 63t 25 10 19 30 16 7 14 18 18 44t 12 6 12	TD 1 1 1 0 0 1 0 0 1 0 0 1 0 0 1 1 0 0 1 1 0 0 1 1 0 0 1 1 0 0 1 1 0 0 1 1 0 0 1 1 0 0 1 1 0 0 1 1 0 0 1 1 0 0 0 1 1 0 0 0 1 0 0 1 0 0 0 1 0 0 0 1 0 0 0 0 1 0 0 0 0 1 0 0 0 0 1 0 0 0 0 1 0 0 0 0 1 0 0 0 0 1 0 0 0 0 1 0 0 0 0 1 0 0 0 0 1 0 0 0 0 1 0 0 0 0 0 1 0	NO 4 6 3 2 1 1 8 3 1 7 0 3 2 2 4 2 1	YDS 35 45 95 15 5 46 22 0 27 0 29 13 13 43 7	8.8 7.5 31.7 7.5 5.0 5.8 7.3 0.0 9.7 6.5 6.0 3.5 14.0	VING LG 13 14 72 8 5 16 9 0 14 17 11 20 5	TD
2002 DATE 9/ 8 9/15 9/29 10/ 6 10/20 10/27 11/3 11/17 11/24 12/ 1 12/ 8 12/15 12/22	vs. at vs.	INDIANAPOLIS Kansas City NEW YORK JET PHILADELPHIA Tennessee Bałkimore HOUSTON N.Y. Giants WASHINGTON Houston Dallas PITTSBURGH CLEVELAND Cincinnati TENNESSEE	ATT 24 20 S 21 21 19 25 6 21 13 20 13 23 18 3	83 114 142 48 59 151 84 9 82 56 100 80 145 71 17	USHIN AVG 3.5 7 6.8 2.3 3.1 6.0 4.1.5 3.9 4.3 5.0 6.2 6.3 3.9 5.7	G 12 63t 25 19 39 16 7 14 18 13 18t 44t 12 6	TD 1 1 1 0 0 1 0 0 1 0 0 1 0 0 0 1 0	NO 4632 1833 1770 8224 242	YDS 35 45 95 15 5 46 22 0 27 0 29 13 12 43	RECEI AVG 8.8 7.5 5.0 5.8 7.3 0.0 3.9 0.0 9.7 6.0 10.8 3.5	VING LG 13 14 72 8 5 16 9 0 8 0 14 17 11 20 5	TD
2002 DATE 9/8 9/15 9/29 10/6 10/27 11/3 11/10 11/17 11/24 12/4 12/4 12/4 12/22 12/29 Totals	vs. at vs.	INDIANAPOLIS Kansas City NEW YORK JET PHILADELPHIA Tennessee Bałkimore HOUSTON N.Y. Giants WASHINGTON Houston Dallas PITTSBURGH CLEVELAND Cincinnati TENNESSEE	24 20 S 21 19 25 25 6 21 13 20 13 29 18 3 15	83 114 142 48 59 151 84 9 82 56 100 80 145 71 17 73	USHIN AVG 3.5 7 6.8 2.3 3.1 6.9 4.3 5.9 4.3 5.9 5.7 4.9 4.6	G LG 12 63t 25 10 19 30 16 7 14 18 13 18t 44t 12 63t	TD 1 1 1 0 0 1 0 0 1 0 0 1 0 0 1 1 0 0 1 1 0 0 1 1 0 0 1 1 0 0 1 1 0 0 1 1 0 0 1 1 0 0 1 1 0 0 1 1 0 0 1 1 0 0 0 1 1 0 0 0 1 0 0 1 0 0 0 1 0 0 0 1 0 0 0 0 1 0 0 0 0 1 0 0 0 0 1 0 0 0 0 1 0 0 0 0 1 0 0 0 0 1 0 0 0 0 1 0 0 0 0 1 0 0 0 0 1 0 0 0 0 1 0 0 0 0 0 1 0	NO 4 6 3 2 1 1 8 3 1 7 0 3 2 2 4 2 1	YDS 35 45 95 15 5 46 27 0 27 0 13 12 43 7 14 408	RECEI 8.8 7.5 31.7 7.5 5.0 5.8 7.3 0.0 3.9 0.0 9.7 6.0 10.8 3.5 14.0 8.3	VING LG 13 14 72 8 5 16 9 0 8 0 14 17 11 20 5 14	TD
2002 DATE 9/8 9/15 9/29 10/6 10/27 11/3 11/17 11/24 12/4 12/4 12/4 12/4 12/42 12/22 12/29	vs. at vs	INDIANAPOLIS Kansas City NEW YORK JET PHILADELPHIA Tennessee Bałkimore HOUSTON N.Y. Giants WASHINGTON Houston Dallas PITTSBURGH CLEVELAND Cincinnati TENNESSEE	24 20 S 21 19 25 25 6 21 13 20 13 29 18 3 15	83 114 142 48 59 151 84 9 82 56 100 80 145 71 17 73	USHIN AVG 3.5 5.7 6.8 2.3 3.1 6.0 3.4 1.5 3.9 4.3 5.0 6.2 6.3 3.9 5.7 4.9	G LG 12 63t 25 10 19 30 16 7 14 18 13 18t 44t 12 63t	TD 1 1 1 0 0 1 0 0 1 0 0 1 0 0 1 1 0 0 1 1 0 0 1 1 0 0 1 1 0 0 1 1 0 0 1 1 0 0 1 1 0 0 1 1 0 0 1 1 0 0 1 1 0 0 1 1 0 0 0 1 1 0 0 0 1 1 0 0 0 1 1 0 0 0 1 1 0 0 0 1 1 0 0 0 1 1 0 0 0 1 1 0 0 0 1 1 0 0 0 1 1 0 0 0 1 1 0 0 0 1 1 0 0 0 1 1 0 0 0 1 1 0 0 0 1 0 0 0 1 0 0 0 1 0 0 0 0 1 0	NO 4 6 3 2 1 1 8 3 1 7 0 3 2 2 4 2 1	YDS 35 45 95 15 5 46 22 9 27 9 13 12 43 7 14 408	8.8 7.5 31.7 7.5 5.0 5.8 7.3 0.0 9.7 6.5 6.0 3.5 14.0	VING LG 13 14 72 8 5 16 9 0 8 0 14 17 11 20 5 14	TD
2002 DATE 9/ 8 9/15 9/29 10/ 6 10/27 11/ 3 11/17 11/24 12/ 1 12/ 8 12/15 12/22 12/29 Totals	vs. at	INDIANAPOLIS Kansas City NEW YORK JET PHILADELPHIA Tennessee Bałkimore HOUSTON N.Y. Giants WASHINGTON Houston Dallas PITTSBURGH CLEVELAND Gineinnati TENNESSEE Indianapolis	ATT 24 29 S 21 19 25 6 21 13 29 18 3 18 3 15 *287*	83 114 142 48 59 151 84 9 82 56 100 80 145 71 73 1,314	USHIN AVG 3.5 5.7 6.8 2.3 3.1 6.0 3.4 1.5 3.9 4.3 5.0 6.2 6.3 3.7 4.9 4.6 USHIN	G LG 12 63t 25 19 39 16 7 14 18 13 18t 44t 12 6 12 63t	TD 1 1 1 0 0 1 0 0 1 0 0 1 1 8	NO 4 6 3 2 1 8 3 1 7 9 9 2 2 4 2 1 4 9	YDS 35 45 95 15 5 46 22 9 27 9 13 12 43 7 14 408	RECEI 8.8 7.5 5.0 5.8 7.5 5.0 9.9 9.7 6.0 10.8 3.5 14.0 8.3	VING LG 13 14 72 8 5 16 9 0 14 17 11 20 5 14 72 VING	TD

2003			H		RECEIVING						
DATE	OPPONENT	ATT	YDS	AVG	LG	TD	NO	YDS	AVG	LG	TD
9/ 7	at Carolina	22	71	3.2	11	0	5	51	10.2	18	0
9/14	vs. BUFFAŁO	14	71	5.1	28	0	5	10	2.0	10	0
9/21	at Indianapolis	17	126	7.4	42	0	3	11	3.7	5	0
9/28	at Houston	19	67	3.5	16	1	4	27	6.8	11	0
10⊬5	vs. SAN DIEGO	27	87	3.2	12	1	3	77	25.7	60t	1
10/12	vs. MIAMI	16	35	2.2	6	0	8	64	8.0	17	0
10/26	vs. TENNESSEE	9	48	5.3	15	0	4	21	5.3	8	0
11/ 2	at Baltimore	22	78	3.5	15	0	6	30	5.0	8	0
11/ 9	vs. INDIANAPOLIS	28	152	5.4	324	2	0	0	0.0	0	0
11/16	at TENNESSEE	14	65	4.6	16	0	0	0	0.0	0	0
11/23	at New York Jets	32	119	3.7	13	0	0	0	0.0	0	0
11/30	vs. TAMPA BAY	29	118	4.1	25	0	3	12	4.0	4	0
12/ 7	vs. HOUSTON	24	163	6.8	62	1	0	0	0.0	0	0
12/14	at New England	16	57	3.6	10	0	4	32	8.0	13	0
12/21	vs. NEW ORLEANS	3434	*194	5.7	27	1	2	31	15.5	23	0
12/28	at Atlanta	22	121	5.5	15	0	1	4	4.0	4	0
Totals		#345#	1,572	4.6	62	6	48	370	7.7	60t	110

12/26

1/ 2

Totals

vs. HOUSTON

Oakland



Inactive (knee)

Inactive (knee)

FRED TAYLOR'S 100-YARD RUSHING GAMES

46 2 36 345 9.6 64t

DATE	OPPONENT	ATT	YDS	AVG	LG	TD	W/L
9/20/98	vs. Baltimore	23	128	5.6	52t	1	W
9/27/98	at Tennessee	25	116	4.6	49	1	W
11/8/98	vs. <u>Cincinna</u> ti	27	118	4.4	17	1	W
11/15/98	vs. Tampa Bay	20	128	6.4	70t	3	W
12/6/98	vs. Detroit	32	183	5.7	31	2	W
12/20/98	at Minnesota	23	105	4.6	23	0	F
1/3/99	vs. New England (playoffs)		162	4.9	46	1	W
10/31/99	at Cincinnati	15	128	8.5	52	1	W
11/7/99	at Atlanta	27	124	4.6	23	0	W
12/19/99	at Cleveland	26	136	5.2	41t	1	₩
1/15/00	vs. Miami <i>(playoffs)</i>	18	135	7.5	90 <i>t</i>	1	₩
1/23/00	vs. Tennessee (playoffs)	19	110	5.8	31	0	Ł
10/16/00	at Tennessee	20	112	5.6	71	0	Ŀ
10/22/00	vs. Washington	22	124	5.6	21	0	Ł
10/29/00	at Dallas	31	107	3.5	14	0	W
11/12/00	vs. Seattle	21	103	4.9	19	1	Ł
11/19/00	at Pittsburgh	30	234	7.8	34	3	W
11/26/00	vs. Tennessee	24	104	4.3	16	0	W
12/3/00	vs. Cleveland	30	181	6.0	28	3	W
12/10/00	vs. Arizona	23	137	6.0	24	2	W
12/17/00	at Cineinnati	32	110	3.4	15	1	Ŀ
9/15/02	at Kansas City	20	114	5.7	63ŧ	1	W
9/29/02	vs. New York Jets	21	142	6.8	25	1	W
10/20/02	at Bałtimore	25	151	6.0	30	1	Ŀ
11/24/02	at Da₩as	20	100	5.0	13	0	Ł
12/8/02	vs. Cleveland	23	145	6.3	441	1	Ł
9/21/03	at Indianapolis	17	126	7.4	42	0	Ŀ
11/9/03	vs. Indianapolis	28	152	5.4	324	2	W
11/23/03	at New York Jets	32	119	3.7	13	0	Ł
11/30/03	vs. Tampa Bay	29	118	4.1	25	0	W
12/7/03	vs. Houston	24	163	6.8	62	1	W
12/21/03	vs. New Orleans	34	19 4	5.7	27	1	W
12/28/03	at Atlanta	22	121	5.5	15	0	Ł
10/24/04	at Indianapolis	20	107	5.4	29	0	₩
11/14/04	vs. Detroit	23	144	6.3	42	0	W
11/21/04	vs. Tennessee	21	103	4.9	24	0	Ł
11/28/04	at Minnesota	22	147	6.7	31	0	Ŀ
12/19/04	at Green Bay	22	165	7.5	46	1	W
	THE RESERVE OF THE PARTY OF THE			_			

^{*260*1,224} * Team leader # Team record @ NFL record



FRED TAYLOR VS. THE NFL

REGULAR SEASON												
			F	RUSHIN	G			B	RECEIV	/ING		
OPPONENT	GAMES	ATT	YDS	AVG	LG	TD	NO	YDS	AVG	LG	TD	
Arizona	1	23	137	6.0	24	2	1	14	14.0	14	9	_
Atlanta	2	49	245	5.0	23	0	3	58	19.3	41	0	
Bałtimore	6	116	510	4.4	52ŧ	4	42	287	6.8	78t	1	
Buffa lo	2	31	132	4.3	28	0	5	10	2.0	10	0	
Carolina Carolina	2	27	98	3.6	12	0	5	51	10.2	18	0	
Chicago	2	22	81	3.7	20	0	4	23	5.8	11	0	
©ineinnati	6	120	528	4.4	52	5	9	81	9.0	23	0	
Cleveland	3	79	462	5.8	44t	5	5	31	6.2	11	0	
Dallas	2	51	207	4.1	14	0	5	38	7.6	14	0	
Denver	3	33	155	4.7	38ŧ	1	5	50	10.0	17	1	
Detroit	2	55	327	5.9	42	2	6	45	7.5	12	0	
Green Bay	1	22	165	7.5	46	1	0	0	0.0	Θ	0	
Houston	5	84	379	4.5	62	1	8	59	7.4	11	0	
Indianapolis	7	137	666	4.9	42	4	16	158	9.9	31	0	
Kansas City	3	45	224	5.0	67t	1	9	116	12.9	64t	1	
Miami	2	28	124	4.4	77t	2	9	66	7.3	17	0	
Minnesota	2	45	252	5.6	31	0	5	38	7.6	13	0	
New England	1	16	57	3.6	10	0	4	32	8.0	13	0	
New Orleans	1	34	194	5.7	27	1	2	31	15.5	23	0	
New York Giant		19	61	3.2	44t	1	2	9	4.5	9	0	
New York Jets	2	52	261	5.0	25	1	3	95	31.7	72	0	
Philadelphia	1	21	48	2.3	10	0	2	15	7.5	8	0	
Pittsburgh	8	158	676	4.3	34	6	21	119	5.7	17	2	
San Diego	2	38	151	4.0	18	1	10	121	12.1	60t	1	
San Francisco	1	24	74	3.1	18	0	2	-7	-3.5	1	0	
Seattle	1	21	103	4.9	19	1	5	34	6.8	15	0	
Tampa Bay	2	49	246	5.0	70t	1	8	80	10.0	30	0	
₹ennessee	12	194	811	4.2	71	4	28	167	6.0	19	1	
Washington	2	43	207	4.8	21	1	11	60	5.5	13	0	

TAYLOR RUSHED FOR 12TH MOST YARDS EVER

Jaguars running back Fred Taylor rushed for 234 yards on November 19; 2000 at Three Rivers Stadium in Pittsburgh; which stood as the final record for Three Rivers. Taylor's feat ranked 12th in NFL history at that time and is 16th today.

PLAYER	TEAM	DATE	OPPONENT	YARDS
Jamał Łewis	Bałtimore	Sept. 14; 2003	Cleveland	295
Corey Dillon	Cineinnati	Oct. 22; 2000	Denver	278
Walter Payton	Chicago	Nov. 29; 1977	Minnesota	275
O.J. Simpson	Buffalo	Nov. 25; 1976	Detroit	273
Shaun Alexander	Seattle	Nov. 11; 2002	Oakland	266
Mike Anderson	Denver	Dec. 3; 2000	New Orleans	251
O.J. Simpson	Buffalo	Sept. 16; 1973	New England	250
Willie Ellison	Ł.A. Rams	Dec. 5; 1971	New Orleans	247
Corey Dillon	Cineinnati	Dec. 4; 1997	Tennessee	246
Cookie Gilehrist	Buffalo	Dec. 8; 1963	N.Y. Jets	243
LaDainian Tomlinson	San Diego	Dec. 28; 2003	Oakland	243
Jim Brown	Cleveland	Nov. 24; 1957	Ł.A. Rams	237
Jim Brown	Cleveland	Nov. 19; 1961	Philadelphia	237
Emmitt Smith	Dallas	Oct. 30; 1993	Philadelphia	237
Barry Sanders	Detroit	Oct. 12; 1997	Tampa Bay	237
Fred Taylor	Jacksonville	Nov. 19, 2000	Pittsburgh	234

HEIGHT: 5-11 WEIGHT: 192

COLLEGE: GEORGIA SOUTHERN

BIRTHDATE: JUNE 19, 1977

BIRTHPLACE: WARNER-ROBBINS, GEORGIA HOW ACQUIRED: 5TH ROUND OF 2000 DRAFT

NFL EXPERIENCE: 6TH YEAR



24 KIWAUKEE THOMAS CORNERBACK

GAMES PLAYED/STARTED: 2000 (16/3); 2001 (16/5); 2002 (16/0); 2003 (11/1); 2004 (16/2)

NFL TOTALS: 75 games, 11 starts

TRANSACTIONS: Originally drafted in the fifth round (159th overall) of the 2000 draft.

PRO: Sixth-year corner who has been Jaquars' nickel and dime back most of the last five seasons ... Has started 11 games in five NFL seasons ... Fifth-round "sleeper" in 2000 who made the jump from Division I-AA to the NFL ... Fine special teams player who was club's second-ranked tackler on special teams as a rookie ... Had three sacks in 2001 ... Did not miss a game in first three NFL seasons before missing five in 2003 ... One of only five Jaguars not to miss a game from 2000 to 2002 ... Has missed only games in five seasons Jacksonville ... Has career totals of 119 tackles (103 solo), four sacks and three fumble recoveries ... Adds 50 special teams tackles, which ranks third in team history ... Two-year starter in back-toback Division I-AA national championship games in college ...

2004: Played in all 16 games for the fourth time in five seasons with the Jaguars ... Started two game in nickel package ... Recorded 16 tackles (14 solo) with four for a loss, one pressure and four passes defensed ... Added five special teams tackles ... Started for first time Nov. 14 vs. Detroit, tallying two tackles on defense ... Against Chicago on Dec. 12, registered two tackles for a loss on defense and two special teams tackles ... Recorded season-high five tackles in a start against Houston in home-finale on Dec. 26 ... Played in 75th career game in season-finale at Oakland on Jan. 2 ...

2003: Played in 11 games after missing five games with a groin injury ... Started one game in nickel package ... Recorded 12 tackles (7 solo) with two for a loss,

CAT FACT

> Kiwaukee held an All-Star Celebrity Weekend along with Marcus Stroud in 2004 and 2005 highlighted with a charity softball game and a luau on the beach

one sack, one fumble recovery and five passes defensed ... Added five special teams tackles ... Played in first game of the season on Sept. 7 at Carolina with one tackle and a pass defensed ... On Sept. 14 vs. Buffalo played in 50th career game before leaving with a groin injury ... Missed the next five weeks with the injury ... Returned to action on Nov. 2 at Baltimore, replacing an injured Fernando

injury ... Returned to action on Nov. 2 at Baltimore, replacing an injured Fernando Bryant for some of the second half ... On Nov. 9 vs. Indianapolis recorded two tackles and a pass defensed ... Had a season-high four tackles (3 solo) at Tennessee on Nov. 16 ... Started only game of the season at New England on Dec. 14 with no tackles ... Had highlight of year at Atlanta on Dec. 28 with sack of Michael Vick. Also added a fumble recovery and a tackle for a loss ...

2002: Main backup behind starters Fernando Bryant and Jason Craft ... Played in all 16 games for third consecutive season ... Did not have any starts for

188

VETERANS



first time as a pro, as Bryant and Craft started every game ... Finished with 24 tackles (23 solo) on defense and 11 on special teams (fifth on team) ... Added four passes defensed and one tackle for loss ... Mainstay as nickel back, playing 15-50 plays per game ... Played on most special teams units ... On Sept. 29 vs. N.Y. Jets, saw action at both LCB and RCB when Bryant and Craft were sidelined ... Took over at left corner next week vs. Philadelphia when Bryant was injured again. Saw action on 50 plays in game ... Made season-high four tackles Dec. 1 vs. Pittsburgh ...

2001: Played in all 16 games for second straight season, making five starts (one as nickel DB, one at right cornerback and three at left cornerback) ... Made 47 tackles (42 solo) ... Added first three sacks of his career, as well as five passes defensed, two tackles for loss and one QB pressure ... On special teams ranked eighth with nine tackles, and had one fumble recovery ... Started year as team's dime DB for first three games ... Made career-high seven tackles on Sept. 30 vs. Cleveland, also getting the first sack of his career (of Tim Couch) ... Started as nickel back in Oct. 7 game at Seattle, making five tackles and two sacks (of Trent Dilfer). On special teams, made two tackles and recovered a fumble that led to a touchdown ... Started at right cornerback in place of injured Aaron Beasley on Dec. 16 at Cleveland and played entire game, making four solo tackles. Received a defense game ball ... Next game at Minnesota (12/23), started at left cornerback in place of injured Fernando Bryant and played entire game, finishing second on team with eight tackles. Helped contain Vikings' Cris Carter and Randy Moss, who combined for only 10 catches and no TDs ... Started at left cornerback on Dec. 30 vs. Kansas City, making four tackles and one pass defensed ... Started season finale at Chicago at left cornerback, making five solo tackles ...

2000: Played in all 16 games in first season, one of only five Jaguars rookies to do so ... Started three games and was team's

nickel back early in the season ... For the year, made 20 tackles on defense (17 solo), five passes defensed and one tackle for loss ... Starred on special teams, where he made 20 tackles, tied with T.J. Slaughter for second on team behind Danny Clark (25), as well as one fumble recovery ... Started as nickel back in his first NFL game on Sept. 3 at Cleveland. Became one of eight Jaguars to start opening day as a rookie ... In Bengals game also tied for team lead with three tackles on special teams, and made first NFL fumble recovery. Received a game ball for his play on defense and special teams ... Made second start in nickel defense in Sept. 26 Monday night game at Indianapolis, making two tackles on defense and team-high three on special teams ... Shared lead with three special teams tackles on Oct. 1 vs. Pittsburgh, giving him a team-leading 10 in season's first five games ... Played as nickel back next two games, and led team with three special teams tackles Oct. 16 at Tennessee ... Made third start on Oct. 22 vs. Washington with Fernando Bryant injured and Aaron Beasley shifting to left cornerback ... Played on special teams most of remainder of season ... Only defensive appearances were Nov. 12 vs. Seattle, Nov. 19 at Pittsburgh, Dec. 3 vs. Cleveland and Dec. 10 vs. Arizona ... Drafted in the fifth round. the 159th choice overall.

COLLEGE: Two-year starter, making 29 starts in 51 career games ... Helped school to 27-3 record and back-to-back appearances in the I-AA national championship game in 1998 and '99 ... Appeared in postseason three straight years ... Career totals include 137 tackles (87 solo), one interception, one forced fumble and two fumbles recovered ... As a senior in 1999, started and played in 14 of team's 15 games (four in postseason) ... First-team All-Southern Conference choice by coaches and second-team pick by media ... Sixth on team with 71 tackles (43 solo), and had one interception, one fumble recovered and five pass deflections ... Fifth on team with six special teams tackles ... Started all 15 games (including four postseason) as team's top cornerback as a

JAGUARS SPECIAL TEAMS KAMIKAZIES

Here's how the Jaguars' special teams stars rank in career tackles dating back to 1995:

- 1. Brant Boyer (1996-2000) 94 | 4. Joe Tuipała (2001-02)
- 2. Danny Cłark (2000-03) 55 5. Dave Thomas (1995-99) 38 3. Kiwaukee Thomas (2000-04) 50 6. Rich Griffith (1995-2000) 37



junior ... Third on team with 105 tackles (67 solo), as well as eight pass deflections, two fumble recoveries and one forced fumble ... Recovered two fumbles and made nine tackles in Division I-AA game National Championship Massachusetts ... Also tied for second on team with 15 tackles on special teams ... Played in all 13 games as top backup cornerback and key member of special teams as a sophomore ... Made 13 tackles (12 solo) and five more during I-AA playoffs ... Second-leading tackler on special teams with 12 ... Played in nine games as a true freshman in 1996, mainly on special teams ... Credited with eight tackles (seven solo) and one fumble recovery ... Majored in sports management.

PERSONAL: Married (Tanessa) with sons, Bryce and Chris ... Lives in Perry, Ga. ... Star all-purpose player at Perry (Ga.) High ... As a senior, rushed 172 times for 990 yards and scored eight touchdowns as a tailback, caught eight passes for 132 yards and two TDs, and made 32 tackles and one interception on defense ... Also returned punts (7-137)

and kickoffs (15-168) ... Named team's Most Valuable Player in both football and basketball ... Played quarterback as a sophomore and junior ... Also earned three letters in both basketball and track ... Serves as spokesman for Buckle Up Florida's Click It or Ticket campaign encouraging motorists to use their safety belts. Addressed media at annual press conference with Sheriff John ... Participated in the Rutherford Precious Cargo event with local fire and rescue teams to ensure the proper installation of child safety seats ... Visits local homeless shelters and speaks at schools ... Actively supports team community initiatives ... Participates in charity golf tournaments ... Actively supports the charitable efforts of his teammates ... Received \$4,000 grant from NFL Charities for his foundation and football camp ... Reads to children at area elementary schools ... Attends youth coaching clinics in Georgia ... First name is an Indian name, meaning "strong, brave warrior" ... First name pronounced: kee-WA-kee ... Full name: Kiwaukee Sanchez Thomas.

KIWAUKEE THOMAS' NFL STATISTICS

		REGU	LAR SE	ASON				
TACKLES	GP/GS	TKL	SOLO	ASST	ST	SACKS	FF	FR
2000 Jacksonville	16⊁ 3	20	17	3	20	0.0	0	1
2001 Jacksonville	16⊁ 5	47	42	5	9	3.0	0	1
2002 Jacksonville	16⊁ 0	24	23	1	11	0.0	0	0
2003 Jacksonville	11⊁ 1	12	7	5	5	1.0	0	1
2004 Jacksonville	16/ 2	16	14	2	5	0.0	0	0
NFL totals: 5 years	₹5∤11	119	103	16	50	4.0	9	3

JAGUARS SPECIAL TEAMS SCORES

In 10 years; the Jaquars have scored 12 touchdowns on special teams in the regular season.


DATE	OPPONENT	PLAYER	SCORE
Dec. 3; 1995	at Denver	Jimmy Smith	blocked punt recovered in end zone
Dec. 3; 1995	at Denver	Jimmy Smith	89-yard kickoff return (after lateral from Desmond Howard)
Dec. 1; 1996	vs. Cineinnati	Mickey Washington	65-yard blocked field goal return
Sept. 22; 1997	vs. Pittsburgh	Chris Hudson	58-yard blocked field goal return
Dec. 7; 1997	vs. New England	Reggie Barlow	92-yard kickoff return
Dec. 27; 1997	at Denver *	Travis Davis	29-yard blocked punt return
Sept. 13; 1998	vs. Kansas City	Reggie Barlow	85-yard punt return
Nov. 1; 1998	at Bałtimore	Alvis Whitted	24-yard blocked punt return
Sept. 12; 1999	vs. San Francisco	Jason Craft	23-yard fumble return
Nov. 21; 1999	vs. New Orleans	Reggie Barlow	74-yard punt return
Dec. 26; 1999	at Tennessee	Alvis Whitted	98-yard kickoff return
Nov. 18; 2001	at Pittsburgh	Elvis Joseph	95-yard kickoff return
Oct. 6; 2002	vs. Philadelphia	Bobby Shaw	69-yard punt return
* Playoffs			

HEIGHT: 6-0 WEIGHT: 187

COLLEGE: NICHOLLS STATE BIRTHDATE: MAY 19, 1982

BIRTHPLACE: NEW ORLEANS, LOUISIANA HOW ACQUIRED: 5TH ROUND OF 2004 DRAFT

NFL EXPERIENCE 2ND YEAR



29 CHRIS THOMPSON CORNERBACK

GAMES PLAYED/STARTED: 2004 (0/0)
TRANSACTIONS: Originally drafted in the fifth round (150th overall) in the 2004 draft.

PRO: Young corner with great speed and instincts ... A true cover corner who was on the 53-man roster all of 2004, but was inactive ... Looking to compete for a role in secondary and on special teams ... Excellent special teams player as shown by a school-record eight blocked kicks in college ... Originally drafted by the Jaguars in the fifth round of the 2004 draft ...

2004: Spent all season on the 53-man roster, but was inactive for all 16 games ... Drafted in the fifth round (150th overall) ... Appeared in all four preseason games making 12 tackles (eight solo), two passes defensed, and three special teams tackles.

COLLEGE: Regarded by many as the best cover cornerback in the NCAA Division I-AA ranks ... Did not allow a touchdown reception by an opponent during his career ... Became school's first player to be named to an All-America team (2002) since Darryl Pounds received the award in 1994 ... Started 32 of 35 games for the Colonels, recording 148 tackles with 11 interceptions, 28 pass deflections, two forced fumbles, four fumble recoveries and a school-record eight blocked kicks ... Led the team with 69 tackles, including five stops for losses at weakside cornerback position as a senior ... Also led the squad with 10 pass deflections, one interception and blocked two punts ... As a junior earned second-team All-America, All-Southland Football League first-team and All-Louisiana second-team ... Named SLC Player of the Week three times (only player to accomplish that feat) ... Recorded 40 tackles with two stops for losses and a sack ... Intercepted five passes and returned one for a touchdown and also

had seven pass deflections ... Set school season and career-records with five blocked punts ... Did not allow an opponent to catch a pass in five games ... Started all year at right cornerback as a

CAT FACT

> Chris did not allow any opposing receivers to catch a touchdown pass in his four-year collegiate career

PERSONAL: Single ... Lives in New Orleans, La. ... Attended Holy Cross High in New Orleans ... Earned All-District and All-Area honors ... Lettered three times ... Named St. Bernard Parish Most Valuable Player and Outstanding Back ... Led the team to the second round of the state playoffs as a senior ... Averaged 20.0 yards per punt return and totaled 10 career interceptions, returning three for touchdowns ... Full name: Christopher J. Thompson.



VETERANS



HEIGHT: 5-11 WEIGHT: 232

COLLEGE: LOUISIANA STATE
BIRTHDATE: SEPTEMBER 24, 1980

BIRTHPLACE: INDEPENDENCE, LOUISIANA
HOW ACQUIRED: 4TH ROUND OF 2003 DRAFT

NFL EXPERIENCE: 3RD YEAR



22 LABRANDON TOEFIELD RUNNING BACK

GAMES PLAYED/STARTED: 2004 (16/0), 2004 (14/0)

NFL TOTALS: 30 games, 0 starts

TRANSACTIONS: Originally drafted in the fourth round (132nd overall) in the 2003 draft.

PRO: Versatile runner who served as a threat in the Jaguars backfield behind Fred Taylor for past two seasons ... Has scored four touchdowns, two on the ground and two on passes ... Also threw a pass to Marc Edwards for 32 yards in 2003 ... Fifth-highest-drafted running back ever by Jaguars, after James Stewart and Fred Taylor (first round), Greg Jones (second round) and Tavian Banks (fourth round) ... Primary backup for Fred Taylor in 2003 but will have competition in 2005 with Chris Fuamatu-Ma'afala and rookie draft pick Alvin Pearman ... Fourteenth running back selected in 2003 draft ...

2004: Played in 14 games, rushing for 169 yards on 51 carries, ranking second on the team in rushing ... Added a career-high 28 receptions for 151 yards and a touchdown ... Returned two kickoffs for 24 yards ... Rushed for 43 yards on seven carries and had two kickoff returns for 24 yards at Tennessee on Sept. 26 ... Set career-highs with six receptions for 34 yards vs. Indianapolis on Oct. 3 ... Caught three passes for 22

yards at San Diego on Oct. 10 before suffering a knee sprain and was inactive the

CAT FACT

Completed a pass to Marc Edwards in 2003 for 32 yards marking the second non-quarterback to complete a pass for the Jaguars in team history

following week vs. Kansas City ... Led team with five carries for 22 yards replacing an injured Fred Taylor at Houston on Oct. 31 ... Scored only touchdown of the season against Detroit on Nov. 1 on a 12-yard pass from David Garrard. Also rushed 12 times for 41 yards ... Inactive against Pittsburgh on Dec. 5 ... Finished season at Oakland on Jan. 2 with 18 yards on seven carries and caught two balls for 26 yards ...

2003: Played in all 16 games as a rookie, rushing for 212 yards on 53 carries with two touchdowns, ranking second on the team in rushing yards ... Added 14 recep-

BYRON LEFT	WICH'S T	OUCHDOWN TARGET	S
PLAYER	TDS	PLAYER	TDS
WR Jimmy Smith	9	RB ŁaBrandon Toefield	1
WR ∓roy Édwards	4	WR Reggie Williams	1
TE George Wrighster	2	TE Brian Jones	1
WR Ernest Wilford	2	RB David Allen	1
WR Cortez Hankton	2	WR Matthew Hatchette	1
TE Kyle Brady	2	WR Kevin Johnson	1
RB Fred Taylor	2	TOTAL	29



tions for 105 yards and a touchdown ... Returned 14 kickoffs for 272 yards with a long of 35 yards ... Completed one pass attempt for 32 yards at Houston on Sept. 28 to Marc Edwards ... Had best game of the season on Dec. 7 vs. Houston with 10 carries for 54 yards and a touchdown and added three receptions ... Scored first career touchdown receiving on Dec. 21 vs. New Orleans ... Caught three passes for 31 yards at Atlanta on Dec. 28 ... Selected by the Jaguars in the fourth round (132nd overall selection) of the 2003 draft.

COLLEGE: Three-year starter whose career was sidetracked by injuries ... Rushed for 2,149 yards with 26 touchdowns on 511 carries, ranking ninth in school history in rushing yards, eighth in rushing scores and sixth in carries ... Had seven 100-yard rushing games (team was 7-0) ... Returned from ACL injury in previous season's bowl game, playing in nine games as a senior ... Second on team with 116 carries for 475 yards and two touchdowns ... Caught five passes for 41 yards and one TD ... As a junior named an All-Southeastern Conference first-team selection by league's coaches and Associated

Press ... Started 11 games, leading team with 992 yards and 19 touchdowns on 230 carries ... 19 touchdowns set school single-season record and tied SEC mark ... Caught 13 passes for 148 yards ... Had four 100-yard games ... Started 10 games, leading all freshman running backs in the SEC with 682 yards on 165 carries with five touchdowns, despite missing the last two regular-season games with a knee injury ... Also caught seven passes for 44 yards ... Had two 100-yard games ... Returned to face Georgia in the Peach Bowl, rushing 22 times for 78 yards ... Majored in general studies.

PERSONAL: Single Lives in Independence, La. ... Attended Independence (La.) High ... Member of Journal-Constitution's Super Southern 100, Advocate's Super Dozen, Dallas Morning News' National 100, New Orleans Times-Picayune Top 20 Blue Chip List and Purple & Gold's second team ... Missed senior season with a knee injury ... Rushed for 2,800 yards and 45 touchdowns as a junior and 1,800 yards and 32 TDs as a sophomore ... Full name: LaBrandon Cordell Toefield.

Labrandon toefield's NFL Statistics

	R	EGULAF	R SEASO	N			
RUSHING	GP/GS	NO	YDS	AVG	LG	TD	
2003 Jacksonville	16⊁ 0	53	212	4.0	18	2	
2004 Jacksonville	14/ 0	51	169	3.3	16	0	
NFL totals: 2 years	30∮ 0	104	381	3.7	18	2	
RECEIVING	GP/GS	NO	YDS	AVG	LG	TD	
2003 Jacksonville	16⊁ 9	14	105	₹.5	16	1	
2004 Jacksonville	14/ 0	28	151	5.4	16	1	
NFL totals: 2 years	30∤ 0	4 2	256	6.1	16	2	
KICKOFF RETURN	S GP/GS	NO	YDS	AVG	LG	TD	
2003 Jacksonville	16⊬ 0	14	272	19. 4	35	0	
2004 Jacksonville	14/ 0	2	24	16.0	13	9	
NFL totals: 2 years	30∤ 0	16	296	18.5	35	0	

ADDITIONAL STATISTICS: 1 pass completion for 32 yards 9/28/03 at Hou.; 1 attempt 11/9/03 vs. Ind.; 6 special teams tackles in 2003

PRONUNCIATION GUIDE

Akin Ayodele	AY-kin ay-DEŁŁ
Khalif Barnes	kah-ŁEEF
Jorge Cordova	HOR-hay
Chris Fuamatu-Małafak	afu-ah-MA-too
	ma-ah-FA-la
David Garrard	guh-RARD
Nate Hybł	
Vince Manuwai	MAH-new-why

Rashean Mathis rah-SHEEN
Chris Naeole ...nay-OH-lee
Ephraim Sałaam .EE-frum su-ŁOM
Josh Scobee .SKO-bee
Gerald Sensabaugh .SENS-uh-bah
Kiwaukee Thomas .kee-WA-kee
George Wrighster ...RYE-ster
Joe Zelenka .zuh-ŁINK-uh

HEIGHT: 6-0 WEIGHT: 237

COLLEGE: MISSISSIPPI BIRTHDATE: **JANUARY 12, 1975**

CHICAGO, ILLINOIS **HOW ACQUIRED: VETERAN FREE AGENT 2005**

NFL EXPERIENCE: **8TH YEAR**

BIRTHPLACE:



NATE WAYNE LINEBACKER

GAMES PLAYED/STARTED: 1998 (1/0), 1999 (15/0), 2000 (16/13), 2001 (12/12, 2/2), 2002 (16/15, 1/1), 2003 (16/16, 2/2), 2004 (9/7, 3/1)

NFL TOTALS: 85 games, 63 starts

POSTSEASON TOTALS: 8 games, 6 starts

TRANSACTIONS: Originally drafted by Denver in the seventh round (219th overall) of the 1998 draft ... Traded to Green Bay on 8/15/00 ... Signed by Philadelphia as an unrestricted free agent on 3/14/03 ... Waived by Philadelphia on 2/24/05 ... Signed as a veteran free agent on 5/16/05.

PRO: Veteran linebacker who signed with Jacksonville on May 16 after playing with Philadelphia, Green Bay and Denver ... Played in Super Bowl XXXIX in Jacksonville last season with the Eagles and won Super Bowl XXXIII as a member of the Broncos ... In seven seasons has 545 tackles (352 solo), 16 sacks, seven interceptions, 10 forced fumbles and six fumble recoveries in 85 career games (63 starts) ... Originally drafted by Denver in the seventh round (219th overall) in the 1998 draft ...

2004: Played in nine games while starting seven contests ... Played in all three postseason games including Super Bowl XXXIX in Jacksonville, and started against Minnesota ... Recorded 38 tackles, one sack and two forced fumbles ... Tallied four tackles and a half sack in the postseason ...

2003: Started all 16 games after signing as a free agent with Philadelphia on March 14 ... Registered fourth consecutive 100-tackle season with 135 tackles (70 solo), second on the team ... Also posted three sacks, three forced fumbles and added one 33-yard interception return ... Started both playoff games, recording 16 tackles ... Recorded a season-high 14 tackles vs. New England on Sept. 14 ... Tied a playoff career-high with

nine tackles in NFC Divisional game vs. Green Bay ...

2002: Started 15 of 16 games for the Packers, recording a then-career-high and team-high 132 tackles (94 solo) along with 2.5 sacks, three forced fumbles and two fumble recoveries ...

CAT FACTS

- In March of 2004, Nate and his wife, Tamiko, started Atrium Associates LLC, a real estate company based in Duluth, Ga.
- Nate was nicknamed "Bump" by Shannon Sharpe. He has his own website at www.bump54.com

Added three interceptions returned for 32 yards ... Tied career-high with 16 tackles vs. Washington on Oct. 20 ... Earned Monday Night Football Player of the Game honors after recording 10 tackles, one forced fumble, one fumble recovery, one interception and three passes defensed against Miami on Nov. 4 ...

2001: Started 12 games, missing four with knee and back injuries ... Collected a career-high 5.5 sacks along with 104 tackles (73 solo), one forced fumble and two fumble recoveries ... The 104 tackles ranked third on the team ... Intercepted first three passes of career, returning



them 55 yards ... Started both playoff games with 16 tackles ... Registered first career interception vs. Washington on Sept. 24 ... Posted 11 tackles and one interception at Detroit on Thanksgiving (11/22)

2000: Played in every game while starting 13 contests after being traded to Green Bay for a fourth-round pick ... Tallied first career 100-tackle season with 126 (82 solo), ranking second on the team ... Added two sacks, one forced fumble and one fumble recovery ... Registered a career-high 16 tackles in season-opener vs. New York Jets on Sept. 3 ... Recovered a fumble and sacked Steve Beuerlein and forced a fumble to go along with 12 tackles at Carolina on Nov. 27 ...

1999: Played in 15 games in final year in Denver ... Collected 10 tackles, two sacks and one fumble recovery ... Added a career-high six special teams tackles ... Played in NFL Europe for the Barcelona Dragons and started only three games due to a hamstring injury ...

1998: Played in one game as a rookie on special teams ... Inactive for 15 regular season games and three postseason games ... Recorded two special teams tackles ... Member of the Broncos Super

Bowl Championship team ... Originally drafted by Denver in the seventh round (219th overall) in the 1998 draft.

COLLEGE: Two-year starter, registered 293 tackles, 8.5 sacks, three interceptions, three forced fumbles, four fumble recoveries and 13 passes defensed ... Started at MLB during final two seasons after beginning collegiate career at strong-side linebacker ... Earned defensive MVP honors as a junior, leading the team with a careerhigh 115 tackles ... Redshirted in 1993 ... Graduated with a degree in criminal justice.

PERSONAL: Married (Tamiko) with a son. Nalen (1) and daughters, Nata (10) and Tamia (6) ... Lives in Cherry Hill, N.J. ... Nicknamed "Bump" by Shannon Sharpe. For more information on Wayne log on to Bump54.com ... Was an honorable mention All-State and All-District selection at strong safety at Noxubee County High in Macon, Miss. ... Also earned All-District honors in basketball three times ... Has done work with Big Brothers and Big Sisters. Hosted a bowling tournament in Green Bay to benefit Cerebral Palsy. While in Green Bay also participated in "Coats for Kids," a clothing drive to benefit underprivileged children ... Full Nathaniel Wayne Jr.

NATE WAYNE'S NFL STATISTICS REGILLAR SEASON

GP/GS	TKL	SOLO	ASST	ST	SACKS	FF	FR
1∤ 0	0	0	0	2	0.0	0	0
15∤ 0	10	8	2	6	2.0	0	1
16/13	126	82	44	4	2.0	1	1
12/12	104	73	31	1	5.5	1	2
16∤15	132	94	38	0	2.5	3	2
16/16	135	70	65	0	3.0	3	0
9∤ ₹	38	25	13	0	1.0	2	0
85/63	545	352	193	13	16.0	10	6
GP/GS	NO	YDS	AVG	LG	TD		
12/12	3	55	18.3	35	0		
16/15	3	32	10.7	25	0		
16∤16	1	33	33.0	33	0		
85/63	7	120	17.1	35	0		
	1½ 0 15½ 0 16½13 12½12 16½15 16½16 9½ ₹ 85½63 GP/GS 12½12 16½15 16½16	15/ 0 10 16/13 126 12/12 104 16/15 132 16/16 135 9/ 7 38 85/63 545 GP/GS NO 12/12 3 16/15 3 16/16 1	1½ 0 0 0 15½ 0 10 8 16½13 126 82 12½12 10¼ 73 16½15 132 94 16½16 135 70 9½ 7 38 25 85½63 5¼5 352 GP/GS NO YDS 12½12 3 55 16½15 3 32 16½16 1 33	1½ 0 0 0 0 0 15½ 0 10 8 2 16½13 126 82 44 12½12 104 73 31 16½15 132 94 38 16½16 135 70 65 9½ 7 38 25 13 85½63 545 352 193 GP/GS NO YDS AVG 12½12 3 55 18.3 16½15 3 32 10.7 16½16 1 33 33.0	1½ 0 0 0 0 2 15½ 0 10 8 2 6 16½13 126 82 44 4 12½12 104 73 31 1 16½15 132 94 38 0 16½16 135 70 65 0 9½ 7 38 25 13 0 85½63 545 352 193 13 GP/GS NO YDS AVG LG 12½12 3 55 18.3 35 16½15 3 32 10.7 25 16½16 1 33 33.0 33	1½ 0 0 0 0 2 0.0 15½ 0 10 8 2 6 2.0 16½13 126 82 44 4 2.0 1½12 104 73 31 1 5.5 16½15 132 94 38 0 2.5 16½16 135 70 65 0 3.0 9½ 7 38 25 13 0 1.0 85½63 545 352 193 13 16.0 GP/GS NO YDS AVG LG TD 1½12 3 55 18.3 35 0 16½15 3 32 10.7 25 0 16½16 1 33 33.0 33 0	1/ 0 0 0 0 2 0.0 0 15/ 0 10 8 2 6 2.0 0 16/13 126 82 44 4 2.0 1 12/12 104 73 31 1 5.5 1 16/15 132 94 38 0 2.5 3 16/16 135 70 65 0 3.0 3 9/ 7 38 25 13 0 1.0 2 85/63 545 352 193 13 16.0 10 GP/GS NO YDS AVG LG TD 12/12 3 55 18.3 35 0 16/15 3 32 10.7 25 0 16/16 1 33 33.0 33 0

D	UC.	TC	EΛ	C	n	N

TACKLES	GP/GS	TKL	SOLO	ASST	ST	SACKS	FF	FR
2001 Green Bay	2/ 2	16	9	7	0	0.0	0	Θ
2002 Green Bay	1∤ 1	9	6	3	0	0.0	1	0
2003 Philadelphia	2/ 2	16	11	5	0	0.0	0	0
2004 Philadelphia	3∤ 1	4	2	2	0	0.5	0	0
NFL totals: 7 years	8∤6	45	28	17	0	0.5	1	0





HEIGHT: 6-4 WEIGHT: 275

COLLEGE: COLUMBIA

BIRTHDATE: NOVEMBER 30, 1974
BIRTHPLACE: COMPTON, CALIFORNIA

HOW ACQUIRED: VETERAN FREE AGENT 2005

NFL EXPERIENCE: 9TH YEAR

75 MARCELLUS WILEY DEFENSIVE END



GAMES PLAYED/STARTED: 1997 (16/0), 1998 (16/3, 1/1), 1999 (16/1, 1/0), 2000 (16/15), 2001 (14/14), 2002 (14/14), 2003 (16/16), 2004 (16/15)

NFL TOTALS: 124 games, 78 starts

POSTSEASON TOTALS: 2 games, 1 start

TRANSACTIONS: Originally drafted by Buffalo in the second round (52nd overall) in the 1997 draft ... Signed by San Diego on 3/6/01 ... Signed by Dallas on 3/11/04 ... Waived by Dallas on 2/23/05 ... Signed as a veteran free agent on 3/30/05.

PRO: Savvy, veteran defensive end who has played with San Diego and Dallas after being drafted by Buffalo in 1997 ... Signed with Jacksonville on March 30 to bolster the pass rush ... In 124 career games with 78 starts, he has recorded 387 tackles (261 solo), 44 sacks, 14 forced fumbles, four fumble recoveries and two interceptions ... Competes for the starting defensive end position with Paul Spicer and Bobby McCray opposite Reggie Hayward ...

2004: Started 15 of 16 games played after signing as an unrestricted free agent with Dallas on March 11 ... Recorded 37 tackles, three sacks and a forced fumble ... Tallied four tackles, three quarterback pressures, one sack and a forced fumble vs. Chicago on Nov. 25 ... Posted seasonhigh five tackles and a sack vs. New Orleans on Dec. 12 ... Recorded third sack of season at the New York Giants with two tackles ...

2003: Started all 16 games for first time in career ... Tied for the lead among

defensive linemen with 51 tackles while adding four pass deflections, three sacks, two forced fumbles and a fumble recovery ... Opened the season at Kansas City on Sept. 7 with a tackle, a sack and a fum-

CAT FACTS

- Marcellus was invited to judge the Miss Universe Pageant in Panama in June of 2003
- Started a line of clothing called "WildStyle 75," with proceeds from sales benefiting San Diego youth

ble recovery ... Posted a season-high six stops against Denver on Sept. 14 ... Registered four tackles, including one for a loss, and first sack of the season at Jacksonville on Oct. 5 ... Against Cincinnati on Nov. 23, again tied season-high with six stops while adding a sack, a tackle for a loss and a forced fumble ...

MOST GAMES PLAYED BY JAGUARS (ALL TEAMS)

			•	•
1. WR Jimmy Smith	162	6.	©B Terry Cousin	114
G Mike Compton	151	7.	OT Ephraim Salaam	105
3. TE Kyle Brady	150	8.	S Denevin Darius	103
4. DE Marcellus Wiley	124	9.	DT Tony Wiłliams	101
5. G Chris Naeole	115	10.	LB Greg Favors	100



Closed the season against Oakland on Dec. 28 with three tackles, two pass deflections, third sack of the season and a forced fumble ...

2002: Selected as a second-alternate to the AFC Pro Bowl squad and was named to Phil Simms' All-Ironman Team after posting 36 tackles, six sacks (second on team), five passes defensed, an interception and a forced fumble ... Against Houston on Sept. 15, tallied seven stops and a careerhigh tying two sacks of David Carr ... At Arizona on Sept. 22, recorded two tackles, a sack and an interception returned 40 yards to earn AFC Defensive Player of the Week honors ... Registered two tackles and a sack against Denver on Dec. 1 ...

2001: After signing with San Diego as an unrestricted free agent, earned first Pro Bowl selection after posting career-highs in sacks (13) and forced fumbles (5) while adding 47 tackles and two pass deflections. 13 sacks tied for fifth in the NFL and tied for second in the AFC, and posted at least one sack in 10 of the 14 games ... Missed the first two weeks of the season after having screws placed in left foot to repair a fractured fifth metatarsal ... Tied career-high with two sacks against Buffalo on Oct. 28 while also forcing a fumble ... Recorded four stops and 1.5 sacks against Kansas City on Nov. 4, one sack at Denver (11/11), 1.5 sacks against Arizona (11/25) and two against Oakland (12/15) ...

2000: Closed out final season in Buffalo with a career-best 104 tackles and a then career-best 10.5 sacks, becoming the fourth player in Bills history to record more than 10 sacks in a season (Bruce Smith, Bryce Paup and Phil Hansen) ... Added 23 quarterback pressures, three forced fumbles and a fumble recovery ... Became the first Buffalo player since Smith in 1996 to registered multiple sacks in three consecutive games when he tallied two at Kansas City (11/19), two at

Tampa Bay (11/26) and 1.5 against Miami (12/3). He also posted two sacks at San Diego (10/15) ... Racked up a career-high 17 tackles against New England (12/17) ...

1999: Saw action in all 16 games, recorded 43 tackles, 22 pressures, five sacks and first career interception ... Collected a season-high seven tackles at Seattle on Oct. 24, then recorded sacks at Baltimore (10/31) and against New England (11/28) ... Picked off a deflected Kerry Collins pass and returned it 52 yards to set up a Bills fourth quarter touchdown ...

1998: Recorded 45 tackles, 27 quarterback pressures and four sacks while playing in all 16 contests, starting three ... Registered first career sack against San Francisco on Oct. 4 with two tackles, two pressures and a fumble recovery ... Posted one sack each against New England (11/29) and against Cincinnati (12/6), ... Started season finale at New Orleans on Dec. 27 and registered 1.5 sacks ... Made postseason debut the following week at Miami, responding with a postseason career-high 11 tackles, two pressures and a sack ...

1997: Saw action in all 16 games and posted 24 tackles and three pressures ... Tallied a season-high five stops at New England (10/12) and against New England (11/9) ... Returned first career fumble recovery 40 yards for a touchdown at Green Bay on Dec. 20 ... Originally drafted in second round (52nd overall) in the 1997 draft.

COLLEGE: Earned first team All-America and All-lvy League honors as a senior after totaling 63 tackles, 6.5 sacks, three blocked field goals and an interception while picking up 118 yards and four scores on 32 carries as a short yardage back on offense ... Graduated with a degree in sociology.

PERSONAL: Single with daughter Morocca Alise (7) ... Lives in Westwood, Calif. ... All-Westside, All-Conference and All-League selection as a strong safety at

JA	JAGUARS SACK LEADERS									
JAGUARS ALL TIME CURRENT JAGUARS WITH ALL TEAMS										
Tony Brackens	55.0	1.	Marcellus Wiley	44.0						
2. Joel Smeenge	34.0	2.	Tony Williams	22.0						
3. Kevin Hardy	28.5		Reggie Hayward	22.0						
4. Gary Walker	22.5	4.	Nate Wayne	16.0						
5. Cłyde Simmons	16.0	5.	Mareus Stroud	15.5						
6. John Henderson	15.5		John Henderson	15.5						
Mareus Stroud	15.5	7.	Greg Favors	14.5						
8. Renaldo Wynn	13.5	8.	Mike Peterson	10.5						
9. Jeff Łageman	12.5	9.	Paul Spicer	7.0						



Saint Monica High in Los Angeles, were he had his jersey retired in 2002 ... Also lettered in track ... With the Chargers, he created the Marcellus Wiley Youth Program to help needy young people learn the importance of education through reading and literacy. He adopted four San Diego area schools whose stu-

dents benefited from the Youth Program. Wiley started a line of clothing called "WildStyle 75," with proceeds from sales benefiting the program ... Was named the Chargers 2002 winner of the NFL's Walter Payton Man of the Year Award ... Nickname: "Dat Dude" ... Full name: Marcellus Vernon Wiley.

MARCELLUS WILEY'S NFL STATISTICS

	ı	REGU	LAR SE	ASON				
TACKLES	GP/GS	TKL	SOLO	ASST	SACK	S	FF	FR
1997 Buffalo	16⊁ 0	24	21	3	0.0		1	1
1998 Buffalo	16∤ 3	45	22	23	3.5		1	1
1999 Buffalo	16⊁ 1	43	23	20	5.0		0	0
2000 Buffalo	16/15	104	61	43	10.5	i	3	1
2001 San Diego	14/14	47	38	9	13.6)	5	0
2002 San Diego	14/14	36	31	5	6.0		2	0
2003 San Diego	16/16	51	38	13	3.0		2	1
2004 Dallas	16/15	37	26	11	3.0		1	0
NFL totals: 8 years	124/78	387	260	127	44.6)	15	4
INTERCEPTIONS	GP/GS	NO	YDS	AVG	LG	TD		
1999 Buffalo	16⊁ 1	1	52	52.0	52	0		
2002 San Diego	16/16	1	40	40.0	40	0		
NFL totals: 8 years	124/78	2	92	46.0	52	9		

ADDITIONAL STATISTICS: 1 fumble returned 40 yards for touchdown in 1997

POSTSEASON								
TACKLES	GP/GS	TKL	SOLO	ASST	ST	SACKS	FF	FR
1998 Buffalo	1⊁ 1	11	8	3	0	0.0	Θ	0
1999 Buffalo	1∤ 0	0	0	0	0	0.0	Θ	Θ
NFL totals: 8 years	2/ 1	11	8	3	0	0.0	0	0

LOOK OUT QUARTERBACKS

A seventh-round draft choice a year ago; DE Bobby McCray made seven starts and 3.5 sacks as a rookie; ranking among the league's too rookies.

PLAYER	TEAM	SACKS	ROUND (PICK)
DE Will Smith	New Orleans	7.5	1st (18)
DE Kenechi Udeze	Minnesota	5.0	1st (20)
T Randy Starks	Tennessee	4.5	3rd (71)
DE Bobby McCray	Jacksonville	3.5	7th (249)
Tommie Harris	Chicago	3.5	1st (14)
9∓ Vince Wolfork	New England	2.0	1st (21)
⊾B D.J. Wiłliams	Denver	2.0	1st (17)
⊾B Jonathan Vilma	NY Jets	2.0	1st (12)
T Mareus Tubbs	Seattle	1.0	1st (23)

COLLEGE: VIRGINIA TECH

BIRTHDATE: JANUARY 14, 1979
BIRTHPLACE: RICHMOND, VIRGINIA

HOW ACQUIRED: 4TH ROUND OF 2004 DRAFT

NFL EXPERIENCE: 2ND YEAR



19 ERNEST WILFORD WIDE RECEIVER

GAMES PLAYED/STARTED: 2004 (15/3) NFL TOTALS: 15 games, 3 starts

TRANSACTIONS: Originally drafted in the fourth round (120th overall) in the 2004 draft.

PRO: Big, strong receiver with good leaping ability and a knack for the big play ... Started three games in 2004 and ranked sixth on the team in receptions with 19 for 271 yards ... Was selected in the fourthround of the 2004 draft with pick obtained in a trade with Baltimore for wide receiver Keyin Johnson ...

2004: Saw action in 15 of 16 games in his rookie season and finished with 19 catches for 271 yards and two touchdowns, both game-winners ... Was inactive Nov. 21 vs. Tennessee ... Started three games, the fourth-highest rookie total ... Saw action in first NFL game Sept. 12 at Buffalo and made a splash debut catching the gamewinning seven yard touchdown pass with no time remaining on the clock ... Had a repeat performance Sept. 19 vs. Denver, catching the game-winning touchdown for the second consecutive week ... Played as a reserve vs. Indianapolis Oct. 3 and led the team in catches with six for 56 yards ... Had two catches for 49 yards Oct. 10 at San Diego ... Started for the first time Oct. 17 vs. Kansas City when the Jaguars opened in a four-wide receiver set, and caught two passes for 22 yards ... Caught one pass for 36 yards vs. Pittsburgh Dec. 5 ... Collected two catches for 56 yards, including a career-long 46-yarder that set up the game-winning touchdown in the season finale at Oakland Jan. 2.

COLLEGE: In 49 games caught 126 pass-

es for 2,052 yards and 11 touchdowns, topping the school record of 121 catches by Antonio Freeman (1991-94) ... Only Freeman (2,207) and Ricky Scales (2,272, 1972-74) gained more yards receiving ...

CAT FACT

Ernest won the triple-jump and finished third in the high jump at the 2000 Conference Track Championships

All-Conference first-team choice as a senior... Broke own school season-record of 51 catches in 2002 with 55 receptions ... Gained 886 yards with three touchdowns, topped only by his own 925 yards (2002) and 962 yards gained by Andre Davis in 1999 on the Hokies' season-record list ... Earned Second-team All-Conference as a junior with 55 receptions for 925 yards and seven touchdowns ... Graduated with a degree in sociology.

PERSONAL: Single ... Lives in Richmond, Va. ... Grabbed 15 passes for 247 yards and three touchdowns as a senior and had four sacks at Franklin/Armstrong Military High in Richmond, Va. ... Earned All-State honors in track and was named to the All-National team ... At Fork Union Military Academy in 1998 caught 25 passes for 297 yards and seven touchdowns ... Full name: Ernest Lee Wilford, Jr.

ERNEST WILFORD'S NFL STATISTICS

 RECEIVING
 GP/GS
 NO
 YDS
 AVG
 LG
 TD

 2004 Jacksonville
 15/3
 19
 271
 14.3
 46
 2

ADDITIONAL STATISTICS: Special teams tackles: 3 in 2004; 1 2-pt. conversion







HEIGHT: 6-5 WEIGHT: 310

COLLEGE: MICHIGAN

BIRTHDATE: JANUARY 26, 1979
BIRTHPLACE: DETROIT, MICHIGAN

HOW ACQUIRED: 2ND ROUND OF 2001 DRAFT

NFL EXPERIENCE: 5TH YEAR



MAURICE WILLIAMS OFFENSIVE TACKLE

GAMES PLAYED/STARTED: 2001 (16/16), 2002 (5/5), 2003 (16/16), 2004 (16/16)

NFL TOTALS: 53 games, 53 starts

TRANSACTIONS: Originally drafted in the second round (43rd overall) in the 2001 draft

PRO: Dominant blocker and pass defender at right offensive tackle ... Jaguars' No. 1 right tackle from first day of training camp his rookie season in 2001 ... Started every game last season for the third time in four years ... Has started all 53 games played at right tackle in career ... Member of an offensive line in 2003 that allowed the fewest sacks in team history (28), while blocking for a rookie guarterback in Byron Leftwich ... Leader on the offensive line that helped Fred Taylor rush for a team-record 1,572 yards ... Second-round draft choice who started all 16 games in 2001 and 2003 and first five games of 2002 before suffering a season-ending leg injury ... Became only fourth Jaquar to start every game in his rookie season ... Jaguars' highest-drafted offensive tackle (43rd overall) since Tony Boselli (second choice overall) and Brian DeMarco (40th) in 1995, until Mike Pearson was drafted in 40th spot in 2002 ... Late bloomer who made switch in college from defensive tackle to the offensive line (started only one season at Michigan) and was the

fourth offensive tackle drafted in 2001 ...

2004: Started all 16 games for the third time in four seasons ... Anchored offensive line that gave up only 32 sacks all

CAT FACT

Maurice was a three-year letterman on the Pershing High football team in Detroit, playing on both the offensive and defensive lines, but also lettered in four different sports

year and paved the way for Jaguars to rush for 1,850 yards ... Only missed one quarter of action all season when he had cramps in the second half against Indianapolis on Oct. 3 ... Helped the offense rush for 239 yards against Detroit on Nov. 14 ... Started his 50th game and was one of five offensive linemen that did not allow a sack against Chicago on Dec. 12. He received a game

JAGUARS ALLOWED SECOND-FEWEST SACKS IN 2004

The Jaguars offensive line allowed the second-fewest sacks in team history in 2004 with 32 after allowing the fewest in 2003. Here is how they have fared in the last 10 seasons:

2004	32 saeks	2000	54 sacks	1997	48 sacks
2003	28 saeks	1999	36 saeks	1996	50 sacks
2002	42 saeks	1998	39 saeks	1995	57 sacks
2661	62 eacke				



ball for his performance against Pro Bowler Adewale Ogunleye ... Helped the offense rush for 197 yards at Green Bay on Dec. 19 in Lambeau Field ...

2003: Started all 16 games for the second time in three seasons ... Played every offensive snap during season except two in season finale at Atlanta on Dec. 28 when his shoe came off ... Member of an offensive line that allowed fewest sacks in team history with 28 allowed, while blocking for a rookie quarterback in Byron Leftwich ... Leader on the offensive line ...

2002: Started first five games before a broken leg ended his season ... Played every offensive snap in first two games, then left Sept. 29 game vs. N.Y. Jets in fourth quarter with heat cramps. Marked first time in 19 NFL games that he did not play every snap ... Started next week vs. Philadelphia and played all but two plays because of heat cramps ... Suffered broken right leg in first quarter on Oct. 13 at Tennessee ... Placed on injured reserve the next day and underwent surgery on Oct. 14 ...

2001: Started all 16 games at right tackle ... Won starting job on first day of training camp and played every offensive snap ... One of seven players on offense and 10 on team to start every game ... Fourth Jaguars rookie to start all 16 games ... Started at right tackle in first NFL game on Sept. 9 vs. Pittsburgh, becoming one of only 10 Jaguars rookies to start on opening day ... Received an offense game ball after Dec. 23 victory at Minnesota after team rushed for 214 yards (third most in team history) ... Drafted in the second round, the 43rd choice overall and the fourth offensive tackle selected following Leonard Davis, Kenyatta Walker and college teammate Jeff Backus.

COLLEGE: Started every game as a senior after playing as a reserve for two years ... Played on defensive line as a freshman before being converted into an offensive lineman ... Played on an offensive line

with 2001 first-round draft picks Steve Hutchinson and Jeff Backus, and blocked for Anthony Thomas, Chicago's secondround pick ... Played in Citrus Bowl as a junior and senior ... All-Big Ten Conference honorable mention as a senior in 2000 ... Shared the Hugh Rader Award, given annually to school's top offensive lineman, with tackle Jeff Backus ... Moved into starting lineup at right tackle and was one of the major reasons for team's rushing success (220.2 yards per game) ... Played in every game as a junior with second unit at right offensive tackle, entering after first play of each game (also saw action at right guard) ... Converted to offensive line from defensive tackle in 1998 preseason, playing in five games ... Shifted to right guard, playing final five games ... Played in five games as a reserve defensive end/tackle, making one tackle ... Graduated in 2001 with a degree in sports management and communications.

PERSONAL: Married (Reulonda) ... Lives in Jacksonville ... Attended Pershing High in Detroit, where he was chosen first-team All-America and rated the sixth-best offensive lineman in the country by Super Prep and second overall on Detroit Free Press' "Best of the Midwest" list ... Ranked All-America by Street & Smith's, Gatorade and Reebok as a senior ... First-team All-USA by USA Today ... All-City as a junior ... Three-year starter as a two-way lineman ... Made 283 tackles and 31 sacks during his career, adding 31 forced fumbles and 15 deflected passes ... Recorded 102 tackles as a senior while making 11 sacks ... Had 87 tackles and 10 sacks as a junior ... Also lettered four times on school's volleyball team ... Member of National Honor Society ... Supports numerous team-related community causes, including Gift of Life Blood Drive ... Participates in local charity golf tournaments ... Makes visits to local schools ... Supports Jaguars Foundation's Playbooks ... Nickname: Big Mo ... Full name: Maurice Carlos Williams.

JAGUARS BOOSTER CLUB

The Jaguars Booster Club is dedicated to supporting the Jaguars on and off the field; as well as participating in charitable events and taking a positive role in the community. To join; call: (904) 721-5530 or check out the web site at jagfan.com.



HEIGHT: WEIGHT: 214

COLLEGE: **WASHINGTON** BIRTHDATE: MAY 17, 1983

BIRTHPLACE: LANDSTUHL, GERMANY 1ST ROUND OF 2004 DRAFT HOW ACQUIRED:

NFL EXPERIENCE: 2ND YEAR



REGGIE WILLIAMS WIDE RECEIVER

GAMES PLAYED/STARTED: 2004 (16/15) NFL TOTALS: 16 games, 15 starts

TRANSACTIONS: Originally drafted in the first round (ninth overall) in the 2004 draft.

PRO: Big and physical wide receiver who was the highest ever drafted by Jaguars ... Should continue to develop in second season as NFL wideout ... Started 15 games as a rookie and ranked fifth on the team with 27 catches for 268 yards and a touchdown. Started more games than any other rookie receiver in team history ... Added two two-point conversions ...

2004: Played in all 16 games and started 15, which tied Kevin Hardy for the sixth-most starts for a rookie in team history ... Ranked fifth on team with 27 receptions for 268 yards and a score ... Added two two-point conversions in two Jaguars wins at Tennessee on Sept. 26 and vs. Kansas City on Oct. 17 ... Caught season-high five passes at Houston on Oct. 31 ... Had best game against Chicago with four receptions for 62 yards along with a six-yard touchdown catch ... Ended 15-game starting streak at Oakland on Jan. 2 when team opened up with a one-wide receiver set.

COLLEGE: Declared for the 2004 NFL Draft on December, 15, 2003 as a junior ... The most decorated prep recruit in school history continued to reap post-season honors at Washington ... Born overseas in Germany, moving to Tacoma, Washington as a child, earning Associated Press State Player of the Year and unanimous All-America honors at Lakes High ... Re-wrote most of the school's receiving records ... Started 32 of 36 games, hauling in 238 passes for 3,536 yards and 22TDs, shatter-

ing the previous school records of 138 catches by Paul Skansi (1979-82) and 2.093

CAT FACT

Reggie's 243 receptions for 3,598 yards ranked second in the Pac-10 Conference record books, surpassed only by Troy Walters (248 catches -4,047 yards, 1996-99)

yards by Mario Bailey (1988-91) ... 22 touchdown catches are surpassed only by Bailey's 26 in school annals ... Only player in school history to gain over 1,000 yards receiving twice in a career and only player in school history to gain over 900 yards receiving in a season three times ... Added All-Conference first-team honors as a junior and sophomore ... Shared team Offensive Most Valuable Player honors with Charles Frederick ... Majored in psychology.

PERSONAL: Single Lives Lakewood, Wash. ... Attended Lakes Wash.) High, Washington's AP State Player of the Year honors ... Led Lakes to the state championship game with 45 catches for 881 yards and 16 touchdowns ... Also rushed 34 times for 512 yards and seven scores, and made eight interceptions on defense ... Full name: Reginald Williams, Jr.

REGGIE WILLIAMS' NFL STATISTICS

RECEIVING NO **YDS AVG** TD GP/GS LG 2004 Jacksonville 16/15 27 268 9.9 26

202

HEIGHT: WEIGHT: 296

COLLEGE: **MEMPHIS** BIRTHDATE: **JULY 9, 1975**

BIRTHPLACE: **MEMPHIS, TENNESSEE HOW ACQUIRED: UFA 2005 (CINCINNATI)**

6-2

NFL EXPERIENCE: 9TH YEAR

TONY WILLIAMS DEFENSIVE TACKLE

GAMES PLAYED/STARTED: 1997 (6/2, 2/2), 1998 (14/9, 2/2), 1999 (16/12, 2/1), 2000 (14/13, 2/2), 2001 (13/13), 2002 (16/16), 2003 (16/16), 2004 (6/6)

NFL TOTALS: 101 games, 87 starts PLAYOFF TOTALS: 8 games, 7 starts

TRANSACTIONS: Originally drafted by Minnesota in the fifth round (151st overall) of the 1997 draft ... Signed by Cincinnati as an unrestricted free agent on 3/6/01 ... Signed as an unrestricted free agent on 4/6/05.

PRO: Experienced and talented defensive tackle who can stop the run and provide a solid pass rush ... Unrestricted free agent signed with Jacksonville on April 6 after spending four seasons with Cincinnati and four seasons with Minnesota ... Missed 10 games last season after suffering a leg injury in Week 6 vs. Denver ... In 101 career games has 87 starts, and seven starts in eight career postseason contests Registered 326 tackles (190 solo), 22 sacks, two forced fumbles and five fumble recoveries in eight seasons ... Originally drafted by Minnesota in fifth round (151st overall) of 1997 draft ...

2004: Started first six games before suffering season-ending leg injury vs. Denver in Week 6 ... Recorded 17 tackles ...

2003: Started all 16 games for the second consecutive season ... Recorded career-high 61 tackles along with two sacks, one forced fumble and a fumble recovery ... Had season-high 12 tackles (eight solo) Sept. 21 vs. Pittsburgh, including 2-yard sack against Tommy Maddox ... Had six tackles and a sack in victory Sept 28 at Cleveland ... Had three tackles Nov. 2 at Arizona, and recovered a fumble ... Had five tackles on Dec. 14 vs. San Francisco, plus a forced fumble on the first possession of the game ...

2002: Started 16 games for first time in career ... Five sacks tied the career high he had set twice before ... Finished second on Bengals line with 43 tackles ... Had two tackles Sept. 15 at Cleveland, including 8yard sack against Kelly Holcomb ... Had three tackles Sept. 29 vs. Tampa Bay, including 10-yard sack against Brad Johnson ... On Oct. 13 vs. Pittsburgh, had three tackles including a 10-yard sack of

CAT FACT

> Tony has played in 101 career games and started his career playing in four consecutive postseasons with the Vikings, starting seven of eight games

Tommy Maddox ... Had two tackles Nov. 24 at Pittsburgh and sack of Kordell Stewart ... Had two tackles Dec. 1 vs. Baltimore, including fifth sack of the season, on Jeff Blake ...

2001: Signed with Bengals on March 6 as unrestricted free agent ... Started at RDT in Games 1-4 and 8-16 ... Missed Games 5-7 due to right foot sprain suffered in Game 4, Oct. 7 at Pittsburgh ... Tied career high with five sacks ... Tied for team lead with two fumble recoveries ... Totaled 46 tackles ... Recorded a season high 11 tackles Nov. 25 at Cleveland, including two sacks of Tim Couch and a fumble recovery ... Recorded four tackles Dec. 9 against Jacksonville, including two sacks of Mark Brunell ... Notched fifth sack of season Dec. 23 at Baltimore, dropping Elvis Grbac ...

2000: Started 13 regular-season games



and both postseason games for Minnesota ... Led Vikings interior linemen with four sacks ... Played 14 games with 13 starts ... Had 43 tackles in regular season, including six tackles for a loss ... Had five tackles, including a sack of Jake Plummer, in win Nov. 12 vs. Arizona ... Posted five tackles, including a sack, Nov. 19 vs. Carolina ... Had five tackles, including a sack, Dec. 17 vs. Green Bay ...

1999: Played in every game for first time in career and made 12 starts ... Played in two postseason games with one start ... Led Vikings defensive linemen with 53 tackles ... Notched career-high five sacks (a total later matched) ... Recorded sacks Sept. 19 vs. Oakland, Oct. 3 vs. Tampa Bay, Oct. 17 at Detroit, Oct. 31 at Denver and Dec. 20 vs. Green Bay ... Led the line with six postseason tackles ... Had season-high seven tackles Dec. 12 at Kansas City ...

1998: Started the last nine games of the season, including two playoff games ... Had 19 QB hurries ... Second among Viking defensive linemen with nine tackles for a loss ... Recorded first NFL sack in season opener Sept. 6 vs. Tampa Bay off Trent Dilfer ... Had season-high five QB hurries in two games, Sept. 13 at St. Louis and Oct. 18 vs. Washington ... Had season-high seven tackles Nov. 15 vs. Bengals ... Had first fumble recovery of career Nov. 22 vs. Green Bay when he

grabbed a Brett Favre fumble ... Sacked Chris Chandler in NFC Championship game Jan. 17 vs. Atlanta ...

1997: Saw action in only six regular season games, but moved into starting lineup for final two games and also started
both playoff games ... Made NFL playing
debut Aug. 31 at Buffalo ... Made first
start Dec. 14 vs. Detroit and posted five
tackles ... Recorded eight tackles in start
Dec. 21 vs. Indianapolis ... Started at nose
tackle for playoff win Dec. 27 at N.Y.
Giants, recording five tackles, four tackles
for a loss, and a forced fumble ...
Originally drafted by Minnesota in the fifth
round (151st overall) in draft.

COLLEGE: Started final 26 games at Memphis ... Played in 43 of 44 games ... Second-team All-Conference USA as a senior ... Named to Liberty Bowl Alliance All-Star Team as a junior ... Second-team All-Conference USA as a sophomore ... Team's Defensive Lineman of the Year as a sophomore ... Graduated with a degree in education.

PERSONAL: Married (Cherilyn) with son, Tony Christopher (9) and daughter, Kailyn Renee (6) ... Lives in Memphis, Tenn. ... Attended Oakhaven High in Memphis for three years before transferring to Germantown High ... Full name: Anthony Demetric Williams.

TONY WILLIAMS' NFL STATISTICS

	REGULAR SEASON								
TACKLES	GP/GS	TKL	SOLO	ASST	ST	SACKS	FF	FR	
1997 Minneseta	6½ 2	19	8	11	0	0.0	0	0	
1998 Minneseta	1 4 ⊁ 9	44	32	12	0	1.0	0	1	
1999 Minneseta	16/12	53	30	23	0	5.0	1	1	
2000 Minnesota	14/13	43	21	22	0	4.0	0	0	
2001 Cineinnati	13/13	46	27	19	0	5.0	0	2	
2002 Cincinnati	16∤16	43	32	11	0	5.0	Θ	0	
2003 Cineinnati	16∤16	61	32	29	0	2.0	1	1	
2004 Cineinnati	6∤ 6	17	8	9	0	0.0	0	0	
NFL totals: 8 years	101/87	326	198	136	9	22 0	2	5	

POSTSEASON

TACKLES	GP/GS	TKL	SOLO	ASST	ST	SACKS	FF	FR
1997 Minnesota	2/2	12	6	6	0	0.0	1	0
1998 Minnesota	2/2	7	6	1	0	1.0	0	0
1999 Minnesota	2∤ 1	6	2	4	0	0.0	0	0
2000 Minnesota	2/ 2	7	3	4	0	0.0	Θ	0
NFI totals: 8 years	84.3	32	17	15	Ю	1 0	1	6



APRIL 1, 1981 BIRTHDATE:

BIRTHPLACE: **MEMPHIS, TENNESSEE**

HOW ACQUIRED: 4TH ROUND OF 2003 DRAFT

NFL EXPERIENCE: **3RD YEAR**



GEORGE WRIGHSTER TIGHT END

GAMES PLAYED/STARTED: 2003 (15/1), 2004 (4/3)

NFL TOTALS: 19 games, 4 starts

TRANSACTIONS: Originally drafted in the fourth round (104th overall) in the 2003 draft.

PRO: Pass-receiving tight end who has the quickness and hands to be a valuable weapon in the NFL ... Caught 23 passes for 219 yards and three touchdowns in only 19 games over two-year span ... Only third tight end ever drafted by Jaguars, joining Damon Jones (fifth round, 1997) and Chris Luzar (fourth round, 2002) and was drafted the highest of the three players ...

2004: Played in four games, starting three ... Inactive in 10 games because of a back injury and was placed on injured reserve on Dec. 21 ... Finished season with 10 receptions for 69 vards and a touchdown ... Set season-highs with five catches for 30 yards and a score at Tennessee on Sept. 26 ...

2003: Played in 15 games, starting one as a rookie ... Caught 13 passes as a rookie for 150 yards and two touchdowns ... Added four special teams tackles ... Started only game vs. Tennessee on Oct. 26 catching three passes for 23 yards and a score ... Caught first touchdown pass from Byron Leftwich in home opener vs. Buffalo on Sept. 14 ... Drafted by the Jaguars in the fourth round (104th overall choice).

COLLEGE: Used mostly in two-tight end formations until taking over as the starter as a junior ... Had career totals of 53 receptions for 694 yards and seven touchdowns in 37 games ... Played in two bowl games: 2002 Seattle Bowl, 2001 Fiesta ... All-Conference second-team selection as a junior ... Started every game, finishing second on team with 41 receptions for 568 yards and six touchdowns ... Also had one rushing score ... Can get deep, as evidenced by 50-yard TD catch ... Caught 12 passes for 126 yards and one touchdown as a sophomore, seeing action in every game ... Majored in economics.

CAT FACT

George gives back to the community by regularly speaking at elementary and middle schools

PERSONAL: Single ... Lives in Los Angeles ... Attended Sylmar (Calif.) Magnet High ... All-City honoree and Valley Pac-Eight League MVP ... Caught 32 passes for 582 yards and six touchdowns as a senior ... As a linebacker, made 72 tackles, forced four fumbles, recovered two fumbles, intercepted two passes and made 16 sacks ... Participates in charity golf tournaments ... Actively supports the charitable efforts of his teammates ... Last name pronounced: RYE-ster ... Full name: George Fredrick Wrighster III.

GEORGE WRIGHSTER'S NFL STATISTICS

REGULAR SEASON							
RECEIVING	GP/GS	NO	YDS	AVG	LG	TD	
2003 Jacksonville	15∤ 1	13	150	11.5	30	2	
2004 Jacksonville	4∤ 3	10	69	6.9	12	1	
NEL totals: 2 years	104 4	23	210	9.5	30	Q	

ADDITIONAL STATISTICS: Special teams tackles: 4 in 2003; 4 in 2004

205



COLLEGE: NORTHWESTERN STATE
BIRTHDATE: SEPTEMBER 14, 1977

BIRTHPLACE: RUSTON, LOUISIANA HOW ACQUIRED: UFA 2005 (HOUSTON)

NFL EXPERIENCE: 7TH YEAR



25 KENNY WRIGHT CORNERBACK

GAMES PLAYED/STARTED: 1999 (16/12, 2/2), 2000 (16/6, 1/0), 2001 (15/8), 2002

(16/0), 2003 (15/5), 2004 (16/0) **NFL TOTALS**: 94 games, 31 starts **PLAYOFF TOTALS**: 3 games, 2 starts

TRANSACTIONS: Originally drafted by Minnesota in the fourth round (120th overall) in the 1999 draft ... Waived by Minnesota on 7/31/02 ... Signed off waivers by Houston on 8/1/02 ... Signed as an unrestricted free agent on 3/31/05.

PRO: Veteran cornerback who competes with Terry Cousin, Chris Thompson and Scott Starks for the starting spot opposite Rashean Mathis ... Unrestricted free agent that signed with Jacksonville on March 31 after spending three seasons with Houston and three seasons with Minnesota ... Has played in 94 career games with 31 starts and has started two of three postseason contests ... Has missed only two games in career ... Has totaled 267 tackles, four interceptions, three sacks, one forced fumble and one fumble recovery in six-year career ... Originally drafted by Minnesota in the fourth round (120th overall) in the 1999 NFL draft ...

2004: Played in all 16 games for the fourth time in six seasons ... Recorded eight tackles and one sack in limited duty ... Made one tackle, one special teams tackle and sacked quarterback Trent Green at Kansas City on Sept. 26 ... Made three tackles in 20-10 victory at Tennessee on Oct. 17 ... Credited with one special teams tackle and two tackles on defense in 24-5 victory at Chicago on Dec. 19 ...

2003: Played in 15 games, starting four at left corner and one at right ... Missed season finale against Colts on Dec. 28 ... Totaled 53 tackles, one sack, one forced fumble, 14 passes defensed and a careerhigh three interceptions ... Also collected seven special teams tackles ... Recorded two tackles and bagged second career

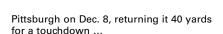
sack in season-opening win at Miami on

CAT FACT

Kenny has missed only two games in his six seasons in the NFL and has started 31 of 94 career games

Sept. 7 ... Saw increased playing time, due to Aaron Glenn's injured hamstring, in win over Jacksonville on Sept. 28, recording five tackles, five passes defensed and career-high two interceptions ... Intercepted Bengals QB Jon Kitna in the second quarter at Cincinnati Nov. 9 ... Started in win at Buffalo on Nov. 16, racking up season-high nine tackles ... Collected nine tackles and one pass defensed vs. Titans on Dec. 21 ... Placed on injured reserve on on Dec. 22 after suffering a leg injury against Tennessee ...

2002: Played in all 16 games ... Finished campaign with 34 tackles, one sack, one fumble recovery for a touchdown and nine passes defensed ... Added eight special teams stops ... At Jacksonville on Oct. 27, finishing with season-high five tackles and first career sack, dropping Jaguars QB Mark Brunell for a 13-yard loss ... Finished second on team with two passes defensed and added four tackles in win over Giants on Nov. 24 ... Made first career fumble recovery at



2001: Played in 15 games, starting four at each corner position for Vikings ... Posted 45 tackles and seven passes defensed ... Started season opener against Carolina on Sept. 9, collecting five tackles and one pass defensed ... Started on right side and tied career high with 11 tackles at New Orleans on Oct. 7 ... Recorded two tackles and broke up two passes vs. Chicago on Nov. 25 ... Inactive at Packers (12/30) ...

2000: Played in all 16 games, starting final six at left cornerback ... Posted 47 tackles and three passes defensed ... Earned first start of season against Arizona on Nov. 12, making four tackles ... Recorded seasonhigh nine tackles at Dallas on Nov. 23 and registered seven stops against Detroit on Nov. 30 ... Saw action in divisional playoff win over New Orleans, but suffered knee injury ... Inactive for NFC Championship Game at Giants ...

1999: Played in all 16 games as a rookie, starting 12 contests ... Also started both playoff games ... Racked up career-high 80 tackles, plus five passes defensed, one interception and one forced fumble ... Posted 10 tackles at Detroit on Oct. 17 ... Forced first career fumble vs. San Francisco on Oct. 24 ... Collected eight stops and picked off first career pass against Green Bay on Dec. 20 ...

Registered career-high 11 tackles at Giants on Dec. 26 ... Posted 11 stops over two playoff contests ... Drafted by Minnesota in the fourth round (120th overall) in the 1999 NFL draft.

COLLEGE: Lettered three years at Northwestern (La.) State after transferring from Arkansas ... Posted 50 tackles and two INTs as a junior, helping Demons win conference title ... Earned honorable mention All-Southland Conference honors for the second consecutive season ... Picked off two passes in NCAA I-AA semifinal loss to Massachusetts ... Collected careerhigh 84 tackles as a sophomore ... Recorded 14 tackles at strong safety as a freshman ... Also ran on the school's 4x100 relay team ... Redshirted at Arkansas in 1995 ... Majored in physical education.

PERSONAL: Married (Keithra) with son, DyQuon Roberts ... Lives in Houston ... All-State selection as a senior at Ruston (La.) High ... Also earned All-America honors as a junior and senior in track ... Ranked eighth in the nation in the long jump with a leap of 48-1 fi ... Formerly participated in Houston Texans Blood Drive ... Part of Outback Steakhouse Lunch with the Texans for students at Stovall Academy and children from the Houston area women's shelter ... Full name: Kenneth D. Wright.

KENNY WRIGHT'S NFL STATISTICS

	REGULAR SEASON									
TACKLES	GP/GS	TKL	SOLO	ASST	ST	SACKS	FF	FR		
1999 Minneseta	16/12	80	68	12	1	0.0	1	0		
2000 Minnesota	16∤ 6	47	36	11	3	0.0	Θ	0		
2001 Minnesota	15∤ 8	45	36	9	0	0.0	0	0		
2002 Houston	16∤ 0	34	24	10	8	1.0	Θ	1		
2003 Houston	15∤ 5	53	38	15	7	1.0	0	0		
2004 Houston	16⊁ 0	8	7	1	5	1.0	0	0		
NFL totals: 6 years	94/31	267	209	58	24	3.0	1	1		
INTERCEPTIONS	GP/GS	NO	YDS	AVG	LG	TD				
1999 Minneseta	16/12	1	11	11.0	11	0				
2003 Houston	16∤ 5	3	-2	-0.7	0	0				
NFL totals: 6 years	94/31	4	9	2.3	11	0				

ADDITIONAL STATISTICS: 1 fumble returned 40 yards for touchdown in 2002

POSTSEASON

TACKLES	GP/GS	TKL	SOLO	ASST	ST	SACKS	FF	FR
1999 Minnesota	2/ 2	11	9	2	0	0.0	0	0
2000 Minnesota	1∤ 0	1	1	0	0	0.0	0	0
NFL totals: 6 years	3∤2	12	10	2	0	0.0	0	Θ

VETERANS



HEIGHT: 6-4 WEIGHT: 255

COLLEGE: VANDERBILT BIRTHDATE: MARCH 18, 1978

BIRTHPLACE: NEW PALESTINE, INDIANA

HOW ACQUIRED: UFA 2004 (TAMPA BAY)

NFL EXPERIENCE: 6TH YEAR



83 TODD YODER TIGHT END

GAMES PLAYED/STARTED: 2000 (9/0, 1/0), 2001 (16/1, 1/0), 2002 (16/0, 3/0), 2003

(16/1), 2004 (16/8)

NFL TOTALS: 73 games, 10 starts

JAGUARS TOTALS: 16 games, 8 starts

PLAYOFF TOTALS: 5 games, 0 starts

TRANSACTIONS: Originally signed by Tampa Bay as an undrafted rookie free agent on 4/21/00 ... Signed as an unrestricted free agent on 3/5/04.

PRO: Solid and physical blocking tight end who has emerged as one of NFL's top special teams performers ... Enters sixth NFL campaign after starting eight of 16 games in 2004 ... Signed with the Jaguars on March 5 as an unrestricted free agent ... Has played in 73 career games with 10 starts for Tampa Bay and Jacksonville ... Also has played in five postseason contests, including the Buccaneers' Super Bowl XXXVII win over Oakland ... Has 28 career receptions for 300 yards and two touchdowns, as well as 58 special teams tackles ... Recorded first career NFL touchdown in 2001 at Cincinnati on a 11-yard blocked punt return ...

2004: Played in all 16 games while starting a career-high eight contests for the Jaguars ... Recorded career-highs with 14 receptions for 157 yards ... Added a

team-high 14 tackles on special teams ... Received special teams game ball at

CAT FACTS

- > Todd earned NFC Special Teams Player of the Week honors in a win against Cincinnati on Dec. 2, 2001 with a blocked punt that led to a field goal and one special teams tackle
- Had a career-year in 2004 in his first season with the Jaguars - set careerhighs in receptions (14), receiving yards (157) and longest reception (56 yards) along with the most career starts (eight)

Tennessee on Sept. 26 with two tackles ... Caught three passes for 21 yards at San Diego on Oct. 10 ... Had career-long 56 yard reception vs. Pittsburgh on Dec. 5 ...

LORD OF THE RINGS: SUPER BOWL WINNERS

	PLAYERS	POSITION	TEAM, YEAR
	Jimmy Smith	Wide Receiver	Dallas Cowboys; 1992
	Mike Compton	Guard	New England Patriots; 2001; 2003
	Todd Yoder	Tight End	Tampa Bay Buccaneers; 2002
	Nate Wayne	Linebacker	Denver Broncos 1998
	COACHES	POSITION	TEAM, YEAR
ŕ	Jack Del Rio	Linebackers Coach	Baltimore Ravens: 2000
ú	Alfrede Reberts	Tight End	Dallas Cowboys; 1991; 492
i	Todd Howard	Defensive Assistant	St. Louis Rams, 1999
	Mike Smith	Defensive Assistant/Def. Line	Baltimore Ravens; 2000
ã	Dave Campo	Defensive Coordinator	Dallas Cowboys: 1992: 493: 495



2003: Played in all 16 games for the Buccaneers, starting one game at Carolina ... Recorded seven catches for 68 yards and two touchdowns ... Added nine tackles on special teams ... Had career game at Washington on Oct. 12 with four pass receptions for 28 yards and two touchdowns ... Caught season-long 20-yard pass on Nov. 2 against New Orleans ... First start of season was on Nov. 9 at Carolina in 50th career game ... Had season-high three special teams tackles vs. Houston on Dec. 14 ...

2002: Saw action in all 16 regular season games, as well as three postseason games, primarily on special teams... Caught two passes for 26 yards during the season... Also totaled 16 special teams tackles, fifth-most on the team... Caught one pass for 10 yards vs. New Orleans on Sept. 8 ... Saw action on special teams along with reserve duty at tight end at Baltimore on Sept. 15 ... Caught one pass for 16 yards vs. St. Louis on Sept. 23 while seeing the majority of his action on special teams ... Added one solo tackle ... At Cincinnati on Sept. 29 totaled three special teams tackles ... Led the Bucs in special teams tackles with two vs. Cleveland on Oct.13 ... Totaled two special teams tackles at Philadelphia on Oct. 20 ... Saw action primarily on special teams vs. Minnesota on Nov. 3, adding two tackles... Saw action primarily on special teams at New Orleans on Dec. 1 with one special teams tackle ... Saw action on special teams vs. Atlanta on Dec. 8 and recorded one special teams tackle ... Saw action on special teams vs. San Francisco in the NFC Divisional game on Jan. 12, Philadelphia in the NFC Championship Game on Jan. 19, and vs. Oakland on Jan. 26 in Super Bowl XXXVII ...

2001: Played in all 16 games with one start vs. Philadelphia ... Also played in playoff contest ... Posted four receptions for 48 yards ... Added 12 special teams tackles, tied for fourth on the squad, an 11-yard return of a blocked punt for a touchdown at Cincinnati on Dec. 2 and a blocked punt vs. Baltimore on Dec. 29 ... Played on special teams at Green Bay on Nov. 4 before leaving the game due to a mild concussion ... Played biggest game

of career at Cincinnati, picking up CB Ronde Barber's blocked punt in the second quarter and rumbling in from 11 yards out for first career score ... Also caught first pass of the season for four yards in the third quarter ... Came through again against Detroit on Dec. 9 with key 24-yard reception in the second quarter ... Played huge role against Baltimore on Dec. 29 on special teams with a blocked punt that led to a field goal and added one special teams tackle ... Earned NFC Special Teams Player of the Week honors for efforts ... Started game against Philadelphia on Jan. 6 and posted two catches for 20 yards and one special teams tackle ... Backed up at tight end with one reception for five yards in playoff game at Philadelphia on Jan. 12

2000: Played in nine games as a backup at tight end and on special teams ... Also saw action off the bench in playoff contest ... Notched one reception for one yard on the year ... Also tallied eight special teams tackles ... Made NFL debut against Chicago (9/10) and grabbed first career reception for one yard ... Notched one special teams tackle in playoff game at Philadelphia on Dec. 31.

COLLEGE: Four-year letterman at Vanderbilt ... Posted 80 career receptions for 1,267 yards and eight TDs ... Caught 25 passes for 361 yards and two scores as senior ... Named to the SEC's Goodworks Team as a junior ... Finished second on the team with 21 receptions during sophomore season ... Named to freshman All-SEC after leading the Commodores in receiving with 21 catches for 471 yards and three TDs ... First collegiate catch was a 50-yard TD reception versus Notre Dame ... Graduated with a degree in chemistry.

PERSONAL: Married (Susan) with daughter, Lily Kathryn and son, Luke Michael ... Earned all-state honors at running back as a senior at New Palestine (Ind.) High after playing wide receiver as a junior and sophomore ... Rushed for 1,219 yards and caught 14 passes for 12 touchdowns as a senior ... Earned 10 prep letters in football, basketball and track ... Actively supports team community initiatives ... Participates in charity golf tournaments ... Actively supports the charitable efforts of

2004 TURNOVER TABLE								
TEAM	FUMBLES	INTERCEPTIONS	TOTAL	DIFFERENCE				
Jaguars	11	16	22	÷6				
Opponents	12	11	28	-6				



his teammates ... Assisted in the framing of a HabiJax sponsored house with teammates Chris Luzar and Joe Zelenka in 2003 ... Participated in the 2002 Bucs Easter Egg Hunt ... Visited teenagers at the Juvenile Justice Facilities for a roundtable discussion on life decisions in Tampa ... Full name: Todd Yoder.

TODD YODER'S NFL STATISTICS **REGULAR SEASON** GP/GS NO **YDS** TD **RECEIVING AVG** LG 2000 Tampa Bay 2001 Tampa Bay 9/ 0 1 1 1.0 1 0 16/ 1 4 48 24 12.0 0 2002 Tampa Bay 16 9 2 26 13.0 16 0 2003 Tampa Bay 16/ 1 7 68 9.7 20 2 2004 Jacksonville 16∤ 8 14 157 11.2 56 Θ NFL totals: 5 years 73/10 28 300 10.7 56 2

ADDITIONAL STATISTICS: Special teams tackles: 8 in 2000; 12 in 2001; 15 in 2002; 9 in 2003; 14 in 2004; 11-yard blocked punt return for a touchdown 12/2/01 at Cin.

POSTSEASON								
RECEIVING	GP/GS	NO	YDS	AVG	LG	TD	ST	
2000 Tampa Bay	1⊁ 0	0	0	0.0	0	0	1	
2001 Tampa Bay	1∤ 0	1	5	5.0	5	0	0	
2002 Tampa Bay	3≠ 0	0	0	0.0	0	0	0	
NFL totals: 5 years	5∤ 0	1	5	5.0	5	0	1	

THE TEMPERATURE GAUGE									
WARMEST GAMES									
TEMPERATURE	DATE	OPPONENT	W/L	SCORE					
88	Sept. 6; 1998	at Chicago	W	24-23					
88	Sept. 20; 1998	at Tennessee	W	27-22					
87	Sept. 8; 1996	vs. Houston	Ł	27-34					
87	Sept. 29; 2002	vs. N.Y. Jets	W	28-3					
87	Oct. 6; 2002	vs. Phiładelphia	W	28-25					
86	Sept. 14; 2003	vs. Buffalo	Ł	38-17					
85	Sept. 7; 1997	vs. N.Y. Giants	W	40-13					
85	Sept. 8; 2002	vs. Indianapolis	Ł	25-28					
	COL	DEST GAMES							
TEMPERATURE	DATE	OPPONENT	W/L	SCORE					
9	Dec. 17; 2000	at Cincinnati	Ł	14-17					
12	Dec. 19; 2004	at Green Bay	W	28-25					
23	Dec. 23; 2000	at New York Giants	Ł	25-28					
25	Dec. 14; 2003	at New England	Ł	13-27					
26	Jan. 10; 1999 *	at New York Jets	Ł	24-34					
27	Jan. 12; 1997 *	at New England	Ł	6-20					
29	Dec. 15; 1997	at Buffalo	W	20-14					
35	Nov. 19; 2000	at Pittsburgh	W	34-24					
* Płayoff game)								



HEIGHT: 6-3 WEIGHT: 265

COLLEGE: WAKE FOREST
BIRTHDATE: MARCH 9, 1976
BIRTHPLACE: CLEVELAND, OHIO

HOW ACQUIRED: VETERAN FREE AGENT 2001

NFL EXPERIENCE: 7TH YEAR



GAMES PLAYED/STARTED: 1999 (13/0), 2000 (16/0), 2001 (16/0), 2002 (16/0), 2003 (16/0), 2004 (16/0)

NFL TOTALS: 93 games, 0 starts JAGUARS TOTALS: 64 games, 0 starts

TRANSACTIONS: Originally signed as an undrafted rookie free agent by San Francisco on 4/23/99 ... Traded to Washington from San Francisco on 4/17/00 ... Waived by Washington on 3/14/01 ... Signed as a veteran free agent on 8/13/01.

PRO: Experienced long-snapper and reserve tight end ... Considered one of NFL's best long snappers ... Experienced seventh-year pro has played in 93 games in last six seasons for San Francisco 49ers (13 games), Washington Redskins (16 games) and Jaguars (64 games) ... Has active streak of five straight seasons of 16 games played and 80 consecutive games ... Has missed only three games in six year career ... Undrafted rookie in 1999 has not missed a game each of last five years, including 64 straight appearances with Jaguars ... Joined team midway through 2001 training camp and took over all snapping duties (placekicks and punts) for entire season ...

2004: Played as long snapper for place-kicks and punts in all 16 games for the fourth consecutive season without missing a game ... Snapped to rookie Josh Scobee for all placekicks and veteran Chris Hanson punted in all 16 games after returning from injury in 2003 ... Snapped for a rookie placekicker for the third-consecutive season (Seth Marler in 2003 and Hayden Epstein in 2002) ... Recorded two special teams tackles ... Played in 90th career game vs. Chicago on Dec. 12 ...

2003: Played as long-snapper for placekicks and punts in all 16 games for the third consecutive season ... Snapped to rookie Seth Marler for all placekicks, but had two punters. Chris Hanson punted in the first five games and Mark Royals played in the final 11 games ... 2002: Played as long snapper for placekicks and punts in all 16 games ... Marked second straight Jaguars season and third

CAT FACTS

- Nominated as a finalist for the NFL's Walter Payton Man of the Year in 2004
- > Joe teammed up with the Jaguars broadcasting department and filmed a segment called "Joe Z's Easy Three" for use on "Jaguars Weekend" show. Joe interviewed players each week
- Joe was named the 2003 Jaguars/ Morgan Stanley Community Leader of the Year. As a result, the University of Florida Foundation received a \$3,000 donation on his behalf

consecutive NFL season in which he had not missed a game ... Snapped to Chris Hanson all season (team's punter who held for placekicks), but had four placekickers to work with throughout the year (Hayden Epstein, Tim Seder, Richie Cunningham and Danny Boyd) ... Only offensive action all season was Dec. 15 at Cincinnati, when he played as second tight end in the goal-line offense ... Made one tackle on special teams in Dec. 29 season finale at Indianapolis ...

2001: Handled all snapping duties for placekicks and punts ... Played in all 16



games for second straight season ... Signed by Jaguars on Aug. 13, midway through training camp ... Made careerhigh five special teams tackles (10/7 at Seattle, 10/28 at Baltimore, 11/18 at Pittsburgh, 11/25 vs. Baltimore, 12/9 at Cincinnati) ... Saw limited action at tight end on Dec. 9 at Cincinnati and Dec. 23 at Minnesota ... Had been waived by Washington Redskins on March 15 ...

2000: Played in all 16 games for first time in career ... Handled long-snapping duties all season for Washington Redskins (138 total snaps) ... Made four special teams tackles ... Acquired by Redskins in a trade with 49ers on Draft Day (April 17) in exchange for TE Eric Johnson ...

1999: Played in 13 games for San Francisco 49ers handling long-snapping duties ... Recovered a muffed punt on Sept. 27 at Arizona and had one special teams tackle a week later vs. Tennessee ... Suffered a compound dislocation of his left thumb on Dec. 12 vs. Atlanta and was inactive for season's final three games ... Signed as an undrafted rookie by 49ers on April 23.

COLLEGE: Four-year letterman ... Totaled 25 receptions for 217 yards in his career ... As a senior in 1998, caught six passes for 38 yards ... Started all 11 games as a junior and made six catches for 68 yards ... Recorded four receptions for 41 yards as a sophomore, and nine catches for 70 yards as a freshman ...

Saw extensive playing time on special teams as a long-snapper ... Graduated in 1999 with a degree in history.

PERSONAL: Married (Rebekah)... Lives Jacksonville, Fla. ... Attended Cleveland Benedictine High, where he played six different positions during his tenure ... Earned second-team All-State honors as a senior and received Coaches Award for overall effort ... Named the 2003 Jaguars/Morgan Stanley Community Leader of the Year. As a of University Florida result. the Foundation received a \$3,000 donation on his behalf ... Plays an active role in supporting our armed forces both locally and internationally. Spent 10 days in 2004 at Thule Air Base in Greenland visiting with troops, and spearheads an initiative encouraging his teammates to join him in honoring military personnel based in Jacksonville. On Tuesdays in 2004, he helped construct homes for HabiJax, the world's largest Habitat for Humanity affiliate ... Co-hosted the Jaguars Foundation's Straight Talk program, which seeks to reduce teen pregnancy and HIV/AIDS, in collaboration with local TV affiliates ... Makes visits to local schools and to Wolfson Children's Hospital Supports **Jaguars** ... Foundation's Playbooks ... Actively supports team community initiatives ... Participates in charity golf tournaments ... Actively supports the charitable efforts of his teammates ... Full name: Joseph John Zelenka.

NFL STATISTICS: Special teams tackles: 1 in 1999; 4 in 2000; 5 in 2001; 1 in 2002; 5 in 2003; 2 in 2004; 1 fumble recovery in 1999

l	REGULAR-SEASON ATTENDANCE HISTORY						
I		HOME TOTAL	HOME AVG	ROAD TOTAL	ROAD AVG	TOTAL	AVERAGE
ı	1995	554;814	69;352	467;619	58 ;4 52	1;022;433	63;902
ı	1996	533;533	66;692	382;383	47;798	915;916	57;245
ı	1997	557;547	69;693	420;543	52;568	978;090	61;130
ı	1998	561 ;4 72	70;184	490;956	61;370	1;052;428	65;777
ı	1999	540;805	67;601	524;545	65;568	1;065;350	66;584
ı	2000	482;510	60;314	509;447	53;681	991;957	61;997
ı	2001	483;542	60;443	504;237	63;030	987;779	61;736
ı	2002	450;216	56;277	525;010	65;626	975;226	60;952
1	2003	449;700	56;213	552;556	69;070	1;002;256	62;641
Ţ,	2004*	555;464	69;433	496;092	62;012	1;051;556	65;722
2				* Tickets Distril	buted		



JACKSONVILLE JAGUARS ROOKIES



HEIGHT:

WEIGHT: 229

6-6

COLLEGE: BIRTHDATE:

ARKANSAS **APRIL 22, 1983**

BIRTHPLACE:

FORT SMITH, ARKANSAS

HOW ACQUIRED:

1ST ROUND OF 2005 DRAFT

21ST OVERALL SELECTION

8 MATT JONES WIDE RECEIVER

Regarded as one of the most gifted athletes coming out of the collegiate ranks ... Has outstanding size, strength and quickness, as shown on the football and basketball teams at Arkansas ... Second-highest drafted wide receiver by the Jaguars behind Reggie Williams, who was drafted ninth overall in the 2004 NFL draft.

COLLEGE: Four-vear letterman at Arkansas at quarterback ... In 2003 set school season and career rushing records for quarterback, totaling 633 yards with eight touchdowns on 89 carries (7.1 avg), while connecting on 132 of 230 passes for 1,917 yards, 18 touchdowns and only seven interceptions ... All-America selection as an all-purpose back by The NFL Draft Report, and All-Southeastern Conference second-team honors as a quarterback by the league's coaches ... As a senior completed 151 of 264 passes for a career-high 2,073 yards and 15 touchdowns and rushed 83 times for 622 vards and six scores ... Finished career with 417 of 755 passes for 5,857 yards, 53 touchdowns and 30 interceptions ... Only Clint Stoerner (57 scores, 7,422 yards, 1996-99) had more touchdown passes and more yards throwing in school history ... 55.2 pass completion percentage was fifth on the school's career-record list while the 417 completions of 755 attempts both rank third in Arkansas annals ... Gained 8,392 yards in total offense and was responsible for 77 touchdowns, shattering the previous Razorbacks all-time records of 7,049 yards and 62 scores by Stoerner ... Rushed 382 times for 2,535 yards and 24 touchdowns, topping the old SEC careerrecord of 2,280 yards on the ground by John Bond of Mississippi State (1980-83) ... His 2,535 yards rank sixth among all players on Arkansas' all-time record list ...

2004: All-America second-team choice by The NFL Draft Report ... All-America thirdteam selection as an all-purpose back by The NFL Draft Report ... All-Southeastern Conference second-team choice by the league's coaches ... Was the NCAA's active career leader in total offense yards per play in 2004 ... Ranked second in the SEC with an average of 245 yards per game in total offense ... Became the first Arkansas guarterback since Greg Thomas (1986) to lead the Razorbacks in rushing, gaining 622 yards with six touchdowns on 83 carries ... His 264 pass attempts, 152 pass completions, 2,073 passing yards and fifteen passing touchdowns rank sixth on their respective UA seasonrecord lists ...

2003: Turned in one of the most prolific offensive seasons in team history including breaking both the season and career quarterback rushing marks ... Was the second-leading rusher on the squad with a school-record 633 yards on 89 carries with eight touchdowns ... Also passed Quinn Grovey (1,746) to become the team's career quarterback rushing leader ... Averaged 8.05 yards per play in total offense on the campaign ... Recorded 33 plays of 20 yards or more including 25 pass plays and eight runs ... Ranked third in the SEC and 19th in the nation in pass efficiency ... Completed 132 of 230 passes for 1,917 yards and 18 touchdowns ...

2002: Started all 14 games with 13 of those starting nods coming at quarterback ... Against Auburn, lined up at wide receiver on the first offensive play ... Completed 122 of 234 passes for 1,592 yards and 16 touchdowns ... His 234 pass attempts tied for 10th on the team's single season record

JACKSONVILLE JAGUARS 2005 DRAFT CLASS

RD	PICK	PLAYER	POS	нт	WT	AGE	COLLEGE
1	21	Matt Jones	WR	6-6	229	22	Arkansas
2	52	Khalif Barnes	OT	6-5	315	23	Washington
3	87	Scott Starks	CB	5-9	174	21	Wisconsin
4	127	Alvin Pearman	RB	5-10	206	22	Virginia
5	157	Gerald Sensabaugh	S	6-0	210	21	North Carolina
6a	185	Chad Owens	WR/KR	5-7	183	23	Hawaii
6b	194	Pat Thomas	LB	6-2	243	22	N.C. State
7	237	Chris Roberson	CB	5-11	185	21	Eastern Michigan

books while the 122 completions ranked ninth ... 1,592 passing yards and 16 touch-downs ranked 10th and fourth on the single season lists ... Broke own school record for rushing yards by a quarterback after earning 614 yards and five touchdowns on 129 carries ... Rushed for 50 yards or more on the ground in seven games including a 129-yard effort in a win over Mississippi State ... Made only one catch on the season, a 25-yard reception against Tennessee ... Contributed to at least one touchdown (rush or pass) in 12 of the team's 14 games ...

2001: Turned in one of the most prolific freshman campaigns in team history ... After sitting out the first three contests, he appeared in the final eight games of the season and split time with Zak Clark at quarterback ... Led the team with an average of 108.4 yards of total offense per game and accounted for 31.6 percent of the Hogs' total offense in the final seven games ... Started 41 offensive drives at quarterback with 21 ending in scores (16 TDs, 5 FG) and posted 12 plays of 20 yards or more with six of those plays going for touchdowns ... Was the second-leading rusher on the squad with 592 yards and five touchdowns on only 74 attempts ... Set a then-team guarterback rushing vardage record (592) breaking the mark of Billy Moore (585) in 1962 and boasted a team-leading 74.0 rushing yards per contest ... Recorded two 100-yard rushing games, becoming the first UA quarterback since Quinn Grovey (1989) to accomplish

that feat ... Turned in a record-breaking performance, leading Arkansas to a 58-56 seven-overtime win vs. Mississippi, as he took every snap in the fourth quarter and all seven-overtime periods and then led the Razorbacks on seven scoring drives against the Rebels, rushing for 110 yards and two touchdowns on 18 attempts in the longest game in NCAA history ... Also completed three-of-six passes for 61 yards and a touchdown against Ole Miss and accounted for 116 of the Hogs' 157 yards in overtime by passing for 61 yards and rushing for 55 yards ... Majored in education ...

HIGH SCHOOL: Attended Northside (Fort Smith, Ark.) High as a senior ... All-Arkansas and All-State quarterback who completed 62 of 137 passes for 830 yards and seven touchdowns as a senior and earned 939 yards and 13 touchdowns on 105 rushing attempts ... Ranked in the top five in the state in punt returns ... Spent the first three years of his prep career at Van Buren (Ark.) High ... Split time as a junior between quarterback and wide receiver, earning 520 yards and five touchdowns on 22 catches ... Finalist for McDonald's All-America honors in basketball ... As a junior in basketball, broke former Arkansas All-America basketball player Corliss Williamson's conference record for season scoring average (24.5) points per game) ...

PERSONAL: Single ... Lives in Van Buren, Ark. ... Full name: Matthew Jones.

		0)FFE	vs	VE S	3/41	STI	CS				
PASSING 2001 2002	ì	GP/GS 8/ 0 14/14	ATT 27 234		DMP 12 122	PCT 44.4 52.1	YD : 275	5	TD 4 16	INT 4 8	LG 61 92	
2003 2004		13/13 11/11	230 264		132 152	57.4 57.2	1,91 2,07	7 3	18 15	7 12	56 61	
TOTALS RUSH.	NO	46/38 YDS	755 AVG	LG	417 TD	55.2	5,85 C . I	7 NO	53 YDS	30 LG	92 TD	
2001 2002	74 129	592 614	8.0 4.8	59 70	5 5	20 20	01	2	21 25	17 25	0	
2003	89	633	7.1	62	8	20	03	1	12	12	0	
2004 TOTALS	83 382	622 2,535	7.5 6.6	72 72	6 24	20 TOT		0 4	0 58	 25	0	



HEIGHT: 6-5 WEIGHT: 315

COLLEGE: WASHINGTON BIRTHDATE: APRIL 21, 1982

BIRTHPLACE: SAN DIEGO, CALIFORNIA HOW ACQUIRED: 2ND ROUND OF 2005 DRAFT

52ND OVERALL SELECTION

69 KHALIF BARNES OFFENSIVE TACKLE

One of the most physically gifted offensive linemen in the Pac-10 Conference ... Has all the tools in a quality blocker – size, strength, temperament, outstanding quickness and a vocal leader on the team ... Second straight season the Jaguars have drafted a player out of Washington, joining Reggie Williams in 2004.

COLLEGE: Massive offensive tackle that ended a streak of 42 consecutive starts after fracturing his right wrist as a senior ... Started at both right and left tackle after moving from defensive tackle as a redshirt freshman ... Only allowed three sacks in final two seasons ...

2004: Team captain was a preseason All-America and All-Pac 10 Conference selection ... Anchored offensive line from the left tackle position the first five games before fracturing wrist ... Offense averaged 170.2 rushing yards per game prior to his injury and finished averaging just 78.5 yards per outing ... Registered 42 knockdown blocks, including eight touchdown-resulting blocks while appearing in 355 plays ...

2003: All-Pac 10 Conference honorable mention ... Started every game at left tackle ... Recognized for Apple Cup performance vs. Washington State with the co-offensive player of the game award ... Awarded the "Big Hit" of the Week following the Stanford game ... Registered 86 knockdowns with nine touchdown-resulting blocks and helped the offense average 389.2 yards per game ...

2002: Started every game at right tackle

... Caught a nine-yard pass ... Named a coaches' offensive player of the game after the Idaho contest ... Helped Washington lead the Pac-10 Conference in passing offense and finish third in total offense ... Part of a solid protection team that allowed quarterback Cody Pickett to pass for a Pac-10 record 4,458 yards ...

2001: Started every game at right tackle after switching from defensive tackle ... One of four redshirt freshmen or sophomores to start on the offensive line ... Helped the Huskies rank third in the Pac-10 in time of possession ...

2000: Redshirted as a freshman ... Graduated with a degree in criminal justice ...

HIGH SCHOOL: Attended Mount Miguel (Spring Valley, Calif.) High ... Recorded 120 total tackles and nine sacks as a senior ... Member of the San Diego Union-Tribune's All-Academic first-team ... Named All-League and All-CIF in 1998 and 1999 ... Voted the conference's Defensive MVP ... Also lettered in basketball ...

PERSONAL: Single ... Lives in Spring Valley, Calif. ... Full name: Khalif Ehmad Barnes.

BLOCKING STATISTICS

BLOCKING	GP/GS	SGP	KB	TDB	DWF	PRS	SKA	HIGH
2001	12/12	No	statistic	s availa	able			
2002	13/13	No	statistic	s availa	able			
2003	12/12	82.4	86	9	18	5	3.0	88% vs. Stan.
2004	5/5	84.8	42	8	13	1	0.0	90% vs. UCLA
TOTALS	42/42	83.1	128	17	31	6	3.0	90% vs. UCLA
(SGF	- season g	rade per	centage;	KB - key	/ block; T	DB - TE) resulti	ng block;

DWF - downfield block; PRS - pressures; SKA - sacks allowed)

HEIGHT: 5-9 WEIGHT: 174

COLLEGE: WISCONSIN
BIRTHDATE: JUNE 27, 1983

BIRTHPLACE: ST. LOUIS, MISSOURI

HOW ACQUIRED: 3RD ROUND OF 2005 DRAFT

87TH OVERALL SELECTION

31 SCOTT STARKS CORNERBACK

Four-year starter at Wisconsin who can contribute immediately for the Jaguars in the secondary ... Can play man-to-man or in zone coverage ... Recorded 230 career tackles and six interceptions ... Fifth-highest drafted cornerback by the Jaguars behind Fernando Bryant, Rashean Mathis, Cordell Taylor and Aaron Beasley.

COLLEGE: Feisty and tanacious cornerback who started 48 of 51 games during his career ... Ranks third in career passes defended at Wisconsin with 52 ... Has six career interceptions ... Standout special teams contributor ...

2004: Started 12 games as a senior ... Named Big Ten Defensive Player of the Week, Walter Camp and Bronco Nagurski National Defensive Player of the Week against Purdue ... Tied a career high with nine tackles, had an interception and returned a fumble 40 yards for the gamewinning score vs. the Boilermakers ... Member of the nation's No. 1 scoring defense and No. 3 total defense through nine games ... Led the team with 10 passes defended ... Named team's co-defensive player of the week vs. UNLV and Arizona and special teams player of the week vs. Penn State, Illinois and Ohio State ...

2003: Started 12 of 13 games ... Academic All-Big Ten ... Second in Big Ten with teamhigh 19 pass breakups (tied for fourth-highest season total in school history) ... Sixteen pass breakups in league play led the Big Ten ... Ranked sixth on team with 60 tackles ...

Also a member of track squad's 2004 outdoor Big Ten champion 4x100 relay team ...

2002: Started all 14 games at left cornerback ... Academic All-Big Ten selection ... Ranked third on team with 10 pass breakups and had 61 tackles ... Added one interception, two fumble recoveries and two forced fumbles ... Named Player of the Week for games against Northern Illinois and Michigan ...

2001: Played in all 12 games, including starting the last 10 ... Team high-tying three interceptions, second with 10 pass breakups and finished sixth with 64 tackles ... Majored in family and consumer journalism ...

HIGH SCHOOL: Attended Hazelwood East (St. Louis) High and was an All-American as a senior ... Recorded 39 tackles and four interceptions as a senior ... Rushed for 1,191 yards and scored 24 TDs in 2000 ... Finished with 4,633 career all-purpose yards (including 2,521 yards rushing) with 49 touchdowns ...

PERSONAL: Single ... Lives in St. Louis, Mo. ... Full name: Scott Doyle Starks.

DEFENSIVE STATISTICS

TACKLES	GP/GS	TKL	SOLO	ASST	TFL	INT	PBU	FF	FR
2001	12/10	64	54	10	0-0	3-17	13	1	0
2002	14/14	61	40	19	0-0	1-46	10	2	2
2003	13/12	60	39	21	0.5-1	1-26	19	1	0
2004	12/12	45	36	9	4-16	1-16	10	2	2
TOTALS	51/48	230	169	61	4.5-17	6-105	52	6	4

ADDITIONAL STATISTICS: 1 sack in 2004; 6 kickoff returns for 119 yards in 2004

HEIGHT: **WEIGHT:**

206

COLLEGE: VIRGINIA

BIRTHDATE: AUGUST 10, 1982

5-10

BIRTHPLACE: PRINCETON, NEW JERSEY **HOW ACQUIRED:** 4TH ROUND OF 2005 DRAFT

127TH OVERALL SELECTION

ALVIN PEARMAN RUNNING BACK

Outstading all-purpose back who can rush, catch and block ... Has started at running back, wide receiver and served as a return specialist ... Fifth-highest drafted running back by the Jaguars and third straight year a running back has been drafted ... Only second Jaguar drafted from Virginia along with Chris Luzar in 2002.

COLLEGE: Virginia's leading rusher as a senior with a career-high 1,037 yards ... Also led the ACC with 1,938 all-purpose yards, the fourth-highest total in ACC history and second in team history ... Set team records by a running back with 138 receptions for 1,396 yards ... As a junior was the only player ranked in the top 10 in the ACC in rushing and receiving ...

2004: Played in 12 games and started seven games, splitting time with Wali Lundy ... Rushed for team-high 1,037 yards and 10 touchdowns along with 29 receptions for 402 yards and a score ... Also returned a team-high 28 punts for 314 yards and a touchdown ...

2003: Played in all 13 games ... Had 134 carries for 643 rushing yards and four touchdowns ... Second on the team with 63 receptions, which were the most in team history by a back, and had 518 yards with four touchdowns ...

2002: Played in first nine games missing the

rest of the season with a knee injury ... Rushed 83 times for 343 yards and four scores ... Added 21 receptions for 193 yards ...

2001: Played in all 12 games as a freshman with 371 rushing yards and 283 receiving yards ... Led team with 27 punt returns for 247 yards ... Finished with 1,167 all-purpose yards and two scores ... Graduated with a degree in sports medicine ...

HIGH SCHOOL: A three-year starter at tailback at Charlotte Country Day ... Named Conference Player of the Year as a junior and senior and two-time All-State and All-Conference selection ... Two-time team MVP and team captain as a senior ... Established Charlotte-area career records with 5,316 yards rushing and 80 touchdowns and totaled 7,491 career all-purpose yards ... State champion in the 100 and 200 meters on the track team ...

PERSONAL: Single ... Lives in Charlotte, N.C. ... Full name: Francis Alvin Pearman II ... (pronounced PEER-man).

OFFENSIVE STATISTICS

	RUSHING	NO E	YDS	AVG	LG	TD	RECEIVING	NO	YDS	AVG	LG	TD	
	2001	88	371	4.2	30	1	2001	25	283	11.3	35	3	
	2002	83	343	4.1	62	4	2002	21	193	9.2	33	0	
	2003	134	643	4.8	51	4	2003	63	518	8.2	49	4	
	2004	195	1,307	5.3	78	10	2004	29	402	13.9	45	1	
	TOTALS	500	2,394	4.8	78	19	TOTALS	138	1,396	10.1	49	8	
	K.O. RET.	NO	YDS	AVG	LG	TD	PUNT RET.	NO	YDS	AVG	LG	TD	
	2001	13	266	20.5	61	0	2001	27	247	9.1	17	0	
ē	2002	0	0	0.0		0	2002	1	1	1.0	1	0	
	2003	6	128	21.3	27	0	2003	5	38	7.6	20	0	
	2004	5	185	37.0	93	0	2004	28	314	11.2	70	1	
	TOTALS	24	579	24.1	93	0	TOTALS	61	600	9.8	70	1	

HEIGHT: 6-0 WEIGHT: 210

COLLEGE: NORTH CAROLINA BIRTHDATE: JUNE 13, 1983

BIRTHPLACE: OAKLAND, CALIFORNIA

HOW ACQUIRED: 5TH ROUND OF 2005 DRAFT

157TH OVERALL SELECTION



Strong and athletic safety who began at EastTennessee and finished as a senior at North Carolina ... Recorded four interceptions and five fumble recoveries ... Returned three turnovers for touchdowns ... Fine special teams player as noted by four blocked punts in 2003 ... Fifth-highest drafted safety by the Jaguars.

COLLEGE: One of the most dominating safeties in NCAA Division I-AA while at East Tennessee for three seasons ... Transferred to North Carolina after ETSU dropped football program ... A big-play artist, also excels on special teams, tying an NCAA game-record after blocking three punts vs. Georgia Southern in 2003 ... The two-time All-Southern Conference selection also added All-America honors as a junior ... Set a Tar Heel record by posting a vertical jump of 41.5-inches ...

2004: All-Atlantic Coast Conference honorable mention ... Started all year at strong safety ... Led the team with 78 tackles ... Credited with three sacks and 6.5 stops for losses ... Intercepted a pass and deflected five others ...

2003: Earned All-America third-team honors from The Sports Network ... Added All-Southern Conference first-team accolades while lining up at strong safety ... Ranked fourth on the team with 74 tackles, including a pair of sacks ... Caused three fumbles and recovered one fumble for a touchdown ... Five blocked punts set school and conference season-records ...

2002: All-Southern Conference first-team selection ... Played in eleven games at strong safety, missing one game with a broken thumb ... Finished fifth on the team with 56 tackles, including four stops for losses ... Intercepted one pass and deflected three others ... Recovered four fumbles and caused two others ... Also blocked a pair of kicks ...

2001: Started eleven games as a true freshman ... Recorded 53 tackles with three sacks and four stops for losses ... Intercepted a pair of passes and deflected three others and caused a fumble ... Majored in exercise and sport science ...

HIGH SCHOOL: Attended Dobyns-Bennett (Kingsport, Tenn.) High, playing football ... All-Big East Conference defensive back as a senior, serving as team captain ... Also played on offense, catching 42 passes for 420 yards and seven touchdowns in his final year ... Competed in track, winning the state long jump title ...

PERSONAL: Single ... Lives in Kingsport, Tenn. ... Full name: Gerald Lind Sensabaugh, Jr.

DEFENSIVE STATISTICS

TACKLES	GP/GS	TKL	SOLO	ASST	TFL	INT	PBU	SACKS	FF	FR
2001	11/9	53	40	13	4-9	2-1	3	3.0	1	0
2002	11/11	56	33	23	4-9	1-32	3	0.0	2	4
2003	12/12	74	42	32	0-0	2-6	8	2.0	3	1
2004	12/12	78	59	19	6.5-34	1-0	5	3.0	0	0
TOTALS	46/45	261	174	87	14.5-54	4-33	19	8.0	6	5

ADDITIONAL STATISTICS: 1 interception returned for a touchdown in 2002; 1 fumble return for a touchdown in 2002 and 2003; 4 blocked punts in 2003

HEIGHT: 5-7 WEIGHT:

HAWAII COLLEGE:

BIRTHDATE: **APRIL 3. 1982**

BIRTHPLACE: HONOLULU, HAWAII

183

HOW ACQUIRED: 6TH ROUND OF 2005 DRAFT

185TH OVERALL SELECTION



CHAD OWENS WIDE RECEIVER/KICK RETURNER

Speedy wide receiver who is an explosive return specialist ... Caught 102 passes with 17 touchdowns as a senior ... Returned six punts and two kickoffs for touchdowns at Hawaii ... Two of the last three drafts the Jaguars have selected a player from Hawaii ... The 185th pick was part of a fourth-round trade with the New York Jets.

COLLEGE: Former walk-on from Roosevelt High in Honolulu ... Finished career as the school's career leader in allpurpose yards, receptions, and punt return yards in 44 games played ... Earned second team All-America honors and owns 14 school records, shares the NCAA record for most touchdowns scored on kick returns in a career, and owns the NCAA record for most touchdowns scored on punt returns in a season ...

2004: The 2004 recipient of the Mosi Tatupu Award led the Warriors with a school-record 102 receptions for 1,290 yards and team-high 17 touchdowns as a senior ... Also had 36 punt returns for 531 yards and a school-record five touchdowns ... Started in every game ...

2003: Played in 11 games while starting 10 contests ... Earned first-team All-WAC honors ... Caught team-high 85 passes for 1,134 yards and nine touchdowns ... Added 14 punt returns for 136 yards ...

2002: Played in 10 games while starting six at receiver ... Missed four games with a knee injury ... Recorded 47 receptions for 550 yards and two touchdowns ... Added 477 kickoff return yards and 131 punt return yards ...

2001: Played 10 games while starting five contests ... Served as return specialist with 24 kickoffs returned for 807 yards and two touchdowns including a 100yard TD return ... Added 18 punt returns for 216 yards and a score ...

2000: Redshirted as a freshman ... Graduated with a degree in sociology ...

HIGH SCHOOL: Four-year letterman at Roosevelt High in Honolulu ... Named first team All-Division and honorable mention All-State as a sophomore ... Also lettered in basketball, baseball and track ...

PERSONAL: Married (Rena) with son, Chad ... Lives in Honolulu, Hawaii ... Full name: Chad Jas Owens.

OFFENSIVE STATISTICS

RECEIVING	NO	YDS	AVG	LG	TD	RUSHING	NO	YDS	AVG	LG	TD
2001	5	57	11.4	17	1	2001	3	51	17.0	33	1
2002	47	550	11.7	51	2	2002	3	5	1.7	3	0
2003	85	1,134	13.3	62	9	2003	2	6	3.0	7	0
2004	102	1,290	12.6	75	17	2004	0	0	0.0		0
TOTALS	239	3,031	12.7	75	29	TOTALS	8	62	7.8	33	1
K.O. RET.	NO	YDS	AVG	LG	TD	PUNT RET.	NO	YDS	AVG	LG	TD
2001	24	807	33.6	100	2	2001	18	216	12.0	74	1
2002	19	477	25.1	63	0	2002	17	131	7.7	38	0
2003	1	25	25.0	25	0	2003	14	136	9.7	24	0
2004	2	45	22.5	28	0	2004	36	531	14.8	76	5
TOTALS	46	1,354	29.4	100	2	TOTALS	85	1,014	11.9	76	6

HEIGHT: 6-2 WEIGHT: 243

COLLEGE: NORTH CAROLINA STATE

BIRTHDATE: JANUARY 26, 1983
BIRTHPLACE: MIAMI, FLORIDA

HOW ACQUIRED: 6TH ROUND OF 2005 DRAFT

194TH OVERALL SELECTION

53 PAT THOMAS LINEBACKER

Four-year letterman at North Carolina State at linebacker ... Physically gifted defender who tallied 334 tackles and 15.5 sacks in 50 career games ... Finished second on the team with 83 tackles as senior after back-to-back seasons with 100 or more tackles ... Second Jaguars player drafted from North Carolina State, joining Alvis Whitted in 1998.

COLLEGE: Relentless hitter who was the Wolfpack's second-leading tackler as a junior and senior ... All-ACC second team choice as a junior, ranking seventh in the conference in tackles ... In 50 career games with 36 starts, recorded 334 tackles (180 solo), 38 tackles for a loss, 15.5 sacks and five forced fumbles ... Played at Miami Killian High as a defensive end before making the switch to linebacker ...

2004: Started 10 games at strongside linebacker and one at weakside linebacker ... Finished second on the team with 83 tackles along with 13 tackles for a loss, 4.5 sacks and a forced fumble ...

2003: Second-team All-ACC selection ... Ranked second on the team and seventh in the conference with 130 tackles (69 solo) ... Also recorded 15 tackles for a loss, eight sacks, three forced fumbles and a fumble recovery ... Blocked first career punt against North Carolina ...

2002: Played in all 14 games and started

12 contests ... Tallied 106 tackles (57 solo) which ranked third on the team ... Recorded nine tackles for a loss, three sacks and recovered one fumble ...

2001: Saw action in all 12 games but did not have a start ... Recorded 15 tackles (nine solo), one tackle for a loss and forced one fumble ... Played primarily on special teams ... Named All-ACC Honor Roll as a true freshman ... Majored in biological science ...

HIGH SCHOOL: Two-year starter at Miami Killian High ... Earned second-team All-Dade County accolades as a senior ... Recorded 115 tackles and three interceptions ... Credited with five sacks ... Earned all-county accolades ... Played rush end during junior season ... Credited with 85 tackles and seven sacks ...

PERSONAL: Single ... Lives in Miami, Fla. ... Full name: Patrick Wain Thomas.

	\neg		\sim π	7- 6		- T	<u> </u>	\boldsymbol{a}
גיו	-	-11'6	~ J 🛮 '	TE S	1 / ±	•	"	(7

TACKLES	GP/GS	TKL	SOLO	ASST	TFL	SACKS	FF	FR
2001	12/0	15	9	6	1-2	0-0	1	0
2002	14/12	106	57	49	9-33	3-21	0	1
2003	13/13	130	69	61	15-71	8-52	3	1
2004	11/11	83	45	38	13-38	4.5-25	1	0
TOTALS	50/36	334	180	154	38-144	15.5-98	5	2

ADDITIONAL STATISTICS: 1 blocked punt in 2003





HEIGHT: 5-11 WEIGHT: 185

COLLEGE: EASTERN MICHIGAN

BIRTHDATE: JUNE 3, 1983

BIRTHPLACE: FARMINGTON HILLS, MICHIGAN
HOW ACQUIRED: 7TH ROUND OF 2005 DRAFT

237TH OVERALL SELECTION



38 CHRIS ROBERSON CORNERBACK

Cornerback with good size who will vie for playing time in dime packages and on special teams ... Played only one season at cornerback ... Spent time as running back, wide receiver and return specialist ... Recorded 2,655 all-purpose yards with 14 career touchdowns ... Only Jaquar ever from Eastern Michigan.

COLLEGE: Began collegiate career at running back as a freshman, switched to wide receiver as a sophomore and junior and made final switch to cornerback as a senior ... Registered 66 tackles and one sack in 10 starts at cornerback ... Amassed 2,655 all-purpose yards and 14 career touchdowns in first three seasons at Eastern Michigan ... Served as punt and kickoff returner for first three seasons ...

2004: Started 10 games at cornerback missing one contest due to injury ... Made the switch from wide receiver to cornerback as a senior ... Tallied 66 tackles (35 solo), two tackles for a loss, one sack and six passes defensed ...

2003: Played in 12 games while starting 10 contests ... Caught 34 passes for 338 yards and two touchdowns ... Added three rushes for 13 yards, seven kickoff returns for 118 yards and 11 punt returns for 48 yards ...

2002: Started all 12 games after making the conversion from running back to wide receiver ... Took in 40 balls for 379

yards and seven touchdowns, while rushing six times for 22 yards ... As main returner, recorded 21 punt returns for 232 yards including a 82-yard touchdown run ... Added 16 kickoffs for 328 yards ...

2001: Started 10 of 11 games at running back ... Rushed 167 times for 755 yards and three scores ... Caught 23 passes for 91 yards and one touchdown ... Added 277 kickoff return yards and 42 punt return yards ... Majored in communications ...

HIGH SCHOOL: Attended Farmington Hills (Mich.) Harrison High ... Missed senior season with a knee injury, but saw action on one play in the state final championship win ... Selected No. 34 on the Blue Chip list of top 60 players in the state by *The Detroit News* ... Chosen to play in the East-West High School All-Star game held in the summer ... Earned All-State honors in track as a junior ...

PERSONAL: Single ... Lives in Farmington Hills, Mich. ... Full name: Christopher Robert Roberson.

DEFENSIVE STATISTICS

TACKLES	GP/GS	TKL	SOLO	ASST	TFL S	SACKS	PBU	FF	FR	
2001	11/10	Play	yed on d	offense						
2002	12/12	Play	yed on c	offense						
2003	12/10	Play	yed on c	offense						
2004	10/10	66	35	31	2-16	1-14	6	0	0	
TOTALS	45/42	66	35	31	2-16	1-14	6	0	0	

ADDITIONAL STATISTICS: Offensive statistics: 176 rushes for 790 yards and three touchdowns; 97 receptions for 808 yards and 10 touchdowns; 36 kickoff returns for 735 yards; 38 punt returns for 322 yards and one touchdown



HEIGHT: 6-4

WEIGHT: 318

COLLEGE: **SOUTHWEST MISSOURI STATE**

BIRTHDATE: SEPTEMBER 2, 1982

BIRTHPLACE: ST. LOUIS, MISSOURI



COLLEGE: Four-year starting offensive tackle who was All-Conference four consecutive seasons ... Finished career with 46 consecutive starts ...

2004: Started at offensive tackle in all 11 games ... Earned first-team All-Conference ...

2003: Started at offensive tackle all season ... Earned second-team All-Conference after allowing only one sack ...

2002: Started at offensive tackle all season ... Earned second-team All-Conference

after not allowing any sacks ...

2001: Played the entire season at offensive tackle ... Earned second-team Conference ... Majored in sports management ...

HIGH SCHOOL: Three-time All-District and All-Conference at Marquette High in St. Louis ... First member of the 1,000pound weight lifting club ...

PERSONAL: Single ... Lives in St. Louis ... Full name: Daniel Paul Connolly.



JIM DAVIS DEFENSIVE END

COLLEGE: Playmaking defensive end who missed all of 2003 with a torn pectorial muscle ... Had 18.5 career sacks ...

2004: Played in all 13 games ... Tallied 28 tackles, 12 for a loss and five sacks ...

2003: Received medical redshirt ...

2002: Played in 14 games, starting six contests... Recorded 37 tackles, nine for a loss and 5.5 sacks ...

2001: Played in 10 games, starting three ... Recorded 38 tackles, eight for a loss and 4.5 sacks ...

2000: Played in 11 games recording 28 tackles and 3.5 sacks as a true freshman ... Majored in consumer studies ...

PREP SCHOOL: Recorded 15 sacks at Fork Union Military Academy ...

HIGH SCHOOL: Attended Highland Springs (Va.) High ... Three-year letterman and team captain as a senior ... Named team MVP and All-District as a senior ...

PERSONAL: Single ... Lives in Highland Springs, Va. ... Full name: James Edwards Davis, Jr.



HEIGHT: 6-1 WEIGHT: 250

COLLEGE: GEORGIA TECH
BIRTHDATE: JUNE 24, 1982

BIRTHPLACE: ATLANTA, GEORGIA

HOW ACQUIRED: ROOKIE FREE AGENT (2005)



60 ANDREW ECONOMOS LONG SNAPPER

COLLEGE: Three-year letterman as team's long snapper on punts and kicks ... Two-time member of the conference honor roll ...

2004: Played in all 13 games as team's long snapper ... Recorded nine special teams tackles ...

2003: Played in all 13 games as team's long snapper ... Tallied six special teams tackles ...

2002: Played in all 13 games as team's

long snapper ... Tallied four special teams tackles ... Graduated with a degree in business management ...

HIGH SCHOOL: Three-year letterman in football, basketball and baseball at Marist High in Atlanta, Ga. ... Played defensive end and linebacker ... Member of the 2000 basketball state champions ...

PERSONAL: Single ... Lives in Atlanta, Ga. ... Full name: Andrew John Economos.

HEIGHT: 6-1
WEIGHT: 237
COLLEGE: CINCINNATI
BIRTHDATE: DECEMBER 28, 1981
BIRTHPLACE: TALLAHASSEE, FLORIDA
HOW ACQUIRED: ROOKIE FREE AGENT (2005)

56 JAMAR ENZOR

COLLEGE: Two-year starter at middle linebacker for Cincinnati ... In 47 career games recorded 311 tackles ...

2004: Ranked third on team with 73 tackles and three sacks while starting at middle linebacker all year ...

2003: Started every game and earned third-team All-Conference ... Finished tops on team with 137 tackles ... Added six pass deflections and two interceptions ...

2002: Split time at MLB playing in every game ... Ranked third with 91 tackles and 15 tackles for a loss and fourth with 4.5 sacks ...

2001: Saw action in nine games and recorded 10 tackles ...

2000: Redshirted as a freshman ... Graduated with a degree in criminal justice ...

HIGH SCHOOL: Attended Havana Northside (Fla.) High earning second-team All-State by the Tallahassee Democrat ... Recorded 94 tackles, four sacks and three forced fumbles as a senior despite missing three games ...

PERSONAL: Single ... Lives in Havana, Fla. ... Full name: Jamar Rondell Enzor.



HEIGHT: 6-3
WEIGHT: 316
COLLEGE: BETHUNE-COOKMAN
BIRTHDATE: APRIL 26, 1982
BIRTHPLACE: ARLINGTON, VIRGINIA
HOW ACQUIRED: ROOKIE FREE AGENT (2005)

70 JULIUS FRANKLIN GUARD

COLLEGE: Four-year starter at offensive tackle at Bethune-Cookman ...

2004: Started all 10 games at offensive tackle ... Earned All-Conference honors and was named a three-time Lineman of the Week ...

2003: Started all season at offensive tackle ... Earned All-Conference second team honors and Player of the Week during the season ... Did not allow a sack ...

2002: Started all 13 games at offensive tackle as top lineman on squad ... Did not

allow a sack ...

2001: Started 10 games at offensive tackle ...

2000: Redshirted as a freshman ... Majored in computer information systems ...

HIGH SCHOOL: Attended Colonial High in Orlando, Fla. ... Earned All-State and All-County ...

PERSONAL: Single ... Lives in Orlando, Fla. ... Full name: Julius Darnell Franklin.



LINEBACKER

COLLEGE: Hard-hitting linebacker who holds team record with 463 career tackles ... Played in 47 games, starting 38 ...

2004: Started all 12 games, leading team for third straight season with 141 tackles, one sack and one interception ...

2003: Started all 13 games, earning All-Conference second-team honors ... Led team for second straight season with 147 tackles, one sack and one interception ...

2002: Started 11 of 12 games played ... Earned All-Conference honorable mention after leading the team with 148 tackles, six

sacks and three fumble recoveries ...

2001: Played in 10 games, starting two ... Recorded 27 tackles, one sack and a fumble recovery ...

2000: Redshirted as a freshman ... Graduated with a degree in sociology ...

HIGH SCHOOL: Attended Kankakee (III.) High ... Started at linebacker and fullback ... Recorded 75 tackles and 10 sacks as a senior ... Rushed for over 1,100 yards and 17 touchdowns ...

PERSONAL: Single ... Lives in Kankakee, III. ... Full name: James Antoine Kinney.



HEIGHT: 6-0 WEIGHT: 193

COLLEGE: SOUTHERN CALIFORNIA

BIRTHDATE: JULY 19, 1981

BIRTHPLACE: HOLLYWOOD, CALIFORNIA
HOW ACQUIRED: ROOKIE FREE AGENT (2005)



15 JASON MITCHELL WIDE RECEIVER

COLLEGE: Won back-to-back championships at USC after transferring from Los Angeles Harbor Junior College ...

2004: Played in 12 games, starting two ... Caught 13 passes for 226 yards and two touchdowns ...

2003: Played in 13 games, catching two passes for 27 yards ...

2002: Saw limited action, returning three kickoffs ... Received medical redshirt (back) ... Graduated with a degree in sociology ...

JUNIOR COLLEGE: Attended L.A. Harbor Junior College ... Earned All-American honorable mention as a sophomore with 69 catches and 11 scores ...

HIGH SCHOOL: Attended North Torrence (Calif.) High ... Two-time All-South Bay first-team ... Set school receiving records

PERSONAL: Single ... Lives in Gardena, Calif. ... Full name: Jason Christopher Mitchell.

HEIGHT: 6-4
WEIGHT: 273
COLLEGE: NEBRASKA
BIRTHDATE: APRIL 10, 1981
BIRTHPLACE: EAST PALO ALTO, CALIFORNIA
HOW ACQUIRED: ROOKIE FREE AGENT (2005)

96 BENARD THOMAS DEFENSIVE END

COLLEGE: Strong and fast defensive lineman who can rush the passer after lettering four seasons at Nebraska ...

2004: Started 10 games in split duty ... Recorded career-highs with four sacks and 15 pressures ... Added 38 tackles with 22 for a loss ...

2003: Played in all 13 games, starting 10 contests ... Tallied 42 tackles and one sack ...

2001: Played in 10 games ... Recorded seven tackles, five for a loss and one sack

2000: Played in six games as a true freshman ... Recorded two tackles ... Majored in communications ...

HIGH SCHOOL: Attended St. Francis High in Mountain View, Calif. ... Earned SuperPrep All-America honors ...

PERSONAL: Single ... Lives in San Antonio, Texas ... Full name: Benard Thomas.



HEIGHT: 5-11
WEIGHT: 240
COLLEGE: SOUTHERN CALIFORNIA
BIRTHDATE: NOVEMBER 3, 1981
BIRTHPLACE: LOS ANGELES, CALIFORNIA
HOW ACQUIRED: ROOKIE FREE AGENT (2005)

LEE WEBB FULLBACK

COLLEGE: Won back-to-back titles with USC ... Played both linebacker and fullback through collegiate career ...

2004: Started nine of 13 games, rushing six times for 29 yards and a score ... Added four receptions for 47 yards ...

2003: Played in 13 games, starting four at fullback ... Recorded nine tackles and a forced fumble ... Had four rushes ...

2002: Played in nine games at fullback and one at linebacker ... Recorded three tackles ...

2001: Played in seven games at linebacker, recording eight tackles ...

2000: Redshirted as a freshman ... Graduated with a degree in public policy and development ...

HIGH SCHOOL: Attended Crenshaw (Calif.) High ... Earned All-City first team and All-League three consecutive years ... Ran for more than 1,100 yards and 20TDs ...

PERSONAL: Single ... Lives in Inglewood, Calif. ... Full name: Lee Bayman Webb.



36 DERRICK WIMBUSH RUNNING BACK

COLLEGE: Athletic running back who rushed for 3,305 yards and 36 touchdowns in two seasons at Fort Valley State...

2004: Started all 11 games ... Led team and conference in rushing with career highs of 247 rushes for 1,907 yards and 22 touchdowns ... Named conference Player of the Year ...

2003: Started in 11 games ... Led team, rushing 184 times for 1,348 yards and 14 touchdowns ... Majored in physical education ... Earned All-America and finalist for

Harlon Hill Trophy, for best player in Division II ...

JUNIOR COLLEGE: Played two seasons at Georgia Military Community College ... Rushed for 1,200 yards, earning All-America honors ...

HIGH SCHOOL: Attended Taylor County High in Butler, Ga. ...

PERSONAL: Single ... Lives in Mauk, Ga. ... Full name: Derrick Dewayne Wimbush.



229



HEIGHT: 6-4
WEIGHT: 253
COLLEGE: FRESNO STATE
BIRTHDATE: JULY 14, 1982
BIRTHPLACE: BEVERLY HILLS, CALIFORNIA
HOW ACQUIRED: ROOKIE FREE AGENT (2005)

48 MARK WOOD

COLLEGE: Four-year letterman at tight end with Fresno State who tallied 14 career receptions for 209 yards ...

2004: Played in nine games, starting six ... Caught five passes for 84 yards and two scores ... Added a 22-yard touchdown in bowl game ...

2003: Played in four games, catching five passes for 66 yards and two touchdowns before missing the remainder of the season with a knee injury ...

2002: Played in six games, recording four

receptions for 59 yards ...

2001: Played in four games, primarily on special teams ...

2000: Redshirted ... Majored in criminology ...

HIGH SCHOOL: Attended Upland (Calif.) High ... All-Southern Section pick ... Finished second on team with 29 catches for 422 yards and four touchdowns ...

PERSONAL: Single ... Lives in Upland, Calif. ... Full name: Mark Adam Wood III.

100 YARDS RUSHING AND RECEIVING IN A GAME

The Jaguars have surpassed 100-yards rushing and 100-yards receiving in a game 16 times in the first 10 seasons in the NFL. Here are the games when the Jaguars eclipsed 100-yards rushing and receiving in a game:

NO.	100-RUSH	100-REC.	300-PASS	<u>GAME</u>
1.	James Stewart 112	Keenan McCardell 232	Mark Brunell 421	10/20/96 at StL (L)
2.	Fred Taylor 128	McCardell 108	Brunell 376	9/20/98 vs. Balt. (W)
3.	Taylor 183	Jimmy Smith 112		12/6/98 vs. Det. (W)
4.	Stewart 124	Smith 115		9/19/99 at Car. (W)
5.	Stewart 145	Smith 124,	Brunell 308	12/2/99 vs. Pit. (W)
		McCardell 113		
6.	Taylor 136	Smith 134		12/19/99 at Clev. (W)
	Taylor 135	Smith 136		1/15/00 vs. Mia. (playoff W)
7.	Taylor 124	Kyle Brady 111		10/22/00 vs. Was. (L)
8.	Taylor 107	Brady 138		10/29/00 at Dal. (W/OT)
9.	Taylor 103	Smith 117,	Brunell 340	11/12/00 vs. Sea. (L)
		McCardell 156		
10.	Taylor 181	Smith 104		12/3/00 vs. Clev. (W)
11.	Taylor 137	Smith 147		12/10/00 vs. Ariz. (W)
12.	Stacey Mack 111	Smith 122		12/23/01 at Minn. (W)
13	Mack 125	McCardell 132		12/30/01 vs. K.C. (L)
14.	Taylor 118	Smith 136		11/30/03 vs. T.B. (W)
	Taylor 107	Smith 113	Byron Leftwich 300	10/24/04 at Ind. (W)
16.	Taylor 144	Smith 109		11/14/04 vs. Det. (W)



Roster Cheerleaders News Editorials Video Gear Tickets







2005 ALPHABETICAL TRAINING CAMP ROSTER

NO	NAME	POS	нт	WT	BIRTH	EXP	COLLEGE	HOMETOWN
40	ALEXIS; Rich	RB	6-0	225	3/6/81	1	Washington	Coral Springs; Fla.
32	AŁŁEN; David	RB	5-9	195	2/9/78	2	Kansas State	Liberty; Mo.
42	AŁŁMOND; Marcell	€B	6-0	209	5/28/81	1	So. California	Anaheim; Calif.
51	AYODELE; Akin	ŁВ	6-2	246	9/17/79	4	Purdue	Irving; Texas
69	BARNES; Khalif	Τ Θ	6-5	315	4/21/82	R	Washington	Spring Valley; Calif.
80	BRADY; Kyle	TE.	6-6	278	1/1 4 /72	11	Penn State	New Cumberland; Pa.
78	CHASE; Martin	₽Ŧ	6-2	320	12/19/74	8	Okłahoma	Ławton; Okła.
81	COLE; Chris	WR	6-0	195	11/12/77	5	Texas A&M	Littleton; Colo.
77	COMPTON; Mike	ΘF	6-6	325	9/18/70	13	West Virginia	Richlands; Va.
61	CONNOLLY; Danieł	G	6-4	318	9/2/82	R	SE Missouri St.	St. Louis; Mo.
35	COOPER; Deke	S	6-2	210	10/18/77	4	Notre Dame	Evansville; Ind.
58	CORDOVA; Jorge	ŁB/DE	6-1	241	9/25/81	2	Nevada	Murrieta; Calif.
21	COUSIN; Terry	€B	5-9	185	4 /11/75	9	South Carolina	Miami; Fla.
20	DARIUS; Donovin	SS	6-1	225	8/12/75	8	Syracuse	Camden; N.J.
79	DAVIS; Jim	ÐΕ	6-3	275	10/4/81	R	Virginia Tech	Highland Springs; Va.
60	ECONOMOS; Andrew	ŁS	6-1	250	6/24/82	R	Georgia Tech	Atlanta; Ga.
16	EDWARDS; Troy	WR	5-10	195	4 /17/77	7	Louisiana Tech	Shreveport; Ła.
56	ENZOR; Jamar	ŁВ	6-1	237	12/28/81	R	Cincinnati	Havana; Fla.
55	FAVORS; Greg	ŁВ	6-1	244	9/30/74	8	Mississippi St.	Atlanta; Ga.
68	FLETCHER; Derrick	G	6-6	350	9/9/75	4	Baylor	Houston; Texas
70	FRANKLIN; Julius	G	6-3	316	4/26/82	R	Bethune-Cookman	Orlando; Fla.
45	FUAMATU-MA'AFALA; Chris	sRB	6-0	252	3/4/77	8	Utah	Honolulu; Hawaii
9	GARRARD; David	QB	6-1	244	2/14/78	4	East Carolina	Durham; N.C.
50	GILBERT; Tony	ŁВ	6-0	239	10/16/79	3	Georgia	Macon; Ga.
37	GRANT; Deon	S	6-2	210	3/14/79	6	Tennessee	Augusta; Ga.
5	GRAY; Quinn	QB	6-3	240	5/21/79	2	Florida A&M	Fort Lauderdale;
47	HAND; Omari	ÐΕ	6-4	265	7/3/80	1	Tennessee	Tallahassee; Fla.
85	HANKTON; Cortez	WR	6-0	200	1/20/81	3	Texas Southern	New Orleans; Ła.
2	HANSON; Chris	P	6-2	223	10/25/76	5	Marsha#	Senioa; Ga.
97	HAYWARD; Reggie	ÐΕ	6-5	280	3/14/79	5	Iowa State	Dotton; It.
98	HENDERSON; John	ÐΤ	6-7	328	1/9/79	4	Tennessee	Nashville; Tenn.
12	HYBL; Nate	QB	6-4	222	5/1/80	2	Okłahoma	Hazelhurst; Ga.
3	JOHNSON; Eddie	P	6-3	236	3/2/81	2	Idaho State	Newport Beach; Calif.
86	JONES; Brian	ΤE	6-3	252	8/23/81	2	ArkPine Bluff	Bastrop; Ła.
33	JONES; Greg	FB/RB	6-1	250	4/4/81	2	Florida State	Beaufort; S.C.
18	JONES; Matt	WR	6-6	229	4/22/83	R	Arkansas	Fort Smith; Ark.
13	KIGHT; Kelvin	WR	6-0	213	7/2/82	1	Florida	Lithonia; Ga.
59	KINNEY; James	ĿВ	6-1	244	6/5/82	R	Missouri	Kankakee; III.
7	ŁEF₹WI€H; Byron	QB	6-5	240	1/14/80	3	Marsha#	Washington D.C.
91	MADDOX; Anthony	ÐΤ	6-1	305	11/22/78	1	Delta State	Funston, Ga.
67	MANUWAI; Vince	G	6-2	312	7/12/80	3	Hawaii	Honolulu, Hawaii
6	MARLER; Seth	PK	6-1	200	3/27/81	3	Tulane	Łiłburn; Ga.



07	MATHIC: Dechaen	€В	6-1	195	0/07/00	3	Detle in Caslanan	lookson ville. Ele
2ř 93	MATHIS; Rashean McCRAY; Bobby	DЕ	6-6	261	8/27/80 8/8/81	3 2	Florida	Jacksonville; Fla.
	MEESTER: Brad	© E	6-3	300	3/23/77	6	Northern Iowa	Miami; Fla. Parkersburg; Iowa
	MEIER; Rob	DT	6-5	293	3123111 8/29/77	6	Washington St.	W. Vancouver, B.C.
	MITCHELL: Jason	WR	6-0	193	7/19/81	R	So. California	*
	,							Los Angeles; Calif.
65	NAEOŁE; Chris	G E	6-3	330 312	12/25/74	9 4	Colorado Princeton	Kaaava; Hawaii
	NORMAN, Dennis		6-5		1/26/80			Markon, N.J.
	OWENS; Chad	WR/KR		183	4/3/82	R	Hawaii	Honolulu, Hawaii
	PEARMAN; Alvin	RB	5-10		8/10/82	R	Virginia	Charlotte; N.C.
	PEARSON; Mike	70	6-7	302	8/22/80	4	Florida	Seffner, Fla.
23		S	5-11	195	11/27/78	1	No. Arizona	Phoenix; Ariz.
	PETERSON; Mike	ŁB	6-1	235	6/17/76	7	Florida	Gainesville; Fla.
	RANSOM; Derrick	D7	6-3	307	9/13/76	8	Cincinnati	Indianapolis; Ind.
	RICHARDSON; David		6-0	202	9/9/81	2	Cal Poly-SŁO	Los Angeles; Calif.
38	ROBERSON; Chris	€B	5-11	185	6/3/83	R	E. Michigan	Farmington Hills; Mich.
66	ROMBERG; Brett	E	6-2	298	10/10/79	3	Miami (Fla.)	Windsor; Ontario; Canada
	SAŁAAM; Ephraim	70	6-7	295	6/19/76	8	San Diego St.	Sacramento; Calif.
	SCOBEE; Josh	PK	6-1	190	6/23/82	2	Louisiana Tech	Longview; Texas
43	SENSABAUGH; Gerald		6-0	210	6/13/83	R	North Carolina	Kingsport; Tenn.
73	SMITH; Brent	G∤OT	6-5	315	11/21/73	9	Mississippi St.	Pentetee; Miss.
52	SMITH; Daryl	ŁB	6-2	242	4/14/82	2	Georgia Tech	Albany; Ga.
82	SMITH; Jimmy	WR	6-1	202	2/9/69	13	Jackson State	Jackson; Miss.
41	SORENSEN; Nick	S	6-3	210	7/31/78	5	Virginia Tech	Vienna; Va.
95	SPICER; Paul	ÐΕ	6-4	295	8/18/75	6	Saginaw Valley St.	Indianapolis; Ind.
31	STARKS; Scott	€B	5-9	174	6/27/83	R	Wisconsin	St. Louis; Mo.
99	STROUD; Marcus	Ð₹	6-6	312	6/25/78	5	Georgia	Barney; Ga.
64	TATE; Joe	G	6-5	291	12/30/80	1	Michigan State	Southfield; Mich.
28	TAYLOR; Fred	RB	6-1	234	1/27/76	8	Florida	Belle Glade; Fla.
96	THOMAS; Benard	ÐΕ	6-4	273	4/10/81	R	Nebraska	E. Palo Alto; Calif.
24	THOMAS; Kiwaukee	©В	5-11	192	6/19/77	6	Ga. Southern	Perry; Ga.
53	THOMAS; Pat	ŁВ	6-2	243	1/26/83	R	N.C. State	Miami; Fla.
29	THOMPSON; Chris	€B	6-0	187	5/19/82	2	Nicholls State	New Orleans; Ła.
22	TOEFIEŁD; ŁaBrandon	RB	5-11	232	9/24/80	3	Louisiana State	Independence; Ła.
57	WAYNE; Nate	ŁВ	6-0	237	1/12/75	8	Mississippi	Duluth; Ga.
44	WEBB; Lee	FB	5-11	240	11/3/81	R	So. California	Inglewood; Calif.
75	WIŁEY; Marcellus	ÐΕ	6-4	275	11/30/74	9	Columbia	Santa Monica; Calif.
19	WILFORD; Ernest	WR	6-4	218	1/14/79	2	Virginia Tech	Richmond; Va.
74	WIŁŁIAMS; Maurice	Τ Θ	6-5	310	1/26/79	5	Michigan	Detroit; Mich.
11	WIŁŁIAMS; Reggie	WR	6-4	214	5/17/83	2	Washington	Tacoma; Wash.
94	WIŁŁIAMS; Tony	ÐΤ	6-2	296	7/9/75	9	Memphis	Memphis; Tenn.
36	WIMBUSH; Derrick	RB	6-1	220	8/26/80	R	Fort Valley St.	Mauk, Ga.
48	WOOD; Mark	TE.	6-4	253	7/14/82	R	Fresno State	Upland; Calif.
87	WRIGHSTER; George	eΤΕ	6-3	254	4/1/81	3	Oregon	Van Nuys, Calif.
	WRIGHT; Kenny	€B	6-1	207	9/14/77	7	Northwestern St.	•
	YODER; Todd	ΤE	6-4	255	3/18/78	6	Vanderbi lt	New Palestine; Ind.
88	ZELENKA; Joe	TE/LS	6-3	265	3/9/76	7	Wake Forest	Cleveland; Ohio
	•							





2005 NUMERICAL TRAINING CAMP ROSTER

NO	NAME	POS	53	THOMAS; Pat	ŁВ
2	HANSON; Chris	P	54	PETERSON; Mike	ŁВ
3	JOHNSON; Eddie	P	55	FAVORS; Greg	ŁВ
5	GRAY; Quinn	QB	56	ENZOR; Jamar	ŁВ
6	MARLER; Seth	PK	57	WAYNE; Nate	ŁВ
7	ŁEF₹WI©H; Byron	QB	58	©ORDOVA; Jorge	ŁB∤DE
9	GARRARD; David	QB	59	KINNEY; James	ŁВ
10	SCOBEE; Josh	PK	60	ECONOMOS; Andrew	ŁS
11	WIŁŁIAMS; Reggie	WR	61	CONNOLLY; Danieł	G
12	HYBL; Nate	QB	62	NORMAN; Dennis	©
13	KIGHT; Kelvin	WR	63	MEESTER; Brad	©
15	MITCHELL; Jason	WR	64	₹A₹E; Joe	G
16	EDWARDS; Troy	WR	65	NAEOŁE; Chris	G
18	JONES; Matt	WR	66	ROMBERG; Brett	©
19	WILFORD; Ernest	WR	67	MANUWAI; Vince	G
20	DARIUS; Donovin	SS	68	FLETCHER; Derrick	G
21	©OUSIN; Terry	€B	69	BARNES; Khalif	₹O
22	TOEFIEŁD; ŁaBrandon	RB	70	FRANKLIN; Julius	G
23	PERRYMAN; Ray	S	72	PEARSON; Mike	₹Ø
24	₹HOMAS; Kiwaukee	€B	73	SMITH; Brent	₹Ø
25	WRIGHT; Kenny	€B	74	WIŁŁIAMS; Maurice	₹Ø
26	RICHARDSON; David	€B	75	WIŁEY; Marcellus	ÐΕ
27	MATHIS; Rashean	ÐB	76	SAŁAAM; Ephraim	₹Ø
28	TAYLOR; Fred	RB	77	COMPTON; Mike	₹Ø
29	THOMPSON; Chris	€B	78	CHASE; Martin	₽₹
31	STARKS; Scott	€B	79	DAVIS; Jim	ÐΕ
32	AŁŁEN; David	RB	80	BRADY; Kyle	TE.
33	JONES; Greg	FB/RB	81	COLE; Chris	WR
34	PEARMAN; Alvin	RB	82	SMITH; Jimmy	WR
35	COOPER; Deke	S	83	YODER; Todd	TE.
36	WIMBUSH; Derrick	RB	84	OWENS; Chad	WR∕KR
37	GRANT; Deon	S	85	HANKTON; Cortez	WR
38	ROBERSON; Chris	€B	86	JONES; Brian	₹E
40	ALEXIS; Rich	RB	87	WRIGHSTER; George	₹E
41	SORENSEN; Nick	S	88	ZEŁENKA; Joe	FS\1E
42	AŁŁMOND; Marcell	©В	90	RANSOM; Derrick	₽Ŧ
43	SENSABAUGH; Gerald	S	91	MADDOX; Anthony	Ð₹
44	WEBB; Lee	FB	92	MEIER; Rob	ÐΕ
45	FUAMATU-MA'AFALA; Chris	RB	93	McCRAY; Bobby	ÐΕ
47	HAND; Omari	ÐΕ	94	WIŁŁIAMS; Tony	₽₹
48	WOOD; Mark	ΤE	95	SPICER; Paul	ÐΕ
50	GILBERT; Tony	ŁВ	96	THOMAS; Benard	ÐΕ
51	AYODELE, Akin	ĿB	97	HAYWARD; Reggie	ÐΕ
52	SMITH; Daryl	ŁВ	98	HENDERSON; John	₽₹
			99	STROUD; Mareus	₽₹
	AND DESCRIPTION OF THE PARTY OF				

FR



2005 TRAINING CAMP ROSTER BY POSITION

20	US IRAINING	CAIVIP	nu	SIEN DY PUSI	
	QUARTERBACKS (4)			DEFENSIVE LINEMEN (14)
5	GRAY; Quinn	QB	47	HAND; Omari	ÐΕ
7	LEFTWICH; Byron	QB	75	WILEY, Marcellus	ÐΕ
9	GARRARD, David	QB	78	CHASE: Martin	Ð₹
12	HYBL: Nate	QB	79	DAVIS; Jim	ÐΕ
	,		90	RANSOM: Derrick	Ð₹
	RUNNING BACKS (9))	91	MADDOX: Anthony	Ð₹
22	TOEFIEŁD; ŁaBrandon	RB	92	MEIER: Rob	ÐΕ
28	TAYLOR; Fred	RB	93	McCRAY, Bobby	ÐΕ
32	AŁŁEN; David	RB	94	WILLIAMS: Tony	Ð₹
33	JONES; Greg	FB∤RB	95	SPICER; Paul	ÐΕ
34	PEARMAN; Alvin	RB	96	THOMAS: Benard	ÐΕ
36	WIMBUSH; Derrick	RB	97	HAYWARD: Reggie	ÐΕ
40	AŁEXIS; Rich	RB	98	HENDERSON: John	₽Ŧ
44	WEBB; Lee	FB	99	STROUD; Mareus	Ð₹
45	FUAMATU-MA'AFALA; Chri	s RB		,	
	WIDE DECEMENO (4)			LINEBACKERS (10)	
	WIDE RECEIVERS (10		50	GIŁBERT; Tony	ŁВ
11	WIŁLIAMS; Reggie	WR	51	AYODELE; Akin	ŁB
13	KIGHT; Kelvin	WR	52	SMITH; Daryl	ŁB
15	MITCHELL; Jason	WR	53	THOMAS; Pat	ŁВ
16	EDWARDS; Troy	WR	54	PETERSON; Mike	ŁВ
18	JONES; Matt	WR	55	FAVORS; Greg	ŁB
19	WIŁFORD; Ernest	WR	56	ENZOR; Jamar	ŁВ
81	COLE; Chris	WR	57	WAYNE; Nate	ĿB
82	SMITH; Jimmy	WR	58	CORDOVA; Jorge	ŁB∤DE
84	OWENS; Chad	WR∤KR	59	KINNEY; James	ŁВ
85	HANKTON; Cortez	WR			
	TIGHT ENDS (6)		20	DEFENSIVE BACKS (1 DARIUS: Denovin	5) SS
48	WOOD; Mark	₹E	21	COUSIN: Terry	©B
80	BRADY; Kyle	₹E	23	PERRYMAN: Ray	S
83	YODER; Todd	₹E	24	THOMAS: Kiwaukee	©B
86	JONES; Brian	₹E	25	WRIGHT: Kenny	©B
87	WRIGHSTER; George	₹E	26 26	,	©B
88	ZEŁENKA; Joe	ŁS∤₹E	27 27	RICHARDSON; David MATHIS; Rashean	©B
			2 <i>r</i> 29	· · · · · · · · · · · · · · · · · · ·	©B
	OFFENSIVE LINEMEN (29 31	THOMPSON; Chris STARKS: Scott	©В ©В
61	CONNOLLY; Danieł	G	ઝ ા 35	COOPER: Deke	S
62	NORMAN; Dennis	©		,	s S
63	MEESTER; Brad	©∤G	37	GRANT; Deon	S GB
64	₹A₹E; Joe	G	38	ROBERSON; Chris	
65	NAEOŁE; Chris	G	4 1	SORENSEN; Nick	S
66	ROMBERG; Brett	©	42	ALLMOND; Marcell	©B
67	MANUWAI; Vince	G	43	SENSABAUGH; Gerald	S
68	FLETCHER; Derrick	G		KIOKEDO/CDEOIA: IOTO	· (E)
69	BARNES; Khalif	9₹		KICKERS/SPECIALISTS	
70	FRANKLIN; Julius	G	2	HANSON; Chris	Р
72	PEARSON; Mike	₹@	3	JOHNSON; Eddie	P PK
73	SMITH; Brent	9₹	6 10	MARLER; Seth	PK PK
71	VAULTIANAC Marrian	\circ T	16)	300DEE: J08M	1° 1's

SCOBEE; Josh

ECONOMOS; Andrew

10

60

₹Ø

₹Ø

⊙₹

WIŁŁIAMS; Maurice

SAŁAAM; Ephraim

COMPTON; Mike

74

76





HOW THE JAGUARS ARE BEING BUILT

VETERAN AND FIRST-YEAR FREE AGENTS (26)

1995: WR Jimmy Smith 2000: DE Paul Spicer

2001: P Chris Hanson: LS/TE Joe Zelenka

2003: S Deke Gooper, WR Troy Edwards, RB Chris Fuamatu-Ma'afala, LB Tony Gilbert, S

Nick Serensen

2004: RB David Allen; CB Marcell Allmond; OL Mike Compton; G Derrick Fletcher; DE

Omari Hand, & Dennis Norman, DT Derrick Ransom, OT Ephraim Salaam

2005: DT Martin Chase; WR Chris Cole; CB Terry Cousin; QB Nate Hybl; P Eddie Johnson;

S Ray Perryman; G/OT Brent Smith; LB Nate Wayne; DE Marcellus Wiley

UNRESTRICTED FREE AGENTS (9)

1999: TE Kyle Brady (transition player)

2002: G Chris Naeole 2003: LB Mike Peterson

2004: LB Greg Favors; S Deon Grant; TE Todd Yoder

2005: DE Reggie Hayward; CB Kenny Wright; DT Tony Williams

TRADES (0)

WAIVERS (1)

2005: WR Kelvin Kight

COLLEGE DRAFT (33)

1998: S Donovin Darius; RB Fred Taylor

2000: C/G Brad Meester, DE Rob Meier, CB Kiwaukee Thomas

2001: DT Marcus Stroud: OT Maurice Williams

2002: LB Akin Ayodele; QB David Garrard; DT John Henderson; OT Mike Pearson

2003: QB Byron Leftwich; G Vince Manuwai; CB Rashean Mathis; RB LaBrandon Toefield; TE George Wrighster

2004: LB Jerge Cordova; FB/RB Greg Jenes; DT Anthony Maddox; DE Bebby McCray; PK Jesh Scobee; LB Daryl Smith; CB Chris Thompson; WR Ernest Wilford; WR Reggie Williams

2005: OT Khalif Barnes; WR Matt Jones; WR/KR Chad Owens; RB Alvin Pearman; CB Chris Roberson; S Gerald Sensabaugh; CB Scott Starks; LB Pat Thomas

ROOKIE FREE AGENTS (19)

2002: QB Quinn Gray

2003: WR Cortez Hankton: PK Seth Marler: © Brett Romberg

2004: RB Rich Alexis; TE Brian Jones; CB David Richardson; G Joe Tate


2005: G Danieł Connolly; DE Jim Davis; LS Andrew Economos; LB Jamar Enzor; G Julius Franklin; LB James Kinney; WR Jason Mitchell; DE Benard Thomas; FB Lee Webb; RB

Derrick Wimbush: TE Mark Wood





2004 SEASON IN REVIEW 2004 IN REVIEW





2004 FINAL NFL STANDINGS

AMERICAN FOOTBALL CONFERENCE

AFC EAST New England New York Jets* Buffalo Miami	W 14 10 9	L 2 6 7 12	T 0 0 0	PCT .875 .625 .562 .250	PTS 437 333 395 275	OPP 260 261 284 354	AFC 10-2 7-5 5-7 2-10	5-1 3-3 3-3 1-5
AFC NORTH Pittsburgh Baltimore Cincinnati Cleveland	W 15 9 8 4	L 1 7 8 12	T 0 0 0	PCT .938 .562 .500 .250	PTS 372 317 374 276	OPP 251 268 372 390	AFC 11-1 6-6 4-8 3-9	DIV. 5-1 3-3 2-4 2-4
AFC SOUTH Indianapeiis Jacksonville Houston Tennessee	W 12 9 7 5	L 7 9 11	T 0 0 0	PCT .750 .562 .438 .312	PTS 522 261 309 344	OPP 351 280 339 439	AFC 8-4 6-6 6-6 3-9	DIV. 5-1 2-4 4-2 1-5
AFC WEST San Diego Denver * Kansas City Oakland	W 12 10 7 5	L 4 6 9	T 0 0 0	PCT .750 .625 .438 .312	PTS 446 381 483 320	OPP 313 304 435 442	AFC 9-3 7-5 6-6 3-9	DIV. 5-1 3-3 3-3 1-5

	NATIONAL FOOTBALL CONFERENCE								
NFC EAST Philadelphia New York Giants Dallas Washington	W 13 6 6 6	10 10 10 10	T 0 0 0	PCT .813 .975 .975 .375	PTS 386 303 293 240	OPP 260 347 405 265	NFC 11-1 5-ア 5-ア 6-6	DIV. 6-0 3-3 2-4 2-4	
NFC NORTH Green Bay Minnesota* Detroit Chicago	W 10 8 6 5	L 6 8 10 11	T 9 9 9	PCT .625 .500 .375 .312	PTS 424 405 296 231	OPP 380 395 350 331	NFC 8-4 5-7 5-7 4-8	DIV. 5-1 3-3 2-4 2-4	
NFC SOUTH Atlanta New Orleans Carolina Tampa Bay	W 11 8 7 5	L 5 8 9	T 0 0 0	PCT .688 .500 .438 .312	PTS 340 348 355 301	OPP 337 405 339 304	NFC 8-4 6-6 6-6 4-8	DIV. 4-2 3-3 3-3 2-4	
NFC WEST Seattle St. Louis* Arizona San Francisco	W 9 8 6 2	L 7 8 10 14	T 0 0 0	PCT .562 .500 .375 .125	PTS 371 319 284 259	OPP 373 392 322 452	NFC 8-4 7-5 5-7 2-10	DIV. 3-3 5-1 2-4 2-4	

^{*} Wild-Card team

2004 PLAYOFFS

AFC WILD-CARD PLAYOFFS INDIANAPOLIS 49; Denver 24 New York Jets 20; SAN DIEGO 17 (OT)

AFC DIVISIONAL PLAYOFFS
NEW ENGLAND 20; Indianapolis 3
PITTSBURGH 20; New York Jets 17 (OT)

AFC CHAMPIONSHIP GAME New England 41; PITTSBURGH 27 NFC WILD-CARD PLAYOFFS St. Louis 27; SEATTLE 20 Minnesota 31; GREEN BAY 17

NFC DIVISIONAL PLAYOFFS
PHILADELPHIA 27; Minnesota 14
ATLANTA 47; St. Louis 17

NFC CHAMPIONSHIP GAME PHILADELPHIA 27: Atlanta 10

SUPER BOWL XXXIX at Jacksonville, Fla. New England 24; Philadelphia 21



GAME 1 JAGUARS 13, BILLS 10



SEPTEMBER 12, 2004
RALPH WILSON STADIUM, ORCHARD PARK, N.Y.

JACKSONVILLE JAGUARS (1-0) 0 3 3 7 - 13 BUFFALO BILLS (0-1) 7 0 0 3 - 10

The Jaguars kicked off their 10th season in the NFL with a remarkable come-from-behind, 13-10 win at Buffalo on the final play of the game. The Jaguars trailed for 59 minutes and 59 seconds before Byron Leftwich hit Ernest Wilford in the back of the endzone for the game-winning score as time expired. The Bills started the scoring with a 17-yard touchdown pass from Drew Bledsoe to Eric Moulds in the first quarter, but the Jaguars answered with a 25-yard field goal by Josh Scobee before halftime. Scobee kicked another 27-yard field goal to cut the lead to one in the third quarter, before Rian Lindell converted a 25-yard attempt early in the fourth quarter. After trailing 10-6 with 2:07 left in the contest, Leftwich orchestrated the 14-play, 80-yard game-winning scoring drive in which he completed 6 of 11 passes for 72 yards and had a three-yard rush. He converted three fourth down plays – the first a 45-yard pass to Jimmy Smith on fourth-and-14 and a six-yard pass to Troy Edwards on fourth-and-2. The Jaguars ended a nine-game road losing streak with the win.

TEAM	QTR	TIME	SCORING PLAY	DRIVE, TIME
Buf.	1	2:48	Moulds 17 pass from Bledsoe (Lindell kick)	2-18, 0:46
Jax.	2	0:17	Scobee 25 field goal	11-54, 4:29
Jax.	3	4:32	Scobee 27 field goal	5-41, 2:18
Buf.	4	10:15	Lindell 25 field goal	4-(-4), 1:51
Jax.	4	0:00	Wilford 7 pass from Leftwich (Scobee kick)	14-80, 2:07

TEAM STATISTICS	JAGUARS	BILLS
First Downs (Run-Pass-Pen)	14 (4-8-2)	16 (5-10-1)
Total Yards-Plays-Avg.	225-61-3.7	242-63-3.8
Rushing Yards-Attempts-Avg.	83-23-3.6	95-36-2.6
Net Yards Passing (Sacked-Yds)	142 (2-5)	147 (1-6)
Att-Comp-Int	36-18-2	26-17-0
Third Down Conversions (Pct.)	2-13 (15%)	7-14 (50%)
Fourth Down Conversions (Pct.)	3-3 (100%)	0-0 (0%)
Punts-Avg.	6-47.0	5-44.6
Fumbles-Lost	0-0	3-2
Penalties-Yards	9-50	7-78
Time of Possession	26:07	33:53

INDIVIDUAL STATISTICS

JAGUARS RUSHING: Taylor 17-61, Leftwich 2-11, Toefield 3-8, G. Jones 1-3 BILLS RUSHING: Henry 23-75, McGahee 9-31, Bledsoe 3-(-4), Reed 1-(-7)

JAGUARS PASSING: Leftwich 36-18-147, 1 TD, 2 INTS BILLS PASSING: Bledsoe 26-17-153, 1 TD, 0 INT

JAGUARS RECEIVING: T. Edwards 5-37, Smith 4-83, Wrighster 2-12, Williams 2-9, M.

Edwards 2-6, Toefield 2-(-7), Wilford 1-7 (1 TD)

BILLS RECEIVING: Moulds 8-75 (1 TD), Henry 3-9, Reed 2-18, Evans 2-12, Campbell 1-27,

McGahee 1-12

Attendance: 72,389 Time: 3:12 74 degrees

- For the first time in team history the Jaguars won on a touchdown pass on the final play of the game. The Jaguars had previously won two games on last-second field goals on 11/26/00 vs. Tennessee and on 12/13/99 vs. Denver.
- With the win the Jaguars improved to 7-3 on Opening Week, which ranked tops in the NFL. They became 4-1 on the road on Opening Week.









GAME 2 JAGUARS 7, BRONCOS 6

SEPTEMBER 19, 2004 ALLTEL STADIUM, JACKSONVILLE, FLA



DENVER BRONCOS (1-1) 0 6 0 0 — 6

JACKSONVILLE JAGUARS (2-0) 0 7 0 0 — 7

The Jaguars improved to 2-0 after defeating the visiting Denver Broncos 7-6 at ALLTEL Stadium. On third-and-nine from the 23 with 37 seconds remaining, Quentin Griffin fumbled the handoff from Jake Plummer and Akin Ayodele recovered to ensure the Jaguars' second victory of the season. The Jaguars began the scoring with a five-play drive early in the second quarter that was started by a 50-yard punt return by Jermaine Lewis. The Jaguars offense traveled 32 yards, and scored on a 12-yard touchdown strike from Byron Leftwich to Ernest Wilford for a 7-0 lead. The Broncos scored on a Jason Elam 44-yard field goal on the next drive and in the final drive of the half Elam connected on a 22-yard field goal after failing to score a touchdown with first-and-goal from the four-yard line. Elam missed a 51-yard attempt at the end of the third quarter. Down 7-6 with 2:20 left in the contest and with Denver starting at its 11-yard line, the Broncos proceeded to drive down the field to the Jaguars 23-yard line in less than two minutes. The drive was extended with a costly 15-yard roughing the passer penalty on DE Lionel Barnes on a third-and-four.

TEAM	QTR	TIME	SCORING PLAY	DRIVE, TIME
Jax.	2	12:39	Wilford 12 pass from Leftwich (Scobee kick)	5-32, 3:19
Den.	2	9:37	Elam 44 field goal	7-47, 3:02
Den.	2	0:00	Elam 22 field goal	10-76, 3:11

TEAM STATISTICS	BRONCOS	JAGUARS
First Downs (Run-Pass-Pen)	20 (4-13-3)	8 (2-4-2)
Total Yards-Plays-Avg.	356-74-4.8	176-40-4.4
Rushing Yards-Attempts-Avg.	106-35-3.0	67-22-3.0
Net Yards Passing (Sacked-Yds)	250 (0-0)	109 (2-11)
Att-Comp-Int	39-23-0	16-8-0
Third Down Conversions (Pct.)	6-17 (35%)	1-10 (10%)
Fourth Down Conversions (Pct.)	0-0 (0%)	0-0 (0%)
Punts-Avg.	7-41.4	9-44.1
Fumbles-Lost	3-1	1-0
Penalties-Yards	7-57	10-85
Time of Possession	37:08	22:52

INDIVIDUAL STATISTICS

JAGUARS RUSHING: Taylor 16-54, G. Jones 2-9, Leftwich 2-8, Toefield 2-(-4)

BRONCOS RUSHING: Griffin 25-66, Plummer 6-24, Bell 4-16

JAGUARS PASSING: Leftwich 16-8-120, 1 TD, 0 INTs; Toefield 0-0-0

BRONCOS PASSING: Plummer 39-23-250, 0 TD, 0 INTs

JAGUARS RECEIVING: Smith 3-69, T. Edwards 2-15, Williams 1-19, Wilford 1-12 (1 TD),

Toefield 1-5

BRONCOS RECEIVING: Smith 6-83, Griffin 5-29, Lelie 3-53, Carswell 3-35, Jackson 2-

25, Putzier 2-12, Watts 1-11, Droughns 1-2

Attendance: 69:127 Time: 3:03 78 degrees

- With a 2-0 record the Jaguars stood alone in first place in their division for the first time since the end of the 1999 season.
- Quentin Griffin rushed 25 times for 66 yards as the Jaguars defense did not allow a 100-yard rusher for the 17th consecutive game. That ranked as the best active streak in the NFL.
- Chris Hanson punted nine times for a 44.1 yard average. The nine punts tied a team record for most punts in a game. Hanson also had back-to-back games with punts of 60 yards or longer. He had a 61-yarder vs. Denver after a 69-yarder at Buffalo.





GAME 3 JAGUARS 15, TITANS 12

SEPTEMBEŘ 26, 2004 THE COLISEUM, NASHVILLE, TENN.



JACKSONVILLE JAGUARS (3-0) 0 0 7 8 - 15 TENNESSEE TITANS (1-2) 0 6 0 6 - 12

The Jaguars continued to win in dramatic fashion, defeating the Tennessee Titans, 15-12, on a last second touchdown run by Fred Taylor to improve to 3-0. The win snapped a five-game losing streak to the Titans and was the first win at The Coliseum for Jacksonville. The Titans opened up the scoring with two second-quarter field goals by Gary Anderson from 26 and 40 yards for a 6-0 halftime lead. The Jaguars drove 73 yards on seven plays late in the third quarter and Byron Leftwich hit George Wrighster on a 7-yard touchdown pass, extending his streak of nine consecutive games with a touchdown pass. The Titans returned with a 74-yard drive that was capped by a 26-yard touchdown run by Chris Brown to take a 12-7 lead. With 5:37 remaining in the game, Leftwich led the Jaguars on a 13-play drive in which the Jaguars traveled 69 yards in 5:28 with Taylor rushing one yard for the game-winner with nine seconds remaining.

TEAM	QTR	TIME	SCORING PLAY	DRIVE, TIME
Ten.	2	9:53	Anderson 26 field goal	15-63, 8:17
Ten.	2	3:20	Anderson 40 field goal	8-33, 4:52
Jax.	3	3:15	Wrighster 7 pass from Leftwich (Scobee kick)	7-73, 3:46
Ten.	4	5:37	Brown 26 run (pass failed)	10-74, 4:47
Jax.	4	0:09	Taylor 1 run (Leftwich to Williams pass)	13-69, 5:28

TEAM STATISTICS	JAGUARS	TITANS
First Downs (Run-Pass-Pen)	15 (7-6-2)	13 (5-7-1)
Total Yards-Plays-Avg.	253-51-5.0	249-56-4.4
Rushing Yards-Attempts-Avg.	136-29-4.7	119-26-4.6
Net Yards Passing (Sacked-Yds)	117 (2-7)	130 (3-13)
Att-Comp-Int	20-14-Ó	27 - 16-1
Third Down Conversions (Pct.)	3-11 (27%)	6-13 (46%)
Fourth Down Conversions (Pct.)	1-1 (100%)	0-0 (0%)
Punts-Avg.	7-39.0	4-52.3
Fumbles-Lost	3-0	1-0
Penalties-Yards	9-87	6-56
Time of Possession	28:46	31:14

INDIVIDUAL STATISTICS

JAGUARS RUSHING: Taylor 17-81 (1 TD), Toefield 7-43, G. Jones 2-7, Leftwich 3-5

TITANS RUSHING: Brown 23-101 (1 TD), McNair 3-18 JAGUARS PASSING: Leftwich 20-14-124, 1 TD, 0 INT

TITANS PASSING: McNair 26-16-143, 0 TD, 1 INT, Volek 1-0-0

JAGUARS RECEIVING: Wrighster 5-30 (1 TD), Smith 3-58, T. Edwards 2-11, Taylor 1-11,

Wilford 1-6, Lewis 1-4, Williams 1-4

TITANS RECEIVING: Bennett 6-55, Mason 4-43, Brown 3-30, Kinney 2-11, Holcombe 1-4

Attendance: 68,932 Time: 2:54 76 degrees

- The win snapped a five-game losing streak to the Titans and was the first-ever win for the Jaquars in The Coliseum.
- Chris Brown ended the Jaguars' streak of not allowing a 100-yard rusher in 17 consecutive games dating back to 2003.









GAME 4 COLTS 24, JAGUARS 17



24

OCTÓBER 3. 2004 ALLTEL STADIUM, JACKSONVILLE, FLA

> 3 7 7

JACKSONVILLE JAGUARS (3-1) 3 17 The Jaguars' three-game winning streak ended with a 24-17 loss to the Colts at ALLTEL

INDIANAPOLIS COLTS (3-1)

Stadium. With two minutes left, the Jaguars had one last attempt to tie or win the game, but were stopped at the Colts' 45-yard line on fourth-and-one. The Colts began the scoring with a 15-yard touchdown pass from Peyton Manning to Marvin Harrison in the first quarter following a failed fourth-down attempt by the Jaguars on the Colts' 24-yard line. Mike Vanderjagt connected on a 46-yarder to give the Colts a 10-0 lead. In the final 40 seconds of the half, Byron Leftwich drove the Jaguars 61 yards and Josh Scobee hit a 48yarder as time expired. Scobee hit two more field goals (42 and 22 yards) in the second half, while Manning threw his second touchdown pass to Marcus Pollard. Rookie linebacker Daryl Smith grabbed his first NFL interception in the fourth quarter off Manning, and Leftwich hit Jimmy Smith on a 40-yard touchdown strike on fourth-and-one. After converting on the two-point conversion to rookie tight end Brian Jones, the score stood at 17-17 with 10:45 left to play. Manning again drove the Colts 74 yards for the eventual game-winning score when Edgerrin James ran three yards for the touchdown.

TEAM	QTR	TIME	SCORING PLAY	DRIVE, TIME
Ind.	1	5:55	Harrison 15 pass from Manning (Vanderjagt kick)	7-75, 2:51
Ind.	2	0:40	Vanderjagt 46 field goal	9-61, 1:38
Jax.	2	0:00	Scobee 48 field goal	6-46, 0:40
Jax.	3	8:46	Scobee 42 field goal	11-50, 6:14
Ind.	3	2:54	Pollard 16 pass from Manning (Vanderjagt kick)	10-83, 5:52
Jax.	4	12:03	Scobee 22 field goal	11-56, 5:51
Jax.	4	10:37	Smith 40 pass from Leftwich (Leftwich to B. Jones pass)	4-49, 1:16
Ind.	4	3:33	James 3 run (Vanderjagt kick)	13-74, 7:04

TEAM STATISTICS First Downs (Run-Pass-Pen) Total Yards-Plays-Avg. Rushing Yards-Attempts-Avg. Net Yards Passing (Sacked-Yds) Att-Comp-Int Third Down Conversions (Pct.) Fourth Down Conversions (Pct.) Punts-Avg. Fumbles-Lost Penalties-Yards	COLTS 23 (7-14-2) 337-56-6.0 117-27-4.3 220 (0-0) 29-20-1 3-8 (38%) 0-0 (0%) 3-48.0 0-0 3-26	JAGUARS 23 (5-16-2) 408-73-5.6 97-31-3.1 311 (1-7) 41-29-0 8-15 (53%) 1-3 (33%) 1-33.0 2-1 5-28
Penalties-Yards Time of Possession	3-26 24:27	5-28 35:33

INDIVIDUAL STATISTICS

JAGUARS RUSHING: Taylor 21-68, G. Jones 4-15, Toefield 6-14 COLTS RUSHING: James 19-83 (1 TD), Rhodes 5-37, Manning 3-(-3)

JAGUARS PASSING: Leftwich 41-29-318, 1 TD, 0 INT COLTS PASSING: Manning 29-20-220, 2 TDs, 1 INT

JAGUARS RECEIVING: Wilford 6-56, Toefield 6-34, T. Edwards 4-54, Smith 3-59 (1 TD).

Williams 3-40, Taylor 3-31, Wrighster 3-27, B. Jones 1-17

COLTS RECEIVING: Stokley 8-97, Harrison 4-45 (1 TD), Pollard 3-33 (1 TD), James 3-25, Wavne 2-20

Time: 3:09 Attendance: 73:114 85 degrees

- Byron Leftwich threw a TD pass for the ninth straight game, tying the second-longest streak in team history. Mark Brunell had a streak of nine games from 10/22/00 through 12/23/00.
- Fred Taylor moved into fourth place in Jaquars history with 193 career receptions. He surpassed Pete Mitchell, who had 191 career receptions.



GAME 5 CHARGERS 34, JAGUARS 21

OCTOBER 10, 2004 QUALCOMM STADIUM, SAN DIEGO, CALIF.

JACKSONVILLE JAGUARS (3-2) 0 7 0 14 - 21 SAN DIEGO CHARGERS (3-2) 14 7 6 7 - 34

The Jaguars lost to the San Diego Chargers 34-21 in their first West Coast trip since 2001. The Chargers dominated the first half, soaring to a 21-0 lead on two Antonio Gates touchdown receptions from Drew Brees and a one-yard plunge by LaDainian Tomlinson. The Jaguars scored on a 15-play, 77-yard drive capped off by a one-yard touchdown run by Chris Fuamatu-Ma'afala in the second quarter. Chargers rookie kicker Nate Kaeding connected on two field goals in the third quarter from 21 and 28 yards and Leftwich scored on a two-yard run to cut the lead to 27-14. Back-up running back Jesse Chatman rushed 72 yards in two plays, including a 41-yard touchdown run, and Leftwich threw a touchdown pass to Cortez Hankton to end the scoring. The Jaguars drove down to the Chargers' one-yard line but failed to score on fourth down with 14 seconds remaining in the contest.

TEAM	QTR	TIME	SCORING PLAY	DRIVE, TIME
S.D.	1	10:14	Gates 1 pass from Brees (Kaeding kick)	11-66, 4:46
S.D.	1	4:03	Tomlinson 1 run (Kaeding kick)	8-76, 4:13
S.D.	2	9:23	Gates 11 pass from Brees (Kaeding kick)	5-21, 2:03
Jax.	2	1:33	Fuamatu-Ma'afala 1 run (Scobee kick)	15-77, 7:50
S.D.	3	7:15	Kaeding 21 field goal	12-73, 6:31
S.D.	3	0:46	Kaeding 28 field goal	4-3, 0:54
Jax.	4	10:42	Leftwich 2 run (Scobee kick)	14-77, 5:04
S.D.	4	9:54	Chatman 41 run (Kaeding kick)	2-72, 0:48
Jax.	4	7:21	Hankton 7 pass from Leftwich (Scobee kick)	7-79, 2:33

TEAM STATISTICS	JAGUARS	CHARGERS
First Downs (Run-Pass-Pen)	28 (6-19-3)	18 (8-10-0)
Total Yards-Plays-Avg.	429-75-5.7	386-62-6.2
Rushing Yards-Attempts-Avg.	80-18-4.4	176-35-5.0
Net Yards Passing (Sacked-Yds)	349 (3-8)	210 (1-1)
Att-Comp-Int	54-36-2	26-17-0
Third Down Conversions (Pct.)	7-14 (50%)	9-15 (60%)
Fourth Down Conversions (Pct.)	2-3 (67%)	0-0 (0%)
Punts-Avg.	3-38.7	4-41.5
Fumbles-Lost	1-1	0-0
Penalties-Yards	5-33	4-44
Time of Possession	30:02	29:58

INDIVIDUAL STATISTICS

JAGUARS RUSHING: Taylor 11-64, Leftwich 3-10 (1 TD), Fuamatu-Ma'afala 4-6 (1 TD) CHARGERS RUSHING: Chatman 11-103 (1 TD), Tomlinson 19-56 (1 TD), Caldwell 2-13, Neal 1-3. Brees 2-1

JAGUARS PASSING: Leftwich 54-36-357, 1 TD, 2 INTs CHARGERS PASSING: Brees 26-17-211, 2 TDs, 0 INT

JAGUARS RECEIVING: Smith 8-113, Taylor 7-44, T. Edwards 4-46, Williams 3-24, Toefield 3-22, Yoder 3-21, Fuamatu-Ma'afala 3-20, Wilford 2-49, B. Jones 1-10, Hankton 1-7 (1 TD), G. Jones 1-1

CHARGERS RECEIVING: Gates 8-93 (2 TDs), Tomlinson 4-78, Caldwell 3-20, Chatman 1-17, Neal 1-3

Attendance: 52;101 Time: 3:06 68 degrees

- Byron Leftwich threw a TD pass for the 10th straight game, marking the second-longest streak in team history.
- The 54 pass attempts were the most in team history breaking the previous mark of 52 on 10/20/96 at St. Louis. The 36 completions were the second-most in team history.









GAME 6 JAGUARS 22, CHIEFS 16

OCTOBER 17, 2004 ALLTEL STADIUM, JACKSONVILLE, FLA.



KANSAS CITY CHIEFS (1-4) 3 0 7 6 — 16 JACKSONVILLE JAGUARS (4-2) 7 7 0 8 — 22

The Jaguars defeated the Kansas City Chiefs 22-16 at ALLTEL Stadium in the team's third fourth-quarter comeback win of the season. Byron Leftwich drove the Jaguars 67 yards in eight plays capped by a game-winning, 14-yard touchdown pass to Cortez Hankton with 45 seconds remaining. The Jaguars began the scoring with a seven-yard touchdown run by Leftwich, which marked the first touchdown in 24 games for the Jaguars on their opening drive. The Chiefs returned with a 31-yard Lawrence Tynes field goal. Fred Taylor took a screen pass from Leftwich 64 yards for a touchdown in the second quarter. In the second half Trent Green threw two touchdown passes – a 24-yarder to Tony Gonzalez and a 28-yarder to Priest Holmes. Tynes missed the second point-after and following a failed fourth-down conversion attempt by the Jaguars, Tynes missed a 42-yard field goal attempt with 1:31 remaining in the game.

TEAM	QTR	TIME	SCORING PLAY D	RIVE, TIME
Jax.	1	8:34	Leftwich 7 run (Scobee kick)	13-75, 6:26
K.C.	1	2:02	Tynes 31 field goal	5-53, 2:30
Jax.	2	14:08	Taylor 64 pass from Leftwich (Scobee kick)	5-79, 2:54
K.C.	3	10:46	Gonzalez 24 pass from Green (Tynes kick)	8-68, 4:14
K.C.	4	4:45	Holmes 28 pass from Green (kick failed)	9-75, 4:45
Jax.	4	0:45	Hankton 14 pass from Leftwich (Leftwich to Williams pass)	8-67. 1:31

TEAM STATISTICS	CHIEFS	JAGUARS
First Downs (Run-Pass-Pen)	19 (3-15-1)	19 (4-14-1)
Total Yards-Plays-Avg.	350-60-5.8	378-63-6.0
Rushing Yards-Attempts-Avg.	77-21-3.7	101-23-4.4
Net Yards Passing (Sacked-Yds)	273 (6-42)	277 (4-21)
Att-Comp-Int	33-23-1	36-24-0
Third Down Conversions (Pct.)	6-13 (46%)	6-13 (46%)
Fourth Down Conversions (Pct.)	0-0 (0%)	0-1 (0%)
Punts-Avg.	5-42.4	5-46.0
Fumbles-Lost	3-0	0-0
Penalties-Yards	5-30	5-46
Time of Possession	30.00	30.00

INDIVIDUAL STATISTICS

JAGUARS RUSHING: Taylor 19-66, Leftwich 3-25 (1 TD), G. Jones 1-10 **CHIEFS RUSHING:** Holmes 19-75, Richardson 1-1, Blaylock 1-1

JAGUARS PASSING: Leftwich 36-24-298, 2 TDs, 0 INTS CHIEFS PASSING: Green 33-23-315, 2 TDs, 1 INT

JAGUARS RECEIVING: Smith 7-91, Taylor 3-71 (1 TD), T. Edwards 3-41, Hankton 3-28 (1 TD), Brady 3-18, Wilford 2-22, Yoder 1-25, M. Edwards 1-3, Fuamatu-Ma'afala 1-(-1) CHIEFS RECEIVING: Morton 7-111, Gonzalez 6-81 (1 TD), Holmes 4-47 (1 TD), Kennison 3-61, Hall 1-7, Richardson 1-6, Blaylock 1-2

Attendance: 66:413 Time: 3:01 78 degrees

GAME NOTES

■ The Jaguars scored a touchdown on the opening drive for the first time since 12/15/02 at Cincinnati, a span of 24 games. It was the first touchdown on an opening drive at home for the Jaguars since 9/28/02 vs. the New York Jets. The Jaguars defense held the Chiefs scoreless on their opening drive marking the first time Kansas City did not score on an opening possession in the 2004 season.

■ The Jaguars had six sacks, their most since six on 12/3/00 vs. Cleveland.





GAME 7 JAGUARS 27, COLTS 24



27

OCTOBER 24, 2004 RCA DOME, INDIANAPOLIS, IND.

0 10 3 14

14

10

JACKSONVILLE JAGUARS (5-2)

INDIANAPOLIS COLTS (4-2)

The Jaguars continued their last-minute heroics with a 27-24 win over Indianapolis. This was the first win ever in Indianapolis after being 0-3 there. With the score tied 24-24, Byron Leftwich drove the Jaguars 30 yards in 3:14 to set up Josh Scobee's 53-yard game-winning field goal with 38 seconds left in the game. The Jaguars began the scoring with a 4-yard touchdown pass from Leftwich to Kyle Brady in the second quarter, and the Colts responded with a 7-yard touchdown pass from Peyton Manning to Marvin Harrison. Scobee hit a 26-yard field goal and the Colts' Dallas Clark caught a 17-yard TD pass to end the first-half scoring. Scobee connected on back-to-back field goals (32, 26) and Mike Vanderjagt hit from 34 yards to give the Colts a 17-16 fourth-quarter lead. The Jaguars came back with a 25-yard TD pass to Jimmy Smith, and Ernest Wilford caught the two-point conversion. The Colts responded with a 39-yard TD strike to Harrison to tie the score before the Jaguars took the lead for good on Scobee's game-winner.

TEAM	QTR	TIME	SCORING PLAY	DRIVE, TIME
Jax.	2	13:27	Brady 4 pass from Leftwich (Scobee kick)	7-48, 4:03
Ind.	2	9:23	Harrison 7 pass from Manning (Vanderjagt kick)	6-92, 4:04
Jax.	2	1:52	Scobee 26 field goal	12-62, 7:31
Ind.	2	0:12	Clark 17 pass from Manning (Vanderjagt kick)	9-80, 1:40
Jax.	3	3:11	Scobee 32 field goal	7-49, 4:11
Jax.	4	14:52	Scobee 26 field goal	6-20, 3:04
Ind.	4	9:32	Vanderjagt 34 field goal	11-60, 5:20
Jax.	4	6:14	Smith 25 pass from Leftwich (Leftwich to Wilford pass)	5-68, 3:18
Ind.	4	3:52	Harrison 39 pass from Manning (Vanderjagt kick)	6-82, 2:22
Jax.	4	0:38	Scobee 53 field goal	9-30, 3:14

TEAM STATISTICS	JAGUARS	COLTS
First Downs (Run-Pass-Pen)	20 (5-15-0)	23 (5-17-1)
Total Yards-Plays-Avg.	414-60-6.9	446-59-7.6
Rushing Yards-Attempts-Avg.	128-27-4.7	87-18-4.8
Net Yards Passing (Sacked-Yds)	286 (3-14)	359 (1-9)
Att-Comp-Int	30-23-1	40-27-0
Third Down Conversions (Pct.)	5-11 (45%)	6-10 (60%)
Fourth Down Conversions (Pct.)	0-1 (0%)	0-0 (0%)
Punts-Avg.	1-36.0	3-48.0
Fumbles-Lost	2-1	2-2
Penalties-Yards	6-48	12-62
Time of Possession	34:34	25:26

INDIVIDUAL STATISTICS

JAGUARS RUSHING: Taylor 20-107, G. Jones 3-10, Toefield 2-8, Leftwich 2-3

COLTS RUSHING: James 18-87

JAGUARS PASSING: Leftwich 30-23-300, 2 TDs, 1 INT

COLTS PASSING: Manning 39-27-368, 3 TD, 0 INT; Saturday 1-0-0

JAGUARS RECEIVING: Smith 5-113 (1 TD), Taylor 5-67, T. Edwards 3-32, Yoder 3-26,

Brady 2-25 (1 TD), Williams 2-19, Wilford 1-9, Toefield 1-5, M. Edwards 1-4

COLTS RECEIVING: Stokley 7-112, James 6-54, Harrison 5-70 (2 TD), Pollard 3-52, Clark 3-36 (1 TD), Wayne 2-28, Mungro 1-16

Attendance: 56:615 Time: 3:15 Indoors

- The win was the first win for the Jaguars in the RCA Dome after being 0-3 there.
- Leftwich completed 15 straight passes to break Mark Brunell's consecutive completion record. The streak included his final 5 passes vs. Kansas City and his first 10 at Indianapolis.
- Josh Scobee's 53-yard game winner tied the team record for longest field goal. Mike Hollis previously hit two 53-yard field goals and Seth Marler hit one.









GAME 8 TEXANS 20, JAGUARS 6

OCTOBÉR 31, 2004 **RELIANT STADIUM, HOUSTON, TEXAS**



JACKSONVILLE JAGUARS (5-3) 3 0 3 **HOUSTON TEXANS (4-3)** 10 20

The Jaguars lost to the Texans in Houston 20-6 to drop their record to 5-3, but they remained in first place in the AFC South with a half-game lead over Houston and Indianapolis. The Texans began the scoring with a 15-yard touchdown pass from David Carr to Corey Bradford in the first quarter. The Jaguars scored in the second quarter on a 44vard Josh Scobee field goal. Scobee missed a 49-varder with 21 seconds remaining in the half and the Texans capitalized with a Kris Brown 38-yard kick as time expired. Brown converted on a 21-yard kick in the fourth quarter and Scobee connected on a 36-yard kick on the following drive. The Jaguars, trailing by seven points at 13-7, forced the Texans to punt with 56 seconds remaining, but two plays later Leftwich was intercepted by Demarcus Faggins who returned 43 yards for a touchdown to end the game. Fred Taylor suffered a hip pointer and finished with just three rushing attempts, all in the first quarter.

TEAM	QTR	TIME	SCORING PLAY	DRIVE, TIME
Hou	1	3:20	Bradford 15 pass Carr (Brown kick)	8-39, 4:15
Jax.	2	6:33	Scobee 44 field goal	12-54, 5:49
Hou	2	0:00	Brown 38 field goal	3-41, 0:16
Hou	4	6:45	Brown 21 field goal	12-54, 5:31
Jax.	4	3:52	Scobee 36 field goal	10-65, 2:53
Hou	4	0:42	Faggins 43 interception return (Brown kick)	

TEAM STATISTICS	JAGUARS	TEXANS
First Downs (Run-Pass-Pen)	14 (3-10-1)	24 (6-15-3)
Total Yards-Plays-Avg.	287-55-5.2	369-67-5.5
Rushing Yards-Attempts-Avg.	39-12-3.3	93-32-2.9
Net Yards Passing (Sacked-Yds)	248 (1-7)	276 (0-0)
Att-Comp-Int	42-27-2	35-26-0
Third Down Conversions (Pct.)	4-12 (33%)	4-13 (31%)
Fourth Down Conversions (Pct.)	0-0 (0%)	2-2 (100%)
Punts-Avg.	4-47.0	4-38.8
Fumbles-Lost	1-0	2-2
Penalties-Yards	11-80	8-75
Time of Possession	24:54	35:06

INDIVIDUAL STATISTICS

JAGUARS RUSHING: Toefield 5-22, Taylor 3-9, Leftwich 2-5, G. Jones 2-3 TEXANS RUSHING: Davis 22-56, Carr 3-15, Gaffney 2-15, Stanley 1-5, Wells 4-2 JAGUARS PASSING: Leftwich 40-25-277, 0 TD, 2 INTs; Garrard 2-2-28, 0 TD, 0 INT

TEXANS PASSING: Carr 34-26-276, 1 TD, 0 INT; Banks 1-0-0

JAGUARS RECEIVING: Smith 9-117, T. Edwards 5-43, R. Williams 5-27, Toefield 4-28, B. Jones 1-18, Taylor 1-10, M. Edwards 1-9, G. Jones 1-3

TEXANS RECEIVING: Johnson 9-74, Gaffney 5-88, Davis 5-39, Bradford 3-52 (1 TD), Wells 2-7, Armstrong 1-11, Miller 1-5

Attendance: 70:502 85 degrees

- Byron Leftwich did not throw a touchdown pass, ending his streak of 12 consecutive games with a touchdown pass which was the second-longest streak in team history (14, Brunell).
- With Jimmy Smith's 117 yards receiving, he moved into 15th place in NFL history with 10,795 receiving yards, passing Stanley Morgan (10,716).
- Donovin Darius recovered his fourth fumble of the year, tops in the NFL. The four recoveries also tied the Jaguars' single-season record held by Bryan Schwartz.







DETROIT LIONS (4-5)

JACKSONVILLE JAGUARS (6-3)

GAME 9 JAGUARS 23, LIONS 17 (OT)



17

23

NOVEMBER 14, 2004 ALLTEL STADIUM, JACKSONVILLE, FLA.

0 0

3

0 17

0

The Jaguars continued their dramatic play with a 23-17 overtime win over the Detroit Lions at ALLTEL Stadium. David Garrard started his first game since 2002 in place of injured Byron Leftwich and led the team with 198 yards passing and two touchdowns. Fred Taylor (144 yards rushing) and Jimmy Smith (109 yards receiving) both eclipsed the 100-yard mark in the win. Smith caught the game-winning 36-yard touchdown pass from Garrard in overtime. The Jaguars jumped out to an early 10-0 lead in the first half following a 12-yard touchdown pass from Garrard to LaBrandon Toefield on the opening drive and a Josh Scobee 31-yard field goal before halftime. Greg Jones extended the lead to 17-0 on a 1-yard scoring plunge on the opening drive of the second half. The Lions scored on a 55-yard punt return for a touchdown by Eddie Drummond early in the fourth quarter, and Jason Hanson followed with a 21-yard field goal. With 46 seconds remaining in the game, Drummond returned another punt 83 yards for a touchdown. The Jaguars won the coin toss in overtime and drove 76 yards for the eventual game-winner.

TEAM	QTR	TIME	SCORING PLAY	DRIVE, TIME
Jax.	1	8:18	Toefield 12 pass from Garrard (Scobee kick)	7-75, 4:00
Jax.	2	0:00	Scobee 31 field goal	14-65, 3:40
Jax.	3	5:49	Jones 1 run (Scobee kick)	15-80, 9:11
Det.	4	13:07	Drummond 55 punt return (Hanson kick)	
Det.	4	6:30	Hanson 21 field goal	6-64, 2:16
Det.	4	0:46	Drummond 83 punt return (Hanson kick)	
Jax.	OT	9:32	Smith 36 pass from Garrard (Scobee kick)	11-76, 5:28

TEAM STATISTICS	LIONS	JAGUARS
First Downs (Run-Pass-Pen)	10 (4-3-3)	22 (10-11-1)
Total Yards-Plays-Avg.	190-54-3.5	415-89-4.7
Rushing Yards-Attempts-Avg.	81-19-4.3	239-50-4.8
Net Yards Passing (Sacked-Yds)	109 (2-12)	176 (3-22)
Att-Comp-Int	33-11-1	36-19-0
Third Down Conversions (Pct.)	2-14 (14%)	12-22 (55%)
Fourth Down Conversions (Pct.)	0-2 (0%)	0-2 (0%)
Punts-Avg.	6-44.2	8-39.6
Fumbles-Lost	0-0	0-0
Penalties-Yards	8-45	10-99
Time of Possession	23:44	41:44

INDIVIDUAL STATISTICS

JAGUARS RUSHING: Taylor 23-144, Garrard 7-42, Toefield 12-41, G. Jones 8-12 (1 TD)

LIONS RUSHING: Jones 19-81

JAGUARS PASSING: Garrard 36-19-198, 2 TDs, 0 INTs LIONS PASSING: Harrington 33-11-121, 0 TDs, 1 INT

JAGUARS RECEIVING: Smith 7-109 (1 TD), Brady 3-27, Taylor 3-21, Toefield 2-18 (1 TD),

G. Jones 1-9, Williams 1-8, M. Edwards 1-4, Yoder 1-2

LIONS RECEIVING: Alexander 3-24, Williams 2-64, Swinton 2-13, Bryson 2-13, Jones 2-7

Attendance: 66:431 Time: 3:33 60 degrees

- The win marked the first overtime game ever played in Jacksonville. They improved to 3-2 in overtime games.
- The Jaguars rushed for 239 yards, which ranked 4th in team history and were the most since 12/21/03 when they rushed for 243 yards against New Orleans.
- The Jaguars had 50 rushing attempts, marking the most in team history eclipsing the 47 attempts against Cleveland on 12/3/00. The 89 offensive plays marked the most in team history, breaking the mark of 87 offensive plays against the Rams in St. Louis on 10/20/96.









GAME 10 TITANS 18, JAGUARS 15

NOVEMBER 21, 2004 ALLTEL STADIUM, JACKSONVILLE, FLA.



TENNESSEE TITANS (4-6) 3 7 0 8 — 18 JACKSONVILLE JAGUARS (6-4) 0 6 7 2 — 15

The Jaguars lost to AFC South division rival Tennessee Titans 18-15 at ALLTEL Stadium. The loss dropped the Jaguars out of first place in the division. The Titans began the scoring with a 41-yard Gary Anderson field goal in the first quarter and the Jaguars followed with a 35-yard Josh Scobee field goal. Steve McNair threw a 37-yard touchdown pass to Derrick Mason in the second quarter and the Jaguars rallied for a 10-6 score at halftime with a 48-yard Scobee field goal. The Jaguars took the lead on a five-yard touchdown run by David Garrard and Greg Favors sacked McNair in the endzone for a safety and a 15-10 lead. After a missed 44-yard field goal attempt by Scobee, McNair drove the Titans 59 yards in 37 seconds, capped off by an Antowain Smith two-yard touchdown run which gave Tennessee a three-point lead. The Jaguars came up short on a comeback attempt as Garrard's final pass was intercepted by Rich Gardner.

TEAM	QTR	TIME	SCORING PLAY	DRIVE, TIME
Ten.	1	0:58	Anderson 41 field goal	6-13, 2:46
Jax.	2	10:14	Scobee 35 field goal	14-72, 5:44
Ten.	2	6:48	Mason 37 pass from McNair (Anderson kick)	6-80, 3:26
Jax.	2	1:06	Scobee 48 field goal	9-35, 5:42
Jax.	3	1:02	Garrard 5 run (Scobee kick)	10-64, 5:00
Jax.	4	9:12	McNair sacked by Favors for safety	
Ten.	4	3:31	Smith 2 run (McNair run)	6-59, 0:37

TEAM STATISTICS	TITANS	JAGUARS
First Downs (Run-Pass-Pen)	14 (4-10-0)	18 (9-8-1)
Total Yards-Plays-Avg.	295-60-4.9	274-61-4.5
Rushing Yards-Attempts-Avg.	103-27-3.8	151-32-4.7
Net Yards Passing (Sacked-Yds)	192 (3-17)	123 (2-6)
Att-Comp-Int	30-18-2	27-13-1
Third Down Conversions (Pct.)	4-13 (31%)	3-13 (23%)
Fourth Down Conversions (Pct.)	1-1 (100%)	1-1 (100%)
Punts-Avg.	5-43.2	6-40.8
Fumbles-Lost	1-0	1-1
Penalties-Yards	4-49	3-22
Time of Possession	28:28	31:32

INDIVIDUAL STATISTICS

JAGUARS RUSHING: Taylor 21-103, Garrard 5-34 (1 TD), Fuamatu-Ma'afala 3-12, G. Jones 2-2, Toefield 1-0

TITANS RUSHING: Smith 24-95 (1 TD), McNair 2-4, Fleming 1-4

JAGUARS PASSING: Garrard 27-13-129, 0 TDs, 1 INT TITANS PASSING: McNair 30-18-209, 1 TD, 2 INTs

JAGUARS RECEIVING: Hankton 3-27, Taylor 3-20, Smith 2-29, T. Edwards 2-24,

Williams 1-13, Brady 1-12, Toefield 1-4

TITANS RECEIVING: Bennett 4-64, Mason 3-56 (1 TD), Fleming 3-17, Smith 3-14, Kinney

2-31, Berlin 1-12, Meier 1-8, Troupe 1-7

Attendance: 69;703 Time: 3:01 80 degrees

- Greg Favors sacked Steve McNair in the end zone in the fourth quarter for the Jaguars' first safety since Rob Meier's against Dallas on 11/24/02.
- Fred Taylor rushed 21 times for 103 yards, marking his second consecutive 100-yard game and his third in four games. He posted his fourth 100-yard game against the Titans and the 33rd of his career.
- Dewayne Washington intercepted his first pass as a Jaguar and extended his streak of having at least one interception in each of his 10 years in the NFL. It was his 30th career interception.



GAME 11 VIKINGS 27, JAGUARS 16

NOVEMBER 28, 2004 METRODOME, MINNEAPOLIS, MINN.



JACKSONVILLE JAGUARS (6-5) n 13 n 3 16 **MINNESOTA VIKINGS (7-4)** 3 10

The Jaguars lost to the Minnesota Vikings 27-16 in the Metrodome. The Vikings began the scoring with a Morten Andersen 25-yard field goal following a Jaguars fumble on their first drive. The Jaguars answered with Byron Leftwich (who returned after missing two weeks with a knee injury) hitting Brian Jones with a 26-yard touchdown pass. Josh Scobee followed with a 33-vard field goal after Donovin Darius intercepted a Daunte Culpepper pass on the next series. Culpepper scored on a 1-yard plunge after a nine play, 80-yard drive. The half ended at 13-13 with each team kicking a field goal - Scobee from 32 yards and Andersen from 33 yards as time expired. The Vikings scored first in the third quarter on a Culpepper to Randy Moss two-yard touchdown pass. Scobee converted his third field goal of the day to pull the Jaguars to 20-16. Leftwich drove the Jaguars 55 yards in 11 plays but he was sacked and fumbled. Vikings defensive tackle Kevin Williams returned the fumble 77 yards for the gamewinning touchdown. The Jaguars drove to the Minnesota 15-yard line on the last drive of the game but failed to convert on fourth down.

TEAM	QTR	TIME	SCORING PLAY	DRIVE, TIME
Min.	1	6:32	Andersen 25 field goal	10-73, 3:56
Jax.	2	13:39	Jones 26 pass from Leftwich (Scobee kick)	5-60, 2:38
Jax.	2	11:23	Scobee 33 field goal	4-5, 2:03
Min.	2	6:15	Culpepper 1 run (Andersen kick)	9-80, 5:08
Jax.	2	1:09	Scobee 32 field goal	10-46, 5:06
Min.	2	0:00	Andersen 33 field goal	7-65, 1:09
Min.	3	5:34	Moss 2 pass from Culpepper (Andersen kick)	16-80, 9:26
Jax.	4	13:28	Scobee 42 field goal	8-48, 3:56
Min.	4	1:59	Williams 77 fumble return (Anderson kick)	

TEAM STATISTICS	JAGUARS	VIKINGS
First Downs (Run-Pass-Pen)	18 (7-10-1)	24 (7-14-3)
Total Yards-Plays-Avg.	379-63-6.0	330-61-5.4
Rushing Yards-Attempts-Avg.	154-27-5.7	112-30-3.7
Net Yards Passing (Sacked-Yds)	225 (2-10)	218 (4-17)
Att-Comp-Int	34-19-0	27-19-1
Third Down Conversions (Pct.)	7-15 (47%)	6-10 (60%)
Fourth Down Conversions (Pct.)	0-1 (0%)	0-0 (0%)
Punts-Avg.	2-54.0	2-49.0
Fumbles-Lost	3-2	1-1
Penalties-Yards	6-45	4-35
Time of Possession	31:17	28:43

INDIVIDUAL STATISTICS

JAGUARS RUSHING: Taylor 22-147, Toefield 2-5, Fuamatu-Ma'afala 2-2, T. Edwards 1-0 VIKINGS RUSHING: Smith 20-72, Culpepper 8-18 (1 TD), Campbell 1-16, Williams 1-6 JAGUARS PASSING: Leftwich 34-19-235, 1 TD, 0 INT

VIKINGS PASSING: Culpepper 27-19-235, 1 TD, 1 INT

JAGUARS RECEIVING: Smith 4-68, T. Edwards 3-55, Williams 3-32, B. Jones 2-28 (1 TD), Hankton 2-19, Toefield 2-11, Taylor 1-13, Yoder 1-5, Brady 1-4

VIKINGS RECEIVING: Wiggins 4-55, Robinson 4-48, Moss 4-40 (1 TD), Smith 3-18, Burleson 2-21, Campbell 1-48, Bennett 1-5

Time: 3:05 Attendance: 64:004 Indoors

- Jimmy Smith caught four passes for 68 yards and surpassed 11,000 yards receiving for his career with 773 career receptions for 11,001 yards.
- Brian Jones caught his first career touchdown pass in the second guarter.









GAME 12 STEELERS 17, JAGUARS 16

DECEMBÉR 5, 2004 ALLTEL STADIUM, JACKSONVILLE, FLA.



PITTSBURGH STEELERS (11-1) 7 7 0 3 — 17 JACKSONVILLE JAGUARS (6-6) 7 0 6 3 — 16

The Jaguars fell to the Pittsburgh Steelers 17-16 on a Jeff Reed 18-yard field goal with 18 seconds left in the game. The loss was the Jaguars' third in a row and dropped them to 6-6 on the season. The Steelers began the scoring on a 37-yard touchdown pass from Ben Roethlisberger to Hines Ward in the first quarter. The Jaguars answered with a 22-yard touchdown pass from Byron Leftwich to Troy Edwards. In the second quarter Jay Riemersma caught a 26-yard touchdown pass, which was reviewed by the officials and upheld. After missing from 32 yards in the second quarter, Josh Scobee connected on three consecutive field goals from 20, 29 and 36 yards in the second half. The 36-yarder put the Jaguars ahead 16-14 with 1:55 remaining in the game. The Steelers then drove 56 yards in six plays for the game-winning kick. With four seconds remaining Scobee missed wide right on a 60-yard attempt.

TEAM	QTR	TIME	SCORING PLAY	DRIVE, TIME
Pit.	1	9:45	Ward 37 pass from Roethlisberger (Reed kick)	7-77, 3:45
Jax.	1	2:03	T. Edwards 22 pass from Leftwich (Scobee kick)	12-73, 7:42
Pit.	2	11:47	Riemersma 26 pass from Roethlisberger (Reed kick)	10-72, 5:16
Jax.	3	8:47	Scobee 20 field goal	9-96, 3:00
Jax.	3	0:08	Scobee 29 field goal	12-55, 7:09
Jax.	4	1:55	Scobee 36 field goal	12-62, 4:49
Pit.	4	0:18	Reed 37 field goal	6-56, 1:37

TEAM STATISTICS	STEELERS	JAGUARS
First Downs (Run-Pass-Pen)	15 (5-9-1)	20 (5-11-4)
Total Yards-Plays-Avg.	316-45-7.0	359-63-5.7
Rushing Yards-Attempts-Avg.	120-25-4.8	100-34-2.9
Net Yards Passing (Sacked-Yds)	196 (3-25)	259 (2-9)
Att-Comp-Int	17-14-0	27-16-0
Third Down Conversions (Pct.)	5-10 (50%)	6-14 (43%)
Fourth Down Conversions (Pct.)	0-0 (0%)	0-0 (0%)
Punts-Avg.	5-46.4	3-47.7
Fumbles-Lost	2-0	1-0
Penalties-Yards	11-82	3-25
Time of Possession	25:23	34:37

INDIVIDUAL STATISTICS

JAGUARS RUSHING: Taylor 27-76, Fuamatu-Ma'afala 6-20, Leftwich 1-4

STEELERS RUSHING: Staley 17-51, Roethlisberger 3-40, Bettis 3-17, Parker 1-12,

Ward 1-0

JAGUARS PASSING: Leftwich 27-16-268, 1 TD, 0 INT

STEELERS PASSING: Roethlisberger 17-14-221, 2 TDs, 0 INT

JAGUARS RECEIVING: T. Edwards 5-90 (1 TD), Taylor 5-34, Smith 4-52, Yoder 1-56,

Wilford 1-36

STEELERS RECEIVING: Randle El 5-71, Ward 4-80 (1 TD), Mays 3-32, Riemersma 1-26

(1 TD), Parker 1-12

Attendance: 76;877 Time: 3:02 56 degrees

- Todd Yoder caught a 56-yard pass from Leftwich in the third quarter for his career long. It was the 13th-longest pass completion by the Jaguars in ALLTEL Stadium.
- The Jaguars had 76,877 tickets distributed for the game which ranked as the most in team history.
- Josh Scobee's 60-yard field goal attempt on the final play was the longest in team history





GAME 13 JAGUARS 22, BEARS 3

3

22

DECEMBER 12, 2004 ALLTEL STADIUM, JACKSONVILLE, FLA.

0 3

3

0 0

CHICAGO BEARS (5-8)

JACKSONVILLE JAGUARS (7-6)

The Jaguars ended their three-game losing skid with a 22-3 win over the Chicago Bears at ALLTEL Stadium. The Jaguars began the scoring in the first quarter with a 6-yard touchdown pass from Byron Leftwich to Reggie Williams, the first touchdown reception of Williams' career. The Bears countered with a Paul Edinger 42-yard field goal in the second quarter after he missed wide left on a 47-yard attempt earlier in the quarter. Just before halftime Leftwich drove the Jaguars 56 yards in 1:13 and Josh Scobee connected on a 30-yard field goal. In the third quarter Scobee connected again on a 25-yarder capping off a seven-play, 37-yard drive. After a Chris Hanson punt pinned the Bears on their own four-yard line, Daryl Smith came up with his first career sack which resulted in a safety of Bears quarterback Chad Hutchinson. In total the Jaguars had five sacks of Hutchinson. Jimmy Smith capped off the scoring with a 31-yard touchdown reception in the fourth quarter. The win improved the Jaguars to 7-6 on the season, marking the most wins since 2000.

TEAM	QTR	TIME	SCORING PLAY	DRIVE, TIME
Jax.	1	3:18	R. Williams 6 pass from Leftwich (Scobee kick)	11-73, 4:49
Chi.	2	1:44	Edinger 42 field goal	5-26, 2:06
Jax.	2	0:31	Scobee 30 field goal	8-56, 1:13
Jax.	3	5:36	Scobee 25 field goal	7-37, 4:16
Jax.	4	13:48	Hutchinson sacked by D. Smith for safety	
Jax.	4	9:26	Smith 31 pass from Leftwich (Scobee kick)	7-61, 4:22

TEAM STATISTICS	BEARS	JAGUARS
First Downs (Run-Pass-Pen)	10 (0-9-1)	22 (5-13-4)
Total Yards-Plays-Avg.	210-52-4.0	332-73-4.5
Rushing Yards-Attempts-Avg.	31-14-2.2	90-28-3.2
Net Yards Passing (Sacked-Yds)	179 (5-33)	242 (0-0)
Att-Comp-Int	33-17-1	45-25-1
Third Down Conversions (Pct.)	2-12 (17%)	4-15 (27%)
Fourth Down Conversions (Pct.)	0-1 (0%)	0-0 (0%)
Punts-Avg.	7-48.3	8-42.6
Fumbles-Lost	2-1	1-0
Penalties-Yards	13-104	8-75
Time of Possession	24:17	35:43

INDIVIDUAL STATISTICS

JAGUARS RUSHING: Taylor 21-79, Leftwich 4-8, G. Jones 3-3

BEARS RUSHING: Jones 13-26, Terrell 1-5

JAGUARS PASSING: Leftwich 45-25-242, 2 TDs, 1 INT BEARS PASSING: Hutchinson 33-17-212, 0 TDs, 1 INT

JAGUARS RECEIVING: Smith 6-85 (1 TD), Williams 4-62 (1 TD), T. Edwards 4-30, Taylor 4-

23, Toefield 2-10, B. Jones 1-14, Wilford 1-9, Yoder 1-4, Allen 1-3, Brady 1-2

BEARS RECEIVING: Jones 3-68, Thomas 3-18, McKie 3-17, Berrian 2-46, Terrell 2-23,

Lyman 2-19, Wade 1-14, Gage 1-7

Attendance: 67;572 Time: 3:14 53 degrees

- Jimmy Smith caught six passes for 85 yards and one touchdown and surpassed 1,000 yards receiving for the season.
- The Jaguars allowed the Bears only 31 yards rushing, which were the third-fewest rushing yards allowed in team history. They also held the Bears to 14 rushing attempts which was the third-lowest total in franchise history.
- Fred Taylor rushed 21 times for 79 yards eclipsing the 1,000-yard mark for the third straight season.









GAME 14 JAGUARS 28, PACKERS 25

DECEMBÉR 19, 2004 LAMBEAU FIELD, GREEN BAY, WISC.



JACKSONVILLE JAGUARS (8-6) 7 7 7 7 — 28
GREEN BAY PACKERS (8-6) 0 10 7 8 — 25

The Jaguars defeated the Packers 28-25 at Lambeau Field in the second-coldest game in team history and the Jaguars' first visit to Lambeau Field. The temperature was 12 degrees at kickoff (-3 wind chill). The Jaguars began the scoring with a three-play, 68-yard scoring drive on their first possession. Fred Taylor ran for 46 yards on the second play from scrimmage and Byron Leftwich followed with a 31-yard TD strike to Jimmy Smith. The Packers answered with a Ryan Longwell 35-yard field goal. The Packers took a 10-7 lead on a controversial 15-yard fumble return for a touchdown by Darren Sharper. The Jaquars ended the first-half scoring with a 16-yard TD pass from Leftwich to Smith. Brett Favre drove the Packers 76 yards in six plays to start the second half, capped off by a 32-yard touchdown pass to Donald Driver. Fred Taylor, who finished the game with a season-high 165 rushing yards, scored on the Jaguars' ensuing drive on a 37-yard run. Greg Jones scored his second touchdown of the season on a fourth-and-one play from the one yard line for a 28-17 lead early in the fourth quarter. Favre attempted another fourth-quarter comeback but was intercepted twice on back-to-back drives by Rashean Mathis and Deon Grant. In total the Packers turned the ball over five times - three interceptions and two fumbles. Antonio Chapman caught a six-yard TD pass and the Packers converted on the two-point play to make it 28-25 with 1:11 left. On the ensuing onsides kick attempt Nick Sorensen recovered for the Jaguars.

TEAM	QTR	TIME	SCORING PLAY	DRIVE, TIME
Jax.	1	12:56	Smith 31 pass from Leftwich (Scobee kick)	3-68, 2:04
G.B.	2	13:35	Longwell 35 field goal	7-36, 3:06
G.B.	2	4:44	Sharper 15 fumble return (Longwell kick)	
Jax.	2	2:28	Smith 16 pass from Leftwich (Scobee kick)	4-68, 2:16
G.B.	3	11:44	Driver 32 pass from Favre (Longwell kick)	6-76, 3:16
Jax.	3	10:15	Taylor 37 run (Scobee kick)	4-64, 1:29
Jax.	4	9:49	G. Jones 1 run (Scobee kick)	10-58, 5:51
G.B.	4	1:08	Chatman 6 pass from Favre (Favre to Driver pass)	7-67, 1:24

TEAM STATISTICS	JAGUARS	PACKERS
First Downs (Run-Pass-Pen)	19 (8-6-5)	26 (2-21-3)
Total Yards-Plays-Avg.	312-57-5.5	444-67-6.6
Rushing Yards-Attempts-Avg.	197-36-5.5	94-21-4.5
Net Yards Passing (Sacked-Yds)	115 (1-6)	350 (2-17)
Att-Comp-Int	20-9-0	44-30-3
Third Down Conversions (Pct.)	3-11 (27%)	6-11 (55%)
Fourth Down Conversions (Pct.)	1-1 (1\00%)	0-0 (0%)
Punts-Avg.	7-36.6	3-38.0
Fumbles-Lost	3-2	4-2
Penalties-Yards	7-85	12-101
Time of Possession	30:42	29:18

INDIVIDUAL STATISTICS

JAGUARS RUSHING: Taylor 22-165 (1 TD), G. Jones 9-20 (1 TD), Leftwich 3-9, T.

Edwards 1-2, Toefield 1-1

PACKERS RUSHING: Green 17-94, Davenport 2-1, Favre 2-(-1)

JAGUARS PASSING: Leftwich 20-9-121, 2 TDs, 0 INT PACKERS PASSING: Favre 44-30-367, 2 TDs, 3 INTs

JAGUARS RECEIVING: Smith 4-87 (2 TDs), T. Edwards 2-10, Williams 1-11, Yoder 1-10,

3rady 1-3

PACKERS RECEIVING: Walker 11-152, Driver 4-74 (1 TD), Chatman 4-48 (1 TD), Ferguson 2-43, Green 2-11, Steele 2-10, Franks 2-10, Fisher 1-10, Luchey 1-9,

Henderson 1-0

Attendance: 70;437 Time: 3:29 12 degrees (-3 wind chill)

GAME NOTES

■ In the fourth quarter Donovin Darius was ejected after a hit on Green Bay wide receiver Robert Ferguson.

■ The game marked the first regular-season loss by a Brett Favre-quarterbacked Packers team when the temperature was below 34 degrees (32 games).



GAME 15 TEXANS 21, JAGUARS 0

DECEMBÉR 26, 2004 ALLTEL STADIUM, JACKSONVILLE, FLA.



HOUSTON TEXANS (7-8) 7 7 0 7 — 21 JACKSONVILLE JAGUARS (8-7) 0 0 0 0 — 0

The Jaguars were shut out by the Houston Texans 21-0 at ALLTEL Stadium in the Jaguars' regular season home finale and finished with a 4-4 record at home. The Jaguars' troubles started before the game when Fred Taylor ended his consecutive starts streak at 46 games, missing the game with a knee injury. The Texans began the scoring on a 10-play, 65-yard drive on their opening possession, capped off with Domanick Davis scoring a touchdown on a one-yard run. On the Jaguars' second possession, Byron Leftwich fumbled the football, and while recovering it, was hit for a loss by Robaire Smith. Leftwich left the game but later returned. The Texans scored another touchdown in the second quarter on a 10-yard pass from David Carr to Andre Johnson. In the final minute of the first half, the Jaguars intercepted two passes and the Texans intercepted one. In the third quarter, Josh Scobee missed wide right on a 31-yard field goal try and snapped his scoring streak at 14 games. Kris Brown's 34-yard attempt was blocked by Akin Ayodele. On the ensuing drive, Leftwich was pulled out of the game and replaced by David Garrard. On the third play of the drive Troy Edwards fumbled after a 12-yard completion and Texans' DL Antwan Peek returned it 66 yards for a touchdown. On the Jaguars' final drive, LaBrandon Toefield fumbled to end the game.

TEAM	QTR	TIME	SCORING PLAY	DRIVE, TIME
Hou.	1	8:33	Davis 1 run (Brown kick)	10-65, 6:27
Hou.	2	6:46	Johnson 10 pass from Carr (Brown kick)	5-71, 2:38
Hou.	4	3:11	Peek 66 fumble return (Brown kick)	

TEAM STATISTICS	TEXANS	JAGUARS
First Downs (Run-Pass-Pen)	19 (11-8-0)	6 (4-2-0)
Total Yards-Plays-Avg.	333-67-5.0	126-44-2.9
Rushing Yards-Attempts-Avg.	219-44-5.0	95-20-4.8
Net Yards Passing (Sacked-Yds)	114 (4-17)	31 (3-23)
Att-Comp-Int	19-13-2	21-10-1
Third Down Conversions (Pct.)	7-15 (47%)	1-10 (10%)
Fourth Down Conversions (Pct.)	0-0 (0%)	0-0 (0%)
Punts-Avg.	5-44.2	7-45.3
Fumbles-Lost	2-0	3-2
Penalties-Yards	6-50	5-45
Time of Possession	38:58	21:02

INDIVIDUAL STATISTICS

JAGUARS RUSHING: G. Jones 9-38, Fuamatu-Ma'afala 4-25, Leftwich 4-19, Toefield 3-13 **TEXANS RUSHING:** Davis 31-158 (1 TD), Wells 5-34, Carr 8-27

JAGUARS PASSING: Leftwich 14-6-35, 0 TDs, 1 INT; Garrard 7-4-19, 0 TDs, 0 INTs

TEXANS PASSING: Carr 19-13-131, 1 TD, 2 INTs

JAGUARS RECEIVING: T. Edwards 3-24, Smith 2-17, Toefield 2-(-5), Wilford 1-9, Allen 1-5,

Brady 1-4

TEXANS RECEIVING: Davis 4-31, Johnson 4-46 (1 TD), Gaffney 3-39, Armstrong 1-8,

Miller 1-7

Attendance: 66;227 Time: 2:52 40 degrees

GAME NOTES

- The game time temperature was 40 degrees, which ranked as the coldest home game in team history. The previous low was 42 degrees on 12/24/95 vs. Cleveland.
- The Jaguars were shut out for the first time in team history at home and the second time ever. The first shutout came on 12/17/95 at Detroit.
- The Jaguars had 126 total yards which surpassed their 132 total yards on 11/14/99 vs. Baltimore as the fewest total yards in team history.









GAME 16 JAGUARS 13, RAIDERS 6

JANUARY 2, 2005





The Jaguars defeated the Raiders 13-6 in Oakland in the regular season finale at Network Associates Coliseum in a driving rainstorm. The Jaguars ended their season at 9-7, posting their first winning season in five years, but missed the playoffs by one game. The Raiders began the scoring with a 12-play, 67-yard drive that was capped by a Sebastian Janikowski 35-yard field goal. The Jaguars tied the score on a Josh Scobee 26-yard field goal in the second quarter. Jimmy Smith lost a fumble with 29 seconds left in the half and the Raiders capitalized on a 27-yard field goal by Janikowski. Scobee connected on his second field goal from 22 yards in the third quarter and on the ensuing drive Greg Jones scored on a one-yard touchdown run. Ernest Wilford made a 46-yard one-handed catch on third-and-nine from the 48-yard line to keep the drive alive. The Raiders drove the ball inside the red zone on their final two possessions but those ended with a Donovin Darius interception – his second of the game – and a Kerry Collins fumble on fourth down to end the comeback attempt.

TEAM	QTR	TIME	SCORING PLAY	DRIVE, TIME
Oak.	1	9:27	Janikowski 35 field goal	12-67, 5:33
Jax.	2	10:15	Scobee 26 field goal	17-67, 8:09
Oak.	2	0:02	Janikowski 27 field goal	3-15, 0:16
Jax.	3	7:10	Scobee 22 field goal	5-17, 2:06
Jax.	3	3:41	G. Jones 1 run (Scobee kick)	6-53, 2:21

TEAM STATISTICS	JAGUARS	RAIDERS
First Downs (Run-Pass-Pen)	13 (4-8-1)	16 (7-6-3)
Total Yards-Plays-Avg.	242-63-3.8	281-69-4.1
Rushing Yards-Attempts-Avg.	93-34-2.7	147-28-5.3
Net Yards Passing (Sacked-Yds)	149 (1-0)	134 (2-8)
Att-Comp-Int	28-15-1	39-15-3
Third Down Conversions (Pct.)	8-18 (44%)	5-17 (29%)
Fourth Down Conversions (Pct.)	1-1 (100%)	2-4 (50%)
Punts-Avg.	7-43.6	6-39.7
Fumbles-Lost	1-1	3-1
Penalties-Yards	7-87	8-72
Time of Possession	30:53	29:07

INDIVIDUAL STATISTICS

JAGUARS RUSHING: Leftwich 10-41, G. Jones 16-30 (1 TD), Toefield 7-18, Fuamatu-Ma'afala 1-4

RAIDERS RUSHING: Crockett 21-134, Redmond 1-7, Zereoue 4-5, Fargas 1-1, Collins 1-0

JAGUARS PASSING: Leftwich 28-15-149, 0 TDs, 1 INT RAIDERS PASSING: Collins 39-15-142, 0 TDs, 3 INTs

JAGUARS RECEIVING: Smith 3-22, T. Edwards 3-21, Wilford 2-56, Toefield 2-26, Yoder 2-8, M. Edwards 1-15, Brady 1-8, Leftwich 1-(-7)

RAIDERS RECEIVING: Porter 3-35, Zereoue 3-18, Crockett 3-12, Jolley 2-34, Gabriel 2-30. Whitted 1-10. Redmond 1-3

Attendance: 41:112 Fime: 3:21 48 degrees (rain storm)

GAME NOTES

- The Jaguars won on the road in Oakland for the second time in three trips. They finished with a record of 5-3 in road games, their best since finishing 7-1 on the road in 1999.
- The Jaguars recorded three interceptions and had at least two interceptions in three consecutive games for the first time in team history. The eight total interceptions in the last three contests were the most ever in a three-game stretch.
- Josh Scobee connected on two field goals and one extra point and finished the season with 93 points ranking second in team history for rookies behind Fred Taylor's 102 points in 1998.

FINAL 2004 STATISTICS

	OPPONE	NT			SC	ORE	W/L	TIX	DIST.
Aug. 20 3 Aug. 27 (at Miami I FAMPA B GREEN B at New Er	AY E AY P nglan	BUG AGK Id Pa	ERS	ERS	5-16 14-6 9-6 31-0	W W W	56 50	7;978 9;021 9;846 3;756
Sept. 12 a Sept. 19 I Sept. 26 a Oct. 3 I Oct. 10 a Oct. 17 I Oct. 24 a Oct. 31 a	at Buffalo DENVER at Tennes NDIANAF at San Die KANSAS at Indiana at Housto DPEN DA	Bills BRG see OLI ego (CITY polis n Te	NCC Titar S CC Shan	ns OLTSO gers IEFSO	1 1 2	3-10 7-6 5-12 7-24 1-34 2-16 27-24 6-20	W W L L W W E	69 68 79 52 66 56	2;389 2;127 3;932 3;114 2;101 5;413 5;615
Nov. 14 II Nov. 21 II Nov. 28 II Dec. 5 II Dec. 12 II Dec. 19 II Dec. 26 II	DETROIT TENNESS at Minnes PITTSBUI SHICAGG at Green I HOUSTO at Oaklan	EIO ota \ RGH BE Bay I	TITA /iking STE ARS Pack XAN	NSO gs EELEF O (ers ISO	1 1 RS 1	70T 5-18 6-27 6-17 22-3 8-25 0-21 13-6	M F F F M F M F M F F F F M M F F F F M M F F F F M M F F F F M M F M	69 64 76 67 66	5;431 5;703 1;004 5;877 7;572 5;437 5;227 5;112
Third Do Fourth D Fourth D POSSESSI TOTAL NE Average Total Pla Average NET YARD Average Sacked/A Gross Ya	wn: Made wn Pet. own: Mac own Pet. own: Mac own Pet. ION AVG TYARDS per Gamys Per Play S RUSHIP per Gamyshes on Pet. Yeomplet on Pet. Teppted ERAGE ING AVE SYARDS BALLS L	Attended Att	ŧ.		800 33 5 33 11 11 322 55 513 84 84 84 109	JAX 279 88 161 39 9618 55:28 9609 11395 1146 1159 1156 1156 1157 1156 1157 1156 1157 1156 1157 1156 1157 1157		2 3 3 49 74 74 118	OPP 290 83 181 26 4/205 41.0 5/10 5/10 29:32 5134 5/10 29:32 5.3 1777 111.1 438 33574 438 33574 7/306 61.6 16 44.1 /35.1 3/966
SCORING Josh Seobe Jimmy Smi Greg Jones Fred Tayloi Ernest Wiff Cortez Har Byron Leftw Reggie Wif Brian Jones Kyle Brady Troy Edwar David Garr George Wri George Wri George Wri George Favon Danyl Smith JAGUARS OPPONEN	ee 0 th 6 s 3 r 3 ord 2 nkton 2 viceh 2 liams 1 rds 1 vlafala 1 ards 1 ghster 1 ghster 1 s 0 n 0	RU 0 0 3 2 0 0 0 2 0 0 0 0 1 1 1 0 0 0 0 9 7	PA 0 6 0 1 2 2 0 1 1 1 1 1 0 0 1 1 1 1 1 1 1 1 1 1 1 1 1	RT	21/2 27/2	1 24	FG 4/31 1/28	S 0 0 0 0 0 0 0 0 0 0 1 1 2 0	93 36 18 14 12 12 19 8 6 6 6 6 6 6 2 2 2 261 280

2-point conversions: R. Williams 2; B. Jones; Wilford; JAGUARS 4-4; OPPONENTS 2-3

SCORE BY PERIODS	1	2	3	4	ОТ	PTS
JAGUARS OPPONENTS	35 61	75 86	56 34	89 99	6 0	261 280
RUSHING		NO	YDS	AVG	LG	TD
Fred Taylor LaBrandon Toefield		260 51	1224 169	4.7 3.3	46 16	2
Greg Jones		62	162	2.6	12	
Byron Leftwich		39	148	3.8	17	3
David Garrard		12	76	6.3	12	1
Chris Fuamatu-Małafal	а	20 2	69 2	3.5 1.0	10 2	0
Troy Edwards JAGUARS		446	1850	4.1	46	9
OPPONENTS RECEIVING		438 NO	1777 YDS	4.1 AVG	47 LG	7 TD
Jimmy Smith		74	1172	15.8	65	6
Jimmy Smith Troy Edwards		50	533	10.7	36	1
Fred laylor		36	345	9.6	64t	- 1
LaBrandon Toefield Reggie Williams		28 27	151 268	5. 4 9.9	16 26	1
Ernest Wilford		19	271	14.3	46	2
Todd Yoder		14	157	11.2	56	0
Kyle Brady George Wrighster		14 10	103 69	7.4 6.9	21 12	1
Cortez Hankton		9	81	9.0	14t	2
Mare Edwards		7	41	5.9	15	0
Brian Jones		6	84	14.5	26t	1
Chris Fuamatu-Małafal Greg Jones	а	4	19 13	4.8 4.3	8 9	0
David Allen		2	8	4.0	5	0
Jermaine Lewis		1	4	4.0	4	0
Byron Leftwich JAGUARS		305	-7 3315	-7.0 10.9	-7 65	17
OPPONENTS		306	3574	11.7	54	18
INTERCEPTIONS Denovin Darius		NO	YDS	AVG	LG 37	TD
Rashean Mathis		5 5	80 42	16.0 8.4	21	0
Deen Grant		2	4	2.0	4	0
Dewayne Washington			0	0.0	0	0
Deke Cooper		1	0	0.0 0.0	0	0
Daryl Smith JAGUARS		16	126	7.9	37	0
OPPONENTS	_	11	163	14.8	43t	1
PUNTING NO YE Chris Hanson 84 359		42.8	35.5		N LG 28 69	<u>B</u>
JAGUARS 84 359		42.8	35.5	9 2	8 69	0
OPPONENTS 74 326		44.1	35.1		9 80	0
PUNT RETURNS N	<u>0</u>	FC 7	YDS 227	AVG 9.9		TD 0
	15	2	144	9.6		0
Troy Edwards	3	1	26	8.7	14	0
Rashean Mathis	1	0	8	8.6		0
	12 38	10 13	405 429	9.6 11.3	5 50 3 83t	0 2
KICKOFF RETURNS		NO	YDS	AVG	LG	TD
Jermaine Lewis		21 15	386	18.4	26	0
Troy Edwards David Allen		11	335 210	22.3 19.1	45 25	0
Grea Jones		5	90	18.0	23	0
LaBrandon Toefield		3	43	14.3	19	0
Kyle Brady Marc Edwards		1	15 8	15.0 8.0	15 8	0
JAGUARS		57	1087	19.1	45	0
OPPONENTS		50	995	19.9	52	0
FIELD GOALS		1-19 0/0	20-29 10/10	30-39 8/11	40-49 5/7	50 1/3
Josh Scobee JAGUARS		0/0	10/10	8/11	5/7	1/3
OPPONENTS		0/0	9/9	7/10	5/8	0/1

Seobee: (25G; 27G) () () (35N; 48G; 42G; 22G) () (51N) (26G; 32G; 26G; 53G) (44G; 49N; 36G) (31G) (35G; 48G; 44N) (33G; 32G; 42G) (32N; 28G; 29G; 36G; 69N) (39G; 25G) () (31N) (26G; 22G) () (31N) (26G; 24G) (24G; 22G; 51N) (26G; 49G) (46G) (21G; 28G) (31G; 42N) (34G) (33G; 21G) (32N; 21G) (41G) (25G; 33G) (37G) (47N; 42G) (35G; 31N) (34B) (35G; 27G)

PASSING	ATT	CMP	PCT	YARDS	YDS/ATT	TD	INT	LG	SACK/YDS	RATING
Byron Leftwich	441	267	60.5	2941	6.67	15	10	65	25/114	82.2
David Garrard	72	38	52.8	374	5.19	2	1	36t	6/35	71.2
LaBrandon Toefield	0	0	0.0	0		0	0	0	1/7	
JAGUARS	513	305	59.5	3315	6.46	17	11	65	32/156	80.7
OPPONENTS	497	306	61.6	3574	7.19	18	16	54	37/217	82.0



2004 DEFENSIVE STATISTICS

TACKLES	TT	UT	Α_	SACKS	INT	PD	TFL	QBP	FF	FR
Mike Peterson	178	102	76	5-31	0	5	6	4	1	1
Akin Ayodele	131	82	49	2-16	0	4	1	5	2	1
Donovin Darius	125	78	47	0	5-80	8	0	2	2	4
John Henderson	98	78	20	5.5-25.5	0	5	5	39	0	1
Dewayne Washington	86	65	21	0	2-0	18	0	0	1	0
Deon Grant	84	63	21	1-9	2-4	11	0	0	0	1
Marcus Stroud	80	63	17	4.5-26	0	7	3	32	2	1
Daryl Smith	78	43	35	2-12**	1-0	3	3	0	0	1
Rashean Mathis	71	54	17	0	5-42	22	1	1	1	0
Greg Favors	39	27	12	5.5-26.5*	0	6	1	25	0	0
Deke Cooper	35	23	12	1-2	1-2	0	0	0	1	0
Rob Meier	33	21	12	0.5-0.5	0	1	3	9	0	0
Bobby McCray	27	21	6	3.5-16	0	1	4	28	2	0
Juran Bolden	25	22	3	0	0	1	0	0	1	0
Tommy Hendricks	23	13	10	0	0	1	0	0	0	0
Jason Gildon	19	16	3	3-29	0	0	1	12	0	0
Kiwaukee Thomas	16	14	2	0	0	1	4	1	0	0
Derrick Ransom	16	9	7	0.5-4.5	0	0	1	2	0	0
Lionel Barnes	10	5	5	1-6	0	0	1	2	0	0
Elton Patterson	8	2	6	1-6	0	0	1	1	0	1
Paul Spicer	7	5	2	0	0	0	0	3	0	0
Willie Blade	5	4	1	0	0	0	1	1	0	0
Brandon Green	2	2	0	0	0	0	1	1	0	0
Anthony Maddox	1	1	0	0	0	0	0	0	0	0
TEAM	0	0	0	1-6	0	0	0	0	0	0

^{*} sacked Steve McNair for a safety ** sacked Chad Hutchinson for a safety

SPECIAL TEAMS	TACKLES	SOLO	ASST	BLK/KICK	FF	FR
Tommy Hendricks	16	12	4	0	0	0
Todd Yoder	16	12	4	0	0	0
Deke Cooper	12	10	2	0	1	0
Nick Sorensen	12	7	5	0	1	0
Greg Jones	7	6	1	0	0	0
Tony Gilbert	7	3	4	0	0	0
Brian Jones	6	3	3	0	0	0
Cortez Hankton	6	4	2	0	0	0
Rashean Mathis	6	2	4	0	0	0
Kiwaukee Thomas	5	5	0	0	0	0
Juran Bolden	5	3	2	0	0	0
Ernest Wilford	4	2	2	0	0	0
Josh Scobee	3	3	0	0	0	0
Daryl Smith	3	3	0	0	0	0
Joe Zelenka	2	1	1	0	0	0
Jimmy McClain	2	0	2	0	0	0
Chris Hanson	1	1	0	0	0	0
Ray Perryman	1	1	0	0	0	0
Greg Favors	1	0	1	0	0	0
Akin Ayodele	0	0	0	1 (FG)	0	0



2004 PLAYER PARTICIPATION

	B U F	DEN	T E N	- ND	S D	K	I N D	HOU	D E T	T E N	M I N	P I T	CH	G B	HOU	O A K	GP-GS- DNP-INAC
Adibi Alexis Allen	ps —	ps —	ps —	ps —	ps —	ps ps —	ps ps —	ps ps —	ps ps —	ps ps —	ps ps —	ps ps P	ps ps P	ps ps P	ps ps P	ps ps P	0-0-0-0 0-0-0-0 5-0-0-0
Ayodele Barnes	OLB RDE	OLB RDE	OLB ina	OLB RDE	OLB ina	OLB IR	OLB IR R/S	OLB IR	OLB IR	16-16-0-0 3-3-0-2 5-1-0-2							
Blade Bolden Brady	P ina	P ina	P ina	P ina	P ina	ina P P	P P	ina P TE	P TE	P TE	P TE	P TE	P P	ina TE	ina TE	ina TE	13-0-0-3 11-8-0-5
Bubin Cherry Compton	ps ps —	ps ps —	ps ps ina	ps ps P	ps ps P	ps ps P	ps ps P	ps ps P	ps ps P	ps ps P	ps ps P	ps ps P	ps ps P	ps P	P	P	0-0-0-0 0-0-0-0 13-0-0-1
Cooper Cordova Darius	P IR SS FB	P IR SS FB	P IR SS FB	P IR SS ina	P IR SS P	P IR SS	P IR SS	P IR SS P	P IR SS FB	P IR SS P	P IR SS ina	P IR SS ina	P IR SS	P IR SS P	P IR SS	P IR SS FR	16-0-0-0 0-0-0-0 16-16-0-0 13-5-0-3
Edwards, M. Edwards, T. Favors Fletcher	P ina ps	P P ps	P P ps	P P ps	P P ps	WR RDE ps	WR RDE ps	P LDE ps	P RDE ps	P RDE ps	P RDE ps	WR RDE ps	WR RDE ps	P RDE ps	P LDE ina	P RDE ina	16-4-0-0 15-11-0-1 0-0-0-2
Freeman FuMa'afala	ina DNP	ina DNP	ina	ina	P	P	ina	ina	ina QB	P	FB DNP	ina P DNP	ina	ina	P	P DNP	0-0-0-1 7-1-0-9 4-2-12-0
Garrard Gilbert Gildon Grant	P - FS	P - FS	P FS	P FS	P FS	P FS	P FS	P P FS	P P FS	16-0-0-0 9-0-0-0 16-16-0-0							
Gray Green Hand	ina ina	ina ina	ina P	ina ina	ina P	ina P	ina ina	ina IR	DNP	DNP	ina IR	ina IR	ina IR	ina IR	ina IR	ina IR ps	0-0-2-14 3-0-0-4 0-0-0-0
Hankton Hanson Henderson	ina P RDT	ina P RDT	ina P RDT	ina P RDT	P P RDT	ps P P RDT	P P RDT	12-0-0-4 16-0-0-0 16-16-0-0									
Hendricks Jones, B. Jones, G.	P P P	ina P P	P P P	P P P	P P FB	P P P	P P P	P P P	P P P	OLB P P	P P P	P P P	P P P	P P P	P P RB	P P RB	15-1-0-1 16-0-0-0 16-3-0-0
Leftwich Lewis Maddox	QB P ps	QB P ps	QB P ps	QB P ps	QB P ps	QB P ps	QB ina ps	QB ina ps	ina P ps	ina P ps	QB P ps	QB IR	QB IR ina	QB IR ina	QB IR ina	QB IR	14-14-0-2 9-0-0-2 2-0-0-2
Manuwai Marler Mathis McCray	IR IR LCB	IR LCB	IR IR LCB RDF	IR LCB	IR LCB	LG IR LCB	IR LCB	IR IR LCB	IR IR LCB	IR LCB	IR IR LCB	LG IR LCB	LG IR LCB	LG IR LCB	LG IR LCB RDE	LG IR LCB	16-16-0-0 0-0-0-0 16-16-0-0 16-7-0-0
Meester Meier	C P	C P	C	LDE	C	C	C	C	CPP	C	C	C	C	C	C	C	16-16-0-0 11-8-0-0
McClain Naeole Norman	RG —	RG	RG —	RG —	RG —	RG —	RG —	RG —	RG —	ina RG —	ina RG —	RG —	RG ina	RG ina	RG ina	RG ina	1-0-0-2 16-16-0-0 0-0-0-4
Nyenhuis Patterson Pearson	ps _ LT	ps _ LT	ps _ LT	ps _ LT	ps IR	ps ina IR	ps P IR	ps ina IR	ps ina IR	ps ina IR	ps ina IR	ps P IR	ps P IR	ps P IR	ps P IR	ps P IR	0-0-0-0 6-0-0-5 4-4-0-0
Perryman Peterson Ransom	P MLB	P MLB	P MLB	P MLB	ina MLB —	— MLB P	MLB P	MLB	MLB	MLB P	MLB P	MLB	– MLB P	MLB P	MLB	MLB ina	4-0-0-1 16-16-0-0 10-0-0-1
Richardson Romberg Salaam Scobee	ina DNP P	ina DNP DNP P	ina P P	ina DNP P	ina ina LT P	ina ina LT P	ina DNP LT P	ina DNP LT P	ina ina LT P	ina ina LT P	ina ina LT P	ina ina LT P	ina ina LT P	DNP ina LT P	P ina LT P	P ina LT P	2-0-1-13 1-0-5-10 15-12-1-0 16-0-0-0
Smith, D. Smith, J. Sorensen	OLB WR P	OLB WR P	OLB WR P	OLB WR P	OLB WR P	OLB WR P	OLB WR P	OLB WR P	ina WR P	P WR P	OLB WR P	OLB WR P	OLB WR P	OLB WR P	P WR P	OLB WR P	15-13-0-1 16-16-0-0 16-0-0-0
Spicer Stroud Tate	LDE LDT	LDE	IR LDT	IR LDT	IR LDE	IR LDT	IR LDT	2-2-0-0 16-16-0-0									
Taylor Thomas Thompson	RB P ina	RB P ina	RB P ina	RB P ina	RB P ina	RB P ina	RB P ina	RB P ina	RB CB ina	RB P ina	RB P ina	RB P ina	RB P ina	RB P ina	ina CB ina	ps ina P ina	14-14-0-2 16-2-0-0 0-0-0-16
Toefield Toles Washington	P ps RCB	P RCB	P RCB	Р	P RCB	ina RCB	P RCB	P RCB	P RCB	P RCB	P RCB	ina RCB	P RCB	P RCB	P RCB	P RCB	14-0-0-2 0-0-0-0 16-16-0-0
Whitfield Whittaker Wilford	_ _ _ P	_ _ P	_ _ P	_ _ P	P	DNP WR	P — WR	P - P	DNP - P	P ina	P	P	P — WR	P P	P ps P	P ps P	10-0-2-0 0-0-0-0 15-3-0-1
Williams, M. Williams, R.	RT WR	RT WR	RT WR	RT WR	RT WR	RT WR	RT WR	RT WR	RT WR	RT WR	RT WR	RT WR	RT WR	RT WR	RT WR	RT P	16-16-0-0 16-15-0-0
Williams, S. Wrighster Yoder Zelenka	P TE P	ps TE P	ps TE P	ps TE TE	ps ina TE P	ina P	ina P	ina TE P	ina P	ina TE P	ina P P	ina P P	ina P	ina TE P	IR TE P	IR TE P	0-0-0-0 4-3-0-9 16-8-0-0 16-0-0-0

LEGEND: POS=Started; P=played, DNP=did not play, ina=inactive, ps=practice squad, IR=Injured Reserve, on roster; R/S=reserve/suspended list; R/E=Roster exemption, sus=team suspension, NFI=non-football injury



2004 JAGUARS OFFENSIVE STARTERS GAME BY GAME

		I										
DATE	OPPONENT	WB	5	FG	ပ	RG	RT	밑	WR	QB	RB	8
Sept. 12	at Buffalo	Smith	Pearson	Manuwai	Meester	Naeole	Wiiiams	Yoder	R. Wikiams	Leftwich	₹ayŀor	M. Edwards
Sept. 19	Denver	Smith	Pearson	Manuwai	Meester	Naeole	Wikiams	Wrighster	R. Wiiiams	Reftwich	₹aylor	M. Edwards
Sept. 26	at Tennessee	Smith	Pearson	Manuwai	Meester	Naeole	Wikiams	Wrighster	R. Williams	Peftwiel	₹aylor	M. Edwards
Oct. 3	Indianapovis	Smith	Pearson	Manuwai	Meester	Naeole	Wiikiams	Wrighster	R. Williams	Leftwich	₹aylor	Yoder (₹E)
Oct. 10	at San Diego	Smith	Salaam	Manuwai	Meester	Naeole	Wikiams	Yøder	R. Wiliams	Reftwiel	₹ay\or	Jones
Oct. 17	Kansas City	Smith	Salaam	Manuwai	Meester	Naeole	Wiłkiams	Wilford (WR)	Wilford (WR) R. Williams	Leftwich	₹aylor	₹. Edwards
(WR)												
Oct. 24	at Indianapokis Smith	Smith	Sałaam	Manuwai	Meester	Naeole	Wikiams	Wilford (WR)	Wilford (WR) R. Williams	Leftwich	Faylor	⊀ay∖or ⊺. Edwards
(WR)												
Oct. 31	at Houston	Smith	Salaam	Manuwai	Meester	Naeole	Wikiams	Brady	R. Wimams	Leftwich	₹aylor	∓aytor Yoder (₹E)
Nov. 14	Detroit	Smith	Salaam	Manuwai	Meester	Naeole	Wikiams	Brady	R. Williams	Garrard	₹aylor	M. Edwards
Nov. 21	√ennessee	Smith	Salaam	Manuwai	Meester	Naeole	Wikiams	Brady	R. Wimams	Garrard	₹aylor	⊼ay∖or Yoder (₹E)
Nov. 28	at Minnesota	Smith	Salaam	Manuwai	Meester	Naeole	Wikiams	Brady	R. Wimams	Leftwich	₹aylor	Fuamatu-Ma'afala
Dec. 5	Pitesburgh	Smith	Salaam	Manuwai	Meester	Naeole	Wikiams	Brady	R. Wimams	Leftwich	∓aylor	₹. Edwards
(WR)												
Dec. 12	Shieago	Smith	Sałaam	Manuwai	Meester	Naeole	Wiikiams	Wilford (WR)	Wilford (WR) R. Williams	Leftwich	₹aylor	₹ayłor ∓. Edwards

ø
6
ŏ
N

257

Grant ß 2004 JAGUARS DEFENSIVE STARTERS GAME BY GAME **Darius Darius Darius** Darius **Darius** Darius Darius **Darius** Darius Darius **Darius** Darius Darius **Darius Jarius** Darius Washington Washingten Washingten Washington Washingten Washington Washington RCB Mathis CB Ayodele Ayodele Ayodele Peterson Ayodele OLB Peterson Thomas (DB) Peterson Peterson Peterson Flomas (DB) Peterson MLB Hendricks Smith Smith Smith S Smith Smith Smith Smith Smith Smith. Smi∯ Smith Smith Smith. D. Smith D. Smith D. Smith OLB ø. ø. <u>.</u> ø. <u>.</u> ø. ø. ø. ø. ø. MeGray MeGray McGray Favors Favors Favors Stroud Henderson Favors Barnes Barnes Barnes Favors Favors Favors Favors Meier Meier RDE Henderson Menderson Henderson RDT Strone Stroud Strond Stroud Strone Strone Strone Stroud Strond Strond Stroud Strone Stroud Stroud Stroud 5 MeGray McGray MeGray at Green Bay McCray Favors Stroud Favors Favors Spicer Spicer Meier Meier Meier Meier Meier at Indianapolis Meier OPPONENT LDE San Diego at Minnesota at ₹ennessee Kansas City Indianapo∖is at Houston Fennessee at Oakland Pittsburgh at Buffalo Chicago Houston **Denver** Detroit 12 6 26 Dec. 12 19 Nov. 14 2 28 26 Oct. 10 Oct. 17 24 3 2 N ශ Sept. 1 DATE Sept. Sept. Dec. 2 Dec. \@\ \@\ Oct. \@\ . Dec. Jan. Oet. Oet.



2004 JAGUARS OFFENSE GAME BY GAME

に	First Tot Rn	st Do	First Downs t Rn Pa Pn		Third	Tot Yds	o∯ Ply	Rushing Att Yds	hing Yds	Passing Net Sacks	Passing et Sacks	Gross	Cmp	Att	ht	Penalty No Yds	. 10	Fum Lost	Punts No-Avg	Poss Time
9/12 at BUF (W)	14	4	∞	2	2-13	225	61	23	83	142	2-5	147	18	36	2	6	20	0-0	6-47.0	26:07
9/19 vs DEN (W)	∞	0	4	2	1-10	176	40	22	29	109	2-11	120	∞	16	0	10	85	1-0	9-44.1	22:52
9/26 at TEN (W)	15	7	9	2	3-11	253	51	29	136	117	2-7	124	14	20	0	6	87	3-0	7-39.0	28:46
10/3 vs IND (L)	23	2	16	2	8-15	408	73	31	26	311	1-7	318	29	4	0	2	28	2-1	1-33.0	35:33
10/10 at SD (L)	28	9	19	က	7-14	429	22	18	80	349	3-8	357	36	24	2	2	33	7	3-38.7	30:02
10/17 vs KC (W)	19	4	4	-	6-13	378	63	23	101	277	4-21	298	24	36	0	2	46	0-0	5-46.0	30:00
10/24 at IND (W)	20	2	15 (0	5-11	414	09	27	128	286	3-14	300	23	30	-	9	48	2-1	1-36.0	34:34
10/31 at HOU (L)	14	က	10	_	4-12	287	22	12	39	248	1-7	255	27	42	2	Ξ	80	1-0	4-47.0	24:54
11/14 vs DET (W-ot)	. 22	10	Ξ.	1	2-52	415	89	20	239	176	3-22	198	19	36	0	10	66	0-0	8-39.6	41:44
11/21 vs TEN (L)	18	6	∞	-	3-13	274	61	32	151	123	2-6	129	13	27	-	လ	22	- -	6-40.8	21:32
11/28 at MIN (L)	18	7	10	_	7-15	379	63	27	154	225	2-10	235	19	34	0	9	45	3-2	2-54.0	31:17
12/5 vs PIT (L)	20	2	7	4	6-14	359	63	34	100	259	2-9	268	16	27	0	က	25	1-0	3-47.7	34:37
12/12 vs CHI (W)	22	2	13	4	4-15	332	73	28	06	242	0-0	242	25	45	-	œ	75	1-0	8-42.6	35:43
12/19 at GB (W)	19	∞	9	2	3-11	312	25	36	197	115	1-6	121	0	20	0	7	85	3-2	7-36.6	30:42
12/26 vs HOU (L)	9	4	2	0	1-10	126	44	20	92	31	3-23	54	10	21	-	2	45	3-2	7-45.3	21:02
1/2 at OAK (W)	13	4	∞	-	8-18	242	63	34	93	149	1-0	149	15	28	-	7	87	- -	7-43.6	30:53
TOTALS 9-7	279 8	88 1	161 30	30 80	80-217	2009	991	446	1850	3159 32-156	2-156	3315	305	513	Ŧ	109	940 23-11	3-11	84-42.8	30:28

259

F Tot	First Do Tot Rn I	owr Pa	ls Pn	Third Down	Tot Yds	를 를	Rushing Att Yds	hing Yds	Pas Net S	Passing Net Sacks	Gross	Cmp	Att	ᆵ	Penalty No Yds	ty Fum ds Lost	n Punts st No-Avg		Poss Time
9/12 at BUF (W) 14	4	∞	2	2-13	225	61	23	83	142	2-5	147	18	36	2	6	-0 09	0-0 6-47.0		26:07
9/19 vs DEN (W) 8	7	4	2	1-10	176	40	22	29	109	2-11	120	80	16	0	10	85 1-	1-0 9-44.1		22:52
9/26 at TEN (W) 15	7	9	2	3-11	253	51	29	136	117	2-7	124	14	20	0	6	87 3-	3-0 7-39.0		28:46
10/3 vs IND (L) 23	2	16	7	8-15	408	73	31	97	311	1-7	318	29	41	0	2	28 2-1	1 1-33.0		35:33
10/10 at SD (L) 28	9	19	က	7-14	429	22	18	80	349	3-8	357	36	24	2	5	33 1-1	1 3-38.7		30:02
10/17 vs KC (W) 19	4	4	-	6-13	378	63	23	101	277	4-21	298	24	36	0	2	46 0-	0-0 5-46.0		30:00
10/24 at IND (W) 20	2	15	0	2-11	414	09	27	128	286	3-14	300	23	30	-	9	48 2-1	1 1-36.0		34:34
10/31 at HOU (L) 14	ო	10	-	4-12	287	22	12	39	248	1-7	255	27	42	7	=======================================	80 1.	1-0 4-47.0		24:54
11/14 vs DET (W-ot) 22	10	÷	-	12-22	415	89	90	239	176	3-22	198	19	36	0	10	-0 66	0-0 8-39.	9	41:44
11/21 vs TEN (L) 18	တ	∞	-	3-13	274	61	32	151	123	2-6	129	13	27	-	m	22 1-1	1 6-40.8		21:32
11/28 at MIN (L) 18	7	10	-	7-15	379	63	27	154	225	2-10	235	19	34	0	9	45 3-	3-2 2-54.0		31:17
12/5 vs PIT (L) 20	2	Ξ	4	6-14	359	63	34	100	259	2-9	268	16	27	0	e e	25 1-	1-0 3-47.7		34:37
12/12 vs CHI (W) 22	2	13	4	4-15	332	73	28	06	242	0-0	242	25	45	-	ω	75 1-	1-0 8-42.	9	35:43
12/19 at GB (W) 19	∞	9	2	3-11	312	22	36	197	115	1-6	121	6	20	0	2	85 3-	3-2 7-36.6		30:42
12/26 vs HOU (L) 6	4	2	0	1-10	126	44	20	98	31	3-23	54	10	21	-	5	45 3-	3-2 7-45.3		21:02
1/2 at OAK (W) 13	4	œ	-	8-18	242	63	34	93	149	1-0	149	15	28	-	7	87 1-1	1 7-43.6		30:53
TOTALS 9-7 279	88	161	30 8	80-217	2009	991	446	1850	3159 32-156	2-156	3315	305	513	Ξ	109 9	940 23-11	1 84-42.8		30:28



2004 INDIVIDUAL GAME-BY-GAME

PASSING

(Att. - Comp. - Yds. - Pct. - TD - Int. - LG - Sacked - Passer Rating)

			BYR	ON L	EFT	wı	СН					DA	AVID (GΑ	RR	ARE)	
9/12 at BUF	* 36	18	147	50.0	1	2	45	2-5	46.9			С	oid No	t P	lay			
9/19 vs. DEN	* 16	8	120	50.0	1	0	31	1-4	95.8				oid No	t P	lay			
9/26 at TEN	* 20	14	124	70.0	1	0	25	2-7	102.9				oid No	t P	lay			
10/3 vs. IND	* 41	29	318	70.7	1	0	40	1-7	101.5				oid No	t P	lay			
10/10 at SD	* 54	36	357	66.7	1	2	38	3-8	75.9				oid No	t P	lay			
10/17 vs. KC	* 36	24	298	66.7	2	0	64t	4-21	110.6				oid No	t P	lay			
10/24 at IND	* 30	23	300	76.7	2	1	65	3-14	116.0				oid No	t P	lay			
10/31 at HOU	* 40	25	227	62.5	0	2	28	1-7	57.0	2	2	281	0.001	0	0	20	0-0	118.8
11/14 vs. DET			- 1	nactiv	e (k	ne	e)			* 36	19	198	52.8	2	0	36	3-22	87.5
11/21 vs. TEN			- 1	nactiv	e (k	ne	e)			* 27	13	129	48.1	0	1	18	2-6	46.7
11/28 at MIN	* 34	19	235	55.9	1	0	43	2-10	87.3				oid No	t P	lay			
12/5 vs. PIT	* 27	16	268	59.3	1	0	56	2-9	105.2				oid No	t P	lay			
12/12 vs. CHI	* 45	25	242	55.6	2	1	31t	0-0	76.3				oid No	t P	lay			
12/19 at GB	* 20	9	121	45.0	2	0	31t	1-6	98.1				oid No	t P	lay			
12/26 vs. HOU	* 14	6	35	42.9	0	1	9	2-16	20.5	7	4	19	57.1	0	0	12	1-7	62.2
1/2 at OAK	* 28	15	149	53.6	0	1	46	1-0	54.0				oid No	t P	lay			
Totals	441 2	267	2941	60.5	15	10	65	25-11	4 82.2	2 72	38	374	52.8	2	1	36	6-35	71.2

QUINN GRAY

Totals	0	0 0 0.0 0 0 0-0	0.0
1/2 at OAK		Inactive (3rd Quarterback)	
12/26 vs. HOU		Inactive (3rd Quarterback)	
12/19 at GB		Inactive (3rd Quarterback)	
12/12 vs. CHI		Inactive (3rd Quarterback)	
12/5 vs. PIT		Inactive (3rd Quarterback)	
11/28 at MIN		Inactive (3rd Quarterback)	
11/21 vs. TEN		Did Not Play	
11/14 vs. DET		Did Not Play	
10/31 at HOU		Inactive (3rd Quarterback)	
10/24 at IND		Inactive (3rd Quarterback)	
10/17 vs. KC		Inactive (3rd Quarterback)	
10/10 at SD		Inactive (3rd Quarterback)	
10/3 vs. IND		Inactive (3rd Quarterback)	
9/26 at TEN		Inactive (3rd Quarterback)	
9/19 vs. DEN		Inactive (3rd Quarterback)	
9/12 at BUF		Inactive (3rd Quarterback)	
		CONTRACTOR OF THE CONTRACTOR O	

Additional Passes: LaBrandon Toefield (0-0, 1 sack for 7 yards vs. DEN)

RUSHING

(Att. - Yds. - Avg. - LG - TD)

	FF	RED TA	AYLO	R			(GRE	G JC	NE	S	L	aBR/	NDO	NT	OEF	FIELD
9/12 at BUF	* 17	61	3.6	12	0		1	3	3.0	3	0	3	8	2.7	8	0	
9/19 vs. DEN	* 16	54	3.4	10	0		2	9	4.5	5	0	2	-4	-2.0	1	0	
9/26 at TEN	* 17	81	4.8	25	1		2	7	3.5	4	0	7	43	6.1	16	0	
10/3 vs. IND	* 21	68	3.2	17	0		4	15	3.8	4	0	6	14	2.3	7	0	
10/10 at SD	* 11	64	5.8	18	0		* 0	0	0.0	0	0	0	0	0.0	0	0	
10/17 vs. KC	* 19	66	3.5	14	0		1	10	10.0	10	0		nactiv	/e (kr	nee)		
10/24 at IND	* 20	107	5.4	29	0		3	10	3.3	6	0	2	8	4.0	4	0	
10/31 at HOU	* 3	9	3.0	5	0		2	3	1.5	2	0	5	22	4.4	11	0	
11/14 vs. DET	* 23	144	6.3	42	0		8	12	1.5	4	1	12	41	3.4	9	0	
11/21 vs. TEN	* 21	103	4.9	24	0		2	2	1.0	2	0	1	0	0.0	0	0	
11/28 at MIN	* 22	147	6.7	31	0		0	0	0.0	0	0	2	5	2.5	7	0	
12/5 vs. PIT	* 27	76	2.8	18	0		0	0	0.0	0	0		nactiv	/e			
12/12 vs. CHI	* 21	79	3.8	20	0		3	3	1.0	4	0	0	0	0.0	0	0	
12/19 at GB	* 22	165	7.5	46	1		9	20	2.2	7	0	1	1	1.0	1	0	
12/26 vs. HOU	- Ir	active	(kne	ee)			* 9	38	4.2	12	0	3	13	4.3	5	0	
1/2 at OAK	Ir	active	(kne	ee)	-	*	16	30	1.9	6	1	7	18	2.6	9	0	
Totals	260	1224	4.7	46	2		25	108	4.3	12	2	51	169	3.3	16	0	



	BYR	ON L	EFTV	VICH	1	C. FU	AM/	TU-I	VIA'	AFALA		DAVI	D G	٩RR	ARD
9/12 at BUF	* 2	11	5.5	8	0		- 1	nacti	ve		D	id N	ot Pla	ay	
9/19 vs. DEN	* 2	8	4.0	10	0		- 1	nacti	ve		D	id N	ot Pla	ay	
9/26 at TEN	* 3	5	1.7	3	0		- 1	nacti	ve		D	id N	ot Pla	ay	
10/3 vs. IND	* 0	0	0.0	0	0		- 1	nacti	ve		D	id N	ot Pla	ay	
10/10 at SD	* 3	10	3.3	7	1	4	6	1.5	4	1	D	id N	ot Pla	ay	
10/17 vs. KC	* 3	25	8.3	17	1	0	0	0.0	0	0	D	id N	ot Pla	ay	
10/24 at IND	* 2	3	1.5	3	0		- 1	nacti	ve		D	id N	ot Pla	ay	
10/31 at HOU	* 2	5	2.5	4	0		- 1	nacti	ve		0	0	0.0	0	0
11/14 vs. DET	In	active	e (kne	ee)			- 1	nacti	ve		* 7	42	6.0	12	0
11/21 vs. TEN	In	active	e (kne	ee)		3	12	4.0	5	0	* 5	34	6.8	11	1
11/28 at MIN	* 0	0	0.0	0	0	2	2	1.0	1	0	D	id N	ot Pla	ay	
12/5 vs. PIT	* 1	4	4.0	4	0	6	20	3.3	6	0	D	id N	ot Pla	ay	
12/12 vs. CHI	* 4	8	2.0	6	0		- 1	nacti	ve		D	id N	ot Pla	ay	
12/19 at GB	* 3	9	3.0	11	0		- 1	nacti	ve		D	id N	ot Pla	ay	
12/26 vs. HOU	* 4	19	4.8	9	0	4	25	6.3	10	0	0	0	0.0	0	0
1/2 at OAK	* 10	41	4.1	15	0	1	4	4.0	4	0	D	id N	ot Pla	ay	
Totals	39	148	3.8	17	2	20	69	3.5	10	1	12	76	6.3	12	1

Additional Rushes: Troy Edwards (1 rush for 0 yards at MIN; 1 rush for 2 yards at GB)

RECEIVING (Att. - Yds. - Avg. - LG - TD)

		JIMM	v sm	ІТН		TR	OV F	DWA	RDG	2	FRE	T O	AYLO)B		K	VIF	BRAI	οV	
0/40					_					-					_					
9/12 at BUF	* 4	83	20.8		0	5	37	7.4	16	0	* 0	0	0.0	0	0			ve (fi	-	
9/19 vs. DEN	* 3	69	23.0	31	0	2	15	7.5	8	0	* 0	0	0.0	0	0	- 1	nacti	ve (fi	nge	r)
9/26 at TEN	* 3	58	19.3	25	0	2	11	5.5	8	0	* 1	11	11.0	11	0	- 1	nacti	ve (fi	nge	r)
10/3 vs. IND	* 3	59	19.7	40	1	4	54	13.5	26	0	* 3	31	10.3	15	0	- 1	nacti	ve (fi	nge	r)
10/10 at SD	* 8	113	14.1	28	0	4	46	11.5	14	0	* 7	44	6.3	14	0	- 1	nacti	ve (fi	nge	r)
10/17 vs. KC	* 7	91	13.0	30	0	* 3	41	13.7	22	0	* 3	71	23.7	64t	1	3	18	6.0	10	0
10/24 at IND	* 5	113	22.6	65	1	* 3	32	10.7	17	0	* 5	67	13.4	31	0	2	25	12.5	21	1
10/31 at HOU	* 9	117	13.0	28	0	* 5	43	8.6	15	0	* 1	10	10.0	10	0	* 0	0	0.0	0	0
11/14 vs. DET	* 7	109	15.6	36t	1	0	0	0.0	0	0	* 3	21	7.0	11	0	* 3	27	9.0	15	0
11/21 vs. TEN	* 2	29	14.5	18	0	2	24	12.0	13	0	* 3	20	6.7	11	0	* 1	12	12.0	12	0
11/28 at MIN	* 4	68	17.0	43	0	3	55	18.3	29	0	* 1	13	13.0	13	0	* 1	4	4.0	4	0
12/5 vs. PIT	* 4	52	13.0	19	0	* 5	90	18.0	36	1	* 5	34	6.8	11	0	* 0	0	0.0	0	0
12/12 vs. CHI	* 6	85	14.2	31t	1	* 4	30	7.5	13	0	* 4	23	5.8	11	0	1	2	2.0	2	0
12/19 at GB	* 4	87	21.8	31t	2	2	10	5.0	6	0	* 0	0	0.0	0	0	* 1	3	3.0	3	0
12/26 vs. HOU	* 2	17	8.5	12	0	3	24	8.0	12	0	In	nacti	ve (k	nee)		* 1	4	4.0	4	0
1/2 at OAK	* 3	22	7.3	9	0	3	21	7.0	12	0	In	nacti	ve (k	nee)		* 1	8	8.0	8	0
Totals	74	1172	15.8	65	6	50	533	10.7	36	1	36	345	9.6	64t	1	14	103	7.4	21	1

	RE	GGIE	WILL	IAN	IS	EF	RNES	ST WI	LFC	RD) [Lal	BRA	NDO	NTO	EF	IELD	TOI	DD Y	DDE	R
9/12 at BUF	* 2	9	4.5	7	0	1	7	7.0	7t	1		2	-7	-3.5	-2	0	0	0	0.0	0	0
9/19 vs. DEN	* 1	19	19.0	19	0	1	12	12.0	12t	1		1	5	5.0	5	0	0	0	0.0	0	0
9/26 at TEN	* 1	4	4.0	4	0	1	6	6.0	6	0		0	0	0.0	0	0	0	0	0.0	0	0
10/3 vs. IND	* 3	40	13.3	18	0	6	56	9.3	24	0		6	34	5.7	12	0	0	0	0.0	0	0
10/10 at SD	* 3	24	8.0	10	0	2	49	24.5	38	0		3	22	7.3	10	0	* 3	21	7.0	10	0
10/17 vs. KC	* 0	0	0.0	0	0	* 2	22	11.0	14	0		Ir	nacti	ve (k	nee)		1	25	25.0	25	0
10/24 at IND	* 2	19	9.5	13	0	* 1	9	9.0	9	0		1	5	5.0	5	0	3	26	8.7	12	0
10/31 at HOU	* 5	27	5.4	10	0	0	0	0.0	0	0		4	28	7.0	9	0	* 0	0	0.0	0	0
11/14 vs. DET	* 1	8	8.0	8	0	0	0	0.0	0	0		2	18	9.0	12t	1	1	2	2.0	2	0
11/21 vs. TEN	* 1	13	13.0	13	0		- 1	nacti	ve			1	4	4.0	4	0	* 0	0	0.0	0	0
11/28 at MIN	* 3	32	10.7	12	0	0	0	0.0	0	0		2	11	5.5	6	0	* 1	5	5.0	5	0
12/5 vs. PIT	* 0	0	0.0	0	0	1	36	36.0	36	0		Ir	nacti	ve			1	56	56.0	56	0
12/12 vs. CHI	* 4	62	15.5	26	1	* 1	9	9.0	9	0		2	10	5.0	12	0	1	4	4.0	4	0
12/19 at GB	* 1	11	11.0	11	0	0	0	0.0	0	0		0	0	0.0	0	0	* 1	10	10.0	10	0
12/26 vs. HOU	* 0	0	0.0	0	0	1	9	9.0	9	0		2	-5	-2.5	0	0	* 0	0	0.0	0	0
1/2 at OAK	0	0	0.0	0	0	2	56	28.0	46	0		2	26	13.0	16	0	* 2	8	4.0	5	0
Totals	27	268	9.9	26	1	19	271	14.3	46	2	2	8	151	5.4	16	1	14	157	11.2	56	0





	COL	RTEZ	HAN	IKTO	N	GEORGE	WRIC	GHS	TER	E	3RI/	AN JO	ONE	S	MAF	RC E	DWA	RD	s
9/12 at BUF	lı .	nactiv	/e			2 12	6.0	11	0	0	0	0.0	0	0	* 2	6	3.0	4	0
9/19 vs. DEN	lı .	nactiv	/e			* 0 0	0.0	0	0	0	0	0.0	0	0	* 0	0	0.0	0	0
9/26 at TEN	lı.	nactiv	/e			* 5 30	6.0	9	1	0	0	0.0	0	0	* 0	0	0.0	0	0
10/3 vs. IND	lı.	nactiv	/e			* 3 27	9.0	12	0	1	17	17.0	17	0	Ir	acti	ve		
10/10 at SD	1	7	7.0	7	0	Inactiv	ve (ba	ack)		1	10	10.0	10	1	0	0	0.0	0	0
10/17 vs. KC	3	28	9.3	14t	1	Inactiv	ve (ba	ack)		0	0	0.0	0	0	1	3	3.0	3	0
10/24 at IND	0	0	0.0	0	0	Inactiv	ve (ba	ack)		0	0	0.0	0	0	1	4	4.0	4	0
10/31 at HOU	0	0	0.0	0	0	Inactiv	ve (ba	ack)		1	18	18.0	18	0	1	9	9.0	9	0
11/14 vs. DET	0	0	0.0	0	0	Inactiv	ve (ba	ack)		0	0	0.0	0	0	* 1	4	4.0	4	0
11/21 vs. TEN	3	27	9.0	13	0	Inactiv	ve (ba	ack)		0	0	0.0	0	0	0	0	0.0	0	0
11/28 at MIN	2	19	9.5	14	0	Inactiv	ve (ba	ack)		2	28	14.0	26t	1	Ir	acti	ve		
12/5 vs. PIT	0	0	0.0	0	0	Inactiv	ve (ba	ack)		0	0	0.0	0	0	Ir	nacti	ve		
12/12 vs. CHI	0	0	0.0	0	0	Inactiv	ve (ba	ack)		1	14	14.0	14	0	0	0	0.0	0	0
12/19 at GB	0	0	0.0	0	0	Inactiv	ve (ba	ack)		0	0	0.0	0	0	0	0	0.0	0	0
12/26 vs. HOU	0	0	0.0	0	0	Injure	d Res	serve	Э	0	0	0.0	0	0	0	0	0.0	0	0
1/2 at OAK	0	0	0.0	0	0	Injure	d Res	serve	Э	0	0	0.0	0	0	* 1	15	15.0	15	0
Totals	9	81	9.0	14t	1	10 69	6.9	12	1	6	87	14.5	26t	1	7	41	5.9	15	0

Additional Receptions: Chris Fuamatu-Ma'afala (3 rec. for 20 yards at SD; 1 rec. for -1 yard vs. KC), Greg Jones (1 rec. for 1 yard at SD; 1 rec. for 3 yards at HOU; 1 rec. for 9 yards vs. DET), Jermaine Lewis (1 rec. for 4 yards at TEN), David Allen (1 rec. for 3 yards vs. CHI; 1 rec. for 5 yards vs. HOU), Byron Leftwich (1 rec. for -7 yards at OAK)

KICKOFF RETURNS (No. - Yds. - Avg. - LG - TD)

	JERMAINE LEWIS DAVID ALLEN	-	rp/v	EDW	۸DF	10
0/40 . DUE						_
9/12 at BUF	3 59 19.7 26 0 Not on Roster	0	0	0.0	0	0
9/19 vs. DEN	1 24 24.0 24 0 Not on Roster	0	0	0.0	0	0
9/26 at TEN	1 26 26.0 26 0 Not on Roster	0	0	0.0	0	0
10/3 vs. IND	1 10 10.0 10 0 Not on Roster	1	12	12.0	12	0
10/10 at SD	7 122 17.4 22 0 Not on Roster	0	0	0.0	0	0
10/17 vs. KC	4 67 16.8 24 0 Not on Roster	0	0	0.0	0	0
10/24 at IND	Inactive (head) Not on Roster	3	65	21.7	27	0
10/31 at HOU	Inactive Not on Roster	4	105	26.3	45	0
11/14 vs. DET	0 0 0.0 0 0 Not on Roster	0	0	0.0	0	0
11/21 vs. TEN	0 0 0.0 0 0 Not on Roster	5	121	24.2	34	0
11/28 at MIN	1 20 20.0 20 0 Not on Roster	2	32	16.0	18	0
12/5 vs. PIT	Injured Reserve 2 35 17.5 18 0	0	0	0.0	0	0
12/12 vs. CHI	Injured Reserve 3 51 17.0 24 0	0	0	0.0	0	0
12/19 at GB	Injured Reserve 1 22 22.0 22 0	0	0	0.0	0	0
12/26 vs. HOU	Injured Reserve 2 45 22.5 25 0	0	0	0.0	0	0
1/2 at OAK	Injured Reserve 3 57 19.0 24 0	0	0	0.0	0	0
Totals	21 386 18.4 26 0 11 210 19.1 25 0	15	335	22.3	45	0

Additional Kickoffs: Kyle Brady (1 ret. for 15 yards at IND), Marc Edwards (1 ret. for 8 yards at IND), LaBrandon Toefield (2 ret. for 24 yards vs. KC; 1 ret. for 19 yards vs. HOU), Greg Jones (2 ret. for 43 yards vs. PIT; 3 ret. for 47 yards at GB)

PUNT RETURNS (No. - FC - Yds. - Avg. - LG -TD)

	JERMAINE LEWIS DAVID ALLEN		TR	OY E	EDW/	ARDS	3
9/12 at BUF	4 0 34 8.5 12 0 Not on Roster	0	0	0	0.0	0	0
9/19 vs. DEN	5 0 7815.6 50 0 Not on Roster	0	0	0	0.0	0	0
9/26 at TEN	2 0 16 8.0 10 0 Not on Roster	0	0	0	0.0	0	0
10/3 vs. IND	2 1 2512.5 16 0 Not on Roster	0	0	0	0.0	0	0
10/10 at SD	1 3 1 1.0 1 0 Not on Roster	0	0	0	0.0	0	0
10/17 vs. KC	2 1 27 13.5 17 0 Not on Roster	0	0	0	0.0	0	0
10/24 at IND	Inactive (head) Not on Roster	1	0	12	12.0	12	0
10/31 at HOU	Inactive Not on Roster	2	1	14	7.0	14	0
11/14 vs. DET	4 0 35 8.8 13 0 Not on Roster	0	0	0	0.0	0	0
11/21 vs. TEN	1 2 0 0.0 0 0 Not on Roster	0	0	0	0.0	0	0
11/28 at MIN	2 0 11 5.5 8 0 Not on Roster	0	0	0	0.0	0	0
12/5 vs. PIT	Injured Reserve 2 0 3 1.5 3 0	0	0	0	0.0	0	0
12/12 vs. CHI	Injured Reserve 5 0 55 11.0 22 0	0	0	0	0.0	0	0
12/19 at GB	Injured Reserve 2 0 20 10.0 12 0	0	0	0	0.0	0	0
12/26 vs. HOU	Injured Reserve 2 1 21 10.5 17 0	0	0	0	0.0	0	0
1/2 at OAK	Injured Reserve 4 1 45 11.3 32 0	0	0	0	0.0	0	0
Totals	23 7 227 9.9 50 0 15 2 144 9.6 32 0	3	1	26	8.7	14	0

Additional Returns: Rashean Mathis (1 ret. for 8 yards vs. CHI)

INTERCEPTIONS



DEFENSIVE TACKLES From Coaches' Tape Review (Solo - Assist)

	#20	#21	#24	#27	#30	#35	#37	#51	#52	#54
9/12 at BUF	4-3	6-0	0-0	2-0	3-1	2-1	4-2	6-2	5-3	9-6
9/19 vs. DEN	4-6	2-0	0-0	4-2	7-1	3-2	3-2	6-2	5-4	8-3
9/26 vs.TEN	1-6	0-0	1-0	6-0	3-1	1-1	3-0	3-2	0-7	3-11
10/3 vs. IND	3-1	1-1	0-0	4-1	5-0	2-0	4-1	5-2	0-1	6-4
10/10 at SD	6-0	1-0	0-0	4-1	6-3	0-0	6-1	7-2	3-3	9-2
10/17 vs. KC	5-1	1-1	0-0	2-1	2-1	2-0	6-2	9-6	6-2	7-8
10/24 at IND	8-1	4-1	0-0	5-1	4-1	2-0	6-1	1-4	2-0	6-4
10/31 at HOU	7-4	6-0	0-0	2-4	2-1	0-0	6-2	4-3	1-1	8-7
11/14 vs. DET	5-3	0-0	2-0	3-0	1-1	0-0	3-0	6-5	INA	6-6
11/21 vs. TEN	5-3	0-0	0-0	3-1	7-1	0-0	3-1	4-2	0-3	4-2
11/28 at MIN	3-1	0-0	2-0	6-0	7-1	0-1	3-4	4-4	0-2	5-3
12/5 vs. PIT	4-7	1-0	1-1	1-0	8-2	2-0	4-3	4-5	2-0	5-4
12/12 vs. CHI	3-1	0-0	2-0	3-1	0-2	1-1	2-1	7-1	7-2	5-3
12/19 at GB	7-3	INA	2-0	5-1	5-0	0-2	5-1	3-5	4-1	5-3
12/26 vs. HOU	5-3	INA	4-1	1-1	2-3	5-0	4-0	7-1	2-1	12-6
1/2 at OAK	8-4	INA	0-0	3-3	3-2	3-4	1-0	6-3	6-5	4-4
Totals	78-47	22-3	14-2	54-17	65-21	23-12	63-21	82-49	43-35	102-76

	#55	#56	#57	#78	#90	#92	#93	#94	#95	#98	#99
9/12 at BUF	INA	#30	0-0		#30	2-0	0-0	5-2	4-0	6-0	2-2
9/19 vs. DEN	1-1		INA			2-1	1-0	0-2	1-2	2-1	7-2
9/26 at TEN	2-0		0-0			2-3	1-1	INA	IR	4-3	6-2
10/3 vs. IND	0-0		2-0			0-2	2-1	0-1	IR	3-0	2-0
10/10 at SD	1-1		0-0			3-0	2-0	INA	IR	2-1	3-0
10/17 vs. KC	5-0		0-0	INA	1-0	3-2	0-0	IR	IR	6-0	8-0
10/24 at IND	2-0		0-0	0-0	0-0	0-1	0-0	IR	IR	4-2	2-2
10/31 at HOU	1-1	5-3	1-1	INA	4-5	2-2	1-0	IR	IR	6-0	3-2
11/14 vs. DET	2-1	1-0	1-1	INA	0-0	1-0	2-1	IR	IR	5-2	3-2
11/21 vs. TEN	7-3	2-0	3-4	INA	0-0	4-1	2-0	IR	IR	3-2	4-1
11/28 at MIN	1-3	3-0	1-1	INA	0-0	1-0	3-0	IR	IR	9-0	3-0
12/5 vs. PIT	0-1	2-0	2-1	1-3	3-1	IR	0-1	IR	IR	2-0	2-2
12/12 vs. CHI	0-0	2-0	2-0	0-0	0-0	IR	0-0	IR	IR	9-1	1-0
12/19 at GB	0-1	0-0	1-2	0-1	0-0	IR	3-0	IR	IR	8-2	4-0
12/26 vs. HOU	3-0	1-0	0-0	1-1	1-1	IR	2-2	IR	IR	7-4	6-2
1/2 at OAK	2-0	0-0	0-0	0-1	INA	IR	2-0	IR	IR	2-2	7-0
Totals	27-12	16-3	13-10	2-6	9-7	20-12	21-6	5-5	5-2	78-20	63-17

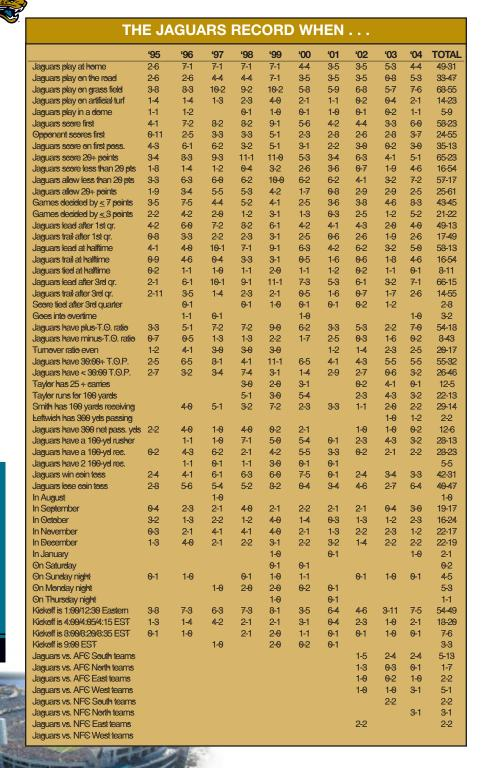
Additional Tackles: Willie Blade (3 tackles vs. DEN; 1 tackle and 1 assist at SD), Brandon Green (1 tackle at TEN; 1 tackle at SD)

QUARTERBACK SACKS

		QUANTENDACK SACKS		HATERCEF HONS
9/12 at BUF	1-6	L. Barnes (1-6)	0-0	
9/19 vs. DEN	0-0		0-0	
9/26 at TEN	3-13	M. Peterson (1-9), M. Stroud (1-3), R. Meier (0.5-0.5),	1-21	R. Mathis (1-21)
		J. Henderson (0.5-0.5)		
10/3 vs. IND	0-0		1-0	D. Smith (1-0)
10/10 at SD	1-1	B. McCray (1-1)	0-0	
10/17 vs. KC	6-42	A. Ayodele (2-16), M. Stroud (2-15), G. Favors (1-4),	1-0	D. Cooper (1-0)
		M. Peterson (1-7)		
10/24 at IND	1-9	G. Favors (1-9)	0-0	
10/31 at HOU	0-0		0-0	
11/14 vs. DET	2-12	M. Peterson (1-5), J. Henderson (1-7)	1-21	R. Mathis (1-21)
11/21 vs. TEN	3-17	M. Stroud (1-6), G. Favors (2-11)	2-7	D. Darius (1-7),
				D. Washington (1-0)
11/28 at MIN	4-17	J. Henderson (2-5), J. Gildon (1-8), B. McCray (1-4)	1-16	D. Darius (1-16)
12/5 vs. PIT	3-25	J. Gildon (1-7), D. Grant (1-9), D. Ransom (0.5-4.5),	0-0	
		E. Patterson (0.5-4.5)		
12/12 vs. CHI	5-33	J. Henderson (1-8), J. Gildon (1-14), M. Peterson (1-3),	1-20	D. Darius 1-20
		D. Smith (1-4), G. Favors (0.5-3), E. Patterson (0.5-3)		
12/19 at GB	2-17	B. McCray (1-9), D. Smith (1-8)	3-0	R. Mathis (2-0), D. Grant (1-0)
12/26 vs. HOU	4-17	J. Henderson (1-6), M. Peterson (1-7),	2-4	D. Grant (1-4),
		G. Favors (1-0), M. Stroud (0.5-2), B. McCray (0.5-2)		D. Washington (1-0)
1/2 at OAK	2-8	D. Cooper (1-2), Team (1-6)	3-37	D. Darius (2-37), R. Mathis (1-0)
Totals	37-217		16-12	6
				THE RESERVE AND ADDRESS OF THE PARTY OF THE




264





JACKSONVILLE JAGUARS HISTORY



HISTORICAL HIGHLIGHTS

1989

Aug. 17 — Touchdown Jacksonville!; a partnership to lead the community effort to win an NFL franchise is formed. The group; led by Tom Petway; includes Jeb Bush; Hamilton Jordan and Arthur "Chick? Sherrer.

Jacksonville Jaguars if an expansion team is awarded.

Dec. 10 — Touchdown Jacksonville!; Łtd. and City officials make the group's first presentation to commissioner Tagliabue and other NFL officials in New York.

1990

April 4 — National Football League commissioner Paul Tagliabue announces that the League will expand by two teams no later than the 1993 season.

July 26 — The NFL Realignment and Expansion Committee recommends that the League expand by two teams for the 1993 season.

1991

Feb. 12 — In a unanimous vote; the Jacksonville City Council votes to commit \$60 million to renovate the Gater Bowl; contingent upon the City being awarded an expansion football team.

May 15 — The NFL Realignment and Expansion Committee recommends the League expand by two teams for the 1994 season; contrary to the July 26; 1990 vote.

May 22 — At the ownerst meeting in Minneapotis; a plan is approved that will add two expansion teams to the League for the 1994 season.

May 30 — Florida Governor Lawton Chiles signs into law the Professional Sports Facilities Program; a state statute that provides state funding of up to \$2 million for 30 years for funding new sports facilities that operate in the state of Florida.

June 25 — The lease that includes the recently approved \$60 million package to renovate the Gator Bowl is approved by City Council.

July 17 — The NFL announces it will accept applications for expansion teams.

Sept. 16 — The City of Jacksonville files an expansion application with the League; one of 11 cities to apply.

Oct. 1 — Touchdown Jacksonvillel; Ltd. submits its ownership application to the League. The nine-member partnership includes local businessman and Touchdown Jacksonvillel; Ltd. general partner Tom Petway. J. Wayne Weaver is one of the eight limited partners; along with Jeb Bush; Lawrence DuBow; Earl Hadlow; Preston Haskell; Sandy McArthur; Charles Towers and Ron Weaver.

Oct. 24 — David Seldin is named president and chief operating officer of Fouchdown Jacksonvillel; Ltd.

Dec. 6 — Touchdown Jacksonville!; Ltd. announces that the team name will be the

1992

March 17 — At the League's annual winter meeting in Phoenix; the list of expansion candidate cities is cut from 11 to seven. Jacksonville is one of the seven; Nashville; San Antonio; Raleigh-Durham; and Honolulu are eliminated.

May 19 — The five finalists in the expansion race are named: Jacksonville; Charlotte; Baltimore; Memphis; St. Louis. Sacramento and Oakland are eliminated.

Oct. 20 — Citing complications surrounding the ongoing labor situation; the NFL votes to delay the expansion announcement to its 1993 fall meeting in Chicago and for expansion teams to begin play in 1995.

1993

Jan. 6 — A seven-year Collective Bargaining Agreement is reached between the League and its players. With the labor situation resolved; a new expansion timetable is expected in March.

March 18 — J. Wayne Weaver is introduced as managing general partner of Touchdown Jacksonville!; Ltd.

March 23 — The expansion race is officially resumed by the NFL.

April 12 — After a tour with Touchdown Jacksonville!; Ltd. representatives; NFL officials indicate that additional renovations beyond those already planned would be necessary to renovate the Gater Bowl to NFL standards.

June 25 — Negotiations for a new lease between Jacksonville Mayor Ed Austin and Touchdown Jacksonville!; Ltd. break down.

July 1 — Mayer Austin and Touchdown Jacksonvillel; Ltd. resume negotiations and agree on a plan that caps stadium renovation costs at \$112 million and protects the city from cost overruns. Mayer Austin sends the lease to City Council for appreval.

July 21 — The Jacksonville City Council fails to approve the newly-negotiated \$112 million stadium proposal. As a result; Weaver announces that Touchdown Jacksonville!; Ltd. is ending its bid for an NFL expansion franchise.

July 22 — Touchdown Jacksonvillel; Ltd. closes offices and club seat and executive suite deposits are returned.

Aug. 20 — The Florida Times-Union reports that negotiations between Touchdown Jacksonville!; Ltd. and the City have resumed:

encouraged by the NFL and at the request of Times-Union publisher Carl Cannon and Chamber of Commerce chairman Adam

Herbert.

Aug. 21— Mayer Austin and Touchdown Jacksonville! reach an agreement on a new stadium lease capping stadium renovation costs at \$121 million; \$53 million to come from city funds and \$68 million from team and team related sources. As project manager; Touchdown Jacksonville! assumes responsibility for any cost overruns.

Aug. 22 — Facing the challenge of selling 9;900 club seats; a committee of civic and business leaders is formed called NFL Now!; headed by Carl Cannon and Adam Herbert.

Aug. 23 — The City Council votes 14-4 to approve the new lease.

Aug. 24 — With the new public/private partnership; Weaver and Mayor Austin meet with Commissioner Tagtiabue; who wetcomes Jacksonville back into the expansion race.

Aug. 25 — NFL Now! begins a 10-day drive to self the required club seats.

Aug. 26 — Former Kansas City Chiefs defensive back Deron Cherry joins Touchdown Jacksonville! as the ninth member of the ownership group.

Sept. 3 — Carl Cannon of NFL Now! announces that 9,737 club seats have been sold; a number that rises to 10,112 once all the applications are processed.

Sept. 21 — Weaver and other Touchdown Jacksonville! officials make their presentation to the NFL finance and expansion committees.

Oct. 26 — In Chicago; NFL owners select the Carolina Panthers for an expansion team but delay the announcement of the second expansion city.

Nov. 30 (4:12 p.m. ET) — In Chicago, Jacksonville is awarded the 30th franchise in the National Football League.

Dec. 1 — A victory celebration in the Gator Bowh; as 25;000 Jaguars fans battle cold and rain to welcome Wayne Weaver; Jaguars officials; eity officials and community leaders upon their return from Chicago.

1994

Jan. 3 — Demolition of the Gator Bowl begins.

Jan. 6 — The Jaguars announce a season ticket sellout for their first three seasons. Over 56;000 season tickets are sold through Dec. 31; just one month after the awarding of the team

Feb. 21 — Tom Coughlin is hired as Jaguars head coach. The former Boston College head coach and assistant with the New York Giants brings six of his assistants with him.

Aug. 24 — The Jaguars announce they will hold their first training camp in 1995 at the University of Wisconsin-Stevens Point.

Sept. 14 — The Jacksonville Jaguars Foundation; Inc. is established; under the direction of Delores Barr Weaver and Dr. Gregory S.

Gross.

Sept. 28 — The NFL announces specific plans to stock the expansion teams.

Nov. 1 — The Jaguars hold their first official workout at Bishop Kenny High School. Thirteen offensive linemen work out in front of 1,500 fans.

Nov. 2 — The NFL announces its plans for division alignment; putting the Jaguars in the AFC Central Division along with the Cincinnati Bengals; Cleveland Browns; Houston Oilers and Pittsburgh Steelers. The Carolina Panthers will join the NFC West Division.

Dec. 15 — The Jaguars sign the first 10 players in team history: WR Shannon Baker, ŁB Hillary Butler, DE Ferric Collons, OL Greg Huntington, RB Randy Jordan, DE Ernic Logan, OT Rickie Shaw, DE Jason Simmons, DE Ricky Sutton, DE Chris Williams.

1995

Jan. 12 — Dick Jauron is hired as defensive coordinator. Jauron had spent nine years with the Green Bay Packers as an assistant coach in charge of defensive backs.

Jan. 14 — Kevin Gilbride is introduced as the Jaguars' offensive coordinator. He had previously been the assistant head coach/offensive coordinator of the Houston Oilers.

Jan. 20 — The Jaguars unveil their new logo and team uniform.

Jan. 21 — Larry Pasquale is hired as the team's special teams coordinator.

Feb. 14 — The Jaguars draft 31 players in the expansion draft. The first player selected is Arizona quarterback Steve Beuerlein. During the draft; the Jaguars acquire such veteran players as Desmond Howard; Keith Goganious; Darren Carrington; Reggie Cobb; Eugene Chung; Derek Brown and Willie Jackson.

Feb. 28 — The Jaguars sign their first unrestricted free agents: guard Shawn Bouwens and defensive tinemen Joel Smeenge and Don Davey. Within 15 days; six mere unrestricted free agents are signed: cornerback Vinnie Clark; punter Bryan Barker; cornerback Mickey Washington; defensive tackle Kelvin Pritchett; defensive end Jeff Lageman and center Dave Widel.

March 23 — The Jacksonville Jaguars Foundation awards its first grants to eight local organizations totaling \$139;850.

April 21 — The first trade in Jaguars history: Jacksonville acquires quarterback Mark Brunell from the Green Bay Packers in exchange for draft picks in the third and fifth rounds of the 1995 draft.

April 22 — Southern California offensive tackle Tony Boselli becomes the Jaguars' first-ever selection in the college draft; the second overall pick. Later in the first round; running back James Stewart is chosen 19th overall after the Jaguars trade up in the round. The Jaguars select a total of 10 players during the two-day draft.

April 28-30 - The first minicamp is held on



the practice fields adjacent to the new stadi-

June 1 — The Jaguars sign their entire first class of draft choices at the same time; an event unprecedented in NFL history.

June 2-8 — The second minicamp is held; with one practice session being conducted in front of 2,500 fans at Bishop Kenny High. June 10 — "The Roar of the Jaguars;" the team's cheerleader squad; is introduced at The Landing in downtown Jacksonville. The squad includes 36 cheerleaders.

July 8 — The Jaguarst first-ever training camp opens at the University of Wisconsin-Stevens Point.

July 29 — The Jaguars play their first preseason contest in the Pro Football Hall of Fame game in Canton; Ohio; but lose to the Carolina Panthers 20-14 when a last-minute drive ends at the Panthers two-yard line.

Aug. 18 — Jacksonville Municipal Stadium opens; as the Jaguars host their first home preseason game. However, they lose to the St. Louis Rams; 27-10.

Sept. 3 — The Jaguars play their inaugural game in front of 72;363 fans but lose to the Houston Oilers; 10-3.

Oct. 1 — The Jaguars get their first win; 17-16; at Houston in the fifth week of the regutar season — the third-fastest first victory in NFL expansion history and the fastest to earn a win on the road.

Oct. 8 — The Jaguars defeat AFC Central rival Pittsburgh Steelers 20-16 for their first home victory; the only time in NFL history an expansion team has ever defeated a team that would go on to play in the Super Bowl in the same season.

Dec. 3 — Jaguars wide receiver Jimmy Smith scores a team-record three touchdowns three different ways at Denver — on a blocked punt; off a lateral on a kickoff return and on a pass reception — an extreme rarity in NFL history.

Dec. 24 — The Jaguars break the previous record for victories by an expansion team with a last-second; 24-21 win over Severand in the Brownst final game before a three-year absence.

1996

Feb. 18 — Pittsburgh Steelers offensive tackle Leon Searcy becomes the first unrestricted free agent to sign with the Jaguars in 1996

March 1 — Free agent Eddie Robinson signs from Houston; bolstering a young line-backer corps.

March 2 — Keenan McCardell, Cleveland's leading wide receiver in 1995; signs a free agent contract with the Jaguars.

April 20 — Illinois outside linebacker Kevin Hardy is selected with the Jaguars' first pick in the 1996 college draft; the second overall player chosen. By the early third round; the

Jaguars also draft defensive end Tony Brackens; center Michael Cheever and defensive back Aaron Beasley.

July 19 — The Jaguars open their second training earner their first at Ferrell Fields at Jacksonville Municipal Stadium. The practice fields were named in memory of Roger Ernest Ferrell Sr. in a morning dedication.

Sept. 1 — The Jaguars open their second season with a 24-9 victory over the defending AFG-champion Pittsburgh Steelers. It marks the first game the Jacksonville defense does not allow a touchdown.

Sept. 22 — Mark Brune# throws for a teamrecord 432 yards and three touchdowns; but the Jaguars lose their first-ever overtime game; 28-25; at New England.

Sept. 29 — In the first regular-season game between the two 1995 expansion teams; Jacksonville beats Carolina; 24-14; as James Stewart runs for two TDs and the Jaguars rush for a team-record 179 yards.

Oct. 20 — Keenan McCardell catches 16 passes — tied for the third-highest total in pre football history — for a team-record 232 yards. However; despite breaking or tying 28 team records for single-game performances; the Jaguars lose at St. Louis; 17-14. Nov. 24 — The Jaguars win at Baltimore; 30-27 for their first overtime victory on a 34-yard field goal by Mike Hollis.

Dec. 12 — Keenan McCardell becomes the first Jaguar voted to the Pro Bowl. Mark Brunell and Tony Boselli are later added as replacements; and Brunell goes on to win MVP honors in the Feb. 2 game in Honolulu. Dec. 22 — The Jaguars clinch their first playoff berth in franchise history with a 19-17 victory over the Atlanta Falcons; as Morten Andersen's 30-yard field goal attempt goes wide left.

Dec. 28 — The first second-year expansion franchise in NFL history to play a postseason game; the Jaguars become the first team to defeat the Buffalo Bills in a playoff game in Rich Stadium. Natrone Means leads the way in the 36-27 victory by running for 175 yards.

1997

Jan. 4 — The Jaguars post the biggest upset in the NFL since Jee Namath led the Jets to victory in Super Bowl III; as they stun the football world and the Denver Broneos with a 30-27 victory. After flying back to Jacksonville; the team finds 40;000 fans waiting for them at 1:30 a.m. in Jacksonville Municipal Stadium. Jan. 12 — The Jaguars¹ Cinderella season ends short of the Super Bowl; as Jacksonville is defeated by the New England Patriots 20-6 in the AFC Championship game. Jaguars turnovers led to 17 of the Patriots¹ 20 points in a game played in a wind chill of zero degrees.

Jan. 23 — David Seldin resigns as Jaguars president but remains a partner.

Feb. 5 — Chris Palmer is named offensive



coordinator, replacing Kevin Gilbride who had become head coach of the San Diego Chargers. March 5 — The Jaguars sign their only 1997 unrestricted free agent; Pittsburgh cornerback Deon Figures.

April 18 — ALLTEL Stadium becomes the new name for Jacksonville Municipal Stadium in a spensorship agreement with the information technology and communications provider. April 19 — Jacksonville selects defensive tackle Renaldo Wynn of Notre Dame with the 21st pick of the first round of the NFL draft. In all; the Jaguars draft seven players.

Aug. 9 — QB Mark Brunell suffers a knee injury in a preseason game against the New York Giants and misses the next four games; including the first two of the regular season.

Aug. 31 — In his first NFL start; Rob Johnson leads the Jaguars to a 28-27 victory at Baltimore in the season opener. Johnson displayed incredible courage in returning twice from a severe ankle sprain; setting a team record with 20 completions in 24 attempts (83.3 percent); 2 TD passes and a 25-yard TD run.

Sept. 7 — The Jaguars win their home opener; 40-13; over the New York Giants as Steve Matthews makes his first NFL start for an injured Rob Johnson. The Jaguars started 2-9 for the first time in team history and set a franchise record with 40 points. It marked the first time in 30 years that a team won twice with two different quarterbacks making their first start in consecutive games.

Sept. 22 — Mark Brunell returns and leads the Jaguars to a 36-21 victory over the Pittsburgh Steelers in the Jaguars' first appearance on "Monday Night Footbalk." Brunell threw for 396 yards; but the victory wasn't clinched until the final play; when Clyde Simmons blocked a 46-yard game-winning field goal attempt and Chris Hudson returned the ball 58 yards for a touchdown as time expired.

Oct. 12 — James Stewart rushes for five touchdowns in the Jaguars! 38-21 victory over the visiting Philadelphia Eagles. It marks only the fourth time in NFL history and the first time since 1963 that a player scored five TDs rushing in a game; and Stewart became one of only 12 NFL players with five or more touchdowns in one game.

Dec. 11 — Five Jaguars are named to the AFC squad for the Pro Bowl: Tony Boselli; Bryan Barker and Mike Hollis as starters; and Mark Brunell and Jimmy Smith as backups.

Dec. 14 — The Jaguars elineh a playoff berth for the second straight year after defeating the Bills; 29-14; in Buffalo one week before the end of the regular season. Keenan McGardell and Jimmy Smith both go over the 1;900-yard mark; becoming the eighth tandem in NFL history to have back-to-back 1;900-yard receiving seasons.

Dec. 21 — The Jaguars win their team-record 11th game of the season by defeating the Oakland Raiders. The victory gave the team a 4-4 mark on the road for the first time ever, and matched division-winner Pittsburgh's 11-

5 record. It takes five tie-breaker steps to determine the Steelers win the division.

Dec. 27 — The Jaguars' third season comes to an end in Denver; with the eventual Super Bowl-champion Broncos winning the Wild-Card playoff; 42-17.

1998

Feb. 13 — Quarterback Rob Johnson is traded to the Buffalo Bills for the ninth pick in the first round and a fourth-round choice in the 1998 NFL draft.

Feb. 16 — The Jaguars sign Buffalo Bills linebacker Bryce Paup; an unrestricted free agent.

April 18-19 — The Jaguars draft 11 players; their most ever; in the NFL draft. Two players are selected in the first round: running back Fred Taylor from the University of Florida with the ninth pick and safety Denovin Darius from Syracuse with the 25th choice.

May 12 — Rick Reiprish; who had been responsible for the Jaguars! first four successful drafts; is promoted to director of player personnel. Fran Foley is named director of pro scouting; and Rick Mueller is named director of college scouting.

Sept. 20 — Running back James Stewart is injured on the Jaguars' second play of the game and lost for the season. But first-round draft choice Fred Taylor takes over and runs 52 yards for a touchdown on his first earry. The Jaguars defeat the Bathimore Ravens; 24-10; for their third win of the season.

Oct. 12 — The Jaguars post a franchise-best 5-9 start; beating the visiting Miami Dotphins 28-21 on "Monday Night Football" when Mark Brunell and Keenan McCardell hook up for two touchdown passes in the fourth quarter. Fred Taylor ran for a 77-yard TD on the game's first play from scrimmage.

Nov. 1 — The Jaguars explode for a team-record number of points in a 45-19 victory at Baltimore. Jacksonville scored six TDs in the first half — the seventh-most ever in a half in NFŁ history — jumping out to a 42-7 lead. Taylor's 78-yard TD reception becomes the longest play from scrimmage in team history. Dec. 13 — Mike Hollis becomes the most accurate field goal kicker in NFŁ history by making two attempts; giving him an 81.45 percentage in four seasons (101 of 124); dethroning Philadelphia's Chris Boniol.

Dec. 20 — The Jaguars clinch their first-ever AF6 Central Division championship prior to kickoff of a Sunday night game at Minnesota; dethroning the Pittsburgh Steelers after a four-year run.

Dec. 28 — With a 21-3 victory over the Steelers on "Monday Night Footbalk," the Jaguars win their 11th game for the second straight year and becomes the NFL's first expansion team to qualify for the playoffs three times in its first four seasons. Fred Taylor finishes the year with 17 touchdowns; tied for the third-most ever by a rockie in NFL history.

1999

Jan. 3 — In their first-ever home playoff game; the Jaguars defeat the New England Patriots; 25-19. Mark Brunell returns after missing three games with an ankle injury to throw a TD pass and Mike Hollis kicks four field goals; as Jacksonville claims its first postseason win in two years.

Jan. 10 — The Jaguars fourth season ends with a 34-24 loss to the New York Jets in the divisional playoffs.

Jan. 13 — Head coach Tom Coughlin is rewarded with a contract extension through the 2003 season.

Jan. 26 — Dom Capers; the former head coach of the Carolina Panthers; is named defensive coordinator; replacing Dick Jauren; who became head coach of the Chicago Bears.

Feb. 12 — On the first day of free agency; the Jaguars sign two unrestricted free agents: DT Gary Walker of the Tennessee Titans and S Carnell Lake of the Pittsburgh Steelers.

Feb. 16 — The Jaguars sign TE Kyle Brady; a transition free agent from the New York Jets; to an offer sheet. The next day; the Jets decline to match the offer; making Brady a Jaguar.

April 24-25 — The Jaguars draft eight players in the NFL draft, including Fernando Bryant, a cornerback selected in the first round from Alabama.

Sept. 12 — The Jaguars open their fifth season with a 41-3 victory over the San Francisco 49ers at ALLTEL Stadium.

Nov. 7— Jacksonville makes a team-record nine sacks and forces four turnovers in a 30-7 win at Atlanta.

Nov. 28 — The Jaguars score 23 points (three touchdowns; two two-point conversions) in the fourth quarter at Baltimore and leave with a 30-23 victory.

Dec. 11 — The Jaguars win their 11th consecutive game; setting a team record; as they defeat the Cleveland Browns; 24-14.

2000

Jan. 2 — The Jaguars conclude the regular season with a 14-2 mark — the best record in the NFL — and head into the playoffs as the No. 1 seed in the AFC. Jimmy Smith eatches 14 passes to finish the year with 116 receptions; the most in the league and the sixth-highest total in NFL history. The defense allows only 217 points; the 12th-fewest allowed since the 16-game schedule began in 1978.

Jan. 15 — The Jaguars trounce the Miami Delphins 62-7 in the Divisional Playoffs in what would be the last game for Dan Marino and Jimmy Johnson. Jacksonville's 62 points and 55-point margin are the second

most ever in NFL postseason history; and Fred Taylor's 90-yard run is the longest ever in an NFL playoff game.

Jan. 23 — Tennessee claims its third win of the season over the Jaguars in the AFC Championship game. Jacksonville led 14-10 at halftime before losing 33-14.

Feb. 10 — Tony Brackens is designated as a franchise player before the start of free agency.

Feb. 22 — Jacksonville signs middle line-backer Hardy Nickerson; an unrestricted free agent from the Tampa Bay Buccaneers.

April 15-16 — The Jaguars select wide receiver R. Jay Soward from Southern California in the first round of the draft. Altogether; 11 players are drafted by Jacksonville.

Sept. 10 — Jimmy Smith catches 15 passes for 291 yards — the fifth-highest receiving total in NFŁ history in a game against the Baltimore Ravens; who would go on to win the Super Bowl and set an NFŁ record for fewest points allowed in a 16-game season. Sept. 17 — The Jaguars win their home opener 13-9 over Cincinnati; the first shutout in team history.

team history.

Oct. 29 — The Jaguars defeat the Dallas
Cowboys 23-17 in overtime on a 37-yard TD
pass from Mark Brunell to Alvis Whitted to
snap a five-game losing streak.

Nov. 1 — At their annual fall meeting in Atlanta; NFL owners award Super Bowl XXXIX to the city of Jacksonville. The game will be played at ALLTEL Stadium on February 6; 2005.

Nov. 19 — Fred Taylor rushes for 234 yards; setting a Jaguars record and at the time what was the 12th-most rushing yards in a game in NFL history (and the most ever at Three Rivers Stadium); as the Jaguars beat the Steelers 34-24. Taylor scored four touchdowns in the game.

Nov. 26 — Jacksonville defeats Tennessee 16-13 on a last-second 38-yard field goal by Mike Hollis; ending a five-game losing streak to the Titans.

Dec. 3 — The Jaguars shut out the Browns 48-9 in the most dominating game in team history. Gleveland has only two first downs and 53 yards on offense. For the Jaguars; Fred Taylor runs for 181 yards and three TDs to pass the 1;000-yard rushing mark; Jimmy Smith surpasses 1;000 yards receiving for the fifth straight season and Mark Brunel reaches the 3;000-yard mark passing

Dec. 17 — Fred Taylor rushes for more than 199 yards in his ninth consecutive game; tying Watter Payton for the third-tongest streak in NFL history. However, the Jaguars tose on the read to the Bengats 17-14 after allowing 19 points in the final 1:15 of the game.

Dec. 23 — The Jaguars lose their season finate 28-25 to the Giants; finishing 7-9 and marking their first losing season since 1995.

2001

Jan. 12 — Bob Petrine; who had been the team's quarterbacks coach the previous two seasons; is promoted to offensive coordinator.

Feb. 6 — Gary Moeller is named defensive coordinator; replacing Dom Capers; who became head coach of the Houston Texans.

March 30 — The Jaguars sign quarterback Mark Brunell to a new four-year contract.

April 20-21 — The Jaguars select defensive tackle Marcus Stroud from Georgia in the first round of the draft. A total of 10 players are drafted by Jacksonville.

May 22 — NFL owners approve a realignment plan which will place the Jaguars into a new AFC South Division — along with the expansion Houston Texans; Indianapolis Colts and Tennessee Titans — beginning with the 2002 season.

Sept. 9 — The Jaguars win their sixth straight season opener; 21-3 over the Pittsburgh Steelers at AŁŁTEŁ Stadium. It is the second-tongest active streak in the NFŁ.

Sept. 16 — The NFL postpones all games for the weekend due to the terrorist attacks in New York and Washington D.C.

Dec. 9 — The Jaguars win at Cincinnati; only their second victory in 11 games. Jimmy Smith surpasses 1;900 yards receiving for the sixth straight season; only the fifth player in NFL history to do so.

Dec. 16 — The Jaguars play their final AFC Central Division game; defeating the Cleveland Browns 15-10 in a game marred by bottle throwing in the final minutes. The Jaguars intradivision record in the AFC Central closes out at 39-23.

Dec. 23 — The Jaguars defeat the Minnesota Vikings in the Metrodome; completing a sweep of three road victories in three consecutive weeks; a first in the NFL since 1997. Jimmy Smith gets his 190th reception of the season; making him one of only six players in NFL history to do so twice.

2002

Jan. 6 — The Jaguars complete their seventh season with a 6-10 record; losing six games in the final five minutes and 13 seconds.

Feb. 18 — OT Tony Boselli and DTs Gary Walker and Seth Payne are selected in the expansion draft by the Houston Texans.

April 20-21 — The Jaguars select nine players in the draft; including John Henderson; a defensive tackle from Tennessee in the first round.

June 13 — The Jaguars sign their sixth unrestricted free agent of the offseason; their most since 1995; including WRs Patrick Johnson and Bobby Shaw and G Chris Nacole. The team also signed veteran free agents DE Marco Coleman and TE Pete Mitchell and acquired MLB Wall Rainer in a draft day trade.

Oct. 6 — The Jaguars defeat the Philadelphia Eagles to finish the first month of the season with a 3-1 record and are one of the surprise teams in the NFL.

Nov. 17 — WR Jimmy Smith joins the NFL's top 20 leading all-time receivers. He would finish the season in 19th place among career receivers with 664 catches.

Dec. 29 — The Jaguars lose their season finale 20-13 in Indianapolis and finish their eighth season with a 6-10 record; their third consecutive losing season.

Dec. 30 — Wayne Weaver asks Tom Coughlin to step down as head coach; following eight seasons in which he led the team to a 68-60 record and four playoff appearances.

2003

Jan. 17 — Jack Del Rio is hired as the second head coach in franchise history. More than 2;290 fans cheer as Del Rio is introduced at ALLTEL Stadium.

Jan. 21 — The team's new coordinators are announced: Bill Musgrave (offense); Mike Smith (defense) and Bill Bates (special teams).

Jan. 23 — James Harris is hired as the vice president of player personnel; joining the team from the Baltimore Ravens; where he was the pro personnel director.

March 13 — The Jaguars sign star linebacker Mike Peterson, an unrestricted free agent from the division-rival Indianapolis Colts.

March 15 — The Jaguars sign two more unrestricted free agents: Pro Bowl defensive end Hugh Douglas from the Philadelphia Eagles and fullback Marc Edwards from the New England Patriots.

April. 26-27 — The Jaguars select QB Byron Leftwich with the seventh overall choice in the NFL draft. In the first draft under the Del Rio-Harris regime; the Jaguars choose nine players. July 25 — The Jaguars open their ninth training camp and first under head coach Jack Del Rie.

Sept. 28 — QB Byron Leftwich makes his first NFL start at Houston for the Jaguars replacing an injured Mark Brunel.

Nov. 30 — The Jaguars defeat the World-Champion Tampa Bay Buccaneers 17-10 at ALLTEL on ESPN "Sunday Night Football." The game was on the Jaguars 10th anniversary of receiving a franchise.

Dec. 28 — The Jaguars conclude the season at Atlanta at 5-11 under Del Rio but finish with the NFL's second-ranked run defense.

2004

Feb. 9 — Del Rio hires Pete Rodriguez as the new special teams coordinator.

Mar. 2 — QB Mark Brune# is traded to Washington for a third-round pick in the 2004 draft.

March 10 — The Jaguars sign star safety Deon Grant; an unrestricted free agent from Carolina; who is one of eight UFAs to sign. Apr. 24 — The Jaguars select WR Reggie



Williams with the ninth choice in the NFL draft. In the second draft under the Del Rio-Harris regime; the Jaguars choose 10 players.

July 30 — The Jaguars open their 10th training camp and second under head coach Jack Del Rio. NFL Films will spend training camp with the Jaguars to film "Jaguars Summer: Inside Training Camp with the Jacksonville Jaguars to air on NFL Network.

Sept. 12 — The Jaguars begin the season with a last second 13-10 win over the Buffalo Bills on an Ernest Wilford TD.

Sept. 26 — The Jaguars defeat the Tennessee Titans for the first time ever in The Coliseum in Nashville, 15-12.

Oct. 24 — At Indianapolis; the Jaguars pull off the upset of the Colts; 27-24; for first win ever in the RCA Dome.

Nov. 14 — QB David Garrard starts for injured Byron Leftwich and leads the Jaquars to a 23-17 overtime win. The game was the first overtime game at home for the Jaguars. Dec. 19 — The Jaguars defeat the Green Bay Packers in Lambeau Field; 28-25; for the Packers¹ first ever loss with the temperature under 36 degrees under Brett Favre. The game temperature was 12 degrees.

2005

Jan. 2 — The Jaguars win; 13-6; in Oakland and finish the 2004 season 9-7 for their first winning season since 1999. They also finish 5-3 on the road.

Jan. 25 — Southern California's Carl Smith is hired as the Jaguars offensive coordinator. Feb. 17 — Dave Campo is hired as the Jaguars assistant head coach/secondary.

Mar. 2 — Jaguars sign unrestricted free agent defensive end Reggie Hayward from the Denver Broncos.

Apr. 6 — Jaguars sign unrestricted free agent defensive tackle Tony Williams from Cincinnati Bengals.

Apr. 14 — Jaguars re-sign defensive tackle Marcus Stroud to contract extension.

Apr. 23-24 — The Jaguars select wide receiver Matt Jones from Arkansas in the first round of the draft. All together; 8 players are drafted by Jacksonville.

JAGUARS FIRSTS

First players signed — December 15; 1994 WR Shannon Baker, LB Hillary Butler, DT Ferric Collons; G Greg Huntington; RB Randy Jordan, DE Ernie Logan, OT Rickie Shaw, DE Jason Simmons, DT Ricky Sutton: DE Chris Williams

First selection in expansion draft -February 15; 1995: QB Steve Beuerlein from Arizona

First trade — April 21: 1995 — QB Mark Brunell from Green Bay Packers for thirdand fifth-round draft choices in 1995

First selection in college draft — April 22: 1995 - OT Tony Boselli from Southern California

First draft choices signed — June 1; 1995 OT Tony Boselli; RB James Stewart; OT Brian DeMarco; LB Bryan Schwartz; S Chris Hudson; QB Rob Johnson; DT Mike Thompson, FB Ryan Christopherson, OT Marcus Price; WR Curtis Marsh (all 10 in first draft class)

First Pro Bowl selection — Dec. 12; 1996 - WR Keenan Mc€arde₩

PRESEASON

First game — July 29; 1995 vs. Carolina Panthers at Canton; Ohio; Hall of Fame -Carolina 20; Jaguars 14

First home game — Aug. 18; 1995 vs. St. Louis Rams — St. Louis 27; Jaguars 10 First victory — Aug. 4; 1995 at Miami Delphins — Jaguars 24; Miami 21 First victory at home — Aug. 25; 1995 vs. Denver Broncos — Jaguars 23; Denver 17 First touchdown — WR Desmond Howard; 66-yard punt return; July 29; 1995 vs. Carolina Panthers

REGULAR SEASON

First game - Sept. 3; 1995 vs. Houston-Houston 10: Jaguars 3

First victory — Oct. 1: 1995 at Houston— Jaguars 17; Houston 16

First victory at home — Oct. 8: 1995 vs. Pittsburgh— Jaguars 20: Pittsburgh 16

First shutout — Sept. 17; 2000 vs. Cincinnati — Jaguars 13: Bengals 0

First shutout, opponent — Dec. 17; 1995 at Detroit— Detroit 44; Jaguars 0

First lead — Sept. 10; 1995 at Cincinnati; 7-3 in first quarter

First coin toss — Sept. 3; 1995 vs. Houston Oilers (won by Oilers)

First national anthem performance -Boyz II Men; followed by Navy jet flyover (broadcast nationally during NBC's pre-

game show); Sept. 3; 1995 First broadcasters — NBC's Don Criqui and Beasley Reece

First halftime entertainment — Leanza (1993 Miss America and Cornett Jacksonville native); with two card stunts; Sept. 3; 1995

First Jaguars captains — © Dave Widely DE Jeff Lageman; CB Dave Thomas; Sept. 3: 1995 vs. Houston

First kickoff — PK Mike Hollis: 67 vards to 3-yard line; Sept. 3; 1995 vs. Houston First tackle on kickoff — LB Santo Stephens tackled Houston's Mel Gray after

19-yard return; Sept. 3: 1995

First tackle on play from scrimmage — ©B Mickey Washington tackled Houston TE Frank Wycheck after 9-yard reception; Sept. 3: 1995

First play from scrimmage — QB Steve Beuerlein; incomplete pass to WR Ernest Givins: Sept. 3: 1995 vs. Houston

First tackle on play from scrimmage, opponent - Houston DE Henry Ford of James Stewart after 5-yard gain; Sept. 3; 1995

First kickoff return — Jimmy Smith; 12 yards; Sept. 3; 1995 vs. Houston

First kickoff return, opponent — Houston's Mel Gray; 19 yards; Sept. 3; 1995

First kickoff returned for a touchdown -Jimmy Smith; 89 yards; Dec. 3; 1995 at Denver (after lateral from Desmond Howard) First kickoff returned for a touchdown, opponent — Indianapolis Aaron Bailey; 95 yards; Dec. 10; 1995 (on opening kickoff)

First punt — Bryan Barker, 35 yards (fair eatch by Houston's Mel Gray); Sept. 3; 1995 vs. Houston

First punt, opponent — Houston's Rich Camarillo; 35 yards (downed); Sept. 3; 1995 First punt return — Desmond Howard; 4 yards; Sept. 3; 1995 vs. Houston

First punt return, opponent — Houston's Mel Gray; 7 yards; Sept. 3; 1995

First punt returned for a touchdown — Reggie Barlow; 85 yards; Sept. 13; 1998 vs. Kansas City

First punt returned for a touchdown, opponent - Peter Warrick; 82 yards; Dec. 17: 2000 at Cincinnati

First penalty — G Shawn Bouwens: false start; Sept. 3; 1995 vs. Houston

First penalty, opponent — Houston G Bruce Mathews: false start: Sept. 3: 1995

First field goal attempt — Mike Hollis; 36 yards (wide left); Sept. 3; 1995 vs. Houston First field goal attempt, opponent Houston's Al Del Greco; 19 yards (good); Sept. 3; 1995

First field goal — Mike Hollis; 26 yards; Sept. 3; 1995 vs. Houston

First field goal, opponent — Houston's Al Del Greco: 19 vards: Sept. 3: 1995

First field goal blocked — Clyde Simmons of Cincinnati PK Doug Pelfrey's 42-yard attempt; Dec. 1; 1996

First field goal blocked by opponent Cincinnati's John Copeland of Mike Hollis 47yard attempt; Nov. 26; 1995

First turnover — RB Reggie Cobb; fumble; Sept. 3; 1995 vs. Houston

First fumble recovery — DT Corey Mayfield of Houston RB Rodney Thomas; Sept. 3;

First fumble returned for a touchdown — § Chris Hudson; 32 yards; November 2; 1997 at Tennessee

First interception — S Harry Colon off N.Y. Jets QB Boomer Esiason (returned 5 yards); Sept. 17; 1995

First interception, opponent — Houston CB Darryl Lewis off Mark Brunel (returned 10 yards); Sept. 3; 1995

First interception returned for a touch- — CB Mickey Washington off Cleveland QB Vinny Testaverde (returned 48 yards); Oct. 22; 1995

First interception returned for a touchdown, opponent - Oakland DT Jerry Ball (returned 66 yards) off Mark Brunell, Sept. 15; 1996

First scoring play — Mike Hollis; 26-yard field goal; Sept. 3; 1995 vs. Houston

First scoring play, opponent — Houston WR Haywood Jeffires; 4-yard pass from Chris Chandler, Sept. 3, 1995

First scoring drive — 11 plays; 66 yards; 4:32; 26-yard field goal by Mike Hollis; Sept. 3; 1995 vs. Houston (4th quarter)

First scoring drive, opponent — Houston; 13 plays; 78 yards; 8:17; 4-yard TD eatch by Haywood Jeffires; Sept. 3; 1995 (1st quarter) First touchdown — RB Randy Jordan; 71yard pass from Steve Beuerlein; Sept. 10; 1995 at Cincinnati

First touchdown, opponent — Houston WR Haywood Jeffires; 4-yard pass from Chris Chandler, Sept. 3, 1995

First rushing touchdown — QB Mark Brunell, 8 yards, Sept. 10, 1995 at Cincinnati First rushing touchdown by a running back — RB Ryan Christopherson; 1 yard; Oct. 1; 1995 at Houston

First rushing touchdown, opponent -Cincinnati RB Harold Green: 10 yards: Sept. 10; 1995

First passing touchdown — QB Steve Beuerlein: 71 yards to RB Randy Jordan: Sept. 10; 1995 at Cincinnati

First passing touchdown, opponent -Houston QB Chris Chandler; 4 yards to WR Haywood Jeffires; Sept. 3; 1995

First defensive touchdown — ©B Mickey Washington; 48-yard interception return; Oct. 22; 1995 at Cleveland

First defensive touchdown, opponent -Oakland DT Jerry Balls 66-yard interception return; Sept.15; 1996 at Oakland

First blocked punt — Mike Dumas of Denver's Tom Rouen: Dec. 3: 1995

First blocked punt, opponent — Red Smart of Carolina off Chris Hanson; Sept. 7; 2003 First blocked punt for a touchdown -Jimmy Smith recovered in endzone foff Mike Dumas' block); Dec. 3; 1995 at Denver

First safety — Tennessee P Craig Hentrich forced out of the end zone by team; Sept. 26; 1999

First safety, opponent — Seattle DT Sam Adams sacked QB Mark Brune# in endzone; Nov. 12: 1995

First two-point conversion attempt — QB Steve Beuerlein pass to WR Jimmy Smith: (out of bounds); Nov. 19; 1995 at Tampa Bay First two-point conversion -QB Mark Brunell pass to WR Jimmy Smith; Dec. 24; 1995 vs. Cleveland



First two-point conversion, opponent — Carolina QB Kerry Collins run; Sept. 29; 1996

First QB sack — DE Jeff Lageman and DT Corey Mayfield of Cincinnati QB Jeff Blake (4-yard loss); Sept. 10; 1995

First QB sack, opponent — Houston DE Anthony Cook of QB Steve Beuerlein (2-yard loss); Sept. 3; 1995

First extra point — Mike Hollis; Sept. 10; 1995 at Cincinnati

First extra point, opponent — Al Del Greco; Houston; Sept. 3; 1995

First missed extra point — Mike Hollis (hit left upright); Oct. 22; 1995 at Cleveland

First missed extra point, opponent — New England PK Adam Vinatieri (blocked by Clyde Simmons); Sept. 22; 1996 at New England

First first down — WR Ernest Givins; 10yard pass from Steve Beuerlein; Sept. 3; 1995 vs. Houston (1st quarter)

First first down, opponent — Houston RB Gary Brown, 3-yard run, Sept. 3, 1995 (1st quarter)

First fourth-down conversion — WR Desmond Howard; 9-yard pass from Mark Brunell on 4th-and-2; Sept. 10; 1995 at Ginsinnati

First fourth-down conversion, opponent — Cincinnati RB Harold Green; 5-yard run on 4th-and-5; Sept. 10; 1995

First trick play — WR Desmond Howard; 8yard reverse; Sept. 10; 1995 at Cincinnati First trick play, opponent — Houston WR Travis Hannah; 5-yard reverse; Sept. 3; 1995

First rushing attempt — RB James Stewart; 5 yards (tackled by Houston DE Henry Ford); Sept. 3; 1995

First rushing attempt, opponent — Houston RB Gary Brown; 3 yards (tackled by James Williams; Kelvin Pritchett); Sept. 9, 1005

First passing attempt — QB Steve Beuerlein (incomplete to Ernest Givins); vs. Houston Sept. 3: 1995

First passing attempt, opponent — Houston QB Chris Chandler; 9 yards to TE Frank Wycheck (tackled by Mickey Washington); Sept. 3; 1995

First pass reception — WR Ernest Givins; 10 yards from Steve Beuerlein; Sept. 3; 1995

First pass reception, opponent —Houston TE Frank Wycheck; 9 yards from Chris Chandler; Sept. 3; 1995

First 100-yard rushing game — RB James Stewart; 112 yards; Oct. 20; 1996 at St. Louis (29 carries)

First 100-yard rushing game, opponent

— Houston RB Gary Brown; 101 yards;
Sept. 3; 1995 (29 carries)

First 200-yard rushing game — RB Fred Taylor; 234 yards; Nov. 19; 2000 at Pittsburgh (30 carries)

First 100-yard receiving game — TE Pete Mitchell, 161 yards, Nov. 19, 1995 at Tampa Bay (10 catches)

First 100-yard receiving game, opponent
— Cincinnati WR Carl Pickens; 102 yards;
Sept. 10; 1995 (5 catches)

First 200-yard receiving game — WR Keenan McCardell, 232 yards; Oct. 20; 1996 at St Louis (16 catches)

First 200-yard receiving game, opponent

— Washington WR Albert Connell; 211
yards; Oct. 22; 2000 (7 catches)

First 300-yard passing game — QB Mark Brunelly, Oct. 15; 1995 vs. Chicago (302 yards)

First 300-yard passing game, opponent

— Cleveland QB Vinny Testaverde; Dec. 24; 1995 (325 yards)

First 400-yard passing game — QB Mark Brunelly, Sept. 22; 1996 at New England (432 yards)

First 400-yard passing game, opponent — QB Peyton Manning; Sept. 25; 2000 at Indianapolis (440 yards)

First overtime victory — 30-27 at Bakimore, Nov. 24, 1996 (on 34-yard field goal by Mike Hollis)

First overtime loss— 28-25 at New England; Sept. 22; 1996 (on 27-yard field goal by Adam Vinatieri)

First player to lead the NFL in a statistical category — Bryan Barker; 38.6-yard net

punting average in 1995

First player to lead the NFL in scoring—

Mike Hollis: 134 points in 1997

First player to lead the NFL in receiving
— Jimmy Smith; 116 catches in 1999

POSTSEASON

First game — December 28; 1996 at Buffalo Bills — Jaguars 30; Buffalo 27

First home game — January 3; 1999 vs. New England Patriots — Jaguars 25; New England 10

First victory — December 28; 1996 at Buffalo Bills — Jaguars 30; Buffalo 27

First victory at home — January 3; 1999 vs. New England Patriots — Jaguars 25; New England 10

First loss — January 12; 1997 at New England Patriots (AFC Championship game) — Patriots 20; Jaguars 6

First touchdown — DE Glyde Simmons; 20-yard interception return; December 28; 1996 at Buffalo Bills

First rushing touchdown — RB Natrone Means; 30 yards; Dec. 28; 1996 at Buffalo First passing touchdown — QB Mark Brunell; 2 yards to WR Jimmy Smith; Dec. 28; 1996 at Buffalo Bills

First 100-yard rushing game — RB Natrone Means; 175 yards; Dec. 28; 1996 at Buffalo (31 carries)

First 100-yard receiving game — WR Jimmy Smith; 104 yards; Jan. 10; 1999 at New York Jets (five catches)

PRESEASON RESULTS

1995 (2-3)								
DATE	SITE	SCORE SCORE	W-L	ATTENDANCE				
July 29	Canton; Ohio	Carolina 20; Jacksonville 14	Ŀ	24;625				
Aug. 4 Aug. 10	Miami Detroit	Jacksonville 24; Miami 21 Detroit 19; Jacksonville 3	W	51;745 44:690				
Aug. 18	Jacksonville	St. Louis 27; Jacksonville 10	Ŀ	71 : 884				
Aug. 25	Jacksonvi#e	Jacksonville 23; Denver 17	W	66,023				
		1996 (2-2)						
DATE Aug. 2	SITE Jacksonville	SCORE N.Y. Giants 24: Jacksonville 17	W-L L	67:675				
Aug. 2 Aug. 9	St. Łouis	St. Louis 17; Jacksonville 19	F	55 , 626				
Aug. 18	Jacksonville	Jacksonville 38; San Francisco 10	W	67;858				
Aug. 23	Denver	Jacksonville 31; Denver 24	W	57,665				
DATE	CITE	1997 (4-0)	VA/ 1	ATTENDANCE				
DATE Aug. 3	SITE Jacksonville	SCORE Jacksonville 23; Carolina 9	W-L W	67;280				
Aug. 9	E. Rutherford; N.J.	Jacksonville 38, N.Y. Giants 16	W	48,762				
Aug. 18	San Francisco	Jacksonville 28; San Francisco 20	W	50;346				
Aug. 22	Jacksonville	Jacksonville 26; Atlanta 17	W	67;743				
DATE	SITE	1998 (2-2)	W-L	ATTENDANCE				
DATE Aug. 8	Charlotte: N.C.	SCORE Carolina 30: Jacksonville 27	VV-L	ATTENDANCE 62:925				
Aug. 14	Jacksonville .	Jacksonville 24; N.Y. Giants 10	W	61,159				
Aug. 22	Kansas City	Kansas City 22; Jacksonville 21	F M	71;079				
Aug. 27	Jacksonville	Jacksonville 42; Dallas 20	V°V	71;526				
DATE	SITE	1999 (3-1) SCORE	W-L	ATTENDANCE				
Aug. 13	Jacksonville	Jacksonville 35; Carolina 10	W	ATTENDANCE 59:120				
Aug. 21	E. Rutherford; N.J.	N.Y. Giants 27; Jacksonville 20	Ŀ	43,699				
Aug. 26 Sept. 2	Jacksonville Irving; Texas	Jacksonville 31; Kansas City 6 Jacksonville 27; Dallas 6	W W	56 , 932 58,872				
З ерг. 2	iiviiig; rexas	2000 (3-1)	٧٠٧	36,672				
DATE	SITE	SCORE	W-L	ATTENDANCE				
Aug. 4	Charlotte: N.C.	Jacksonville 34; Carolina 14	W	72:949				
Aug. 11	Jacksonville	Jacksonville 16; N.Y. Giants 13	W	62,370				
Aug. 19 Aug. 24	Kansas City Jacksonville	Jacksonville 26; Kansas City 22 Atlanta 31; Jacksonville 20	W	75;120 55;946				
Aug. 24	oacksortville	2001 (2-2)		33,940				
DATE	SITE	SCORE 2)	W-L	ATTENDANCE				
Aug. 10	Jacksonville	Jacksonville 18; Carolina 16	W	50;970				
Aug. 16	E. Rutherford; N.J.	N.Y. Giants 27; Jacksonville 5	Ł W	77,004				
Aug. 23 Aug. 30	Jacksonville Dallas	Jacksonville 28; Kansas City 23 Dallas 27; Jacksonville 17	V•V	48;623 35;228				
rag. oo	Ballao	2002 (1-3)	_	00,220				
DATE	SITE	SCORE	W-L	ATTENDANCE				
Aug. 9	Atlanta	Atlanta 23; Jacksonville 13	F	43;264				
Aug. 16	Jacksonville	Tampa Bay 20; Jacksonville 0	Ł W	47;036				
Aug. 23 Aug. 29	Champaign; III. Jacksonville	Jacksonville 24; Chicago 16 Dallas 28; Jacksonville 25	VV Ŀ	52 , 143 48 , 809				
		2003 (3-1)						
DATE	SITE	SCORE	W-L	ATTENDANCE				
Aug. 9	Minneapolis	Jacksonville 16; Minnesota 14	W W	63;370 49:751				
Aug. 15 Aug. 23	Jacksonvi⊮e Tampa Bay	Jacksonville 27; Miami 23 Tampa Bay 10; Jacksonville 6	₽	49;751 65;266				
Aug. 28	Jacksonville	Jacksonville 17; Washington 15	W	44;314				
				- 10 - 10 - 10				





	2004 (3-1)							
DATE	SITE	SCORE	W-L	ATTENDANCE				
Aug. 14	Miami	Miami 16; Jacksonville 5	Ŀ	67;978				
Aug. 20	Jacksonville	Jacksonville 14; Tampa Bay 6	W	50;021				
Aug. 27	Jacksonville	Jacksonville 9; Green Bay 7	W	50,846				
Sept. 1	New England	Jacksonville 31; New England 0	W	68,756				

JAGUARS RECORD VS. PRESEASON OPPONENTS

(All-time record 25-16)

OPPONENT	W	L	Т	PCT.	PTS.	OPP.	LAST
Atlanta	1	2	0	.333	59	71	2002
Carolina	4	2	0	.667	151	99	2001
Chicago	1	0	0	1.000	24	16	2002
Dallas	2	2	0	.500	111	81	2002
Denver	2	0	0	1.000	54	41	1996
Detroit	0	1	0	.000	3	19	1995
Green Bay	1	0	0	1.000	9	7	2004
Kansas City	3	1	0	.750	106	73	2001
Miami	2	1	0	.667	56	60	2004
Minnesota	1	0	0	1.000	16	14	2003
New England	1	0	0	1.000	31	0	2004
New York Giants	3	3	0	.500	120	117	2001
St. Łouis	0	2	0	.000	20	44	1996
San Francisco	2	0	0	1.000	66	30	1997
Tampa Bay	1	2	0	.333	20	36	2004

REGULAR SEASON RESULTS

		1995			
RECORD	: 4-12 5TH IN A	AFC CENTRAL	HE	AD COACH: TOM CO	UGHLIN
Sept. 3	HOUSTON	3-10	Ŀ	73;000	
Sept. 10	at Cineinnati	17-24	Ŀ	48;318	
Sept. 17	at N.Y. Jets	10-27	Ŀ	49;970	
Sept. 24	GREEN BAY	14-24	Ŀ	66;744	
Oet. 1	at Houston	17-16	W	36;346	
Oct. 8	PITTSBURGH	20-16	W	72;042	
Oet. 15	CHICAGO	27-30	Ŀ	72;020	
Oct. 22	at Cleveland	23-15	W	64;405	
Oct. 29	at Pittsburgh	7-24	Ŀ	5 4; 516	
Nov. 12	SEATTLE	30-47	Ŀ	71;290	
Nov. 19	at Tampa Bay	16-17	Ŀ	71;629	
Nov. 26	CINCINNATI	13-17	Ŀ	68;249	
De€. 3	at Denver	23-31	Ŀ	72;231	
De€. 10	INDIANAPOLIS	31-41	Ŀ	66;099	
Dec. 17	at Detroit	0-44	Ŀ	70;204	
De€. 24	CŁEVEŁAND	24-21	W	66;007	
		1996			
RECORD	: 9-7, 2-1 2ND IN	AFC CENTRAL	HE	AD COACH: TOM CO	UGHLIN
Sept. 1	PITTSBURGH	24-9	W	70;210	
Sept. 8	HOUSTON	27-34	Ŀ	66;468	
Sept. 15	at Oakland	3-17	Ŀ	46;291	
Sept. 22	at New England (OT)	25-28	Ŀ	59;446	
Sept. 29	©AR@ŁINA	24-14	W	71 ; 597	
Oct. 6	at New Orleans	13-17	Ŀ	3 4 ;231	
Oct. 13	NEW YORK JETS	21-17	W	65;699	
Oct. 20	at St. Łouis	14-17	Ŀ	60;066	
Oct. 27	at Cineinnati	21-28	Ŀ	45;890	
Nov. 10	BALTIMORE	30-27	W	64;628	
Nov. 17	at Pittsburgh	3-28	Ŀ	58;879	
Nov. 24	at Bałtimore (OT)	28-25	W	57;384	
Dec. 1	CINCINNATI	30-27	W	57;408	
Dec. 8	at Houston	23-17	W	20;196	

47



Dec. 15	SEATTLE	20-13	W	66;134	
Dec. 22 Dec. 28	ATŁANTA at Buffalo	19-17 30-27	W	71;449 70;213	Wild-Card Playoff
Jan. 4	at Dunaio at Denver	30-27	W	75:678	Divisional Playoff
Jan. 12	at New England	6-20	Ŀ	60;190	AFC Championship
		1997			
PECOPD	11 5 0 1 2ND IN /	AFC CENTRAL		HEAD COACL	H: TOM COUGHLIN
Aug. 31	0: 11-5, 0-1 2ND IN A at Baltimore	28-27	W	61:018	H: TOWI COUGHLIN
Sept. 7	NEW YORK GIANTS	40-13	W	70:581	
Sept. 22	PITTSBURGH	30-21	W	73,016	
Sept. 28	at Washington	12-24	Ŀ	74;421	
Oct. 5	CINCINNATI	21-13	W	67,128	
Oet. 12	PHILADELPHIA	38-21	W	69;150	
Oet. 19	at Dallas	22-26	F	64;464	
Oct. 26	at Pittsburgh (OT)	17-23	F	57;011	
Nov. 2	at Tennessee	30-24	W	27;208	
Nov. 9 Nov. 16	KANSAS CITY TENNESSEE	24-10	W	70;444	
Nov. 10	at Cincinnati	17-9 26-31	F.	70;070 55;158	
Nov. 30	BALTIMORE	29-27	W	63;712	
Dec. 7	NEW ENGLAND	20-26	Ë	73:446	
Dec. 14	at Buffalo	20-14	W	41,231	
De€. 21	at Oakland	20-9	W	40,032	
Dec. 27	at Denver	17-42	Ŀ	74;481	Wild-Card Playoff
		1998			
RECORD): 11-5, 1-1 1ST IN A	FC CENTRAL		HEAD COACH	H: TOM COUGHLIN
Sept. 6	at Chicago	24-23	W	55;614	
Sept. 13	KANSAS CITY	21-16	W	69,821	
Sept. 20	BALTIMORE	24-10	W	67;069	
Sept. 27	at Tennessee	27-22	W	34;656	
Oct. 12	MIAMI	28-21	₩	74;051	
Oct. 18	at Buffalo	16-17	Ŀ	77;635	
୦୧t. 25 Nov. 1	at Denver at Baltimore	24-37 45-19	W	75;217	
Nov. 8	CINCINNATI	24-11	W	68;915 67;040	
Nov. 15	TAMPA BAY	29-24	W	72;974	
Nov. 22	at Pittsburgh	15-30	Ŀ	59;124	
Nov. 29	at Cineinnati	34-17	W	55,432	
Dee. 6	DETROIT	37-22	₩	70;717	
De€. 13	TENNESSEE	13-16	Ŀ	65,657	
Dec. 20	at Minnesota	10-50	F	64;363	
Dec. 28	PITTSBURGH	21-3	W	74;143	Wild Cord Dioyoff
Jan. 3 Jan. 10	NEW ENGLAND at New York Jets	25-10 24-34	vv Ŀ	71;139 76;469	Wild-Card Playoff Divisional Playoff
Jan. 10	at New Tork deta			70,409	Divisional Playon
		1999			
		FC CENTRAL			H: TOM COUGHLIN
Sept. 12	SAN FRANCISCO	41-3	W	68;678	
Sept. 19 Sept. 26	at Carolina TENNESSEE	22-20 19-20	W	64 ; 261 61 <u>;</u> 502	
Oct. 3	at Pittsburgh	17-3	W	57;308	
Oct. 11	at New York Jets	16-6	W	78;216	
Oct. 17	CLEVELAND	24-7	W	62;047	
Oct. 31	at Cineinnati	41-10	W	49,138	
Nov. 7	at Atlanta	30-7	W	68;466	
Nov. 14	BALTIMORE	6-3	W	67;391	
Nov. 21	NEW ORLEANS	41-23	W	69;772	
Nev. 28	at Baltimore	30-23	W	68;428	
Dec. 2 Dec. 13	PITTSBURGH	20-6	W	68;806 71;357	
	DENIVED			ritotr	
	DENVER	27-24 24-14			
De€. 19	at Cleveland	24-14	₩	72,038	
					0.00
Dec. 19 Dec. 26	at Cleveland at Tennessee CINCINNATI MIAMI	24-14 14-41 24-7 62-7	W	72;038 66;641	Divisional Playoff
Dec. 19 Dec. 26 Jan. 2	at Cleveland at Tennessee CINCINNATI	24-14 14-41 24-7	W F W	72;038 66;641 70;532	Divisional Playoff AFC Championship



		2000			
RECORD	: 7-9 4TH IN AF	C CENTRAL	HE	AD COACH: TOM COUG	HLI
Sept. 3	at Cleveland	27-7	W	72;418	
Sept. 10	at Bałtimore	36-39	F	68;843	
Sep. 17	CINCINNATI	13-0	W	45;653	
Sept. 25	at Indianapolis PITTSBURGH	14-43	Ŀ	56;816	
Set. 1 Set. 8	BAŁTIMORE	13-2 4 10-15	Ŀ	64;351 65:194	
Oct. 16	at Tennessee	13-27	Ē	68;498	
Oct. 22	WASHINGTON	16-35	Ŀ	69;061	
Oct. 29	at Dallas (OT)	23-17	W	63,554	
Nov. 12	SEATTLE	21-28	F	68;063	
Nov. 19	at Pittsburgh TENNESSEE	34-24	W	50;925	
Nov. 26 Dec. 3	©ŁEVEŁAND	16-13 48-0	W W	65 ;454 51 ; 262	
Dec. 10	ARIZONA	44-10	W	53;472	
Dec. 17	at Cincinnati	14-17	Ŀ	50;469	
De€. 23	at New York Giants	25-28	F	77;924	
		2001			
RECORD		CENTRAL		AD COACH: TOM COUG	HLI
Sept. 9	PITTSBURGH TENNESSEE	21-3 13-6	W W	63;785 65:004	
Sept. 23 Sept. 30	©ŁEVEŁAND	13-6 14-23	vv Ŀ	65;99 4 57;875	
9et. 7	at Seattle	15-24	Ŀ	54:52 4	
Oct. 18	BUFFAŁO	10-13	F	58;893	
Oct. 28	at Baltimore	17-18	F	69;439	
Vov. 4	at Tennessee	24-28	F	68;798	
Nov. 11 Nov. 18	CINCINNATI at Pittsburgh	30-13 7-20	W	57;161 62 ; 644	
Nov. 16	BALTIMORE	21-24	Ŀ	53:530	
Dec. 3	GREEN BAY	21-28	Ē	66:908	
De€. 9	at Cincinnati	14-10	W	44;920	
De€. 16	at Cleveland	15-10	W	72;818	
Dec. 23 Dec. 30	at Minnesota KANSAS CITY	33-3	W	64;150	
Jan. 6	at Chicago	26-30 13-33	Ŀ	59;396 66;944	
		2002			
RECORD				AD COACH: TOM COUG	HLI
Sept. 8	INDIANAPOLIS	25-28	. F	56 ; 595	
Sept. 15 Sept. 29	at Kansas City NEW YORK JETS	23-16 28-3	W W	77;93 4 55:670	
3ept. 29 9et. 6	PHILADELPHIA	28-25	W	65:005	
Oct. 13	at Tennessee	14-23	Ŀ	68;804	
Oct. 20	at Baltimore	10-17	F	69;173	
Oct. 27	HOUSTON	19-21	Ŀ	53,721	
Nov. 3	at New York Giants	17-24	F	78;337	
Nov. 10 Nov. 17	WASHINGTON at Houston	26-7 24-21	W W	66;665 69;711	
10v. 17 10v. 24	at Dallas	19-21	vv Ŀ	62;20 4	
9e€. 1	PITTSBURGH	23-25	F	55;260	
Эee. 8	©ŁEVEŁAND	20-21	Ŀ	46,267	
De€. 15	at Cineinnati	29-15	W	42;092	
ອec. 22 ອec. 29	TENNESSEE at Indianapolis	10-28 13-20	Ŀ	51;033 56;755	
		2003		23,. 00	
RECORD	: 5-11 3RD IN AF		Н	EAD COACH: JACK DEL	L R
Sept. 7	at Carolina	23-24	Ŀ	72;134	
Sept. 14	BUFFALO	17-38	Ŀ	58;613	
Sept. 21	at Indianapolis	13-23	F	55;770	
Sept. 28 Oct. 5	at Houston SAN DIEGO	20-24 27-21	W	70;041 48:954	
		10-24		46;954 66:437	
	MIAMI	119-74	r	00:437	
Oct. 12	MIAMI TENNESSEE	17-30	Ŀ	55,918	
9et. 12 9et. 26					
Oct. 3 Oct. 12 Oct. 26 Nov. 2	TENNESSEE	17-30	Ŀ	55,918	

jaguars.com



Nov. 9 Nov. 16 Nov. 23 Nov. 30 Dec. 7 Dec. 14 Dec. 21	INDIANAPOLIS at Tennessee at New York Jets TAMPA BAY HOUSTON at New England NEW ORLEANS at Atlanta	28-23 3-10 10-13 17-10 27-0 13-27 20-19	& & & F &	45;037 68;809 77;614 60;543 43;363 68;436 49;207
Dec. 28	at Atlanta	14-21	Ŀ	70,266

				<u> </u>
		2004		
RECORD	9-7 2N	O IN AFC SOUTH		HEAD COACH: JACK DEL RIO
Sept. 12	at Buffalo	13-10	₩	72;389
Sept. 19	DENVER	7-6	₩	69;127
Sept. 26	at Tennessee	15-12	₩	68;932
Oct. 3	INDIANAPOLIS	17-24	Ŀ	73;114
Oct. 10	at San Diego	21-34	Ŀ	52;101
Oct. 17	KANSAS ČÍTY	22-16	₩	66;413
Oct. 24	at Indianapolis	27-24	₩	56;615
Oct. 31	at Houston	6-20	Ŀ	70;502
Nov. 14	DETROIT (OT)	23-17	₩	66 ;4 31
Nov. 21	TENNESSEE	15-18	Ŀ	69;703
Nov. 28	at Minnesota	16-27	Ŀ	64;004
Dec. 5	PITTSBURGH	16-17	Ŀ	76;877
De€. 12	CHICAGO	22-3	₩	67;572
De€. 19	at Green Bay	28-25	₩	78;836
De€. 26	HOUSTON	0-21	Ŀ	66;227
Jan. 2	at Oakland	13-6	W	41,112

TEAM-BY-TEAM SERIES HISTORY

JAGI.	IARS	1	ΔRI	70	NΔ	n

2000 — at Jacksonville 44: Arizona 10

JAGUARS 2, ATLANTA 1

1996 — at Jacksonville 19; Atlanta 17 1999 — Jacksonville 30: at Atlanta 7 2003 - at Atlanta 21: Jacksonville 14

JAGUARS 8, BALTIMORE 6

1996 — at Jacksonville 30: Baltimore 27 Jacksonville 28; at Baltimore 25 (OT) 1997 — Jacksonville 28: at Baltimore 27

at Jacksonville 29: Baltimore 27

1998 — at Jacksonville 24; Baltimore 10 Jacksonville 45: at Baltimore 19 1999 — at Jacksonville 6: Baltimore 3

Jacksonville 30; at Baltimore 23 2000 — at Bałtimore 39: Jacksonville 36

Baltimore 15: at Jacksonville 10 2001 — at Baltimore 18; Jacksonville 17 Baltimore 24; at Jacksonville 21

2002 — at Bałtimore 17; Jacksonville 10 2003 — at Baltimore 24: Jacksonville 17

BUFFALO 3, JAGUARS 2

1997 — Jacksonville 20; at Buffalo 14 1998 — at Buffalo 17; Jacksonville 16 2001 — Buffalo 13; at Jacksonville 10 2003 - Buffalo 38; at Jacksonville 17 2004 — Jacksonville 13; at Buffalo 10

JAGUARS 2, CAROLINA 1

1996 — at Jacksonville 24; Carolina 14 1999 — Jacksonville 22; at Carolina 20

2003 - at Carolina 24: Jacksonville 23

JAGUARS 2, CHICAGO 2

1995 — Chicago 30: at Jacksonville 27 1998 — Jacksonville 24: at Chicago 23 2001 — at Chicago 33; Jacksonville 13

2004 — at Jacksonville 22; Chicago 3

JAGUARS 10. CINCINNATI 5

1995 — at Cincinnati 24: Jacksonville 17 Cincinnati 17; at Jacksonville 13

1996 — at Cincinnati 28; Jacksonville 21 at Jacksonville 30: Cincinnati 27

1997 — at Jacksonville 21; Cincinnati 13 at Cincinnati 31; Jacksonville 26

1998 — at Jacksonville 24; Cincinnati 11 Jacksonville 34; at Cincinnati 17

1999 - Jacksonville 41; at Cincinnati 10

at Jacksonville 24: Cincinnati 7 2000 — at Jacksonville 13: Cincinnati 0

at Cincinnati 17: Jacksonville 14 at Jacksonville 30: Cincinnati 13

Jacksonville 14; at Cincinnati 10

2002 — Jacksonville 29; at Cincinnati 15

JAGUARS 7, CLEVELAND 2

1995 — Jacksonville 23; at Cleveland 15 at Jacksonville 24: Cleveland 21

at Jacksonville 24: Cleveland 7 Jacksonville 24; at Cleveland 14

2000 — Jacksonville 27; at Cleveland 7

at Jacksonville 48: Cleveland 0 2001 — Cleveland 23; at Jacksonville 14

Jacksonville 15; at Cleveland 10 2002 — Cleveland 21; at Jacksonville 20

DALLAS 2, JAGUARS 1

1997 — at Dallas 26: Jacksonville 22



2000 — Jacksonville 23; at Dallas 17 (OT) 2002 — at Dallas 21; Jacksonville 19

JAGUARS 2, DENVER 2

1995 — at Denver 31; Jacksonville 23 1998 — at Denver 37; Jacksonville 24 1999 — at Jacksonville 27; Denver 24

2004 — at Jacksonville 7; Denver 6

JAGUARS 2. DETROIT 1

1995 — at Detroit 44: Jacksonville 0 1998 — at Jacksonville 37; Detroit 22

2004 — at Jacksonville 23; Detroit 17 (OT)

GREEN BAY 2. JAGUARS 1

1995 — Green Bay 24; at Jacksonville 14 2001 — Green Bay 28; at Jacksonville 21

2004 — Jacksonville 28; at Green Bay 25

HOUSTON 4, JAGUARS 2

2002 - Houston 21; at Jacksonville 19 Jacksonville 24; at Houston 21

at Houston 24: Jacksonville 20 at Jacksonville 27: Houston 0

2004 — at Houston 20; Jacksonville 6 Houston 21: at Jacksonville 0

INDIANAPOLIS 6. JAGUARS 2

1995 — Indianapolis 41; at Jacksonville 31 2000 — at Indianapolis 43; Jacksonville 14 2002 — Indianapolis 28; at Jacksonville 25 at Indianapolis 20; Jacksonville 13 2003 — at Indianapolis 23; Jacksonville 13 at Jacksonville 28; Indianapolis 23

2004 — Indianapolis 24; at Jacksonville 17 Jacksonville 27; at Indianapolis 24

JAGUARS 4, KANSAS CITY 1

1997 — at Jacksonville 24; Kansas City 10 1998 — at Jacksonville 21: Kansas City 16 2001 - Kansas City 30; at Jacksonville 26 2002 - Jacksonville 23; at Kansas City 16 2004 — at Jacksonville 22; Kansas City 16

JAGUARS 1, MIAMI 1

1998 — at Jacksonville 28; Miami 21 2003 - Miami 24; at Jacksonville 10

MINNESOTA 2. JAGUARS 1

1998 — at Minnesota 50: Jacksonville 10 2001 — Jacksonville 33; at Minnesota 3 2004 — at Minnesota 27; Jacksonville 16

NEW ENGLAND 3, JAGUARS 0

1996 — at New England 28: Jacksonville 25 (OT) 1997 — New England 26; at Jacksonville 20 2003 — at New England 27; Jacksonville 13

JAGUARS 2, NEW ORLEANS 1

1996 — at New Orleans 17; Jacksonville 13 1999 — at Jacksonville 41; New Orleans 23 2003 — at Jacksonville 20: New Orleans 19

NEW YORK GIANTS 2, JAGUARS 1

1997 — at Jacksonville 40; N.Y. Giants 13 2000 — at N.Y. Giants 28: Jacksonville 25 2002 — at N.Y. Giants 24: Jacksonville 17

JAGUARS 3, NEW YORK JETS 2 1995 — at New York Jets 27; Jacksonville 10

1996 — at Jacksonville 21: New York Jets 17 1999 — Jacksonville 16; at New York Jets 6 2002 — at Jacksonville 28: New York Jets 3 2003 — at New York Jets 13: Jacksonville 10

JAGUARS 2, OAKLAND 1

1996 — at Oakland 17; Jacksonville 3 1997 — Jacksonville 20; at Oakland 9 2004 — Jacksonville 13; at Oakland 6

JAGUARS 2. PHILADELPHIA 0

1997 — at Jacksonville 38: Philadelphia 21 2002 — at Jacksonville 28; Philadelphia 25

JAGUARS 8, PITTSBURGH 8

1995 — at Jacksonville 20; Pittsburgh 16 at Pittsburgh 24; Jacksonville 7

at Jacksonville 24; Pittsburgh 9 at Pittsburgh 28; Jacksonville 3

1997 — at Jacksonville 30; Pittsburgh 21 at Pittsburgh 23; Jacksonville 17 (OT)

1998 — at Pittsburgh 30; Jacksonville 15 at Jacksonville 21; Pittsburgh 3

1999 — Jacksonville 17, at Pittsburgh 3 at Jacksonville 20; Pittsburgh 6

2000 — Pittsburgh 24; at Jacksonville 13

Jacksonville 34; at Pittsburgh 24 2001 — at Jacksonville 21; Pittsburgh 3

at Pittsburgh 20; Jacksonville 7 2002 — Pittsburgh 25; at Jacksonville 23 2004 — Pittsburgh 17; at Jacksonville 16

ST. LOUIS 1. JAGUARS 0

1996 — at St. Louis 17; Jacksonville 14

JAGUARS 1, SAN DIEGO 1

2003 — at Jacksonville 27; San Diego 21 2004 — at San Diego 34; Jacksonville 21

JAGUARS 1, SAN FRANCISCO 0

1999 — at Jacksonville 41: San Francisco 3

SEATTLE 3, JAGUARS 1

1995 — Seattle 47; at Jacksonville 30 1996 — at Jacksonville 20; Seattle 13 2000 - Seattle 28; at Jacksonville 21 2001 — at Seattle 24; Jacksonville 15

JAGUARS 2, TAMPA BAY 1

1995 — at Tampa Bay 17; Jacksonville 16 1998 — at Jacksonville 29; Tampa Bay 24 2003 — at Jacksonville 17; Tampa Bay 10

TENNESSEE 12, JAGUARS 8

1995 — Houston 10; at Jacksonville 3

Jacksonville 17; at Houston 16 1996 — Houston 34; at Jacksonville 27

Jacksonville 23; at Houston 17 1997 — Jacksonville 30; at Tennessee 24

at Jacksonville 17; Tennessee 9

1998 — Jacksonville 27; at Tennessee 22

Tennessee 16; at Jacksonville 13 1999 — Tennessee 20; at Jacksonville 19

at Tennessee 41; Jacksonville 14

2000 — at Tennessee 27; Jacksonville 13 at Jacksonville 16; Tennessee 13

2001 — at Jacksonville 13; Tennessee 6 at Tennessee 28; Jacksonville 24



2002 — at Tennessee 23; Jacksonville 14 Tennessee 28; at Jacksonville 10

2003 — Tennessee 30; at Jacksonville 17 at Tennessee 10; Jacksonville 3

2004 — Jacksonville 15; at Tennessee 12 Tennessee 18; at Jacksonville 15 **WASHINGTON 2, JAGUARS 1**

1997 — at Washington 24; Jacksonville 12 2000 — Washington 35; at Jacksonville 16 2002 — at Jacksonville 26; Washington 7

ALL-TIME WON-LOST RECORDS

					_	_		_	
OPPONENT	W	L	Т	PCT	PTS	OPP	LAST	HOME	ROAD
Arizona	1	0	0	1.000	44	10	2000	1-0	_
Atlanta	2	1	0	.667	63	45	2003	1-0	1-1
Bałtimore	8	6	0	.571	331	298	2003	4-2	4-4
Buffalo	2	3	0	.400	76	92	2004	0-2	2-1
Carolina	2	1	0	.667	69	58	2003	1-0	1-1
Chicago	2	2	0	.500	86	89	2004	1-1	1-1
Cineinnati	10	5	0	.667	351	240	2002	6-1	4-4
Cleveland	7	2	0	.778	219	118	2002	3-2	4-0
Dallas	1	2	0	.333	64	64	2002	_	1-2
Denver	2	2	0	.500	81	98	2004	2-0	0-2
Detroit	2	1	0	.667	60	83	2004	2-0	0-1
Green Bay	1	2	0	.333	63	77	2004	0-2	1-0
Houston	2	4	0	.333	96	107	2004	1-2	1-2
Indianapolis	2	6	0	.250	158	226	2003	1-2	0-3
Kansas City	4	1	0	.800	116	88	2004	3-1	1-0
Miami	1	1	0	.500	38	45	2003	1-1	_
Minnesota	1	2	0	.333	59	80	2004	_	1-2
New England	0	3	0	.000	58	81	2003	9-1	0-2
New Orleans	2	1	0	.667	74	59	2003	2-0	0-1
New York Giants	1	2	0	.333	82	65	2002	1-0	0-2
New York Jets	3	2	0	.600	85	66	2003	2-0	1-2
Oakland	2	1	0	.667	36	32	2004	_	2-1
Phiładełphia	2	0	0	1.000	66	46	2002	2-0	_
Pittsburgh	8	8	0	.500	288	276	2004	6-3	2-5
St. Louis	0	1	0	.000	14	17	1996	_	0-1
San Diego	1	1	0	.500	48	54	2004	1-0	1-0
San Francisco	1	0	0	1.000	41	3	1999	1-0	_
Seattle	1	3	0	.250	86	112	2001	1-2	0-1
Tampa Bay	2	1	0	.667	62	51	2003	2-0	0-1
Tennessee	8	12	0	.400	330	404	2004	3-7	5-5
Washington	1	2	0	.333	54	66	2002	1-1	0-1

OVERTIME GAMES

LOCATION	W	L	Т	WON TOSS	LOST TOSS
HOME	1	0	0	1	0
ROAD	2	2	0	2	2
TOTALS	3	2	0	3	2

September 22, 1996 — at New England 28, Jacksonville 25

After spotting New England a 22-0 lead; the Jaguars rallied in the second half; scoring three touchdowns on 51-; 41- and 61-yard receptions from Mark Brunell and a Mike Hollis field goal; to tie the score at 25-25. The Patriots had the only possession in overtime and won on a 40-yard field goal by Adam Vinatieri.

November 24, 1996 — Jacksonville 28, at Baltimore 25

The Ravens led 25-10 going into the fourth quarter. After a touchdown pass from Mark Brunell to Pete Mitchell, the defense recovered a fumble at the Raven's 19-yard line. Brunell found Willie Jackson six plays later; and Brunell ran in for the two-point conversion to tie the game at 25-25 with 1:24 remaining. The Jaguars won the toss; but were forced to punt. The Ravens fumbled; and Jacksonville drove down the field; with Mike Hollis winning the game with a 34-yard field goal.

October 26, 1997 - at Pittsburgh 23, Jacksonville 17

The Jaguars took a 10-0 lead into the second half; but Pittsburgh came back to take a 14-10 fourthquarter lead. After a Brunell TD pass to Pete Mitchell; the Jaguars took a 17-14 lead. The Steelers



scored a 19-yard field goal at the end of the fourth quarter to tie the game 17-17. The Steelers won the toss and scored on a 17-yard shovel pass from Kordell Stewart to Jerome Bettis.

October 29, 2000 - Jacksonville 23, at Dallas 17

The Jaguars ended a five-game losing streak with a 23-17 overtime road victory over the Cowboys; with Alvis Whitted scoring on a 37-yard pass from Mark Brunell on the first series of overtime for his second touchdown of the game. Brunell threw for three TDs and tied a team record for passing accuracy; as he completed 20 of 24 passes. Kyle Brady caught 10 of those passes for 134 yards; as he eclipsed the 100-yard mark for the second straight week.

November 14, 2004 - at Jacksonville 23, Detroit 17

The Jaguars continued their dramatic play with a 23-17 overtime win over the Detroit Lions at ALLTEL Stadium. David Garrard started his first game since 2002 in place of injured Byron Leftwich and led the team with 198 yards passing and two touchdowns. Jimmy Smith caught the game-winning 36-yard touchdown pass from Garrard in overtime. The Lions erased a 17-3 fourth-quarter lead with two Eddie Drummond touchdown returns.

JAGUARS IN PRIME TIME

LOCATION	W	L	Т	NETWORK	W	L	Т
HOME	8	5	0	₹N₹	0	1	0
ROAD	2	4	0	ESPN	5	5	0
TOTALS	10	9	0	AB©	5	3	0

JAGUARS VS. AFC CENTRAL

YEAR	BALT	CIN	CLEV	HOU	TENN	PIT	TOTAL	
1995		0-2	2-0	1-1	_	1-1	4-4	
1996	2-0	1-1	_	1-1	_	1-1	5-3	
1997	2-0	1-1	_	_	2-0	1-1	6-2	
1998	2-0	2-0	_	_	1-1	1-1	6-2	
1999	2-0	2-0	2-0	_	0-2	2-0	8-2	
2000	0-2	1-1	2-0	_	1-1	1-1	5-5	
2001	0-2	2-0	1-1	_	1-1	1-1	5-5	
TOTALS	8-4	9-5	7-1	2-2	5-5	8-6	39-23	

JAGUARS VS. AFC SOUTH

YEAR	HOU	IND	TENN	TOTAL
2002	1-1	0-2	0-2	1-5
2003	1-1	1-1	0-2	2-4
2004	R-2	1-1	1-1	2-4

HOME/AWAY RECORDS

	HOME				AWAY		
YEAR	W	L	Т	W	L	Т	
1995	2	6	0	2	6	0	
1996	7	1	0	2	6	0	
1997	7	1	0	4	4	0	
1998	7	1	0	4	4	0	
1999	7	1	0	7	1	0	
2000	4	4	0	3	5	0	
2001	3	5	0	3	5	0	
2002	3	5	0	3	5	0	
2003	-5	3	0	0	8	0	
2004	4	4	0	5	3	0	
TOTALS	40	31	0	33	47	0	



YEAR-BY-YEAR STATISTICS

			– OF	FENSE -			
	TOTAL	FIRST	RUSH	PASSING	TOTAL	TOTAL	NFL RANK
YEAR	PLAYS	DOWNS	YARDS	YARDS	YARDS	POINTS	T-R-P
1995	962	283	1,705	2,790	4;495	275	28-17-27
1996	1;038	325	1;650	4,110	5,760	325	2-17-1
1997	998	308	1,720	3;704	5;424	394	7-18-4
1998	989	287	2,102	3;112	5;214	392	10-5-20
1999	1,085	331	2;091	3;495	5;586	396	7-1-12
2000	1,080	318	2;032	3;658	5,690	367	7-10-9
2001	969	289	1;600	3;240	4;840	294	20-26-18
2002	959	275	2,089	2;762	4;851	328	25-10-28
2003	1;024	305	2;073	3;285	5;358	276	12-8-15
2004	991	279	1;850	3;159	5;009	261	21-16-19
			– DE	FENSE -			
	TOTAL	FIRST	RUSH	PASSING	TOTAL	TOTAL	NFL RANK
YEAR	PLAYS	DOWNS	YARDS	YARDS	YARDS	POINTS	T-R-P
1995	1;030	320	2;003	3;512	5;515	404	21-24-17
1996	993	316	1,781	3;314	5;095	335	16-19-16
1997	1;035	318	1;734	3;504	5;238	318	23-13-24
1998	1;057	309	2;000	3;559	5;559	338	25-22-23
1999	951	248	1;444	2,890	4,334	217	4-6-3
2000	934	252	1;685	3,160	4;845	327	12-11-14
2001	1;056	300	1;611	3;459	5;070	286	16-10-22
2002	1;042	324	2;071	3;264	5;335	315	20-25-14
2003	976	276	1,406	3;251	4;657	331	6-2-18
2004	972	290	1;777	3;357	5;134	280	11-11-16

(Boldface denotes team record)

JAGUARS HONOR ROLL

PRO BOWL

Starters CAPITALIZED. Number in parentheses shows player's number of Pro Bowls as a Jaguar. (* did not play due to injury)

1996 —	OT Tony Boselli QB Mark Brunell WR Keenan McCardell
1997 —	P BRYAN BARKER
	OT TONY BOSELLI (2)
	QB Mark Brune# (2)
	PK MIKE HOLLIS
	WR Jimmy Smith
1998 —	OT TONY BOSELLI (3)
	WR JIMMY SMITH (2)
1999 —	OT TONY BOSELLI (4)
	DE TONY BRACKENS
	QB Mark Brune# (3)
	LB KEVIN HARDY
	S CARNEŁŁ ŁAKE
	OT Leon Searcy
	WR JIMMY SMÍTH (3)
2000 —	OT TONY BOSELLI (5)
	WR Jimmy Smith (4)
2001 —	WR Jimmy Smith (5)*
	DT Gary Wałker

P Chris Hanson

2002 -

2003 -

2004 —

ALL-PRO SELECTIONS

Pro Football Writers of America; TSN — The Sporting News; PFW — Pro Football Weekly; FN — Football News; FD — Football Digest; USA — USA Today: SI — Sports Illustrated: CPFN — College & Pro Football Newsweekly

OT Tony Boselli - 1996: USA; SI; 1997: AP; PFWA; TSN; PFW; FN; USA; CPFN; 1998: AP; PFWA; TSN; PFW; FN; USA; CPFN; FD; 1999: AP; PFWA; SI; TSN; PFW; USA; CPFN; FN: FD: 2000: FN (A\-AFC)

P Bryan Barker — 1997: AP: PFW: FD

PR Reggie Barlow — 1998: ©PFN; 1999: CPFN (second team)

CB Aaron Beasley — 1999: CPFN
DE Tony Brackens — 1999: SI; USA; FN; AP (second team); PFW (AW-AFC); CPFN (second team)

S Donovin Darius - 1999: FD (second

P Chris Hanson — 2002: AP (second team); PFWA; PFW (A\lambda-AFC); FD (second team) LB Kevin Hardy — 1999: AP: TSN: PFW:

USA: CPFN: FN: FD

PK Mike Hollis — 1997: CPFN

S Carnell Lake - 1999: PFW; CPFN; FN; FD; AP (second team); FD (second team)

OT Leon Searcy — 1997: USA; 1999: (second team); CPFN

DT MARCUS STROUD

DT MARCUS STROUD

DT John Henderson



WR Jimmy Smith — 1998: AP (second team); 1999: FN; AP (second team); CPFN (second team); PFW (AM-AFC)

DT Marcus Stroud — 2003: AP (second team); PFW (AH-AFC); FN (second team); 2004: PFW (AH-AFC); FD (second team)

DT Gary Walker — 2001: SI; FD (second team)

ALL-ROOKIE SELECTIONS

Legend: PFWA — Pro Football Writers of America; PFW — Pro Football Weekly; FN — Football News; CPFN — College & Pro Football Newsweekly; FD — Football Digest

OT Tony Boselli — PFWA; PFW; FN; CPFN (1995)

CB Aaron Beasley — FN (1996)

DE Tony Brackens — PFWA; PFW; FN; CPFN (1996)

CB Fernando Bryant — PFWA; PFW; CPFN; FN; FD (1999)

C Michael Cheever — FN; CPFN (1996)

S Donovin Darius — PFW; FN; FD (1998)

LB Kevin Hardy — PFWA; PFW; FN; CPFN (1996)

DT John Henderson — PFWA; PFW (2002)

QB Byron Leftwich — PFW (2003)

G Vince Manuwai — PFW (2003)

G Brad Meester — PFWA; PFW; FN (2000)

MLB Bryan Schwartz — FN (1995) DT Larry Smith — FN (1999) RB Fred Taylor — PFW; FN; CPFN; FD (1998)

OT Maurice Williams — FN (2001)

DT Renaldo Wynn — PFW; FN; CPFN

(1997)

COACHING AWARDS

Tom Coughlin — AFC Coach of the Year; UPI (1996)

Dom Capers — Assistant Ceach of the Year, Pro Football Writers of America; USA Today and Defensive Coordinator of the Year, Football Digest (1999)

NFL PLAYERS ASSOC. AWARDS

1995 — Bryan Barker; AFC Punter of the Year 1996 — Jimmy Smith; AFC Receiver of the Year

1997 - Bryan Barker: AFC Punter of the Year

PRO BOWL MVP

1997 — QB Mark Brune#

INDIVIDUAL LEAGUE LEADERS NET PLINTING

	INET I CHITING	
1995	Bryan Barker	38.6
	PASSING YARDS	
1996	Mark Brune#	4;367
	POINTS	
1997	Mike Hollis	134
	RECEIVING	
1999	Jimmy Smith	116

JAGUARS NON-DIVISIONAL SCHEDULE (2005-2009)

Along with realignment; the NFL instituted a schedule rotation in which the matchups for 14 of the 16 regular-season games for all clubs for the next six seasons are set. The final two intraconference games are based on the prior year's standings (first place plays first place; etc.).

20	05	2006		
HOME	AWAY	HOME	AWAY	
Bałt.	€lev.	N.E.	Buff.	
€in.	Pitt.	NYJ	Mia.	
S.F.	Ariz.	Ða∤.	Phil.	
Sea.	STŁ	NYG	Wash.	
Den.	NYJ	AF©N	AF©W	

200	2007		2008		09
HOME	AWAY	HOME	AWAY	HOME	AWAY
⊙ak.	Đen.	€łev.	Bałt.	Buff.	N.E.
S.D.	K.©.	Pitt.	€in.	Mia.	NYJ
Atl.	N.O.	G.B.	©hi.	Ariz.	S.F.
€ar.	₹.B.	Minn.	Det.	STŁ	Sea.
AF©E	AF©N	AF©E	AF©W	AFCW	AF©N





JAGUARS ALL-TIME ROSTER

PLAYERS

(active one or more games on the 53-man roster)

(9	/
		- A -	
Adams; Blue Akbar; Hakim	©B ŁB	Cincinnati Washington	2003 2003
Alexander: Dan	RB/FB	Nebraska	2002
Allen; David	RB/KR	Kansas State	2003-04
Anderson; Curtis	€B	Pittsburgh	1997
Armour; JoJuan	S	Miami (Ohio)	1999
Ayodele; Akin	ŁВ	Purdue	2002-04
.,,			
		– B –	
Ballard; Clenton	₽₹	Southwest Texas State	2002
Baniewicz, Mark	7O	Syracuse	2000-01
Banks, Tavian	RB	Iowa	1998-99
Barker; Bryan	P	Santa Clara	1995-2000
Barlow; Reggie	WR	Alabama State	1996-2000
Barnes; Lionel	ÐΕ	Łouisiana-Monroe	2003-04
Battles; Ainsley	S	Vanderbilt	2001-02
Bean; Robert	€B	Mississippi State	2002
Beasley, Aaron	©B ⊙B	West Virginia	1996-2001
Belly Ricky	€B	North Carolina State	1996
Beuerlein; Steve	QB DT	Notre Dame	1995
Blade; Willie	©B	Mississippi State	2004
Bolden; Juran	Θ¥	Mississippi Delta Southern California	2004 1995-2001
Boselli; Tony Bouwens; Shawn	G G	Nebraska Wesłeyan	1995-2001
Boyer: Brant	ŁB	Arizona	1995-2000
Boyd; Danny	PK	Louisiana State	2002
Boyd; James	S	Penn State	2001-02
Boykin; Deral	S	Łouisville	1995
Brackens; Tony	ÐΕ	Texas	1996-2003
Brady; Kyle	TE.	Penn State	1999-2004
Brooks; Bobby	ŁB	Fresno State	2002
Brooks; Bucky	€B	North Carolina	1996-97
Brown; Chris	€B	Alabama-Birmingham	2003
Brown: Delvin	S	Miami (Fła.)	2001
Brown: Derek	ΤE	Notre Dame	1995-97
Brunell, Mark	QB	Washington	1995-2003
Bryant, Fernando	€B	Alabama	1999-2003
Bullard, Kendricke	WR	Arkansas State	1996
Burnett; Chester	MŁB	Arizona	1999
O	0	— C —	1005
Carrington; Darren	S	Northern Arizona	1995
Carter, Bernard	₽B	East Carolina	1995
Cesario, Anthony	G OT	Colorado State Florida	1999
Chambers; Derrick Chamblin; Corey	©B	Tennessee Tech	2001-02 1999
Chanoine; Roger	ΘT	Temple	2002
Charlton; Ike	©B	Virginia Tech	2002
Cheever, Michael	© E	Georgia Tech	1996-98
Christopherson; Ryan	FB	Wyoming	1995-96
Chung; Eugene	G	Virginia Tech	1995
Clark; Danny	ŁB	Wineis	2000-03

ŁΒ

©В

RB

G

ÐΕ

North Carolina

Ohio State

Tennessee

Wake Forest

Georgia Tech

1995-96

1995-96

1995-99

1995

2002

Clark; Reggie

Clark, Vinnie

Cobb; Reggie*

Coleman; Ben Coleman; Marco



	Colinet; Stalin Colon; Harry Combs; Chris Compton; Mike Cooper; Deke Cornish; Frank* Cox; Renard Craft; Jason Crockett; Zack Criss; Shad Cunningham; Richie Curry; Erie	DE S DE G S C DB CB FB CB PK DE	Besten Cellege Misseuri Duke West Virginia Netre Dame UCLA Maryland Celerade State Florida State Misseuri Seuthwestern Leuisiana Ałabama	2002 1995 2002 2004 2003-04 1995 2001 1999-2003 1998 2000 2002 1998-99
	Darius; Donovin Davey; Don Davis; Andre Davis; Travis Dawkins; Sean DeLong; Greg DeMarco; Brian Devine; Kevin Dickerson; Bryan Dingle; Nate Deuglas; Henry Deuglas; Hugh Dukes; Chad Dumas; Mike Dunbar; Vaughn	S DT/DE DT S WR TE OT CB FB LB WR DE RB S RB	- D - Syracuse Wisconsin Southern Notre Dame Catifornia North Carolina Michigan State Catifornia Eastern Kentucky Cincinnati North Carolina A&T Central State Pittsburgh Indiana Indiana	1998-2004 1995-98 1996 1995-98 2001 2000 1995-98 1997-98 1995 1996 2002 2003 2000 1995 1995
	Edwards; Mare Edwards; Troy Epstein; Hayden	FB WR PK	— E — Notre Dame Łouisiana ₹ech Michigan	2003-04 2003-04 2002
	Favors; Greg Fiedler; Jay Figures; Deon Fletcher; Derrick Fordham; Todd Franklin; Brad Frase; Paul Freeman; Eddie Fuamatu-Małafała; Chris Furrer; Will	LB QB GB G GOG/OT GB DE/DT DL RB QB	F — Mississippi State Dartmeuth Celorade Baylor Florida State Louisiana-Lafayette Syracuse Ałabama-Birmingham Utah Virginia Tech	2004 1999 1997-98 2004 1997-2002 2003 1995-96 2004 2003-04 1998
ACCOUNT OF THE PERSON NAMED IN COLUMN TWO IS NOT THE PERSON NAMED IN COLUMN TWO IS NAMED IN COLUMN TWO IS NOT THE PERSON NAMED IN COLUMN TWO IS NAMED IN COLUMN	Garrard; David Gayle; Rashid Gibson; Damon Gibort; Tony Gildon; Jason Givins; Ernest Goebel; Brad Goganious; Keith Graham; Kent Graham; Roger Graham; Roger Gray; Quinn Green; Bonny Green; Brandon Green; Rogerick Griffin; Chris Griffith; Rich	QB GB WRAKR LB DE WR QB LB QB RB S QB LB DE CB FBATE TE	- G - East Carolina Boise State lowa Georgia Oklahoma State Louisville Baylor Penn State Ohio State New Haven Tennessee Florida A&M Virginia Rice Kansas State New Mexico Arizona	2002-04 1996 2001-02 2003-04 2004 1995 1995 1995 2002 1996 2004 2003-04 2001 2003-04 1995 1996 1995-2000



Jackson; Lenzie WR Arizona State 1999 Jackson: Willie WR Florida 1995-97 FΒ Janes: Ron Missouri 1998 Johnson: Anthony RB Notre Dame 2000 Johnson: Kevin WR Svraeuse 2003 Johnson: Patrick WR Oregon 2002 Johnson: Rob QB Southern California 1995-97 Johnson: Tommy ©В Alabama 1995 Jones: Brian TΕ Arkansas-Pine Bluff 2004 Jones: Damon TΕ Southern Illinois 1997-2001 Jones: George RB San Diego State 1998 Jones: Grea RB Florida State 2004 Jordan; Leander G/OT Indiana (Pa.) 2002 Jordan: Randy RB North Carolina 1995-97 RB Joseph: Elvis Southern 2001-02 Jurkovie: John DT Eastern Illinois 1996-98

- K -Kadela: Dave ΘT Virginia Tech 2002 TΕ Lenoir-Rhyne 1995 Keith; Craig G/OT Keeh; Aaren Oregon State 2000-02 Kopp: Jeff ŁΒ Southern California 1996-98

- L -Lageman: Jeff ÐΕ Virginia 1995-98 Lake: Carnell S UCŁA 1999-2000 Landolt: Kevin ÐΤ West Virginia 1999 ΤF Boston College 1995 Laro; Gordon Ledford: Dwayne G East Carolina 2000 QB Leftwich: Byron Marsha# 2003-04 Leonard: Matt ÐΤ Stanford 2003 Leroy: Emarlos ÐΤ Georgia Lewis: Jermaine WR/KR Maryland 2003-04 Lindsey; Steve PΚ Mississippi WR Kansas State Lockett: Kevin 2002 Logan: Ernie ÐΕ East Carolina 1995-96 S West Virginia Logan, Mike





Łowe; Reggie	ŁВ	Troy State	1998
Łuzar, Chris	₹E	Virginia	2002-03
		M -	
Mack, Stacey	RB	₹emp l e	1999-2002
Maddox; Anthony	ÐΤ	Delta State	2004
Małaefoe; MacKenzie	FB	Southern California	2003
Manuwai, Vince	G	Hawaii	2003-04
Marler, Seth	PK	Tulane	2003
Marsh; Curtis	WR	Utah	1995-96
Martin, Jamie	QB	Weber State	1998; 2000
Marts; Lonnie	ŁВ	Tulane	1999-2000
Mason, Eddie	ŁB	North Carolina	1998
Mason; Michael	ÐΕ	Kentucky State	2000
Massey, Robert	СВ	North Carolina Central	1996
Maston, Le'Shai	FB	Baylor	1995-96
Mathis; Rashean	©B/S	Bethune-Cookman	2003-04
Matthews; Steve	QB	Memphis	1997
Mayfield; Corey	ÐΤ	Oklahoma	1995
McCardell, Keenan	WR	Nevada-Łas Vegas	1996-2001
McClain; Jimmy	ŁВ	Troy State	2004
McCray; Bobby	ÐΕ	Florida	2004
McGree; Marlon	S	Kentucky	2001-03
McElmurry; Blaine	S	Montana	1998-99
McManus; Tom	ŁB	Boston College North Carolina	1995-99
Means; Natrone	RB		1996-97
Meester, Brad	G DE	Northern Iowa	2000-04
Meier; Rob Miller: Bronzell	ÐΕ	Washington State Utah	2000-04 1995
Miller: Craig	S	Utah State	2000
Miller; Jim	QB	Michigan State	1997
Mills; Javor	ÐΕ	Auburn	2002
Mitchell, Anthony	S	Tuskegee	2003
Mitchell, Keith	ŁВ	Texas A&M	2003
Mitchell; Rete	TE	Boston College	1995-98; 2002
Moore; Will	WR	Texas Southern	1997-98
Moreau: Frank	RB	Łouisviłłe	2001
Moreland: Earthwind	©В	Georgia Southern	2001
Myslinski; Tom	G	Tennessee	1995
, ,	-		
		– N –	
Naeole; Chris	G	Colorado	2002-04
Nelson, Reggie	ΘŦ	McNeese State	2000
Nesbit; Jamar	G	South Carolina	2003
Neufeld; Ryan	ŢΕ	UCŁA	2000
Neujahr, Quentin	©	Kansas State	1998-2000
Nickerson, Hardy	MŁB	California	2000-01
Nori; Mark	<u>o</u> G	Boston College	1997-98
Norman; Dennis	©	Princeton	2004
Novak; Jeff	G/OT	Southwest Texas State	1995-98
		- 0 -	
Ogden; Marques	4O	Howard	2003
Olson; Erik	S	Colorado State	2000
Oldon, Enk	O	Colorado Ciale	2000
		— P —	
Parker; Chris	RB	Mar sh a\	1997
Parker; Ricky	©В	San Diego State	1997
Patterson; Elton	ÐΕ	Central Florida	2004
Paup; Bryce	ŁB	Northern Iowa	1998-99
Payne; Seth	Ð₹	€orne₩	1997-2001
Pearson; Mike	OT	Florida	2002-04
Pelshak; Troy	ŁB	North Carolina A&T	2000
Perryman; Ray	S	Northern Arizona	2003-04
	ALC: UNKNOWN		



Peterson; Mike	ŁВ	Florida	2003-04
Phileox; Todd	QB	Syracuse	1996
Posey; Jeff	ŁВ	Southern Mississippi	2001
Prince, Ryan	₹E	Weber State	2001
Pritchett; Kelvin	Ð₹	Mississippi	1995-98
		– Q –	
Quinn; Jonathan	QB	Middle Tennessee State	1998-2001
		– R –	
Rainer: Wali	MŁB	Virginia	2002
Ransom; Derrick	ÐΤ	Cineinnati	2004
Redmond; Jimmy	WR	McNeese State	2002-03
Richardson, David	€B	Cal Poly-SLO	2004
Richie; David	ÐΕ	Washington	2000
Rison; Andre	WR	Michigan State	1996
Roberson; James	ÐΕ	Florida State	1999
Robinson, Eddie	ŁB	Alabama State	1996-97
Robinson, Roderick	QB	Arkansas-Pine Bluff	2001
Romberg; Brett	€	Miami (Fla.)	2003-04
Ross; Micah	WR	Jacksonville	2001-03
Royals; Mark	Р	Appalachian State	2003
		- S -	
Sadowski, Troy	TE.	Georgia	1998
Salaam, Ephraim	ΘŦ	San Diego State	2004
Sehwartz; Bryan	MŁB	Augustana (S.D.)	1995-99
Scobee; Josh	PK	Louisiana Tech	2004
Searcy; Leon	Θ Τ	Miami (Fla.)	1996-2000
Seder; Tim	PK	Ashland (Ohio)	2002
Settles; Tawambi	S WR	Duke California	1998 2002
Shaw; Bobby Shelton; Daimon	₩H FB	Sacramento State	2002 1997-2000
Sheppard; Ashley*	гв ŁВ	Clemson	1995
Shepherd; Gannon	ΘT	Duke	2000-01
Simmons; Clyde	ÐΕ	Western Carolina	1996-97
Slaughter; T.J.	MŁB	Southern Mississippi	2000-03
Smeenge; Joel	DE/ŁB	Western Michigan	1995-2000
Smith; Daryl	ŁB	Georgia Tech	2004
Smith; Emanuel	WR	Arkansas	2000
Smith; Fernando	ÐΕ	Jackson State	1998
	_	_	

Tennessee

Jackson State

Florida State

Virginia Tech

Southern California

Saginaw Valley State

Oregon

Nebraska

Tennessee

Virginia Tech

West Virginia

Austin Peay

Boston College

Northern Arizona

Lehigh

Temple

UCŁA

Georgia

Louisiana Tech

Smith; Jeff
Smith; Jimmy
Smith; Jee
Smith; Larry
Smith; Steve
Sorensen; Nick
Soward; R. Jay
Spicer; Paul
Stai; Brenden
Stambaugh; Phil
Stephens; Santo
Stewart; James
Stewart; Rayna

Tarle: Jim

Taylor; Cordell

QB ŁΒ RB S Stith; Shyrone RB WR Stokes; J.J. Storz; Erik ŀΒ Stroud; Mareus ÐΤ Studstill; Darren S ©В Swift: Michael

0

WR

RB

ÐΤ

©В

₩R

ÐΕ

OΤ

S

PK Arkansas State
GB Hampton



2000-01

2003

2002

2003-04

2000-01

2000-04

2000

2001

1995

2000

2003

1995-99

1999-2000

1998-2000

2001-04

1995-2004

1999-2002



Taylor; Fred	RB	Florida	1998-2004
Taylor, Shannon	ŁВ	Virginia	2003
Terrell; Daryl	G/OT	Southern Mississippi	2002
Terry: Corey	ŁB	Tennessee	1999
Thomas: Dave	©B	Tennessee	1995-99
Thomas, Edward	ŁB	Georgia Southern	2000-02
	©B	Georgia Southern	2000-02
Thomas, Kiwaukee			
Thompson, Chris	©B DT	Nicholls State	2004
Thompson, Mike	ÐΤ	Wisconsin	1995
Threats, Jabbar	ÐΕ	Michigan State	1997-98
Tillman; Cedric	WR	Alcorn State	1995
Toefield; LaBrandon	RB	Louisiana State	2003-04
Trapp, James	©В	Clemson	2003
Tuaolo; Esera	D7	Oregon State	1997
Tuipala; Joseph	MFB	San Diego State	2001-02
Tylski; Rich	ତଜ	Utah State	1996-99
		– U –	
Upshaw, Regan	ÐΕ	California	1999
Opsnaw; negan	DE	Gamornia	1999
		– v –	
Venzke: Patrick	ŦΘ	Idaho	2001
•			
	_	– w –	
Wade; John	€	Marsha₩	1998-2002
Wałker; Gary	Ð₹	Auburn	1999-2001
Warren; Terrence	WR	Hampton	1995
Washington; Dewayne	€B	North Carolina State	2004
Washington; Mickey	€B	Texas A&M	1995-96
Washington; Patrick	FB	Virginia	2001-02
Wesley, Joe	ŁВ	Łouisiana State	2001
Westmoreland; Eric	ŁВ	Tennessee	2001-03
Wheeler, Damen	€B	Colorado	2001
White; Chris	ÐΕ	Southern	1999
White; Jose	ÐΕ	Howard	1996-98
White; Reggie	RB	Okłahoma State	2001
Whitfield, Bob	₹Ø	Stanford	2004
Whitted: Alvis	WR	North Carolina State	1998-2001
Widell: Dave	©	Boston College	1995-97
Wiegert, Zach	G/OT	Nebraska	1999-2002
Wilford: Ernest	WR	Virginia Tech	2004
Wilkerson; Bruce	OT	Tennessee	1995
Williams: James	ŁВ	Mississippi State	1995
Williams: Jermaine	FB	Houston	2000
Williams: Lamanzer	ÐΕ	Minnesota	1998
Williams; Mark	ŁВ	Ohio State	1995
Wiłliams: Maurice	Ψ <u>-</u> Σ	Michigan	2001-04
Williams: Randal	WR	New Hampshire	2001 04
Williams; Reggie	WR	Washington	2004
Williams; Sammy	¥Υ.	Okłahoma	2003
Wrighster; George	TE	Oregon	2003-04
Wynn; Renaldo	ÐΤ	Notre Dame	1997-2001
vv ymm; memarao	זים		1337-2001
		- Y -	
Yoder; Todd	₹E	Van d erbi l∖ t	2004
Young; David	S	Georgia Southern	2003
		7	
Zahumalau Chaus	ОТ	- Z -	0001
Zahursky; Steve	07 TE/LC	Kent State	2001
Zelenka; Joe	TE/LS	Wake Forest	2001-04
* Cobb: Cornish and She	eppard were	on the expanded 56-man rost	er ffor expansion

^{*} Cobb; Cornish and Sheppard were on the expanded 56-man roster (for expansion teams) during the first three weeks of the 1995 season



INJURED RESERVE

	(1	never on 53-man roster)	
Brown; Leon	RB	Eastern Kentucky	1995
Chambers; Derrick	G/OT	Florida	2002
Chustz; Joe	ΘT	Łouisiana Tech	2000
Cordova; Jorge	ŁB∤DE	Nevada-Reno	2004
Fisher, John	ÐΒ	Western Missouri	1996
Jackson; Al	€B	Georgia	1995
Mills; Javor	ÐΕ	Auburn	2003
Morabito, Tim	ÐΤ	Boston College	2002
Price; Marcus	G	Louisiana State	1995
Ziemann; Chris	ΘT	Miehigan	2002

PRACTICE SQUAD

DE Nathanieł Adibi (2004); RB Rich Ałexis (2004); RB David Allen (2002-03); WR Chad Askew (1997); DE Troy Bailey (1999); WR Donnell Baker (1997); DT David Barnard (1997); OT Mark Bristol (2002); RB Jason Brookins (2000); CB Chris Brown (2003); OT Sean Bubin (2004); WR Matt Cherry (2004); OT Ronald Cherry (1996); LB Sedric Clark (1996); DT James Clyburn (1998); RB Leroy Collins (1999); DE Jomo Cousins (2000); LB Jamal Cox (1995); OT Seth Dittman (1996); G Konrad Dean (2003); WR Henry Douglas (2001); WR Damon Dunn (1998); G Derrick Fletcher (2004); WR Richmond Flowers (2001); OT Mike Flynn (1997); DE Randy Garner (2001); DE Harold Gragg (1997); QB Quinn Gray (2003); OG Andrew Greene (1998); C-G Brock Gutierrez (1998); DE Omari Hand (2004); WR Darren Hall (1999); LB Tyrone Hines (1997); G Tam Hopkins (2001); G Tyrone Hopson (2001); WR Mike Horacek (2000); WR Harrison Houston (1995); LB Aaron Humphrey (2002); DE Michael Josiah (2003); RB Morgan Kane (2000); C David Kempfert (1999); RB Steve Lee (1997); DT Matt Leonard (2003); CB Clarence Love (1999); DT Anthony Maddox (2004); DT Jeff Marriott (2000); LB Ryan McCoy (1995); TE Rod Monroe (2000); WR Ramondo North (2001-02); DE Gabe Nyenhuis (2004); TE Tevita Ofahengaue (2001); CB Jason Olford (2002); OT Chris Oltmanns (1996); WR Corey Parchman (2002); RB Chris Parker (1996); RB Pepe Pearson (1998); S Kevin Peoples (1999); S Ray Perryman (2003); LB Duke Pettijohn (2002); LB Curtis Randall (2003); WR Jimmy Redmond (2001); LB Moses Regular (1996); C Brett Romberg (2003); DT Richard Seals (2000); DE Jason Simmons (1995); RB Joe Smith (2003); LB Brandon Southward (1999); G Barry Stokes (1996); DE Rahmaan Streater (1999); G Joe Tate (2004); DE Josh Taves (1996); WR Ryan Thelwell (1999); RB Malcolm Thomas (1997-98); TE Mark Thomas (1998); LB Cedric Thornton (1996); LB Deryck Toles (2004); OT Keith Wagner (1996); LB Al Wallace (1997); G Chad Ward (2001); OT Craig Warren (1997); WR Huey Whittaker; DE Seante

HEAD COACHES

Tom Coughlin Syracuse 1995-2002

ASSISTANT COACHES

Ken Anderson Mark Asanovich Joe Baker John Bonamego Paul Boudreau Dom Capers Pete Carmichael Les Ebert Randy Edsall Perry Fewell Greg Finnegan Frank Gansz Kevin Gilbride	Augustana St. Głoud State Princeton Centrał Michigan Boston Gollege Mount Union (Ohio) Montetair State Minnesota-Duluth Syracuse Lenoir-Ryhne Cornell Navy Southern Connecticut State	2003-04 2003-04 1995-98 1999-2002 2003-04 1999-2000 1995-97 1998-2002 1998-2002 2006-01 1995-96
Mike Hałuchak	Southern California	2003-04
Ray Hamilton	Okłahoma	2003-04
Paul Haynes	Kent State	2001
Andy Heck	Notre Dame	2004
Fred Hoaglin	Pittsburgh	1997-2001
Todd Howard	Texas A&M	2003-04



Jeff Hurd Fort Hays (Kan.) State 1995-97 John Hufnagel Penn State 2882 Jerald Ingram Miehigan 1995-2002 Dick Jauron Yale 1995-98 Łane Kiffin Fresno State 2000 **Larry Kirksey** Eastern Kentucky 2003 Oregon Tech 2002 Ty Knott Bob Ligashesky Indiana (Pa.) 2004 Anthony Lynn Texas Tech 2003-04 Mike Maser Buffalo 1995-2002 Paul McCord Western Maryland 2003 Garrick McGee Oklahoma 2000-01 Penn State John McNulty 1998-2002 Gary Moeller Ohio State 2881 Bill Musgrave Oregon 2003-04 Niek Nieołau Southern Connecticut State 1995-96 Chris Palmer Southern Connecticut State 1997-98 Jerry Pałmieri Montelair State 1995-2002 Larry Pasquale Bridgeport (Conn.) 1995-99 John Pease 1995-2002 Utah Beb Petrine Carroll (Mont.) 1999-2001 Mike Priefer Navy 2002 Alvin Reynolds Indiana State 2003-04 Alfredo Roberts Miami (Fla.) 2003-04 Pete Rodriguez Western State 2004 1995-2002 Lucious Selmon **Oklahoma** Steve Shafer Utah State 2003-04 Mike Smith East Tennessee 2003-04 Tony Sparano New Haven (Conn.) 2002 Miké Sullivan Army 2002-03 Steve Szabo Navy 1995-2002

JAGUARS ALL-TIME BY COLLEGE

10 — Tennessee

7 — Boston College; Florida; North Carolina; Notre Dame; Virginia Tech

6 — Michigan State; Florida State; Virginia

5 — California, Michigan, Southern Cal, Syracuse, Washington, West Virginia

4 — Colorado; East Carolina; Georgia; Georgia Southern; Kansas State; Mississippi State; Penn State; San Diego State; UCLA

3 — Alabama; Arizona; Auburn; Baylor; Cincinnati; Colorado State; Duke; Georgia Tech; Louisiana State; Louisiana Tech; Louisville; Marshall; Maryland; Miami (Fla.); Missouri; Nebraska; North Carolina State; Northern Arizona; Ohio State; Oregon; Southern U.; Southern Mississippi; Temple; Utah

2 — Alabama-Birmingham, Alabama State, Arkansas-Pine Bluff, Arkansas State; Clemson, Hampton, Houston, Howard, Idaho, Illinois, Indiana, Jackson State, Marshall, McNeese State; Mississippi, North Carolina A&T, Northern Iowa, Oklahoma, Oklahoma State; Oregon State; Pittsburgh, Stanford, Southwest Texas State; Texas A&M, Texas Southern, Troy State; Tulane, Utah State; Vanderbilt, Wake Forest, Washington State; Weber State; Wisconsin

1 — Alcorn State; Appalachian State; Arizona State; Arkansas; Augustana (S.D.); Austin Peay; Bethune-Cookman; Boise State; Brown; Cat Poly-SLO; Central Floida; Central State; Cornell; Dartmouth; Delta State; Eastern Illinois; Eastern Kentucky; Florida A&M; Fresno State; Hawaii; Indiana (Pa.); Iowa; Jacksonville; Kent State; Kentucky; Kentucky State; Langston; Lehigh; Lenoir-Rhyne; Louisiana-Lafayette; Louisiana-Monroe; Memphis; Miami (Ohio); Middle Tennessee State; Minnesota; Mississippi Delta; Montana; New Hampshire; Nebraska Wesleyan; Nevada-Las Vegas; Nevada-Reno; New Haven; New Mexico; Nicholls State; North Carolina Central; Princeton; Purdue; Rice; Sacramento State; Saginaw Valley State; Santa Clara; South Carolina; Southern Illinois; Southwest Louisiana; Tennessee Tech; Texas; Tuskegee; Western Carolina; Western Michigan; Wyeming

ALL-TIME TRADES

(includes trades involving players only)

- 1995 -

April 21 QB Mark Brunel from Green Bay for third- and fifth-round draft choices in 1995

May 30 TE Ty Hallock from Detroit for CB Corey Raymond



- Aug. 26 TE Craig Keith from Pittsburgh for a seventh-round draft choice in 1996
- Aug. 27 TE Pete Mitchell from Miami for WR Mike Williams

- 1997 -

- Aug. 24 DE Paul Frase to Green Bay for a sixth-round draft choice in 1998
- Aug. 24 OT Jimmy Herndon to Chicago for a seventh-round draft choice in 1998

- 1998 -

Feb. 13 QB Rob Johnson to Buffalo for first- (No. 9 overall) and fourth-round draft choices in 1998

-1999 -

Oct. 19 DE Regan Upshaw from Tampa Bay for a sixth-round draft choice in 2001

- 2000 -

Aug. 16 G Brenden Stai from Kansas City for a fourth-round draft choice in 2001

- 2002 -

- Apr. 20 MkB Wali Rainer from Gleveland in exchange for moving down three spots in third round of 2002 draft
- June 20 CB Ike Charlton from Seattle for a seventh-round draft choice in 2003

-2003 -

Aug. 26 S Anthony Mitchell from Baltimore for a conditional draft choice in 2004

- 2004 -

- Mar. 3 QB Mark Brunell to Washington for a third-round draft choice in 2004
 Apr. 8 GB Jason Craft to New Orleans for a fifth-round draft choice in 2004
 Apr. 25 WR Kevin Johnson to Baltimore for a fourth-round draft choice in 2004
 - **2005 -**

None

1995 EXPANSION DRAFT

(February 15, 1995; alternated choices with Carolina)

(Draft round, position, player, former team) 1. QB Steve Beuerlein; Arizona; 2. CB Corey Raymond; N.Y. Giants; 3. OT Jeff Novak; Miami; 4. DE John Duff; L.A. Raiders; 5. LB Keith Goganious; Buffalo; 6. LB Mark Williams; Green Bay; 7. CB Al Jackson; Philadelphia; 8. C/OG Mark Tucker; Arizona; 9. DT Paul Frase; N.Y. Jets; 10. G Tom Mystinski; Chicago; 11. WR Willie Jackson; Dallas; 12 DB Othello Henderson; New Orleans; 13. LB Santo Stephens; Cincinnati; 14. DB Darren Carrington; San Diego; 15. DB Michael Davis; Houston; 16. DB Dave Thomas; Dallas; 17. RB Mazie Royster; Tampa Bay; 18. FB Le'Shai Maston; Houston; 19. WR Charles Davenport; Pittsburgh; 20. S Monty Grow; Kansas City; 21. RB Mareus Wilson; Green Bay; 22. LB Brant Boyer; Miami; 23. S Harry Colon; Detroit; 24. TE Derek Brown; N.Y. Giants; 25. LB James Williams; New Orleans; 26. G Eugene Chung; New England; 27. RB Reggie Cobb; Green Bay; 28. WR Desmond Howard; Washington; 29. WR Kelvin Martin; Seattlet; 30.

JAGUARS ALL-TIME DRAFT CHOICES

WR Cedric Tillman; Denver; 31. DB Rogerick Green; Tampa Bay

			– 1995 –		
RD	PLAYER	POS	COLLEGE	OVERALL	(drafted alternately 2-1)
1a	Tony Boselli	ΘT	Southern California	2	
1b	James Stewart	RB	Tennessee	19	
2a	Brian DeMarco	ΘT	Michigan State	40	
2b	Bryan Sehwartz	MŁB	Augustana (S.D.)	64	
3	Chris Hudson	S	Colorado	71	
4a	Reb Jehnsen	QB	Southern California	99	
4b	Mike Thompson	DT	Wisconsin	123	
5	Ryan Christopherson	FB	Wyoming	169	
6	Mareus Price	OΤ	Louisiana State	172	
7	Curtis Marsh	WR	Utah	219	The second second





RD PLAYER POS COLLEGE OVERALL (chrafted alternately 2-3 1 Kevin Hardy LB Illinois 2 2 Teny Brackens DE Texas 33 2b Michael Cheever C Georgia Tech 69 3 Aaron Beasley CB West Virginia 63 4 Reggie Barlow WR Alabama State 110 5 Jimmy Herndon OT Houston 146 6a John Fisher SS Missouri Western 170 6b Chris Doering WR Florida 185 7a Clarence Jones WR Tennessee State 227 7b Gregory Spann WR Jackson State 228	0-
1 Kevin Hardy LB Illinois 2 2a Teny Brackens DE Texas 33 2b Michael Cheever C Georgia Tech 60 3 Aaron Beasley CB West Virginia 63 4 Reggie Barlow WR Alabama State 110 5 Jimmy Herndon OT Houston 146 6a John Fisher SS Missouri Western 170 6b Chirs Deering WR Florida 185 7a Clarence Jones WR Tennessee State 227 7b Gregory Spann WR Tennessee State 228 — 1997 — RD PLAYER POS COLLEGE OVERALL (drafted alternately 21-20 1 Renalde Wynn DT Notre Dame 21 19-18-17 2 Mike Łogan S West Virginia 50 3 James Hamilten LB North Carolina 79	0-
2a Tony Brackens DE Texas 33 2b Michael Cheever C Georgia Tech 60 3 Aaron Beasley CB West Virginia 63 4 Reggie Barlow WR Alabama State 110 5 Jimmy Herndon OT Houston 146 6a John Fisher SS Missouri Western 170 6b Chris Deering WR Florida 185 7a Clarence Jones WR Tennessee State 227 7b Gregory Spann WR Tennessee State 228 — 1997 — RD PLAYER POS COLLEGE OVERALL (drafted alternately 21-20 1 Renarded Wynn DT Notre Dame 21 19-18-17 2 Mike Logan S West Virginia 50 3 James Hamilton LB North Carolina 79 4 Seth Payne DT Cornell 11	
2b Michael Cheever S Georgia Tech 60 3 Aaron Beasley CB West Virginia 63 4 Reggie Barlow WR Alabama State 110 5 Jimmy Herndon OT Houston 146 6a John Fisher SS Missouri Western 170 6b Chris Deering WR Florida 185 7a Charence Jones WR Tennessee State 227 7b Gregory Spann WR Jackson State 228	
3 Aaron Beasley CB West Virginia 63 4 Reggie Barłow WR Ałabama State 110 5 Jimmy Herndon OT Houston 146 6a John Fisher SS Missouri Western 170 6b Chris Doering WR Florida 185 7a Cłarence Jenes WR Tennessee State 227 7b Gregory Spann WR Jackson State 228 — 1997 — RD PLAYER POS COLLEGE OVERALL (drafied alternately 21-20-20-20-20-20-20-20-20-20-20-20-20-20-	
4 Reggie Barlow WR Ałabama State 119 5 Jimmy Hernden OT Houston 146 6a John Fisher SS Missouri Western 170 6b Chris Doering WR Florida 185 7a Głarence Jones WR Tennessee State 227 7b Gregory Spann WR Jackson State 228 - 1997 - RD PLAYER POS COLLEGE OVERALL (drafted alternately 21-20-20-20-20-20-20-20-20-20-20-20-20-20-	
6a John Fisher SS Missouri Western 170 6b Chris Deering WR Flerida 185 7a Cłarence Jenes WR Tennessee State 227 7b Gregory Spann WR Jackson State 228 — 1997 — RD PLAYER POS COLLEGE OVERALL (drafted alternately 21-20 1 Renarlde Wynn DT Notre Dame 21 19-18-17 2 Mike Łogan S West Virginia 50 3 James Hamilten LB North Carelina 79 4 Seth Payne DT Cornell 114	
6b Chris Doering WR Florida 185 7a Clarence Jenes WR Tennessee State 227 7b Gregory Spann WR Jackson State 228	
7a Głarence Jones 7b Gregory Spann WR Tennessee State 227 7b Gregory Spann WR Jackson State 228	
The Gregory Spann	
POS COLLEGE OVERALL (drafted alternately 21-20 1 Renalde Wynn DT Notre Dame 21 19-18-17 2 Mike Logan S West Virginia 50 3 James Hamilton LB North Carolina 79 4 Seth Payne DT Cornell 114	
RD PLAYERPOSCOLLEGEOVERALL(drafted alternately 21-20-10-10-10-10-10-10-10-10-10-10-10-10-10	
1 Renaldo Wynn DT Notre Dame 21 19-18-17 2 Mike Logan S West Virginia 50 3 James Hamilton LB North Carolina 79 4 Seth Payne DT Cornell 114	
2 Mike Logan S West Virginia 50 3 James Hamilton LB North Carolina 79 4 Seth Payne DT Cornell 114	(4)
3 James Hamilton LB North Carolina 79 4 Seth Payne DT Cornell 114	
4 Seth Payne DT Cornell 114	
6 Daimon Shelton FB Sacramento State 184	
7 Jon Hesse ŁB Nebraska 221	
1000	
— 1998 — RD PLAYER POS COLLEGE OVERALL (drafted alternately 25-26	6)
1a Fred Taylor RB Florida 9	<u> </u>
1b Denevin Darius S Syracuse 25	
2 Cordell Taylor CB Hampton 57	
3 Jonathan Quinn QB Middle Tennessee 86	
4a Tavian Banks RB Iowa 101	
4b Harry Deligianis DT Youngstown State 118 5 John Wade © Marshall 148	
5 John Wade © Marshall 148 6a Lamanzer Williams DE Minnesota 179	
6b Kevin McLeod FB Auburn 182	
7a Alvis Whitted WR North Carolina State 192	
7b Brandon Tolbert OLB Georgia 214	
– 1999 –	
RD PLAYER POS COLLEGE OVERALL (drafted alternately 26-25	5)
1 Fernande Bryant CB Ałabama 26	-/-
2 Larry Smith DT Florida State 56	
3 Anthony Cesario G Colorado State 88	
4 Kevin Łandołt DT West Virginia 121	
5 Jason Craft CB Colorado State 160	
6 Emarlos Leroy DT Georgia 182 7a Dee Moronkola CB Washington State 242	
7b Chris White DE Southern 246	
- 2000 -	
RD PLAYER POS COLLEGE OVERALL (drafted 29th)	_
1 R. Jay Soward WR Southern California 29 2 Brad Meester G/C Northern Iowa 60	
3 T.J. Staughter MLB Southern Mississippi 92	
4 Joe Chustz OT Louisiana Tech 123	
5 Kiwaukee Thomas CB Georgia Southern 159	
6 Emanuel Smith WR Arkansas 196	
7a Erik Olson S Colorado State 236	
7b Rob Meier DE Washington State 241	
7c Shyrone Stith RB Virginia Tech 243 7d Danny Głark LB Illinois 245	
7e Mark Baniewicz OT Syracuse 247	
State State of State State State of State Sta	
- 2001 -	40'
RD PLAYER POS COLLEGE OVERALL (drafted alternately 13, 11, 12	12)
1 Marcus Stroud DT Georgia 13 2 Maurice Williams OT Michigan 43	
Thompson 40	



3a 3b 5	Eric Westmoreland James Boyd David Leaverton Chad Ward	LB S P G	Tennessee Penn State Tennessee Washington		73 94 142 170		
	Anthony Denman	ŁB	Notre Dame		213		
7b	Marlon McCree	S	Kentucky		233		
	Richmond Flowers	WR	Tennessee-Ch	attanooga			
7d	Randy Chevrier	LS/DT	MeGill (Quebe	e; Canada)	241		
			- 2002	_			
RD	PLAYER	POS	COLLEGE		RALL	(drafted alternately 9,	8 11 10)
1	John Henderson	DT	Tennessee		9	(carcatoca cator rottory of	9 : 1, 10,
2	Mike Pearson	ŌΤ	Florida		40		
3	Akin Ayodele	ĿВ	Purdue		89		
4 a	David Garrard	QB	East Carolina		108		
4b	Chris Łuzar	₹E	Virginia		118		
6	Clenton Ballard	ÐΤ	SW Texas Sta	te	180		
₹a	Kenda# Newson	WR	Middle Tennes	ssee State	222		
7b	Steve Smith	€B	Oregon		247		
7€	Hayden Epstein	PΚ	Miehigan		248		
			- 2003				
RD	PLAYER	POS	COLLEGE		VERAL I	_ (drafted altern	ately 8 7)
1	Byron Leftwich	QB	Marsha#		7	- Juranea anem	atery o, r
2	Rashean Mathis	ĐΒ	Bethune-Cook	man	39		
3	Vince Manuwai	G	Hawaii		72		
4a	George Wrighster	ΤE	Oregon		104		
4b	ŁaBrandon Toefield	RB	Louisiana Stat	e	132		
6a	Brandon Green	ÐΕ	Rice		176		
6b	David Young	S	Georgia South	iern	179		
6€	Marques Ogden	OΤ	Howard		193		
7	Malaefou MacKenzie	FB	Southern Calif	ornia	218		
			- 2004				
DΠ	PLAYER	POS	COLLEGE		RALL	(drafted alternate	W0 8 7 6)
1	Reggie Williams	WR	Washington	OAF	9	(uranteu anternate	iy 3, 0, 7, 0)
2a	Daryl Smith	ŁВ	Georgia Tech		39		
2b	Greg Jones	RB	Florida State		55		
3	Jorge Cordova	ŁВ	Nevada		86		
4a	Anthony Maddox	ÐΤ	Delta State		118		
	Ernest Wilford	WR	Virginia Tech		120		
5a	Josh Scobee	PΚ	Louisiana Teel	h	137		
5b	Chris Thompson	©В	Nicholls State		150		
5€	Sean Bubin	OT	l₩ineis		159		
7	Bobby Me©ray	ÐΕ	Florida		249		
			2005				
DD	PLAYER	POS	- 2005		RALL	(drafted alternat	aly 21 20
1	Matt Jones	WR	Arkansas	OVE	21	(drafted alternat	23,22)
2	Khalif Barnes	70	Washington		52		25,22)
3	Scott Starks	€B	Wisconsin		87		
	Alvin Pearman	RB	Virginia		127		
	Gerald Sensabaugh	S	North Carolina	1	157		
	Chad Owens	WR	Hawaii	•	185		
6b	Pat Thomas	ŁВ	North Carolina	State	194		
7	Chris Roberson	©В	Eastern Michig	gan	237		
		EIDE		V DAGE	TION		
		FIRS	ST ROUND E				
	e receiver		3	Linebacke			1
	ensive tackle		3	Offensive			1
	rterbaek		1	Running b	oaek		1
Gor	nerba c k		1	Safety			1
		ALL-T	IME DRAFT	BY POS	<u> 101718</u>	V	
\A/iel	e receiver		14	Defensive			11
	baeker		13	Safety	lackie	- 4	11
	ning baek		11	Cornerba	ek		9
	nsive tackle		11	Defensive		No. of the last	6
	-		•		THE RES	A	E 400



 Quarterback
 4
 Płacekieker
 2

 Guard
 4
 Punter
 1

 Tight end
 3
 Łong snapper
 1

 Center
 2

UNRESTRICTED FREE AGENT HISTORY

UNITESTINI	JIED	FREE AGENT HISTORY
		– 1995 –
PLAYERS SIGNED (12) Shawn Bouwens	POS G	DATE (TEAM) Signed on February 29 /from Detroit)
Don Davey	ÐΤ	Signed on February 28 (from Detroit) Signed on February 28 (from Green Bay)
Joel Smeenge	ÐΕ	Signed on February 28 (from New Orleans)
Vinnie Głark	€B	Signed on March 3 (from New Orleans)
Bryan Barker	P	Signed on March 7 (from Philadelphia)
Kelvin Pritchett	ÐΤ	Signed on March 11 (from Detroit)
Jeff Łageman	ÐΕ	Signed on March 14 (from N.Y. Jets)
Mickey Washington Dave Widell	©B ©	Signed on March 14 (from Buffalo) Signed on March 15 (from Denver)
Mike Dumas	S	Signed on April 24 (from Buffalo)
Mike Wiłliams	WR	Signed on May 4 (from Miami)
Ernest Givins	WR	Signed on June 2 (from Houston)
DI AVEDO GIONED (E)	DOO	- 1996 -
PLAYERS SIGNED (5) Leon Searcy	POS OT	Signed on February 18 (from Pittsburgh)
Eddie Robinson	ŁB	Signed on March 1 (from Houston)
Keenan McCarde#	WR	Signed on March 2 (from Baltimore)
Todd Phileox	QB	Signed on April 11 (from Tampa Bay)
John Jurkovie	Ð₹	Signed on April 13 (from Green Bay)
PLAYERS LOST (5)	0	Signed by Con Francisco on March 00
Eugene Chung Steve Beuerlein	G QB	Signed by San Francisco on March 20 Signed by Carolina on April 3
Darren Carrington	S	Signed by Oakland on April 22
Desmond Howard	WR	Signed by Green Bay on July 12
Tom Mys∜inski	G	Signed by Pittsburgh on April 24
DI AVERS SIGNED (1)	POS	- 1997 -
PLAYERS SIGNED (1) Deon Figures	©B	DATE (TEAM) Signed on March 5 (from Pittsburgh)
PLAYERS LOST (1)	OB	Signed on Maron 5 (nom r massargin)
Ernie Łogan	ÐΕ	Signed by New York Jets on March 20
		1000
PLAYERS SIGNED (2)	POS	— 1998 — DATE (TEAM)
Bryce Paup	ŁB	Signed on February 16 (from Buffalo)
Quentin Neujahr	©_	Signed on March 3 (restricted free agent from Balt.)
PLAYERS LOST (6)		
Ty Hallock	FB	Signed by Chicago on February 16
Natrone Means	RB	Signed by San Diego on March 6
Derek Brown Dave Wide\	₹E ©	Signed by Oakland on May 13 Signed by Atlanta on May 13
Esera Tuaolo	ÐΤ	Signed by Atlanta on May 14
Randy Jordan	RB	Signed by Oakland on June 2
		- 1999 -
PLAYERS SIGNED (3)	POS	DATE (TEAM)
Gary Wałker	ÐΤ	Signed on February 12 (from Tennessee)
Carne# Łake	S	Signed on February 13 (from Pittsburgh)
Kyle Brady	₹E	Signed on February 16 (transition player from N.Y. Jets)
PLAYERS LOST (9) Zack Crockett	FB	Signed by Oakland on March 16
Travis Davis	S	Signed by Pittsburgh on April 19
Brian DeMarco	G/OT	
Chris Hudson	G/O F	Signed by Cincinnati on April 2

jaguars.com



John Jurkovic Pete Mitchell Kelvin Pritchett Trey Sadowski Fernando Smith	DE 4E 4E D1	Signed by Steveland on March 26 Signed by New York Giants on March 24 Signed by Detroit on April 27 Signed by Washington on April 21 Signed by Baltimore on March 19
DI AVERS SIGNED (0)	POS	- 2000 - DATE (TEAM)
PLAYERS SIGNED (2) Hardy Niekerson Jamie Martin	MŁB QB	Signed on February 22 (from Tampa Bay) Signed on February 22 (from Gleveland)
PLAYERS LOST (7) Ben Coleman Jay Fiedler Joe Patton James Stewart Dave Thomas Rich Tylski Regan Upshaw	OT∤G QB OT RB GB G	Signed by San Diego Chargers on June 15 Signed by Miami on February 22 Signed by San Diego on March 16 Signed by Detroit on February 15 Signed by New York Giants on April 7 Signed by Pittsburgh on February 29 Signed by Oakland on March 1
PLAYERS SIGNED (0)	POS	– 2001 – DATE (TEAM)
PLAYERS LOST (4) Bryan Barker Fodd Fordham Mike Logan Daimon Shelton	P G/OT S FB	Signed by Washington on April 12 Signed by Denver on April 17 Signed by Pittsburgh on April 2 Signed by Chicago on May 23
PLAYERS SIGNED (4)	POS	- 2002 - DATE (TEAM)
Patrick Johnson Bobby Shaw Chris Naeole Detron Smith	WR WR G FB	Signed on March 18 (from Baltimore) Signed on April 3 (from Pittsburgh) Signed on April 5 (from New Orleans) Signed on April 8 (from Denver)
PLAYERS LOST (5) Renatde Wynn Mike Hothis Jeff Posey Sean Dawkins Jonathan Quinn	DE PK LB WR QB	Signed by Washington on March 28 Signed by Buffalo on April 9 Signed by Houston on April 18 Signed by Minnesota on April 25 Signed by Kansas City on May 1 — 2003 —
PLAYERS SIGNED (4)	POS	DATE (TEAM)
Mike Peterson Keith Mitchell Hugh Douglas Mare Edwards	ŁB ŁB DE FB	Signed on March 13 (from Indianapolis) Signed on March 14 (from Houston) Signed on March 15 (from Philadelphia) Signed on March 15 (from New England)
PLAYERS LOST (7) Zach Wiegert Patrick Johnson John Wade Bobby Shaw Todd Fordham Wall Rainer Stacey Mack	O₹ WR © WR O₹/G MLB RB	Signed by Houston on March 3 Signed by Washington on March 11 Signed by Fampa Bay on March 12 Signed by Buffalo on March 18 Signed by Pittsburgh on March 20 Signed by Detroit on April 7 Signed by Houston on April 8 — 2004 —
PLAYERS SIGNED (8) Todd Yoder Tommy Hendricks Mike Compton Lewis Sanders Deon Grant Juran Bolden Greg Favors Doug Johnson	POS TE LB OT DB S GB LB QB	DATE (TEAM) Signed en March 5 (from Tampa Bay) Signed en March 8 (from Miami) Signed en March 9 (from New England) Signed en March 9 (from Cleveland) Signed en March 10 (from Carolina) Signed en March 24 (from Atlanta) Signed en March 24 (from Carolina) Signed en April 28 (from Atlanta)



PLAYERS LOST (4)		
Leander Jordan	70	Signed by San Diego on March 4
Fernando Bryant	€B	Signed by Detroit on March 5
Danny Clark	ŁВ	Signed by Oakland on March 12

Jamar Nesbit	G/C	Signed by New Orleans on March 29
PLAYERS SIGNED (3)	POS	— 2005 — DATE (TEAM)
Reggie Hayward Kenny Wright Tony Williams	DE GB DT	Signed on March 2 (from Denver) Signed on March 31 (from Houston) Signed on April 6 (from Cincinnati)
PLAYERS LOST (1) Bob Whitfield	POS ⊙₹	DATE (TEAM) Signed by New York Giants on May 4

JAGUARS BY THE NUMBERS

- 1 Mike Hollis (1995-2001)
- Steve Lindsey (1999-2000), Chris Hanson (2001-04)
- 3 Jaret Holmes (2001), Tim Seder (2002), Mark Royals (2003)
- 4 Bryan Barker (1995-2000)
- Todd Philcox (1996), Jim Tarle (2000-01), Danny Boyd (2002), Quinn Gray (2003-04)
- Hayden Epstein (2002), Seth Marler (2003-04)
- 7 Steve Beuerlein (1995), Will Furrer (1998), Richie Cunningham (2002), Byron Leftwich (2003-04)
- 8 Mark Brunell (1995-2003)
- Brad Goebel (1995), David Garrard (2002-04)
- Jamie Martin (1998, 2000), Roderick Robinson (2001), Kent Graham (2002), Josh Scobee (2004)
- 11 Rob Johnson (1995-97), Jay Fiedler (1999), Reggie Williams (2004)
- 12 Jim Miller (1997), Jonathan Quinn (1998-2001)
- 16 Steve Matthews (1997), Troy Edwards (2004)
- 17 Phil Stambaugh (2001), Jimmy Redmond (2003)
- 19 Ernest Wilford (2004)
- 20 Chris Hudson (1995), Natrone Means (1996-97), Donovin Darius (1998-2004)
- 21 Deral Boykin (1995), Tommy Johnson (1995), Aaron Beasley (1996-2001), Steve Smith (2002), Brad Franklin (2003), Juran Bolden (2004)
- 22 Bucky Brooks (1996-97), Tavian Banks (1998-99), Frank Moreau (2001), Reggie White (2001), Robert Bean (2002), LaBrandon Toefield (2003-04)
- 23 Randy Jordan (1995-97), Cordell Taylor (1998), Corey Chamblin (1999), Anthony Johnson (2000), Ike Charlton (2002), Ray Perryman (2003-04)
- 24 Harry Colon (1995), Rashid Gayle (1996), Chris Howard (1998-2000),

- Craig Miller (2000), Delvin Brown (2001), Kiwaukee Thomas (2003-04)
- 25 Mickey Washington (1995-96), Curtis Anderson (1997), Fernando Bryant (1999-2003)
- 26 Rogerick Green (1995), Kevin Devine (1997-98), Rayna Stewart (1999-2000), Ainsley Battles (2001-02), Blue Adams (2003), David Richardson (2004)
- 27 Vinnie Clark (1995-96), Deon Figures (1997-98), Shad Criss (2000), Earthwind Moreland (2001), Damen Wheeler (2001), Rashean Mathis (2003-04)
- 28 Monty Grow (1995), Dana Hall (1996-97), Fred Taylor (1998-2004)
- 29 Darren Carrington (1995), Ricky Parker (1997), Tawambi Settles (1998), Jason Craft (1999-2003), Chris Thompson (2004)
- 30 Darren Studstill (1995-96), Michael Swift (2000), Dewayne Washington (2004)
- 31 Daimon Shelton (1997-2000), Patrick Washington (2001-02), Chris Brown (2003)
- 32 Vaughn Dunbar (1995), Mike Logan (1997-2000), Marlon McCree (2001-03), David Allen (2004)
- 33 James Stewart (1995-99), Shyrone Stith (2000), James Trapp (2003), Greg Jones (2004)
- 34 Reggie Cobb (1995), Roger Graham (1996), Zack Crockett (1998), Stacey Mack (1999-2002), David Allen (2003)
- 35 Le'Shai Maston (1995-96), Elvis Joseph (2001-02), Deke Cooper (2003-04)
- 36 Ryan Christopherson (1995-96), Ron Janes (1998), Renard Cox (2001)
- 37 Chris Hudson (1996-98), Carnell Lake (1999-2000), David Young (2003), Deon Grant (2004)
- 38 Mike Dumas (1995), Blaine McElmurry (1998-99), Dan Alexander (2002)
- 39 Chris Parker (1997)

- 40 Gordon Laro (1995), Robert Massey (1996), Malaefoe MacKenzie (2003)
- 41 Dave Thomas (1995-99), Kiwaukee Thomas (2000-02), Nick Sorensen (2003-04)
- 42 Ricky Bell (1996), Chad Dukes (2000), James Boyd (2001-02), Anthony Mitchell (2003)
- 43 George Jones (1998), Jermaine Williams (2000)
- 44 Bryan Dickerson (1995), Marc Edwards (2003-04)
- 45 Travis Davis (1995-98), JoJuan Armour (1999), Erik Olson (2000), Chris Fuamatu-Ma'afala (2003-04)
- 48 Chris Griffin (1996)
- 49 Ty Hallock (1997)
- 50 Tom Myslinski (1995), Eddie Robinson (1996-97), Erik Storz (1998-2000), Joe Wesley (2001), Tony Gilbert (2003-04)
- 51 Mark Williams (1995), Kevin Hardy (1996-01), Akin Ayodele (2002-04)
- 52 Brant Boyer (1995-2000), Eric Westmoreland (2001-03), Daryl Smith (2004)
- 53 Santo Stephens (1995), Nate Dingle (1996), Eddie Mason (1998), T.J. Slaughter (2000-03), Hakim Akbar (2003)
- 54 Keith Goganious (1995), Ty Hallock (1996), James Hamilton (1997-98), Chester Burnett (1999), Troy Pelshak (2000), Donny Green (2001), Mike Peterson (2003-04)
- 55 Tom McManus (1995-99), Danny Clark (2000-03), Greg Favors (2004)
- 56 Jeff Lageman (1995-98), Lonnie Marts (1999), Hardy Nickerson (2000-01), Bobby Brooks (2002), Shannon Taylor, (2003), Deon Humphrey (2003), Jason Gildon (2004)
- 57 Jeff Kopp (1996-98), Reggie Lowe (1998), Corey Terry (1999), Joseph Tuipala (2001-02), Tommy Hendricks (2004)
- 58 Bryan Schwartz (1995-99), Lonnie Marts (2000), Jeff Posey (2001), Wali Rainer (2002), Hugh Douglas (2003), Jorge Cordova (2004)
- 59 Reggie Clark (1995-96), Edward Thomas (2000-02), Keith Mitchell (2003), Jimmy McClain (2004)
- 60 Sammy Williams (2003)
- 61 Emarlos Leroy (1999)
- 62 Ben Coleman (1995-99), Dennis Norman (2004)
- 63 Frank Cornish (1995), Michael Cheever (1996-98), Brad Meester (2000-04)
- 64 John Jurkovic (1996-98), Aaron Koch (2000-02), Jamar Nesbit (2003)
- 65 Bronzell Miller (1995), Quentin Neujahr (1998-2000), Chris Naeole (2002-04)
- 66 Shawn Bouwens (1995), Greg Huntington (1996-97), John Wade (1998-2002), Brett Romberg (2003-04)

- 67 Jeff Novak (1995-98), Steve Ingram (1999), Gannon Shepherd (2000-01), Daryl Terrell (2002), Vince Manuwai (2003-04)
- 68 Bruce Wilkerson (1995), Mark Nori (1997-98), Brenden Stai (2000), Derrick Fletcher (2004)
- 69 Eugene Chung (1995), Mark Baniewicz (2000-01), Roger Chanoine (2002)
- 70 Patrick Venzke (2001), Bob Whitfield (2004)
- 71 Tony Boselli (1995-2001)
- 72 Leon Searcy (1996-2000), Steve Zahursky (2001), Derrick Chambers (2001), Mike Pearson (2002-04)
- 73 Brian DeMarco (1995-98), Jeff Smith (2000-01), Dave Kadela (2002)
- 74 Jimmy Herndon (1996), Lamanzer Williams (1998), Chris White (1999), Joe Chustz (2000), Maurice Williams (2001-04)
- 75 Eric Curry (1998-99), Michael Mason (2000)
- 76 Rich Tylski (1996-99), Dwayne Ledford (2000), Leander Jordan (2002-03), Ephraim Salaam (2004)
- 77 Andre Davis (1996), Zach Wiegert (1999-2002), Marques Ogden (2003), Mike Compton (2004)
- 78 Greg Huntington (1995), Todd Fordham (1997-2002), Elton Patterson (2004)
- 79 Dave Widell (1995-97), Anthony Cesario (1999), Reggie Nelson (2000), Drew Inzer (2002)
- 80 Willie Jackson (1995-97), Kyle Brady (1999-2004)
- 81 Desmond Howard (1995), Andre Rison (1996), Chris Griffin (1996), Will Moore (1997-98), R. Jay Soward (2000-01), Bobby Shaw (2002), Matthew Hatchette (2003)
- 82 Jimmy Smith (1995-2004)
- 83 Pete Mitchell (1995-98, 2002), Lenzie Jackson (1999), Greg DeLong (2000), Ryan Neufeld (2000), Joe Zelenka (2001), J.J. Stokes (2003), Kevin Johnson (2003), Todd Yoder (2004)
- 84 Ernest Givins (1995), Terrence Warren (1995), Reggie Barlow (1996-2000), Sean Dawkins (2001), Patrick Johnson (2002), Jermaine Lewis (2003-04)
- 85 Rich Griffith (1995-2000), Damon Gibson (2001-02), Henry Douglas (2002), Kevin Lockett (2002), Cortez Hankton (2003-04)
- 86 Derek Brown (1995-97), Alvis Whitted (1998-2001), Micah Ross (2001-03), Troy Edwards (2003), Brian Jones (2004)
- 87 Cedric Tillman (1995), Keenan McCardell (1996-2001), Jimmy Redmond (2002), George Wrighster (2003-04)
- 88 Craig Keith (1995), Kendricke Bullard (1996), Ty Hallock (1996), Damon Jones (1997-2001), Joe Zelenka (2002-04)



- 89 Curtis Marsh (1995-96), Troy Sadowski (1998), Emanuel Smith (2000), Randal Williams (2001), Ryan Prince (2001), Chris Luzar (2002-03)
- 90 James Williams (1995), Tony Brackens (1996-2003), Derrick Ransom (2004)
- 91 Paul Frase (1995-96), Seth Payne (1997-01), Marco Coleman (2002), Anthony Maddox (2004)
- 92 Don Davey (1995-98), James Roberson (1999), Rob Meier (2000-04)
- 93 Ernie Logan (1995-96), Esera Tuaolo (1997), Jose White (1998), Kevin Landolt (1999), Emarlos Leroy (2000), Stalin Colinet (2002), Javor Mills (2002), Bobby McCray (2004)
- 94 Kelvin Pritchett (1995-98), Larry Smith (1999-2002), Lionel Barnes (2003-04)
- 95 Mike Thompson (1995), Jose White (1997), Bryce Paup (1998-99), Paul

- Spicer (2000-04)
- 96 Bemard Carter (1995), Ashley Sheppard (1995), Clyde Simmons (1996-97), Fernando Smith (1998), Gary Walker (1999-2001), Chris Combs (2002), Matt Leonard (2003), Willie Blade (2004), Eddie Freeman (2004)
- 97 Ray Hall (1995), Juan Hammonds (1996), Renaldo Wynn (1997-2001), Clenton Ballard (2002), Brandon Green (2003-04)
- 98 Corey Mayfield (1995), Jabbar Threats (1997-98), Regan Upshaw (1999), David Richie (2000), John Henderson (2003-04)
- 99 Joel Smeenge (1995-2000), Marcus Stroud (2001-04)

CAREER LEADERS

RUSHING YARDS											
PLAYER	YEARS	NO	YARDS	AVG	LG	TD					
Fred Taylor	1998-2004	1;637	7;580	4.6	77t	48					
James Stewart	1995-1999	765	2 , 951	3.9	44t	33					
Mark Brune#	1995-2003	429	2,223	5.2	38	14					
Stacey Mack	1999-2002	372	1;498	4.0	54	19					
Natrone Means	1996-1997	396	1,330	3.4	35	11					
LaBrandon Toefield	2003-04	104	381	3.7	30	2					

PASSING YARDS										
PLAYER	YEARS	COMP	ATT	PCT	YARDS	TD	INT	RTG		
Mark Brune#	1995-2003	2;184	3;612	60.5	25;698	144	86	85.5		
Byron Łeftwich	2003-04	506	859	58.9	5;760	29	26	77.8		
Steve Beuerlein	1995	71	142	50.5	952	4	7	60.5		
Jonathan Quinn	1998-2001	66	125	52.8	748	3	4	65.7		
David Garrard	2002-04	70	130	54.0	691	4	3	69.7		
Jamie Martin	1998; 2000	49	78	62.8	662	4	1	101.5		
Jay Fiedler	1999	61	94	64.9	656	2	2	83.5		

RECEPTIONS										
PLAYER	YEARS	REC	YARDS	AVG	LG	TD				
Jimmy Smith	1995-2004	792	11;264	14.2	75	61				
Keenan McCardell	1996-2001	499	6;393	12.8	67t	30				
Fred Taylor	1998-2004	225	1,868	8.3	78t	7				
Kyle Brady	1999-2004	218	2;316	10.6	424	12				
Pete Mitchell	1995-98; 2002	191	2,089	10.9	45	11				
James Stewart	1995-1999	119	853	7.2	40	5				
Wiłlie Jackson	1995-1997	103	1;281	12.4	58	10				
Troy Edwards	2003-04	85	1,015	11.9	84t	4				

RECEIVING YARDS										
PLAYER	YEARS	YARDS	REC	AVG	LG	TD				
Jimmy Smith	1995-2004	11;264	792	14.2	75	61				
Keenan McCarde#	1996-2001	6;393	499	12.8	67t	30				
Kyle Brady	1999-2004	2,316	218	10.6	42t	12				

300



Pete Mitchell	1995-98: 2002	2.089	191	10.9	45	11
Fred Taylor	1998-2004	1:868	225	8.3	78t	₹
Willie Jackson	1995-1997	1:281	103	12.4	58	10
Trov Edwards	2003-04	1:015	85	11.9	844	4
James Stewart	1995-1999	853	119	7.2	40	5

INTERCEPTIONS										
PLAYER	YEARS	NO	YARDS	AVG	LG	TD				
Aaron Beasley	1996-2001	15	279	18.6	93t	2	_			
Donovin Darius	1998-2004	14	189	13.5	39	0				
Chris Hudson	1995-1998	8	61	7.6	23	0				
Jason Craft	1999-2003	7	33	4.7	21	0				
Dave Thomas	1995-1999	7	77	11.0	36	0				
Marlon Mc€ree	2001-2003	7	139	19.9	53	0				
Rashean Mathis	2003-04	7	42	6.0	21	0				

SCORING

YEARS	TD	TDR	TDP	TDRt	PAT	FG	2PAT	POINTS
1995-2001	0	0	0	0	239	175	0	764
1995-2004	63	0	61	2	0	0	2	382
1998-2004	55	48	7	0	0	0	2	334
1995-1999	38	33	5	0	0	0	0	228
1996-2001	30	0	30	0	0	0	5	190
1999-2002	20	19	1	0	0	0	0	120
2004	0	0	0	0	21	24	0	93
1995-2003	14	14	0	0	0	0	3	90
2003	0	0	0	0	30	20	0	90
1999-2004	12	0	12	0	0	0	2	76
	1995-2001 1995-2004 1993-2004 1995-1999 1996-2001 1999-2002 2004 1995-2003 2003	1995-2001 0 1995-2004 63 1998-2004 55 1995-1999 38 1996-2001 30 1999-2002 20 2004 0 1995-2003 14 2003 0	1995-2001 0 0 1995-2004 63 0 1998-2004 55 48 1995-1999 38 33 1996-2001 30 0 1999-2002 20 19 2604 0 0 1995-2003 14 14 2003 0 0	1995-2001 0 0 0 1995-2004 63 0 61 1998-2004 55 48 7 1995-1999 38 33 5 1996-2001 30 0 30 1999-2002 20 19 1 2004 0 0 0 1995-2003 14 14 0 2003 0 0 0	1995-2001 0 0 0 0 1995-2004 63 0 61 2 1998-2004 55 48 7 0 1995-1999 33 33 5 0 1996-2001 30 0 30 0 1999-2002 20 19 1 0 2004 0 0 0 0 1995-2003 14 14 0 0 2003 0 0 0 0	1995-2001 0 0 0 239 1995-2004 63 0 61 2 0 1998-2004 55 48 7 0 0 1995-1999 38 33 5 0 0 1996-2001 30 0 30 0 0 1999-2002 20 19 1 0 0 2604 0 0 0 0 21 1995-2003 14 14 0 0 0 2003 0 0 0 0 30	1995-2001 0 0 0 239 175 1995-2004 63 0 61 2 0 0 1998-2004 55 48 7 0 0 0 0 1995-1999 38 33 5 0 0 0 0 0 1996-2001 30 0 30 0	1995-2001 0 0 0 239 175 0 1995-2004 63 0 61 2 0 0 2 1998-2004 55 48 7 0 0 0 2 1995-1999 33 33 5 0 0 0 0 1996-2001 30 0 30 0 0 0 5 1999-2002 20 19 1 0 0 0 0 2004 0 0 0 0 21 24 0 1995-2003 14 14 0 0 0 0 3 2003 0 0 0 0 30 20 0

	PUNT RETURN AVERAGE											
PLAYER	YEARS	NO	YARDS	AVG	LG	TD						
Bobby Shaw	2002	25	310	12.4	69t	1						
David Allen	2003-04	42	468	11.1	52	0						
Chris Hudson	1995-1997	32	348	10.9	60	0						
Reggie Barlow	1997-2000	146	1;581	10.8	85t	2						
Desmond Howard	1995	24	246	10.3	40	0						

	KICKOFF RETURN AVERAGE										
PLAYER	YEARS	NO	YARDS	AVG	LG	TD					
Shyrone Stith	2000	33	785	23.8	47	9					
Mike Logan	1997-2000	29	675	23.4	53	0					
Reggie Barlow	1997-2000	70	1;634	23.3	924	1					
Jimmy Smith	1995-2001	26	589	22.7	89ŧ	1					
Elvis Joseph	2001-2002	44	990	22.5	95ŧ	1					

	SACKS		TACKLES					
PLAYER	YEARS	SACKS	PLAYER	YEARS	NO			
Tony Brackens	1996-2003	55.0	Donovin Darius	1998-2004	790			
Joel Smeenge	1995-2000	34.0	Kevin Hardy	1996-2001	789			
Kevin Hardy	1996-2001	28.5	Bryan Schwartz	1995-1997	487			
Gary Walker	1999-2001	22.5	Tony Brackens	1996-2003	469			
Clyde Simmons	1996-1997	16.0	Akin Ayodele	2002-2004	389			
Mareus Stroud	2001-2004	15.5	Mike Peterson	2003-2004	345			
John Henderson	2002-2004	15.5	T.J. Slaughter	2000-2003	331			
Renaldo Wynn	1997-2001	13.5	Fernando Bryant	1999-2003	329			
Jeff Łageman	1995-1998	12.5	Eddie Robinson	1996-1997	326			



YEARLY LEADERS

	2	7:1115		- J				
		RI	JSHING					
YEAR	PLAYER	NO	YARDS	Δ	VG	LG	TD	
1995	James Stewart	137	525		3.8	22	2	
1996	James Stewart	190	723		3.8	34	8	
1997	Natrone Means	244	823		3.4	20	9	
1998	Fred Taylor	264	1;223		4.6	77t	14	
1999	James Stewart	249	931		3.7	44t	13	
2000 2001	Fred Taylor	292 213	1;399 877		4.8 4.1	71 54	12 9	
2002	Stacey Mack Fred Taylor	213 287	1:314		4.6	63t	8	
2002	Fred Taylor	345	1,572		4.6	62	6	
2004	Fred Taylor	260	1;224		4.7	46	2	
	•	P	ASSING					
YEAR	PLAYER	ATT	CMP	PCT	YARDS	TD	INT	RTG
1995	Mark Brune#	346	201	58.1	2;168	15		82.6
1996	Mark Brune#	557	353	63.4	4;367	19	20	84.0
1997	Mark Brune#	435	264	60.7	3;281	18		91.2
1998	Mark Brune#	354	208	58.8	2;601	20		89.9
1999	Mark Brune#	441 510	259	58.7	3;060	14		82.0
2000 2001	Mark Brune\\ Mark Brune\\	512 473	311 289	60.7 61.1	3;640 3;309	20 19		84.0 84.1
2002	Mark Brune#	416	245	58.9	2;788	17		85.7
2003	Byron Leftwich	418	239	57.2	2;819	14		73.0
2004	Byron Łeftwich	441	267	60.5	2;941	15		82.2
		RECEI	VING YA	RDS				
YEAR	PLAYER	YARDS	REC		VG	LG	TD	
1995	Willie Jackson	589	53		1.1	45	5	
1996	Jimmy Smith	1;244	83	1	5.0	62	7	
1997	Jimmy Smith	1;324	82		6.1	75	4	
1998	Jimmy Smith	1,182	78		5.2	72t	8	
1999	Jimmy Smith	1;636	116		4.1	62	6	
2000 2001	Jimmy Smith Jimmy Smith	1;213 1;373	91 112		3.3 2.3	65t 35t	8 8	
2002	Jimmy Smith	1:027	80		2.8	47	7	
2003	Jimmy Smith	805	5 4		4.9	67	4	
2004	Jimmy Smith	1;172	74	1	5.8	65	6	
		SC	CORING					
YEAR	PLAYER	TD	TDR T	DP	PAT	FG 2	2PAT PO	INTS
1995	Mike Hollis	0	0	0	27	20	0	87
1996	Mike Hollis	0	0	0	27	30	0	117
1997	Mike Hollis	9	0	0	41	31	0	134
1998	Mike Hollis Mike Hollis	0 0	0	0	45 37	21 31	0	108
1999 2000	Mike Howis	0	0 0	0 0	33	ও। 24	0 0	130 105
2001	Mike Hollis	0	0	0	29	2 4 18	0	83
2002	Stacey Mack	9	9	0	9	0	0	54
2003	Seth Marler	9	0	0	30	20	Ö	90
2004	Josh Scobee	0	0	0	21	24	0	93
		PUNT	RETUR	NS				
YEAR	PLAYER	NO	YARDS	Δ	VG	LG	TD	
1995	Desmond Howar		246		0.3	40	0	
1996	Chris Hudson	32	348		0.9	60	0	
1997	Reggie Barlow	36	412		1.4	52	0	
1998 1999	Reggie Barlow	43 38	555 414		2.9 0.9	85t 74t	1	
2000	Reggie Barlow Reggie Barlow	29	200	,	6.9	21	0	
2001	Damon Gibson	38	333		8.8	24	0	
MANAGEMENT OF THE OWNER, THE OWNE								

302



2002	Bobby Shaw		25	310	12.4	6	S9t	1	
2003	David Allen		27	324	12.0	-	52	9	
2004	Jermaine Łewis		23	227	9.9		50	0	
		K	ICKOFF	RETUR	NS				
YEAR	PLAYER		NO Y	ARDS	AVG	L	G	TD	
1995	Jimmy Smith		24	540	22.5	8	19t	1	
1996	Randy Jordan		26	553	21.3		73	0	
1997	Willie Jackson		32	653	20.4		38	0	
1998	Reggie Barlow		30	747	24.9		91 56	0	
1999 2000	Reggie Barlow Shyrone Stith		19 33	396 785	20.8 23.8		90 !7	0 0	
2001	Damon Gibson		26	511	19.7		35	9	
2002	Elvis Joseph		27	562	20.8		53	õ	
2003	David Allen		41	831	20.3		31	0	
2004	Jermaine Łewis		21	386	18. 4	2	26	0	
			INTERC	EPTION	S				
YEAR	PLAYER			ARDS	AVG	L	G	TD	
1995	Harry Colon		3	46	15.3		11	0	
1996	Chris Hudson		2	25	12.5		21	0	
	Kevin Hardy		2 2	19	9.5	1	3	0	
	Dave Thomas Travis Davis		2	ァ 0	3.5 0.0		8	0 0	
1997	Deon Figures		5	48	9.6	9	32	0	
1998	Aaron Beasley		3	35	11.7		34	õ	
	Chris Hudson		3	10	3.3		8	0	
1999	Aaron Beasley		6	200	33.3		3t	2	
2000	Rayna Stewart		2	37	18.5		24	0	
	Donovin Darius		2	26	13.0		21	0	
2001	Mike Łogan Hardy Nickerson		2 3	14 4	7.0 1.3	- 1	2	0 0	
2001	Aaron Beasley		3	9	0.0		0	0	
2002	Marlon McCree		6	129	21.5	5	3	0	
2003	Mike Peterson		3	8	2.7		7	0	
2004	Donovin Darius		5	80	16.0	3	37	0	
	Rashean Mathis		5	42	8.4	2	21	0	
			PUN	ITING					
YEAR	PLAYER	NO	YARDS	AVG	NET	ТВ	IN20	LG	BL
1995	Bryan Barker	82	3;591	43.8	38.6	5	19	63	0
1996	Bryan Barker	69	3,016	43.7	35.6	8	16	62	0
1997	Bryan Barker	66	2;964	44.9	38.8	8	27	64	0
1998 1999	Bryan Barker	85 78	3;824 3;260	45.0 41.8	38.5 36.9	11 6	28 32	65 83	0 0
2000	Bryan Barker Brvan Barker	76	3;200 3:194	42.0	34.4	5	32 29	65	9
2001	Chris Hanson	82	3;577	43.6	37.1	12	2 9	59	9
2002	Chris Hanson	81	3:583	44.2	37.6	10	27	64	0
2003	Mark Royals	45	1,852	41.2	34.8	5	9	51	0
2004	Chris Hanson	84	3;592	42.8	35.5	9	28	69	0
	SACKS					TACK	LES		
YEAR	PLAYER		SACKS	YEAR	PL	AYER		TACK	KLES
1995	Joel Smeenge		4.0	1995	Br	yan Sel	wartz		161

	SACKS			TACKLES	
YEAR	PLAYER	SACKS	YEAR	PLAYER	TACKLES
1995	Joel Smeenge	4.0	1995	Bryan Sehwartz	161
1996	Clyde Simmons	7.5	1996	Eddie Robinson	165
1997	Clyde Simmons	8.5	1997	Bryan Sehwartz	165
1998	Joel Smeenge	7.5	1998	Kevin Hardy	186
1999	Tony Brackens	12.0	1999	Kevin Hardy	153
2000	Tony Brackens	7.5	2000	Kevin Hardy	149
2001	Tony Brackens	11.0	2001	Hardy Nickerson	230
2002	Mareus Stroud, John F	lenderson 6.5	2002	Wałi Rainer	188
2003	Tony Brackens	6.0	2003	Mike Peterson	167
2004	Greg Favors	5.5	2004	Mike Peterson	178
	John Henderson	5.5			



1995 STATISTICS (4-12)

Head Coach: Tom Coughlin

DATE	OPPONENT	SCORE	W/	L ATT
Sept. 3	HOUSTON	3-10	F	72;363
Sep. 10	at Cincinnati	17-24	Ł	48;318
Sep. 17	at N.Y. Jets	10-27	Ł	49;970
Sep. 24	GREEN BAY	14-24	Ł	66;744
Oct. 1	at Houston	17-16	W	36;346
Oct. 8	PITTSBURGH	20-16	W	72;042
Oct. 15	CHICAGO	27-30	Ł	72;020
Oct. 22	at Cleveland	23-15	W	64;405
Oct. 29	at Pittsburgh	7-24	Ł	54;516
Nev. 5	Open date			
Nov. 12	SEATTLE	30-47	Ł	71;290
Nev. 19	at Tampa Bay	16-17	Ł	71;629
Nev. 26	CINCINNATI	13-17	Ł	68;249
Dec. 3	at Denver	23-31	Ł	72;231
Dec. 10	INDIANAPOLI	31-41	Ł	66;099
Dec. 17	at Detroit	0-44	Ł	70;204
Dec. 24	CLEVELAND	24-21	W	66;007

	JAX	OPP
TOTAL FIRST DOWNS	283	320
Rushing	100	121
Passing	154	177
Penalty	29	22
3rd Down: Made/Att.	74/205	107/222
3rd Down Pet.	36.1	48.2
4th Down: Made/Att.	6/15	10/16
4th Down Pet.	40.0	62.5
POSSESSION AVG.	28:37	31:23
TOTAL NET YARDS	4495	5515
Average Per Game	280.9	344.7
Total Plays	962	1030
Average Per Play	4.7	5.4
NET YARDS RUSHING	1705	2003
Average Per Game	106.6	125.2
Total Rushes	410	504
NET YARDS PASSING	2790	3512
Average Per Game	174.4	219.5
Sacked/Yards Lost	57/354	17/72
Gress Yards	3144	3584
Att./Comp.	495/275	509/304
Completion Pct.	55.6	59.7
Had Intercepted	15	13
PUNTS/AVERAGE	82/43.8	,
NET PUNTING AVG.	38.6	36.1
PENALTIES/YARDS	121/970	102/958
FUMBLES/BALL LOST	23/13	22/11
TOUCHDOWNS	31	46
Rushing	9	17
Passing	19	28
Returns	3	1

BY PERIODS 1 2 3 4 OT PTS Jaguars 64 67 28 116 0 275 Opponents 75 138 91 100 0 404

Opponents	/5	1 1	38	91 10	00 0	, 4	104
SCORING TO	DRU	PA	RT	PAT	FG	s	TP
Hollis (9 6	0	0	27/28	20/27	0	87
Jackson 5	5 6	5	0			0	32
Smith 5	5 6	3	2			0	30
Brune# 4	4 4	. 0	0			0	24
Givins 3	3 6	3	0			0	18
Stewart 3	3 2	1	0			0	18
Tillman 3	3 6	3	0			0	18
Dunbar 2	2 2	. 0	0			0	12
Mitchell 2	2 6	2	0			0	12
Christopherson	1 1	0	0			0	6
Howard '	1 6	1	0			0	6
Jordan '	1 6	1	0			0	6
Washington '	1 6	0	1			0	6
Jaguars 3	1 9	19	3	27/28	20/27	0	275
Opponents 46	3 17	28	1	45/45	27/31	1	404

2-point conversions: W. Jackson; Jaguars 1-3. Opponents 0-1

1-5. Opponents	0-1				
RUSHING	NO	YDS	AVG	LG	TD
Stewart	137	525	3.8	22	2
Brune#	67	480	7.2	27t	4
Dunbar	110	361	3.3	26	2
Maston	41	186	4.5	21	0
Jordan	21	62	3.0	10	0
Beuerlein	5	32	6.4	13	0
Cobb	9	18	2.0	5	0
Johnson	3	17	5.7	7	0
Christopherson	16	16	1.0	10	- 1
Howard	1	8	8.0	8	0
Jaguars	410	1705	4.2	27t	9
Opponents	504	2003	4.0	86t	17
DECEMBRO	NIO	VDC	41/0	10	TD

RECEIVING	NO	YDS	AVG	LG	TD
Jackson	53	589	11.1	45	5
Mitchell	41	527	12.9	35	2
Tillman	30	368	12.3	28	3
Givins	29	280	9.7	18	3
Howard	26	276	10.6	24	1
J. Smith	22	288	13.1	33	3
Stewart	21	190	9.0	38	1
Maston	18	131	7.3	19	0
Griffith	16	243	15.2	39	0
Marsh	7	127	18.1	34	0
Jordan	5	89	17.8	71t	1
Keith	3	20	6.7	9	0
Dunbar	2	11	5.5	8	0
Laro	1	6	6.0	6	0
Christopherson	1	-1	-1.0	-1	0
Jaguars	275	3144	11.4	71t	19
Opponents	304	3584	11.8	68t	28

INTERCEPTIONS	NO	YDS	AVG	LG	TD
Colon	3	46	15.3	41	0
Williams	2	19	9.5	16	0
Goganious	2	11	5.5	6	0
Washington	- 1	48	48.0	48t	1
Carrington	- 1	17	17.0	17	0
Smeenge	- 1	12	12.0	12	0
Grow	- 1	2	2.0	2	0
Cłark	- 1	0	0.0	0	0
Dumas	- 1	0	0.0	0	0
Jaguars	13	155	11.9	48t	1
Opponents	15	178	11.9	45	0
PUNTING NO YI	ns /	VG N	IFTTR	INI	G B

i Oldinida	••	. 00	710	145			_~	_
Barker	82	3591	43.8	38.6	- 5	19	63	0
Jaguars	82	3591	43.8	38.6	5	19	63	0
Opponents	61	2564	42.0	36.1	6	30	58	1

PUNT RET.	NO	FC	YDS	AVG	LG	TD
Howard	24	8	246	10.3	40	0
Givins	2	0	-7	-3.5	-1	0
Tillman	2	0	6	3.0	9	0
Jackson	- 1	0	-2	-2.0	-2	0
Jaguars	29	8	243	8.4	40	0
Opponents	45	11	323	7.2	25	0
KICKOFF RET.	NO	YD	S A	VG	LG	TD
1 0 10						_

KICKOFF RET.	NO	YDS	AVG	LG	TD
J. Smith	24	540	22.5	89t	1
Jackson	19	404	21.3	47	0
Marsh	15	323	21.5	39	0
Howard	10	178	17.8	24	0
Dunbar	2	32	16.0	21	0
Jordan	2	41	20.5	21	0
Griffith	1	9	9.0	9	0
Maston	1	5	5.0	5	0
Jaguars	74	1532	20.7	94t	1
Opponents	54	1278	23.7	95t	1

ATT CMP PCT YARDS YDS/ATT TD INT LG SK/YDS RATING PASSING 58.1 45 82.6 Brune# 201 2168 6.27 15 39/238 71t Beuerlein 50.0 952 6.70 60.5 42.9 24 3.43 0 19 1/13 12.5 Johnson 495 15 71t 57/354 aguars Opponents 509 59.7 3584 7.04 28 13 68t 17/72 88.9

Standings: Fifth in AFC Central

FIELD GOALS	S1-19	20-293	0-394	0-49	50+
Hollis	0/0	7/9	7/8	4/7	2/3
Jaguars	0/0	7/9	7/8	4/7	2/3
Opponents	2/2	10/10	9/9	5/8	1/2

Hollis: (36N; 26G); (29G); (34G); (); (22G); (53G; 32G); (47N; 49G; 49G; 54N); (31G); (); (26G; 59G; 29G); (22G); (41N; 47B; 36G; 39G); (47G); (27B; 37G); (27N); (42G; 21G; 34G)

Opponents: (19G); (42G; 48N); (21G; 48G); (47N; 49G); (29G; 53G; 32G; 52N); (41G; 19G; 22G); (25G; 21G; 29G); (35G); (35G); (21G); (38G); (22G; 44G); (38G; 39G; 33G); (44N)

SACKS

Smeenge 4.6; Davey 3.6; Lageman 3.6; Logan 3.6; Mayfield 1.5; Pritchett 1.5; Frase 1.6; Jaguars 17. Opponents 57.

TACKLES (Solo, Assists, Total)

Sehwartz (88-73-161); Goganious (59-73-132); Pritchett (59-51-191); Colon (58-22-89); J. Williams (49-39-79); Davey (39-36-75); Smeenge (40-33-73); V. Clark (59-10-69); Washington (57-8-65); Lageman (35-29-55); Dumas (36-18-54); M. Williams (26-29-49); T. Bavis (39-11-41); Themas (26-29-49); T. Bavis (39-11-41); Themas (32-7-39); Mayfield (18-16-34); MeManus (15-16-31); Frase (16-13-29); Carrington (14-4-18); Logan (16-6-16); Grow (4-5-9); Stephens (36-69); Carter (3-5-9); Sheppard (6-1-7); Hall (5-1-6); Green (4-2-6); R. Clark (1-4-5); Miller (6-2-2); Thempson (6-2-2)

USUAL STARTING LINEUP

OFFENSE

WH	Ernest Givins (9)
	Jimmy Smith (4)
ĿΤ	Tony Boselli (12)
ĿG	Shawn Bouwens (9)
	Jeff Novak (7)
©	Dave Widel (16)
RG	Tem Myslinski (9)
	Ben Coleman (5)
RŦ	Brian DeMarco (16)
₹E	Rich Griffith (15)

Pete Mitchell (5)

WR Willie Jackson (10)
Desmond Howard (6)

QB Mark Brunell (10)
Steve Beuerlein (6)

RB James Stewart (8)
Vaughn Dunbar (6)
FB LeiShai Maston (19)

DEFENSE

LE Joel Smeenge (11)
LT Kelvin Pritchett (16)
RT Don Davey (12)
RE Jeff Lageman (11)
Paul Frase (5)

SLB Keith Goganious (10)
James Williams (6)
MLB Bryan Schwartz (9)

WLB Mark Williams (19) Joel Smeenge (4)

LCB Vinnie Clark (16)
RCB Mickey Washington (16)
LS Harry Colon (11)

Travis Davis (5)

RS Mike Dumas (8) Harry Colon (5)



Head Coach: Tom Coughlin								
DATE	OPPONENT	SCORE	W/	L ATT				
Sep. 1	PITTSBURGH	24-9	W	70;210				
Sep. 8	HOUSTON	27-34	Ł	66;468				
Sep. 15	at Oakland	3-17	Ł	46;291				
Sep. 22	at New England (O	T)25-28	Ł	59;446				
Sep. 29	CAROLINA	24-14	W	71;537				
Oct. 6	at New Orlean	s 13-17	Ł	34:231				
Oct. 13	N.Y. JETS	21-17	W	65:699				
Oct. 20	at St. Louis	14-17	Ł	60:066				
Oct. 27	at Cincinnati	21-28	Ł	45:890				
Nev. 3	Open date							
Nov. 10	BALTIMORE	30-27	W	64:628				
Nov. 17	at Pittsburgh	3-28	Ŀ	58:879				
Nov. 24	at Baltimore (O	F) 28-25	W	57:384				
Dec. 1	CINCINNATI	30-27	W	57:408				
Dec. 8	at Houston	23-17	W	20:196				
Dec. 15	SEATTLE	20-13	W	66:134				
Dec. 22	ATLANTA	19-17	W	71:449				
Dec. 28	at Buffalo	30-27	W	70,213				
Jan. 4	at Denver	30-27	W	75,678				
Jan. 12	at New Engla	nd 6-20	L	60,190				
	•							

	JAX	OPP
TOTAL FIRST DOWNS	325	316
Rushing	90	110
Passing	208	181
Penalty	27	25
3rd Down: Made/Att.	87/208	93/211
3rd Down Pet.	41.8	44.1
4th Down: Made/Att.	5/8	3/8
4th Down Pet.	62.5	37.5
POSSESSION AVG.	31:18	28:42
TOTAL NET YARDS	5760	5095
Average Per Game	360.0	318.4
Total Plays	1038	993
Average Per Play	5.5	5.1
NET YARDS RUSHING	1650	1781
Average Per Game	103.1	111.3
Total Rushes	431	447
NET YARDS PASSING	4110	3314
Average Per Game	256.9	207.1
Sacked/Yards Lost	50/257	37/237
Gress Yards	4367	3551
Att./Comp.	557/353	509/291
Completion Pet.	63.4	57.2
Had Intercepted	20	13
PUNTS/AVERAGE	69/43.7	71/42.0
NET PUNTING AVG.	69/35.6	71/34.5
PENALTIES/YARDS 1	27/1006	97/800
FUMBLES/BALL LOST	29/10	26/14
TOUCHDOWNS	33	37
Rushing	13	9
Passing	19	24
Returns	1	4
BY PERIODS 1 2	3 4	OT PTS

SCORING	TD	RU	PA	RT	PAT	FG	s	TP
Hollis	0	0	0	0:	27/273	30/36	0.	117
Stewart	10	8	2	0			0	60
Smith	7	0	7	0			0	42
Brune#	3	3	0	0			0	22
McCarde#	3	0	3	0			0	22
Jackson	3	0	3	0			0	20
Means	3	2	- 1	0			0	18
Rison	2	0	2	0			0	12
Mitchell	1	0	- 1	0			0	6
Washingto	n 1	0	0	1			0	6
Jaguars	33	13	19	12	27/27	30/36	03	325
Opponents	37	9	24	43	33/352	26/34	03	335

68 80 80 94

70 117 65 80

3

Jaguars

Opponents

2-point conversions: Brune# 2- MeCarde# 2; Jackson 1; Jaguars 5-6. Opponents 1-2

PASSING	ATT	CMP	PCT	YARDS	YDS/ATT	TD	INT	LGSK/YDS	RATING
Brune#	557	353	63.4	4367	7.84	19	20	62 50/257	84.0
Jaguars	557	353	63.4	4367	7.84	19	20	62 50/257	84.0
Opponent	s 509	291	57.2	3551	6.98	24	13	63t 37/237	83.9

Postseason: 2-1									
RUSHING	NO	YDS	AVG	LG	TD				
Stewart	190	723	3.8	34	8				
Means	152	507	3.3	35	2				
Brune#	80	396	5.0	33	3				
Maston	8	22	2.8	7	0				
Jackson	1	2	2.0	2	0				
Jaguars	431	1650	3.8	35	13				
Opponents	447	1781	4.0	76	9				

Jaguars	431	IOOU	3.0	33	13
Opponents	447	1781	4.0	76	9
RECEIVING	NO	YDS	AVG	LG	TD
McCardell	85	1129	13.3	52	3
Smith	83	1244	15.0	62	7
Mitchell	52	575	11.1	30	1
Rison	34	458	13.5	61t	2
Jackson	33	486	14.7	58	3
Stewart	30	177	5.9	21t	2
Brown	17	141	8.3	16	0
Means	7	45	6.4	11t	1
Maston	6	54	9.0	17	0
Griffith	5	53	10.6	18	0
Hałlock	1	5	5.0	5	0
Jaguars	353	4367	12.4	62	19
Opponents	291	3551	12.2	63t	24

INTERCEPTIONS	NO	YDS	AVG	LG	TD
Hudson	2	25	12.5	21	0
Hardy	2	19	9.5	13	0
Thomas	2	7	3.5	8	0
Davis	2	0	0.0	0	0
Brackens	1	27	27.0	27	0
Ha#	1	20	20.0	20	0
Clark	1	15	15.0	15	0
Washington	1	1	1.0	1	0
Beasley	1	0	0.0	0	0
Jaguars	13	114	8.8	27	0
Opponents	20	370	18.5	92t	3

PUNTING	νо	YDS	AVG	NET	TB	INLG	В
Barker	69	3016	43.7	35.6	8	16 62	0
Jaguars	69	3016	43.7	35.6	8	16 62	0
Opponents	71	2979	42.0	34.5	9	19 70	0

PUNT RET.

Opponents

NO FCYDSAVG LG TD

12 348 10.9 60

McCardell	1	1	2 2	.0 2	0
Thomas	1	0	1 1	.0 1	0
Jaguars	34	13 3	51 10	.3 60	0
Opponents	44	7 4	00 9	.1 40	0
KICKOFF RET.	NO	YDS	AVG	LG	TD
Jordan	26	553	21.3	73	0
Breeks	17	412	24.2	36	0
Bullard	7	157	22.4	36	0
Jackson	7	149	21.3	27	0
Bell	6	119	19.8	28	0
Griffith	2	24	12.0	16	0
Maston	2	49	24.5	29	0
Jaguars	67	1463	21.8	73	0

71 1674 23.6 62

Standings: Second in AFC Central

FIELD GOALS	S1-19	20-29	30-39	10-49	50+
Hollis	2/2	9/9	12/14	5/8	2/3
Jaguars	2/2	9/9	12/14	5/8	2/3
Opponents	0/0	16/16	5/7	5/10	0/1

Hollis: (52G); (38G; 37G; 31N); (33G); (42N; 27G); (53G); (48N; 36G; 19G); (35G;40G); (); (); (23G; 33G; 24G); (40G); (29G; 41N; 34G); (25G; 46G; 49G; 39G; 39G; 20G); (51N; 34G; 38G; 31G); (36G; 19G; 39G); (23G; 26G; 22G; 42G).

Opponents: (48G; 29G; 23G); (32G; 29G); (32G); (23G; 30G; 29G; 44N; 41G; 40G); (45N); (27G); (20G; 36N); (25G); (); (21G; 21G); (51N); (21G; 29G; 41G; 33G; 49N); (42B; 22G; 34G); (44N; 27G); (27G; 24G); (46G; 30N)

SACKS

Simmons 7.5; Brackens 7.0; Hardy 5.5; Smenngs 5.0; bageman 4.5; Pritchett 2.0; Beasley 1.0; Jurkovic 1.0; Robinson 1.0; Davey 0.5; T. Davis 0.5; Hudson 0.5; Jaguars 37, Opponents 50.

TACKLES (Solo, Assists, Total)
Rebinson (67-98-165); Hardy (65-65-130); McManus (57-62-119); Washington (65-9-74); Jurkovie (39-33-72); Simmons (25-41-66); Brackens (43-22-65); T. Davis (40-25-65); Hudson (50-14-64); Lageman (46-16-64); Hall (42-18-69); Davey (26-34-69); Smeenge (20-23-43); Schwartz (20-22-42); Pritchett (17-22-39); Thomas (33-3-36); Massey (30-4-34); Beasley (25-6-31); Clark (15-1-16); Boyer (3-4-7); Frase (1-6-7); Logan (4-0-4); Brooks (4-0-4); Bell (2-1-3); A. Davis (0-2-2)

USUAL STARTING LINEUP

OFFENSE

Andre Rison (9) WR Jimmy Smith (7) Tony Boselli (16) ١G Ben Coleman (16) Dave Widel (14) 0 RG Brian DeMarco (9) Rich Tylski (7) ВŦ Leon Searcy (16) ŦΕ Derek Brown (14) Pete Mitchell (7) WR Keenan McCardell (15) QB Mark Brunell (16) RB James Stewart (11) Natrone Means (4)

DEFENSE

FB

Joel Smeenge (10) ١F Jeff Lageman (6) Don Davey (11) 1×T R₹ John Jurkovic (14) RE Clyde Simmons (13) SŁB Kevin Hardy (15) MŁB Tom McManus (11) WŁB Eddie Robinson (15) Aaron Beasley (5) Dave Thomas (5) Vinnie Cłark (4) BCB Mickey Washington (16) ŁS Dana Hall (9) Travis Davis (7) Chris Hudson (16)

Le'Shai Maston (8)





1997 STATISTICS (11-5)

Head Coach: Tom Coughlin								
DATE	OPPONENT S	SCORE	W	L AT				
Aug. 31	at Baltimore	28-27	W	61;018				
Sep. 7	NY. GIANTS	40-13	W	70;58				
Sept. 14	Open date							
Sep. 22	PITTSBURGH	30-21	W	73;016				
Sep. 28	at Washington	12-24	Ł	74;42				
Oct. 5	CINCINNATI	21-13	W	67;128				
Oct. 12	PHILADELPHI	A38-21	W	69;156				
Oct. 19	at Dallas	22-26	Ł	64;464				
Oct. 26	at Pittsburgh (OT) 17-23	Ł	57;01				
Nov. 2	at Tennessee	30-24	W	27;208				
Nov. 9	KANSAS CITY	24-10	W	70;444				
Nov. 16	TENNESSEE	17-9	W	70;076				
Nov. 23	at Cincinnati	26-31	Ł	55;158				
Nov. 30	BALTIMORE	29-27	W	63;712				
Dec. 7	NEW ENGLAN	D20-26	Ł	73;446				
Dec. 14	at Buffalo	20-14	W	41;23				
Dec. 21	at Oakland	20-9	W	40;032				
Dec. 27	at Denver	17-42	L	74,481				

	JAX	OPP
TOTAL FIRST DOWNS	308	318
Rushing	103	107
Passing	187	190
Penalty	18	21
3rd Down: Made/Att.	82/209	102/226
3rd Down Pet.	39.2	45.1
4th Down: Made/Att.	5/12	12/23
4th Down Pet.	41.7	52.2
POSSESSION AVG.	29:40	30:20
TOTAL NET YARDS	5424	5238
Average Per Game	339.0	327.4
Total Plays	998	1035
Average Per Play	5.4	5.1
NET YARDS RUSHING	1720	1734
Average Per Game	107.5	108.4
Total Rushes	454	455
NET YARDS PASSING	3704	3504
Average Per Game	231.5	219.0
Sacked/Yards Lost	40/218	48/331
Gross Yards	3922	3835
Att./€omp.	504/313	532/320
Completion Pet.	62.1	60.2
Had Intercepted	9	14
PUNTS/AVERAGE	66/44.9	73/41.9
NET PUNTING AVG.	66/38.8	73/34.4
PENALTIES/YARDS	110/914	90/800
FUMBLES/BALL LOST	17/11	26/15
TOUCHDOWNS	43	39
Rushing	20	12
Passing	20	24
Returns	3	3

BY PERIODS	S 1	2	3 4	OT PTS
Jaguars	117	111	66 100	0 394
Opponents	65	91	58 98	6 318

SCORING	TD	RU	PA	RT	PAT	FG	s	TP
Hollis	0	0	0	0	41/413	31/36	0	134
Means	9	9	0	0			0	54
Stewart	9	8	- 1	0			0	54
McCardell	5	0	5	0			0	30
Mitchell	4	0	4	0			0	24
Smith	4	0	4	0			0	24
Jackson	2	0	2	0			0	14
Brune#	2	2	0	0			0	12
Hudson	2	0	0	2			0	12
Jones	2	0	2	0			0	12
Barlow	- 1	0	0	1			0	6
Brown	- 1	0	1	0			0	6
Hallock	- 1	0	1	0			0	6
Johnson	- 1	1	0	0			0	6
Jaguars	43	20	20	3	41/413	31/36	0	394
				_			-	

Jaguars 43 20 20 341/4131/36 0394 Opponents39 12 24 331/3217/25 0318 2-point conversions: Jackson 1; Jaguars

1-2, Opponents 1-6

PASSING	ATT	CMP	PCT	YARDS	YDS/ATT	TD	INT	LG	SK/YDS1	RATING
Brune#	435	264	60.7	3281	7.54	18	7	75	33/189	91.2
Matthews	40	26	65.0	275	6.88	0	0	43	1/0	84.9
Johnson	28	22	78.6	344	12.29	2	2	40	6/29	111.9
Barker	1	1	100.0	22	22.0	0	0	22	0/0	118.8
Jaguars	504	313	62.1	3922	7.78	20	9	75	40/218	92.0
Onnonento	E22	220	60.2	2025	7 01	24	44	C 4+	40/224	06.2

Postseason: 0-1

RUSHING	NO	YDS	AVG	LG	TD
Means .	244	823	3.4	20	9
Stewart	136	555	4.1	33	8
3rune#	48	257	5.4	15	2
Johnson	10	34	3.4	25t	- 1
-lallock	4	21	5.3	11	0
laekson	3	14	4.7	13	0
Natthews	1	10	10.0	10	0
Shelton	6	4	0.7	2	0
lordan	1	2	2.0	2	0
Barker	1	0	0.0	0	0
Jaguars	454	1720	3.8	33	20
Opponents	455	1734	3.8	30	12
DECENTING.	NO	VDC	41/0	10	TD

RECEIVING	NO	YDS	AVG	LG	TD
McCardell	85	1164	13.7	60	5
Smith	82	1324	16.1	75	4
Stewart	41	336	8.2	40	1
Mitchell	35	380	10.9	33	4
Hallock	18	131	7.3	23	1
Jackson	17	206	12.1	45	2
Means	15	104	6.9	21	0
Brown	8	84	10.5	21	- 1
Jones	5	87	17.4	26t	2
Barlow	5	74	14.8	29	0
Ha#	1	22	22.0	22	0
Moore	1	10	10.0	10	0
Jaguars	313	3922	12.5	75	20
Opponents	320	3835	12.0	64t	24

INTERCEPTIONS	NO	YDS	AVG	LG	TD
Figures	5	48	9.6	32	0
Hudson	3	26	8.7	23	0
Thomas	2	34	17.0	23	0
Davis	1	23	23.0	23	0
Корр	1	9	9.0	9	0
Beasley	1	5	5.0	5	0
Rebinsen	1	0	0.0	0	0
Jaguars	14	145	10.4	32	0
Opponents	9	184	20.4	47t	2

PUNTINGNO YDS AVG NETTB INLG B Barker 66 2964 44.9 38.8 8 27 64 0 Jaguars 65 2964 44.9 38.8 8 27 64 0 Opponents 73 3060 41.9 34.4 7 20 72 1

PUNT RET. Barlow

Opponents

NO FCYDSAVG LG TD

77 1730 22.5 85 0

36 16 41211.4 52 36 16 41211.4 52

Opponents	29	7 2	41 8.	3 25	0
KICKOFF RET.	NO	YDS	AVG	LG	TD
Jackson	32	653	20.4	38	0
Barlow	10	267	26.7	92t	- 1
Logan	10	236	23.6	39	0
Mitchell	2	17	8.5	12	0
Davis	1	9	9.0	9	0
Hallock	1	6	6.0	6	0
Moore	1	36	36.0	36	0
Parker	1	9	9.0	9	0
Jaguars	58	1233	21.3	92t	1

Standings: Second in AFC Central

FIELD GOALS	S1-19	20-293	0-394	0-49	50+
Hollis	2/2	12/14	8/9	7/9	2/2
Jaguars	2/2	12/14	8/9	7/9	2/2
Opponents	1/1	3/3	9/12	4/8	0/1

Hollis: (43N); (29G; 52G; 35N; 42G); (29N; 28G; 45G; 38N; 27G); (39G; 42G; 52G; 47G); (27N); (38G); (); (28G); (23G); (23G); (25G); (23G); (25G); (24G; 42G; 31G; 29G; 25G); (44N); (19G; 47G); (19G; 23G)

Opponents: (33G; 25G); (); (46B); (33N; 41G); (); (43N); (37G; 21G; 63N); (19G); (33N; 36G; 41N); (45G); (41N; 35G); (26G); (); (44G; 41G; 33G; 39G; 32N); (38G; 31G); (33G)

SACKS

Simmons 8.5; Brackens 7.0; Smeenge 6.5; Lageman 5.6; Bavey 3.6; Pritehett 3.6; Hardy 2.5; Wynn 2.5; Bavis 2.0; Robinson 2.0; Boyer 1.5; Hamilton 1.9; Kopp 1.0; Tuaolo 1.0; Schwartz 0.5; Jaguars 48, Opponents 40.

TACKLES (Solo, Assists, Total)

Schwartz (69-96-165); Robinson (79-91-161); T. Davis (88-28-116); Thomas (75-88); Hudson (61-19-80); Hardy (34-39-73); Simmons (31-49-71); Figures (69-3-68); Easens (36-26-62); Wynn (25-35-60); Lageman (26-39-56); Smeenge (25-36-56); Davey (16-38-54); Pritchett (29-24-44); Boyer (27-16-43); Payne (19-19-32); Beasley (26-5-31); Tuaolo (12-14-26); Kopp (7-7-14); Hall (11-31-4); Bevine (7-1-9); Jurkovic (4-2-9); White (3-3-6); Logan (5-9-5); Hamilton (2-1-3); Brooks (11-2); Parter (9-1-1)

USUAL STARTING LINEUP

OFFENSE

WR	Jimmy Smith (16)
ĿΤ	Tony Boselli (12)
ĿG	Ben Coleman (12)
©	Dave Wide# (12)
	Michael Cheever

RG Rich Tylski (11)
Brian DeMarco (5)
RT Leon Searcy (16)
TE Pete Mitchell (12)

Derek Brown (8)

WR Keenan McCardell (16)

QB Mark Brunell (14)

RB Natrone Means (11)

James Stewart (5) FB Ty Hallock (7)

DEFENSE

LE Jeff Lageman (16) LT Renaldo Wynn (8) Kelvin Pritchett (5) RT Don Davey (10) Seth Payne (5)

RE Clyde Simmons (13) SLB Kevin Hardy (11) MLB Bryan Schwartz (16)

WLB Eddie Robinson (13) LCB Dave Thomas (9)

Aaron Beasley (7)
RCB Deon Figures (9)
Dave Thomas (7)

LS Travis Davis (16) RS Chris Hudson (16)

1998 STATISTICS (11-5)

Head	Coach: Tom	Cough	⊮in	
DATE	OPPONENT	SCORE	W/	L ATT
	at Chicago	24-23	W	55;614
Sep. 13	KANSAS CITY	21-16	W	69;821
Sep. 20	BALTIMORE	24-10	W	67;069
Sep. 27	at Tennessee	27-22	W	34;656
Oct. 4	Open date			
Oct. 12	MIAMI	28-21	W	74;051
Oct. 18	at Buffalo	16-17	Ł	77;635
Oct. 25	at Denver	24-37	Ł	75;217
Nov. 1	at Baltimore	45-19	W	68;915
Nov. 8	CINCINNATI	24-11	W	67;040
Nov. 15	TAMPA BAY	29-24	W	72;974
Nov. 22	at Pittsburgh	15-30	Ł	59;124
Nov. 29	at Cincinnati	34-17	W	55;432
Dec. 6	DETROIT	37-22	W	70;717
Dec. 13	TENNESSEE	13-16	Ł	65;657
Dec. 20	at Minnesota	10-50	Ł	64;363
Dec. 28	PITTSBURGH	21-3	W	74;143
Jan. 3	NEW ENGLAN	D 25-10	W	71,139
Jan. 10	at N.Y. Jets	24-34	L	78.817

	JAX	OPP
TOTAL FIRST DOWNS	287	309
Rushing	111	108
Passing	153	178
Penalty	23	23
3rd Down: Made/Att	94/220	81/222
3rd Down Pet.	42.7	36.5
4th Down: Made/Att	4/8	10/20
4th Down Pet.	50.0	50.0
POSSESSION AVG.	28:59	31:01
TOTAL NET YARDS	5214	5559
Avg. Per Game	325.9	347.4
Total Plays	989	1057
Avg. Per Play	5.3	5.3
NET YARDS RUSHING	2102	2000
Avg. Per Game	131.4	125.0
Total Rushes	487	450
NET YARDS PASSING	3112	3559
Avg. Per Game	194.5	222.4
Sacked/Yards Lost	39/231	30/209
Gress Yards	3343	3768
	463/269	577/325
Completion Pet.	58.1	56.3
Had Intercepted	12	
PUNTS/AVERAGE	85/45.0	78/43.5
NET PUNTING AVG.	85/38.5	78/34.0
PENALTIES/YARDS	121/898	109/953
FUMBLES/BALL LOST	18/8	25/17
TOUCHDOWNS	47	36
Rushing	19	9
Passing	24	23
Returns	4	4
BY PERIODS 1	2 3	4 OTPTS

SCORING	TD	RU	PA	RT	PAT	FG	s	TP
Hollis	0	0	0	04	45/452	1/26	0	108
Taylor	17	14	3	0			0	102
Smith	8	0	8	0			0	48
McCardell	6	0	6	0			0	38
Jones	4	0	4	0			0	24
Stewart	3	2	1	0			0	18
Mitchell	2	0	2	0			0	12
Banks	1	1	0	0			0	6
Barlow	1	0	0	1			0	6
Beasley	- 1	0	0	1			0	6
Darius	- 1	0	0	1			0	6
Quinn	1	- 1	0	0			0	6
Shelton	- 1	1	0	0			0	6
Whitted	1	0	0	1			0	6
Jaguars	47	19	24	44	15/452	1/26	0	392
Onnonent	-36	a	23	4	20/202	0/35	n	338

100 127 81 84

42 138 53 105

0.392

0 338

Jaguars

Opponents

2-point conversions: McCardell, Jaguars

1-2, Oppoi	z, opponents 1-0									
PASSING	ATT	CMP	PCT	YARDS	YDS/ATT	TD	INT	LG	SK/YDS	RATING
Brune#	354	208	58.8	2601	7.35	20	9	78t	28/172	89.9
Quinn	64	34	53.1	387	6.05	2	3	64	9/49	62.4
Martin	45	27	60.0	355	7.89	2	0	67t	2/10	99.8
Jaguars	463	269	58.1	3343	7.22	24	12	78t	39/231	87.
Opponents	s 577	325	56.3	3768	6.53	23	13	79t	30/209	80.1

r	Postseason: 1-1								
RUSHING	NO	YDS	AVG	LG	TD				
Taylor	264	1223	4.6	77t	14				
Stewart	53	217	4.1	30	2				
Brune#	49	192	3.9	18	0				
Banks	26	140	5.4	51	1				
Jones	39	121	3.1	21	0				
Shelton	30	95	3.2	16	1				
Quinn	11	77	7.0	17	1				
Howard	7	16	2.3	5	0				
Whitted	3	13	4.3	16	0				
Martin	5	8	1.6	6	0				
Jaguars	487	2102	4.3	77t	19				
Opponents	450 2000		4.4	61	9				

RECEIVING	NO	YDS	AVG	LG	TD
Smith	78	1182	15.2	72t	8
McCarde#	64	892	13.9	67t	6
Taylor	44	421	9.6	78t	3
Mitchell	38	363	9.6	38	2
Barlow	11	168	15.3	31	0
Shelton	10	79	7.9	19	0
Jones	8	90	11.3	31t	4
Stewart	6	42	7.0	19	1
Banks	4	20	5.0	10	0
Whitted	2	61	30.5	55	0
Jones	1	9	9.0	9	0
Moore	1	9	9.0	9	0
Creckett	1	4	4.0	4	0
Howard	1	3	3.0	3	0
Jaguars	269	3343	12.4	78t	24
Opponents	325	3768	11.6	79t	23

INTERCEPTIONS	NO	YDS	AVG	LG	TD
Beasley	3	35	11.7	34	0
Hudson	3	10	3.3	8	0
Hardy	2	40	20.0	24	0
Davis	2	34	17.0	34	0
Devine	- 1	0	0.0	0	0
Figures	- 1	0	0.0	0	0
Thomas	- 1	0	0.0	0	0
Jaguars	13	119	9.2	34	0
Opponents	12	216	18.0	78t	3

PUNTING NO YDS AVG NET TB INLG B Barker 85 3824 45.0 38.5 11 28 65 0

Jaquars 85 3824 45.0 38.5 11 28 65 0 Opponents 78 3395 43.5 34.0 8 17 67 0

PUNT RET.	NO	FC	YD	s av	G L	GTD.
Barlow	43	14	55	5 12	.9 8	5t 1
Logan	2	0	2	3 13	.0	17 0
Jaguars	45	14	58	1 12	.9 8	5t 1
Opponents	40	11	33	2 8	.3 2	25 0
KICKOFF RET.	NO	YE	s /	WG	LG	TD
Barlow	30	74	17 2	4.9	91	0
Logan	18	4	4 2	23.0	53	0

I dollor I i i i i i i i i i i i i i i i i i i	140	. 50	7.0		
Barlow	30	747	24.9	91	0
Logan	18	414	23.0	53	0
Banks	5	133	26.6	65	0
Jones	2	-1	5	0	0
Mitchell	2	27	13.5	14	0
Fordham	1	0	0.0	0	0
Jones	1	21	21.0	21	0
McCarde#	1	15	15.0	15	0
Sadowski	1	0	0.0	0	0
Moore	0	10		10	0
Jaguars	61	1366	22.4	91	0
Opponents	76	1858	24.4	88t	1

Standings: First in AFC Central

FIELD GOALS	51-19	20-29	30-39	40-49	50-
Hellis	1/1	8/10	8/9	4/5	0/1
Jaguars	1/1	8/10	8/9	4/5	0/1
Opponents	1/1	7/7	12/12	7/11	3/4

Hollis: (23G) (37N; 21N) (34G; 25B) (18G; 36G) (45N) (35G; 23G; 27G) (45G; 51N) (33G) (39G) (31G; 27G; 34G) () (23G; 47G) (44G; 43G; 39G) (21G; 29G) (25G) () Opponents: (45G; 35G; 42N; 19G) (36G; 43G; 29G) (25G) (34G; 32G; 32G) (54N) (24G) (31G; 63G; 32G) (54G) (34G) (38G; 29G; 41G) (42N; 39G) (47N; 34G; 24G; 45G) (28G; 39G; 41G) (48G; 53G; 44G) (47N; 24G)

SACKS

Smeenge 7.5; Paup 6.5; Brackens 3.5; Pritchett 3.0; White 3.0; Smith 2.0; Hardy 1.5; Boyer 1.0; Wynn 1.0; Davis 0.5; Jurkovic 0.5; Jaguars 30, Opponents 39.

TACKLES (Solo, Assists, Total)

Hardy (100-86-186); Schwartz (49-64-113); Paup (56-50-106); Darius (61-44-105); Beasley (70-16-86); Thomas (51-18-69); Smeenge (24-42-66); T. Davis (44-20-64); Hudson (44-20-64); Jurkovic (23-38-61); Wynn (25-33-58); MeManus (17-32-49); Brackens (26-22-48); Figures (37-9-46); White (18-20-38); Pritchett (23-14-37); Legan (16-13-29); Boyer (11-15-26); F. Smith (9-17-26); Curry (4-11-15); Payne (5-8-13); Mason (5-4-9); Hamilton (2-3-5); Settles (3-1-4); McElmurry (2-1-3); Threats (1-1-2); Devine (1-0-1)

USUAL STARTING LINEUP

OFFENSE

Jimmy Smith (15) WR Tony Boselli (15) **LT** ĿG Ben Coleman (15)

0 Quentin Neujahr (16) Brian DeMarco (8) Rich Tylski (7)

Leon Searcy (15) Pete Mitchell (16) Damon Jones (7)

WR Keenan McCardell (15) OB Mark Brunell (14)

Fred Taylor (12) RB FB Daimon Shelton (8)

DEFENSE

Joel Smeenge (14) ŀΕ **LT** John Jurkovie (9) Kelvin Pritchett (5) John Jurkovie (7)

Kelvin Pritchett (4) Renaldo Wynn (4) Tony Brackens (8)

Renaldo Wynn (7) Bryce Paup (16) Bryan Schwartz (12)

Tom McManus (4) WLB Kevin Hardy (16) FCB Aaron Beasley (15)

RCB Dave Thomas (12) Deon Figures (4) ŁS. Denevin Darius (13) Chris Hudson (13)

RS





1999 STATISTICS (14-2)

Н	lead	Coach	1: 1	om	Cond	glahı
---	------	-------	------	----	------	-------

DATE	OPPONENT	SCORE	W	L ATT
Sep. 12	SAN FRANCIS	CO41-3	W	68;678
Sep. 19	at Carolina	22-20	W	64;261
Sep. 26	TENNESSEE	19-20	Ł	61;502
Oct. 3	at Pittsburgh	17-3	W	57;308
Oct. 11	at N.Y. Jets	16-6	W	78;216
Oct. 17	GFEATER ND	24-7	W	62;047
Oct. 24	Open date			
Oct. 31	at Cincinnati	41-10	W	49;138
Nov. 7	at Atlanta	30-7	W	68;466
Nov. 14	BALTIMORE	6-3	W	67;391
Nov. 21	NEW ORLEAD	NS41-23	W	69;772
Nov. 28	at Bałtimore	30-23	W	68;428
Dec. 2	PITTSBURGH	20-6	W	68;896
Dec.13	DENVER	27-24	W	71;357
Dec. 19	at Cleveland	24-14	W	72;038
Dec. 26	at Tennessee	14-41	Ł	66;641
Jan. 2	CINCINNATI	24-7	W	70;532
Jan. 15	MIAMI	62-7	W	75,173
Jan. 23	TENNESSEE	14-33	L	75,206

	JAX	OPP
TOTAL FIRST DOWNS	331	248
Rushing	116	72
Passing	194	159
Penalty	21	17
3rd Down: Made/Att	92/230	72/215
3rd Down Pet.	40.0	33.5
4th Down: Made/Att	5/10	5/20
4th Down Pet.	50.0	25.0
POSSESSION AVG.	31:57	28:03
TOTAL NET YARDS	5586	4334
Avg. Per Game	349.1	270.9
Total Plays	1085	951
Avg. Per Play	5.1	4.6
NET YARDS RUSHING		1444
Avg. Per Game	130.7	
Total Rushes	514	373
NET YARDS PASSING	3495	2890
Avg. Per Game	218.4	180.6
Sacked/Yards Lost	36/221	57/373
Gross Yards	3716	3263
Att./Comp.	535/320	521/291
Completion Pct.	59.8	55.9
Had Intercepted	11	19
PUNTS/AVERAGE		96/41.4
NET PUNTING AVG.	78/36.9	
PENALTIES/YARDS	90/755	
FUMBLES/BALL LOST	18/7	31/11
TOUCHDOWNS	42	
Rushing	20	
Passing	16	18
Returns	6	0

BY PERIODS	- 1	2	3	4	от	PTS
Jaguars	61	109	103	123	0	396
0	44	04	40	E0	•	047

SCORING	TD	RU	PA	RT	PAT	FG	s	TP
Hollis	0	0	0	03	37/373	31/38	0	130
J. Stewart	13	13	0	0			0	78
J. Smith	6	0	6	0			0	38
F. Taylor	6	6	0	0			0	36
McCarde#	5	0	5	0			0	32
Jones	4	0	4	0			0	24
Beasley	2	0	0	2			0	12
Brady	1	0	1	0			0	8
Brune#	1	1	0	0			0	8
Barlow	1	0	0	1			0	6
Brackens	1	0	0	1			0	6
Craft	1	0	0	1			0	6
Whitted	1	0	0	1			0	6
Team	0	0	0	0			2	4
Smeenge	0	0	0	0			1	2
Jaguars	42	20	16	63	37/373	1/38	3	396

Jaguars	42	20 10	03//3/31/30	J	S
Onnonent	e24	6 18	022/2217/18	n	21

PASSING	ATT	CMP	PCT	YARDS	YDS/ATT	TD	INT	LG	SK/YDS	RATING
Brune#	441	259	58.7	3060	6.94	14	9	62	29/174	82.0
Fiedler	94	61	64.9	656	6.98	2	2	25t	7/47	83.5
Jaguars	535	320	59.8	3716	6.95	16	11	62	36/221	82.3
Opponente	521	201	55.0	3263	6 26	10	10	65+	57/272	71.0

Postseason: 1-1

2-point conve	ersion	s: Bra	dy; Br	une#;	Me
Cardell; Smith	; Jag	uars 4	1-5, O _I	ppon	ents
0-2					
RUSHING	NO	YDS	AVG	LG	TD
J. Stewart	249	931	3.7	44t	13

RUSHING	NO	YDS	AVG	LG	TE
J. Stewart	249	931	3.7	44t	13
Taylor	159	732	4.6	52	6
Brune#	47	208	4.4	15	1
Banks	23	82	3.6	21	6
Howard	13	55	4.2	22	6
Maek	7	40	5.7	19	6
Fiedler	13	26	2.0	15	6
Whitted	1	9	9.0	9	6
Barker	1	6	6.0	6	6
Shelton	1	2	2.0	2	6
Jaguars	514	2091	4.1	52	20
Opponents	373	1444	3.9	46	6
RECEIVING	NO	YDS	AVG	LG	тг

RECEIVING	NO	YDS	AVG	LG	TD
J. Smith	116	1636	14.1	62	6
McCarde#	78	891	11.4	49	5
Brady	32	346	10.8	30	1
J. Stewart	21	108	5.1	19	6
Jones	19	221	11.6	31	4
Barlow	16	202	12.6	31	6
Banks	14	137	9.8	38	6
Shelton	12	87	7.3	13	6
Taylor	10	83	8.3	41	6
Howard	1	8	8.0	8	6
Wiegert	1	-3	-3.0	-3	6
Jaguars	320	3716	11.6	62	16
Opponents	291	3263	11.2	65t	18

INTERCEPTION	NSNO	YDS	AVG	LG	TE
Beasley	6	200	33.3	93t	2
Darius	4	37	9.3	29	6
Thomas	2	36	18.0	36	6
Brackens	2	16	8.0	16t	1
Bryant	2	0	0.0	0	6
MeElmurry	1	26	26.0	26	6
Marts	1	10	10.0	10	6
Boyer	1	5	5.0	5	6
Jaguars	19	330	17.4	93t	- 3
Opponents	11	149	13.5	43	(

PUNTING	NOYDS AVGNET	TB IN	LG	В
Barker	783260 41.836.9	6 32	83	6
Jaguars	783260 41.836.9	6 32	83	0
Onnononto	062076 44 424 5	10.01	75	4

PUNT RET.	NO	FC	YDSAVG LG	TD
Barlow	38	17	41410.9 74t	
McCardell	6	4	41 6.8 19	0
Logan	1	0	7 7.0 7	0
Jaguars	45	21	46210.374t	1
Opponents	37	12	259 7.0 36	0

KICKOFF RET.	NO	YDS	AVG	LG	TD
Barlow	19	396	20.8	56	0
Whitted	8	187	23.4	98t	1
Maek	6	112	18.7	32	0
Banks	5	78	15.6	20	0
Jackson	3	58	19.3	23	0
McCardell	2	19	9.5	10	0
Chamblin	1	6	6.0	6	0
Logan	1	25	25.0	25	0
Shelton	1	0	0.0	0	0
Jones	0	0			0
Jaguars	46	881	19.2	98t	1
Opponents	64	1474	23.0	66	0

Standings: First in AFC Central

FIELD GOALS	S1-19	20-293	0-394	0-49	50+
Hollis	0/0	12/13	8/91	0/15	1/1
Jaguars	0/0	12/13	8/91	0/15	1/1
Opponents	0/0	3/3	5/6	8/8	1/1

Hollis: (41G-32G-58G-42G) (36G;49G;31G;49N) (42G) (27G;41G) (32G;44G;21G) (20G:36G:24G) (43G;21G) (27G;48B;24G;34G) (28G;28G;41N) (45G;32G) () (25G;32G) (49G;23G) (49N;41G;48N) (34N;27G;28N)

Opponents: (42G) () (44G;48G) (48G) (33G;42G) () (29G) () (23G) (52G;39N) (46G;31G;33G) (40G;38G) (40G) () (30G;20G) ()

SACKS

Brackens 12.9; Hardy 19.5; Walker 19.9; Smeenge 5.9; Beyer 4.9; Łake 3.5; Ł. Smith 3.9; Marts 2.9; Beasley 1.5; Payne 1.5; Wynn 1.5; Paup 1.9; Curry 9.5; Jaguars 57, Opponents 36.

TACKLES (Solo, Assists, Total)
Hardy (87-66-153); Darius (68-47-115); Marts (66-46-112); Bryant (64-14-78); Brackens (47-29-76); Lake (56-15-71); Walker (34-37-71); Beasley (55-12-67); Payne (20-40-60); Smeenge (28-28-56); Paup (23-29-52); Boyer (23-20-43); Wynn (9-28-37); MeElmurry (21-7-28); L. Smith (10-14-24); Thomas (12-3-15); Curry (4-6-10); McManus (5-4-9); Leroy (2-6-8); R. Stewart (3-5-8); Upshaw (4-4-8); Schwartz (3-3-6)

USUAL STARTING LINEUP

OFFENSE

WR	Jimmy Smith (16)
ĿΤ	Tony Boselli (16)
ĿG	Ben Coleman (12)
©	John Wade (16)
RG	Zach Wiegert (12)
	Rich Tylski (8)
RŦ	Leon Searcy (16)
₹E	Kyle Brady (12)
	Damon Jones (8)
WR	Keenan McCardell (15)
QB	Mark Brune# (15)
DD	Frod Toylor (0)

James Stewart (7) Daimon Shelton (9)

DEFE	NSE
ŁΕ	Renaldo Wynn (10)
	Joel Smeenge (7)
ĿΤ	Gary Walker (16)
RŦ	Seth Payne (16)
RE	Tony Brackens (15)
SŁB	Bryce Paup (14)
MŁB	Lonnie Marts (16)
WŁB	Kevin Hardy (16)
FCB	Fernando Bryant (16
RCB	Aaron Beasley (16)
SS	Donovin Darius (16)
FS	Carnell Lake (16)

2000 STATISTICS (7-9)

Head Coach: Tom Coughlin

DATE	OPPONENT	SCORE	W/L	ATT
Sept. 3	at Cleveland	27-7	W	72;418
Sept. 16	at Baltimore	36-39	Ł	68;843
Sept. 17	CINCINNATI	13-0	W	45;653
Sept. 25	at Indianapolis	14-43	Ł	56;816
Oct. 1	PITTSBURGH	13-24	Ł	64;351
Oct. 8	BALTIMORE	10-15	Ł	65;194
Oct. 16	at Tennessee	13-27	Ł	68;498
Oct. 22	WASHINGTO	N 16-35	Ł	69;061
Oct. 29	at Dallas (OT)	23-27	W	63;554
Oct. 5	Open date			
Nov. 12	SEATTLE	21-28	Ł	68,963
Nov. 19	at Pittsburgh	34-24	W	50,925
Nov. 26	TENNESSEE	16-13	W	65;454
Dec. 3	CFEATER ND	48-0	W	51;262
Dec. 10	ARIZONA	44-10	W	53;472
Dec. 17	at Cincinnati	14-17	Ł	50;469
Dec. 23	at N.Y. Giants	25-28	Ł	77;924
		JA	X	OPP

	JAX	OPP
TOTAL FIRST DOWNS	318	252
Rushing	109	85
Passing	193	144
Penalty	16	23
Third Down: Made /Att.	100/235	74/203
Third Down Pet.	42.6	36.5
Fourth Down: Made/Att	. 5/14	4/8
Fourth Down Pet.	35.7	50.0
POSSESSION AVG.	31:32	28:28
TOTAL NET YARDS	5690	4845
Average per Game	355.6	302.8
Total Plays	1080	934
Average Per Play	5.3	5.2
NET YARDS RUSHING	2032	1685
Average per Game	127.0	105.3
Total Rushes	481	436
NET YARDS PASSING	3658	3160
Average per Game	228.6	197.5
Sacked/Yards Lost	54/289	40/247
Gress Yards	3947	3407
Attempts/Completions 5	45/333	458/258
Completion Pct.	61.1	56.3
Had Intercepted	15	12
PUNTS/AVERAGE	79/41.9	90/42.5
NET PUNTING AVERAG	E79/34.	390/37.0
PENALTIES/YARDS	95/703	96/814
FUMBLES/BALLS LOST	27/14	26/18
TOUCHDOWNS	40	39
Rushing	18	14
Passing	22	23
Returns	0	2

SCORING	TD	RU	PA	RT	PAT	FG	S	TΡ
Hollis	0	0	0	0	33/33	24/26	0	105
F. Taylor	14	12	2	0			0	84
J. Smith	8	0	8	0			0	48
McCarde#	5	0	5	0			0	30
Brady	3	0	3	0			0	20
Lindsey	0	0	0	0	5/5	5/7	0	20
Whitted	3	0	3	0			0	18
Brunell	2	2	0	0			0	12
Howard	1	1	0	0			0	6
 A. Johnson 	1	1	0	0			0	6
Maek	1	1	0	0			0	6
Soward	1	0	- 1	0			0	6
Stith	_1	1	0	0			0	6
Jaguars	40	18	22	03	38/38	29/33	0	367
Opponent	s39	14	23	23	36/36	17/24	13	327

69 142 74 76

59 88 61 119 0 327

Jaquars

2-point conversions: Brady; Jaguars 1-1, Opponents 2-3

PASSING	ATT	CMP	PCT	YARDS	YDS/ATT	TD	INT	LGSK/YDS	RATING
Brune#	512	311	60.7	3640	7.1	20	14	67t 54/289	84.0
Martin	33	22	66.7	307	9.30	2	1	65t 0/0	104.0
Jaguars	545	333	61.1	3947	7.24	22	15	67t 54/289	85.2
Opponent	s 458	258	56.3	3407	7.44	23	12	77t 40/247	85.8

4 OT PTS

6 367

RUSHING	NO	YDS	AVG	LG	TE
F. Taylor	292	1399	4.8	71	12
Brune#	48	236	4.9	16	2
Maek	54	145	2.7	14	
A. Johnson	28	112	4.0	19	
Stith	20	55	2.8	12	
Howard	21	52	2.5	9ŧ	
Soward	3	28	9.3	20	6
J. Williams	2	8	4.0	4	6
Shelton	2	3	1.5	2	6
Dukes	2	2	1.0	2	6
Quinn	2	-2	1.0	-1	6
Martin	7	-6	-0.9	2	(
Jaguars	481	2032	4.2	71	18
Opponents	436	1685	3.9	45t	14

RECEIVING	NO	YDS	AVG	LG	TD
McCardell	94	1207	12.8	67t	5
J. Smith	91	1213	13.3	65t	8
Brady	64	729	11.4	36	3
F. Taylor	36	240	6.7	19	2
Soward	14	154	11.0	45	1
Whitted	13	137	10.5	37t	3
A. Johnson	12	153	12.8	48	6
Shelton	4	48	12.0	16	6
Howard	3	26	8.7	13	6
Barlow	1	28	28.0	28	6
Jones	1	12	12.0	12	6
Jaguars	333	3947	11.9	67t	22
Opponents	258	3407	13.2	77t	23
INTERCEPTION	S NO	VDS	AVG	LG	TD

INTEROLF HONS	140	103	AVG	LG	10
R. Stewart	2	37	18.5	24	0
Darius	2	26	13.0	21	0
Logan	2	14	7.0	14	0
Beasley	1	39	39.0	39	0
Bøyer	1	12	12.0	12	0
Nickerson	1	10	10.0	10	0
Brackens	1	7	7.0	7	0
Bryant	1	0	0.0	0	0
Hardy	1	0	0.0	0	0
Jaguars	12	145	12.1	39	0
Opponents	11	149	13.5	43	0

NO	YDS	AVGNET	IВ	INLG	В
76	3194	42.0 34.4	5	29 65	0
3	117	39.0 32.3	1	0 46	0
79	3311	41.934.3	6	29 65	0
90	3822	42.5 37.0	8	25 67	1
	76 3 79	76 3194 3 117 79 3311	76 3194 42.0 34.4 3 117 39.0 32.3 79 3311 41.9 34.3	76 3194 42.0 34.4 5 3 117 39.0 32.3 1 79 3311 41.9 34.3 6	76 3194 42.0 34.4 5 29 65 3 117 39.0 32.3 1 0 46 79 3311 41.9 34.3 6 29 65 90 3822 42.5 37.0 8 25 67

PUNT RET.	NO	FC	YDS	AVG	LG	TD
Barlow	29	14	200	6.9	21	0
Soward	14	5	108	7.7	18	0
McCardell	3	0	25	8.3	22	0
Jaguars	46	19	333	7.2	22	0
Opponents	38	7	478	12.6	82t	1

NO	YDS	AVG	LG	TD
33	785	23.8	47	0
11	224	20.4	27	0
6	104	17.3	35	0
4	93	23.3	28	0
4	67	16.8	20	0
2	50	25.0	30	0
1	0	0.0	0	0
1	0	0.0	0	0
62	1323	21.3	47	0
73	1523	20.9	66	1
	33 11 6 4 4 2 1 1	33 785 11 224 6 194 4 93 4 67 2 59 1 9 62 1323	33 785 23.8 11 224 20.4 6 104 17.3 4 93 23.3 4 67 16.8 2 50 25.0 1 0 0.0	11 224 20.4 27 6 194 17.3 35 4 93 23.3 28 4 67 16.8 26 2 50 25.0 30 1 0 0.0 0 1 0 0.8 0 62 1323 21.3 47

Standings: Fourth in AFC Central

FIELD GOAL	S1-19 2	0-29	30-39	40-49	50+
Hollis	0/0	6/7	8/8	7/8	3/3
Lindsey	2/2	0/0	1/3	2/2	0/6
Jaguars	2/2	6/7	9/11	9/10	3/3
Opponents	2/2	6/7	4/5	5/10	0/0

Hollis: (50G:25G) (36G: 45G: 48G: 34G: 48G) () () () () (23G; 45G) (23G; 33G; 51G) (42G; 49B) () (36G; 33G) (27G; 29G; 38G) (40G; 24G) (36G; 50G; 40G) (28N) (36G) Lindsey: (30G; 33N; 19G) () (19G; 48G) (49G; 31N)

() (44G) (44N; 47N) (41G; Opponents: 22G) (19G) (47G; 32G; 43G; 21G; 24G) (26G; 44N; 28G) () (19G) () (40G; 42N) (30G; 38G; 28N) () (47N; 32G) (27G) (39N)

Brackens 7.5; Smeenge 6.0; Beasley 5.0; Walker 5.0; Boyer 3.5; Wynn 3.5; Hardy 3.0; Payne 2.0; Darius 1.0; Logan 1.0; Nickerson 1.0; Spicer 1.0; Meier 0.5; Jaguars 40, Opponents 54.

TACKLES (Solo, Assists, Total)

Hardy (88-61-149); Darius (89-32-112); Slaughter (45-63-108); Brackens (47-31-78); Nickerson (34-41-75); Payne (32-42-74); Walker (30-38-68); Logan (50-11-61); Bryant (42-15-57); Wynn (26-29-55); Beasley (45-8-53); Bøyer (21-24-45); R. Stewart (28-11-39); Smeenge (13-18-31); L. Smith (11-19-30); Craft (24-5-29); Storz (10-15-25); K. Thomas (17-3-20); Meier (11-6-17); Marts (5-9-14); Leroy (5-8-13); Clark (3-3-6); Spicer (2-2-4); Swift (0-1-1)

USUAL STARTING LINEUP

OFFENSE

Jimmy Smith (14) Tony Boselli (16) Brad Meester (16) 0 Jeff Smith (12) RG Brenden Stai (16) RT Zach Wiegert (8) Todd Fordham (8) ΤE Kyle Brady (16) WR Keenan McCardell (16) OB Mark Brunell (16)

> Fred Taylor (13) Daimon Shelton (9)

RR

FB

DEFENSE ŁЕ Renaldo Wynn (14) ŁΤ Gary Walker (14) Seth Payne (16) Tony Brackens (16) SŁB Kevin Hardy (6) Lonnie Marts (2) MLB T.J. Slaughter (7) Hardy Nickerson (4) WLB Kevin Hardy (10) Brant Boyer (4) **LCB** Fernando Bryant (14) RCB Aaron Beasley (14) SS Denevin Darius (16) Rayna Stewart (9)

Mike Logan (7)

309





310



2001 STATISTICS (6-10)

68 294 4.3 27 0

39

30

8

8 27 34

2 19 9.5 18 A

23

20

18

8

5 36 72 12

2 17 8.5 18 A

2

INTERCEPTIONS NO YDS AVG LG

3

3

12 83 6.9 39 0

PUNTING NO YDSAVG NETTB IN LG B Hanson 823577 43.6 37.1 12 24 59 0 Jaguars 823577 43.6 37.1 12 24 59 0

Opponents 83 3359 40.5 35.0 6 31 68 0

NO YDS AVG LG TD

224 5.7 38

116 3.9 24 A

42 5.3 27 0

4 40

B 99 A A

-3 -3.0 -3 0

469 1611 3.4 40

1110 11.9 386 10.7 20t

165 7.2 25

234 11.7 28

13 65 9 A

13 6.5 11 A

10 10.0 10

14 299 21.4 97t

354 3757 10.6 63

321 3670 114

183 10.2 29t

140 17.5 40

1.3

0.0

26 13.0 26 4 2.0

39 39.0 39

NO FCYDSAVG LGTD 38 22 333 8.8 24 0 38 22 333 8.8 24 0

38 15 295 7.8 43 0

NO YDS AVG LGTD 26 511 19.7

17 428 25.2 8 150 18.8

2 14 7.0

В 8.0 8 0

58 1164 20 1

49 24.5 2

8 8 8

4 4 9

65 1266 19 5 49 0

45

TD

2

35 0

26 8

31 0

8 0

8 8

4 0

95t 1

NO YDS AVG LG TD

1373 12.3 35t

1600 4.3 A

15

8

2

RUSHING

Joseph

Brune#

Taylor

Quinn

Moreau

Gihsen

Whitted

Hansen

Jaquars

Opponents

RECEIVING

McCarde#

Smith

Smith

Brady Mack

Dawkins

Joseph

Whitted

Gihsen

F. Taylor

Jaquars

Nickerson

Beasley

Battles

Craft

Darius Mc©ree

Jaquars

Opponents

PUNT RET.

KICKOFF RET.

Jaquars Opponents

Mack

Meier

Boyd

Price

Spicer

Jaquars

Opponents

Opponents

Washington

Jones

Head Coach: Tom Coughlin

DATE	OPPONENT	SCORE	W	/L	ATT
Sept. 9	PITTSBURGH	1 21-3	W	63	;785
Sept. 23	TENNESSEE	13-6	W	65	994
Sept. 30	CFEAND	14-23	Ł	57	,875
Oct. 7	at Seattle	15-24	Ł	54	;524
Oct. 14	OPEN DATE				
Oct. 18	BUFFAŁ⊙●	10-13	Ł	58	,893
Oct. 28	at Bałtimore	17-18	Ł	69	439
Nov. 4	at Tennessee	24-28	Ł	68	798
Nov. 11	CINCINNATT	30-13	W	57	161;
Nov. 18	at Pittsburgh	7-20	Ł	62	644
Nov. 25	BALTIMORE	21-24	Ł	53	530
Dec. 3	GREEN BAY	21-28	Ł	66	908
Dec. 9	at Cincinnatti	14-10	W	44	920
Dec. 16	at Cleveland	15-10	W	72	818;
Dec. 23	at Minnesota	33-3	W	64	150
Dec. 30	KANSAS CIT	Y 026-36	Ŀ	59	396
Jan. 6	at Chicago	13-33	Ł	66	944
TV bla	ekout				
				- 2	

I V Diackout		
	JAX	OPP
TOTAL FIRST DOWNS	289	306
Rushing	85	89
Passing	181	193
Penalty	23	18
Third Down: Made /Att	.70/198	87/227
Third Down Pet.	35.4	38.3
Fourth Down: Made/At	t. 3/12	5/18
Fourth Down Pet.	25.0	27.8
POSSESSION AVG.	28:01	31:59
TOTAL NET YARDS	4840	5076
Average per Game	302.5	316.9
Total Plays	969	1056
Average Per Play	5.0	4.8
NET YARDS RUSHING	1600	1611
Average per Game	100.0	100.7
Total Rushes	372	469
NET YARDS PASSING	3240	3459
Average per Game	202.5	216.2
Sacked/Yards Lost	63/430	43/298
Gress Yards	3670	3757
Attempts/Completions:	534/321	544/354
Completion Pet.	60.1	65.1
Had Intercepted	14	12
PUNTS/AVERAGE	82/43.6	83/40.5
NET PUNTING AVERAGI	E82/37.1	83/35.6
PENALTIES/YARDS	97/710	96/834
FUMBLES/BALLS LOST	29/13	28/12
TOUCHDOWNS	34	36
Rushing	11	15
Passing	20	13
Returns	3	2

BY PERIODS	_ 1	2	3	4 (OTPTS
Jaguars	49	83	90	72	0 294
Opponents	43	89	75	79	0 286

	_						_	-
SCORING	TD	RU	PA	RT	PAT	FG	S	ТР
Hollis	0	0	0	02	29/31	18/28	0	83
Mack	10	9	1	0			0	60
J. Smith	8	0	8	0			0	48
McCarde#	6	0	6	0			0	38
Joseph	3	0	2	1			0	18
Brady	2	0	2	0			0	12
Battles	1	0	0	1			0	6
Beasley	1	0	0	1			0	6
Brune#	1	1	0	0			0	6
D. Jones	1	0	1	0			0	6
Moreau	1	1	0	0			0	6
Brackens	0	0	0	0			1	2
Holmes	0	0	0	0	1/1	0/0	0	1
Jaguars	34	11	20	3	30/32	18/28	22	94
Opponent	s30	15	13	25	28/285	26/35	02	86

conversions: McCardell; Jaguars 1-2, Opponents 0-2

PASSING	ATT	CMP	PCT	YARDS	YDS/ATT	TD	INT	LG	SK/YDS	RATING
Brune#	473	289	61.1	3309	7.00	19	13	44	57/387	84.1
Quinn	61	32	52.5	361	5.92	1	- 1	45	6/43	69.1
Jaguars	534	321	60.1	3670	6.87	20	14	45	63/430	82.4
Opponents	544	354	65.1	3757	6.91	13	12	63	43/298	83.9

Standings: Fifth in AFC Central

FIELD GOALS	S1-192	0-29	30-39	40-49	504
Hollis	0/0	4/5	8/11	6/11	0/1
Jaguars	0/0	4/5	8/11	6/11	0/1
Opponents	0/01	1/12	4/5	10/15	1/3

Hellis: (22N) (35G; 37N; 39G) (42N) (32G; 48G 52N 48G) (41G) (49G) (38G) () (47N) (38N) (34G; 30G; 42N) (44N) (43G; 46G; 37G) (39G; 23G 21G; 21G) (28G; 42N) (36B)

Opponents: (41G) (47N: 22G: 43G) (35G; 28G; 30G) (40N; 25G) (41N; 39N; 30G; 46G) (49G; 28G) (51N; 46N) (26G; 52G) (48G; 28G) (41G; 41N) (52N; 29B) (47G) (29G) (32G) (47G; 40G; 29G) (47G; 23G; 25G; 22G)

SACKS

Brackens 11.0; Walker 7.5; Hardy 5.5; Payne 5.0; Wynn 5.0; K. Thomas 3.0; Spicer 2.0; Battles 1.0; McCree 1.0; Slaughter 1.0; Westmoreland 1.0; Jaguars 43, Opponents 63.

TACKLES (Solo, Assists, Total)

Nickerson (102-128-230); Darius (74-25-99); Hardy (61-37-98); Slaughter (50-42-92); Payne (46-40-86); Wynn (40-35-75); Walker (42-31-73); Brackens (41-30-71); Battles (50-14-64); Stroud (24-38-62); McCree (36-22-58); Bryant (50-6-56); Craft (48-8-56); Clark (20-28-48); K. Thomas (42-5-47); E. Thomas (15-29-44); Beasley (36-6-42); Spicer (22-19-41); Westmoreland (17-19-36); Meier (12-9-21); Posey (5-8-13); Tuipala (7-5-12); Wheeler (10-1-11); L. Smith (3-5-8); Boyd (2-2-4)

USUAL STARTING LINEUP

JFFE	NOE
₽R	Jimmy Smith (16)
-T	Todd Fordham (12)
	Tony Boselli (3)
<u>.</u> G	Brad Meester (16)
3	Jeff Smith (16)
RG	Zach Wiegert (16)
₹7	Maurice Williams (16)
FΕ	Kyle Brady (16)
₽R	Keenan McCardell (16)
QΒ	Mark Brune# (15)
RB	Stacey Mack (11)
В	Patrick Washington (6)

Renaldo Wynn (16)

Gary Walker (16)

DEFENSE ŀΕ

ŁŦ.

H1	Sem Payne (16)
RE	Tony Brackens (12)
SŁB	Kevin Hardy (9)
	Jeff Posey (5)
MŁB	Hardy Nickerson (14)
WŁB	T.J. Slaughter (6)

Edward Thomas (4) Fernando Bryant (9)

RCB Aaron Beasley (12) SS Denevin Darius (11) Ainsley Battles (5)

FS Marlon McCree (10) Ainsley Battles (6)

2002 STATISTICS (6-10)



Head Coach: Tom Coughlin								
DATE OPPONENT S								
Sept. 8 INDIANAPOLIS	25-28	Ł	56;595					
Sept. 15at Kansas City Sept. 22 Open date	23-16	W	77;934					
Sept. 29NEW YORK JET	S 28-3	w	55:670					
Oct. 6 PHILADELPHIA		•••	W					
65;005								
Oct. 13 at Tennessee	14-23	Ł	68;804					
Oct. 20 at Baltimore	10-17	Ł	69;173					
Oct. 27 HOUSTON	19-21	Ł	53;721					
Nev. 3 at N.Y. Giants	17-24	Ł	78;337					
Nev. 10 WASHINGTON	26-7	W	66;665					
Nev. 17 at Houston	24-21	W	69;711					
Nev. 24 at Dallas	19-21	Ł	62;204					
Dec. 1 PITTSBURGH	23-25	Ł	55;260					
Dec. 8 CLEVELAND	20-21	Ł	46;267					
Dec. 15 at Cincinnati	29-15	W	42;092					
Dec. 22 TENNESSEE●	10-28	Ł	51:033					
Dec. 29 at Indianapolis	13-20	Ł	56:755					
 TV blackout 			-					
TOTAL FIRST DOWNS	JA		OPP					
	27		324					
Rushing	16		112					
Passing	15		188					
Penalty		4	24					
Third Down: Made /Att			83/212					
Third Down Pet.	34.		39.2					
Fourth Down: Made/At			11/20					
Fourth Down Pet.	69.		55.0					
POSSESSION AVG.	28:3		31:21					
TOTAL NET YARDS	485		5335					
Average per Game	303.		333.4					
Total Plays	95	-	1042					
Average Per Play	5.		5.1					
NET YARDS RUSHING	208		2071					
Average per Game	130.		129.4					
Total Rushes	45		487					
NET YARDS PASSING	276		3264					
Average per Game	172.		204.0					
Sacked/Yards Lost	42/25		36/224					
Gross Yards	301		3488					
Attempts/Completions			519/314					
Completion Pct.	58.		60.5					
Had Intercepted		9	14					
PUNTS/AVERAGE	81/44.		65/38.7					
NET PUNTING AVERAG								
PENALTIES/YARDS	89/68		96/717					
FUMBLES/BALLS LOST			20/13					
TOUCHDOWNS	3	8	35					

BY PERIODS	- 1	2	3	4	ОТ	PTS
Jaguars	41	102	72	113	0	328
Onnonente	47	100	74	04	0	215

Rushing

Passing

Returns

19

18

14

19

SCORING	TD	RU	PA	RT	PAT	FG	S	ΤP
Maek	9	9	0	0			0	54
Taylor	8	8	0	0			0	52
Smith	7	0	7	0			0	44
Seder	0	0	0	0	11/11	8/12	0	35
Epstein	0	0	0	0	13/13	5/9	0	28
Brady	4	0	4	0			0	24
Boyd	0	0	0	0	7/7	5/5	0	22
Garrard	2	2	0	0			0	12
Johnson	2	0	2	0			0	12
Lockett	2	0	2	0			0	12
Mitchell .	2	0	2	0			0	12
Shaw	2	0	- 1	1			0	12
Cunningh	am0	0	0	0	2/2	1/1	0	5
Meier	0	0	0	0			1	2
Jaguars	38	19	18	13	33/33	19/27	2	328
Opponen	ts35	14	19	23	32/32	23/34	0	315

2-point conversions: Taylor 2: Smith: Jaguars 3-5, Opponents 2-3

RUSHING	NO	YDS	AVG	LG	TD
Taylor	287	1314	4.6	63t	8
Maek	98	436	4.4	23	9
Brune#	43	207	4.8	27	0
Garrard	25	139	5.6	41t	2
Smith	1	2	2.0	2	0
Johnson	1	-9	-0.9	-9	0
Jaguars	455	2089	4.6	63t	19
Opponents	487	2071	4.3	44t	14
RECEIVING	NO	YDS	AVG	LG	TD
J. Smith	80	1027	12.8	47	7
Taylor	49	408	8.3	72	0
Shaw	44	525	11.9	48	1
Brady	43	461	10.7	42t	4
Mitchell	25			45	2
Maek	11	79			0
Johnson	9			79t	2
Lockett	5	76	15.2		2
Luzar	1	5	5.0	5	0
Jones	1	5	5.0	5	0
Jaguars	268	3019	11.3		18
Opponents	314	3488	11.1	60t	19
INTERCEPTION	IS NO	YDS	AVG		TD
Me©ree	6	129	21.5	53	0
Craft	3	0	0.0	0	0
Bryant	1	26	26.0		0
Ayodele	1	22	22.0	22	0
Clark	1	7	7.0	7	0

PUNTING NO YDS AVG NET TB IN LG B Hanson 81 3583 44.2 37.6 10 27 64 0 Jaguars 81 3583 44.2 37.6 10 27 64 0 Opponents 65 2518 38.7 32.1 6 19 65 1

Rattles

Darius

Jaquars

Opponents

6.6

3.0 3

193 13.8 53

141 15.7 40t

A

0

0

PUNT RET.	NO	FC	YDS	AVG	LG	TD
Shaw	25	17	310	12.4	69t	1
Charlton	1	0	0	0.0	0	0
Craft	1	0	1	1.0	1	0
Gibsen	1	0	0	0.0	0	0
Jaguars	28	17	311	11.1	69t	1
Opponents	39	11	339	8.7	43	0

KICKOFF RET.	NO	YDS	AVG	LG	TD
Joseph	27	562	20.8	53	0
Maek	13	234	19.5	54	0
Charlton	10	236	23.6	32	0
Washington	5	35	7.0	11	0
Shaw	3	53	17.7	22	0
Lockett	1	-2	-2.0	-2	0
Luzar	1	0	0.0	0	0
Redmond	1	32	32.0	32	0
Spicer	1	12	12.0	12	0
Tuipala	1	3	3.0	3	0
Jaguars	62	1323	21.3	47	0
Opponents	73	1523	20.9	66	1

Standings: Fourth in AFC Central

FIELD GOALS	1-19	20-29	30-39	40-49	50+
Seder	0/0	4/4	2/3	2/4	0/1
Epstein	0/0	3/3	2/3	0/2	0/1
Boyd	0/0	3/3	2/2	0/0	0/0
Cunningham	0/0	1/1	0/0	0/0	0/0
Jaguars	0/0	11/11	6/8	2/6	0/2
Opponents	2/2	7/7	7/12	5/11	2/2

Seder: () () () () () (50N; 35N; 34G) (24G) (27G; 43G; 27G; 42G) (22G; 40N) (41N; 31G) () () () () ()

Boyd: () () () () () () () () () () () () (33G; 22G) () (24G) (32G; 23G)

Cunningham: () () () () () () () () () () () () (23G) () () ()

TEAM: (52N; 27G) (26G; 43N) (44N) (34G; 31G) () (39N; 22G) (50N; 35N; 34G) (24G) (27G; 43G; 27G; 42G) (22G; 40N) (41N; 31G) (23G) (33G; 22G) () (24G) (32G; 23G) Opponents: (33B) (25G; 38G; 39G) (46G) (31G) (49G; 26G; 33G; 32N) (46N; 39G) (45N; 43G; 45G) (41N; 37N; 27G) (49N) () (33N) (25G; 29G; 30G; 46G; 33G; 50G) (42N; 36B) (51G; 18G; 25G) (46N) (19G; 27G)

Henderson 6.5; Stroud 6.5; Coleman 5.0; Spicer 4.0; Ayodele 3.0; Clark 2.0; Meier 2.0; Brackens 1.0; Charlton 1.0; Darius 1.0; McCree 1.0; Rainer 1.0; L. Smith 1.0; Westmereland 1.0: Jaguars Opponents 42.

TACKLES (Solo, Assists, Total)

Rainer (87-101-188); Clark (79-79-152); Darius (74-42-116); Ayodele (51-57-108; Slaughter (47-59-106); McCree (63-22-85); Stroud (40-39-79); Henderson (59-20-79); Bryant (61-6-67); Craft (55-11-66); Westmoreland (26-38-65); Coleman (27-27-54); Spicer (28-17-45); Smith (16-29-36); Meier (20-12-32); Battles (19-6-25); Thomas (23-1-24); Charlton (22-2-24); Brackens (8-8-16); Tuipala (1-4-5); Boyd (3-1-4); Bean (1-0-1); Colinet (1-0-1); Combs (0-1-1); Mills (0-1-1)

USUAL STARTING LINEUP

OFFENSE

₩H	Jimmy Smith (16)
ŁΤ	Zach Wiegert (5)
	Mike Pearson (11)
ĿĠ	Brad Meester (16)
©	John Wade (16)
RG	Chris Naeole (16)
RŦ	Maurice Williams (5)
	Todd Fordham (9)
ŦΕ	Kyle Brady (16)
WR	Patrick Johnson (6)
	Bobby Shaw (10)
QB	Mark Brune# (16)
RB	Fred Taylor (16)
FB/TE	Pete Mitchell (11)

Patrick Washington (3)

DEFENSE

ŁΕ	Marco Coleman (16)
ÐΤ	Mareus Stroud (16)
ÐΤ	John Henderson (13)
RE	Tony Brackens (5)
	Reb Meier (7)
	Paul Spicer (4)
SŁB	Danny Clark (12)
MŁB	Wałi Rainer (14)
WŁB	T.J. Slaughte)
FCB	Fernando Bryant (16)

RCB Jason Craft (16) Denevin Darius (16) 93 FS

PASSING	ATT	CMP	PCT	YARDS	YDS/ATT	TD	INT	LG	SK/YDS	RATING
Brune#	416	245	58.9	2788	6.70	17	7	79t	34/210	85.7
Garrard	46	23	50.0	231	5.02	1	2	22	7/40	53.8
Johnson	0	0	0.00	0	0.00	0	0	0	1/7	0.0
Jaguars	462	268	58.0	3019	6.53	18	9	79t	42/257	82.5
A	- 540	044	COF	0400	6.70	40	4.4	COL	00/004	04 5





2003 STATISTICS (5-11)

YDS AVG LG

108 4.3 18

19 2.4

13

8 2.0 6 0

6 6.0

2073

203

100 25.0

67 22.3

30

303 3385 11.2 75t

YDS AVG LG

12

2 2.0

9 0.0

45 1852 41.2 34.8 5 9 51

23 1001 43.5 31.1 1 4 58 1

69 2853 41.3 33.5 6 13 58 1

75 3077 41.0 34.1 7 24 58 0

NO FC YDS AVG LG TD

15 324 12.0 52

34 18 376 11.1 52

NO YDS AVG LG

21 21.0 21 0

10 10.0 10 0

7.0

61 0

831 20.3

272 19.4

111 18.5

44 22.0 24 9

20 20.0 20 0

67 1316 19.6

58 1227 21.2

0 45 9.0 14

3 420 10.5 40

3.5 6

TD

2

0

0

12

4

1

3

2

2

0

23

TD

0

0

0

0

0

0

0

0

12

3

62

45 13.5

30

22 0

21 0

12 0

0

21

11.5

8.9

10.0

2.7

12.0

4.0 4 9

4.0

4.0

11.3 84t

1.9

-3.0

NO

345 1572 4.6 62 6

53 212 4.0 30 2

35 144 4.1 18 1

25

442 1406 3.2 29t

NO YDS AVG LG

54 805 14.9 67

AR 370 7.7 601

35 487 13.9 84

31 226 7.3 32 0

29 281 9.7 26

17 253 14.9 28 1

17 166 9.8 22 0

14 105 7.5 16

13 150

13 116

6 60 10.0 31

303 3421

2 29 14.5 21 0

2 15 7.5 13 0

2 0 0.0 0 0

17 198 11.6 52

PUNTING NO YDS AVG NET TB IN LG B

5

40

3

8

RUSHING

Fuamatu-Ma'afala

Taylor

Toefield

k eftwich

Brune#

Allen

Lewis

Smith

Taylor

Brady

Jehnsen

Hankton

Toefield

Stokes

Allen

Lewis

Luzar

Hatchette

Wrighster

Redmond

Jaguars Opponents

Peterson

Ayodele

Mathis

Cooper

Darius

Trapp

Spicer

Bryant

Jaguars

Hanson

PUNT RET.

Allen

Lewis

Mathis

Jaguars

Toefield

M. Edwards

Redmond

T. Edwards

Lewis

Brady

Mathis

Jaguars

Opponents

Opponents

KICKOFF RET.

Opponents

Brackens

Craft

Fuamatu-Ma'afala

INTERCEPTIONS NO

M. Edwards

T. Edwards

Opponents

RECEIVING

T. Edwards

M. Edwards

Jaguars

	Coach: Jack	Del Ri	9	
		SCORE	W/	
Sept. 7	at Carolina	23-24	Ł	72;134
Sept. 14	\$BUFFAŁ⊙●	17-38	Ł	58;613
Sept. 21	l at Indianapolis	13-23	Ł	55;770
Sept. 28	3at Houston	20-24	Ł	70;041
Oct. 5	SAN DIEGO	27-21	W	48;954
Oct. 12	MIAMI	10-24	Ł	66;437
Oct. 19	OPEN DATE			
Oct. 26	TENNESSEE	17-30	Ł	55;918
Nov. 2	at Baltimore	17-24	Ł	69;486
Nov. 9	INDIANAPOLI	S 0 28-23	W	45;037
Nov. 16	at Tennessee	3-10	Ł	68;809
Nov. 23	at N.Y. Jets	10-13	Ł	77:614
Nov. 30	TAMPA BAY	17-10	W	60:543
Dec. 7	HOUSTON●	27-0	W	43:363
Dec. 14	at New Englar	nd 13-27	Ł	68:436
	NEW ORLEAN			49:207
Dec. 28	at Atlanta	14-21	Ł	70:266
● ₹V bl			_	,
		JA		OPP
	FIRST DOWNS			276
Rush		11	8	84
Passi	ng	16		172
Pena			4	20
	Down: Made/A			92/218
	Down Pet.	37.		42.2
Fourt	h Down: Made	Att. 13/2	6	7/14
Fourt	h Down Pet.	50.	0	50.0
	SSION AVG.	30:0	9	29:51
TOTAL	NET YARDS	535	8	4657
Avera	ige per Game	334.	9	291.1
Total-	Plays	102	4	976
Avera	ige Per Play	5.	2	4.8
NET YA	RDS RUSHING	3 207	3	1406
Avera	ige per Game	129.	6	87.9
Total-	Rushes	48	1	442
NET YA	ARDS PASSING	328	5	3251
Avera	ige per Game	205.	3	203.2
Saek	ed/Yards Lost	28/13	6	24/134
Gress	s Yards	342	1	3385
Atts/6	Completions	515/30	3 5	10/303
	eletion Pet.	58.	8	59.4
	ntercepted		7	15
	AVERAGE	69/41.	3	75/41.0
	JNTING AVE.	69/33.		75/34.1
	TIES/YARDS	108/89		03/881
	ES/BALLS LOS			26/12
	IDOWNS		1	37
Rush			3	12
Passi			3 7	23
r assi	iig	,	-	23

BY PERIODS	- 1	2	3	4	OT	PTS
Jaguars	34	93	57	92	0	276
Opponents	85	81	57	108	0	331

Returns

- - - - - - - - - - - - - -	-							
SCORING	TD	RU	PA	RT	PAT	FG	s	TP
Marler	0	0	0	0	30/30	20/33	0	90
Taylor	7	6	1	0			0	42
Smith	4	0	4	0			0	24
T. Edward:	s 3	0	3	0			0	18
Toefield	3	2	1	0			0	18
Hatchette	2	0	2	0			0	12
Leftwich	2	2	0	0			0	12
Wrighster	2	0	2	0			0	12
Allen	1	0	1	0			0	6
Ayodele	1	0	0	1			0	6
Brady	1	0	1	0			0	6
Brune#	1	1	0	0			0	6
M. Edward	s 1	1	0	0			0	6
FMałafala	a 1	1	0	0			0	6
Johnson	1	0	1	0			0	6
Lewis	1	0	1	0			0	6
Jaguars	31	13	17	1:	30/30	20/33	0:	276
Opp.	37	12	23	2	33/34	24/27	1	331

2-point conversions: Jaguars 0-1, Opp. 1-3

PASSING	ATT	CMP	PCT	YARDS	YDS/ATT	TD	INT	LG	SK/YDS	RATING
Leftwich	418	239	57.2	2819	6.74	14	16	84t	19/90	73.0
Brune#	82	54	65.9	484	5.90	2	0	65t	9/46	89.7
Garrard	12	9	75.0	86	7.17	1	0	28	0/0	122.2
Toefield	2	1	50.0	32	16.00	0	0	32	0/0	95.8
Royals	1	0	0.00	0	0.00	0	1	0	0/0	0.0
Jaguars	515	303	58.8	3421	6.64	17	17	84t	28/136	76.0
Opponents	510	303	59 4	3385	6 64	23	15	75t	24/134	82.0

Standings: Third in AFC South

FIELD GOALS	1-19	20-29	30-39	40-49	50+
Marler	0/0	10/11	4/8	5/12	1/2
Jaguars	0/0	10/11	4/8	5/12	1/2
Opponents	0/0	8/8	9/9	6/8	1/2

Marler: (40G: 55B) (48N: 44G) (46N: 49G: 41N: 37G) (29G: 20G) (53G: 27G) (20G: 31N) (49G) (24G) () (44N; 39G) (36N; 23G) (46N; 28G; 41N) (35G; 41N; 28G) (24G; 23G; 34N) (43G; 35G; 21B) (30B)

Opponents: (49G) (27G) (46G; 36G; 29G) (48G; 59N) () (51G) (43G; 43G; 33G) (23G; 32G; 23G) (27G; 26G; 27G) (33G; 48N) (36G; 35G) (47G; 45N) () (22G; 31G) (33G; 38G) ()

SACKS

Brackens 6.0; Stroud 4.5; Douglas 3.5; Henderson 3.5; Meier 1.5; Ayodele 1.0; Barnes 1.0; Peterson 1.0; Slaughter 1.0; Thomas 1.0; Jaguars 24, Opponents 28.

TACKLES (Solo, Assists, Total)

Peterson (87-80-167); Ayodele (97-53-150); Darius (65-53-118); Stroud (82-19-101); Mathis (72-19-91); Henderson (60-17-77); Cooper (37-37-74); Clark (38-35-73); Bryant (59-12-71); Brackens (41-12-53); Spicer (24-13-37); Douglas (27-4-31); Craft (25-5-30); Meier (25-5-30); Slaughter (14-11-25); Barnes (13-2-15); Thomas (7-5-12); A. Mitchell (7-3-10); K. Mitchell (3-7-10); Trapp (3-2-5); Leonard (4-0-4); McCree (0-2-2); Franklin (1-0-1); Adams (0-1-1)

USUAL STARTING LINEUP

OFFENSE

WR	Jimmy Smith (12)
	Matthew Hatchette (4)
ŁŦ.	Mike Pearson (16)
ŁG	Vince Manuwai (14)
	Jamar Nesbit (2)
©	Brad Meester (16)
RG	Chris Naeole (16)
RŦ	Maurice Williams (16)
TE	Kido Brody (15)

Kyle Brady (15) Troy Edwards (11) J.J. Stokes (3)

Byron Leftwich (13) Mark Brunell (3)

RR Fred Taylor (16) Mare Edwards (16) FB

DEFENSE

١F Tony Brackens (15) ЮŦ Mareus Stroud (16) ЮŦ John Henderson (16) RF Hugh Douglas (16) OLB. Akin Avodele (16) MŁB Mike Peterson (16) **OFB** Danny Clark (9)

T.J. Slaughter (3) Keith Mitchell (2) Fernando Bryant (16)

Rashean Mathis (10) Jason Craft (6) SS Denevin Darius (16) FS Deke Cooper (10)

Rashean Mathis (6)

jaguars.com



1996 AFC WILD-CARD PLAYOFF ● JAGUARS 30, BILLS 27 DECEMBER 28, 1996, RICH STADIUM

JACKSONVILLE JAGUARS (10-7) 10 7 3 10 - 30 BUFFALO BILLS (10-7) 14 3 3 7 - 27

The Jaguars won their first-ever playoff game with a come-from-behind victory over Buffalo and became the first road team to win a postseason game at Rich Stadium. Natrone Means rushed for 175 yards and a touchdown; and Mike Holkis kicked three field goals; the game-winner with 3:07 to play. Buffalo jumped out to a 7-0 lead; but Clyde Simmons intercepted Jim Kelly and ran 20 yards for a score to tie the game. Simmons also had two sacks. Buffalo took a 27-20 lead early in the fourth quarter; but Mark Brunell found Jimmy Smith for a 2-yard TD pass to tie the score; and Aaron Beasley recovered a fumble prior to Holkist field goal.

TEAM	QTR	TIME	SCORING PLAY	TEAM STATS	JAX	BUFF
Buf.	1	11:30	Thomas 7 pass from Kelly (Christie kick)	First Downs	18	19
Jax.	1	6:26	Simmons 20 interception return (Hollis kick)	Total Yards	409	308
Buf.	1	2:26	Thomas 2 run (Christie kick)	Rushing Yards	184	92
Jax.	1	0:10	Hollis 27 field goal	Passing Yards	225	216
Jax.	2	3:45	Means 30 run (Hollis kick)	Att-Comp-Int	33-18-2	36-22-1
Buf.	2	1:56	Christie 33 field goal	Third Downs	ア-1ア	5-15
Buf.	3	10:20	Christie 47 field goal	Fourth Downs	1-1	0-1
Jax.	3	2:45	Hollis 24 field goal	Punts-Avg.	5-50.6	5-43.2
Buf.	4	14:17	Burris 38 interception return (Christie kick)	Fumbles-Lost	0-0	4-2
Jax.	4	8:40	Smith 2 pass from Brunell (Hollis kick)	Penalties-Yards	6-42	6-39
Jax.	4	3:07	Hollis 45 field goal	Possession	33:06	26:54
Attenda	ance:	70:213	-			

JAGUARS RUSHING: Means 31-175 (1 TD); Brunell 3-9; Stewart 1-0.

BILLS RUSHING: Thomas 14-50 (1 TD); Kelly 4-18; Holmes 9-10; Tasker 1-9; Tindale 1-5.

JAGUARS PASSING: Brunel 33-18-239: 1 TD: 2 INT.

BILLS PASSING: Kelly 32-21-239; 1 TD; 1 INT; Collins 4-1-7; 0 TD; 0 INT.

JAGUARS RECEIVING: Smith 5-58 (1 TD); McCardell 4-76; Mitchell 3-64; Maston 2-21; Jackson 1-11; Brown 1-8: Stewart 1-5; Means 1-(-4).

BILLS RECEIVING: Early 9-122: Reed 3-32; Tasker 3-30; Johnson 3-27; Thomas 3-24; Holmes 1-11.

1996 AFC DIVISIONAL PLAYOFF ● JAGUARS 30, BRONCOS 27 JANUARY 4, 1997, MILE HIGH STADIUM

JACKSONVILLE JAGUARS (11-7) 0 13 7 10 - 30 DENVER BRONCOS (13-4) 12 0 0 15 - 27

The Jaguars won their seventh straight game as they shocked the football world with their upset victory over the 13-3 Broncos. After falling behind 12-0; the Jaguars scored on their next six possessions; all on drives of 50 yards and longer; taking a 30-20 lead. Denver had not lost at home all season and had not lost a playoff game at Mile High Stadium since 1984. Natrone Means rushed for 140 yards; and Mark Brunell threw TD passes to Keenan McCardell and Jimmy Smith. The Jaguars dominated in yards; first downs and time of possession.

TEAM	QTR	TIME	SCORING PLAY	TEAM STATS	JAX	DEN
Den.	1	6:22	Hebron 1 run (Elam kick blocked by Simmons)	First Downs	22	21
Den.	1	0:33	Sharpe 18 pass from Elway (run failed)	Total Yards	443	351
Jax.	2	11:15	Hollis 46 field goal	Rushing Yards	203	126
Jax.	2	2:58	Means 8 run (Hollis kick)	Passing Yards	240	225
Jax.	2	0:10	Hollis 42 field goal	Att-Comp-Int	29-18-0	38-25-0
Jax.	3	8:51	McCardell 31 pass from Brunell (Hollis kick)	Third Downs	8-15	6-12
Jax.	4	10:51	Hollis 22 field goal	Fourth Downs	0-0	1-1
Den.	4	7:37	Davis 2 run (Davis run)	Punts-Avg.	3-39.7	5-42.6
Jax.	4	3:39	Smith 16 pass from Brune# (Hollis kick)	Fumbles-Lost	0-0	1-0
Den.	4	1:50	McCaffrey 15 pass from Elway (Elam kick)	Penalties-Yards	3-18	8-64
				Possession	32:24	27:36

Attendance: 75;678

JAGUARS RUSHING: Means 21-140 (1 TD); Brune# 7-44; Stewart 8-19.

BRONCOS RUSHING: Davis 14-91 (1 TD); Elway 5-30; Hebron 2-5 (1 TD).

JAGUARS PASSING: Brune# 29-18-245; 2 TD; 0 Int. BRONCOS PASSING: Etway 38-25-226; 2 TD; 0 Int.

JAGUARS RECEIVING: McGardell 5-59 (1 TD); Means 4-46; Smith 3-71 (1 TD); Jackson 3-35; Mitchell 2-9; Stewart 1-25.

BRONCOS RECEIVING: Davis 7-24; Miller 5-67; McCaffrey 5-54 (1 TD); Craver 3-17; Sharpe 2-31 (1

TD); Carswell 2-18; R.Smith 1-15.





1996 AFC CHAMPIONSHIP GAME ● PATRIOTS 20, JAGUARS 6 JANUARY 12, 1997, FOXBORO STADIUM

JACKSONVILLE JAGUARS (11-8) 0 3 3 0 — 6 NEW ENGLAND PATRIOTS (13-5) 7 6 0 7 — 20

In just their second season; the Jaguars' saw their hopes of reaching the Super Bowl end in the AFC Championship game on a cold night in New England. The game began ominiously for Jacksonville on its first series; when punter Bryan Barker fielded a high snap and was tackled at the Jaguars' four-yard line. The Patriots scored a touchdown two plays later. Mistakes haunted the Jaguars throughout the game; with a total of four turnovers - three on their last four possessions - including an end zone interception and a fumble that was returned for a touchdown. The Jaguars held the ball for 34:43 and held the Patriots to just 234 yards; but Jacksonville could manage only two field goals by Mike Hollis.

TEAM	QTR	TIME	SCORING PLAY	TEAM STATS	JAX	NE
NE	1	12:34	Martin 1 run (Vinatieri kick)	First Downs	18	13
Jax.	2	10:33	Hollis 32 field goal	Total Yards	289	234
NE	2	7:23	Vinatieri 29 field goal	Rushing Yards	101	73
NE	2	0:00	Vinatieri 20 field goal	Passing Yards	188	161
Jax.	3	2:37	Hollis 28 field goal	Att-Comp-Int	38-20-2	33-20-1
NE	4	2:24	Smith 47 fumble return (Vinatieri kick)	Third Downs	5-14	2-13
				Fourth Downs	0-2	1-2
				Punts-Avg.	5-36.4	6-39.7
				Fumbles-Lost	3-2	2-1
				Penalties-Yards	4-23	2-5
				Possession	34:43	25:17

Attendance: 60;190

JAGUARS RUSHING: Means 19-43; Stewart 7-40; Brunell 6-34; Barker 1-(-16). PATRIOTS RUSHING: Martin 19-59 (1 TD); Meggett 3-9; Bledsoe 1-4; Byars 1-1.

JAGUARS PASSING: Brune# 38-20-190; 0 TD; 2 Int. PATRIOTS PASSING: Bledsoe 33-20-178; 0 TD;1 Int.

JAGUARS RECEIVING: Mitchell 7-63; McCardell 6-62; Smith 3-45; Stewart 2-8; Brown 1-10; Barlow 1-2.

PATRIOTS RECEIVING: Glenn 5-33; Jefferson 4-91; Byars 4-16; Martin 3-18; Meggett 3-15; Coates 1-5.

1997 AFC WILD-CARD PLAYOFF ● BRONCOS 42, JAGUARS 17 DECEMBER 27, 1997, MILE HIGH STADIUM

JACKSONVILLE JAGUARS (11-6) 0 7 10 0 — 17 DENVER BRONCOS (13-4) 14 7 0 21 — 42

The Jaguars returned to the site of their historic playoff upset over Denver a year earlier; but the outcome was not to be the same. The Broncos took a 21-0 lead early in the second quarter; however the Jaguars closed the gap to 21-17 in the third quarter with a blocked punt returned for a touchdown and looked to make a rally. On the next series the defense forced a fumble; but the Jaguars could not capitalize as a fumbled snap at the Denver 16-yard line ended the Jaguars' momentum. The Broncos rolled up 511 yards on offense; 310 of them on the ground; and scored five rushing touchdowns in the game. The Jaguars held the ball for just 19:01; their lowest time of possession ever.

TEAM	QTR	TIME	SCORING PLAY	TEAM STATS	JAX	DEN
Den.	1	6:22	Hebron 1 run (Elam kick blocked by Simmons)	First Downs	14	28
Den.	1	7:39	Davis 2 run (Elam kiek)	Total Yards	237	511
Den.	1	2:37	Smith 43 pass from Elway (Elam kick)	Rushing Yards	50	310
Den.	2	10:46	Davis 5 run (Elam kick)	Passing Yards	187	201
Jax.	2	5:09	Means 1 run (Hollis kick)	Att-Comp-Int	32-18-1	24-16-0
Jax.	3	13:33	Hollis 38 field goal	Third Downs	3-10	12-16
Jax.	3	9:16	Davis 29 blocked punt return (Hollis kick)	Fourth Downs	9-1	1-1
Den.	4	13:21	Loville 25 run (Elam kick)	Punts-Avg.	4-29.5	3-33.0
Den.	4	3:43	Loville 8 run (Elam kick)	Fumbles-Lost	1-1	3-2
Den.	4	1:11	Hebron 6 run (Elam kick)	Penatties-Yards	9-54	9-94
				Possession	19:01	40:59

Attendance: 74:481

JAGUARS RUSHING: Means 10-40 (1 TD); Stewart 1-6; Brunel 3-4.

BRONCOS RUSHING: Davis 31-184 (2 TD); Loville 11-103 (2 TD); Hebron 6-23 (1 TD); Elway 1-9.

JAGUARS PASSING: Brune# 32-18-203; 0 TD; 1 INT.

BRONCOS PASSING: Elway 24-16-223; 1 TD; 0 INT.

JAGUARS RECEIVING: McGardell 6-55; Smith 6-55; Stewart 3-46; Jones 1-37; Mitchell 1-7; Means 1-3 BRONCOS RECEIVING: Davis 4-11; Smith 3-99 (1 TD); McGaffrey 2-33; Green 2-32; Sharpe 2-29; Griffith 2-9; Loville 1-10

jaguars.com



1998 AFC WILD-CARD PLAYOFF ● JAGUARS 25, PATRIOTS 10 JANUARY 3, 1999, ALLTEL STADIUM

NEW ENGLAND PATRIOTS (9-8) 0 0 7 3 — 10 JACKSONVILLE JAGUARS (12-5) 6 6 0 13 — 25

The Jaguars hosted their first-ever home playoff game and defeated the Patriots to advance to the divisional playoffs. Mark Brunell returned as the starter after missing nearly three games with a high-ankle sprain. For the Patriots; Scott Zolak started for the injured Drew Bledsoe. The Patriots did not score on their eight first-half possessions. The Jaguars took advantage and scored on two Mike Hollis field goals and a 13-yard run by Fred Taylor. New England scored 10 points before the Jaguars bounced back with 13 in the fourth quarter. Taylor's 162 yards rushing were the second-most in a postseason game in Jaguars' history; and his 33 attempts were the most. Hollis' four field goals without a miss extended his streak of consecutive field goals in the postseason to 12 and broke his postseason single-game record.

TEAM	QTR	TIME	SCORING PLAY	TEAM STATS	NE	JAX
Jax.	1	8:57	Hollis 35 field goal	First Downs	14	17
Jax.	1	2:01	Hollis 24 field goal	Total Yards	206	308
Jax.	2	5:58	Taylor 13 run (2-point run failed)	Rushing Yards	35	160
N.E.	3	4:27	Edwards 1 run (Vinatieri kick)	Passing Yards	171	148
N.E.	4	14:48	Vinatieri 27 field goal	Att-Comp-Int	44-21-1	34-14-0
Jax.	4	12:24	Smith 37 pass from Brune# (Hollis kick)	Third Downs	5-15	7-18
Jax.	4	5:52	Hollis 34 field goal	Fourth Downs	0-1	0-1
Jax.	4	1:44	Hollis 21 field goal	Punts-Avg.	8-47.3	6-44.8
				Fumbles-Lost	4-2	2-0
				Penalties-Yards	6-50	4-35
				Possession	28:00	32:00

Attendance: 71: 139

JAGUARS RUSHING: F. Taylor 33-162 (1 TD); Brunell 4- (-2) PATRIOTS RUSHING: Edwards 17-28 (1 TD); Shaw 1-4; Carter 1-3

JAGUARS PASSING: Brune# 34-14-161; 1 TD; 0 INT PATRIOTS PASSING: Zołak 44-21-190; 0 TD; 1 INT

JAGUARS RECEIVING: McCardell 6-72; Smith 5-56 (1 TD); Mitchell 1-22; D. Jones 1-8; Shelton 1-3 PATRIOTS RECEIVING: Brown 4-46; Jefferson 4-30; Simmons 3-42; Edwards 3-33; Cullors 2-17;

Coates 2-10; Carter 2-3; Purnell 1-9

1998 AFC DIVISIONAL PLAYOFF ● JETS 34, JAGUARS 24 JANUARY 10, 1999, GIANTS STADIUM

JACKSONVILLE JAGUARS (12-6) 0 7 7 10 — 24 NEW YORK JETS (13-4) 7 10 14 3 — 34

The Jaguars' season ended in 26 degree temperatures in New York; with the Jets jumping out to a 17-0 lead and coasting to the win. Jacksonville's only first-half score was a 52-yard pass from Mark Brunell to Jimmy Smith on the final play. The Jaguars couldn't stop New York's Keyshawn Johnson; who scored both rushing and receiving and also intercepted a pass. With the score 31-24 late in the fourth quarter; Brunell; who threw three TDs and three interceptions; had a chance to tie the game late after a Donovin Darius interception of Vinny Testaverde in the end zone. But the Jaguars went 3-and-out and the Jets added a field goal for their final points. Smith caught two TD passes and became the first Jaguar to have 100 receiving yards in a playoff game.

TEAM	QTR	TIME	SCORING PLAY	TEAM STATS	JAX	NYJ
NYJ	1	10:26	Johnson 21 pass from Testaverde (Hall kick)	First Downs	14	29
NYJ	2	10:35	Hall 52 field goal	Total Yards	251	429
NYJ	2	0:33	Johnson 10 run (Hall kick)	Rushing Yards	95	151
Jax.	2	0:00	Smith 52 pass from Brune# (Hollis kick)	Passing Yards	156	278
NYJ	3	9:13	Martin 1 run (Hall kiek)	Att-Comp-Int	31-12-3	36-24-1
Jax.	3	8:08	McCardell 3 pass from Brunell (Hollis kick)	Third Downs	4-12	10-14
NYJ	3	2:16	Martin 1 run (Hall kiek)	Fourth Downs	1-2	0-0
Jax.	4	9:58	Smith 19 pass from Brune# (Hollis kick)	Punts-Avg.	3-37.0	2-34.5
Jax.	4	6:38	Hollis 37 field goal	Fumbles-Lost	1-1	2-2
NYJ	4	0:24	Hall 30 field goal	Penalties-Yards	3-25	5-38
			_	Possession	20:44	39:16

Attendance: 78;817

JAGUARS RUSHING: F. Taylor 20-86; Brunell 2-9

JETS RUSHING: Martin 36-124 (2 TD); Johnson 2-28 (1 TD); Testaverde 1-(-1)

JAGUARS PASSING: Brune# 31-12-156; 3 TD; 3 INT

JETS PASSING: Testaverde 36-24-284; 1 TD; 1 INT
JAGUARS RECEIVING: Smith 5-104 (2 TD); McCardell 4-32 (1 TD); Mitchell 2-13; Banks 1-7
JETS RECEIVING: Johnson 9-121 (1 TD); Martin 6-58; Chrebet 4-45; Byars 2-11; Ward 1-18; Brady

1-17; Meggett 1-14

316



1999 AFC DIVISIONAL PLAYOFF ● JAGUARS 62, DOLPHINS 7 JANUARY 15, 2000, ALLTEL STADIUM

MIAMI DOLPHINS (10-8) 0 7 0 0 — 7 JACKSONVILLE JAGUARS (15-2) 24 17 14 7 — 62

Scoring on their first five possessions; the Jaguars advanced to their second AFC Championship game in four seasons with a record-setting defeat of Miami; in what would be Dan Marino's finat game. The 62 points scored were the second-most in NFL postseason history and the most scored in an AFC playoff game; and the 55-point margin of victory was the second-largest in NFL postseason history. Mark Bruneth returned to action after missing the season finate with a knee injury. Fred Taylor ran 90 yards for a touchdown; the longest in NFL postseason history. The 41 points in the first half also tied the NFL postseason record. Jay Fiedler connected with Jimmy Smith for a 79-yard touchdown to take a 48-7 lead. The Jaguars scored twice more in the game; on a touchdown catch by Alvis Whitted and a five-yard run by Chris Howard. The 62 points scored were the Jaguars' most ever.

TEAM	QTR	TIME	SCORING PLAY	TEAM STATS	MIA	JAX
Jax.	1	10:32	Smith 8 pass from Brune# (Ho#is kick)	First Downs	10	21
Jax.	1	6:19	Hollis 45 field goal	Total Yards	131	520
Jax.	1	3:46	Taylor 90 run (Hollis kick)	Rushing Yards	21	257
Jax.	1	3:21	Brackens 16 fumble return (Hollis kick)	Passing Yards	110	263
Jax.	2	14:48	Taylor 39 pass from Brunell (Hollis kick)	Att-Comp-Int	41-16-2	20-12-1
Jax.	2	12:05	Stewart 25 run (Hollis kick)	Third Downs	2-13	8-16
Jax.	2	1:51	Hollis 28 field goal	Fourth Downs	0-2	0-0
Mia.	2	0:03	Gadsden 20 pass from Marino (Mare kick)	Punts-Avg.	9-39.6	5-39.0
Jax.	3	12:03	Smith 70 pass from Fiedler (Hollis kick)	Fumbles-Lost	6-5	1-1
Jax.	3	6:19	Whitted 38 pass from Fiedler (Hollis kick)	Penalties-Yards	9-88	7-51
Jax.	4	10:37	Howard 5 run (Hollis kick)	Possession	24:37	35:23
Attondo	neo.	75,172				

JAGUARS RUSHING: Taylor 18-135 (1 TD); Stewart 11-62 (1 TD); Howard 15-54 (1 TD); Brunell 1-6; Shelton 1-0 DOLPHINS RUSHING: Denson 6-10; Pritchett 2-10; Johnson 8-9; Hutton 1-(-8); Marino 1-0 JAGUARS PASSING: Brunell 9-5-105; 2 TD; 0 INT; Fiedler 11-7-172; 2 TD; 1 INT; Quinn 0-0-0

DOLPHINS PASSING: Marino 25-11-95; 1 TD; 2 INT; Huard 16-5-46; 0 TD; 0 INT

JAGUARS RECEIVING: Smith 5-136 (2 TD); McCardell 4-52; Taylor 1-39 (1 TD); Whitted 1-38 (1 TD); Shelton 1-12

DOLPHINS RECEIVING: Gadsden 6-62 (1 TD); Konrad 3-30; McDuffie 2-19; Pritchett 2-7; Johnson 2-11; Drayton 1-2

1999 AFC CHAMPIONSHIP GAME ● TITANS 33, JAGUARS 14 JANUARY 23, 2000, ALLTEL STADIUM

TENNESSEE TITANS (16-3) 7 3 16 7 — 33 JACKSONVILLE JAGUARS (15-3) 7 7 0 0 — 14

The Jaguars' season came to a sudden end; as Tennessee defeated Jacksonville for the third time in the season. A record crowd of 75;206 saw the Jaguars get off to a fast start, with Kyle Brady scoring a touchdown on a seven-yard pass from Mark Brunell. The Titans responded with a nine-yard touchdown catch by Yancey Thigpen. Then the Jaguars took a 14-7 lead on a 33-yard TD run by James Stewart. But Reggie Barlow fumbled a punt that was recovered by the Titans and converted into a 34-yard field goal. The second half was all Tennessee; as the Titans scored 23 unanswered points and shut out the Jaguars. The Titans got a one-yard touchdown run by Steve McNair. Then came a safety of Mark Brunell; and on the free kick Derrick Mason returned the ball 89 yards for a touchdown. The Jaguars could not recover, as they had three turnovers in the last 16 minutes of the game. Tennessee scored once in the fourth quarter for the 33-14 final score.

TEAM	QTR	TIME	SCORING PLAY	TEAM STATS	JAX	TEN
Jax.	1	11:20	Brady 7 pass from Brune# (Hollis kick)	First Downs	17	20
₹en.	1	5:30	Thigpen 9 pass from McNair (Hollis kick)	Total Yards	289	360
Jax.	2	4:36	Stewart 33 run (Hollis kick)	Rushing Yards	177	144
₹en.	2	0:20	Del Greco 34 field goal	Passing Yards	112	216
₹en.	3	9:24	McNair 1 run (Del Greco kick)	Att-Comp-Int	23-14-1	38-14-2
₹en.	3	5:13	Brune# sacked by Evans and Fisk for safety	Third Downs	3-10	3-10
₹en.	3	4:56	Mason 80 free kick return (Del Greco kick)	Fourth Downs	0-0	0-2
₹en.	4	6:59	McNair 1 run (Del Greco kick)	Punts-Avg.	5-39.8	3-45.3
				Fumbles-Lost	5-3	5-4
				Penalties-Yards	5-39	9-100
				Possession	31:36	28:24

Attendance: 75,206

JAGUARS RUSHING: F. Taylor 19-110; Stewart 3-35 (1 TD); Brunell 1-(-1)


TITANS RUSHING: McNair 9-91 (2 TD); George 25-86 JAGUARS PASSING: Brune# 38-19-226; 1 TD; 2 INT TITANS PASSING: McNair 23-14-112; 1 TD; 1 INT

JAGUARS RECEIVING: McCardell 6-67; Smith 5-92; Brady 5-44 (1 TD); Taylor 2-16; Jones 1-7 TITANS RECEIVING: Harris 3-33; George 3-19; Byrd 2-19; Thigpen 2-16 (1 TD); Wycheck 2-12; Dyson 1-12; Neal 1-1

jaguars.com



JACKSONVILLE JAGUARS RECORDS





INDIVIDUAL RECORDS / REGULAR SEASON

SERVICE

SEASONS

- Jimmy Smith 10
 - Mark Brunell
 - Tony Brackens
 - Tony Boselli, Mike Hollis, Donovin Darius, Fred Taylor
- Bryan Barker, Aaron Beasley, Brant Boyer, Todd Fordham, Rich Griffith, Kevin Hardy, Keenan McCardell, Joel Smeenge, Kyle Brady

MOST GAMES PLAYED

- 155 Jimmy Smith
- 120 Mark Brunell
- 108 Mike Hollis
- 107 Tony Brackens
- 103 **Donovin Darius**
- 96 Bryan Barker
- 95 Keenan McCardell
- 91 Tony Boselli Rich Griffith 87
- Kyle Brady
- Kevin Hardy, Fred Taylor

MOST CONSECUTIVE GAMES PLAYED

- Bryan Barker (1995-2000)
- 88 Jimmy Smith (1995-2000)
- Mike Hollis (1995-2000) 82
- Brad Meester (2000-04)
- 75 Rob Meier (2000-04)
- Ben Coleman (1995-99)
- 67 Kyle Brady (1999-2003)
- Pete Mitchell (1995-98), Marcus Stroud (2001-04), Joe Zelenka (2001-04)

MOST STARTS

- 134 Jimmy Smith
- 117 Mark Brunell
- 103 **Donovin Darius** 92 Keenan McCardell
 - 90 Tony Boselli
 - 83 Kevin Hardy
 - Kyle Brady 82
 - 82 Fred Taylor
 - 80 **Brad Meester**
 - Tony Brackens

MOST CONSECUTIVE STARTS

- Brad Meester (9/3/00 through 1/2/05)
- Kevin Hardy (12/21/97 through 11/18/01)
- 52 Kyle Brady (9/17/00 through 10/12/03)
- 48 Chris Naeole (9/8/02 through 1/2/05
- Marcus Stroud (9/8/02 through 1/2/05)
- 48 Ben Coleman (9/1/96 through 12/28/98) 46 Fred Taylor (9/8/02 through 12/19/04)
- 45 Leon Searcy (9/1/96 through 12/6/98)
- 43 Keenan McCardell (10/17/99 through 1/6/02)
- 39 Chris Hudson (9/1/96 through 10/25/98)
- Jimmy Smith (11/12/00 through 12/29/02)

SCORING

MOST POINTS

- 764 Mike Hollis (1995-2001), 175 FG, 239 PAT
- Jimmy Smith (1995-2004), 63 TD, 2 2-PT
- 334 Fred Taylor (1998-2004), 55 TD, 2 2-PT James Stewart (1995-99), 38 TD

- 190 Keenan McCardell (1996-2001), 30 TD, 5 2-PT
- 120 Stacey Mack (1999-2002), 20 TD
- 93 Josh Scobee (2004), 24 FG, 21 PAT
- 90 Mark Brunell (1995-2003), 14 TD, 3 2-PT 90 Seth Marler (2003), 20 FG, 30 PAT
- Kyle Brady (1999-2004), 12 TD, 2 2-PT
- 72 Natrone Means (1996-97), 12 TD

Season

- 134 Mike Hollis (1997), 31 FG, 41 PAT Mike Hollis (1999), 31 FG, 37 PAT
- 130
- 117 Mike Hollis (1996), 30 FG, 27 PAT
- 108 Mike Hollis (1998), 21 FG, 45 PAT 105
- Mike Hollis (2000), 24 FG, 33 PAT 102 Fred Taylor (1998), 17 TD
- 93 Josh Scobee (2004), 24 FG, 21 PAT
- 90 Seth Marler (2003), 20 FG, 30 PAT
- 87 Mike Hollis (1995), 20 FG, 27 PAT
- 84 Fred Taylor (2000), 14 TD

Game

- 30 James Stewart (10/12/97 vs. Phil.), 5 TD
- 24 Fred Taylor (11/19/00 at Pitt.), 4 TD
- 18 Jimmy Smith (12/3/95 at Den.), 3 TD
- 18 Fred Taylor (11/15/98 vs. T.B.), 3 TD 18 Jimmy Smith (9/10/00 at Balt.), 3 TD
- 18 Mike Hollis (9/10/00 at Balt.), 5 FG, 3 PAT
- 18 Fred Taylor (12/3/00 vs. Clev.), 3 TD
- 18 Stacey Mack (9/29/02 vs. NYJ), 3 TD

MOST POINTS, ROOKIE Season

- 102 Fred Taylor (1998), 17 TD Josh Scobee (2004), 24 FG, 21 PAT 93
- 90 Seth Marler (2003), 20 FG, 30 PAT
- 28 Hayden Epstein (2002), 13 PAT, 5 FG
- 18 LaBrandon Toefield (2003), 3 TD
- 18 James Stewart (1995), 3 TD
- 18 Elvis Joseph (2001), 3 TD
- 18 Greg Jones (2004), 3 TD

MOST CONSECUTIVE GAMES SCORING

- 67 Mike Hollis (12/24/95 through 9/10/00)
- 25 Mike Hollis (10/16/00 through 12/30/01) Seth Marler (9/7/03 through 12/28/03)
- Mike Hollis (9/3/95 through 12/10/95)
- Josh Scobee (9/12/04 through 12/19/04

MOST CONSECUTIVE GAMES SCORING A TOUCHDOWN

- Fred Taylor (11/12/00 through 12/23/00)
- Fred Taylor (10/25/98 through 11/22/98) 4 Natrone Means (11/9/97 through 11/30/97)
- James Stewart (11/21/99 through 12/13/99)
- Fred Taylor (12/13/99 through 1/2/00)

MOST TOUCHDOWNS

Career

- 63 Jimmy Smith (1995-2004), 61 receiv-
- ing, 1 kickoff return, 1 blocked punt
- Fred Taylor (1998-2004), 48 rushing, 7 receiving
- James Stewart (1995-99), 33 rushing,
- 30 Keenan McCardell (1996-2001), 30 receiving
- 20 Stacey Mack (1999-2002), 19 rushing, 1 receiving
- 14 Mark Brunell (1995-2003), 14 rushing Season
 - 17 Fred Taylor (1998), 14 rushing, 3 receiving Fred Taylor (2000), 12 rushing, 2 receiving

- 13 James Stewart (1999), 13 rushing
- 10 James Stewart (1996), 8 rushing, 2 receiving
- 10 Stacey Mack (2001), 9 rushing, 1 receiving
- James Stewart (1997), 8 rushing, 1 receiving
- Natrone Means (1997), 9 rushing 9 9 Stacey Mack (2002), 9 rushing

Game

- James Stewart (10/12/97 vs. Phil.), 5 rushing Fred Taylor (11/19/00 at Pitt.), 3 rushing, 1 receiving
- 3 Jimmy Smith (12/3/95 at Den.), 1 receiving, 1 kickoff return, 1 blocked punt
- Fred Taylor (11/15/98 vs. T.B.), 3 rushing 3
- 3 Jimmy Smith (9/10/00 at Balt.), 3 receiving
- Fred Taylor (12/3/00 vs. Clev.), 3 rushing
- Stacey Mack (9/29/02 vs. NYJ), 3 rushing

MOST TOUCHDOWNS, ROOKIE Season

- 17 Fred Taylor (1998), 14 rushing, 3 receiving
- James Stewart (1995), 2 rushing, 1 receiving 3 Elvis Joseph (2001), 2 receiving, 1 kickoff return
- 3 LaBrandon Toefield (2003), 2 rushing, 1 receiving
- 3 Greg Jones (2004), 3 rushing

MOST FIELD GOALS

Career

- 175 Mike Hollis (1995-2001), 217 attempts
- 24 Josh Scobee (2004), 31 attempts
- 20 Seth Marler (2003), 33 attempts
- 8 Tim Seder (2002), 12 attempts
- Danny Boyd (2002), 5 attempts
- 5 Hayden Epstein (2002), 9 attempts

Season

- 31 Mike Hollis (1997), 36 attempts
- 31 Mike Hollis (1999), 38 attempts
- 30 Mike Hollis (1996), 36 attempts
- 24 Mike Hollis (2000), 26 attempts
- 24 Josh Scobee (2004), 31 attempts
- 21 Mike Hollis (1998), 26 attempts

Game

- Mike Hollis (12/1/96 vs. Cin.), 5 attempts
- Mike Hollis (11/30/97 vs. Balt.), 5 attempts
- Mike Hollis (9/10/00 at Balt.), 5 attempts
- Mike Hollis (6 games)
- Josh Scobee (10/24/04 at Ind.), 4 attempts

MOST CONSECUTIVE GAMES SCORING A FIELD GOAL

- 10 Mike Hollis (9/12/99 through 11/21/99)
- 8 Mike Hollis (12/24/95 through 10/13/96)
- Seth Marler (9/7/03 through 11/2/03)
- Josh Scobee (10/24/04 through 12/12/04)

MOST CONSECUTIVE FIELD GOALS

- 20 Mike Hollis (11/1/98 through 9/19/99)
- 16 Mike Hollis (10/12/97 through 11/30/97)
- Mike Hollis (9/3/00 through 10/29/00)
- 12 Mike Hollis (9/26/99 through 11/7/99)

HIGHEST FIELD GOAL PERCENTAGE Career (minimum 25 attempts)

80.65 Mike Hollis (1995-2001), 175 of 217 77.40 Josh Scobee (2004), 24 of 31

Season (minimum 16 attempts)

- 92.3 Mike Hollis (2000), 24 of 26
- 86.1 Mike Hollis (1997), 31 of 36
- 83.3 Mike Hollis (1996), 30 of 36
- 81.6 Mike Hollis (1999), 31 of 38
- 80.8 Mike Hollis (1998), 21 of 26 77.4 Josh Scobee (2004), 24 of 31

LONGEST FIELD GOALS

- 53 Mike Hollis (10/8/95 vs. Pittsburgh)
- 53 Mike Hollis (9/29/96 vs. Carolina)
- 53 Seth Marler (10/5/03 vs. San Diego)
- Josh Scobee (10/24/04 at Indianapolis)

MOST EXTRA POINTS

Career

- 239 Mike Hollis (1995-2001), 242 attempts
- 30 Seth Marler (2003), 30 attempts
- 21 Josh Scobee (2004), 21 attempts
- 13 Hayden Epstein (2002), 13 attempts Season
 - 45 Mike Hollis (1998), 45 attempts
 - 41 Mike Hollis (1997), 41 attempts
 - 37 Mike Hollis (1999), 37 attempts
 - Mike Hollis (2000), 33 attempts 33
 - 21 Josh Scobee (2004), 21 attempts

Game

- Mike Hollis (11/1/98 at Balt.), 6 attempts 6
- Mike Hollis (12/3/00 vs. Clev.), 6 attempts
- Mike Hollis (10/12/97 vs. Phil.), 5 attempts
- Mike Hollis (10/31/99 at Cin.), 5 attempts
- Mike Hollis (11/21/99 vs. N.O.), 5 attempts
- 5 Mike Hollis (12/10/00 vs. Ariz.), 5 attempts

MOST CONSECUTIVE EXTRA POINTS

- 220 Mike Hollis (10/22/95 through 12/9/01)
- 30 Seth Marler (9/7/03 through 12/28/03)
- Josh Scobee (9/12/04 through 1/2/05)

HIGHEST EXTRA-POINT PERCENTAGE Career

- 100.0 Seth Marler (2003), 30 of 30
- 100.0 Josh Scobee (2004), 21 of 21
- 98.8 Mike Hollis (1995-2001), 239 of 242

MOST TWO-POINT CONVERSIONS Career

- 5 Keenan McCardell (1996-2001), 5 pass 3 Willie Jackson (1995-97), 3 pass
- 3 Mark Brunell (1995-2003), 3 run

Game

- Willie Jackson (12/24/95 vs. Clev.), 1 pass 1
- Mark Brunell (9/22/96 at N.E.), 1 run 1
- Keenan McCardell (10/13/96 vs. NYJ), 1 pass
- Keenan McCardell (11/10/96 vs. Balt.), 1 pass 1
- 1 Mark Brunell (11/24/96 at Balt.), 1 run
- Willie Jackson (12/1/96 vs. Cin.), 1 pass 1 Willie Jackson (10/19/97 at Dall.), 1 pass
- Keenan McCardell (11/22/98 at Pitt), 1 pass 1
- Mark Brunell (9/12/99 vs. S.F.), 1 run 1
- Kyle Brady (10/17/99 at NYJ), 1 pass
- Keenan McCardell (11/28/99 at Balt.), 1 pass 1 Jimmy Smith (11/28/99 at Balt.), 1 pass
- 1 Kyle Brady (12/23/00 at NYG), 1 pass
- 1 Keenan McCardell (12/3/01 vs. G.B.), 1 pass
 - Jimmy Smith (9/8/02 vs. Ind.), 1 pass
- 1 Fred Taylor (10/6/02 vs. Phil.), 1 pass
- 1 Fred Taylor (12/15/02 at Cin.), 1 run
- Reggie Williams (10/17/04 vs. K.C.), 1 pass Reggie Williams (9/26/04 at Tenn.), 1 pass
- 1
- Ernest Wilford (10/24/04 at Ind.), 1 pass Brian Jones (10/3/04 vs. Ind.), 1 pass

PASSING

MOST YARDS PASSING

Career

25,698 Mark Brunell (1995-2003), 2,184 of 3,612 5,760 Byron Leftwich (2003-2004), 506 of 859 Steve Beuerlein (1995), 71 of 142



748	Jonathan Quinn (1998-2001), 66 of 12	25
691	David Garrard (2002-2004) 70 of 130	

Jamie Martin (1998, 2000), 49 of 78 662

656 Jay Fiedler (1999), 61 of 94

368 Rob Johnson (1995-97), 25 of 35

Season

4,367* Mark Brunell (1996), 353 of 557 * NFL Leader

3,640 Mark Brunell (2000), 311 of 512 Mark Brunell (2001), 289 of 473 3,309

3,281 Mark Brunell (1997), 264 of 435

3,060 Mark Brunell (1999), 259 of 441 2,941 Byron Leftwich (2004) 267 of 441

2,819 Byron Leftwich (2003), 239 of 418

Game

432 Mark Brunell (9/22/96 at N.E.), 23 of 39 421 Mark Brunell (10/20/96 at St. L.), 37 of 52

Mark Brunell (9/10/00 at Balt.), 28 of 50 386

376 Mark Brunell (9/20/98 vs. Balt.), 25 of 34

357 Byron Leftwich (10/10/04 at S.D.) 36 of 54 356 Mark Brunell (12/1/96 vs. Cin.), 21 of 34

354 Mark Brunell (11/10/96 vs. Balt.), 24 of 37

MOST YARDS PASSING, ROOKIE Season

2,819 Byron Leftwich (2003), 239 of 418

Jonathan Quinn (1998), 34 of 64 387 231 David Garrard (2002), 23 of 46

Game

336 Byron Leftwich (10/5/03 vs. S.D.), 19 of 28 192 Jonathan Quinn (12/20/98 at Minn.), 10 of 19

135 David Garrard (12/29/02 at Ind.), 13 of 26

MOST PASS ATTEMPTS

Career

3,612 Mark Brunell (1995-2003), 2,184 comp.

859 Byron Leftwich (2003-2004), 506 comp. 142 Steve Beuerlein (1995), 71 comp.

130 David Garrard (2002-2004), 70 comp.

125 Jonathan Quinn (1998-2001), 66 comp. 94 Jay Fiedler (1999), 61 comp.

Season

557 Mark Brunell (1996), 353 completions

512 Mark Brunell (2000), 311 completions 473

Mark Brunell (2001), 289 completions 441 Mark Brunell (1999), 259 completions

441 Byron Leftwich (2004), 267 completions

Game

54 Byron Leftwich (10/10/04 at S.D.), 36 comp.

52 Mark Brunell (10/20/96 at St. L.), 37 comp. 50 Mark Brunell (9/10/00 at Balt.), 28 comp.

Mark Brunell (10/15/95 vs. Chi.), 30 comp. 48

Mark Brunell (11/17/96 at Pitt.), 28 comp.

MOST PASS ATTEMPTS, ROOKIE Season

418 Byron Leftwich (2003), 239 comp. 64 Jonathan Quinn (1998), 34 comp.

46 David Garrard (2002), 23 comp.

Game

42 Byron Leftwich (10/12/03 vs. Miami), 24 comp. 40 Byron Leftwich (12/14/03 at N.E.), 21 comp.

36 Byron Leftwich (9/28/03 at Hou.), 17 comp.

34 Byron Leftwich (11/2/03 at Balt.), 22 comp.

34 Byron Leftwich (11/30/03 vs. T.B.),20 comp.

Byron Leftwich (11/23/03 at N.Y. J.), 24 comp. 33 32 Byron Leftwich (12/28/03 at Atl.), 19 comp.

Byron Leftwich (11/16/03 at Tenn.), 15 comp.

MOST PASS COMPLETIONS

Career

2.184 Mark Brunell (1995-2003), 3.612 att.

506 Byron Leftwich (2003-2004), 859 att.

Steve Beuerlein (1995), 142 att. 71

70 David Garrard (2002-2004), 130 att.

66 Jonathan Quinn (1998-2001), 125 att.

61 Jay Fiedler (1999), 94 att.

49 Jamie Martin (1998, 2000), 78 att.

Season 353 Mark Brunell (1996), 557 attempts

311 Mark Brunell (2000), 512 attempts

289 Mark Brunell (2001), 473 attempts 267 Byron Leftwich (2004), 441 attempts

264 Mark Brunell (1997), 435 attempts

Game

37 Mark Brunell (10/20/96 at St. L.), 52 att.

36 Byron Leftwich (10/10/04 at S.D.), 54 att.

30 Mark Brunell (10/15/95 vs. Chi.), 48 att. Mark Brunell (10/6/96 at N.O.), 35 att. 28

Mark Brunell (11/17/96 at Pitt.), 47 att. 28

Mark Brunell (11/24/96 at Balt.), 46 att. 28 28 Mark Brunell (10/25/98 at Den.), 46 att.

28 Jay Fiedler (1/2/00 vs. Cin.), 39 att. 28 Mark Brunell (9/10/00 at Balt.), 50 att.

MOST CONSECUTIVE PASS COMPLETIONS

Byron Leftwich (10/17/04 vs. K.C. 15 through 10/24/04 at Indianapolis)

13 Mark Brunell (10/6/96 at New Orleans)

13 Mark Brunell (9/7/03 at Carolina) Mark Brunell (12/15/96 vs. Seattle through 12/22/96 vs. Atlanta)

Mark Brunell (10/22/00 vs. Washington through 10/29/00 at Dallas)

Jay Fiedler (1/2/00 vs. Cincinnati)

MOST PASS COMPLETIONS, ROOKIE Season

239 Byron Leftwich (2003), 418 attempts

34 Jonathan Quinn (1998), 64 attempts 23 David Garrard (2002), 46 attempts

Game

24 Byron Leftwich (10/12/03 vs. Mia.), 42 att.

22 Byron Leftwich (11/2/03 at Balt.), 34 att. 21 Byron Leftwich (12/14/03 at N.E.), 40 att.

Byron Leftwich (11/30/03 vs. T.B.), 34 att.

Byron Leftwich (10/5/03 vs. S.D.) 28 att. 19

19 Byron Leftwich (12/28/03 at Atl.), 32 att. Byron Leftwich (12/7/03 vs. Hou.), 29 att.

MOST TOUCHDOWN PASSES

Career 144 Mark Brunell (1995-2003)

29 Byron Leftwich (2003-2004)

David Garrard (2002-2004)

4 Steve Beuerlein (1995)

Jamie Martin (1998-2000)

3 Jonathan Quinn (1998-2001)

Season

20 Mark Brunell (1998)

20 Mark Brunell (2000)

19 Mark Brunell (1996)

19 Mark Brunell (2001) 18 Mark Brunell (1997)

15 Byron Leftwich (2004)

Game

Mark Brunell (11/29/98 at Cincinnati)

3 Mark Brunell (11 times, last time, 12/15/02 at Cin.)



MOST CONSECUTIVE GAMES WITH A TOUCHDOWN PASS

- 14 Mark Brunell (10/7/01 through 9/15/02)
- Mark Brunell (10/22/00 through 12/23/00)
- Mark Brunell (9/17/95 through 11/12/95)
- Mark Brunell (10/19/97 through 12/7/97)
- Byron Leftwich (9/12/04 through 10/24/04)

MOST TOUCHDOWN PASSES, ROOKIE Season

- 14 Byron Leftwich (2003)
- 2 Jonathan Quinn (1998)
- 1 David Garrard (2002)

Game

- Byron Leftwich (10/5/03 vs. S.D.)
- 2 Byron Leftwich (11/30/03 vs. T.B.)
- Byron Leftwich (10 times, last 12/28/03 at Atlanta)
- Jonathan Quinn (12/20/98 at Minn.), (12/28/98 vs. Pitt.)
- David Garrard (12/22/02 vs. Tenn.)

MOST PASSES HAD INTERCEPTED

Career

- 86 Mark Brunell (1995-2003), 3,612 attempts
- Byron Leftwich (2003-2004), 859 attempts 26 Steve Beuerlein (1995), 142 attempts
 - Jonathan Quinn (1998-2001), 125 attempts
 - Rob Johnson (1995-97), 35 attempts
 - David Garrard (2002-2004), 130 attempts

Season

- 20 Mark Brunell (1996), 557 attempts
- 16 Byron Leftwich (2003), 418 attempts
- Mark Brunell (2000), 512 attempts
- 13 Mark Brunell (2001), 473 attempts
- 10 Byron Leftwich (2004) 441 attempts
- 9 Mark Brunell (1998), 354 attempts 9 Mark Brunell (1999), 441 attempts

Game

- Mark Brunell (10/20/96 at St. L.), 52 att.
- Steve Beuerlein (12/17/95 at Det.), 21 att.
- Mark Brunell (11/22/98 at Pitt.), 42 att., (9/26/99 vs. Tenn.), 42 att., (1/6/02 at Chi.), 36 att., (10/20/02 at Balt.), 46 att.
- 3 Byron Leftwich (9/28/03 at Hou.), 36 att., (10/12/03 vs. Mia.) 42 att.

MOST PASSES HAD INTERCEPTED, ROOKIE Season

- 16 Byron Leftwich (2003), 418 attempts
- 3 Jonathan Quinn (1998), 64 attempts
- David Garrard (2002), 46 attempts
- 1 Rob Johnson (1995), 7 attempts

Game

- Byron Leftwich (9/28/03 at Hou.), 36 att., (10/12/03 vs. Mia.) 42 att.
- 2 Jonathan Quinn (12/20/98 at Minn.), 27 att. David Garrard (10/13/02 at Tenn.). 7 att.
- Rob Johnson (12/17/95 at Det.), 7 att.
- Jonathan Quinn (12/13/98 vs. Tenn.), 18 att.

MOST CONSECUTIVE GAMES WITH NO

PASSES INTERCEPTED

- Mark Brunell (12/1/96 through 9/22/97)
- 5 Mark Brunell (10/11/99 through 11/14/99)

MOST CONSECUTIVE PASSES WITHOUT AN INTERCEPTION

- Mark Brunell (11/24/96 through 9/28/97)
- 148 Mark Brunell (10/3/99 through 11/21/99)
- Mark Brunell (9/24/95 through 10/15/95)

LOWEST INTERCEPTION RATE Career (minimum 125 attempts)

- 2.31 David Garrard (2002-2004), 3 of 130 att.
- 2 44 Mark Brunell (1995-2003), 86 of 3,530 att.
- Byron Leftwich (2003-2004), 26 of 859 att. 3.03
- 3.20 Jonathan Quinn (1998-2001), 4 of 125 att.
- 4.93 Steve Beuerlein (1995), 7 of 142 att.

Season (minimum 140 attempts)

- Mark Brunell (1997), 7 of 435 attempts 1.61
- 1.68 Mark Brunell (2002), 7 of 416 attempts 2.02 Mark Brunell (1995), 7 of 346 attempts
- 2.04 Mark Brunell (1999), 9 of 441 attempts
- 2.27 Byron Leftwich (2004), 10 of 441 attempts

HIGHEST COMPLETION PERCENTAGE Career (minimum 140 completions)

- 60.5 Mark Brunell (1995-2003), 2,184 of 3,612 att.
- 58.9 Byron Leftwich (2003-2004), 506 of 859 att.
- 52.8 Jonathan Quinn (1998-2001), 66 of 125 att.
- 50.0 Steve Beuerlein (1995), 71 of 142 att. Season (minimum 70 completions)
- 63.4 Mark Brunell (1996), 353 of 557 att.
- 61.1 Mark Brunell (2001), 289 of 473 att.
- 60.7 Mark Brunell (1997), 264 of 435 att. 60.7 Mark Brunell (2000), 311 of 512 att.
- 60.5 Byron Leftwich (2004), 267 of 441 att.
- 58.9 Mark Brunell (2002), 245 of 416 att.

Game (minimum 15 completions)

- 85.2 Mark Brunell (9/7/03 at Car.), 23 of 27 att.
- 83.3 Rob Johnson (8/31/97 at Balt.), 20 of 24 att.
- 83.3 Mark Brunell (10/29/00 at Dall.), 20 of 24 att. 0.08
- Mark Brunell (10/6/96 at N.O.), 28 of 35 att. 76.7 Byron Leftwich (10/24/04 at Ind.) 23 of 30 att.
- 75.0 Mark Brunell (12/14/97 at Buff.), 24 of 32 att.
- 73.7 Mark Brunell (10/12/97 vs. Phil.), 14 of 19 att.

#AFC leader

HIGHEST PASSER RATING Career (minimum 250 attempts)

85.5 Mark Brunell (1995-2003)

77.8 Byron Leftwich (2003-2004)

Season (among qualifiers)

- #91.2 Mark Brunell (1997)
- 89.9 Mark Brunell (1998)
- 86.4 Byron Leftwich (2004) 85.7 Mark Brunell (2002)
- 84.1 Mark Brunell (2001)

HIGHEST AVERAGE GAIN

Career (minimum 250 attempts)

7.11 Mark Brunell (1995-2003) 3,612 attempts, 25,698 yards

671

Byron Leftwich (2003-2004), 859 attempts, 5,760 yards

Season (minimum 150 attempts)

*NFL leader *7.84 Mark Brunell (1996).

557 attempts, 4,367 yards

7.54 Mark Brunell (1997). 435 attempts, 3,281 yards

7 35 Mark Brunell (1998),

354 attempts, 2,601 yards

7.11 Mark Brunell (2000),

512 attempts, 3,640 yards

7.00 Mark Brunell (2001), 473 attempts, 3,309 yards

Game (minimum 20 attempts)

12.25 Rob Johnson (8/31/97 at Baltimore), 24 attempts, 294 yards

12.00 Byron Leftwich (10/5/03 vs. San Diego). 28 attempts, 336 yards

11.85 Mark Brunell (11/1/98 at Baltimore),





20 attempts, 237 yards

- 11.70 Mark Brunell (11/21/99 vs. New Orleans), 30 attempts, 351 yards
- 11.08 Mark Brunell (9/22/96 at New England), 39 attempts, 432 yards

MOST 400-YARD PASSING GAMES Career

2 Mark Brunell (1995-2003)

Season

2 Mark Brunell (1996)

MOST 300-YARD PASSING GAMES Career

- 22 Mark Brunell (1995-2003)
- 4 Byron Leftwich (2003-2004)

Season

- 6 Mark Brunell (1996)
- 3 Mark Brunell (1997)
- 3 Mark Brunell (1999)
- 3 Mark Brunell (2000)
- 3 Byron Leftwich (2004)
- 1 Byron Leftwich (2003)

MOST CONSECUTIVE 300-YARD PASSING **GAMES**

- 3 Mark Brunell (11/21/99 through 12/2/99)
- Mark Brunell (11/24/96 through 12/1/96)
- Mark Brunell (9/3/00 through 9/10/00)
- Byron Leftwich (10/3/04 through 10/10/04)

LONGEST PASS COMPLETIONS

- 84t Byron Leftwich to Troy Edwards (9/28/03 at Houston)
- 79t Mark Brunell to Patrick Johnson (9/15/02 at Kansas City)
- 78t Mark Brunell to Fred Taylor (11/1/98 at Baltimore)
- Mark Brunell to Jimmy Smith
- (11/9/97 vs. Kansas City) 72t Mark Brunell to Jimmy Smith
- (9/20/98 vs. Baltimore) Mark Brunell to Fred Taylor
- (9/29/02 vs. New York Jets)
- 71t Steve Beuerlein to Randy Jordan (9/10/95 at Cincinnati)

LONGEST TOUCHDOWN PASS COMPLETIONS

- 84 Byron Leftwich to Troy Edwards (9/28/03 at Houston)
- Mark Brunell to Patrick Johnson (9/15/02 at Kansas City)
- Mark Brunell to Fred Taylor (11/1/98 at Baltimore)
- Mark Brunell to Jimmy Smith (9/20/98 vs. Baltimore)
- Steve Beuerlein to Randy Jordan (9/10/95 at Cincinnati)

RUSHING

MOST RUSHING YARDS

Career

- 7,580 Fred Taylor (1998-2004), 1,637 att. 2,951 James Stewart (1995-99), 765 att.
- 2,204 Mark Brunell (1995-2002), 421 att.
- 1,498 Stacey Mack (1999-2002), 372 att. 1,330 Natrone Means (1996-97), 396 att.

1,572 Fred Taylor (2003), 345 attempts 1,399 Fred Taylor (2000), 292 attempts

- 1,314 Fred Taylor (2002), 287 attempts
- 1,223 Fred Taylor (1998), 264 attempts
- 1,224 Fred Taylor (2004), 260 attempts
- 931 James Stewart (1999), 249 attempts

Game

- 234 Fred Taylor (11/19/00 at Pitt.), 30 att.
- 194 Fred Taylor (12/21/03 vs. N.O.), 34 att. 183
- Fred Taylor (12/6/98 vs. Det.), 32 att. Fred Taylor (12/3/00 vs. Clev.), 30 att.
- 165
- Fred Taylor (12/19/04 at G.B.), 22 att. 163 Fred Taylor (12/7/03 vs. Hou.), 24 att.

MOST RUSHING YARDS, ROOKIE Season

- 1,223 Fred Taylor (1998), 264 attempts
- 525 James Stewart (1995), 137 attempts
- Elvis Joseph (2001), 68 attempts 294
- 212 LaBrandon Toefield, (2003), 53 attempts

Game

- 183 Fred Taylor (12/6/98 vs. Det.), 32 att.
- 128 Fred Taylor (9/20/98 vs. Balt.), 23 att.
- 128 Fred Taylor (11/15/98 vs. T.B.), 20 att.

MOST RUSHING ATTEMPTS

Career

- 1,637 Fred Taylor (1998-2004), 7,580 yards
- 765 James Stewart (1995-99), 2,951 yards
- 421 Mark Brunell (1995-2003), 2,204 yards
- 396 Natrone Means (1996-97), 1,330 yards
- 372 Stacey Mack (1999-2002), 1,498 yards Season
- 345 Fred Taylor (2003), 1,572 yards
- 292 Fred Taylor (2000), 1,399 yards
- 287 Fred Taylor (2002), 1,314 yards
- 264 Fred Taylor (1998), 1,223 yards
- 260 Fred Taylor (2004), 1,224 yards Game

- 34 Fred Taylor (12/21/03 vs. N.O.), 194 yards Fred Taylor (12/6/98 vs. Det.), 183 yards
- 32
- Fred Taylor (12/17/00 at Cin.), 110 yards 32
- Fred Taylor (11/23/03 at NYJ), 142 yards
- 31 Fred Taylor (10/29/00 at Dall.), 107 yards
- 30 James Stewart (12/2/99 vs. Pitt.), 145 yards
- 30 Fred Taylor (11/19/00 at Pitt.), 234 yards
- 30 Fred Taylor (12/3/00 vs. Clev.), 181 yards

MOST RUSHING ATTEMPTS, ROOKIE Season

- 264 Fred Taylor (1998), 1,223 yards
- 137 James Stewart (1995), 525 yards
- Elvis Joseph (2001), 294 yards
- 62 Greg Jones (2004), 162 yards
- 53 LaBrandon Toefield, (2003), 212 yards

Game

- Fred Taylor (12/6/98 vs. Det.), 183 yards 32
- 27 Fred Taylor (11/7/98 vs. Cin.), 118 yards
- Fred Taylor (9/27/98 at Tenn.), 116 yards

MOST RUSHING TOUCHDOWNS Career

- 48 Fred Taylor (1998-2004)
- 33 James Stewart (1995-99)
- 19 Stacey Mack (1999-2002)
- 14 Mark Brunell (1995-2003)
- 11 Natrone Means (1996-97)

Season

9

- 14 Fred Taylor (1998)
- 13 James Stewart (1999)
- Fred Taylor (2000) 12
- Natrone Means (1997) 9 Stacey Mack (2001, 2002)

Game

- James Stewart (10/12/97 vs. Philadelphia)
- 3 Fred Taylor (11/15/98 vs. Tampa Bay)
- 3 Fred Taylor (11/19/00 at Pittsburgh)
- Fred Taylor (12/3/00 vs. Cleveland)
- Stacey Mack (9/29/02 vs. N.Y. Jets)

MOST RUSHING TOUCHDOWNS, ROOKIE Season

- 14 Fred Taylor (1998)
- 3 Greg Jones (2004)
- James Stewart (1995)
- 2 David Garrard (2002)
- 2 LaBrandon Toefield (2003)

Game

- 3 Fred Taylor (11/15/98 vs. Tampa Bay)
- 2 Fred Taylor (10/12/98 vs. Miami), (12/6/98 vs. Detroit), (11/9/03 vs. Ind.)
- David Garrard (10/13/02 at Tennessee)

MOST CONSECUTIVE GAMES WITH A RUSHING TOUCHDOWN

- 4 Natrone Means (11/9/97 through 11/30/97)
- Fred Taylor (11/1/98 through 11/22/98)
- James Stewart (11/21/99 through 12/13/99)
- Fred Taylor (12/13/99 through 1/2/00)
- Fred Taylor (12/3/00 through 12/23/00)

HIGHEST RUSHING AVERAGE Career (minimum 100 attempts)

- Mark Brunell (1995-2003),
 - 429 attempts, 2,223 yards
- Fred Taylor (1998-2004),
- 1,637 attempts, 7,580 yards
- 40 Stacey Mack (1999-2002), 372 attempts, 1,498 yards
- 3.9 James Stewart (1995-99),
- 765 attempts, 2,951 yards 3.7 LaBrandon Toefield (2003-2004)
- 104 attempts, 381 yards 3.4 Natrone Means (1996-97), 396 attempts, 1,330 yards

Season (minimum 50 attempts)

- 7.2 Mark Brunell (1995), 67 att., 480 yards
- 5.0 Mark Brunell (1996), 80 att., 396 yards
- Fred Taylor (2000), 292 att., 1,399 yards
- Fred Taylor (2004), 260 att., 1,224 yards 4.7 4.6
- Fred Taylor (1998), 264 att., 1,223 yards
- Fred Taylor (1999), 159 att., 732 yards Fred Taylor (2002), 287 att., 1,314 yards
- 4.6
- 4.6 Fred Taylor (2003), 345 att., 1,572 yards

Game (minimum 10 attempts)

- 8.5 Fred Taylor (10/31/99 at Cincinnati), 15 for 128 yards 7.8 Fred Taylor (11/19/00 at Pittsburgh),
- 30 for 234 yards
- 7.8 Stacey Mack (12/30/01 vs. Kansas City), 16 for 125 vards
- Fred Taylor (12/19/04 at Green Bay), 22 for 165 yards
- 7.4 Fred Taylor (10/12/98 vs. Miami), 12 for 89 yards
- 6.8 James Stewart (10/12/97 vs. Phildelphia), 15 for 102 yards
- 6.8 Fred Taylor (9/29/02 vs. N.Y. Jets), 21 for 142 yards

MOST 200-YARD RUSHING GAMES Career

1 Fred Taylor (1998-2004)

1 Fred Taylor (2000)

MOST 100-YARD RUSHING GAMES Career

- 35 Fred Taylor (1998-2004)
- 6 James Stewart (1995-99)
- 3 Stacey Mack (1999-2002)
- 1 Natrone Means (1996-97)

Season

- 9 Fred Taylor (2000)
- Fred Taylor (2003)
- Fred Taylor (1998)
- 5 Fred Taylor (2004)
- 5 Fred Taylor (2002)
- 3 Fred Taylor (1999)
- Stacey Mack (2001)

MOST CONSECUTIVE 100-YARD RUSHING GAMES

- Fred Taylor (10/16/00 through 12/17/00)
- 3 Fred Taylor (11/14/04 through 11/28/04)
- Stacey Mack (12/16/01 through 12/30/01)
- Fred Taylor (11/23/03 through 12/7/03)
- James Stewart (9/6/98 through 9/13/98)
- Fred Taylor (9/20/98 through 9/27/98), (11/8/99 through 11/15/98), (10/31/99 through 11/7/99), (9/15/02 through 9/29/02)

LONGEST RUNS FROM SCRIMMAGE

- 77t Fred Taylor (10/12/98 vs. Miami)
- Fred Taylor (10/16/00 at Tennessee) 71
- Fred Taylor (11/15/98 vs. Tampa Bay)
- 63t Fred Taylor (9/15/02 at Kansas City)
- 62 Fred Taylor (12/07/03 vs. Houston) 54 Stacey Mack (12/30/01 vs. Kansas City)
- 52t Fred Taylor (9/20/98 vs. Baltimore)
- 52 Fred Taylor (10/31/99 at Cincinnati)

LONGEST TOUCHDOWN RUNS FROM SCRIMMAGE

- Fred Taylor (10/12/98 vs. Miami)
- 70 Fred Taylor (11/15/98 vs. Tampa Bay)
- 63 Fred Taylor (9/15/02 at Kansas City)
- 52 Fred Taylor (9/20/98 vs. Baltimore) 44 James Stewart (9/19/99 at Carolina)
- Fred Taylor (12/23/00 at N.Y. Giants)

RECEIVING

MOST RECEPTIONS

Career

- 792 Jimmy Smith (1995-2004),
- 11,264 yards, 61 TD Keenan McCardell (1996-2001), 499
- 6,393 yards, 30 TD
- 225 Fred Taylor (1998-2004), 1,868 yards, 7 TD
- 218 Kyle Brady (1999-2004), 2,316 yards, 12 TD
- 191 Pete Mitchell (1995-98, 2002), 2,089 yards, 11 TD

Season

- *116 Jimmy Smith (1999), 1,636 yards, 6 TD * NFL leader
- Jimmy Smith (2001), 1,373 yards, 8 TD 112
- 94 Keenan McCardell (2000), 1,207 yards, 5 TD 93 Keenan McCardell (2001), 1,110 yards, 6 TD
- 91 Jimmy Smith (2000), 1,213 yards, 8 TD
- 85 Keenan McCardell (1996), 1,129 yards, 3 TD
- 85 Keenan McCardell (1997), 1,164 yards, 5 TD

Game

- 16 Keenan McCardell (10/20/96 at St.L.), 232 yards
- Jimmy Smith (9/10/00 at Balt.), 291 yards, 15 14
- Jimmy Smith (1/2/00 vs. Cin.), 165 yards Keenan McCardell (12/7/97 vs. N.E.)



152 yards, 2 TD

- Keenan McCardell (10/8/00 vs. Pitt.), 137 yards, 1 TD
- Keenan McCardell (12/23/00 at NYG), 11 131 yards

MOST RECEPTIONS, ROOKIE Season

- Fred Taylor (1998), 421 yards, 3 TD
- 41 Pete Mitchell (1995), 527 yards, 2 TD
- 27 Reggie Williams (2004), 268 yards, 1 TD
- 21 James Stewart (1995), 190 yards, 1 TD
 - 19 Ernest Wilford (2004), 271 yards, 2 TD

17 Cortez Hankton (2003), 166 yards, 0 TD Game

- Pete Mitchell (11/19/95 at T.B.), 161 yards, 1 TD
- Fred Taylor (9/20/98 vs. Balt.), 85 yards Fred Taylor (12/13/98 vs. Tenn.), 32 yards
- 6 Ernest Wilford (10/3/04 vs. Ind.), 56 yards

MOST RECEIVING YARDS

Career

- 11,264 Jimmy Smith (1995-2004),
- 792 receptions, 61 TD 6,393 Keenan McCardell (1996-2001),
- 499 receptions, 30 TD 2,316 Kyle Brady (1999-2004).
- 218 receptions, 12 TD 2,089 Pete Mitchell (1995-98, 2002),
- 191 receptions, 11 TD 1,868 Fred Taylor (1998-2004)
- 225 receptions, 7 TD 1,281 Willie Jackson (1995-97) 103 receptions, 10 TD

Season

- 1,636 Jimmy Smith (1999), 116 receptions, 6 TD 1.373 Jimmy Smith (2001), 112 receptions, 8 TD 1,324 Jimmy Smith (1997), 82 receptions, 4 TD
- 1,244 Jimmy Smith (1996), 83 receptions, 7 TD 1.213 Jimmy Smith (2000), 91 receptions, 8 TD
- Game 291
- Jimmy Smith (9/10/00 at Baltimore), 15 receptions, 3 TD Keenan McCardell (10/20/96 at St. Louis),
- 16 receptions 220 Jimmy Smith (11/21/99 vs. New Orleans), 9 receptions
- 165 Jimmy Smith (1/2/00 vs. Cincinnati), 14 receptions
- 164 Jimmy Smith (9/22/97 vs. Pittsburgh), 10 receptions, 1 TD
- 162 Jimmy Smith (12/1/96 vs. Cincinnati), 7 receptions

MOST RECEIVING YARDS, ROOKIE Season

- 527 Pete Mitchell (1995), 41 receptions, 2 TD
- 421 Fred Taylor (1998), 44 receptions, 3 TD
- 271 Ernest Wilford (2004), 19 receptions, 2 TD 268 Reggie Williams (2004), 27 receptions, 1 TD
- 190 James Stewart (1995), 21 receptions, 1 TD
- 166 Cortez Hankton (2003), 17 receptions Game
- 161 Pete Mitchell (11/19/95 at T.B.), 10 receptions, 1 TD
 - Fred Taylor (9/20/98 vs. Balt.), 9 receptions

MOST RECEIVING TOUCHDOWNS

Career

- 61 Jimmy Smith (1995-2004), 792 receptions
- 30 Keenan McCardell (1996-2001), 499 receptions
- 12 Kyle Brady (1999-2004), 218 receptions
- 11 Damon Jones (1997-2001), 41 receptions
- Pete Mitchell (1995-98, 2000, 2002), 11 191 receptions

Season

- 8 Jimmy Smith (1998), 78 receptions
 - 8 Jimmy Smith (2000), 91 receptions
 - Jimmy Smith (2001), 112 receptions Jimmy Smith (1996), 83 receptions
 - 7 Jimmy Smith (2002), 80 receptions

Game

- 3 Jimmy Smith (9/10/00 at Balt.), 15 rec.
- 2 Willie Jackson (9/25/95 vs. G.B.), 7 rec.
- Willie Jackson (12/10/95 vs. Ind.), 6 rec.
- Andre Rison (9/22/96 at N.E.), 4 rec.
- Jimmy Smith, 5 times, last time
- (12/19/04 at G.B.)
- Keenan McCardell, 3 times, last time (11/29/98 vs. Cin.)
- Alvis Whitted (10/29/00 at Dall.), 3 rec.

MOST RECEIVING TOUCHDOWNS, ROOKIE Season

- 3 Fred Taylor (1998), 44 receptions
- 2 Pete Mitchell (1995), 41 receptions
- 2 Damon Jones (1997), 5 receptions
- 2 Elvis Joseph (2001), 18 receptions George Wrighster (2003), 13 receptions
- Ernest Wilford (2004), 19 receptions

MOST CONSECUTIVE GAMES WITH A RECEPTION

- 80 Jimmy Smith (10/29/95 through 10/22/00)
- 60 Jimmy Smith (9/9/01 through 1/2/05)
- 49 Keenan McCardell (12/28/98 through 1/6/02) 40 Keenan McCardell (9/1/96 through 11/1/98)
- 28 Pete Mitchell (10/22/95 through 9/22/97)
- Pete Mitchell (11/23/97 through 12/28/98)

MOST CONSECUTIVE GAMES WITH A RECEIVING TOUCHDOWN

- 3 Cedric Tillman (10/8/95 through 10/22/95)
- Jimmy Smith (11/26/95 through 12/10/95) 3 Pete Mitchell (10/26/97 through 11/9/97)
- Jimmy Smith (9/6/98 through 9/20/98) 3
- Jimmy Smith (11/22/98 through 12/6/98) 3 Jimmy Smith (11/21/99 through 12/2/99)
- Keenan McCardell (12/23/01 through 1/6/02)

HIGHEST AVERAGE per reception Career (minimum 40 receptions)

- 14.2 Jimmy Smith (1995-2004),
- 792 receptions, 11,264 yards
- 13.4 Damon Jones (1997-2001). 41 receptions, 550 yards
- 12.8 Keenan McCardell (1996-2001), 499 receptions, 6,393 yards
- 12.4 Willie Jackson (1995-97)
- 103 receptions, 1,281 yards
- 11.9 Troy Edwards (2003-04), 85 receptions, 1,015 yards 11.9

Bobby Shaw (2002), 44 receptions, 525 yards

- Season (minimum 20 receptions) Jimmy Smith (1997). 16.1
 - 82 receptions, 1,324 yards
- 15.8 Jimmy Smith (2004),



	74 receptions, 1,172 yards
15.2	Jimmy Smith (1998),
	78 receptions, 1,182 yards
15.0	Jimmy Smith (1996),
	83 receptions, 1,244 yards
14.9	Jimmy Smith (2003),
	54 receptions, 805 yards
117	Willia Indiana (4000)

14 7 Willie Jackson (1996), 33 receptions, 486 yards 14 1

Jimmy Smith (1999), 116 receptions, 1,636 yards

13.9 Keenan McCardell (1998), 64 receptions, 892 yards 13.9 Troy Edwards (2003)

35 receptions, 487 yards Game (minimum 4 receptions)

28.8 Andre Rison (9/22/96 at New England), 4 receptions, 115 yards

28.0 Jimmy Smith (11/9/97 vs. Kansas City), 4 receptions, 112 yards

27.0 Jimmy Smith (10/13/96 vs. N.Y. Jets), 5 receptions, 135 yards

26.0 Jimmy Smith (12/26/99 at Tennessee), 4 receptions, 104 yards

26.0 Keenan McCardell (11/12/00 vs. Seattle), 6 receptions, 156 yards 25.3 Willie Jackson (9/22/96 at New England).

4 receptions, 101 yards HIGHEST AVERAGE PER RECEPTION. ROOKIE

Season (minimum 20 receptions) 12.9 Pete Mitchell (1995), 41 receptions, 527 yards

9.9 Reggie Williams (2004), 27 receptions, 268 yards

9.6 Fred Taylor (1998), 44 receptions, 421 yards Game (minimum 4 receptions)

16.1 Pete Mitchell (11/19/95 at T.B.), 10 receptions, 161 yards

Reggie Williams (12/12/04 vs. Chic.), 15.5 4 receptions, 62 yards

13.6 Fred Taylor (11/15/98 vs. T.B.) 5 receptions, 68 yards

MOST 200-YARD RECEIVING GAMES Career

Jimmy Smith (1995-2004)

1 Keenan McCardell (1996-2001)

Season

Keenan McCardell (1996)

1 Jimmy Smith (1999)

Jimmy Smith (2000)

MOST 100-YARD RECEIVING GAMES Career

43 Jimmy Smith (1995-2004)

19 Keenan McCardell (1996-2001)

2 Willie Jackson (1995-97)

Kyle Brady (1999-2004)

Pete Mitchell (1995-98, 2002), Andre Rison (1996), Troy Edwards (2003-04)

Season

Jimmy Smith (1999)

Jimmy Smith (1997) 6 Jimmy Smith (2001)

5 Jimmy Smith (1998)

Jimmy Smith (2000)

5 Keenan McCardell (2000)

MOST 100-YARD RECEIVING GAMES, ROOKIE Season

1 Pete Mitchell (1995)

MOST CONSECUTIVE 100-YARD RECEIVING GAMES

3 Jimmy Smith (8/31/97 through 9/22/97)

Jimmy Smith (11/9/97 through 11/23/97) 3

Jimmy Smith (11/29/98 through 12/13/98) Jimmy Smith (9/12/99 through 9/26/99)

Jimmy Smith (11/21/99 through 12/2/99)

Jimmy Smith (12/19/99 through 1/2/00)

LONGEST RECEPTIONS

84t Troy Edwards from Byron Leftwich (9/28/03 at Houston)

79t Patrick Johnson from Mark Brunell (9/15/02 at Kansas City)

Fred Taylor from Mark Brunell (11/1/98 at Baltimore)

75 Jimmy Smith from Mark Brunell (11/9/97 vs. Kansas City)

72t Jimmy Smith from Mark Brunell (9/20/98 vs. Baltimore)

Fred Taylor from Mark Brunell (9/29/02 vs. New York Jets)

71t Randy Jordan from Steve Beuerlein (9/10/95 at Cincinnati)

LONGEST TOUCHDOWN RECEPTIONS

Trov Edwards from Byron Leftwich (9/28/03 at Houston)

79 Patrick Johnson from Mark Brunell (9/15/02 at Kansas City)

Fred Taylor from Mark Brunell (11/1/98 at Baltimore)

Jimmy Smith from Mark Brunell (9/20/98 vs. Baltimore)

Randy Jordan from Steve Beuerlein (9/10/95 at Cincinnati)

Keenan McCardell from Jamie Martin (12/16/98 vs. Detroit)

Keenan McCardell from Mark Brunell (11/12/00 vs. Seattle)

YARDS FROM SCRIMMAGE

(rushing and receiving)

Career

11,263 Jimmy Smith (1995-2004), -1 rushing, 11,264 receiving

9,448 Fred Taylor (1998-2004), 7,580 rushing, 1,868 receiving

6,393 Keenan McCardell (1996-2001), 0 rushing, 6,393 receiving

3,804 James Stewart (1995-99), 2,951 rushing, 853 receiving

2,316 Kyle Brady (1999-2004),

2,316 receiving 2,223 Mark Brunell (1995-2003), 2,223 rushing, 0 receiving

Season

1.942 Fred Taylor (2003).

1,572 rushing, 370 receiving

1,722 Fred Taylor (2002),

1,314 rushing, 408 receiving 1,644 Fred Taylor (1998),

1,223 rushing, 421 receiving

1,639 Fred Taylor (2000), 1,399 rushing, 240 receiving

1,636 Jimmy Smith (1999), 0 rushing, 1,636 receiving

1,569 Fred Taylor (2004), 1,224 rushing, 345 receiving

Game

Jimmy Smith (9/10/00 at Baltimore), 291 0 rushing, 291 receiving





- 248 Fred Taylor (11/19/00 at Pittsburgh), 234 rushing, 14 receiving
- 232 Keenan McCardell (10/20/96 at St. Louis), 0 rushing, 232 receiving
- Jimmy Smith (11/21/99 vs. New Orleans), 220 0 rushing, 220 receiving
- 225 Fred Taylor (12/21/03 vs. New Orleans) 194 rushing, 31 receiving
- Fred Taylor (9/20/98 vs. Baltimore) 128 rushing, 85 receiving

By Rookie, Season

1,644 Fred Taylor (1998),

1,223 rushing, 421 receiving James Stewart (1995),

525 rushing, 190 receiving

ALL-PURPOSE YARDS

(rushing/receiving/returns)

Career

11,852 Jimmy Smith (1995-2004),

-1 rushing, 11,264 receiving, 589 returns 9,448 Fred Taylor (1998-2004),

7,580 rushing, 1,868 receiving, 0 returns 6,495 Keenan McCardell (1996-2001)

0 rushing, 6,393 receiving, 102 returns

3,804 James Stewart (1995-99), 2,951 rushing, 853 receiving, 0 returns 3,687 Reggie Barlow (1996-2000),

0 rushing, 472 receiving, 3,215 returns

Season

1,942 Fred Taylor (2003)

1,572 rushing, 370 receiving, 0 returns 1.722 Fred Taylor (2002).

1,314 rushing, 408 receiving, 0 returns 1,644 Fred Taylor (1998),

1,223 rushing, 421 receiving, 0 returns

1,639 Fred Taylor (2000), 1,399 rushing, 240 receiving, 0 returns

1 636 Jimmy Smith (1999),

0 rushing, 1,636 receiving, 0 returns 1,569 Fred Taylor (2004), 1,224 rushing, 345 receiving, 0 returns

Game

291 Jimmy Smith (9/10/00 at Baltimore),

0 rushing, 291 receiving, 0 returns Fred Taylor (11/19/00 at Pittsburgh), 234 rushing, 14 receiving, 0 returns

232 Keenan McCardell (10/20/96 at St. Louis), 0 rushing, 232 receiving, 0 returns

227 Reggie Barlow (10/25/98 at Denver) 0 rushing, 20 receiving, 207 returns

225 Fred Taylor (12/21/03 vs. Houston), 194 rushing, 31 receiving, 0 returns

220 Jimmy Smith (11/21/99 vs. New Orleans), 0 rushing, 220 receiving, 0 returns

By Rookie, Season

1,644 Fred Taylor (1998)

1,223 rushing, 421 receiving, 0 returns Elvis Joseph (2001),

294 rushing, 183 receiving, 428 returns Shyrone Stith (2000),

55 rushing, 0 receiving, 785 returns

PUNTING

Career

456 Bryan Barker (1995-2000), 43.5 average Chris Hanson (2001-04), 43.5 average Season

85 Bryan Barker (1998), 45.0 average Chris Hanson (2004), 42.8 average

- 82 Bryan Barker (1995), 43.8 average
- 82 Chris Hanson (2001), 43.6 average
- 81 Chris Hanson (2002), 44.2 average Game

Chris Hanson (9/19/04 vs. Den.), 397 yards 9

- Bryan Barker (10/29/95 at Pitt.), 369 yards
- Bryan Barker (11/14/99 vs. Balt.), 383 yards Bryan Barker (9/25/00 at Ind.), 389 yards

HIGHEST GROSS PUNTING AVERAGE Career (minimum 50 punts)

Chris Hanson (2001-04), 270 punts

43.5 Bryan Barker (1995-2000), 456 punts

Season (minimum 40 punts)

Bryan Barker (1998), 85 punts 45.0

44.9 Bryan Barker (1997), 66 punts 44.2 Chris Hanson (2002), 81 punts

43.8 Bryan Barker (1995), 82 punts

43.7 Bryan Barker (1996), 69 punts

Game (minimum 4 punts)

53.8 Bryan Barker (10/19/97 at Dall.), 5 punts 53.2 Chris Hanson (9/29/02 vs. NYJ), 5 punts

52.4 Bryan Barker (10/18/98 at Buff.), 5 punts

HIGHEST NET PUNTING AVERAGE

Career (minimum 50 punts)

Bryan Barker (1995-2000), 456 punts 35.9 Chris Hanson (2001-04), 270 punts

Season (minimum 40 punts)

38.8 Bryan Barker (1997), 66 punts *38.6 Bryan Barker (1995), 82 punts

*NFL leader

38.5 Bryan Barker (1998), 85 punts

37.6 Chris Hanson (2002), 81 punts

37.1 Chris Hanson (2001), 82 punts

Game (minimum 4 punts) 48.2 Chris Hanson (11/10/02 vs. Wash.), 5 punts

Bryan Barker (11/2/97 at Tenn.), 4 punts 46.8 45.8 Bryan Barker (11/24/96 at Balt.), 4 punts

LONGEST PUNTS

- 83 Bryan Barker (10/11/99 at NYJ), net 72
- 69 Chris Hanson (9/12/04 at Buff.), touchback
- 65 Bryan Barker (10/18/98 at Buff.), touchback
- 65 Bryan Barker (10/1/00 vs. Pitt.), net 52
- 64 Bryan Barker (4 times)
- 64 Chris Hanson (2 times)

MOST PUNTS INSIDE THE 20 Career (minimum 50 punts)

151 Bryan Barker (1995-2000)

82 Chris Hanson (2001-04)

Season

32 Bryan Barker (1999)

29 Bryan Barker (2000)

28 Chris Hanson (2004)

Bryan Barker (1998) 28

27 Bryan Barker (1997)

27 Chris Hanson (2002)

Game

8 Bryan Barker (11/14/99 vs. Baltimore)

6 Bryan Barker (10/3/99 vs. Pittsburgh)

Bryan Barker (11/9/97 vs. Kansas City)

FEWEST TOUCHBACKS Career (minimum 50 punts)

32 Chris Hanson (2001-04), 186 punts

43 Bryan Barker (1995-2000), 456 punts Season

5 Bryan Barker (1995), 82 punts

Bryan Barker (2000), 76 punts

- Mark Royals (2003), 45 punts
- Bryan Barker (1999), 78 punts

MOST CONSECUTIVE PUNTS WITHOUT A BLOCK

- 456 Bryan Barker (1995-2000)
- 167 Chris Hanson (2001-03)
- 102 Chris Hanson (2003-04)

PUNT RETURNS

MOST PUNT RETURNS

Career

- 146 Reggie Barlow (1996-2000), 1,581 yards
 - 42 David Allen (2003-04), 468 yards
- 39 Damon Gibson (2001-02), 333 yards
- 32 Chris Hudson (1995-98), 348 yards
- Jermaine Lewis (2003-04), 272 yards
- 25 Bobby Shaw (2002), 310 yards
- 24 Desmond Howard (1995), 246 yards

Season

- 43 Reggie Barlow (1998), 555 yards
- 38 Reggie Barlow (1999), 414 yards
- 38 Damon Gibson (2001), 333 yards
- 36 Reggie Barlow (1997), 412 yards 32 Chris Hudson (1996), 348 yards

Game

- 6 Reggie Barlow (9/20/98 vs. Balt.), 81 yards
- 6 Reggie Barlow (11/14/99 vs. Balt.), 73 yards
- 6 Reggie Barlow (12/3/00 vs. Clev.), 64 yards
- 6 R. Jay Soward (10/8/00 vs. Balt.), 38 yards
- David Allen (12/7/03 vs. Hou.), 55 yards

MOST PUNT RETURN YARDS

Career

- 1,581 Reggie Barlow (1996-2000), 146 returns
- 468 David Allen (2003-04), 42 returns
- 348 Chris Hudson (1995-98), 32 returns
- 333 Damon Gibson (2001-02), 39 returns
- 310 Bobby Shaw (2002), 25 returns
- 272 Jermaine Lewis (2003-04), 28 returns

Season

- 555 Reggie Barlow (1998), 43 returns
- Reggie Barlow (1999), 38 returns 414
- 412 Reggie Barlow (1997), 36 returns
- 348 Chris Hudson (1996), 32 returns
- 333 Damon Gibson (2001), 38 returns

Game

- 134 Reggie Barlow (9/13/98 vs. K.C.), 3 returns
- 82 Desmond Howard (9/24/95 vs. G.B.), 4 returns
- 81 Reggie Barlow (9/20/98 vs. Balt.), 6 returns
- 80 Reggie Barlow (11/21/99 vs. N.O.), 2 returns
- 79 Reggie Barlow (11/23/97 at Cin.), 3 returns

MOST PUNT RETURN TOUCHDOWNS Career

- Reggie Barlow (1996-2000)
- 1 Bobby Shaw (2002)

Season

- Reggie Barlow (1998)
- 1 Reggie Barlow (1999)
- 1 Bobby Shaw (2002)

Game

- Reggie Barlow (9/13/98 vs. K.C.), 85 yards
- 1 Reggie Barlow (11/21/99 vs. N.O.), 74 yards
- Bobby Shaw (10/6/02 vs. Phil.), 69 yards

LONGEST PUNT RETURNS

- 85t Reggie Barlow (9/13/98 vs. Kansas City)
- 74t Reggie Barlow (11/21/99 vs. New Orleans)

- 69t Bobby Shaw (10/6/02 vs. Philadelphia)
- 60 Chris Hudson (10/6/96 at New Orleans)
- 52 Reggie Barlow (11/2/97 at Tennessee)
- David Allen (11/23/03 at N.Y. Jets)

HIGHEST AVERAGE PER PUNT RETURN Career (minimum 20 returns)

- 12 4 Bobby Shaw (2002), 25 for 310 yards
- 11.1 David Allen (2003-04), 42 for 468 yards
- 10.9 Chris Hudson (1995-98), 32 for 348 yards
- 10.8 Reggie Barlow (1996-2000), 146 for 1,581 yards
- 10.3 Desmond Howard (1995), 24 for 246 yards

Season (minimum 15 returns)

- 12.9 Reggie Barlow (1998), 43 for 555 yards
- 12.4 Bobby Shaw (2002), 25 for 310 yards
- 120 David Allen (2003), 27 for 324 yards
- 11.4 Reggie Barlow (1997), 36 for 412 yards Chris Hudson (1996), 32 for 348 yards
- 10.9
- Reggie Barlow (1999), 38 for 414 yards 10.9 Game (minimum 3 returns)
- 44.6 Reggie Barlow (9/13/98 vs. K.C.) 3 for 134 yards, 1 TD
- 26.3 Reggie Barlow (11/23/97 at Cin.), 3 for 79 yards
- 25.3 Reggie Barlow (11/2/97 at Tenn.), 3 for 76 yards

MOST FAIR CATCHES

Career

- 61 Reggie Barlow (1996-2000)
- 22 Damon Gibson (2001-02)
- Bobby Shaw (2002) 17
- 17 David Allen (2003-04)

Season

- 22 Damon Gibson (2001)
- 17 Reggie Barlow (1999)
- 17 Bobby Shaw (2002)

16 Reggie Barlow (1997) Game

- Reggie Barlow (9/7/97 vs. N.Y. Giants)
- Damon Gibson (12/9/01 at Cleveland)

KICKOFF RETURNS

MOST KICKOFF RETURNS

Career

- 70 Reggie Barlow (1996-2000), 1,634 yards 58
- Willie Jackson (1995-97), 1,206 yards 52 David Allen (2003-04), 1,041 yards
- Elvis Joseph (2001-02), 990 yards
- 33 Shyrone Stith (2000), 785 yards

Season

- 41 David Allen (2003), 831 yards
- 33 Shyrone Stith (2000), 785 yards Willie Jackson (1997), 653 yards 32
- 30 Reggie Barlow (1998), 747 yards
- 27 Elvis Joseph (2002), 562 yards

Game

- 7 Jermaine Lewis (10/10/04 at S.D.), 122 yds
- 7 Curtis Marsh (11/12/95 vs. Sea.), 169 yds
- 6 Willie Jackson (10/19/97 at Dall.), 135 yds
- Willie Jackson (11/23/97 at Cin.), 92 yds 6 Reggie Barlow (10/25/98 at Den.), 206 yds

MOST KICKOFF RETURN YARDS

Career

- 1,634 Reggie Barlow (1996-2000), 70 returns
- 1,206 Willie Jackson (1995-97), 58 returns
- 1,041 David Allen (2003-04), 52 returns
- 990 Elvis Joseph (2001-02), 44 returns





785 Shyrone Stith (2000), 33 returns

Season

- 831 David Allen (2003), 41 returns
- 785 Shyrone Stith (2000), 33 returns
- 747 Reggie Barlow (1998), 30 returns
- 653 Willie Jackson (1997), 32 returns 562 Elvis Joseph (2002), 27 returns

Game

- 206 Reggie Barlow (10/25/98 at Den.), 6 returns
- 169 Curtis Marsh (11/12/95 vs. Sea.), 7 returns
- 157 Reggie Barlow (12/7/97 vs. N.E.), 5 returns
- 147 Alvis Whitted (12/26/99 at Tenn.), 4 returns
- 135 Willie Jackson (10/19/97 at Dall.), 6 returns

MOST KICKOFF RETURN TOUCHDOWNS Career

- Jimmy Smith (1995-2004)
- Reggie Barlow (1996-2000)
- Alvis Whitted (1998-2001)
- 1 Elvis Joseph (2001-02)

Season

- 1 Jimmy Smith (1995)
- Reggie Barlow (1997)
- Alvis Whitted (1999)
- 1 Elvis Joseph (2001)

Game

- Jimmy Smith (12/3/95 at Den.), 89 vards
- Reggie Barlow (12/7/97 vs. N.E.), 92 yards
- Alvis Whitted (12/26/99 at Tenn.), 98 yards
- Elvis Joseph (11/18/01 at Pitt.), 95 yards

LONGEST KICKOFF RETURNS

- 98t Alvis Whitted (12/26/99 at Tennessee)
- 95t Elvis Joseph (11/18/01 at Pittsburgh)
- 92t Reggie Barlow (12/7/97 vs. New England)
- 91 Reggie Barlow (10/25/98 at Denver)
- 89t Jimmy Smith (12/3/95 at Denver)
 - on lateral from Desmond Howard

HIGHEST AVERAGE PER KICKOFF RETURN Career (minimum 20 returns)

- 23.8 Shyrone Stith (2000), 33 for 785 yards
- 23.4 Mike Logan (1997-2000), 29 for 675 yards
- 23.3 Reggie Barlow (1996-2000), 70 for 1,634 yards
- 22.7 Jimmy Smith (1995-2004), 26 for 589 yards
- 22.5 Elvis Joseph (2001-02), 44 for 990 yards

Season (minimum 20 returns)

- 24.9 Reggie Barlow (1998), 30 for 747 yards Shyrone Stith (2000), 33 for 785 yards
- 23.8 23.0 Mike Logan (1998), 18 for 414 yards
- Jimmy Smith (1995), 24 for 540 yards

Game (minimum 3 returns)

- 39.7 Randy Jordan (10/13/96 vs. N.Y. Jets), 3 for 119 yards
- 36.8 Alvis Whitted (12/26/99 at Tennessee), 4 for 147 yards
- Reggie Barlow (10/25/98 at Denver). 6 for 206 yards

INTERCEPTIONS

MOST INTERCEPTIONS Career

- 15 Aaron Beasley (1996-2001)
 - 14 Donovin Darius (1998-2004)
 - 8 Chris Hudson (1995-98)
 - Rashean Mathis (2003-04)
 - Dave Thomas (1995-99)

Season

- 6 Aaron Beasley (1999)
- 6 Marlon McCree (2002)
- 5 Deon Figures (1997)
- 5 Donovin Darius (1999, 2004)
- 5 Rashean Mathis (2004)
- 3 7 times by 5 players

Game

- 2 Deon Figures (8/31/97 at Baltimore)
- 2 Aaron Beasley (9/12/99 vs. San Francisco)
- 2 Rayna Stewart (9/10/00 at Baltimore)
- Marlon McCree (9/15/02 at Kansas City) 2 Donovin Darius (1/2/05 at Oakland)
 - Rashean Mathis (12/19/04 at Green Bay)

MOST CONSECUTIVE GAMES WITH AN INTERCEPTION

- James Williams (11/26/95 through 12/3/95)
- Chris Hudson (11/2/97 through 11/9/97)
- Chris Hudson (9/20/98 through 9/27/98)
- Donovin Darius (10/31/99 through 11/7/99), (11/21/04 through 11/28/04)
- 2 Marlon McCree (11/10/02 through 11/17/02),
- (12/1/02 through 12/8/02) 2 Mike Peterson (11/23/03 though 11/30/03)

MOST INTERCEPTIONS, ROOKIE

- 2 Kevin Hardy (1996)
- 2 Fernando Bryant (1999)
- Rashean Mathis (2003)

MOST INTERCEPTION RETURN YARDS Career

- 279 Aaron Beasley (1996-2001), 15 int.
- 189 Donovin Darius (1998-2004), 15 int.
- Marlon McCree (2001-02), 7 int. 139
- 77 Dave Thomas (1995-99), 7 int. 61 Chris Hudson (1995-98), 8 int.
- Season

200

- Aaron Beasley (1999), 6 interceptions 129
- Marlon McCree (2002), 6 interceptions
- 80 Donovin Darius (2004), 5 interceptions 48
- Mickey Washington (1995), 1 interception 48 Deon Figures (1997), 5 interceptions
- 46 Harry Colon (1995), 3 interceptions

Game

- 93 Aaron Beasley (9/12/99 vs. S.F.), 2 int.
- Marlon McCree (11/17/02 at Hou.), 1 int 53
- 48 Mickey Washington (10/22/95 at Clev.), 1 interception
- Harry Colon (11/12/95 vs. Sea.), 1 int.

LONGEST INTERCEPTION RETURNS

- 93t Aaron Beasley (9/12/99 vs. San Francisco)
- 53 Marlon McCree (11/17/02 at Houston)
- 48t Mickey Washington (10/22/95 at Cleveland)
- Harry Colon (11/12/95 vs. Seattle)

MOST INTERCEPTIONS RETURNED FOR A TOUCHDOWN

Career

- 2 Aaron Beasley (1996-2001)
- 1 Mickey Washington (1995-96)
- 1 Tony Brackens (1996-2003)

Season

- 2 Aaron Beasley (1999)
- Mickey Washington (1995)
- 1 Tony Brackens (1999)

Game

Mickey Washington (10/22/95 at Clev.), 48 yards

- Aaron Beasley (9/12/99 vs. S.F.), 93 yards
- Aaron Beasley (9/26/99 vs. Tenn.), 35 yards
- Tony Brackens (11/28/99 at Balt.), 16 yards

SACKS

MOST SACKS

Career

- 55.0 Tony Brackens (1996-2003)
- 34.0 Joel Smeenge (1995-2000)
- 28.5 Kevin Hardy (1996-2001)
- 22.5 Gary Walker (1999-2001)
- 16.0 Clyde Simmons (1996-97)
- 15.5 Marcus Stroud (2001-04)
- 15.5 John Henderson (2002-04)
- 13.5 Renaldo Wynn (1997-2001)

Season

- 12.0 Tony Brackens (1999)
- 11.0 Tony Brackens (2001)
- 10.5 Kevin Hardy (1999) 10 0
- Gary Walker (1999) 8.5 Clyde Simmons (1997)

Game

- 3.0 Kelvin Pritchett (10/5/97 vs. Cincinnati)
- 3.0 John Henderson (10/6/02 vs. Philadelphia)
- 2.5 Clyde Simmons (10/27/96 at Cincinnati)
- Tony Brackens (10/3/99 vs. Pittsburgh)

MOST CONSECUTIVE GAMES WITH A SACK

- Tony Brackens (11/11/01 through 12/30/01)
- 4 Tony Brackens (9/22/97 through 10/12/97) 4 Kevin Hardy (10/11/99 through 11/7/99)
- Tony Brackens (11/28/99 through 12/19/99)
- 4 Gary Walker (10/18/01 through 11/11/01)

MOST SACKS, ROOKIE

- 7.0 Tony Brackens (1996)
- 6.5 John Henderson (2002)
- 5.5 Kevin Hardy (1996)

TACKLES

MOST TACKLES

Career

- 790 Donovin Darius (1998-2004)
- Kevin Hardy (1996-2001) 487 Bryan Schwartz (1995-99)
- 469 Tony Brackens (1996-2003)
- 389 Akin Ayodele (2002-04)
- 345 Mike Peterson (2003-04)
- 331 T.J. Slaughter (2000-03)

Season

- 230 Hardy Nickerson (2001)
- 188 Wali Rainer (2002)
- 186 Kevin Hardy (1998)
- 178 Mike Peterson (2004)
- 167 Mike Peterson (2003)
- 165 Eddie Robinson (1996)
- 165 Bryan Schwartz (1997)
- Game

- 23 Hardy Nickerson (11/25/01 vs. Baltimore) 22 T.J. Slaughter (11/25/01 vs. Baltimore)
- 22 Wali Rainer (10/13/02 at Tennessee)
- Bryan Schwartz (12/17/95 at Detroit)
- Kevin Hardy (11/1/98 at Baltimore)

MOST TACKLES, ROOKIE Season

- 161 Bryan Schwartz (1995)
- 130 Kevin Hardy (1996)
- 108 T.J. Slaughter (2000)

- 108 Akin Ayodele (2002)
- 105 Donovin Darius (1998)

Game

- 21 Bryan Schwartz (12/17/95 at Detroit)
- 19 Bryan Schwartz (12/24/95 vs. Cleveland)
- 17 Bryan Schwartz (12/10/95 vs. Indianapolis)
- 15 T.J. Slaughter (10/16/00 at Tennessee)
- 15 Akin Ayodele (11/3/02 at N.Y. Giants)

MOST CONSECUTIVE GAMES LEADING **TEAM IN TACKLES**

- Mike Peterson (9/12/04 through 11/14/04)
- Hardy Nickerson (11/8/01 through 1/6/02)
- Bryan Schwartz (11/26/95 through 9/1/96)
- Kevin Hardy (10/3/99 through 11/7/99)
 - T.J. Slaughter (10/8/00 through 11/12/00)

FUMBLES

MOST FUMBLES

Career

- 51 Mark Brunell (1995-2003)
- 19 Fred Taylor (1998-2004)
- 15 Byron Leftwich (2003-04)
- 11 Jimmy Smith (1995-2004)
- James Stewart (1995-99)
- 8 Natrone Means (1996-97)

Season

- 13 Mark Brunell (1996)
- 11 Byron Leftwich (2003)
 - Mark Brunell (2000)
- 7 Mark Brunell (2001) 6 Mark Brunell (1999)

Game

- 3 Mark Brunell (11/17/96 at Pittsburgh)
- Mark Brunell (12/13/99 vs. Denver)
- Mark Brunell (10/8/00 vs. Baltimore)
- Jonathan Quinn (11/18/01 at Pittsburgh) Byron Leftwich (11/2/03 at Baltimore)

MOST FUMBLES LOST

Career

- 18 Mark Brunell (1995-2003)
- Fred Taylor (1998-2004)
- James Stewart (1995-99)
- Byron Leftwich (2003-04)
- Jimmy Smith (1995-2004) 4 Natrone Means (1996-97)
- 4 Jonathan Quinn (1998-2001)

Season

- 6 Byron Leftwich (2003)
- Le'Shai Maston (1995)
- Mark Brunell (1996, 2000, 2001)
- Natrone Means (1997)
- 3 James Stewart (1999)
- 3 Keenan McCardell (2000) Jonathan Quinn (2001)

3 Game

- 3 Jonathan Quinn (11/18/01 at Pittsburgh)
- 2 Mark Brunell (11/17/96 at Pittsburgh)
- Byron Leftwich (11/2/03 at Baltimore)

MOST FORCED FUMBLES

Career

- 28 Tony Brackens (1996-2003)
- 9 Joel Smeenge (1995-2000)
- 8 Kevin Hardy (1996-2001) 8
- Aaron Beasley (1996-2001)

Season







- 8 Tony Brackens (1999)
- 6 Tony Brackens (1997)
- 5 Tony Brackens (1996)
- 5 Tony Brackens (2001)

Game

- 3 Tony Brackens (10/3/99 vs. Pittsburgh)
- 2 Tony Brackens (9/29/96 vs. Carolina) 2 Tony Brackens (10/26/97 at Pittsburgh)
- Dave Thomas (9/6/98 at Chicago)
- 2 Marcus Stroud (10/20/02 at Baltimore)
- T.J. Slaughter (9/28/03 at Houston)

MOST OPPONENT FUMBLE RECOVERIES Career

- 13 Tony Brackens (1996-2003)
- 6 Bryan Schwartz (1995-99)
- 6 Travis Davis (1995-98)
- Kevin Hardy (1996-2001)
- 6 Fernando Bryant (1999-2003)
- 5 Donovin Daruis (1998-2004)

Season

- 4 Bryan Schwartz (1998)
- 4 Donovin Darius (2004)
- Tony Brackens (1996, 1998)
- Travis Davis (1997)
- 3 Fernando Bryant (1999)
- Larry Smith (2000)
- 3 Akin Ayodele (2003)

Game

- Darren Carrington (10/1/95 at Houston)
- Tony Brackens (9/29/96 vs. Carolina)

LONGEST FUMBLE RECOVERY RETURNS

- 90t Aaron Beasley (11/8/98 vs. Cincinnati)
- 83t Donovin Darius (11/1/98 at Baltimore)
- 60t Ainsley Battles (12/3/01 vs. Green Bav)
- 40t
- Aaron Beasley (9/30/01 vs. Cleveland)
- 32t Chris Hudson (11/2/97 at Tennessee)
- Akin Ayodele (11/2/03 at Baltimore)

TAKEAWAYS

(interceptions and fumble recoveries)

MOST TAKEAWAYS

Career

- 19 Donovin Darius (1998-2004),
 - 14 interceptions, 5 fumbles
 - Aaron Beasley (1996-2001),
 - 15 interceptions, 3 fumbles
- 18 Tony Brackens (1996-2003),
- 5 interceptions, 13 fumbles
- 12 Chris Hudson (1995-98),
- 8 interceptions, 4 fumbles
- Travis Davis (1995-98),
- 5 interceptions, 6 fumbles
 - Kevin Hardy (1996-2001),
 - 5 interceptions, 6 fumbles
 - Dave Thomas (1995-99),
 - 7 interceptions, 2 fumbles

Season

5

- 9 Donovin Darius (2004), 5 interceptions, 4 fumbles
- Aaron Beasley (1999), 6 interceptions 6 Marlon McCree (2002), 6 interceptions
- 5 Chris Hudson (1997), 3 interceptions, 2 fumbles
 - Deon Figures (1997), 5 interceptions
- 5 Fernando Bryant (1999),
 - 2 interceptions, 3 fumbles
- Akin Ayodele (2003), 2 interceptions,

3 fumbles

Mike Peterson (2003), 3 interceptions, 2 fumbles

Game

3 Darren Carrington (10/1/95 at Hou.), 1 interception, 2 fumbles

MOST TAKEAWAYS, ROOKIE

- Fernando Bryant (1999), 2 int., 3 fumbles
- Tony Brackens (1996), 1 int., 3 fumbles

BLOCKED KICKS

MOST BLOCKED PUNTS

Career

- 2 Dave Thomas (1995-99)
- 2 Donovin Darius (1998-2004)
- Mike Dumas (1995)
- Alvis Whitted (1998-2001)
- 1 Eric Westmoreland (2001-2003)

Season

- 1 Mike Dumas (1995)
- Dave Thomas (1997,1999) 1
- Alvis Whitted (1998)
- 1 Donovin Darius (2000, 2001)
- 1 Eric Westmoreland (2002)

Game

- Mike Dumas (12/3/95 at Denver)
- Dave Thomas (10/12/97 vs. Philadelphia) 1
- Alvis Whitted (11/1/98 at Baltimore)
- Dave Thomas (11/14/99 vs. Baltimore)
- Donovin Darius (10/1/00 vs. Pittsburgh) 1 Donovin Darius (9/10/01 vs. Pittsburgh)
- Eric Westmoreland (10/27/02 vs. Houston)

BLOCKED PUNT RETURNS

- Jimmy Smith (12/3/95 at Denver), recovered in end zone for a touchdown
- Alvis Whitted (11/1/98 at Baltimore),

returned 24 yards for a touchdown

Career

- MOST BLOCKED FIELD GOALS 2 Clyde Simmons (1996-97)
 - 2 Marcus Stroud (2001-04)
 - John Henderson (2002-04) 1

Season

- Clyde Simmons (1996) 1
- Clyde Simmons (1997) 1
- 1 Marcus Stroud (2001)
- Marcus Stroud (2002) 1 John Henderson (2002)

Game

- 1 Clyde Simmons (12/1/96 vs. Cincinnati) Clyde Simmons (9/22/97 vs. Pittsburgh) 1
- Marcus Stroud (12/3/01 vs. Green Bay) 1
- Marcus Stroud (9/8/02 vs. Indianapolis) John Henderson (12/8/02 vs. Cleveland)

BLOCKED FIELD GOAL RETURNS

- Mickey Washington (12/1/96 vs. Cin.), 65 vards for a touchdown
 - Chris Hudson (9/22/97 vs. Pitt.), 58 yards for a touchdown

BLOCKED EXTRA POINTS

Career

- Clyde Simmons (1996-97)
- 1 Tony Brackens (1996-2003)

Season

- Clyde Simmons (1996)
- 1 Tony Brackens (1997)

Game

- Clyde Simmons (9/22/96 at N.E.)
- 1 Tony Brackens (10/5/97 vs. Cin.)

TEAM RECORDS / REGULAR SEASON

SERVICE

REGULAR-SEASON RECORD

82-78

HOME RECORD

49-31

ROAD RECORD

33-47

MOST CONSECUTIVE WINS

10/3/99 through 12/19/99

11/24/96 through 9/22/97

MOST CONSECUTIVE HOME WINS

13 9/29/96 through 11/30/97

10/17/99 through 9/17/00

9/13/98 through 12/6/98

MOST CONSECUTIVE ROAD WINS

9/19/99 through 12/19/99 12/14/97 through 9/27/98

MOST CONSECUTIVE LOSSES

10/29/95 through 12/17/95

12/22/02 through 9/28/03

MOST CONSECUTIVE HOME LOSSES

10/15/95 through 12/10/95

10/1/00 through 11/12/00

12/1/02 through 9/14/03 MOST CONSECUTIVE ROAD LOSSES

10

10/29/95 through 11/17/96 12/29/02 through 12/28/03

POSTSEASON RECORD

HOME POSTSEASON RECORD

ROAD POSTSEASON RECORD

2-3

SCORING

MOST POINTS SCORED

Season

396 1999 394 1997

392 1998

Game

12/3/00 vs. Cleveland 48

45 11/1/98 at Baltimore

12/10/00 vs. Arizona 44

In 3 games 41

FEWEST POINTS SCORED

Season

261 2004 275 1995 276 2003

Game

12/26/04 vs. Houston 0

0 12/17/95 at Detroit

3 9/3/95 vs. Houston

9/15/96 at Oakland 3

3 11/17/96 at Pittsburgh

11/16/03 at Tennessee

FEWEST POINTS ALLOWED

Season

217 1999 280 2004

286 2001

Game

9/17/00 vs. Cincinnati 0

12/3/00 vs. Cleveland

0 12/7/03 vs. Houston

3 12/12/04 vs. Chicago 3 12/28/98 vs. Pittsburgh

3 9/12/99 vs. San Francisco

3 10/3/99 at Pittsburgh 3 11/14/99 vs. Baltimore

3 9/9/01 vs. Pittsburgh

3 12/23/01 at Minnesota

9/29/02 vs. New York Jets

MOST POINTS ALLOWED

Season

404 1995

338 1998

335 1996

Game

12/20/98 at Minnesota 50

47 11/12/95 vs. Seattle

44 12/17/95 at Detroit

MOST POINTS, BOTH TEAMS

77 11/12/95, Jaguars (30), vs. Seattle (47)

75 9/10/00, Jaguars (36), at Baltimore (39)

72 12/10/95, Jaguars (31), vs. Indianapolis (41)

FEWEST POINTS, BOTH TEAMS

9 11/14/99, Jaguars (6), vs. Baltimore (3)

13 9/19/04, Jaguars (7), vs. Denver (6)

13 9/3/95, Jaguars (3), vs. Houston (10)

9/17/00, Jaguars (13), vs. Cincinnati (0) 13 11/16/03, Jaguars (3), at Tenn. (10)

MOST TOUCHDOWNS SCORED

Season

13

47 1998

43 1997

42 1999

Game 6

11/1/98 at Baltimore

6 12/3/00 vs. Cleveland

In 4 games

MOST TOUCHDOWNS ALLOWED

Season 46

1995 39 1997

30 2000

Game

6 11/12/95 vs. Seattle

6 12/20/98 at Minnesota

In 7 games

MOST EXTRA POINTS

Season

45 1998

41 1997 38 2000

Game

6 11/1/98 at Baltimore

6 12/3/00 vs. Cleveland

5 In 4 games

MOST EXTRA POINTS. OPPONENTS Season

45

36

33

Game







5 In 7 games

MOST 2-POINT CONVERSIONS Season

5 1996 4 1999

4 2004

Game

11/28/99 at Baltimore

MOST 2-PT CONVERSIONS, OPPONENTS Season

2 2000

2 2002

2 2004

1 4 times

Game

In 8 games

MOST FIELD GOALS

Season

31 1997 31 1999

30 1996

Game

5 11/30/97 vs. Baltimore

5 12/1/96 vs. Cincinnati

9/10/00 at Baltimore

MOST FIELD GOALS, OPPONENTS

Season

30 1998 27 1995

26 1996 26 2001

Game

6 12/1/02 vs. Pittsburgh 5

9/22/96 at New England 10/8/00 vs. Baltimore

MOST DEFENSIVE TOUCHDOWNS

Season

3 1999 2 1998

2 2001

Game

10/22/95 at Cleveland

1 11/2/97 at Tennessee

11/1/98 at Baltimore 1

11/8/98 vs. Cincinnati 1

1 9/12/99 vs. San Francisco

1 9/26/99 vs. Tennessee

11/28/99 at Baltimore 1

1 9/30/01 vs. Cleveland 1 12/3/01 vs. Green Bay

1

11/2/03 at Baltimore

MOST DEFENSIVE TDS. OPPONENTS Season

4 1996

4 2004

3 1997

3 1998

Game

11/15/98 at Pittsburgh

2 1998

Game

2 12/3/95 at Denver

MOST SPECIAL TEAMS TDS. OPPONENTS Season

2

2000 2 2004

1 1995

1 1998

Game

11/14/04 vs. Detroit

12/10/95 vs. Indianapolis 1

1 9/6/98 at Chicago

12/17/00 at Cincinnati

12/23/00 at New York

MISCELLANEOUS

LARGEST MARGIN OF VICTORY

12/3/00 vs. Cleveland (48-0)

38 9/12/99 vs. San Francisco (41-3)

34 12/10/00 vs. Arizona (44-10)

LARGEST MARGIN OF DEFEAT

44 12/17/95 at Detroit (0-44)

40 12/20/98 at Minnesota (10-50)

29 9/25/00 at Indianapolis (14-43)

MOST POINTS IN 1ST QUARTER

21 10/12/97 vs. Philadelphia

17 11/2/97 at Tennessee

17 9/10/00 at Baltimore

MOST POINTS IN 2ND QUARTER

28 11/1/98 at Baltimore

21 9/9/01 vs. Pittsburgh 20 11/12/95 vs. Seattle

9/7/97 vs. New York Giants

MOST POINTS IN 3RD QUARTER

21 12/3/00 vs. Cleveland

11/11/01 vs. Cincinnati 21

18 9/12/99 vs. San Francisco

MOST POINTS IN 4TH QUARTER

11/28/99 at Baltimore 23

12/10/95 vs. Indianapolis 21

17 In 4 games

MOST OPPONENT POINTS IN 1ST QUARTER

21 Cincinnati, 11/23/97

San Diego, 10/10/04 14

14 Seattle, 11/12/95

14 Indianapolis, 12/10/95

14 Seattle, 10/7/01 14 vs. Buffalo. 9/14/03

14 at Atlanta, 12/28/03

MOST OPPONENT POINTS IN 2ND QUARTER

24 Denver. 10/25/98

17 Baltimore, 8/31/97

17 Detroit 12/17/95

17 Tennessee, 12/26/99

MOST OPPONENT POINTS IN 3RD QUARTER

17 at Indianapolis, 9/21/03

15 Baltimore, 9/10/00

MOST OPPONENT POINTS IN 4TH QUARTER

Minnesota, 12/28/98

- 21 Cincinnati. 10/27/96
- 21 New York Giants, 12/23/00

MOST POINTS IN FIRST QUARTER, BOTH TEAMS

- 28 11/23/97, Jaguars (7), at Cincinnati (21)
- 24 11/2/97, Jaguars (17), at Tennessee (7)
- 21 In 5 games

MOST POINTS IN SECOND QTR., BOTH TEAMS

- 11/1/98, Jaguars (28), at Baltimore (6)
- 31 10/25/98, Jaguars (7), at Denver (24)
- 28 11/12/00, Jaguars (14), vs. Seattle (14)
- 28 9/25/00, Jaguars (14) at Indianapolis (14)

MOST POINTS IN THIRD QTR., BOTH TEAMS

- 12/3/01, Jaguars (8), vs. Green Bay (14)
- 21 9/26/99, Jaguars (7), vs. Tennessee (14)
- 21 12/26/99, Jaguars (14), at Tennessee (7)
- 21 12/3/00, Jaguars (21), vs. Cleveland (0) 21 11/11/01, Jaguars (21), vs. Cincinnati (0)
- 21 12/8/02, Jaguars (7), vs. Cleveland (14)

MOST POINTS IN FOURTH QTR., BOTH TEAMS

- 36 12/23/00, Jaguars (15), at N.Y. Giants (21)
- 35 12/10/95, Jaguars (21), vs. Indianapolis (14)
- 31 12/20/98, Jaguars (7), at Minnesota (24)

MOST CONSECUTIVE QUARTERS SCORED, **JAGUARS**

10/3/99 at Pitt. to 11/7/99 at Atl.

MOST CONSECUTIVE QUARTERS SCORED. **OPPONENTS**

- 14 12/30/01 vs. K.C. to 9/15/02 at Kansas City
- 13 10/8/00 vs. Baltimore to 10/29/00 at Dallas
- 11/26/95 vs. Cincinnati to 12/17/95 at Detroit

MOST CONSECUTIVE QUARTERS HELD SCORELESS, JAGUARS

- 5 All 4 quarters 12/26/04 vs. Houston and one quarter at Oakland 1/2/05
 - All 4 quarters 12/17/95 at Detroit

MOST CONSECUTIVE QUARTERS HELD SCORELESS, OPPONENTS

- 6 11/30/03 vs. Tampa Bay (3rd quarter) through 12/7/03 vs. Houston (all 4 quarters)
- 12/3/00 vs. Cleveland (1st quarter) through 12/10/00 vs. Arizona (1st quarter)

MOST POINTS BY HALF, JAGUARS

- 42 11/1/98 at Baltimore
 - 27 11/12/95 vs. Seattle
 - 27 10/31/99 at Cincinnati
 - 12/10/00 vs. Arizona
- 35 9/12/99 vs. San Francisco 2nd
 - 28 12/3/00 vs. Cleveland
 - 27 11/10/96 vs. Baltimore

MOST POINTS BY HALF, OPPONENTS

- 1st 28 11/23/97 at Cincinnati
 - 27 12/17/95 at Detroit
 - 27 10/25/98 at Denver
- 2nd 38 12/20/98 at Minnesota
 - 32 9/10/00 at Baltimore
 - 26 11/12/95 vs. Seattle

MOST POINTS BY HALF, BOTH TEAMS

- 1st 55 11/1/98, Jaguars (42), at Baltimore (13)
 - 48 11/12/95, Jaguars (27), vs. Seattle (21)
- 2nd 45 12/20/98, Jaguars (7), at Minnesota (38)

LONGEST SCORING DRIVE (YARDS)

- 10/31/99 at Cincinnati (9 plays, TD) 97
- 9/3/00 at Baltimore (15 plays, TD) 96 12/5/04 vs. Pittsburgh (9 plays, FG
- 96 11/19/95 at Tampa Bay (11 plays, TD)
- 96
- 11/17/02 at Houston (6 plays, TD)
- 93 10/13/96 vs. N.Y. Jets (5 plays, TD) 93 8/31/97 at Baltimore (12 plays, TD)
- 11/9/97 vs. Kansas City (5 plays, TD) 93
- 93 11/9/03 vs. Indianapolis (7 plays, TD)

LONGEST SCORING DRIVE (PLAYS)

- 12/22/02 vs. Tennessee (85 yards, TD)
- 17 1/2/05 at Oakland (67 yards, FG
- 9/3/00 at Cleveland (68 yards, TD) 17
- 17 9/8/02 vs. Indianapolis (81 yards, TD)
- 17 10/20/02 at Baltimore (89 yards, FG)
- 16 7 times, last time 12/28/03 at Atlanta (74 yards, downs)

LONGEST SCORING DRIVE (TIME)

- 10:27 10/18/98 at Buff. (16 plays, 69 yards, TD)
- 10:18 9/3/00 at Clev. (17 plays, 68 yards, TD)
- 10:04 9/8/02 vs. Ind. (17 plays, 81 yards, TD)

SHORTEST SCORING DRIVE (YARDS)

- -7 9/10/95 at Cincinnati (5 plays, FG)
- 9/6/98 at Chicago (2 plays, FG)
- 0 9/20/98 vs. Baltimore (2 plays, FG)

SHORTEST SCORING DRIVE (TIME)

- 0:04 9/8/96 vs. Houston (1 play, 3 yards, TD) 0:06 11/12/95 vs. Seattle (2 plays, 7 yards, FG)
- 0:06 12/3/00 vs. Cleveland (1 play, 8 yards, TD)

FIRST DOWNS

MOST FIRST DOWNS

Season

- 331 1999
- 325 1996 2000
- 318 Game
 - 36 10/20/96 at St. Louis
 - 30 11/21/99 vs. New Orleans
 - 30 1/2/00 vs. Cincinnati

FEWEST FIRST DOWNS

- Season
 - 275 2002 279 2004
 - 283
- Game
 - 6 12/26/04 vs. Houston
 - 8 9/19/04 vs. Denver
 - 11/14/99 vs. Baltimore
 - 10 9/3/95 vs. Houston, 10/13/96 vs. N.Y. Jets

MOST FIRST DOWNS ALLOWED

Season

- 324 2002 320 1995
- 318 1997
- Game 29

 - 28







FEWEST FIRST DOWNS ALLOWED 29 1995				
Seasor		27	1996	
248	1999	Game		
252	2000	5	12/19/04 at Green Bay	
276 Game	2003	4 4	10/1/95 at Houston	
Game 2	12/3/00 vs. Cleveland	4	12/10/95 vs. Indianapolis 11/17/96 at Pittsburgh	
7	12/7/03 vs. Houston	4	12/6/98 vs. Detroit	
9	3 times, last 11/2/03 at Baltimore	4	11/21/99 vs. New Orleans	
		4	9/10/00 at Baltimore	
	FIRST DOWNS, BOTH TEAMS	4 4	10/12/03 vs. Miami	
Game 52	11/24/96, Jaguars (23), at Balt. (29) (OT)	4	12/7/03 vs. Houston 12/5/04 vs. Pittsburgh	
51	11/21/99, Jaguars (30), vs. N.O. (21)	4	12/12/04 vs. Chicago	
49	10/15/95, Jaguars (26), vs. Chicago (23)		_	
			ST FIRST DOWNS, PENALTY	
	ST FIRST DOWNS, BOTH TEAMS	Season 14		
Game 22	11/28/99, Jaguars (9), vs. Baltimore (13)	16	2002 2000	
24	9/3/95, Jaguars (10), vs. Houston (14)	18		
		Game		
	FIRST DOWNS RUSHING	0	In 39 games	
Seasor		MOST	FIDOT DOWNIC DUCUING ADDONIENT	
118 116	2003 1999	Season	FIRST DOWNS RUSHING, OPPONENT	
111		121	1995	
Game	1000	112		
15	12/3/00 vs. Cleveland	Game		
14	12/10/00 vs. Arizona	13		
12	In 6 games	13	12/1/02 vs. Pittsburgh	
FFWFS	T FIRST DOWNS RUSHING	FFWFS	T FIRST DOWNS RUSHING, OPPONENT	
Seasor		Season		
85	2001	72	1999	
88	2004	83	2004	
90	2004 1995	84		
90 Game	1995	84 Game	2003	
90	1995 9/22/96 at New England (OT)	84 Game 0	2003 12/12/04 vs. Chicago	
90 Game 1	1995	84 Game	2003	
90 Game 1 1 1	1995 9/22/96 at New England (OT) 11/29/98 at Cincinnati 11/14/99 vs. Baltimore 10/1/00 vs. Pittsburgh	84 Game 0 0 1 1	2003 12/12/04 vs. Chicago 12/21/03 vs. New Orleans 9/29/96 vs. Carolina 12/7/97 vs. New England	
90 Game 1 1	1995 9/22/96 at New England (OT) 11/29/98 at Cincinnati 11/14/99 vs. Baltimore	84 Game 0 0 1 1 1	2003 12/12/04 vs. Chicago 12/21/03 vs. New Orleans 9/29/96 vs. Carolina 12/7/97 vs. New England 11/7/99 at Atlanta	
90 Game 1 1 1 1	1995 9/22/96 at New England (OT) 11/29/98 at Cincinnati 11/14/99 vs. Baltimore 10/1/00 vs. Pittsburgh 11/18/01 at Pittsburgh	84 Game 0 0 1 1 1	2003 12/12/04 vs. Chicago 12/21/03 vs. New Orleans 9/29/96 vs. Carolina 12/7/97 vs. New England 11/7/99 at Atlanta 10/8/00 vs. Baltimore	
90 Game 1 1 1 1 1 1 1 MOST	1995 9/22/96 at New England (OT) 11/29/98 at Cincinnati 11/14/99 vs. Baltimore 10/1/00 vs. Pittsburgh 11/18/01 at Pittsburgh	84 Game 0 0 1 1 1	2003 12/12/04 vs. Chicago 12/21/03 vs. New Orleans 9/29/96 vs. Carolina 12/7/97 vs. New England 11/7/99 at Atlanta 10/8/00 vs. Baltimore 12/3/00 vs. Cleveland	
90 Game 1 1 1 1	1995 9/22/96 at New England (OT) 11/29/98 at Cincinnati 11/14/99 vs. Baltimore 10/1/00 vs. Pittsburgh 11/18/01 at Pittsburgh	84 Game 0 0 1 1 1 1	2003 12/12/04 vs. Chicago 12/21/03 vs. New Orleans 9/29/96 vs. Carolina 12/7/97 vs. New England 11/7/99 at Atlanta 10/8/00 vs. Baltimore	
90 Game 1 1 1 1 1 1 1 1 1 1	1995 9/22/96 at New England (OT) 11/29/98 at Cincinnati 11/14/99 vs. Baltimore 10/1/00 vs. Pittsburgh 11/18/01 at Pittsburgh FIRST DOWNS PASSING 1 1996 1999	84 Game 0 0 1 1 1 1 1 1 1 1	2003 12/12/04 vs. Chicago 12/21/03 vs. New Orleans 9/29/96 vs. Carolina 12/7/97 vs. New England 11/7/99 at Atlanta 10/8/00 vs. Baltimore 12/3/00 vs. Cleveland 11/23/03 at New York Jets FIRST DOWNS PASSING, OPPONENT	
90 Game 1 1 1 1 1 1 1 1 1 1 1 1 Seasor 208 194 193	1995 9/22/96 at New England (OT) 11/29/98 at Cincinnati 11/14/99 vs. Baltimore 10/1/00 vs. Pittsburgh 11/18/01 at Pittsburgh FIRST DOWNS PASSING	84 Game 0 0 1 1 1 1 1 Season	2003 12/12/04 vs. Chicago 12/21/03 vs. New Orleans 9/29/96 vs. Carolina 12/7/97 vs. New England 11/7/99 at Atlanta 10/8/00 vs. Baltimore 12/3/00 vs. Cleveland 11/23/03 at New York Jets	
90 Game 1 1 1 1 1 1 MOST Seasor 208 194 193 Game	1995 9/22/96 at New England (OT) 11/29/98 at Cincinnati 11/14/99 vs. Baltimore 10/1/00 vs. Pittsburgh 11/18/01 at Pittsburgh FIRST DOWNS PASSING 1 1996 1999 2000	84 Game 0 0 1 1 1 1 1 Seasor 193	2003 12/12/04 vs. Chicago 12/21/03 vs. New Orleans 9/29/96 vs. Carolina 12/7/97 vs. New England 11/7/99 at Atlanta 10/8/00 vs. Baltimore 12/3/00 vs. Cleveland 11/23/03 at New York Jets	
90 Game 1 1 1 1 1 1 MOST Seasor 208 194 193 Game 24	1995 9/22/96 at New England (OT) 11/29/98 at Cincinnati 11/14/99 vs. Baltimore 10/1/00 vs. Pittsburgh 11/18/01 at Pittsburgh FIRST DOWNS PASSING 1 1996 1999 2000 10/20/96 at St. Louis	84 Game 0 0 1 1 1 1 1 1 5 Season 193 190	2003 12/12/04 vs. Chicago 12/21/03 vs. New Orleans 9/29/96 vs. Carolina 12/7/97 vs. New England 11/7/99 at Atlanta 10/8/00 vs. Baltimore 12/3/00 vs. Cleveland 11/23/03 at New York Jets FIRST DOWNS PASSING, OPPONENT 1 2001 1997	
90 Game 1 1 1 1 1 1 MOST Seasor 208 194 193 Game	1995 9/22/96 at New England (OT) 11/29/98 at Cincinnati 11/14/99 vs. Baltimore 10/1/00 vs. Pittsburgh 11/18/01 at Pittsburgh FIRST DOWNS PASSING 1 1996 1999 2000	84 Game 0 0 1 1 1 1 1 Seasor 193	2003 12/12/04 vs. Chicago 12/21/03 vs. New Orleans 9/29/96 vs. Carolina 12/7/97 vs. New England 11/7/99 at Atlanta 10/8/00 vs. Baltimore 12/3/00 vs. Cleveland 11/23/03 at New York Jets FIRST DOWNS PASSING, OPPONENT 1 2001 1997 2002	
90 Game 1 1 1 1 1 1 1 1 1 1 1 1 1 1 1 1 1 1 1	1995 9/22/96 at New England (OT) 11/29/98 at Cincinnati 11/14/99 vs. Baltimore 10/1/00 vs. Pittsburgh 11/18/01 at Pittsburgh FIRST DOWNS PASSING 1 1996 1999 2000 10/20/96 at St. Louis 11/28/99 at Baltimore 9/3/00 at Cleveland 1/2/00 vs. Cincinnati	84 Game 0 0 1 1 1 1 1 1 Seasor 193 190 188 Game	2003 12/12/04 vs. Chicago 12/21/03 vs. New Orleans 9/29/96 vs. Carolina 12/7/97 vs. New England 11/7/99 at Atlanta 10/8/00 vs. Baltimore 12/3/00 vs. Cleveland 11/23/03 at New York Jets FIRST DOWNS PASSING, OPPONENT 1 2001 1997 2002 12/19/04 at Green Bay	
90 Game 1 1 1 1 1 Seasor 208 194 193 Game 24 20 19	1995 9/22/96 at New England (OT) 11/29/98 at Cincinnati 11/14/99 vs. Baltimore 10/1/00 vs. Pittsburgh 11/18/01 at Pittsburgh FIRST DOWNS PASSING 1 1996 1999 2000 10/20/96 at St. Louis 11/28/99 at Baltimore 9/3/00 at Cleveland	84 Game 0 1 1 1 1 1 1 Seasor 193 190 188 Game 21	2003 12/12/04 vs. Chicago 12/21/03 vs. New Orleans 9/29/96 vs. Carolina 12/7/97 vs. New England 11/7/99 at Atlanta 10/8/00 vs. Baltimore 12/3/00 vs. Cleveland 11/23/03 at New York Jets FIRST DOWNS PASSING, OPPONENT 1 2001 1997 2002 12/19/04 at Green Bay 11/24/96 at Baltimore (OT)	
90 Game 1 1 1 1 1 1 1 1 1 1 1 1 1 1 1 1 1 1 1	1995 9/22/96 at New England (OT) 11/29/98 at Cincinnati 11/14/99 vs. Baltimore 10/1/00 vs. Pittsburgh 11/18/01 at Pittsburgh FIRST DOWNS PASSING 1 1996 1999 2000 10/20/96 at St. Louis 11/28/99 at Baltimore 9/3/00 at Cleveland 1/2/00 vs. Cincinnati 10/10/04 at San Diego	84 Game 0 0 1 1 1 1 1 1 Seasor 193 190 188 Game 21 19 18	2003 12/12/04 vs. Chicago 12/21/03 vs. New Orleans 9/29/96 vs. Carolina 12/7/97 vs. New England 11/7/99 at Atlanta 10/8/00 vs. Baltimore 12/3/00 vs. Cleveland 11/23/03 at New York Jets FIRST DOWNS PASSING, OPPONENT 1 2001 1997 2002 12/19/04 at Green Bay 11/24/96 at Baltimore (OT) 9/17/95 at New York Jets	
90 Game 1 1 1 1 1 1 1 1 1 1 1 1 1 1 1 1 1 1 1	1995 9/22/96 at New England (OT) 11/29/98 at Cincinnati 11/14/99 vs. Baltimore 10/1/00 vs. Pittsburgh 11/18/01 at Pittsburgh FIRST DOWNS PASSING 1 1996 1999 2000 10/20/96 at St. Louis 11/28/99 at Baltimore 9/3/00 at Cleveland 1/2/00 vs. Cincinnati 10/10/04 at San Diego	84 Game 0 1 1 1 1 1 1 Seasor 193 190 188 Game 21	2003 12/12/04 vs. Chicago 12/21/03 vs. New Orleans 9/29/96 vs. Carolina 12/7/97 vs. New England 11/7/99 at Atlanta 10/8/00 vs. Baltimore 12/3/00 vs. Cleveland 11/23/03 at New York Jets FIRST DOWNS PASSING, OPPONENT 1 2001 1997 2002 12/19/04 at Green Bay 11/24/96 at Baltimore (OT)	
90 Game 1 1 1 1 1 1 1 1 1 1 1 1 1 1 1 1 1 1 1	1995 9/22/96 at New England (OT) 11/29/98 at Cincinnati 11/14/99 vs. Baltimore 10/1/00 vs. Pittsburgh 11/18/01 at Pittsburgh FIRST DOWNS PASSING 1 1996 1999 2000 10/20/96 at St. Louis 11/28/99 at Baltimore 9/3/00 at Cleveland 1/2/00 vs. Cincinnati 10/10/04 at San Diego	84 Game 0 1 1 1 1 1 Seasor 193 190 188 Game 21 19 18	2003 12/12/04 vs. Chicago 12/21/03 vs. New Orleans 9/29/96 vs. Carolina 12/7/97 vs. New England 11/7/99 at Atlanta 10/8/00 vs. Baltimore 12/3/00 vs. Cleveland 11/23/03 at New York Jets FIRST DOWNS PASSING, OPPONENT 1 2001 1997 2002 12/19/04 at Green Bay 11/24/96 at Baltimore (OT) 9/17/95 at New York Jets	
90 Game 1 1 1 1 1 1 1 1 1 1 1 1 1 1 1 1 1 1 1	9/22/96 at New England (OT) 11/29/98 at Cincinnati 11/14/99 vs. Baltimore 10/1/00 vs. Pittsburgh 11/18/01 at Pittsburgh FIRST DOWNS PASSING 1996 1999 2000 10/20/96 at St. Louis 11/28/99 at Baltimore 9/3/00 at Cleveland 1/2/00 vs. Cincinnati 10/10/04 at San Diego ET FIRST DOWNS PASSING 1998 1998	84 Game 0 0 1 1 1 1 1 1 1 Seasor 193 190 188 Game 21 199 18 18 FEWES Seasor	2003 12/12/04 vs. Chicago 12/21/03 vs. New Orleans 9/29/96 vs. Carolina 12/7/97 vs. New England 11/7/99 at Atlanta 10/8/00 vs. Baltimore 12/3/00 vs. Cleveland 11/23/03 at New York Jets FIRST DOWNS PASSING, OPPONENT 1 2001 1997 2002 12/19/04 at Green Bay 11/24/96 at Baltimore (OT) 9/17/95 at New York Jets 10/12/97 vs. Philadelphia T FIRST DOWNS PASSING, OPPONENT	
90 Game 1 1 1 1 1 1 1 1 1 1 1 1 1 1 1 1 1 1 1	1995 9/22/96 at New England (OT) 11/29/98 at Cincinnati 11/14/99 vs. Baltimore 10/1/00 vs. Pittsburgh 11/18/01 at Pittsburgh 11/18/01 at Pittsburgh FIRST DOWNS PASSING 1 1996 1999 2000 10/20/96 at St. Louis 11/28/99 at Baltimore 9/3/00 at Cleveland 1/2/00 vs. Cincinnati 10/10/04 at San Diego ST FIRST DOWNS PASSING	84 Game 0 0 1 1 1 1 1 1 1 MOST 193 190 188 Game 21 19 18 18 FEWES Seasor	2003 12/12/04 vs. Chicago 12/21/03 vs. New Orleans 9/29/96 vs. Carolina 12/7/97 vs. New England 11/7/99 at Atlanta 10/8/00 vs. Baltimore 12/3/00 vs. Cleveland 11/23/03 at New York Jets FIRST DOWNS PASSING, OPPONENT 1 2001 1997 2002 12/19/04 at Green Bay 11/24/96 at Baltimore (OT) 9/17/95 at New York Jets 10/12/97 vs. Philadelphia T FIRST DOWNS PASSING, OPPONENT 1 1 2000	
90 Game 1 1 1 1 1 1 1 1 1 1 1 1 1 1 1 1 1 1 1	9/22/96 at New England (OT) 11/29/98 at Cincinnati 11/14/99 vs. Baltimore 10/1/00 vs. Pittsburgh 11/18/01 at Pittsburgh FIRST DOWNS PASSING 1 1996 1999 2000 10/20/96 at St. Louis 11/28/99 at Baltimore 9/3/00 at Cleveland 1/2/00 vs. Cincinnati 10/10/04 at San Diego ST FIRST DOWNS PASSING 1 1998 1995 2002	84 Game 0 1 1 1 1 1 1 1 Seasor 193 190 188 Game 21 19 18 18 FEWES Seasor 144 159	2003 12/12/04 vs. Chicago 12/21/03 vs. New Orleans 9/29/96 vs. Carolina 12/7/97 vs. New England 11/7/99 at Atlanta 10/8/00 vs. Baltimore 12/3/00 vs. Cleveland 11/23/03 at New York Jets FIRST DOWNS PASSING, OPPONENT 1 2001 1997 2002 12/19/04 at Green Bay 11/24/96 at Baltimore (OT) 9/17/95 at New York Jets 10/12/97 vs. Philadelphia T FIRST DOWNS PASSING, OPPONENT	
90 Game 1 1 1 1 1 1 1 1 1 1 1 1 1 1 1 1 1 1 1	9/22/96 at New England (OT) 11/29/98 at Cincinnati 11/14/99 vs. Baltimore 10/1/00 vs. Pittsburgh 11/18/01 at Pittsburgh FIRST DOWNS PASSING 1996 1999 2000 10/20/96 at St. Louis 11/28/99 at Baltimore 9/3/00 at Cleveland 1/2/00 vs. Cincinnati 10/10/04 at San Diego ST FIRST DOWNS PASSING 1998 1995 2002 12/26/04 vs. Houston	84 Game 0 0 11 1 1 1 1 1 1 MOST I Seasor 193 190 188 Game 21 1 19 18 18 FEWES Seasor 144 159 Game	2003 12/12/04 vs. Chicago 12/21/03 vs. New Orleans 9/29/96 vs. Carolina 12/7/97 vs. New England 11/7/99 at Atlanta 10/8/00 vs. Baltimore 12/3/00 vs. Cleveland 11/23/03 at New York Jets FIRST DOWNS PASSING, OPPONENT 1 2001 1997 2002 12/19/04 at Green Bay 11/24/96 at Baltimore (OT) 9/17/95 at New York Jets 10/12/97 vs. Philadelphia T FIRST DOWNS PASSING, OPPONENT 1 2000 1999	
90 Game 1 1 1 1 1 1 1 1 1 1 1 1 1 1 1 1 1 1 1	9/22/96 at New England (OT) 11/29/98 at Cincinnati 11/14/99 vs. Baltimore 10/1/00 vs. Pittsburgh 11/18/01 at Pittsburgh FIRST DOWNS PASSING 1 1996 1999 2000 10/20/96 at St. Louis 11/28/99 at Baltimore 9/3/00 at Cleveland 1/2/00 vs. Cincinnati 10/10/04 at San Diego ST FIRST DOWNS PASSING 1 1998 1995 2002	84 Game 0 1 1 1 1 1 1 1 Seasor 193 190 188 Game 21 19 18 18 FEWES Seasor 144 159	2003 12/12/04 vs. Chicago 12/21/03 vs. New Orleans 9/29/96 vs. Carolina 12/7/97 vs. New England 11/7/99 at Atlanta 10/8/00 vs. Baltimore 12/3/00 vs. Cleveland 11/23/03 at New York Jets FIRST DOWNS PASSING, OPPONENT 1 2001 1997 2002 12/19/04 at Green Bay 11/24/96 at Baltimore (OT) 9/17/95 at New York Jets 10/12/97 vs. Philadelphia T FIRST DOWNS PASSING, OPPONENT 1 1 2000	
90 Game 1 1 1 1 1 1 1 1 1 1 1 1 1 1 1 1 1 1 1	1995 9/22/96 at New England (OT) 11/29/98 at Cincinnati 11/14/99 vs. Baltimore 10/1/00 vs. Pittsburgh 11/18/01 at Pittsburgh 11/18/01 at Pittsburgh FIRST DOWNS PASSING 1 1996 1999 2000 10/20/96 at St. Louis 11/28/99 at Baltimore 9/3/00 at Cleveland 1/2/00 vs. Cincinnati 10/10/04 at San Diego ST FIRST DOWNS PASSING 1 1998 1995 2002 12/26/04 vs. Houston 12/20/98 at Minnesota 9/3/95 vs. Houston 10/13/02 at Tennessee	84 Game 0 0 1 1 1 1 1 1 1 Seasor 193 190 188 Game 21 19 18 18 FEWES Seasor 144 159 Game 0	2003 12/12/04 vs. Chicago 12/21/03 vs. New Orleans 9/29/96 vs. Carolina 12/7/97 vs. New England 11/7/99 at Atlanta 10/8/00 vs. Baltimore 12/3/00 vs. Cleveland 11/23/03 at New York Jets FIRST DOWNS PASSING, OPPONENT 1 2001 1997 2002 12/19/04 at Green Bay 11/24/96 at Baltimore (OT) 9/17/95 at New York Jets 10/12/97 vs. Philadelphia T FIRST DOWNS PASSING, OPPONENT 1 2000 1999 12/3/00 vs. Cleveland	
90 Game 1 1 1 1 1 1 1 1 1 1 1 1 1 1 1 1 1 1 1	9/22/96 at New England (OT) 11/29/98 at Cincinnati 11/14/99 vs. Baltimore 10/1/00 vs. Pittsburgh 11/18/01 at Pittsburgh 11/18/01 at Pittsburgh FIRST DOWNS PASSING 1 1996 1999 2000 10/20/96 at St. Louis 11/28/99 at Baltimore 9/3/00 at Cleveland 1/2/00 vs. Cincinnati 10/10/04 at San Diego ST FIRST DOWNS PASSING 1 1998 1995 2002 12/26/04 vs. Houston 12/20/98 at Minnesota 9/3/95 vs. Houston 10/13/02 at Tennessee 12/8/02 vs. Cleveland	84 Game 0 0 11 1 1 1 1 1 1 1 MOST I Seasor 193 190 188 Game 21 19 18 18 FEWES Seasor 144 1559 Game 0 3 3 3	2003 12/12/04 vs. Chicago 12/21/03 vs. New Orleans 9/29/96 vs. Carolina 12/7/97 vs. New England 11/7/99 at Atlanta 10/8/00 vs. Baltimore 12/3/00 vs. Cleveland 11/23/03 at New York Jets FIRST DOWNS PASSING, OPPONENT 1 2001 1997 2002 12/19/04 at Green Bay 11/24/96 at Baltimore (OT) 9/17/95 at New York Jets 10/12/97 vs. Philadelphia T FIRST DOWNS PASSING, OPPONENT 1 2000 1999 12/3/00 vs. Cleveland 11/14/04 vs. Detroit 10/20/96 at St. Louis	
90 Game 1 1 1 1 1 1 1 1 1 1 1 1 1 1 1 1 1 1 1	1995 9/22/96 at New England (OT) 11/29/98 at Cincinnati 11/14/99 vs. Baltimore 10/1/00 vs. Pittsburgh 11/18/01 at Pittsburgh 11/18/01 at Pittsburgh FIRST DOWNS PASSING 1 1996 1999 2000 10/20/96 at St. Louis 11/28/99 at Baltimore 9/3/00 at Cleveland 1/2/00 vs. Cincinnati 10/10/04 at San Diego ST FIRST DOWNS PASSING 1 1998 1995 2002 12/26/04 vs. Houston 12/20/98 at Minnesota 9/3/95 vs. Houston 10/13/02 at Tennessee	84 Game 0 0 1 1 1 1 1 1 1 1 Seasor 193 190 188 Game 21 19 18 FEWES Seasor 144 159 Game 0 0 3 3 3	2003 12/12/04 vs. Chicago 12/21/03 vs. New Orleans 9/29/96 vs. Carolina 12/7/97 vs. New England 11/7/99 at Atlanta 10/8/00 vs. Baltimore 12/3/00 vs. Cleveland 11/23/03 at New York Jets FIRST DOWNS PASSING, OPPONENT 1 2001 1997 2002 12/19/04 at Green Bay 11/24/96 at Baltimore (OT) 9/17/95 at New York Jets 10/12/97 vs. Philadelphia T FIRST DOWNS PASSING, OPPONENT 1 2000 1999 12/3/00 vs. Cleveland 11/14/04 vs. Detroit 10/20/96 at St. Louis	
90 Game 1 1 1 1 1 1 1 1 1 1 1 1 1 1 1 1 1 1 1	9/22/96 at New England (OT) 11/29/98 at Cincinnati 11/14/99 vs. Baltimore 10/1/00 vs. Pittsburgh 11/18/01 at Pittsburgh 11/18/01 at Pittsburgh FIRST DOWNS PASSING 1 1996 1999 2000 10/20/96 at St. Louis 11/28/99 at Baltimore 9/3/00 at Cleveland 1/2/00 vs. Cincinnati 10/10/04 at San Diego ST FIRST DOWNS PASSING 1 1998 1995 2002 12/26/04 vs. Houston 12/20/98 at Minnesota 9/3/95 vs. Houston 10/13/02 at Tennessee 12/8/02 vs. Cleveland 9/19/04 vs. Denver	84 Game 0 0 11 1 1 1 1 1 Seasor 193 190 188 Game 21 19 18 18 FEWES Seasor 144 159 Game 0 3 3 MOST F Seasor	2003 12/12/04 vs. Chicago 12/21/03 vs. New Orleans 9/29/96 vs. Carolina 12/7/97 vs. New England 11/7/99 at Atlanta 10/8/00 vs. Baltimore 12/3/00 vs. Cleveland 11/23/03 at New York Jets FIRST DOWNS PASSING, OPPONENT 2001 1997 2002 12/19/04 at Green Bay 11/24/96 at Baltimore (OT) 9/17/95 at New York Jets 10/12/97 vs. Philadelphia T FIRST DOWNS PASSING, OPPONENT 2000 1999 12/3/00 vs. Cleveland 11/14/04 vs. Detroit 10/20/96 at St. Louis	
90 Game 1 1 1 1 1 1 1 1 1 1 1 1 1 1 1 1 1 1 1	9/22/96 at New England (OT) 11/29/98 at Cincinnati 11/14/99 vs. Baltimore 10/1/00 vs. Pittsburgh 11/18/01 at Pittsburgh 11/18/01 at Pittsburgh FIRST DOWNS PASSING 1 1996 1999 2000 10/20/96 at St. Louis 11/28/99 at Baltimore 9/3/00 at Cleveland 1/2/00 vs. Cincinnati 10/10/04 at San Diego ST FIRST DOWNS PASSING 1 1998 1995 2002 12/26/04 vs. Houston 12/20/98 at Minnesota 9/3/95 vs. Houston 10/13/02 at Tennessee 12/8/02 vs. Cleveland 9/19/04 vs. Denver FIRST DOWNS, PENALTY	84 Game 0 0 1 1 1 1 1 1 1 1 Seasor 193 190 188 Game 21 19 18 FEWES Seasor 144 159 Game 0 0 3 3 3	2003 12/12/04 vs. Chicago 12/21/03 vs. New Orleans 9/29/96 vs. Carolina 12/7/97 vs. New England 11/7/99 at Atlanta 10/8/00 vs. Baltimore 12/3/00 vs. Cleveland 11/23/03 at New York Jets FIRST DOWNS PASSING, OPPONENT 1 2001 1997 2002 12/19/04 at Green Bay 11/24/96 at Baltimore (OT) 9/17/95 at New York Jets 10/12/97 vs. Philadelphia T FIRST DOWNS PASSING, OPPONENT 1 2000 1999 12/3/00 vs. Cleveland 11/14/04 vs. Detroit 10/20/96 at St. Louis	
90 Game 1 1 1 1 1 1 1 1 1 1 1 1 1 1 1 1 1 1 1	9/22/96 at New England (OT) 11/29/98 at Cincinnati 11/14/99 vs. Baltimore 10/1/00 vs. Pittsburgh 11/18/01 at Pittsburgh 11/18/01 at Pittsburgh FIRST DOWNS PASSING 1 1996 1999 2000 10/20/96 at St. Louis 11/28/99 at Baltimore 9/3/00 at Cleveland 1/2/00 vs. Cincinnati 10/10/04 at San Diego ST FIRST DOWNS PASSING 1 1998 1995 2002 12/26/04 vs. Houston 12/20/98 at Minnesota 9/3/95 vs. Houston 10/13/02 at Tennessee 12/8/02 vs. Cleveland 9/19/04 vs. Denver FIRST DOWNS, PENALTY	84 Game 0 0 11 1 1 1 1 1 1 1 Seasor 193 190 188 Game 21 19 18 18 FEWES Seasor 144 159 Game 0 3 3 3 MOST F Seasor 26	2003 12/12/04 vs. Chicago 12/21/03 vs. New Orleans 9/29/96 vs. Carolina 12/7/97 vs. New England 11/7/99 at Atlanta 10/8/00 vs. Baltimore 12/3/00 vs. Cleveland 11/23/03 at New York Jets FIRST DOWNS PASSING, OPPONENT 1 2001 1997 2002 12/19/04 at Green Bay 11/24/96 at Baltimore (OT) 9/17/95 at New York Jets 10/12/97 vs. Philadelphia T FIRST DOWNS PASSING, OPPONENT 1 2000 1999 12/3/00 vs. Cleveland 11/14/04 vs. Detroit 10/20/96 at St. Louis	



Game

9/29/96 vs. Carolina

4 In 7 games

FEWEST FIRST DOWNS BY PENALTY, OPPONENT Season

17 1999

18 2001

Game

In 35 games U

TOTAL NET YARDS

MOST NET YARDS GAINED

Season

5.760 1996 5,690 2000 5.586 1999

Game

538 10/20/96 at St. Louis 519 9/20/98 vs. Baltimore 494 11/21/99 vs. New Orleans

FEWEST NET YARDS GAINED

Season

4.495 1995 4.840 2001 4.851 2002

Game

126 12/26/04 vs. Houston 132 11/14/99 vs. Baltimore 146 9/3/95 vs. Houston 176 9/19/04 vs. Denver

MOST NET YARDS ALLOWED

Season

5.559 1998 5.515 1995 5.335 2002

Game

533 9/25/00 at Indianapolis 485 12/1/96 vs. Cincinnati 481 11/12/95 vs. Seattle

FEWEST NET YARDS ALLOWED Season

4.334 1999 4.657 2003 4.845 2000

Game

12/3/00 vs. Cleveland 53 124 12/7/03 vs. Houston 182 11/7/99 at Atlanta

MOST NET YARDS GAINED, BOTH TEAMS Season

10.855 1996

10.773 1998 Game

907 12/1/96, Jaguars (422), vs. Cincinnati (485) 860 10/24/04, Jaguars (414) at Ind. (446) 834 11/24/96, Jaguars (374), at Balt. (460) (OT) 833 11/21/99, Jaguars (494), vs. N.O. (339)

FEWEST NET YARDS GAINED. BOTH TEAMS

Season

9.910 2001 9.920 1999

Game

374 11/14/99, Jaguars (132), vs. Balt. (242) 386 9/3/95, Jaguars (140), vs. Hou. (246) 420 10/3/99, Jaguars (204), at Pitt. (216)

PASSING

MOST NET YARDS PASSING

Season

4.110 1996 3.704 1997 3.658 2000

Game

420 10/20/96 at St. Louis 413 9/22/96 at New England (OT)

375 9/10/00 at Baltimore

FEWEST NET YARDS PASSING

Season

2.762 2002 2.790 1995 3.112 1998 Game 31

12/26/04 vs. Houston 45 9/3/95 vs. Houston 54 12/8/02 vs. Cleveland 68 10/13/02 at Tennessee

MOST NET YARDS PASSING ALLOWED Season

3.559 1998 3.512 1995

Game

440 9/25/00 at Indianapolis 359 10/24/04 at Indianapolis 356 11/24/96 at Baltimore (OT) 352 12/3/01 vs. Green Bay

FEWEST NET YARDS PASSING ALLOWED Season

2.890 1999 3.160 2000

Game

-9 12/3/00 vs. Cleveland 54 12/7/03 vs. Houston 80 9/3/95 vs. Houston

MOST NET YARDS PASSING, BOTH TEAMS Season

7.424 1996 7.208 1997 Game

669 12/1/96, Jaguars (356), vs. Cin. (313) 648 11/24/96, Jaguars (292), at Balt. (356) (OT) 10/24/04, Jaguars (286), at Ind. (359) 645 643 9/22/96, Jaguars (413), at N.E. (230) (OT)

FEWEST NET YARDS PASSING, BOTH TEAMS Season

6,026 2002 6.302 1995

Game

125 9/3/95, Jaguars (45), vs. Hou. (80) 145 12/26/04, Jaguars (31) vs. Hou. (114) 179 10/3/99, Jaguars (80), at Pitt. (99) 196 12/3/00, Jaguars (205), vs. Cle. (-9)

MOST GROSS YARDS PASSING Season

4,367

1996 3,947 2000 3.922 1997

Game

432 9/22/96 at New England (OT) 421

386





FEWES Season	T GROSS YARDS PASSING	16 16	9/22/97 vs. Pittsburgh 10/1/00 vs. Pittsburgh
3.019	2002	10	10/1/00 vs. Fillsburgii
-,		MOST	PASS COMPLETIONS
3,144	1995		
3,315	2004	Seasor	
Game		353	1996
54	12/26/04 vs. Houston	333	2000
69	9/3/95 vs. Houston	321	2001
73	12/8/02 vs. Cleveland	Game	
84	10/13/02 at Tennessee	37	10/20/96 at St. Louis
0-1	10/10/02 at 10/11/03300	36	10/10/04 at San Diego
MOST	ODOGO VADDO DACCINO ALLOWED		
	GROSS YARDS PASSING ALLOWED	30	10/15/95 vs. Chicago
Season		29	10/3/04 vs. Indianapolis
3,835	1997	29	10/8/00 vs. Baltimore
3,768	1998		
Game		FEWES	ST PASS COMPLETIONS
440	9/25/00 at Indianapolis	Seasor	1
368		268	2002
267	12/10/04 at Malanapolis	269	1998
307	12/19/04 at Green bay		
366	12/19/04 at Green Bay 11/24/96 at Baltimore (OT)	275	1995
362	12/3/01 vs. Green Bay	Game	
		7	10/13/02 at Tennessee
FEWES	T GROSS YARDS PASSING	8	9/19/04 vs. Denver
ALLOW		9	12/19/04 at Green Bay
			11/0/07 vs. Konson City
Season		9	11/9/97 vs. Kansas City
3,263	1999	9	11/8/98 vs. Cincinnati
3,385	2003	9	12/21/03 vs. New Orleans
Game			
33	12/3/00 vs. Cleveland	MOST	PASS COMPLETIONS, OPPONENT
71	12/7/03 vs. Houston	Seasor	
80		354	2001
80	3/3/33 VS. 110uSt011		
		325	1998
	PASSING ATTEMPTS	Game	
Season	1	31	11/24/96 at Baltimore (OT)
557	1996	30	
545	2000	30	10/12/98 vs. Miami
	1999	29	11/9/97 vs. Kansas City
Game	1000		Thorot vo. Harlodo ony
	10/10/04 at Can Diago	FEWE	T DACC COMPLETIONS OPPONENT
54	10/10/04 at San Diego		ST PASS COMPLETIONS, OPPONENT
52	10/20/96 at St. Louis	Seasor	
50	9/10/00 at Baltimore	258	2000
48	10/15/95 vs. Chicago	291	1996
	· ·	291	1999
FFWFS	T PASSING ATTEMPTS	Game	
Season		7	
		7	12/3/00 vs. Cleveland
462	2002	,	12/3/00 vs. Cievelanu
463	1998		
495	1995	MOST	TOUCHDOWN PASSES
Game		Seasor	1
13	10/13/02 at Tennessee	24	1998
14	12/8/02 vs. Cleveland	22	2000
15	9/29/02 vs. New York Jets	20	1997
	9/19/04 vs. Denver		
16	9/19/04 VS. Deriver	20	2001
		Game	
MOST	PASSING ATTEMPTS, OPPONENT	4	11/29/98 at Cincinnati
MOST I		4 3	11/29/98 at Cincinnati In 12 games
	· 1		
Season 577	1 1998	3	In 12 games
Season 577 544	· 1	3 MOST	In 12 games TOUCHDOWN PASSES, OPPONENT
577 544 Game	1998 2001	3 MOST Seasor	In 12 games TOUCHDOWN PASSES, OPPONENT
577 544 Game 51	1998 2001 11/10/02 vs. Washington	3 MOST Seasor 28	In 12 games TOUCHDOWN PASSES, OPPONENT 1 1995
577 544 Game 51 50	1998 2001 11/10/02 vs. Washington 11/24/96 at Baltimore (OT)	3 MOST Seasor 28 24	In 12 games TOUCHDOWN PASSES, OPPONENT 1 1995 1996
577 544 Game 51	1998 2001 11/10/02 vs. Washington	3 MOST Seasor 28 24 24	In 12 games TOUCHDOWN PASSES, OPPONENT 1 1995
577 544 Game 51 50	1998 2001 11/10/02 vs. Washington 11/24/96 at Baltimore (OT)	MOST Seasor 28 24 24 Game	In 12 games TOUCHDOWN PASSES, OPPONENT 1 1995 1996 1997
577 544 Game 51 50 50	1998 2001 11/10/02 vs. Washington 11/24/96 at Baltimore (OT) 11/9/97 vs. Kansas City	3 MOST Seasor 28 24 24	In 12 games TOUCHDOWN PASSES, OPPONENT 1 1995 1996
\$eason 577 544 Game 51 50 50 FEWES	1998 2001 11/10/02 vs. Washington 11/24/96 at Baltimore (OT) 11/9/97 vs. Kansas City	3 MOST Seasor 28 24 24 Game 5	In 12 games TOUCHDOWN PASSES, OPPONENT 1 1995 1996 1997
\$eason 577 544 Game 51 50 50 FEWES Season	1998 2001 11/10/02 vs. Washington 11/24/96 at Baltimore (OT) 11/9/97 vs. Kansas City	MOST Seasor 28 24 24 Game	In 12 games TOUCHDOWN PASSES, OPPONENT 1 1995 1996 1997 12/26/99 at Tennessee 9/10/00 at Baltimore
\$eason 577 544 \$\text{Game} 51 50 50 \$\text{FEWES} \$\text{Season} 458 \$	1998 2001 11/10/02 vs. Washington 11/24/96 at Baltimore (OT) 11/9/97 vs. Kansas City TPASSING ATTEMPTS, OPPONENT	3 MOST Seasor 28 24 24 Game 5 5	In 12 games TOUCHDOWN PASSES, OPPONENT 1 1995 1996 1997 12/26/99 at Tennessee
\$\begin{align*} \$577 \\ 544 \\ \$Game \\ 51 \\ 50 \\ 50 \end{align*} \$\begin{align*} \$FEWES \\ Season \\ 458 \\ 497 \end{align*}	1998 2001 11/10/02 vs. Washington 11/24/96 at Baltimore (OT) 11/9/97 vs. Kansas City TPASSING ATTEMPTS, OPPONENT 2000 2004	3 MOST Seasor 28 24 24 Game 5 5 4	In 12 games TOUCHDOWN PASSES, OPPONENT 1 1995 1996 1997 12/26/99 at Tennessee 9/10/00 at Baltimore In 3 games
\$\frac{577}{544}\$\$ Game \begin{array}{c} 51 \\ 50 \\ 50 \end{array}\$\$ FEWES Season 458 \\ 497 \\ 509 \end{array}\$\$	1998 2001 11/10/02 vs. Washington 11/24/96 at Baltimore (OT) 11/9/97 vs. Kansas City ST PASSING ATTEMPTS, OPPONENT 2000 2004 1995	3 MOST Seasor 28 24 24 Game 5 5 4	In 12 games TOUCHDOWN PASSES, OPPONENT 1 1995 1996 1997 12/26/99 at Tennessee 9/10/00 at Baltimore In 3 games INTERCEPTIONS THROWN
\$\begin{align*} \$577 \\ 544 \\ \$Game \\ 51 \\ 50 \\ 50 \\ \$FEWES \\ \$Season \\ 458 \\ 497 \end{align*}	1998 2001 11/10/02 vs. Washington 11/24/96 at Baltimore (OT) 11/9/97 vs. Kansas City TPASSING ATTEMPTS, OPPONENT 2000 2004	3 MOST Seasor 28 24 24 Game 5 5 4 MOST Seasor	In 12 games TOUCHDOWN PASSES, OPPONENT 1995 1996 1997 12/26/99 at Tennessee 9/10/00 at Baltimore In 3 games INTERCEPTIONS THROWN
\$\frac{577}{544}\$\$ Game \begin{array}{c} 51 \\ 50 \\ 50 \end{array}\$\$ FEWES Season 458 \\ 497 \\ 509 \end{array}\$\$	1998 2001 11/10/02 vs. Washington 11/24/96 at Baltimore (OT) 11/9/97 vs. Kansas City ST PASSING ATTEMPTS, OPPONENT 2000 2004 1995	3 MOST Seasor 28 24 24 Game 5 5 4	In 12 games TOUCHDOWN PASSES, OPPONENT 1 1995 1996 1997 12/26/99 at Tennessee 9/10/00 at Baltimore In 3 games INTERCEPTIONS THROWN
\$eason 577 544	1998 2001 11/10/02 vs. Washington 11/24/96 at Baltimore (OT) 11/9/97 vs. Kansas City ST PASSING ATTEMPTS, OPPONENT 2000 2004 1995 1996	3 MOST Seasor 28 24 24 Game 5 5 4 MOST Seasor	In 12 games TOUCHDOWN PASSES, OPPONENT 1 1995 1996 1997 12/26/99 at Tennessee 9/10/00 at Baltimore In 3 games INTERCEPTIONS THROWN
\$eason 577 544	1998 2001 11/10/02 vs. Washington 11/24/96 at Baltimore (OT) 11/9/97 vs. Kansas City ST PASSING ATTEMPTS, OPPONENT 2000 2004 1995	3 MOST Seasor 28 24 24 Game 5 5 4 MOST Seasor 20	In 12 games TOUCHDOWN PASSES, OPPONENT 1995 1996 1997 12/26/99 at Tennessee 9/10/00 at Baltimore In 3 games INTERCEPTIONS THROWN 1996

jaguars.com

10/20/96 at St. Louis 4 12/17/95 at Detroit

FEWEST INTERCEPTIONS THROWN Season

a 1997 9 2002 11 1999 11 2004

Game

Game

In 77 games

MOST INTERCEPTIONS THROWN, OPPONENT Season

19 1999 16 2004 15 2003 14 1997, 2002

FEWEST INTERCEPTIONS THROWN, OPPONENT

Season 12

2000 12 2001

MOST TIMES SACKED

Season 63 2001 57 1995 54 2000 Game

> 8 12/9/01 at Cincinnati 8 12/16/01 at Cleveland

In 3 games

MOST TIMES SACKED, OPPONENT

Season 57 1999 48

1997 43 2001

Game

9 11/7/99 at Atlanta

6 In 5 games

MOST CONSECUTIVE GAMES WITH A PASSING TOUCHDOWN

13 9/10/95 at Cin. through 12/10/95 vs. Ind. 10 10/22/00 vs. Wash. through 9/9/01 vs. Pitt. 11/25/01 vs. Balt. through 9/15/02 at K.C.

MOST CONSECUTIVE GAMES WITH A PASSING TOUCHDOWN, OPPONENT

15 9/8/96 vs. Hou. through 12/22/96 vs. Sea. 9/20/98 vs. Balt. through 12/20/98 at Minn.

MOST 300-YARD PASSING GAMES BY AN INDIVIDUAL

Season

6 1996

3 1997, 1999, 2000, 2004

MOST 300-YARD PASSING GAMES BY AN INDIVIDUAL, OPPONENT

Season

1996, 1997, 2004

RUSHING

Season 2.102 1998 2.091 1999 2.089 2002 Game

244 12/3/00 vs. Cleveland 243 12/21/03 vs. New Orleans 240 11/19/00 at Pittsburgh 239 11/14/04 vs. Detroit

FEWEST RUSHING YARDS

Season 1.600 2001 1.650 1996 1.705 1995 Game

> 26 10/1/00 vs. Pittsburgh 29 9/29/96 at New England (OT)

39 10/31/04 at Houston 40 9/22/97 vs. Pittsburgh

MOST RUSHING YARDS ALLOWED Season

2.071 2002 2,003 1995 2.000 1998 Game

246 11/12/95 vs. Seattle 219 12/1/02 vs. Pittsburgh 219 12/26/04 vs. Houston 209 10/1/00 vs. Pittsburgh

FEWEST RUSHING YARDS ALLOWED

Season 1,406 2003 1 444 1999 1.611 2001 Game

28 12/23/01 at Minnesota 31 12/12/04 vs. Chicago 36 10/6/96 at New Orleans 37 12/3/01 vs. Green Bay

MOST RUSHING YARDS, BOTH TEAMS Season

4,160 2002 4,102 1998 3,717 2000 Game

> 407 11/12/95, Jaguars (161), vs. Seattle (246) 387 11/19/00, Jaguars (240), at Pittsburgh (147) 334 12/28/98, Jaguars (129), vs. Pittsburgh (205)

FEWEST RUSHING YARDS, BOTH TEAMS Season

3,211 2001 3,431 1996 3,454 1997 Game

99 12/3/01, Jaguars (62), vs. Green Bay (37) 122 12/9/01, Jaguars (62), at Cincinnati (60) 131 12/12/04, Jaguars (90) vs. Chicago (31)

132 10/31/04, Jaguars (39) at Houston (93) 11/14/99, Jaguars (47), vs. Baltimore (88) 135 135 9/10/00, Jaguars (46), at Baltimore (89)

MOST RUSHING ATTEMPTS Season

514 1999 487 1998 481 2000, 2003

Game

50 47

46 45





	45 45	12/10/00 vs. Arizona 12/21/03 vs. New Orleans	Season	
	FEWE	T DUCUINO ATTEMPTO	20	1997
	FEWES Seasor	T RUSHING ATTEMPTS	20 19	1999 1998
	372	2001	19	2002
	410	1995	Game	2002
	431	1996	5	10/12/97 vs. Philadelphia
	Game		5	12/3/00 vs. Cleveland
	11	9/22/96 at New England (OT)	4	9/7/97 vs. New York Giants
	11	10/26/03 vs. Tennessee	4	9/29/02 vs. New York Jets
	12	10/31/04 at Houston	MOOT	TOUGUDOWNS SOORED DUSUNO
	14	11/4/01 at Tennessee	OPPON	TOUCHDOWNS SCORED RUSHING, NENT
	MOST	RUSHING ATTEMPTS, OPPONENT	Season	
	Seasor		17	1995
	504	1995	15	2001
	487	2002	Game	44/40/05 0
	Game 44	40/4/00 va Dittahurah	4	11/12/95 vs. Seattle
	44	10/1/00 vs. Pittsburgh 12/26/04 vs. Houston	3	In 5 games
	42	9/28/97 at Washington	MOST	100-YARD RUSHING GAMES BY AN
	42	11/25/01 vs. Baltimore	INDIVID	
		11/20/01 101 24.1	Season	1
	FEWES	T RUSHING ATTEMPTS, OPPONENT	9	2000
	Seasor	ì	8	1998
	373	1999	7	2003
	436	2000		400 VARR RUGUING CAMES BY AN
	Game	44/7/00 -+ 44		100-YARD RUSHING GAMES BY AN
	11 13	11/7/99 at Atlanta 10/5/03 vs. San Diego	Seasor	DUAL, OPPONENT
	13	12/12/04 vs. Chicago	6	1998
	17	12/12/04 vs. Officago	5	2002
	HIGHE	ST RUSHING AVERAGE		
	Seasor			CONSECUTIVE GAMES WITH A
	4.59	2002		NG TOUCHDOWN
	4.32	1998	8	11/21/99 vs. N.O. through 9/3/00 at Clev.
	4.31	2003	7	9/8/02 vs. Ind. through 10/27/02 vs. Hou.
	Game 8.09	10/12/09 vs. Miomi (22 ott. 196 vords)	MOST	CONSECUTIVE GAMES WITH A
	7.00	10/12/98 vs. Miami (23 att., 186 yards) 12/30/01 vs. K.C. (26 att., 182 yards)		NG TOUCHDOWN, OPPONENT
	6.67	11/19/00 at Pittsburgh (36 att., 240 yards)	7	10/28/01 at Balt. through 12/9/01 at Cin.
	0.07	: 1, 10,00 at 1 1100 at g. 1 (00 at 11, 2 10 yar ab)	7	11/17/02 vs. Wash. through 12/29/02 at Ind.
	LOWES	ST RUSHING AVERAGE		, and the second
	Seasor			RECEIVING
	3.79	1997	MOOT	
	3.83	1996		RECEPTIONS
	4.07 Game	1999	Season 353	1996
7	1.53	9/22/97 vs. Pitt. (26 att., 40 yards)	333	2000
	1.63	10/1/00 vs. Pitt. (16 att., 26 yards)	321	2001
5	1.81	11/14/99 vs. Balt. (26 att., 47 yards)	Game	
•		(,	37	10/20/96 at St. Louis
9		ST RUSHING AVERAGE, OPPONENT	36	10/10/04 at San Diego
4	Seasor		30	10/15/95 vs. Chicago
5	4.44	1998	29	10/3/04 vs. Indianapolis
	4.25 Game	2002	29	10/8/00 vs. Baltimore
	6.63	10/6/02 vs. Phil. (30 att., 199 yards)	MOST	RECEPTIONS, OPPONENT
	6.15	11/12/95 vs. Sea. (40 att., 246 yards)	Season	
	30	(10 am, 210 yardo)	354	2001
	LOWE	T DI ISUING AVEDAGE ODDONENT	325	1998

LOWEST RUSHING AVERAGE, OPPONENT Season 3.18 3.43 2003 2001 Game 9/14/03 vs. Buffalo (32 att., 43 yards) 12/9/01 vs. Green Bay (21 att., 37 yards) 1.34 1.76

FEWEST RECEPTIONS Season

11/24/96 at Baltimore (OT)

12/19/04 at Green Bay

10/12/98 vs. Miami

1998

268 2002 269 1998 275 1995

325

31

30

30

Game

THE STATE OF THE S
THE STATE OF THE S

Game

- 10/13/02 at Tennessee
- 8 9/19/04 vs. Denver 9 12/19/04 at Green Bay
- 9 11/9/97 vs. Kansas City
- 11/8/98 vs. Cincinnati 12/21/03 vs. New Orleans

FEWEST RECEPTIONS, OPPONENT

Season

9

- 258 2000
- 291 1996, 1999

Game

- 7 11/17/96 at Pittsburgh
- 12/3/00 vs. Cleveland

MOST RECEIVING YARDS

Season

- 1996 4.367 3.947 2000
- 3,922 1997

Game

- 432 9/22/96 at New England (OT)
- 421 10/20/96 at St. Louis
- 386 9/10/00 at Baltimore

MOST RECEIVING YARDS, OPPONENTS Season

- 3.835 1997
- 3.768 1998
- Game
 - 440 9/25/00 at Indianapolis 368 10/24/04 at Indianapolis
 - 367 12/19/04 at Green Bay
 - 366 11/24/96 at Baltimore (OT)
 - 362 12/3/01 vs. Green Bay

FEWEST RECEIVING YARDS

Season

- 3.019 2002 3,144 1995
- 3.315 2004 3.343 1998

Game

- 54 12/26/04 vs. Houston 69 9/3/95 vs. Houston
- 73 12/8/02 vs. Cleveland
- 10/13/02 at Tennessee

FEWEST RECEIVING YARDS, OPPONENT

Season

- 3,263 1999 3,385 2003
- 3.407 2000
- Game 33 12/3/00 vs. Cleveland 71
 - 12/7/03 vs. Houston 80 9/3/95 vs. Houston

MOST RECEIVING TOUCHDOWNS

Season

- 24 1998
- 22 2000
- 20 1997
- 20 2001

Game

- 11/29/98 at Cincinnati
- 3 In 12 games

MOST RECEIVING TOUCHDOWNS, OPPONENT

Season

- 28 1995 24 1996
- 24 1997

Game

- 5 12/26/99 at Tennessee
- 9/10/00 at Baltimore
- In 3 games

HIGHEST RECEIVING AVERAGE

Season

- 1997 12.5
- 12.4 1996 1998
- 12.4 Game

- 22.1 11/9/97 vs. Kansas City (9 for 199)
- 19.2 12/28/98 vs. Pittsburgh (10 for 192)

HIGHEST RECEIVING AVERAGE, OPPONENT Season

- 13.2 2000 1996
- 12.2 Game
 - 20.4 11/16/97 vs. Tennessee (9 for 184) 19.4 11/15/98 vs. Tampa Bay (10 for 194)

MOST 100-YARD RECEIVING GAMES BY AN INDIVIDUAL

Season

- 12 1999 12 2000
- 9 1996

PUNTING

MOST PUNTS

Season

- 85 1998
- 84 2004 82
- 1995, 2001 Game
 - 9 10/29/95 at Pittsburgh
 - 9 11/14/99 vs. Baltimore
 - 9 9/25/00 at Indianapolis
 - 9 9/19/04 vs. Denver

FEWEST PUNTS

Season

- 66 1997
- 69 1996, 2003
- Game
 - Λ 10/20/96 at St. Louis

MOST PUNTING YARDS

Season

- 3.824 1998 3.592 2004
- 3,591 1995 3.583 2002

Game

- 397 9/19/04 vs. Denver (9 punts)
- 389 9/25/00 at Indianapolis (9 punts)
- 388 10/8/95 vs. Pittsburgh (8 punts)

FEWEST PUNTING YARDS

Game

- 0 10/20/96 at St. Louis (0 punts) 33
- 36
- 38







MOST PUNTS, OPPONENT

Season 96 1999

90 2000

Game

12 12/3/00 vs. Cleveland 10 9/20/98 vs. Baltimore 10 12/7/03 vs. Houston

FEWEST PUNTS. OPPONENT Season

61 1995 65 2002

Game

10/15/95 vs. Chicago 12/17/95 at Detroit 1 1 10/13/02 at Tennessee 12/1/02 vs. Pittsburgh

MOST PUNTING YARDS, OPPONENT

Season 3,976 1999

3.822 2000

Game

517 12/3/00 vs. Cleveland (12 punts) 491 9/20/98 vs. Baltimore (10 punts)

FEWEST PUNTING YARDS, OPPONENT Game

28 12/17/95 at Detroit (1 punt)

29 10/15/95 vs. Chicago (1 punt)

MOST PUNTS, BOTH TEAMS Game

18 9/20/98, Jaguars (8), vs. Baltimore (10) 18 11/14/99, Jaguars (9), vs. Baltimore (9) 17 9/3/95, Jaguars (8), vs. Houston (9) 17 12/3/00, Jaguars (5), vs. Cleveland (12)

FEWEST PUNTS, BOTH TEAMS Game

2 10/15/95, Jaguars (1), vs. Chicago (1)

3 9/8/96, Jaguars (1), vs. Houston (2) 9/22/97, Jaguars (1), vs. Pittsburgh (2)

3

HIGHEST PUNTING AVERAGE

Season

52.3

45.0 1998 (85 punts) 44.9 1997 (66 punts) 44.2 2002 (81 punts)

Game (minimum 4 punts)

53.8 10/19/97 at Dallas (5 punts)

53.2 9/29/02 vs. New York Jets (5 punts)

HIGHEST PUNTING AVERAGE, OPPONENT Season

44.1 2004 (74 punts) 43.5 1998 (78 punts)

42.5 2000 (90 punts)

Game (minimum 4 punts) 57.5 11/4/01 at Tennessee (4 punts) 52.7 12/2/99 vs. Pittsburgh (6 punts)

PUNT RETURNS

9/26/04 at Tennessee (4 punts)

MOST PUNT RETURNS Season 46 2000 45 1998 45

Game

12/3/00 vs. Cleveland

6 in 4 games

MOST PUNT RETURN YARDS

Season

581 1998 462 1999 412 1997

Game

134 9/13/98 vs. Kansas City

82 9/24/95 vs. Green Bay 78 9/19/04 vs. Denver

HIGHEST PUNT RETURN AVERAGE

Season

1998 (45 for 581 yards) 12.9 11.4

1997 (36 for 412 yards) 2002 (28 for 311 yards) 11.1 2003 (34 for 376 vards) 11.1

Game (minimum 4 returns)

20.5 9/24/95 vs. Green Bay (4 for 82 yards) 10/6/96 at New Orleans (4 for 70 yards) 17.5

MOST PUNT RETURNS, OPPONENT Season

45 1995 44 1996

Game

6 9/29/96 vs. Carolina

6 11/17/96 at Pittsburgh

9/17/00 vs. Cincinnati 6 6 9/7/03 at Carolina

11/14/04 vs. Detroit 6

MOST PUNT RETURN YARDS, OPPONENT Season

478

429 2004

2000

420 2003 Game

199 11/14/04 vs. Detroit

102 9/7/03 at Carolina

87 12/17/00 at Cincinnati

87 9/23/01 vs. Tennessee

HIGHEST PUNT RETURN AVERAGE, OPPONENT

Season

12.6 2000 (38 for 478 yards) 2004 (38 for 429 yards) 11.3 10.5 2003 (40 for 420 yards)

Game (minimum 4 returns)

33.2 11/14/04 vs. Detroit (6 for 199 yards) 17.4 9/23/01 vs. Tennessee (5 for 87 yards)

17.0 9/7/03 at Carolina (6 for 102 yards)

KICKOFF RETURNS

MOST KICKOFF RETURNS Season

74 1995

67 1996, 2003

62 2000, 2002

Game

9 12/17/95 at Detroit

11/12/95 vs. Seattle, 12/1/02 vs. Pittsburgh

MOST KICKOFF RETURN YARDS Season

1,532 1995



1,463	1996	20	1996
1,366	1998	17	2003
Game		Game	
223	10/25/98 at Denver	5	10/20/96 at St. Louis
209	12/17/95 at Detroit	4	12/17/95 at Detroit
198	12/26/99 at Tennessee		

HIGHEST KICKOFF RETURN AVERAGE

Season

22.4 1998 (61 for 1,366 yards) 1996 (67 for 1,463 yards) 21.8

Game (minimum 4 returns)

33.5 10/6/96 at New Orleans (4 for 134 yards) 32.0 12/26/99 at New Orleans (6 for 192 yards)

MOST TOUCHDOWNS, KICKOFF RETURN Game

12/3/95 at Denver

1 12/7/97 vs. New England 12/26/99 at Tennessee 1 11/18/01 at Pittsburgh

MOST KICKOFF RETURNS, OPPONENT Season

77 1997

76 1998

Game 9 9/10/00 at Baltimore

9 12/3/00 vs. Cleveland 12/10/00 vs. Arizona

MOST KICKOFF RETURN YARDS, OPPONENT Season

1.858 1998 1,730 1997 Game

235 12/10/00 vs. Arizona 198 12/6/98 vs. Detroit

HIGHEST KICKOFF RETURN AVERAGE. OPPONENT Season

24.4 1998 (76 for 1,858 yards) 23.7 1995 (54 for 1,278 yards)

Game (minimum 4 returns)

39.4 9/6/98 at Chicago (5 for 197 yards) 36.3 11/28/99 at Baltimore (4 for 145 yards)

MOST TOUCHDOWNS, KICKOFF RETURN, OPPONENT

Game

12/10/95 vs. Indianapolis

1 9/6/98 at Chicago

12/23/00 at New York Giants

INTERCEPTIONS

MOST INTERCEPTIONS

2003

Season

19 1999 16 2004

15 Game

11/26/95 vs. Cin.: 12/24/95 vs. Clev.: 8/31/97 at Balt.; 9/12/99 vs. S.F.; 11/7/99 at Atl.; 10/8/00 vs. Balt.; 11/10/02 vs. Wash.; 12/19/04 at GB.; 1/2/05 at Oak.

MOST INTERCEPTIONS, OPPONENT Season

MOST INTERCEPTION RETURN YARDS

Season 330 1999 193 2002 155 1995

Game

90 9/12/99 vs. San Francisco (3 ints) 69 1/2/00 vs. Cincinnati (2 ints)

MOST INTERCEPTION RETURN YARDS, OPPONENT

Season

370 1996 299 2001

Game

177 10/20/96 at St. Louis (5 interceptions) 132 11/22/98 at Pittsburgh (3 interceptions)

MOST INTERCEPTIONS RETURNED FOR A TD Season

3 1999 1 1995

Game

1 10/22/95 at Cleveland 9/12/99 vs. San Francisco 9/26/99 vs. Tennessee 1 11/28/99 at Baltimore

MOST INTERCEPTIONS RETURNED FOR A TOUCHDOWN, OPPONENT Season

3 1996

> 3 1998

Game 2

11/22/98 at Pittsburgh In 10 games

PENALTIES

MOST PENALTIES

Season

127 1996 121 1995 121 1998

Game

17 9/22/96 at New England (OT) 15 10/13/96 vs. New York Jets

FEWEST PENALTIES

Season

89 2002 90 1999

Game

0 12/1/02 vs. Pittsburgh

12/22/96 vs. Atlanta, 9/3/00 at Cleveland

MOST YARDS PENALIZED

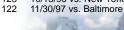
Season

1,006 1996 970 1995

Game

148

123







FEWEST YARDS PENALIZED

Season 685 2002

703 2000

Game

0 12/1/02 vs. Pittsburgh 3 12/22/96 vs. Atlanta

MOST PENALTIES, OPPONENT

Season

118 2004 1998

109 Game

14 11/26/95 vs. Cincinnati 13 12/12/04 vs. Chicago

12 12/19/04 at Green Bay

10/24/04 at Indianapolis

FEWEST PENALTIES, OPPONENT

Season

90 1997 93 1999

Game

12/15/97 at Buffalo

SACKS

MOST SACKS

Season

57 1999 48 1997

43 2001

Game

6

9 11/7/99 at Atlanta

In 4 games MOST SACKS, OPPONENT

Season

2001 63

57 1995

Game

8 12/9/01 at Cincinnati

12/16/01 at Cleveland

MOST CONSECUTIVE GAMES WITH NO SACKS ALLOWED

9/26/99 vs. Tenn.; 10/29/00 at Dal.; 12/10/00 vs. Ariz.; 9/15/02 at K.C.; 9/28/03 at Hou.; 11/9/03 at Ind.; 11/30/03 vs. T.B.

OPPONENTS RECORDS / REGULAR SEASON

PASSING

MOST YARDS PASSING

- Peyton Manning, Indianapolis (9/25/00, 23 of 36)
- 368 Peyton Manning, Indianapolis (10/24/04, 27 of 39)
- 367 Brett Favre, Green Bay (12/19/04, 30 of 44)
- 366 Vinny Testaverde, Baltimore (11/24/96, 31 of 50)
- 362 Brett Favre, Green Bay (12/3/01, 24 of 42)

MOST PASS ATTEMPTS

- Vinny Testaverde, Balt. (11/24/96)
- 50 Rich Gannon, K.C. (11/9/97)
- 50 Shane Matthews, Wash. (11/10/02)
- 49 Dan Marino, Miami (10/12/98)
- 48 Jon Kitna, Cin. (11/11/01) 48 Donovan McNabb, Phil. (10/6/02)

MOST PASS COMPLETIONS

- 31 Vinny Testaverde, Baltimore (11/24/96)
- 30 Brett Favre, Green Bay (12/19/04)
- 30 Dan Marino, Miami (10/12/98)
- 29 Rich Gannon, Kansas City (11/9/97)
- 28 4 times, last Peyton Manning, Indianapolis (11/9/03)

MOST CONSECUTIVE PASS COMPLETIONS

- Rodney Peete, Philadelphia (10/12/97) 13
 - 9 Neil O'Donnell, Pittsburgh (10/29/95)
 - 9 David Carr, Houston (11/17/02)
 - Tim Couch, Cleveland (12/8/02)

MOST TOUCHDOWN PASSES

- Steve McNair, Tennessee (12/26/99)

MOST PASSES HAD INTERCEPTED

- 3 Jeff Blake, Cincinnati (11/26/95)
- 3 Vinny Testaverde, Cleveland (12/24/95)
- 3 Vinny Testaverde, Baltimore (8/31/97)
- 3 Brett Favre, Green Bay (12/19/04)
- Kerry Collins, Oakland (1/2/05)

LONGEST PASS PLAYS

- 79t Trent Dilfer (Tampa Bay) to Reidel Anthony (11/15/98)
- 77t Brad Johnson (Washington) to Albert Connell (10/22/00)
- 76t Peyton Manning (Indianapolis) to Marvin Harrison (9/25/00)
- 70 Peyton Manning (Indianapolis) to Marcus Pollard (11/9/03)
- 68t Jeff Blake (Cincinnati) to Carl Pickens (9/10/95)

RUSHING

MOST RUSHING YARDS

- 176 Shawn Alexander, Seattle (10/7/01), 31 attempts
- 165 Eddie George, Tennessee (10/16/00), 30 attempts
- 160 Anthony Thomas, Chicago (1/6/02), 33 attempts
- 158 Domanick Davis, Houston (12/26/04), 31 attempts
- 143 Eddie George, Houston (9/8/96), 17 attempts

MOST RUSHING ATTEMPTS

- 36 Terry Allen, Washington (9/28/97), 122 yards
- 33 Anthony Thomas, Chicago (1/6/02), 160 yards
- 31 Terrell Davis, Denver (10/25/98), 136 yards
- 31 Shawn Alexander, Seattle (10/7/01), 176 yards
- 31 Eddie George, Tennessee (10/13/02), 113 yards



31 Domanick Davis. Houston (12/26/04), 158 yards

MOST RUSHING TOUCHDOWNS

- Terrell Davis, Denver (10/25/98)
- Travis Henry, Buffalo (9/14/03)
- 2 Errict Rhett, Tampa Bay (11/19/95)
- 2 Barry Sanders, Detroit (12/17/95)
- 2 Ki-Jana Carter, Cincinnati (10/27/96)
- 2 Ricky Williams, New Orleans (11/21/99)
- 2 Jerome Bettis, Pittsburgh (10/1/00)
- 2 Stephen Davis, Washington (10/22/00)
- 2 Kordell Stewart, Pittsburgh (11/19/00)
- 2 Shawn Alexander, Seattle (10/7/01)
- Steve McNair, Tennessee (11/4/01)
- 2 Jason Brookins, Baltimore (11/25/01)
- 2 Tiki Barber, N.Y. Giants (11/3/02)
- David Carr, Houston (11/17/02)
- Eddie George, Tennessee (12/22/02)

LONGEST RUN FROM SCRIMMAGE

- 86t Joey Galloway, Seattle (11/12/95)
- Eddie George, Houston (9/8/96) 76 Corev Dillon, Cincinnati (11/29/98)
- LONGEST TOUCHDOWN RUNS FROM
- SCRIMMAGE 86t Joey Galloway, Seattle (11/12/95)
 - 45t Kordell Stewart, Pittsburgh (11/19/00) 44t Tiki Barber, N.Y. Giants (11/3/02)

RECEIVING

MOST RECEPTIONS

- 14 Tim Brown, Oakland (12/21/97)
- 14 David Boston, San Diego (10/5/03)
- 12 Wayne Chrebet, N.Y. Jets (10/13/96)
- 11 Yancy Thigpen, Pittsburgh (10/26/97)
- Javon Walker, Green Bay (12/19/04) 11

MOST RECEIVING YARDS

- 211 Albert Connell, Washington (10/22/00), 7 receptions
- 196 Yancey Thigpen, Pittsburgh (10/26/97) 11 receptions
- 193 Amani Toomer, N.Y. Giants (12/23/00), 8 receptions
- 181 David Boston, San Diego (10/5/03), 14 receptions

MOST RECEIVING TOUCHDOWNS

- Curtis Conway, Chicago (10/15/95)
- 3 Carl Pickens, Cincinnati (12/1/96)
- 3 Irving Fryar, Philadelphia (10/12/97)
- 3 Albert Connell, Washington (10/22/00)

LONGEST RECEPTIONS

- 79t Reidel Anthony (Tampa Bay) from Trent Dilfer (11/15/98)
- 77t Albert Connell (Washington) from Brad Johnson (10/22/00)
- 76t Marvin Harrison (Indianapolis) from Peyton Manning (9/25/00)
- 70 Marcus Pollard (Indianapolis) from Peyton Manning (11/9/03)
- 68t Carl Pickens (Cincinnati) from Jeff Blake (9/10/95)

TOTAL YARDS FROM SCRIMMAGE

(rushing and receiving)

212 Terrell Davis, Denver (10/25/98), 136 rushing, 76 receiving

211 Albert Connell, Washington (10/22/00), 0 rushing, 211 receiving

207 Eddie George, Tennessee (10/16/00), 165 rushing, 42 receiving

200 Joey Galloway, Seattle (11/12/95), 86 rushing, 114 receiving

196 Yancey Thigpen, Pittsburgh (10/26/97), 0 rushing, 196 receiving

COMBINED YARDS

(rushing/receiving/returns)

269 Reidel Anthony, Tampa Bay (11/15/98) 0 rushing, 126 receiving, 143 returns

257 Eddie Drummond, Detroit (11/14/04), 0 rushing, 0 receiving, 257 returns

237 Joey Galloway, Seattle (11/12/95), 86 rushing, 114 receiving, 37 returns

216 Tim Dwight, Atlanta (11/7/99). 0 rushing, 47 receiving, 169 returns

215 Jermaine Lewis, Baltimore (8/31/97), 5 rushing, 73 receiving, 137 returns

212 Terrell Davis, Denver (10/25/98), 136 rushing, 76 receiving, 0 returns

PUNTING

MOST PUNTS

- 12 Chris Gardocki, Cleveland, (12/3/00), 517 yards
- 10 Kyle Richardson, Baltimore (9/20/98), 491 yards

HIGHEST GROSS PUNTING AVERAGE (minimum 4 punts)

- 57.5 Craig Hentrich, Tenn. (11/4/01), 4 punts
- 52.7 Josh Miller, Pittsburgh (12/2/99), 6 punts
- 50.8 Chris Gardocki, Clev. (9/3/00), 5 punts

LONGEST PUNTS

- 80 Brian Moorman, Buff. (9/12/04), net 68
- 75 Josh Miller, Pittsburgh (12/2/99), net 55
- Josh Miller, Pittsburgh (10/26/97), net 72 72
 - 70 Sean Landeta, St. L. (10/20/96), net 50

MOST PUNTS INSIDE THE 20

- Rich Camarillo, Hou. (9/3/95), 9 punts
- 5 Josh Miller, Pitt. (11/18/01), 8 punts

PUNT RETURNS

MOST PUNT RETURNS

- Craig Yeast, Cincinnati (9/17/00)
- 6 Steve Smith, Carolina (9/7/03)
- 6 Eddie Drummond, Detroit (11/14/04)
- 5 By 8 players

MOST PUNT RETURN YARDS

199 Eddie Drummond, Detroit (11/14/04), 6 returns

102 Steve Smith, Carolina (9/7/03), 6 returns 87

Peter Warrick, Cin. (12/17/00), 3 returns





LONGEST PUNT RETURNS

- 83t Eddie Drummond, Detroit (11/14/04)
- 82t Peter Warrick, Cincinnati (12/17/00) 55t Eddie Drummond, Detroit (11/14/04)
- Eddie Drummond, Detroit (11/14/04)
 Aaron Glenn, Houston (10/27/02),
 (after throwback from Jabar Gaffney)
- 43 Charlie Rogers, Seattle (11/12/00)
- 43 Raymond Jackson, Cleveland (9/30/01)

HIGHEST PUNT RETURN AVERAGE (minimum 3 returns)

- 33.2 Eddie Drummond, Detroit (11/14/04), 6 for 199 yards
- 29.0 Peter Warrick, Cincinnati (12/17/00), 3 for 87 yards
- 23.3 Dave Meggett, New England (9/22/96), 3 for 70 yards
- 17.0 Steve Smith, Carolina (9/7/03), 6 for 102 yards

MOST FAIR CATCHES

- 3 Derrick Mason, Tennessee (12/26/99)
- 3 Peter Warrick, Cincinnati (11/11/01)
- 3 Jermaine Lewis, Baltimore (11/25/01)
- 3 Jermaine Lewis, Houston (11/17/02)
- Nate Clements, Buffalo (9/12/04)

KICKOFF RETURNS

MOST KICKOFF RETURNS

- 8 MarTay Jenkins, Arizona (12/10/00), 193 yards
- 8 Nate Jacquet, Minnesota (12/23/01), 155 yards
- 7 Reidel Anthony, Tampa Bay (11/15/98), 143 yards
- 7 Corey Harris, Baltimore (9/10/00), 153 yards

MOST KICKOFF RETURN YARDS

- 197 Glyn Milburn, Chicago (9/6/98), 5 returns
- 193 MarTay Jenkins, Arizona (12/10/00), 8 returns
- 175 Terry Fair, Detroit (12/6/98), 5 returns

MOST KICKOFF RETURN TOUCHDOWNS 1 Aaron Bailey, Indianapolis

- (12/10/95), 95 yards
- Glyn Milburn, Chicago (9/6/98), 88 yards
 Jason Sehorn, N.Y. Giants (12/23/00),
 - 38 yards (onside kick)

LONGEST KICKOFF RETURNS

- 95t Aaron Bailey, Indianapolis (12/10/95)
- 88t Glyn Milburn, Chicago (9/6/98)
- 85 David Dunn, Cincinnati (11/23/97)

HIGHEST KICKOFF RETURN AVERAGE (minimum 3 returns)

- 43.3 Corey Harris, Baltimore (11/28/99), 3 for 130 yards
- 39.4 Glyn Milburn, Chicago (9/6/98), 5 for 197 yards
- 37.7 Will Blackwell, Pittsburgh (9/22/97), 4 for 151 yards

INTERCEPTIONS

MOST INTERCEPTIONS

3 Samari Rolle, Tennessee (12/26/99)

- Marcus Robertson, Houston (9/8/96)
- 2 Anthony Parker, St. Louis (10/20/96)
- 2 Keith Lyle, St. Louis (10/20/96)
- 2 Dewayne Washington, Pittsburgh (11/22/98)
- 2 Samari Rolle, Tennessee (11/26/00)
- 2 Anthony Henry, Cleveland (12/16/01)
- 2 Kenny Wright, Houston (9/28/03)
- 2 Sam Madison, Miami (10/12/03)
- 2 Tyrone Poole, New England (12/14/03)

MOST INTERCEPTION RETURN YARDS

- 130 Dewayne Washington, Pitt. (11/22/98)
- 106 Anthony Parker, St. Louis (10/20/96)
- 97 Anthony Henry, Cleveland (12/16/01)

LONGEST INTERCEPTION RETURN

- 97t Anthony Henry, Cleveland (12/16/01)
- 92t Anthony Parker, St. Louis (10/20/96)
- 78t Dewayne Washington, Pitt. (11/22/98)

INTERCEPTIONS RETURNED FOR A TD

2 Dewayne Washington, Pitt. (11/22/98)

SACKS

MOST SACKS

- 3.0 Hugh Douglas, N.Y. Jets (9/17/95)
- 3.0 Bennie Thompson, Baltimore (11/10/96)
- 3.0 Chad Brown, Pittsburgh (11/17/96)
- Michael McCrary, Seattle (12/15/96)
- 3.0 Trevor Pryce, Denver (12/13/99)
- 3.0 Jevon Kearse, Tennessee (11/4/01)3.0 Justin Smith. Cincinnati (12/9/01)
- 3.0 Jamir Miller, Cleveland (12/16/01)
- 3.0 Mike Rucker, Carolina (9/7/03)
- 3.0 Adewale Ogunleye, Miami (10/12/03)

TACKLES

MOST TACKLES

- 15 Keith Brooking, Atlanta (12/28/03)
- 14 Roman Phifer, St. Louis (10/20/96)
- 14 Anthony Parker, St. Louis (10/20/96)
- 14 Ray Lewis, Baltimore (1/2/03)
- 14 Lance Briggs, Chicago (12/12/04)

FUMBLES

MOST FORCED FUMBLES

- 2 Tony Parrish, Chicago (9/6/98)
- 2 John Randle, Minnesota (12/20/98)
- 2 Jamie Sharper, Baltimore (9/10/00)

MOST FUMBLE RECOVERIES

- 2 Bobby Houston, N.Y. Jets (9/17/95)
- 2 Samari Rolle, Tennessee (9/23/01)
- 2 Kimo von Oelhoffen, Pittsburgh (11/18/01)

SCORING

POINTS

- 19 Jeff Reed, Pittsburgh, (12/1/02), 6 FGs, 1 XP
- 18 Curtis Conway, Chicago (10/15/95), 3 TDs
- 18 Joey Galloway, Seattle (11/12/95), 3 TDs
- 18 Carl Pickens, Cincinnati (12/1/96), 3 TDs
- 18 Irving Fryar, Philadelphia (10/12/97), 3 TDs
- 18 Terrell Davis, Denver (10/25/98), 3 TDs
- 18 Albert Connell, Washington (10/22/00),
- 18 Travis Henry, Buffalo (9/14/03), 3 TDs

TOUCHDOWNS

- Curtis Conway. Chic. (10/15/95). 3 rec.
- 3 Joey Galloway, Sea. (11/12/95), 1 rush., 2 rec.
- Carl Pickens, Cin. (12/1/96), 3 rec.
- 3 Irving Fryar, Phil. (10/12/97), 3 rec. 3 Terrell Davis, Den. (10/25/98), 3 rush.
- Albert Connell, Wash. (10/22/00), 3 rec.
- Travis Henry, Buffalo (9/14/03), 3 rush.

FIELD GOALS

- Jeff Reed, Pittsburgh, (12/1/02)
- Adam Vinatieri, N.E. (9/22/96) (OT)
- Matt Stover, Baltimore (10/8/00)

EXTRA POINTS

- Todd Peterson, Seattle (11/12/95)
- 5 By 7 players

LONGEST FIELD GOALS

- *63 Jason Elam. Denver (10/25/98)
- 53 Al Del Greco, Houston (10/1/95)
- 53 Gary Anderson, Minnesota (12/20/98) Tied NFL record

BLOCKED KICKS

MOST BLOCKED KICKS (FGs, PATs)

- John Copeland, Cincinnati (11/26/95)
- 1 Tony Siragusa, Indianapolis (12/10/95)
- Ray Buchanan, Atlanta (11/7/99) 1
- Greg Ellis, Dallas (10/29/00)
- James Williams, Chicago (1/6/02)
- Rod Smart, Carolina (9/7/03)
- 1 Mike Minter, Carolina (9/7/03)
- Fakhir Brown, New Orleans (12/21/03) Juran Bolden, Atlanta (12/28/03)
- THE LAST TIME IT HAPPENED

OVERTIME GAME WON

By Jaguars — Jaguars 23, vs. Detroit 17, 11/14/04 (on 36-yard touchdown pass from David Garrard to Jimmy Smith)

By Opponents — at Pittsburgh 23, Jaguars 17, 10/26/97 (on 17-yard touchdown pass from Kordell Stewart to Jerome Bettis)

KICKOFF RETURNED FOR A TOUCHDOWN

By Jaguars — Elvis Joseph (95 yards) at Pittsburgh, 11/18/01

By Opponents — Jason Sehorn of New York Giants (38 yards), 12/23/00

PUNT RETURNED FOR A TOUCHDOWN

By Jaguars — Bobby Shaw (69 yards) vs. Philadelphia, 10/6/02

By Opponents — Eddie Drummond of Detroit (55 and 83 yards), 11/14/04

INTERCEPTED PASS RETURNED FOR A TOUCHDOWN

By Jaguars - Tony Brackens (16 yards) at Baltimore, 11/28/99

By Opponents — DeMarcus Faggins of Houston (43 yards), 10/31/04

FUMBLE RETURNED FOR A TOUCHDOWN

By Jaguars — Akin Ayodele (15 yards) at Baltimore, 11/2/03

By Opponents — Antwan Peek of Houston (66 yards), 12/26/04

BLOCKED FIELD GOAL RETURNED FOR A TOUCHDOWN

By Jaguars — Chris Hudson (58 yards) vs. Pittsburgh, 9/22/97

By Opponents — None

BLOCKED PUNT RETURNED FOR A TOUCHDOWN

By Jaguars - Alvis Whitted (24 yards) at Baltimore, 11/1/98

By Opponents — None

BLOCKED FIELD GOAL

By Jaguars — Akin Ayodele vs. Houston (Kris Brown), 12/26/04

By Opponents — Juran Bolden of Atlanta (Seth Marler), 12/28/03

BLOCKED PUNT

By Jaguars — Eric Westmoreland vs. Houston (Chad Stanley), 10/27/02

By Opponents — Rod Smart of Carolina (Chris Hanson), 9/7/03

BLOCKED EXTRA POINT

By Jaguars — Tony Brackens vs. Cincinnati (Doug Pelfrey), 10/5/97 By Opponents — None

SAFETY SCORED

By Jaguars — Daryl Smith vs. Chicago, 12/12/04

By Opponents — Team, Carolina (Ball kicked out of endzone), 9/7/03

SHUTOUT

By Jaguars — Jaguars 27, Houston 0, 12/7/03 By Opponents — vs. Houston 21, Jaguars 0, 12/26/04

100 YARDS RUSHING

By Jaguars — Fred Taylor at Green Bay (165 yards), 12/19/04 By Opponents — Zack Crockett of Oakland

200 YARDS RUSHING

(134 yards), 1/2/05

By Jaguars — Fred Taylor at Pittsburgh (234) yards), 11/19/00

By Opponents — None

300 YARDS PASSING

By Jaguars — Byron Leftwich at Indianapolis (300 yards), 10/24/04 By Opponents — Brett Favre of Green Bay (367 yards), 12/19/04

100 YARDS RECEIVING

By Jaguars — Jimmy Smith vs. Detroit (109 yards), 11/14/04

By Opponents -Javon Walker of Green Bay (152 yards), 12/19/04





200 YARDS RECEIVING

By Jaguars — Jimmy Smith at Baltimore (291 yards), 9/10/00

By Opponents — Albert Connell of Washington (211 yards), 10/22/00

100 YARDS RUSHING IN A HALF

By Jaguars — Fred Taylor vs. Indianapolis (101 yards in second half), 11/9/03 By Opponents — Domanick Davis of Houston (121 yards in first half), 12/26/04

100 YARDS RECEIVING IN A HALF

By Jaguars — Jimmy Smith vs. San Diego (116 yards in first half), 10/5/03 By Opponents — David Boston of San Diego (103 yards in first half), 10/5/03

TWO 100-YARD RECEIVERS IN SAME GAME

By Jaguars — Keenan McCardell (119 yards) and Jimmy Smith (118 yards) at Baltimore, 10/28/01

By Opponents — Bill Schroeder (106 yards) and Antonio Freeman (104 yards) of Green Bay, 12/3/01

FOUR TOUCHDOWN PASSES

By Jaguars — Mark Brunell at Cincinnati, 11/29/98

By Opponents — Peyton Manning of Indianapolis, 9/25/00

THREE TOUCHDOWN PASSES

By Jaguars — Mark Brunell at Cincinnati, 12/15/02

By Opponents — Peyton Manning of Indianapolis, 10/24/04

THREE TOUCHDOWN RECEPTIONS

By Jaguars — Jimmy Smith at Baltimore, 9/10/00

By Opponents — Albert Connell of Washington, 10/22/00

TWO TOUCHDOWN RECEPTIONS

By Jaguars — Jimmy Smith at Green Bay, 12/19/04

By Opponents — Marvin Harrison of Indianapolis, 10/24/04

THREE TOUCHDOWNS RUSHING

By Jaguars — Stacey Mack vs. New York Jets, 9/29/02

By Opponents — Travis Henry of Buffalo, 9/14/03

FIVE FIELD GOALS

By Jaguars — Mike Hollis at Baltimore, 9/10/00

By Opponents — Jeff Reed of Pittsburgh, 12/1/02 (six field goals)

THREE SACKS

By Jaguars — John Henderson vs. Philadelphia, 10/6/02

By Opponents — Adwele Ogunleye of Miami, 10/12/03

TWO SACKS

By Jaguars — John Henderson vs. Minnesota, 11/28/04 **By Opponents** — Raylee Johnson of San Diego, 10/5/03

MISSED POINT AFTER TOUCHDOWN ATTEMPT

By Jaguars — Mike Hollis at Chicago, 1/6/02 (hit right upright)

By Opponents — Lawrence Tynes of Kansas City, 10/17/04 (hit right upright)

TWO-POINT CONVERSION

By Jaguars — Ernest Wilford at Colts, (pass from Byron Leftwich), 10/24/04
By Opponents — Donald Driver of Green Bay (pass from Brett Favre), 12/19/04

MISSED TWO-POINT CONVERSION

By Jaguars — Mark Brunell vs. Carolina, run failed, 9/7/03

By Opponents — Derrick Mason of Tennessee, pass from Steve McNair failed, 10/3/04





INDIVIDUAL RECORDS / POSTSEASON

SERVICE

MOST GAMES PLAYED

Bryan Barker, Reggie Barlow, Aaron Beasley, Mark Brunell, Ben Coleman, Kevin Hardy, Mike Hollis, Keenan McCardell, Leon Searcy, Jimmy Smith

MOST CONSECUTIVE GAMES PLAYED

Bryan Barker, Reggie Barlow, Aaron Beasley, Mark Brunell, Ben Coleman, Kevin Hardy, Mike Hollis, Keenan McCardell, Leon Searcy, Jimmy Smith

MOST STARTS

Mark Brunell, Ben Coleman, Keenan McCardell, Leon Searcy, Jimmy Smith

MOST CONSECUTIVE STARTS

Mark Brunell, Ben Coleman, Keenan McCardell, Leon Searcy, Jimmy Smith

SCORING

MOST POINTS

Career

- 70 Mike Hollis (1996-99), 16 FG, 22 PAT
 - 42 Jimmy Smith (1996-99), 7 TD
 - 18 Natrone Means (1996-97), 3 TD
 - 18 Fred Taylor (1998-99), 3 TD
 - 12 Keenan McCardell (1996-99), 2 TD
 - 12 James Stewart (1996-99), 2 TD

Game

- 14 Mike Hollis (1/15/00 vs. Mia.) 2 FG, 8 PAT Mike Hollis (1/3/99 vs. N.E.). 4 FG.1 PAT 13
- Mike Hollis (12/28/96 at Buff.), 3 FG, 3 PAT 12
- 12 Mike Hollis (1/4/97 at Den.), 3 FG, 3 PAT
- 12 Jimmy Smith (1/10/99 at NYJ), 2 TD
- 12 Jimmy Smith (1/15/00 vs. Miami.), 2 TD
- 12 Fred Taylor (1/15/00 vs. Miami), 2 TD

MOST CONSECUTIVE GAMES SCORING

- Mike Hollis (12/28/96 through 1/10/99)
- Jimmy Smith (1/3/99 through 1/15/00)
- 2 Natrone Means (12/28/96 through 1/4/97) 2
- Jimmy Smith (12/28/96 through 1/4/97)
- James Stewart (1/15/00 through 1/23/00)

MOST CONSECUTIVE GAMES SCORING A TOUCHDOWN

- Jimmy Smith (1/3/99 through 1/15/00) 2 Natrone Means (12/28/96 through 1/4/97)
- 2 Jimmy Smith (12/28/96 through 1/4/97)
- James Stewart (1/15/00 through 1/23/00)

MOST TOUCHDOWNS Career

- Jimmy Smith (1996-99)
- 3 Natrone Means (1996-97)
- Fred Taylor (1998-99)
- Keenan McCardell (1996-99)
- James Stewart (1996-99)
- Travis Davis (1996-97)
- Clyde Simmons (1996-97)
- Tony Brackens (1996-99)

Game

- Jimmy Smith (1/10/99 at NYJ)
- Jimmy Smith (1/15/00 vs. Miami) 2
- Fred Taylor (1/15/00 vs. Miami)

MOST FIELD GOALS

Career

Mike Hollis (1996-99), 18 attempts

Game

- Mike Hollis (1/3/99 vs. N.E.), 4 attempts
 - 3 Mike Hollis (12/28/96 at Buff.), 4 attempts
 - 3 Mike Hollis (1/4/97 at Den.), 3 attempts Mike Hollis (1/12/97 at N.E.), 2 attempts 2
 - Mike Hollis (1/15/00 vs. Mia.), 3 attempts

MOST CONSECUTIVE GAMES SCORING A FIELD GOAL

Mike Hollis (12/28/96 through 1/15/00)

MOST CONSECUTIVE FIELD GOALS

Mike Hollis (12/28/96 through 1/15/00)

HIGHEST FIELD GOAL PERCENTAGE Career

88.9 Mike Hollis (1996-99), 16 of 18

LONGEST FIELD GOALS

- 46 Mike Hollis (1/4/97 at Denver)
- 45 Mike Hollis (12/28/96 at Buffalo)
- 45 Mike Hollis (1/15/00 vs. Miami)
- 42 Mike Hollis (1/4/97 at Denver)

MOST EXTRA POINTS

Career

Mike Hollis (1996-99), 22 attempts

Game

- 8 Mike Hollis (1/15/00 vs. Miami), 8 att.
- 3 Mike Hollis (12/28/96 at Buff.), 3 att.
- Mike Hollis (1/4/97 at Den.), 3 att. 3
- 3 Mike Hollis (1/10/99 at NYJ), 3 att.

MOST CONSECUTIVE EXTRA POINTS

Mike Hollis (12/28/96 through 1/23/00)

HIGHEST EXTRA-POINT PERCENTAGE Career

100.0 Mike Hollis (1996-99), 22 of 22

PASSING

MOST YARDS PASSING

Career

1525 Mark Brunell (1996-99), 124 of 244

Jay Fiedler (1999), 7 of 11 172

Game

- Mark Brunell (1/4/97 at Den.), 18 of 29 245 239
- Mark Brunell (12/28/96 at Buff.), 18 of 33 Mark Brunell (1/23/00 vs. Tenn.), 19 of 38 226
- 203 Mark Brunell (12/27/97 at Den.) 18 of 32
- 190 Mark Brunell (1/12/97 at N.E.), 20 of 38
- Jay Fiedler (1/15/00 vs. Mia.), 7 of 11 172

MOST PASS ATTEMPTS

Career

244 Mark Brunell (1996-99), 124 comp.

11 Jay Fiedler (1999), 7 comp.





Game

- Mark Brunell (1/12/97 at N.E.), 20 comp.
- 38 Mark Brunell (1/23/00 vs. Tenn.), 19 comp.
- 34 Mark Brunell (1/3/99 vs. N.E.), 14 comp. 33
- Mark Brunell (12/28/96 at Buff.), 18 comp. 32
- Mark Brunell (12/27/97 at Den.), 18 comp. 31 Mark Brunell (1/10/99 at NYJ), 12 comp.
- 29 Mark Brunell (1/4/97 at Den.), 18 comp.

MOST PASS COMPLETIONS

Career

124 Mark Brunell (1996-98), 244 att.

Game

- 20 Mark Brunell (1/12/97 at N.E.), 38 att.
- Mark Brunell (1/23/00 vs. Tenn.), 38 att.
- 18 Mark Brunell (12/28/96 at Buff.), 33 att.
- Mark Brunell (1/4/97 at Den.), 29 att. 18 18 Mark Brunell (12/27/97 at Den.), 32 att.
- MOST CONSECUTIVE PASS COMPLETIONS
 - Mark Brunell (12/28/96 at Buffalo)
 - 5 Mark Brunell (1/12/97 at New England)
 - 5 Mark Brunell (12/27/97 at Denver)
 - 5 Mark Brunell (1/3/99 vs. New England)

MOST TOUCHDOWN PASSES

Career

10 Mark Brunell (1996-99)

Game

- Mark Brunell (1/10/99 at N.Y. Jets)
- 2 Mark Brunell (1/4/97 at Denver)
- 2 Mark Brunell (1/15/00 vs. Miami) Jay Fiedler (1/1500 vs. Miami)

MOST CONSECUTIVE GAMES WITH A

- **TOUCHDOWN PASS** Mark Brunell (1/3/99 through 1/23/00)
 - 2 Mark Brunell (12/28/96 through 1/4/97)

MOST PASSES HAD INTERCEPTED Career

- 10 Mark Brunell (1996-99), 244 att.
- Game Mark Brunell (1/10/99 at N.Y. Jets)
 - 2 Mark Brunell (12/28/96 at Buffalo)
 - Mark Brunell (1/12/97 at New England)
 - Mark Brunell (1/23/00 vs. Tennessee)

MOST CONSECUTIVE PASSES WITHOUT AN INTERCEPTION

Mark Brunell (12/28/96 through 1/12/97) 66

LOWEST INTERCEPTION RATE

Career (minimum 100 attempts)

Mark Brunell (1996-99), 10 of 244 att.

HIGHEST COMPLETION PERCENTAGE

Career 50.8 Mark Brunell (1996-98), 124 of 244 att.

Game (minimum 15 completions)

62.1 Mark Brunell (1/4/97 at Denver), 18 of 29 attempts

56.3 Mark Brunell (12/27/97 at Denver), 18 of 32 attempts

54.6 Mark Brunell (12/28/96 at Buffalo),

Career

67.1 Mark Brunell (1996-99)

HIGHEST AVERAGE GAIN

Career 6 25

7.24

Mark Brunell (1996-99).

244 attempts, 1,525 yards

Game (minimum 20 attempts)

8.45 Mark Brunell (1/4/97 at Denver), 29 attempts, 245 yards

Mark Brunell (12/28/96 at Buffalo), 33 attempts, 239 yards

LONGEST PASS COMPLETIONS

Jay Fiedler to Jimmy Smith

(1/15/00 vs. Miami) 52t Mark Brunell to Jimmy Smith

(1/10/99 at N.Y. Jets) 47 Mark Brunell to Pete Mitchell

(12/28/96 at Buffalo) 44 Mark Brunell to Jimmy Smith

(1/4/97 at Denver) 39t Mark Brunell to Fred Taylor

(1/15/00 vs. Miami) 38t Jay Fiedler to Alvis Whitted

(1/15/00 vs. Miami)

LONGEST TOUCHDOWN PASS COMPLETIONS

- 70 Jay Fiedler to Jimmy Smith (1/15/00 vs. Miami)
- 52 Mark Brunell to Jimmy Smith (1/10/99 at N.Y. Jets)
- 39 Mark Brunell to Fred Taylor (1/15/00 vs. Miami)
- 38 Jay Fiedler to Alvis Whitted (1/15/00 vs. Miami)
- 37 Mark Brunell to Jimmy Smith (1/3/99 vs. New England)
- 31 Mark Brunell to Keenan McCardell (1/4/97 at Denver)

RUSHING

MOST RUSHING YARDS

Career

- 493 Fred Taylor (1998-99), 90 attempts
- 398 Natrone Means (1996-97), 81 attempts
- James Stewart (1996-99), 30 attempts 166
- 103 Mark Brunell (1996-99), 27 attempts

Game

- 175 Natrone Means (12/28/96 at Buff.), 31 att.
- 162 Fred Taylor (1/3/99 vs. N.E.), 33 att.
- 140 Natrone Means (1/4/97 at Den.), 21 att.
- 135 Fred Taylor (1/15/00 vs. Miami), 18 att.


110 Fred Taylor (1/23/00 vs. Tenn.), 19 att.

MOST RUSHING ATTEMPTS Career

- 81 Natrone Means (1996-97), 398 yards
- 90 Fred Taylor (1998-99), 493 yards
- 30 James Stewart (1996-99), 166

yards 27 Mark Brunell (1996-99), 103 yards

- Game 33 Fred Taylor (1/3/99 vs. N.E.),
 - 162 yards 31 Natrone Means (12/28/96 at Buffalo), 175 yards
 - 21 Natrone Means (1/4/97 at Denver), 140 yards



MOST RUSHING TOUCHDOWNS

Career

- Natrone Means (1996-97)
- 2 Fred Taylor (1998-99)
- 2 James Stewart (1996-99)

Game

- Natrone Means (12/28/96 at Buffalo)
- Natrone Means (1/4/97 at Denver)
- Natrone Means (12/27/97 at Denver)
- 1 Fred Taylor (1/3/99 vs. N.E.)
- 1 Fred Taylor (1/15/00 vs. Miami)
- 1 James Stewart (1/15/00 vs. Miami)
- James Stewart (1/23/00 vs. Tenn.)

MOST CONSECUTIVE GAMES WITH A **RUSHING TOUCHDOWN**

- Natrone Means (12/28/96 through 1/4/97)
- James Stewart (1/15/00 through 1/23/00)

HIGHEST RUSHING AVERAGE

Career

- 5.5 Fred Taylor (1998-99),
- 90 attempts, 493 yards 5.5 James Stewart (1996-99).
- 30 attempts, 166 yards
- 4.9 Natrone Means (1996-97),
- 81 attempts, 398 vards
- 3.8 Mark Brunell (1996-99), 27 attempts, 103 yards

Game (minimum 10 attempts)

- 7.5 Fred Taylor (1/15/00 vs. Miami), 18 for 135 yards
- Natrone Means (1/4/97 at Denver), 21 for 140 yards
- 5.8 Fred Taylor (1/23/99 vs. Tennessee), 19 for 110 yards
- 5.6 Natrone Means (12/28/96 at Buffalo), 31 for 175 yards
- 5.6 James Stewart (1/15/00 vs. Miami), 11 for 62 yards

MOST 100-YARD RUSHING GAMES Career

- 3 Fred Taylor (1998-99)
- 2 Natrone Means (1996-97)

LONGEST RUNS FROM SCRIMMAGE

- 90t Fred Taylor (1/15/00 vs. Miami)
- 62 Natrone Means (12/28/96 at Buffalo)
- 46 Fred Taylor (1/3/99 vs. New England)
- 33t James Stewart (1/23/00 vs. Tennessee)
- 31 Fred Taylor (1/23/00 vs. Tennessee)
- 30t Natrone Means (12/28/96 at Buffalo)

LONGEST TOUCHDOWN RUNS FROM **SCRIMMAGE**

- 90 Fred Taylor (1/15/00 vs. Miami)
- James Stewart (1/23/00 vs. Tennessee)
- 30 Natrone Means (12/28/96 at Buffalo)

RECEIVING

MOST RECEPTIONS

Career

- 41 Keenan McCardell (1996-99), 475 yards, 2 TD
- Jimmy Smith (1996-99), 617 yards, 7 TD 37
- 16 Pete Mitchell (1996-98), 178 yards

Game

- Pete Mitchell (1/12/97 at N.E). 63 vards
- 6 Keenan McCardell (1/12/97 at N.E.),

- 62 yards
- Keenan McCardell (12/27/97 at Den.), 55 vards
- 6 Jimmy Smith (12/27/97 at Den.), 55 yards
- Keenan McCardell (1/3/99 vs. N.E.),
- 6 Keenan McCardell (1/23/00 vs. Tenn.) 67 yards

MOST RECEIVING YARDS

Career

- 617 Jimmy Smith (1996-99), 27 rec., 7 TD
- 475 Keenan McCardell (1996-99), 31 rec., 2 TD
- 178 Pete Mitchell (1996-98), 16 receptions

Game

- 136 Jimmy Smith (1/15/00 vs. Miami), 5 rec.
- 104 Jimmy Smith (1/10/99 at NYJ), 5 rec.
- 92 Jimmy Smith (1/23/00 vs. Tenn.), 5 rec.
- 76 Keenan McCardell (12/28/96 at Buff.), 4 rec.
- 72 Keenan McCardell (1/3/99 vs. N.E.), 6 rec.
- 71 Jimmy Smith (1/4/97 at Den.), 3 rec.

MOST RECEIVING TOUCHDOWNS

Career

- Jimmy Smith (1996-99)
- 2 Keenan McCardell (1996-99)

Game

- Jimmy Smith (1/10/99 at N.Y. Jets)
- Jimmy Smith (1/15/00 vs. Miami)

MOST CONSECUTIVE GAMES WITH A RECEPTION

- Jimmy Smith (12/28/96-1/23/00) 8
- 8 Keenan McCardell (12/28/96-1/23/00)
- 6 Pete Mitchell (12/28/96-1/10/99)

MOST CONSECUTIVE GAMES WITH A RECEIVING TOUCHDOWN

- Jimmy Smith (12/28/96 through 1/4/97)
- Jimmy Smith (1/3/99 through 1/10/99)

HIGHEST RECEIVING AVERAGE

Career

- 16.7 Jimmy Smith (1996-99),
- 37 receptions, 617 yards
- 11.6 Keenan McCardell (1996-99), 41 receptions, 475 yards
- 11.1 Pete Mitchell (1996-98),
- 16 receptions, 178 yards

Game (minimum 4 receptions)

- 27.2 Jimmy Smith (1/15/00 vs. Miami), 5 receptions, 136 yards
- 20.8 Jimmy Smith (1/10/99 at N.Y. Jets),
- 5 receptions, 104 yards 19.0 Keenan McCardell (12/28/96 at Buffalo),

4 receptions, 76 yards LONGEST RECEPTIONS

- 70t Jimmy Smith from Jay Fiedler
 - (1/15/00 vs. Miami)
- 52t Jimmy Smith from Mark Brunell
- (1/10/99 at N.Y. Jets) 47 Pete Mitchell from Mark Brunell
- (12/28/96 at Buffalo) 44 Jimmy Smith from Mark Brunell
- (1/4/97 at Denver) Fred Taylor from Mark Brunell 39t (1/15/00 vs. Miami)





LONGEST TOUCHDOWN RECEPTIONS

- 70 Jimmy Smith from Jay Fiedler (1/15/00 vs. Miami)
- 52 Jimmy Smith from Mark Brunell (1/10/99 at N.Y. Jets)
- 39 Fred Taylor from Mark Brunell (1/15/00 vs. Miami)
- 38 Alvis Whitted from Jay Fiedler (1/15/00 vs. Miami)
- 37 Jimmy Smith from Mark Brunell (1/3/99 vs. New England)

PUNTING

MOST PUNTS

Career

- Bryan Barker (1996-99), 40.6 average Game
 - - Bryan Barker (1/3/99 vs. N.E.), 269 yards 5 Bryan Barker (12/28/96 at Buff.), 253 yards
 - Bryan Barker (1/12/97 at N.E.), 182 yards
 - 5 Bryan Barker (1/15/00 vs. Mia.), 195 yards

HIGHEST GROSS PUNTING AVERAGE Career

- 40 6 Bryan Barker (1996-99), 34 punts
- Game (minimum 4 punts) 50.6 Bryan Barker (12/28/96 at Buff.), 5 punts
 - Bryan Barker (1/3/99 vs. N.E.), 6 punts

HIGHEST NET PUNTING AVERAGE

Career

- 35.0 Bryan Barker (1996-99), 34 punts Game (minimum 4 punts)
 - 44.2 Bryan Barker (12/28/96 at Buff.), 5 punts
 - 40.3 Bryan Barker (1/3/99 vs. N.E.), 6 punts

LONGEST PUNTS

- 60 Bryan Barker (1/3/99 vs. N.E.), net 40 59 Bryan Barker (12/28/96 at Buff.), net 58
- Bryan Barker (1/3/99 vs. N.E.), net 35

MOST KICKS INSIDE THE 20

Career

Bryan Barker (1996-99) Game

Bryan Barker (12/28/96 at Buffalo)

MOST CONSECUTIVE PUNTS WITHOUT A BLOCK

Bryan Barker (1996-99)

PUNT RETURNS

MOST PUNT RETURNS Career

- 17 Reggie Barlow (1996-99), 128 yards 7 Chris Hudson (1996-98), 29 yards
- Game
 - Reggie Barlow (1/3/99 vs. N.E.), 72 yards
 - 5 Reggie Barlow (1/15/00 vs. Mia.), 44 yards
 - 4 Chris Hudson (1/12/97 at N.E.), 15 yards
 - 3 Reggie Barlow (1/23/00 vs. Tenn.), 2 yards
 - 2 Chris Hudson (12/28/96 at Buff.), 11 yards

MOST PUNT RETURN YARDS

Career

128 Reggie Barlow (1996-99), 17 returns 29 Chris Hudson (1996-98), 7 returns

Game

72 Reggie Barlow (1/3/99 vs. N.E.). 7 returns 44 Reggie Barlow (1/15/00 vs. Mia.), 5 returns

LONGEST PUNT RETURNS

- 24 Reggie Barlow (1/15/00 vs. Miami)
- Reggie Barlow (1/3/99 vs. N.E.) 14
- 11 Chris Hudson (12/28/96 at Buffalo)

HIGHEST PUNT RETURN AVERAGE Career

- 75 Reggie Barlow (1996-99), 17 for 128 yards
- 4.1 Chris Hudson (1996-98), 7 for 29 yards Game (minimum 3 returns)
 - 10.3 Reggie Barlow (1/3/99 vs. N.E.), 7 for 72 yards
 - 8.8 Reggie Barlow (1/15/00 vs. Miami), 5 for 44 yards

MOST FAIR CATCHES

Career

- Chris Hudson (1996-98) 4
- Game Chris Hudson (12/28/96 at Buffalo)
 - 2 Chris Hudson (1/4/97 at Denver)
 - Reggie Barlow (1/23/00 vs. Tenn.)

KICKOFF RETURNS

MOST KICKOFF RETURNS

Career

- 12 Reggie Barlow (1996-99), 360 vards
- 12 Bucky Brooks (1996), 218 yards Game

Bucky Brooks (1/4/97 at Den.), 75 yards

- 4 Bucky Brooks (12/28/96 at Buff.), 74 yards
- 4
- Bucky Brooks (1/12/97 at N.E.), 69 yards

MOST KICKOFF RETURN YARDS

Career

- 360 Reggie Barlow (1996-99), 12 ret.
- 218 Bucky Brooks (1996), 12 ret.

Game

- 118 Reggie Barlow (12/27/97 at Denver), 3 returns
- 118 Reggie Barlow (1/10/99 at N.Y. Jets), 3 returns
- 75 Bucky Brooks (1/4/97 at Denver), 4 returns

LONGEST KICKOFF RETURNS

- 88 Reggie Barlow (1/10/99 at N.Y. Jets)
 - Reggie Barlow (12/27/97 at Denver)

HIGHEST KICKOFF RETURN AVERAGE Career

- 30.0 Reggie Barlow (1996-99), 12 for 360 vards
- 18.2 Bucky Brooks (1996), 12 for 218 yards

Game (minimum 3 returns)

- 39.3 Reggie Barlow (12/27/97 at Denver), 3 for 118 yards
- 39.3 Reggie Barlow (1/10/99 at N.Y. Jets), 3 for 118 yards

INTERCEPTIONS

MOST INTERCEPTIONS

Career

- Aaron Beasley (1996-99)
- 1 Clyde Simmons (1996-97)





- 1 Chris Hudson (1996-98)
- 1 Donovin Darius (1998-99) 1 Fernando Bryant (1999)

Game

Aaron Beasley (1/15/00 vs. Miami)

MOST INTERCEPTION RETURN YARDS

Career

- 20 Aaron Beasley (1996-99), 3 interceptions
- 20 Clyde Simmons (1996-97), 1 interception
- 17 Chris Hudson (1996-98), 1 interception

Game

- 20 Clyde Simmons (12/28/96 at Buff.), 1 int.
- 17 Chris Hudson (1/3/99 vs. N.E.), 1 int.
- 15 Aaron Beasley (1/12/97 at N.E.), 1 int.

LONGEST INTERCEPTION RETURNS

- 20t Clyde Simmons (12/28/96 at Buff.)
- 17 Chris Hudson (1/3/99 vs. N.E.)

MOST INTERCEPTIONS RETURNED FOR A TD Career

- Clyde Simmons (1996-97)
- Game Clyde Simmons (12/28/96 at Buffalo),
 - 20 yards

SACKS

MOST SACKS

Career

- 40 Tony Brackens (1996-99)
- 3.5 Clyde Simmons (1996-97)
- 2.0 Joel Smeenge (1997-99)
- 20 Gary Walker (1999)

Game

- Clyde Simmons (12/28/96 at Buff.)
- 2 Gary Walker (1/15/00 vs. Miami)

MOST CONSECUTIVE GAMES WITH A SACK

- Tony Brackens (1/3/99 through 1/23/00)
- 2 Eddie Robinson (1/4/97 through 1/12/97)
- 2 Joel Smeenge (12/27/97 through 1/3/99)

TACKLES

MOST TACKLES

Career

- Kevin Hardy (1996-99) 96
- 42 Eddie Robinson (1996-97)
 - 35 Donovin Darius (1996-99)
- 34 Bryan Schwartz (1997-98)

Game

- 23 Kevin Hardy (1/10/99 at N.Y. Jets)
- 16 Bryan Schwartz (12/27/97 at Denver) 15 Donovin Darius (1/10/99 at N.Y. Jets)
- 15 Kevin Hardy (1/23/00 vs. Tennessee)

COMBINED YARDS

(rushing and receiving)

Career

- 617 Jimmy Smith (1996-99),
 - 0 rushing, 617 receiving
- 548 Fred Taylor (1998-99),
- 493 rushing, 55 receiving
- 475 Keenan McCardell (1996-98), 0 rushing, 475 receiving

443 Natrone Means (1996-97), 398 rushing, 45 receiving

Game

171

- 186 Natrone Means (1/4/97 at Denver),
- 140 rushing, 46 receiving Fred Taylor (1/15/00 vs. Miami), 174
- 135 rushing, 39 receiving
 - Natrone Means (12/28/96 at Buffalo), 175 rushing, minus-4 receiving

FUMBLES

MOST FUMBLES

Career

- Mark Brunell (1996-99)
- 2 Chris Hudson (1996-98)
- Kyle Brady (1999) 2

Game

- Mark Brunell (1/3/99 vs. N.E.)
- 2 Mark Brunell (1/23/00 vs. Tenn.)
- Kyle Brady (1/23/00 vs. Tenn.)

MOST FORCED FUMBLES

Career

- Joel Smeenge (1997-99)
- 3 Kevin Hardy (1996-99)
- Chris Hudson (1996-98)
- Tony Brackens (1996-99)

Game

16 times by 12 players

MOST OPPONENT FUMBLE RECOVERIES

Career

- Tony Brackens (1996-99)
- 2 Dave Thomas (1997-99)
- 2 Donovin Darius (1998-99)

Game

Donovin Darius (1/15/00 vs. Miami)

BLOCKED KICKS

MOST BLOCKED PUNTS

Career

- Travis Davis (1996-98) Corey Chamblin (1999)

Game

- 1 Travis Davis (12/27/97 at Denver)
- Corey Chamblin (1/15/00 vs. Miami)

BLOCKED PUNT RETURNS

Travis Davis (12/27/97 at Denver), 29 yards for a touchdown





Zephyrhills Home Delivery from about \$1 per day!

1-800-759-4147



Sign up today and receive a \$25 credit on your first invoice.




A FREE Dispenser when you sign up for a Pure Savings Plan!

Pure Savings Plans are available to both new and existing residential customers only, upon credit approval. Not to be combined with any other offer. All Pure Savings Plans require a 24-month service agreement and monthly minimum purchases of bottled water. Account and/or bottle deposits may apply. Early termination and activation fees and certain restrictions apply. Plans and pricing are subject to change at any time. Service and plans available in most areas. Offer expires December 31, 2005.



JACKSONVILLE JAGUARS IN THE COMMUNITY



JAGUARS IN THE COMMUNITY

The Jacksonville Jaguars' community relations department manages a broad scope of community support, including player involvement and celebrity appearances. In 2004, Jaguars players, the ROAR cheerleaders, team mascot Jaxson de Ville and other team personalities made over 1,250 appearances to schools, hospitals, non-profit organizations and businesses throughout the region.

The Jacksonville Jaguars have estab-

lished a regional policy to provide fundraising support by donating in-kind gifts to community organizations located within the state of Florida and South Georgia. In 2004, the Jaguars contributed to over 1,300 organizations and donated 1,768 items.

In all, over 2,500 area organizations are assisted annually through the Jaguars community relations department's programs and services.

COMMUNITY PARTNERSHIPS

HABIJAX

HabiJax is the largest affiliate home-builder within the Habitat for Humanity organization and continues to make progress through the tireless efforts of countless volunteers and generous contributors. The Delores Barr Weaver Golf Tournament is recognized as the single largest contributor to HabiJax. The tournament has built 53 houses since 1996, representing a cash contribution of \$1.8 million. Each year, front office staff, The ROAR cheerleaders and Jaguars players get together for a day of building. In 2005, 21 volunteers worked on two separate houses. In celebration of Super



event focused on improving literacy in support of Jacksonville Mayor John Peyton's literacy initiative – Rally Jacksonville. Jaguars players help lead the activities and emphasize reading fundamentals with participating youth from six Jacksonville community agencies.

JUNIOR JAGUARS AT TRAINING CAMP

The Normandy Village United Methodist Child Care and Boys & Girls Club of Jacksonville Beach were two community groups who were special guests of the Jacksonville Jaguars and Blue Cross Blue Shield of Florida at training camp for the Junior Jaguars at Training Camp program. The youth watched practice from a

Bowl XXXIX in Jacksonville, HabiJax built 39 houses for children and deserving families. Those efforts were supported through a \$250,000 challenge grant from the Weaver Family Foundation.

HOMETOWN HUDDLE

This past fall, the Jaguars partnered with the United Way of Northeast Florida for the Sixth Annual Hometown Huddle. This





special seating area. Following practice, the children met Jaguars players and received autographs. Each guest received a team souvenir and goodie bag.

OPERATION BLESSING

The Jaguars joined with several corporate partners, hundreds of volunteers and other local organizations to assist over 3,000 families in need during the Thanksgiving holiday. Fourteen Jaguars

players, led by safety Donovin Darius, and over 250 Wachovia and Winn-Dixie Store volunteers. off-loaded truckloads of groceries and distributed nonperishable food items donated by growers, food processors and manufacturers that support Operation Blessing International, a national non-profit humanitarian relief organization. In addition, nine area agencies that serve the disadvantaged throughout the First Coast region picked up boxes frozen turkeys donated by Jaguars players and staff.



The Jacksonville Jaguars teamed up with the American Red Cross to raise \$11,313 for families affected by Tropical Storm Bonnie, local tornadoes and Hurricane Charley. Members of the team's volunteer wives group, along with 20 Red Cross volunteers and members of




The ROAR cheerleader squad collected monetary donations from fans pregame on August 20th.

PROSTATE CANCER EDUCATION COUNCIL

Jaquars defensive tackle Marcus Stroud served spokesman as Prostate Cancer durina Awareness Week (September 14-20) to raise awareness for the disease and to encourage all men to get screened for prostate cancer.

JACKSONVILLE JAGUARS TASTE OF THE NFL

Branching out from the national event held every year at the Super Bowl, Jacksonville is one of 13 NFL cities to have launched a local Taste of the NFL dinner to help raise awareness in the fight against hunger. The Second Annual Jacksonville Jaguars Taste of the NFL was successful in raising over \$92,000 to benefit the LSS Second Harvest Food Bank. The event featured eight Jaguars players and one Jaguars alumni player.







EDUCATION

JAGUARS READERS

In 1997, the Jaguars established the Jaguars Readers program. This is a special reading program at local elementary schools supported by Jaguars front office staff. Staff volunteers spend time with students reading a few of their

favorite books while giving them some one-on-one attention.

JUNIOR ACHIEVEMENT

During a five-week period in 2004, Jaguars center Brett Romberg taught basic math economics to



fourth grade students at Twin Lakes Elementary School as part of a Junior Achievement program.

GAME DAY PROGRAMMING

JAGUARS FAMILY FOOD DRIVE

The Jaguars, in partnership with Winn-Dixie Stores, collect food and monetary donations to benefit The LSS Second Harvest Food Bank. Fans are encouraged to drop off their non-perishable food items at



area Winn-Dixie Stores. Jaguars players make instore appearances. Jaguars player and staff wives, also accept donations of non-perishable food items and cash donations. The total food and money collected in 2004 converted to over 12,000 pounds in food.

PLAYS FOR A PURPOSE PROGRAM

In 2004, the Jaguars implemented a new program to help raise money for nonprofit organizations in the Jacksonville community based on the players' onfield performance. The Jaguars Plays for a Purpose Program provides a unique way for small businesses or individuals to financially support their favorite local charities. Eight local not-for-profit organizations were selected and "placed" with one of eight Jaguars position groups. Jaguars players hand picked local organizations and regularly visited their facilities to lend a hand in support. At the end of the 2004 season, a grand total of \$79,142 was raised.







356

YOUTH FOOTBALL

POP WARNER JUNIOR JAGUARS BOWL

Since 1996, the Jaguars have sponsored the Pop Warner Junior Jaguars Bowl at alltel Stadium in cooperation with the Greater Jacksonville Pop Warner Association. Thousands of players, cheerleaders and families have enjoyed the fun and spirit of this bowl game format. Participants (8-14 years old) must sign a pledge card with their parents and make a

commitment not to use tobacco, alcohol or illegal drugs in order to be involved. The Jaguars have awarded approximately 1,200 tickets to Jaguars home games each fall to Pop Warner youth and coaches as part of the program. The Junior Jaguars Bowl is a three-day event which includes a host party Friday night at the Pepsi Plaza, games played at five area sites on Saturday and a chance to attend a Jaguars



regular season game on Sunday. More than seventy teams participate each year from states as far away as Indiana, Pennsylvania and North Carolina. The Jaguars have also received awards from Pop Warner Little Scholars two of the last four years. In 2001, Wayne Weaver

received the Warner Award, given for outstanding commitment and support of Pop Warner programs, and in 2004 the Jaguars received the Pop Warner AFC Team of the Year award for continued commitment to youth football.

PRACTICE LIKE THE PROS

In 2004 the Jaguars introduced a program



called "Practice Like the Pros" which gave six NFL Flag and six Pop Warner teams a chance to practice on the Jaguars' practice fields during training camp. Teams held practices prior to the Jaguars night practices and were invited to stay and watch practice from a covered area and receive autographs from Jaguars players following practice.

PLAY IT SMART

In 2001, the Jaguars and the National Football Foundation placed a Play It Smart program at William M. Raines High School in Jacksonville. For the 2004 season Jaguars cornerback Dewayne Washington "adopted" the program. Washington provided dinner after evening practices and made regular visits to the school on Tuesdays. He also attended several home games to support the student-athletes. The NFL also hosted the Raines Play It Smart program at the NFL Experience during the Super Bowl to show its appreciation to the Raines Vikings Play It Smart program.

JACKSONVILLE JAGUARS/JACK-SONVILLE QUARTERBACK CLUB COACH OF THE WEEK

Since 1996, the Jaguars have recognized the hard work, dedication and selflessness of area high school coaches in Northeast Florida and in 2003 the Jaguars partnered with the Jacksonville Quarterback Club. Ten weekly winners are chosen during the high school season and each winner is awarded a plaque and \$1,000 for his school. Each weekly winner is also recognized during the tailgate show on the Radio Jaquars Network. During the final regular season home game, the Coach of the







Year is announced at the 50-yard line in a pregame ceremony. The coach of the year winner receives \$2,000 along with a coach of the year framed certificate.

JAGUARS ROOKIE CLUB FOOTBALL CAMP



In June of 2003 the Jaguars established the "Rookie Club" for all incoming rookies to assist in the transition from college to the NFL. In 2004 this rookie club held a "Got Skills" football clinic sponsored by Winn Dixie for 200 youths in the Jacksonville area. This clinic was held on the practice fields at alltel stadium and included instruction, gift bags, autographs and food.

NATIONAL HIGH SCHOOL ALL-STAR COMBINE

March, Each the Jacksonville Jaquars/National High School All-Star Combine is held at alltel Stadium on the team's practice fields. NHSASC is designed to expose rising seniors to every college in the United States and enables college recruiters to review more student-athletes than ever before. The combine is patterned after the NFL combine. More than 100 high school players participated in the combine last year. Athletes participate in the 40-yard dash, the shuttle run, the 185-pound bench press, the long jump and the vertical leap. Each player is weighed, and their height and arm span is measured.



HOLIDAY PROGRAMMING

ANGEL TREE

Each year, the Jaguars partner with a local agency to give Jaguars players and front office staff the opportunity to experience the true meaning of the Holidays by helping those in need. Hubbard House was the beneficiary of this generosity in 2004. Jaguars players and staff selected Angel "ornaments" to purchase the child's Holiday gift wish.

SHOP WITH A JOCK

Last year, the Ephraim Salaam Foundation organized Shop with a Jock, designated to give homeless, neglected and abused children in the Jacksonville area a night of fun, filled with food, games and a \$100 shopping spree at Wal-Mart with their favorite Jaguars player. This event, which benefited children from Florida Family Services, was sponsored by the Kossak Companies and New York Life.





JACKSONVILLE JAGUARS JAGUARS



RADIO BROADCASTERS



In the Jaguars radio booth: Brian Sexton and Jeff Lageman

Original Jaguars defensive end Jeff Lageman joined the Jaguars Radio Network team in 2003 and pairs with Brian Sexton on all Jaguars games. Lageman handles color analysis on radio for his third year, while Sexton continues calling play-by-play.

Sexton, 36, returns for his 11th season as the "Voice of the Jaguars." He has called every game in the Jaguars 10 years and is one of just a handful of observers and the only media member who has witnessed every Jaguars game played. Sexton anchors the Jaguars Radio Network's coverage on Game Day and is also the host of 'Jaguars Reporters' on Mondays, 'The Jack Del Rio Show' on Tuesdays and 'Jaguars This Week' on Wednesdays on the Jaguars flagship radio station (690 WOKV). He also serves as the Jaguars lead TV personality hosting 'The Jack Del Rio Show' and 'The Coggin Pregame Show' on Sunday mornings prior to kickoff, as well as 'THE Jaguars Show' on Monday evenings, all on WTEV. Additionally he provides commentary and insight on jaguars.com. Sexton has broadcast NFL Europe games for FOX Sports for two seasons including a game with Jaguars tight end Kyle Brady. In 2000 he was a contestant on the highly rated ABC-TV show 'Who Wants to Be A Millionaire?' walking away with \$32,000. In 2002 he was named one of the Jacksonville Business Journal's 'Forty Under Forty' as one of the community's up and coming young leaders. He has become an active and visible part of the Northeast Florida community as a speaker, volunteer and goodwill ambassador. He serves on the Boards of Directors for the United Way of Northeast Florida, The Ronald McDonald House, Daniel Inc., and the Grove House of

Jacksonville. In 2004-05, he served as the Leadership Giving Chairman on the United Way's Campaign Cabinet. An Eagle Scout, he's also active with the Boy Scouts in Northeast and Central Florida, as well as with the Devereaux Day School in St. Augustine. He and his wife Jennifer live in Atlantic Beach with their sons, Keegan and Rian.

Lageman, 37, played for the Jaguars from 1995 to '98 and was the team's first captain. He started 37 of 40 games played in the Jaguars' first four seasons, making 175 tackles and 12.5 sacks. His final year was ended in the season opener because of a torn right biceps. In 10 NFL seasons, including his first six with the New York Jets, Lageman played in 122 games, making 118 starts. He was a first-round draft choice of the Jets in 1989. the 14th player selected overall. After his retirement he joined the Jaguars' preseason TV booth as color analyst for the 1999 to 2002 preseasons. Lageman also called NFL regular-season games for Fox Sports from 1999 to 2001. He has been co-host of the "Jaguars This Week" radio show along with Sexton and Vic Ketchman on Wednesday nights on WOKV, and he continues in that role. He also continues as co-host of "THE Jaguars Show" on television along with Sexton. For the last eight years, Lageman has been co-host/co-owner of "The Outdoor Show" aired Saturday mornings on WOKV. Since 1996, he has been honorary chairman of the Children's Miracle Network, and is a board member of the Georgia Sheriff's Boy's Home in Hahira, Ga. Lageman and his wife, Misti, live in Jacksonville with their four-yearold son, Dylan.

Also part of the game day team are Cole Pepper and Vic Ketchman on the pregame show, and Pepper with former Oakland Raiders star Pete Banaszak on the postgame show.



JAGUARS RADIO NETWORK

The Jaguars' flagship stations are WOKV (690 AM) and WJGL (96.9 FM). The Jaguars Radio Network extends to 16 affiliates in Florida and Georgia.

FI	LO	R	ID	Α

LUNIDA		
Altamonte Springs	WHOO-AM	1080
Amelia Island	WOKV-AM	690
Brooksville	WRUF-AM	850
Chiefland	WRUF-AM	850
Cocoa Beach	WHOO-AM	1080
Crescent Beach	WFOY-AM	1240
Crystal River	WRUF-AM	850
Dade City	WRUF-AM	850
Daytona Beach	WELE-AM	1380
Deltona	WHOO-AM	1080
Fernandina Beach	WOKV-AM	690
Flagler Beach	WFOY-AM	1240
Fort Pierce	WPSL-AM	1590
Gainesville	WRUF-AM	850
Haines City	WHOO-AM	1080
Jacksonville	WOKV-AM	690

Jacksonville	WJ
Lake Buena Vista	WH
Lake City	WN
Lakeland	WH
Live Oak	WN
Longwood	WH
Macclenny	WC
Melbourne	WD
Ocala	WR
Orange Park	WC
Orlando	WH
Ormond Beach	WE
Palatka	WI
Palm Coast	WF

Ponte Vedra Beach Port St. Lucie

St. Augustine

WJGL-FM	96.9
WHOO-AM	1080
WNFB-FM	94.3
WHOO-AM	1080
WNFB-FM	94.3
WHOO-AM	1080
WOKV-AM	690
WIXC-AM	1060
WRUF-AM	850
WOKV-AM	690
WHOO-AM	1080
WELE-AM	1380
WIYD-AM	1260
WFOY-AM	1420
WOKV-AM	690
WPSL-AM	1590
WFOY-AM	1240

Stuart	WI
Tallahassee	W
Titusville	WI
Winter Garden	WI

PSL-AM 1590 UTL-FM 106.1 HOO-AM 1080 HOO-AM 1080

Br

GEORGIA	
Brunswick	WHFX-FM 107.7
Cuthbert	WCUG-AM 850
Dawson	WCUG-AM 850
Hinesville	WIFO-FM 105.5
Homerville	WWSN-FM 103.3
Jesup	WIFO-FM 105.5
Quitman	WSTI-FM 105.3
Waycross	WHFX-FM 107.7

PRESEASON TELEVISION

Three of the Jaguars' preseason games in 2005 will be telecast locally in Jacksonville on WTEV Channel 47 (cable Ch. 6), with the game against Atlanta nationally telecast on ESPN.

CBS broadcaster Gus Johnson calls the play-by-play for Jaguars preseason games for the third consecutive season. Former Jets and Jacksonville Bulls quarterback Matt Robinson is the Jaguars' preseason color analyst for his third season.

The Jaguars' first preseason game, on Saturday, August 13 against the Miami Dolphins at Alltel Stadium, will be telecast live at 7:30 p.m. The Jaguars' first away game, on Saturday, August 20 against the Tampa Bay Buccaneers at Raymond James Stadium, will be broadcast at 7:30 p.m.





PLAY-BY-PLAY

The preseason finale, on Thursday, September 1 against the Dallas Cowboys in Texas Stadium, will be telecast at 8:00 p.m.

The Jaguars will air a live pregame show on WTEV before kickoff of each game.

BROADCAST LINEUP

DAY	SHOW	TIME	STATION
Monday	Jaguars Reporters	6:00 p.m.	WOKV AM 690
	THE Jaguars Show	7:30 p.m.	WTEV-TV, Ch. 47
Tuesday	The Jack Del Rio Show	6:00 p.m.	WOKV AM 690
Wednesday	Jaguars This Week	6:00 p.m.	WOKV AM 690
Saturday	Jaguars Weekend	7:30 p.m.	WTEV-TV, Ch. 47
	Jaguars Weekend	11:30 p.m.	WTEV-TV, Ch. 47
Sunday	Jaguars Tailgate Show	3 hours before kickoff	WOKV/WJGL FM 96.9
	Jaguars Pregame Show	1 hour before kickoff	WOKV/WJGL FM 96.9
	The Jack Del Rio Show	11:00 a.m.	WTEV-TV, Ch. 47
	Coggin Pregame Show	11:30 a.m.	WTEV-TV, Ch. 47
	Winn-Dixie Postgame Show	Immediately after game	WOKV/WJGL FM 96.9
	Burger King Scoreboard Show	Follows postgame show	WOKV/WJGL FM 96.9

ALLTEL STADIUM



On August 18, 1995, when the Jacksonville Jaguars played their first game in their new stadium, it marked the first time in sports history that an expansion team had played its first home game in its first season in a new stadium or arena. Not only that, but it was built faster than any major-league stadium had ever been built in North America.

In the short period of 19 1/2 months, the old Gator Bowl was demolished and a new stadium arose on the shores of the St. Johns River. And, very quickly, it was called the best stadium in the country. Just seconds before the Jaguars kicked off their first regular-season game on September 3, 1995, NBC broadcaster Don Criqui said, "There isn't a better football facility in America." For its 10th year of operation, Alltel Stadium was the host site of Super Bowl XXXIX, the biggest single-day sporting event in the world.

To ensure that Jacksonville has the finest venue in the NFL, Alltel Stadium underwent a \$63 million renovation. Among the additions were the ADT Terrace Suite, a 25,000-square-foot sports bar called the Bud Zone, a 20,000-square-foot Patio, 20 new escalators and four new elevators, a new secure perimeter fence around the stadium, two new state of the art scoreboards, and newly renovated clubs and suites.

The practice fields that were used from 1995 through 2003 are now a 400,000-square-foot entertainment zone

adjacent to the stadium, known as the Pepsi Plaza. For Jaguars game days, this area includes tailgate cabanas for pregame hospitality, a corporate hospitality area, interactive games, and a stage for pregame and postgame entertainment.

Alltel Stadium signature features include the two Crown Royal Touchdown Clubs, which are located on both sides of The Crown the stadium Roval Touchdown Clubs and all 10,000 club seats are located at midfield, rather than being spread out horizontally through the stadium. Each Club provides more than 70,000 square feet of air-conditioned comfort with a variety of food and beverage selections. In all, 75 percent of the seats in Alltel Stadium are located on the sides, with just 25 percent behind the end zones.

Alltel Stadium seats 67,164, but additional temporary seats were added behind the South End Zone — expanding the capacity to well over 82,000 — for the annual Florida-Georgia game and Super Bowl XXXIX.

In 1997, Jacksonville Municipal Stadium was re-named Alltel Stadium after the Little Rock, Ark.-based wireless telecommunications and information services company that is listed in Forbes 500 and Fortune 500. Alltel also has a regional office in Jacksonville. Revenue from the 10-year grant of naming rights is shared equally between the Jaguars and the city of Jacksonville.

THE ROAR



The ROAR of the Jaguars was formed in 1995 and has been an integral part of the Jaguars' entertainment package during all home games. Under the direction of manager Christy Stechman Zynda, these professional cheerleaders captivate Jaguars fans with their explosive, high-energy routines and cheerful personalities. When not on the playing field, members of The ROAR serve as goodwill ambassadors for the Jaguars by participating in various corporate, community and charitable events throughout Florida and around the world.

around the world.				
NAME	AGE	OCCUPATION	HOMETOWN	EXP
Monica Anderson	21	Student	Jacksonville	4
Nadirah Baker	25	Computer imaging specialist	Jacksonville	4
Tiffany Bowen	24	Student	Agana, Guam	5 2
Courtney Brown	19	Student	Jacksonville	2
Laurie Conley	20	Student	Richmond, Va.	1
April Cooper	25	Mother	Jacksonville	5
Jill Cottingham	29	Pharmacist	Mt. Clemens, Mich.	5
Robbin de Leon	23	Mental health counselor	Jacksonville	1
Theresa Edwards	28	Physical therapist	Billings, Mont.	3
Joyletta Finley-Bruno	25	Registered nurse	Opelika, Ala.	5
Amy Froemming	25	Diagnostic medical sonographer	Hutchinson, Minn.	3
Karen Gabriel	28	Project manager	Silver Spring, Md.	4
Missy Gallup	22	High school teacher	Jacksonville	3
Jennifer Hamilton	35	Associate architect	Jacksonville	1
Kim Hayes	28	Elementary school teacher	St. Louis, Mo.	1
Sunny Hill	25	Student	Augusta, Ga.	2
Phillipa Jones	35	Assistant director of nursing	Nassau, Bahamas	9
Samantha MacPherson	22	Student	Naples, Fla.	5
Valerie Mahoney	20	Secretary	Los Angeles, Ca.	1
Kathleen McCahill	25	Events coordinator	Stamford, Conn.	4
Yvette McIver	31	Speech language pathologist	Fuquay-Varina, N.C.	1
Heather Miller	21	Accountant	Jacksonville	1
Aubrey Moore	21	Taekwondo instructor	Jackson, Tenn.	2
Whitney New	25	Medical sales	Jacksonville	2
Kimberly Newbern	20	Owner of local cheerleading assoc.	Jacksonville	3
Cheryl O'Brien	26	Financial services	Santa Rosa, Ca.	3
Christie Rodgers	19	Student	Charleston, S.C.	1
Liana Rothstein	27	Attorney	Jacksonville	2
Robyn Russell	26	Student	Jacksonville	
Sarah Schueler	19	Real estate assistant	Orange Park, Fla.	1
Kristen Smith	22	Social worker	Columbia, S.C.	1
Darlene Waterous	33	Branding & public service coord.	Queens, NY	2

JAXSON DE VILLE



JAXSON DE VILLE

MASCOT

Height: 8.5 paws (about 7 feet)

Weight: 403

College: Denied admission due to size, but is working on his MBA, just in

case Jaguars owner Wayne Weaver needs any business advice

Birthdate: Not sure, but he'll celebrate it later this year at one of the

Jaguars' home games

Birthplace: Jacksonville (where else would a cat have teal spots?)

First Appearance: August 18, 1996, Jaguars vs. 49ers preseason game **How Acquired:** Was a stray cat found during the building of Alltel Stadium

NFL Experience: 10th year

SEASON: Has never seen action in an NFL-sanctioned game ... Has played in several halftime games against some very tough Pop Warner teams (9- and 10-year olds) and has done quite well ... Head coach Jack Del Rio said he was "very impressed" with Jaxson during spring minicamps ... Currently lobbying the league for bigger helmets so he can play this year ... Until then, will remain a starter at his All-Pro position, "Left Out!"

STATS: Completed his ninth straight season as "The Self-Proclaimed Best Mascot in Sports" ... Best statistics include most pizzas consumed in one game (56) and highest rapell off a scoreboard (175 feet) ... First mascot ever to go overseas to visit our troops ... Has never been tackled, sacked, intercepted or blocked - mostly because he never plays (but that's beside the point) ... Most loved and hated mascot in the NFL ... Has hugged and kissed more than 200,000 people during his 4,000-plus appearances over the last nine years ... Speaking of appearances ...

OFFSEASON: Jaxson de Ville does not have an "offseason," as he does appearances year-round at any event where a 403-pound cat is needed ... so give him a call and find out why everyone loves Jaxson!

For appearances call: (904) 633-6544



2005 NFL SCHEDULE

DDECEASON		WEEK FOUR	
PRESEASON		Thursday, Sept. 1	
(All times Eastern)		Atlanta at Miami	7:30
HALL OF FAME WEEK		Houston at Tampa Bay	7:30
Monday, Aug. 8		New York Jets at Philadelphia	7:30
Chicago vs Miami (Canton, Ohio)	8:00	Cleveland at Chicago	8:00
		Green Bay at Tennessee	8:00
WEEK ONE		Jacksonville at Dallas	8:00
Thursday, Aug. 11		New York Giants at New England	8:00
San Diego at Green Bay	8:00	Pittsburgh at Carolina	8:00
Friday, Aug. 12		Washington at Baltimore	8:00
Detroit at New York Jets	7:00	New Orleans at Oakland	9:00
New England at Cincinnati	7:30	San Francisco at San Diego	10:00
Chicago at St. Louis	8:00	Friday, Sept. 2	
Kansas City at Minnesota	8:00	Detroit at Buffalo	7:00
Seattle at New Orleans	8:00	Indianapolis at Cincinnati	7:30
Tampa Bay at Tennessee	8:00	Kansas City at St. Louis	8:00
Saturday, Aug. 13		Minnesota at Seattle	9:00
Baltimore at Atlanta	7:30	Denver at Arizona	10:00
Miami at Jacksonville	7:30	REGULAR SEASON	
Buffalo at Indianapolis	8:00		
Denver at Houston	8:00	WEEK ONE	
New York Giants at Cleveland	8:00	Thursday, Sept. 8	
Washington at Carolina	8:00	Oakland at New England	9:00
Dallas at Arizona	10:00	Sunday, Sept. 11	
Oakland at San Francisco	10:00	Houston at Buffalo	1:00
Monday, Aug. 15		New Orleans at Carolina	1:00
Philadelphia at Pittsburgh	8:00	Cincinnati at Cleveland	1:00
		Seattle at Jacksonville	1:00
WEEK TWO		New York Jets at Kansas City	1:00
Thursday, Aug. 18		Denver at Miami	1:00
New Orleans at New England)	8:00	Tampa Bay at Minnesota	1:00
Friday, Aug. 19		Tennessee at Pittsburgh	1:00
Minnesota at New York Jets	8:00	Chicago at Washington	1:00
Tennessee at Atlanta	7:30	Green Bay at Detroit	4:15
Cincinnati at Washington	8:00	Arizona at New York Giants	4:15
Saturday, Aug. 20		Dallas at San Diego	4:15
Cleveland at Detroit	1:00		
Green Bay at Buffalo	6:00	St. Louis at San Francisco	4:15
Jacksonville at Tampa Bay	7:30	Indianapolis at Baltimore	8:30
Miami at Pittsburgh	7:30	Monday, Sept. 12	9:00
Carolina at New York Giants	8:00	Philadelphia at Atlanta	3.00
Chicago at Indianapolis	8:00	WEEKTWO	
Oakland at Houston	8:00	WEEK TWO	
Philadelphia at Baltimore	8:00	Sunday, Sept. 18	4.00
Arizona at Kansas City	8:30	New England at Carolina	1:00
San Francisco at Denver	9:00	Detroit at Chicago	1:00
Sunday, Aug. 21		Minnesota at Cincinnati	1:00
St. Louis at San Diego	4:00	Pittsburgh at Houston	1:00
Monday, Aug. 22		Jacksonville at Indianapolis	1:00
Dallas at Seattle	8:00	New York Giants at New Orleans	1:00
		San Francisco at Philadelphia	1:00
WEEK THREE		Buffalo at Tampa Bay	1:00
Thursday, Aug. 25		Baltimore at Tennessee	1:00
Atlanta at Jacksonville	8:00	St. Louis at Arizona	4:05
Friday, Aug. 26		Atlanta at Seattle	4:05
Pittsburgh at Washington	8:00	San Diego at Denver	4:15
Cincinnati at Philadelphia	7:30	Cleveland at Green Bay	4:15
Baltimore at New Orleans	8:00	Miami at New York Jets	4:15
Buffalo at Chicago	8:00	Kansas City at Oakland	8:30
Carolina at Cleveland	8:00	,	
New England at Green Bay	8:00	Monday, Sept. 19	
New York Jets at New York Giants	8:00	Washington at Dallas	9:00
San Diego at Minnesota	8:00	•	- · -
Arizona at Oakland	9:30	WEEK THREE	
Tennessee at San Francisco	10:00		laabinata1
Saturday, Aug. 27		(Open dates: Baltimore, Detroit, Houston, W	vasnington)
Indianapolis at Denver	8:00	Sunday, Sept. 25	4.0-
Tampa Bay at Miami	7:30	Atlanta at Buffalo	1:00
Houston at Dallas	8:00	Cincinnati at Chicago	1:00
Seattle at Kansas City	8:30	Tampa Bay at Green Bay	1:00
		Cleveland at Indianapolis	1:00
Monday, Aug.29		Carolina at Miami	1:00
St. Louis at Detroit	8:00	New Orleans at Minnesota	1:00
			THE REAL PROPERTY.
		AND DESCRIPTION OF THE PARTY OF	THE RESERVE
		THE RESERVE OF THE PERSON NAMED IN	10000



Jacksonville at	New York J	ets	1:00	Indianapolis at Houston	1:00
Oakland at Phi			1:00	Kansas City at Miami	1:00
Tennessee at S			1:00	Green Bay at Minnesota	1:00
Dallas at San F			4:05	San Diego at Philadelphia	1:00
Arizona at Sea			4:05	New Orleans at St. Louis	1:00
New England a			4:15	San Francisco at Washington	1:00
New York Gian			8:30	Dallas at Seattle	4:05
	Monda	y, Sept. 26		Tennessee at Arizona	4:15
Kansas City at	Denver		9:00p	Baltimore at Chicago	4:15
•			•	Denver at New York Giants	4:15
	WEEK F	OUR		Buffalo at Oakland	4:15
(Open dates:	Chicago	Cleveland	Miami,	Monday, Oct. 24	4.10
Pittsburgh)	oougo,	olovolalia,		New York Jets at Atlanta	9:00
i ittaburgii)	Sunday, C	Oct 2		New York octs at Atlanta	5.00
Houston at Cin		JUL. 2	1:00	WEEK EIGHT	
Denver at Jack			1:00	(Open dates: Atlanta, Indianapolis, New Yo	ork Jets,
Philadelphia at			1:00	Seattle)	
San Diego at N			1:00	Sunday, Oct. 30	
Buffalo at New			1:00	Minnesota at Carolina	1:00
St. Louis at Ne	w York Gian	ts	1:00	Green Bay at Cincinnati	1:00
Detroit at Tamp	a Bay		1:00	Arizona at Dallas	1:00
Indianapolis at	Tennessee		1:00	Chicago at Detroit	1:00
Seattle at Wash			1:00	Cleveland at Houston	1:00
New York Jets			4:05	Miami at New Orleans	1:00
Minnesota at A		•	4:15		
				Washington at New York Giants	1:00
Dallas at Oakla		4	4:15	Jacksonville at St. Louis	1:00
San Francisco	at Arizona (I	vlexico)	8:30	Oakland at Tennessee	1:00
				Kansas City at San Diego	4:05
	Monday, (Oct. 3		Philadelphia at Denver	4:15
Green Bay at C	arolina		9:00	Tampa Bay at San Francisco	4:15
				Buffalo at New England	8:30
	WEEK F	IVE		Monday, Oct. 31	
(Open dates: K	ansas Citv.	Minnesota, Ne	ew York	Baltimore at Pittsburgh	9:00
Giants, Oaklan					
	Sunday, 0	Oct. 9		WEEK NINE	
New England a			1:00	(Open dates: Buffalo, Dallas, Denver, St. Loui	ic)
Miami at Buffa			1:00		13)
			1:00	Sunday, Nov. 6	1.00
Chicago at Clev				Cincinnati at Baltimore	1:00
Baltimore at Do			1:00	Tennessee at Cleveland	1:00
New Orleans a			1:00	Houston at Jacksonville	1:00
Tennessee at H			1:00	Oakland at Kansas City	1:00
Tampa Bay at I	New York Je	ts	1:00	Atlanta at Miami	1:00
Seattle at St. Lo	ouis		1:00	Detroit at Minnesota	1:00
Indianapolis at	San Francis	co	4:05	Chicago at New Orleans	1:00
Carolina at Ariz			4:15	San Diego at New York Jets	1:00
Philadelphia at			4:15	Carolina at Tampa Bay	1:00
Washington at			4:15	Seattle at Arizona	4:05
Cincinnati at J			8:30		
Cilicililati at 3		Nat 10	0.30	New York Giants at San Francisco	4:05
D' 1	Monday, C	JCL. IU	0.00	Pittsburgh at Green Bay	4:15
Pittsburgh at S	an Diego		9:00	Philadelphia at Washington	8:30
	WEEK	CIV		Monday, Nov. 7	
(0)				Indianapolis at New England	9:00
(Open dates: A	izona, Greer	i Bay, Philadei	pnia, San	MEET 40	
Francisco)				WEEK 10	
o	Sunday, O	CT. Tb		(Open dates: Cincinnati, New Orleans, Sar	ı Diego,
Cleveland at Ba			1:00	Tennessee)	
Minnesota at C			1:00	Sunday, Nov. 13	
New York Gian			1:00	Kansas City at Buffalo	1:00
Carolina at Det			1:00	San Francisco at Chicago	1:00
Washington at	Kansas City	,	1:00	Arizona at Detroit	1:00
Atlanta at New	Orleans		1:00	Houston at Indianapolis	1:00
Jacksonville at			1:00	Baltimore at Jacksonville	1:00
Miami at Tamp			1:00	New England at Miami	1:00
Cincinnati at Te			1:00	Minnesota at New York Giants	1:00
New York Jets			4:15		
New England a			4:15	Washington at Tampa Bay	1:00
				New York Jets at Carolina	4:05
San Diego at C			4:15	Denver at Oakland	4:05
Houston at Sea			8:30	Green Bay at Atlanta	4:15
Ct lands at 1	Monday, C	JCT. 1/	0.00	St. Louis at Seattle	4:15
St. Louis at Ind	ianapolis		9:00	Cleveland at Pittsburgh	8:30
	WEEK OF	-\/ENI		Monday, Nov. 14	
Control of Persons	WEEK SI			Dallas at Philadelphia	9:00
(Open dates: C	arolina, Jacks	sonville, New	England,		
Tampa Bay)	STEWARTS.	ALCOHOL: NO THE		WEEK 11	
1000	Sunday, O	ct. 23		Sunday, Nov. 20	
Pittsburgh at C		0	1:00	Tampa Bay at Atlanta	1:00
Detroit at Cleve	eland	and the same	1:00	Carolina at Chicago	1:00
The same of the sa		N 163 (37-1			



Indianapolis at Cincinnati	1:00	WEEK 15	
Miami at Cleveland	1:00	Saturday, Dec. 17	
Detroit at Dallas	1:00	Tampa Bay at New England	1:30
New Orleans at New England	1:00	Kansas City at New York Giants	5:00
Philadelphia at New York Giants	1:00	Denver at Buffalo	8:30
Arizona at St. Louis	1:00	Sunday, Dec. 18	0.50
Jacksonville at Tennessee	1:00	Arizona at Houston	1:00
Oakland at Washington	1:00	San Diego at Indianapolis	1:00
Seattle at San Francisco	4:05	San Francisco at Jacksonville	1:00
Pittsburgh at Baltimore	4:15	New York Jets at Miami	1:00
New York Jets at Denver	4:15	Pittsburgh at Minnesota	1:00
Buffalo at San Diego	4:15	Carolina at New Orleans	1:00
Kansas City at Houston	8:30	Seattle at Tennessee	1:00
Monday, Nov. 21	0.00	Dallas at Washington	1:00
Minnesota at Green Bay	9:00	Cincinnati at Detroit	4:05
,		Cleveland at Oakland	4:05
WEEK 12		Philadelphia at St. Louis	4:15
Thursday, Nov. 24		Atlanta at Chicago	8:30
Atlanta at Detroit	12:30	Monday, Dec. 19	0.50
Denver at Dallas	4:15	Green Bay at Baltimore	9:00
Sunday, Nov. 27		Green bay at baltimore	3.00
Carolina at Buffalo	1:00	WEEK 16	
Baltimore at Cincinnati	1:00	Saturday, Dec. 24	
St. Louis at Houston	1:00	Dallas at Carolina	1:00
New England at Kansas City	1:00	Buffalo at Cincinnati	1:00
Cleveland at Minnesota	1:00	Pittsburgh at Cleveland	1:00
Chicago at Tampa Bay	1:00	Jacksonville at Houston	1:00
San Francisco at Tennessee	1:00	San Diego at Kansas City	1:00
San Diego at Washington	1:00	Tennessee at Miami	1:00
Jacksonville at Arizona	4:05	Detroit at New Orleans	1:00
Miami at Oakland	4:05	San Francisco at St. Louis	1:00
Green Bay at Philadelphia	4:15	Atlanta at Tampa Bay	1:00
New York Giants at Seattle	4:15	New York Giants at Washington	1:00
New Orleans at New York Jets	8:30	Philadelphia at Arizona	4:05
Monday, Nov. 28		Oakland at Denver	4:15
Pittsburgh at Indianapolis	9:00	Indianapolis at Seattle	4:15
		Sunday, Dec. 25	
WEEK 13		Chicago at Green Bay	5:00
Sunday, Dec. 4		Minnesota at Baltimore	8:30
Houston at Baltimore	1:00	Monday, Dec. 26	
Atlanta at Carolina	1:00	New England at New York Jets	9:00
Green Bay at Chicago	1:00		
Jacksonville at Cleveland	1:00	WEEK 17	
Minnesota at Detroit	1:00	Saturday, Dec. 31	
Tennessee at Indianapolis	1:00	Denver at San Diego	4:30
Buffalo at Miami	1:00	New York Giants at Oakland	8:00
Tampa Bay at New Orleans	1:00	Sunday, Jan. 1	
Dallas at New York Giants	1:00	Carolina at Atlanta	1:00
Cincinnati at Pittsburgh	1:00	Baltimore at Cleveland	1:00
Washington at St. Louis	4:05	Arizona at Indianapolis	1:00
Arizona at San Francisco	4:05	Cincinnati at Kansas City	1:00
Denver at Kansas City	4:15	Chicago at Minnesota	1:00
New York Jets at New England	4:15	Miami at New England	1:00
Oakland at San Diego	8:30	Buffalo at New York Jets	1:00
Monday, Dec. 5		Detroit at Pittsburgh	1:00
Seattle at Philadelphia	9:00	New Orleans at Tampa Bay	1:00
14.		Tennessee at Jacksonville	4:05
WEEK 14		Houston at San Francisco	4:05
Sunday, Dec. 11		Seattle at Green Bay	4:15
New England at Buffalo	1:00	Washington at Philadelphia	4:15
Tampa Bay at Carolina	1:00	St. Louis at Dallas	8:30
Cleveland at Cincinnati	1:00	POSTSEASON	
Indianapolis at Jacksonville	1:00		
St. Louis at Minnesota	1:00	Saturday, January 7	
Oakland at New York Jets	1:00	AFC and NFC Wild-Card Games	
Chicago at Pittsburgh	1:00	Sunday, January 8	
Houston at Tennessee	1:00	AFC and NFC Wild-Card Games	
Washington at Arizona	4:05	Saturday, January 14	
New York Giants at Philadelphia	4:05	AFC and NFC Divisional Playoffs	
San Francisco at Seattle	4:05	Sunday, January 15	
Kansas City at Dallas	4:15	AFC and NFC Divisional Playoffs	
Baltimore at Denver	4.15	Sunday, January 22	

Sunday, January 22

AFC and NFC Championship Games Sunday, February 5
Super Bowl XL at Ford Field, Detroit

Sunday, February 12 Pro Bowl at Honolulu, Hawaii

4:15

4:15 8:30

9:00

Monday, Dec. 12

Baltimore at Denver

Miami at San Diego Detroit at Green Bay

New Orleans at Atlanta



MEDIA INFORMATION

CREDENTIALS: Credential requests are honored only for working media on specific assignment for a recognized news organization or sports publication. Credentials are not issued to freelance writers or photographers unless requested by a recognized news organization or sports publication. All credential requests must be submitted in writing on company letterhead to Dan Edwards, Vice President of Communications and Media, Jacksonville Jaguars, One Alltel Stadium Place, Jacksonville FL 32202, or by fax to (904) 633-6055. Requests must be received at least one week prior to a home game.

PARKING: Parking in lots surrounding the stadium is limited. Every effort will be made to accommodate requests for parking passes, but parking cannot be provided for all credentialed media. The appropriate parking pass will be required for access to all stadium parking lots on game days. Television trucks which provide satellite, uplink or microwave functions will be parked in the TV truck compound near Gate 1, and a parking pass is required.

MEDIA ENTRANCE, CREDENTIAL WILL CALL: The media entrance at the stadium is Gate 1, at the southwest corner of the stadium. The appropriate game credential must be presented at the media entrance for admission to the stadium. Game credentials not picked up in advance will be available on game day at the media will-call window at Gate 1. The Media Will Call window will open three hours prior to kickoff. Parking passes will not be left at the Will Call window.

PHOTOGRAPHERS: Sideline access for NFL games is limited to photographers and videographers on assignment for a recognized news organization or sports publication. No one except network television personnel and authorized game personnel will be admitted to the field without a camera. All field photographers must remain outside the bench areas and outside the yellow border surrounding the playing field. The photographers check-in location is near the media entrance on the service hallway.

POSTGAME INTERVIEWS AND LOCKERROOM ACCESS: Members of the media needing to conduct postgame interviews will be given access to the Jaguars' interview room after each game, as well as the home and visiting lockerrooms. Jaguars hew coach coach Jack Del Rio conducts his postgame news conference in the team meeting room. The visiting head coach will be available in a room off the visitors lockerroom.

DURING THE WEEK

MEDIA WORKROOM: The media workroom in the stadium is located just inside the media entrance. This room is available to working media during business hours throughout the week. Phones, Jaguars updates and NFL news releases, and other information is available.


JACK DEL RIO INTERVIEWS: Head coach Jack Del Rio conducts his weekly news conference on Mondays in the media workroom. He is not available on Tuesdays, but is available to the media on Wednesdays and Thursdays.

PLAYER INTERVIEWS: The Jaguars lockerroom is open to accredited media for specific interview periods during the week. On Mondays players are available, and on Tuesdays there is no availability, as this is the players' off day. The lockerroom is also open to the media on Wednesdays, Thursdays and Fridays. All interviews should be arranged through the Jaguars communications department. Interviews may be conducted in person or by phone, but please call in advance to schedule.

MEDIA WEBSITE: The Jaguars' media website can be accessed on the worldwide web at: www.jaguars.com/pr and on the NFL's Web Site at: www.nfl.com. Daily updates, injury reports and other news is posted as well.

HOW TO REACH THE JAGUARS' COMMUNICATIONS STAFF

HUNTER ROBINSON — Phone: (904) 633-6581; E-mail: robinsonh@jaguars.nfl.com RYAN ROBINSON — Phone: (904) 633-6598; E-mail: robinsonr@jaguars.nfl.com ALISA ABBOTT — Phone: (904) 633-6590; E-mail: abbotta@jaguars.nfl.com DAN EDWARDS — Phone: (904) 633-6202; E-mail: edwardsd@jaguars.nfl.com



BRIGHT CRISP CLEAN PURE

Bright because it's fresh. Clean because it's pure.

With a crisp taste known only to the King of beers. The perfect balance between true flavor and true refreshment.







cogginauto_®com

Coggin Pontiac-GMC on Atlantic Jacksonville (904) 724-2310

Coggin Nissan on Atlantic Jacksonville (904) 642-7900

Coggin Kia on Atlantic Jacksonville (904) 723-3210

Coggin Honda on Atlantic Jacksonville (904) 565-8800

Coggin Toyota-Scion at the Avenues Jacksonville (904) 262-0338

Coggin Chevrolet at the Avenues
Jacksonville (904) 260-7777

Coggin Nissan at the Avenues Jacksonville (904) 880-3000

Coggin Pontiac-GMC of Orange Park Jacksonville (904) 777-9999

> Coggin Chevrolet Kissimmee (407) 933-8000

Coggin Honda of Ft. Pierce Ft. Pierce (772) 467-9998

Coggin Motor Mall Mercedes - BMW Ft. Pierce (772) 466-7000 Coggin Deland Honda Deland (386) 738-0007

Coggin Deland Ford-Lincoln-Mercury Orange City (386) 775-1000

Coggin Honda of St. Augustine St. Augustine (904) 353-1664

Coggin Honda Superstore Orlando (407) 851-9118

Coggin Pontiac-GMC-Buick Kissimmee (407) 847-8122