PRESEASON WEEK 1 GAME RELEASE #OAKvsAZ

Mark Dalton - Vice President, Media Relations Chris Melvin - Director, Media Relations Mike Helm - Manager, Media Relations Matt Storey – Media Relations Coordinator 🛛 Morgan Tholen – Media Relations Assistant



ARIZONA CARDINALS (13-3 in 2015) VS. OAKLAND RAIDERS (7-9 in 2015) University of Phoenix Stadium | August 12, 2016 | 7:00 PM

THIS WEEK'S GAME

The Cardinals begin their 11th season at University of Phoenix Stadium this week when they open the preseason against the Oakland Raiders. Arizona has sold out every game (preseason and postseason included) at University of Phoenix Stadium, and this week's game will make it 105 consecutive sellouts.

Arizona enters the 2016 campaign with high expectations coming off one of the most successful seasons in team history. The Cards set a franchise record with 13 wins, capturing the NFC West title and reaching the NFC Championship Game. Arizona finished with the NFL's #1 ranked offense for the first time in franchise history and set team records for points (489), TDs (59), total net yards (6,533) and first downs (373). The defense ranked fifth in the NFL. It marked the first time since 1963 the Cardinals finished in the top five on both offense and defense.

The overwhelming majority of players who led the team in 2015 return this season, including all 13 players who scored an offensive TD for Arizona last season. In fact, the Cardinals offense returns every player who scored a TD, caught a pass or had a rushing attempt last season.

The leader of the Cards offensive attack - QB Carson Palmer - also returns for his fourth season in Arizona. He is coming off a year in which he set franchise single-season records with 4,671 passing yards, 35 TD passes and a 104.6 passer rating and was a finalist for the NFL MVP award. Also returning are WR Larry Fitzgerald, who set a franchise record with 109 receptions in 2015, and second-year RB David Johnson, who led the team with a franchise rookie record 13 total TDs last year.

On defense, the Cardinals added LB Chandler Jones and S Tyvon Branch to a group that includes Pro Bowlers DT Calais Campbell, CB Patrick Peterson and S Tyrann Mathieu, who signed a five-year contract extension with Arizona during the first week of training camp.

Next week the Cardinals will travel to San Diego for two joint practices with the Chargers and then the two teams will meet in the second game of the preseason at Qualcomm Stadium.

THIS WEEK'S HIGHLIGHTS

--Arizona begins its 11th season at University of Phoenix Stadium this week when it hosts Oakland in the preseason opener. Arizona has sold out all 104 games played at the venue since it opened in 2006. This week's game will be #105.

--The Cardinals offense returns every player who scored a TD, caught a pass or had a rushing attempt last season.

--The Cardinals roster features 12 players who have been selected to the Pro Bowl, including eight who were voted in last season. Only Carolina (13) has more Pro Bowlers on its roster than Arizona.

--In the past week, the Cardinals have signed Pro Bowlers S Tyrann Mathieu, QB Carson Palmer and WR Larry Fitzgerald to contract extensions.

--The Cardinals are one of five NFL teams that have won at least 10 games in each of the last three seasons, joining Seattle, New England, Denver and Cincinnati.

--On Tuesday and Wednesday of next week the Cardinals will hold joint practices with the Chargers in San Diego during the run-up to their preseason matchup.

ARIZONA CARDINALS - 2016 SCHEDULE

Date Aug. 12 Aug. 19 Aug. 28 Sept. 1	Depponent OAKLAND @ San Diego @ Houston~ DENVER	Preseason Location Univ. of Phoenix Stadium Qualcomm Stadium NRG Stadium Univ. of Phoenix Stadium	<u>AZ Time</u> 7:00 PM 6:00 PM 1:00 PM 6:30 PM
Jept. 1			0.501101
Data		egular Season	A7 Time
Date	Opponent NEW ENGLAND+	Location Univ. of Phoenix Stadium	<u>AZ Time</u> 5:30 PM
Sep. 11 Sep. 18	TAMPA BAY	Univ. of Phoenix Stadium	1:05 PM
			105 PW 10:00 AM
Sep. 25	@ Buffalo	Ralph Wilson Stadium	
Oct. 2	LOS ANGELES	Univ. of Phoenix Stadium	1:25 PM
Oct. 6	C	Levi's Stadium	5:25 PM
Oct. 17	NY JETS^	Univ. of Phoenix Stadium	5:30 PM
Oct. 23	SEATTLE+ *	Univ. of Phoenix Stadium	5:30 PM
Oct. 30	@ Carolina*	Bank of America Stadium	1:25 PM
Nov. 6	BYE		
Nov. 13	SAN FRANCISCO*	Univ. of Phoenix Stadium	2:25 PM
Nov. 20	@ Minnesota*	U.S. Bank Stadium	11:00 AM
Nov. 27	Atlanta*	Georgia Dome	11:00 AM
Dec. 4	WASHINGTON*	Univ. of Phoenix Stadium	2:25 PM
Dec. 11	@ Miami*	New Miami Stadium	11:00 AM
Dec. 18	NEW ORLEANS*	Univ. of Phoenix Stadium	2:05 PM
Dec. 24	@ Seattle*	CenturyLink Field	2:25 PM
Jan. 1	@ Los Angeles*	L.A. Memorial Coliseum	2:25 PM

NBC Sunday Night Football **ESPN Monday Night Football** # Thursday Night on NFL Network

~FOX National Subject to flexible scheduling decisions

THIS WEEK'S MEDIA SCHEDULE

Below is the Cardinals practice and media schedule for the upcoming week of training camp.

Following walk-thru, head coach Bruce Arians and Carson Palmer will be available in the Cardinals press conference room on specified days. Following afternoon practice, players are available coming off the field.

Tuesday, August 9

Media availability following walk through at approx. 11:00 AM Head coach Bruce Arians, QB Carson Palmer and players will be available Afternoon Practice: 2:00-4:30 PM

Wednesday, August 10

Media availability following walk through at approx. 11:00 AM Players and head coach Bruce Arians will be available Afternoon Practice: 2:00-4:30 PM

Thursday, August 11

No player or coach availability

Friday, August 12

Raiders vs. Cardinals, 7:00 PM, University of Phoenix Stadium



BROADCAST INFORMATION

Television: ABC-15 (KNXV-TV) / Play-By-Play: Dave Pasch Analyst: Ron Wolfley Sideline: Jody Jackson

Cardinals Radio: Arizona Sports 98.7 FM / Play-By-Play: Paul Calvisi Analyst: Bertrand Berry Sideline: Damien Anderson Spanish Television: UniMas 35 (KFPH-TV) / Play-By-Play: Felipe Corral Analyst: Edgar Zambrano



Cardinals Spanish Radio: KQMR 100.3 FM & KHOV 105.3 FM / Play-Blay: Gabriel Trujillo Analyst: Rolando Cantu

CARDS-RAIDERS CONNECTIONS

Raiders Connections

Cardinals QB **Carson Palmer** played for the Raiders from 2011-12. He was traded to Oakland from Cincinnati in 2011 and went on to play in 25 games (24 starts) with the Raiders, and he became the second QB in team history to top 4,000 yards in a season when he threw for 4,018 vards in 2012.

Cardinals T Jared Veldheer played with Oakland from 2010-13. He was a third-round pick of the Raiders in the 2010 draft and played in 53 games (48 starts) in four seasons.

Cardinals S Tyvon Branch was chosen by the Raiders in the fourth round of the 2008 draft and spent seven years with Oakland (2008-14), playing in 75 games (67 starts) and leading the team in tackles three straight years from 2009-11.

Cardinals CB Mike Jenkins played for the Raiders in 2013, starting 15 games and recording a career-best 75 tackles.

Cardinals G Antoine McClain spent part of the 2013 season with the Raiders but did not see game action.

Cardinals T John Wetzel signed with the Raiders in 2013 as a rookie free agent but was released during training camp.

Cardinals CBs coach Kevin Ross coached safeties for the Raiders from 2010-11.

Cardinals LBs coach Bob Sanders served in the same position with Oakland from 2013-14.

Cardinals Connections Raiders DT Dan Williams played for the Cardinals from 2010-14. Arizona's first-round pick (26th overall) in 2010, Williams played in 70 games (40 starts) in five seasons with the Cardinals.

Raiders WRs coach Rob Moore played with the Cardinals from 1995-2001, recording 322 receptions for 5,110 yards and 27 TDs with Arizona. In 1997, he led the NFL with 1,584 yards (the second-highest single-season total in franchise history) on a career-best 97 catches.

Raiders General Manager Reggie McKenzie played for the Cardinals from 1989-90, but was placed on injured reserve both seasons.

Bay Area Connections Cardinals \$LB Deone Bucannon is a Fairfield, CA native and attended Vanden High School.

Cardinals LB Tristan Okpalaugo is from Livermore, CA and graduated from Granada High School.

Cardinals RB Stepfan Taylor (2009-12) and DT Josh Mauro (2009-13) both played at Stanford.

The following Cardinals are also from the state of California: QB Matt Barkley (Santa Ana), C Taylor Boggs (Pasadena), LB Donald Butler (Sacramento), WR Amir Carlisle (Santa Clara), TE Darren Fells (Fullerton), LB Alani Fua (San Fernando Valley), CB Asa Jackson (Sacramento), S Tony Jefferson (Chula Vista), TE Troy Niklas (Fullerton), QB Carson Palmer (Rancho Santa Margarita), RB Elijhaa Penny (Lakewood), DT Frostee Rucker (Tustin) and P Garrett Swanson (Riverside).

Arizona Connections

Raiders Head Strength and Conditioning coach **Joe Gomes** worked at EXOS (formerly Athletes' Performance) in Phoenix from 2006-14, and Strength and Conditioning Assistants Kevin Kijowski and Wesley Miller also worked at EXOS.

Raiders LB Korey Toomer played at Arizona Western College before transferring to Idaho.

Family Connections

Cardinals Football Operations Coordinator Matt Caracciolo is the brother of **Peter Caracciolo**, who works in football operations for the Raiders.

Cardinals QB Drew Stanton (2007-11) played for the Lions while Raiders Quarterbacks coach Todd Downing (2009-13) served as an assistant in Detroit.

Cardinals DT Red Bryant (2008-13) was a teammate of Raiders LBs Bruce Irvin (2012-15) and Malcolm Smith (2011-14) with the Seahawks.

Cardinals QB Carson Palmer (2003-10), TE Jermaine Gresham (2010-14), DT Frostee Rucker (2006-11), G Evan Mathis (2008-10) and CB Shaun Prater (2012) all played for the Bengals with Raiders S Reggie Nelson (2010-15)

Cardinals QB **Matt Barkley** played for the Eagles in 2014 when Raiders Offensive Coordinator **Bill Musgrave** was the team's quarterbacks coach.

Cardinals QB Jake Coker (2014-15) and DT Ed Stinson (2009-13) played for Alabama with Raiders WR Amari Cooper (2012-14).

Cardinals T D.J. Humphries played at Florida with Raiders LB Neiron Ball and DT Leon Orr from 2012-14.

CARDS vs. RAIDERS - THE SERIES

This week's matchup between the Cardinals and Raiders marks the 15th time the two teams have met in the preseason. The preseason series between the Cards and Raiders dates back to 1976, a game that was played in Tempe, AZ while the Cards were still based in St. Louis. This week's game marks the eighth meeting between the teams dating back to 2004.

The preseason series is knotted at seven games apiece, with the Cardinals winning five of the last six meetings, including each of the last four games. This week marks the Raiders first visit to University of Phoenix Stadium since 2012.

The Cardinals and Raiders last met in the Week 3 of the 2015 preseason when Arizona traveled to O.co Coliseum and came away with a 30-23 win. Including the regular season, this week's matchup marks the eighth meeting between the two teams in the last 10 years.

CARDS-RAIDERS PRESEASON SERIES

- **Overall Preseason Series:** 7-7
- Cardinals at home vs. Oak: 3-4
- First Preseason Meeting: 8/7/76 vs. Oak, L, 20-9 (Tempe, AZ) .
- Last Preseason Meeting: 8/30/15 @ Oak, W, 30-23 Last Cardinals Win: 8/30/15 @ Oak, W, 30-23 • .

2015 SEASON STATISTICS

Carde

Rank | Raiders

Dank

Statistic

Statistic	Larus	Ndlik	Raiuers	<u>Ndlik</u>
Points Scored/Game	30.6	2	22.4	17
Points Allowed/Game	19.6	7t	24.9	17
TDs Scored	58	2	42	15t
TDs Allowed	34	6t	41	14t
Rushing TDs	16	6t	7	24t
Passing TDs	35	3t	34	6t
Return TDs	7	1t	1	27t
Rushing TDs Allowed	9	8t	12	20t
Passing TDs Allowed	24	11t	25	15t
Return TDs Allowed	1	3	4	16t
Sacked/Yards Lost	27/159	4t	33/250	11t
Fumbles/Lost	23/11	23t	27/10	18t
Field Goals Made	28/31	13t	21/26	27t
Total Yards/Game	408.3	1	333.5	24
Opp. Total Yards/Game	321.7	5	363.6	22
Rushing Yards/Game	119.8	8	91.1	28
Opp. Rushing Yards/Game	91.3	6	104.9	13
Passing Yards/Game	288.5	2	242.4	16
Opp. Passing Yards/Game	230.4	8	258.8	26
Turnover Ratio	+9	4	+1	17
Average Time of Possession	32:04	1	29:19	25

THE COACHES



Overall Record 76-82 Regular Season Record 75-80 Playoff Record 1-2 Years as NFL Head Coach 11th Years with Team 2nd



*Includes Arians' 9-3 record as interim head coach with the Colts in 2012, for which he earned NFL Coach of the Year honors.

Two-time NFL Coach of the Year (2012, 2014), Bruce Arians is in his fourth season in Arizona and 24th season coaching in the NFL. Arians became an NFL head coach for the first time when the Cardinals hired him on January 17, 2013. Arizona has posted a 35-15 record (including postseason) under Arians, who is just the 10th coach in NFL history to post three straight 10+ win seasons in his first three years as a head coach in the NFL. Including his tenure as interim head coach with Indy in 2012, Arians has posted a 43-17 regular season record as head coach. Among active NFL head coaches, only Bill Belichick (46) and Pete Carroll (44) have more wins in his last 60 games.

Named the 19th head coach in franchise history on January 15, 2015, Jack Del Rio is in his second season with Oakland and his 11th as a head coach in the NFL. The Raiders posted a 7-9 record in 2015 during their first season under Del Rio, which represented a four-win improvement from the previous season. Del Rio joined the team after spending three seasons (2012-14) as the defensive coordinator in Denver, which included a trip to Super Bowl XLVIII. Now in his 31st season in the NFL (including 11 seasons as a player and 20 seasons as a coach), Del Rio served as head coach in Jacksonville for nine seasons (2003-11).

ALL OR NOTHING: A SEASON WITH THE ARIZONA CARDINALS

"Has anyone ever won an Emmy and a Super Bowl in the same calendar year? Because the Cardinals have a pretty good shot, thanks to an unprecedented decision to allow NFL Films behind the scenes for their entire 2015 season. The result is a game-changing sports documentary in "All or Nothing." - Will Brinson, CBSSports.com

In a collaboration with Amazon and NFL Films, the Cardinals are featured in a groundbreaking series, All or Nothing, which premiered exclusively on Amazon Video in July.

Drafting off NFL Films' huge success in the sports reality genre, *All or Nothing* offers fans a glimpse into the week-to-week drama that unfolds within the lives of players, coaches and owners of an NFL franchise during the course of the regular season. It is the first series in the history of the NFL to exclusively capture the behind-the-scenes stories – both on and off the field -- of a single team over the course of an entire season

"We take tremendous pride in the dedicated and talented people that make up our organization and welcomed this opportunity to showcase them," said **Michael Bidwill**. "This unprecedented look into what it takes to compete in the National Football League is something that we think viewers will find fascinating."

All eight, hour-long episodes of All or Nothing: A Season with the Arizona Cardinals are available to all Amazon customers via the Amazon Video app for TVs, connected devices including Fire TV, and mobile devices or online.

The show takes viewers inside the locker room, on the sidelines, and to the homes of Cardinals players and team personnel for an extraordinary view into the NFL's regular season, one that would culminate with the NFC Championship game and ultimately become the best regular season in franchise history.

• The series picks up with the Cardinals following the season-ending injury to QB Carson Palmer in 2014

• It follows the team's brain trust of Bidwill, general manager Steve Keim and head coach Bruce Arians starting with the 2015 NFL Draft and continuing throughout the season

• Along the way the series chronicles the on and off-field events in the lives of Arizona players, including Pro Bowlers Palmer, WR Larry Fitzgerald, CB Patrick Peterson and S Tyrann Mathieu, as well as RB David Johnson.

"This show gives customers a front row seat to some of the most exciting, never before seen, football action," said **Michael Paull**, Vice President, Digital Video at Amazon. "There is a thrilling story behind how these athletes compete on the field, and we are very excited to work with the NFL to deliver amazing programming for our customers."

HOW TO WATCH

All or Nothing this is free to anyone who signs up as an Amazon customer through August 31. After August 31, you must be an Amazon Prime member to view the program.

FIND THE AMAZON HOME PAGE ON YOUR DEVICE: You can access the series from Amazon.com. If watching from a tablet or phone, download the Amazon app.

AFTER SIGNING IN, THERE ARE TWO WAYS TO FIND THE SHOW: You can search "All or Nothing" to take you to the series page. Or you can go to amazon.com/allornothing.

THERE ARE TWO VERSIONS OF THE SERIES TO CHOOSE FROM: You can pick the "Unrated" version, which includes the blue language uttered by Bruce Arians and others. You can pick the "Rated" TV-14 version, which edits the mature language and content. Viewers can also choose to watch with the dialogue in Spanish. All choices are available on the "All or Nothing" page on Amazon.com.

FOR MORE SPECIFIC INSTRUCTIONS FOR VARIOUS DEVICES: Visit www.amazon.com/howtostream to see Amazon's instructions for accessing Amazon from other devices, such as Amazon Fire, game consoles and smart TVs.

INTERNATIONAL INFORMATION: The series is available now on both amazon.co.uk and amazon.de in English. It is also available on amazon.co.jp in Japanese and will be made available on amazon.de in German on Aug. 12. Outside the United States, only the first episode is available for free.

REACTION TO CARDINALS AND ALL-OR-NOTHING SERIES

"The entire series reaches its hilt with Fitzgerald's catch-and-run, but most of my favorite parts of All or Nothing happen in those quiet moments when the players get together. These take place everywhere — from the practice field to the locker room to various meetings — and are tiny pieces of football nerdery that fans rarely get to see." - **Robert Mays**, TheRinger.com

"After watching the new All or Nothing series from the Arizona Cardinals, NFL Films, and Amazon.com, one word best describes the most appropriate reaction: More. All or Nothing cements the Cardinals as a team that will attract a lot attention far beyond its home market." - Mike Florio, ProFootballTalk.com

"It has long been established that NFL Films is one of the best things the league has going for it. Along those lines, "Hard Knocks," the now-annual behindthe-scenes look at one team's training camp and preseason has become an incredibly popular franchise. But now NFL Films has taken things one step further, giving viewers an all-access pass for an entire season. The franchise to agree to such a thing? The Arizona Cardinals. Whether you're a fan of the Cardinals or not, if you love "Hard Knocks," "All or Nothing" is even better." - Shalise Manza Young, Yahoo!Sports.com

"All or Nothing" is "Hard Knocks" on steroids. Covers every game like a movie. I was blown away. - Peter Schrager, @PSchrags

Would've loved to have played for this man @BruceArians. #NoRiskIt #NoBiscuit - Dwayne "The Rock" Johnson, @TheRock

This new Amazon show is really great. Highly recommend it. No doubt the future of Sports TV. - Ariel Helwani, @arielhelwani

I'm three episodes into Amazon's "All of Nothing" series on the @AZCardinals & it is absolutely superb. Can't recommend it enough. - Jimmy Traina, @JimmyTraina

Mannnnn, I can't wait for you guys to see #AllOrNothing. Incredible story and even better storytelling. - Rand Getlin, @Rand_Getlin

It's great in the summer to disconnect & take a break from football ... or watch @NFLFilms' #AllorNothing. So good. - Ian Rapoport, @RapSheet

Just finished All Or Nothing. Fantastic job, NFL Films. Steve and Ed would be proud. - Paul Domowitch, @pdomo

About to hit @amazon - a series about @AZCardinals 2015 March to the NFC Champ gm - it's fantastic. Fans get to see way behind the curtain !!! - Joe Buck, @Buck









NEW FACES IN 2016

Below is a breakdown of the new faces in Arizona this season:

• The Cards have added 9 veteran free agents, 6 draft picks and 18 rookie free agents this season. In all, 33 of the 90 players (36.7%) on the current roster were not with the Cardinals during the 2015 season.

Below is a look at the Cardinals roster turnover each season under GM **Steve Keim**:

Training Camp Rosters (2013-16)

YearNew PlayersPct20135156.720143943.320153741.120163336.7

• Of the 90 players on the Cardinals training camp roster, 43 appeared in at least one game for Arizona last season.

Veteran Players – Position (Previous Team)

Alan Ball - Cornerback (Chicago) Taylor Boggs - Center (Detroit) Tyvon Branch - Safety (Kansas City) Asa Jackson - Cornerback (Cincinnati) Mike Jenkins - Cornerback (Tampa Bay) Chandler Jones - Linebacker (New England) Evan Mathis - Guard (Denver) Tristan Okpalaugo - Linebacker (Toronto Argonauts-CFL) Shaun Prater - Cornerback (Denver)

Draft Picks – Position (Selection)

Robert Nkemdiche - Defensive Tackle (1st Round, 29th Overall) Brandon Williams - Cornerback (3rd Round, 92nd Overall) Evan Boehm - Center (4th Round, 128th Overall) Marqui Christian - Safety (5th Round, 167th Overall) Cole Toner - Guard (5th Round, 170th Overall) Harlan Miller - Cornerback (6th Round, 205th Overall)

Rookie Free Agents – Position (School)

Jake Bernstein - Guard (Vanderbilt) Elie Bouka - Cornerback (Calgary) Marquis Bundy - Wide Receiver (New Mexico) Kameron Canaday - Long Snapper (Portland State) Amir Carlisle - Wide Receiver (Notre Dame) Jake Coker - Quarterback (Alabama) Clay DeBord - Tackle (Eastern Washington) Daniel Dillon - Long Snapper (Campbell) Matthias Farley - Safety (Notre Dame) Trevon Hartfield - Cornerback (SW Oklahoma State) Chris Hubert - Wide Receiver (Fayetteville State) Lamar Louis - Linebacker (LSU) Franky Okafor - Wide Receiver (SE Oklahoma State) Elijhaa Penny - Running Back (Idaho) Givens Price - Tackle (Nebraska) Garrett Swanson - Punter (Fresno State) Hakeem Valles - Tight End (Monmouth) Ronald Zamort - Cornerback (Western Michigan)

ROOKIE FREE AGENTS

An annual part of training camp is watching to see which undrafted free agents can overcome the odds and make the 53-man roster. The Cardinals have 18 rookie free agents in camp this year that are hoping to follow in the footsteps of players such as **Chandler Catanzaro**, Jaron Brown and **Tony Jefferson** to make the opening day roster after joining the team as a free agent out of college.

A total of 14 players who entered the NFL as rookie free agents appeared in at least one game for the Cardinals last season. That total includes four players - CB **Cariel Brooks**, LBs **Alani Fua** and **Gabe Martin**, and NT **Xavier Williams** - who signed as rookie free agents in 2015.

Some Notable Former Rookie Free Agents

WR Jaron Brown – Has played in all 48 games in his first three seasons and has 44 receptions for 513 yards and four TDs.

K Chandler Catanzaro – Finished third in the NFL with 137 points last season, which is the second-best season total in franchise history.

TE Darren Fells – Has started 17 of 24 games played the last two seasons, totaling 26 receptions for 382 yards and three TDs. Also has five receptions for 51 yards and two TDs in the postseason.

S Tony Jefferson – Has played every game his first three NFL seasons and has 165 tackles, 3.0 sacks, two INTs, six passes defensed, three forced fumbles and 13 special teams tackles.

DT Josh Mauro – Has appeared in 19 games in two seasons with Arizona, registering 22 tackles, a sack, a forced fumble and two fumble recoveries in 2015.

A LOT OF TALENT RETURNS

By any measure, Arizona posted one of the best seasons in franchise hsitory in 2015. Like every NFL team, the Cardinals roster underwent change in the offseason. However, the overwhelming majority of players who led the team in 2015 return this season.

A total of 22 different players scored points for the Cardinals in 2015 and 20 of those players return in 2016.

urrent Cards who Scored in 2015

Current Cards who Sc	ored in 2015	
Player	Points	
Chandler Catanzaro	137 (53 PAT,	28 FG)
David Johnson	78 (13 TD)	
Larry Fitzgerald	54 (9 TD)	
John Brown	42 (7 TD)	
Michael Floyd	36 (6 TD)	Ariz
Darren Fells	18 (3 TD)	All 13
Andre Ellington	18 (3 TD)	for th
Chris Johnson	18 (3 TD)	
Troy Niklas	12 (2 TD)	Of t
J.J. Nelson	12 (2 TD)	489 p
Tyrann Mathieu	6 (TD)	477 v
Deone Bucannon	6 (TD)	on the
Kerwynn Williams	6 (TD)	
Tony Jefferson	6 (TD)	Ever
Jaron Brown	6 (TD)	ther c
Jermaine Gresham	6 (TD)	returr
Justin Bethel	6 (TD)	
Carson Palmer	6 (TD)	
Frostee Rucker	2 (Safety)	
Kevin Minter	2 (Safety)	

NOTES ON RETURNERS

--Arizona scored 51 offensive TDs in 2015. All 13 players who scored an offensive TD for the Cards last season return for 2016.

--Of the franchise single-season record 489 points scored by Arizona in 2015, 477 were scored by players who remain on the current roster.

--Every player who gained a yard on either offense or special teams last season returns to the roster in 2016.

MATHIEU STAYING IN THE NEST

On August 2nd, less than a week after reporting to training camp, the Cardinals announced that the team had agreed to terms with All-Pro S **Tyrann Mathieu** on an extension that keeps him under contract with the team through 2021.



The Cardinals third-round pick (69th overall) in the 2013 NFL Draft out of LSU, Mathieu (5-9, 186) was named

first-team All-Pro and selected to his first career Pro Bowl last season after tying for the team lead with five INTs (one returned for a TD), leading the Cardinals with 16 passes defensed and adding 89 tackles, 11 tackles for loss, a sack and a forced fumble in 14 games. <u>The 24-year-old Mathieu is the only NFL player with 30+ passes defensed, 15+ tackles for loss and 10+ quarter-back hits since 2013.</u>

"I've been fortunate to come to an organization that really put their arms around me, believed in me, when a lot of people didn't," Mathieu said at the press conference announcing the extension. "Even after my two knee injuries, to still have that kind of support and encouragement. Every day I wake up, it's the reason why I wake up every day, to try to come to work and be the best teammate, because I know that somebody in this organization believes in me. It's inspiring for me, it's encouraging for me, and I plan on doing the same things I've been doing."

FITZ AND PALMER EXTEND THEIR STAYS

Last Friday (8/5) the Cardinals announced that the team signed All-Pro WR **Larry Fitzgerald** and All-Pro QB Carson Palmer to contract extensions. Fitzgerald is now under contract through 2017 while Palmer is under contract through 2018.

"Clearly these are two core members of our team who have played major roles in our success," Cardinals GM **Steve Keim** said in announcing the extensions. "Each of them had contracts that were due to expire in the next year or two so these extensions provide a measure of certainty and clarity for the



players and organization, both now and in the years ahead. It also reaffirms our long-stated intention that when the time comes, these two great players end their stellar careers as Cardinals."

A nine-time Pro Bowler, the 32-year old Fitzgerald is coming off the best season of his career in 2015 after setting a single-season franchise record with a career-high 109 receptions for 1,215 yards and nine touchdowns.

The 36-year-old Palmer (6-5, 235) is also coming off of a career season in 2015 after starting all 16 games when he set single-season franchise records with 4,671 passing yards, 35 TD passes and a 104.6 passer rating. Palmer was also a finalist for the NFL's Most Valuable Player award.



A DECADE OF DISTINCTION

The Cardinals have been in the Bidwill family since Pro Football Hall of Famer Charles Bidwill purchased the team in 1933. Charles' son Bill handled day-today operations for decades before passing the torch to his son, Michael, who is now in his 10th season as team President.

Since **Michael Bidwill** took over as President in 2007, the Cards have gone .500 or better in seven of nine seasons (just twice in previous 20 years) and posted four double-digit win seasons (none in previous 20).

The 2015 season was a banner year for the organization as the team won the NFC West, set a franchise record for wins in the regular season (13) and earned the first postseason bye in team history.

Of the Cardinals seven all-time postseason wins, five have come during Bidwill's nine years as team President. Arizona has played in nine postseason contests since Bidwill took over in 2007. The Cardinals played just seven total playoff games in their entire history prior to his tenure.

Michael spearheaded the effort that led to the creation of University of Phoenix Stadium, which preceded that aforementioned run of on-field success. The Cardinals have sold out all 104 games played (preseason and postseason included) and the stadium since it opened in 2006; in 18 years at Sun Devil Stadium, just 12 games were sold out in time to be televised locally.

The Cardinals success under Bidwill has greatly elevated the team's popularity both locally and nationally. That fact is best measured in the recordsetting ratings for Cardinals game broadcasts. Locally, the team established a host of franchise record for the TV broadcasts in both 2015 and 2014. Nationally, the team's exposure is at an all-time high. Having never appeared in more than three primetimes games in a single season, the Cardinals played an unprecedented five primetime games during the 2015 regular season and posted a perfect 5-0 record those matchups.

Michael was also the driving force behind the critically-acclaimed series "All Or Nothing" that debuted on Amazon Video in July of this year.

Michael was pivotal not only in helping Arizona land Super Bowl XLIX - the second in eight seasons at University of Phoenix Stadium – but he also secured the 2015 Pro Bowl. Played a week apart, the game delivered a record economic impact of \$720 million to the region.

Below is a look at the organization's success in the nine seasons since Michael Bidwill was named team President.

First 9 Seasons Under Bidwill

<u>Totals</u>
79-65
5-4
84-69
.549
t-8th
8.8
49-23
4-0
53-23
.681
t-6th
7
5 4
-
13-3
4 3
2
2
36 (4)
19 (4)
19



KEIM LAYS THE FOUNDATION

The Cardinals are coming off three consecutive 10+ win seasons in **Steve Keim**'s first three years as GM. As soon as he was elevated to the position in January of 2013, Keim began re-shaping the roster. The overhaul during his first three years was dramatic – and resulted in a 34-14 record in that span. During his first 36 months as GM, Keim made 592 roster moves, including 182 moves in 2015 as the Cards established a franchise record for wins (13).



He was named Pro Football Talk's Executive of the Year in both 2013 and 2014, and added Sporting News Executive of the Year in 2014. The 2015 campaign was one of the

most successful seasons in franchise history. In addition to establishing a record for wins, the team also set franchise marks for total offense, points scored and total TDs. Arizona had the NFL's #1 ranked offense last season, and the Cardinals finished with a defense that ranked in the top five as well. The roster that has accomplished those feats was built from the ground up by Keim and his staff.

•Of the 53 players on the Cardinals final 2015 roster, 44 were acquired by Keim during his time as GM.

• Of the 36 players who started a game last season, 28 were brought in by Keim.

•Arizona's final 53-man roster in '15 featured 21 players who were either drafted by Keim or signed as rookie free agents (15 draft picks, 6 rookie free agents).

PUTTING TOGETHER A PRO BOWL ROSTER

All seven Arizona players selected to the Pro Bowl in 2015 - special teamer Justin Bethel, DT Calais Campbell, WR Larry Fitzgerald, G Mike Iupati, S Tyrann Mathieu, QB Carson Palmer and CB Patrick Peterson - return for the 2016 season.

In the offseason, the Cardinals acquired 2015 Pro Bowl LB **Chandler Jones** in a trade with the Patriots. The team also signed G **Evan Mathis** (2013 and 2014 Pro Bowler) and CB **Mike Jenkins** (2009 Pro Bowl selection) in free agency.

Arizona enters the 2016 season with 12 players on its roster who have been selected to the Pro Bowl, including eight who were chosen in 2015. Only Carolina (13) has more Pro Bowlers on its current roster.

Cardinals Pro Bowlers

curamais i ro bowiers		
Player (Pos)	PBs	(Years)
Larry Fitzgerald (WR)	9	2005, 2007-13, '15
Patrick Peterson (CB)	5	2011-15
Mike lupati (G)	4	2012-15
Carson Palmer (QB)	3	2005-06, '15
Justin Bethel (ST)	3	2013-15
Chris Johnson (RB)	3	2008-10
Calais Campbell (DE/DT)	2	2014-15
Jermaine Gresham (TE)	2	2011-12
Evan Mathis (G)	2	2013-14
Tyrann Mathieú (S)	1	2015
Chandler Jones (ÈB)	1	2015
Mike Jenkins (CB)	1	2009

During each of his first three offseasons as GM, Keim signed a free agent who went on to make the Pro Bowl that season (Mike lupati-2015, Antonio Cromartie-2014, John Abraham-2013). The Cardinals were the only team in the NFL to accomplish such a feat.

IMPORTANT UPCOMING DATES

Aug. 12 - Cardinals preseason opener vs. Oakland

- Aug. 16-17 Cardinals hold joint practices with Chargers in San Diego
- Aug. 19 Cardinals at Chargers, preseason game #2
- Aug. 30 Roster cutdown to a maximum of 75 players
- Sept. 3 Roster cutdown to a maximum of 53 players
- Sept. 4 -Teams may establish Practice Squad of 10 players
- Sept. 8, 11-12 Kickoff 2016 weekend
- Sept. 11 Cardinals vs. Patriots on SNF (Regular Season Opener)

NINE DAYS - TWO GREAT HIRES

In a nine-day span in January of 2013, Cardinals President Michael Bidwill hired GM Steve Keim (Jan. 8) and head coach Bruce Arians (Jan. 17). In the resulting three seasons, the Cardinals won more games (34) than any other three-year span in franchise history.

In January of 2013 there were eight head coach openings. None were hired later than Arians and four of the eight no longer hold those jobs. Keim was one of seven GMs hired in January of 2013. On the seven, only he and Carolina's Dave Gettleman had their teams in the postseason in both 2014 and 2015.

ord Since '13

Head Coaches Hired in	January 2013	Team Record
Andy Reid, KC	January 4	31-17 (.646)
Doug Marrone, Buf*	Januarý 6	23-25 (.479)
Rob Chudzinski, Cle*	Januarý 10	14-34 (.292)
Mike McCoy, SD	Januarý 15	22-26 (.458)
Marc Trestman, Chi*	Januarý 16	19-29 (.396)
Chip Kelly, Phi*	Januarý 16	27-21 (.563)
Gus Bradley, Jax	Januarý 17	12-36 (.250)
Bruce Arians, AZ	January 17	34-14 (.708)
* No longer with team		. ,

GMs Hired in January 2 Steve Keim, AZ David Caldwell, Jax	January 8 January 8	Team Record Since '13 34-14 (.708) 12-36 (.250)
Tom Telesco, SD Dave Gettleman, Car John Dorsey, KC John Idzik, NYJ* Mike Lombardi, Cle* * No longer with team	January 9 January 9 January 14 January 18 January 18	22-26 (.458) 34-13-1 (.719) 31-17 (.646) 22-26 (.458) 14-34 (.292)

WINNING RESULTS

Bruce Arians is 20 games over .500 as the Cardinals head coach (34-14). Including his 9-3 record as an interim head coach with Indy in 2012, he is 26 games over .500 as an NFL head coach (43-17). Among active head coaches, only Bill Belichick (46) and Pete Carroll (44) have more wins than Arians (43) in his last 60 games.

NFL Head Coaches In Their Last 60 Games

- Coach (Team) W-L
- Bill Belichick (New England) 46-14
- 44-16 Pete Carroll (Seattle)
- Bruce Arians (Arizona/Indianapolis) 43-17
- John Fox (Chicago/Denver) 42-18
- 41-18-1 Marvin Lewis (Cincinnati)
- 40-19-1 Mike McCarthy (Green Bay)

Arians has a .717 win percentage in 60 regular season games as a head coach. Among head coaches in NFL history with a minimum of 50 career games, Arians' .717 win percentage ranks fifth all-time.

All-Time - Head Coaches w/ Best Career Win Pct (Min. 50 gms)

<u>Rnk</u>	<u>Coach (Team)</u>	<u>Win %</u>
1	Guy Chamberlin (Cle/Frankford/Chi. Card)	.784 (58-16-7)
2	John Madden (Oak)	.759 (103-32-7)
3	Vince Lombardi (GB/Was)	.739 (96-34-6)
4	Ray Flaherty (Was/NY Yankees/Chi. Hornets)	.720 (54-21-3)
5	Bruce Arians (AZ/Ind)	.717 (43-17)

Below is a breakdown of Arians' regular season record as a head coach by season:

Arians as an NFL Head Coach

<u>Team (Year)</u>	<u>W-L</u>	Pct
Indianapolis (2012)	9-3	.750
Arizona (2013)	10-6	.625
Arizona (2014)	11-5	.688
Arizona (2015)	13-3	.813

Arians has a 34-14 record as head coach in Arizona. His 34 wins are the most ever in a three-year span. His 34 wins also represent the sixth-best total in team history. With one more win he will tie Jimmy Conzelman and Charley Winner (both with 35) for fourth place.

Franchise History - Wins By a Head Coach

<u>Rnk</u>	<u>Coach (Years)</u>	<u>Wins</u>
1	Ken Whisenhunt (2007-12)	49
2	Don Coryell (1973-77)	42
3	Jim Hanifan (1980-85)	39
4t	Charley Winner (1966-70)	35
4t	Jimmy Conzelman (1940-42, 46-48)	35
6	Bruce Arians (2013-15)	34

CARDS TRENDING UNDER ARIANS

When Leading After Three Quarters (Regular Season) The Cardinals are 28-1 when leading after three quarters under Arians and have won 28 in a row. Arizona had a 13-0 record in such games in '15.

Dating back to his time as interim head coach with Indianapolis in 2012, Arians has a 31-1 record in games in which he team leads in the fourth quarter and overtime.

When Allowing 20 Points or Fewer (Regular Season) Arizona has a 28-2 record in games it allows 20 points or fewer under Arians. That included a 10-0 record in 2015.

When Outrushing an Opponent (Regular Season)

The Cardinals are 27-1 under Arians, including 12-0 in 2015, when they outrush their opponent. Arizona has won 27 consecutive games when it outrushes an opponent dating back to the 2013 season.

When Winning the Turnover Battle (Regular Season)

Arizona has a 21-1 record when winning the turnover battle dating back to the beginning of the 2013 season. The Cards have won 14 consecutive games in which it finished with a positive turnover differential.

When Scoring 30+ Points in a Game (Regular Season)

Dating back to the beginning of the 2013 season, the Cardinals have scored 30+ points in a game 14 times – and they have a 14-0 record in those matchups.

THREE STRAIGHT WITH 10 WINS

In leading the Cardinals to a franchise record 13 wins in 2015, Bruce Arians became just the 10th head coach in NFL history to win 10+ games in each of his first three seasons as a head coach in the NFL. Of the 10, Arians is one of three to inherit a team that won fewer than six games the year before.

Head Coaches With 10+ Wins in 1st 3 Seasons

ficua coaciies v							
Coach	Team	Previous Year	Year 1	Year 2	Year 3		
Bruce Arians	AZ	5-11 (2012)	(10-6) 2013	(11-5) 2014	(13-3) 2015		
Blanton Collier	Clev	7-6-1 (1962)	(10-4) 1963	(10-3-1) 1964	(11-3) 1965		
Jim Harbaugh	SF	6-10 (2010)	(13-3) 2011	(11-4-1) 2012	(12-4) 2013		
Chuck Knox	L.A.	6-7-1 (1972)	(12-2) 1973	(10-4) 1974	(12-2) 1975		
Ted Marchibroda	Bal	2-12 (1974)	(10-4) 1975	(11-3) 1976	(10-4) 1977		
Red Miller	Den	9-5 (1976)	(12-2) 1977	(10-6) 1978	(10-6) 1979		
Chuck Pagano	Ind	2-14 (2011)	(11-5) 2012	(11-5) 2013	(11-5) 2014		
George Seifert	SF	10-6 (1988)	(14-2) 1989	(14-2) 1990	(10-6) 1991		
Allie Sherman	NYG	6-4-2 (1960)	(10-3-1) 1961	(12-2) 1962	(11-3) 1963		
Barry Switzer	Dal	12-4 (1993)	(12-4) 1994	(12-4) 1995	(10-6) 1996		

TWO-TIME COACH OF THE YEAR

Bruce Arians was named the Associated Press 2014 NFL Coach of the Year after leading the Cardinals to an 11-5 record and a berth in the postseason.

It marked the second time in three years Arians was awarded NFL Coach of the Year honors (Indianapolis, 2012) and he became the first coach in NFL history to be named Coach of the Year multiple times in a three-year span with multiple teams.

Arians is one of 12 coaches in NFL history to win the award multiple times and the sixth to be honored with multiple teams. He is also one of just six coaches in NFL history to earn AP Coach of the Year honors twice in a three-year span.

Multiple Coach of the Year Award Winners

COY Coach (Teams and Years) 4

3

3

2

2

2

2

2

2

2

- Don Shula (1972 Miami, 1968, 1967*, 1964 Baltimore)
- Bill Belichick (2010, 2007, 2003 New England)
- Chuck Knox (1984 Seattle, 1980 Buffalo, 1973 LA Rams)
- Bruce Arians (2014 Arizona, 2012 Indianapolis)
- Ron Rivera (2015, 2013 Carolina)
- Dan Reeves (1998 Atlanta, 1993 NY Giants)
- Bill Parcells (1994 New England, 1986 NY Giants)
- Mike Ditka (1988, 1985 Chicago)
- Joe Gibbs (1983, 1982 Washington)
- George Allen (1971 Washington, 1967* LA Rams)
- 2 George Halas (1965, 1963 Chicago)
- Allie Sherman (1962, 1961 NY Giants) 2
- *1967 co-winners Shula and Allen
- +Coaches in bold have won with multiple teams

In 2012, Arians was named NFL Coach of the Year after serving 12 games as the Colts interim head coach while Chuck Pagano was treated for leukemia. He led the Colts to a 9-3 record and a playoff berth while tying the NFL record for the most wins ever by an interim coach.

Arians and the Panthers Ron Rivera have combined to win the last four AP Coach of the Year awards.

Recent AP NFL Coach of the Year Winners

- Year Coach (Team)
- 2015 Ron Rivera (Carolina)
- 2014 Bruce Arians (Arizona)
- 2013 Ron Rivera (Carolina)
- 2012 **Bruce Arians (Indianapolis)**
- Jim Harbaugh (San Francisco) 2011
- 2010 Bill Belichick (New England)

DOMINANT OUTSIDE THE DIVISION

Arizona has a 25-5 record against teams outside the NFC West under head coach Bruce Arians

Cardinals Divisional Records Under Arians

Division	W-L	Division	W-L
NFC West	9-9	AFC West	3-1
NFC East	5-1	AFC East	0-0
NFC North	6-0	AFC North	3-1
NFC South	4-2	AFC South	4-0

In the first three seasons under Arians, the Cardinals had at least one win against every team in the NFC.



A STRONG 1ST IMPRESSION

Now in his fifth NFL season and fourth season with the Cardinals, **James Bettcher** is entering his second year as the team's defensive coordinator. After he was promoted to the position in February of 2015, Bettcher led one of the league's highest-rated units.

Under their first-year coordinator the Cardinals defense was a major factor in the team's 13-3 record in 2015. Arizona finished the 2015 season with the NFL's fifth-ranked defense.

NFL	Leade	ers –	Total	Def	ense
Dul	Teer		v	10	

Rnk	Team	Y/G
1	Denver	283.1
2	Seattle	291.8
3	Houston	310.2
4	NY Jets	318.6
5	Arizona	321.7

Below are some other highlights for Bettcher's first season in charge:

Cardinals 2015 Defensive Highlights

Ranked 6th in run def. (91.3 ypg) and 7th in pass def. (230.4 ypg)
 Ranked 2nd in the NFL with 33 total takeaways

- Ranked 2nd in the NFL with 33 total takeaways
 Tied with KC for NFL lead with with 6 defensive TDs
- Tied with KC for NFL lead with with 6 defension
 Tied for NFL lead with 4 INT return TDs
- Ranked 2nd in the NFL with 140 points off turnovers

A QUICK ASCENT

Bettcher was elevated to defensive coordinator in just his fourth season as an NFL coach, having entered the league in 2012. After nine years in the college ranks, he was hired by the Colts to serve as special assistant to the head coach/outside linebackers coach. When Bruce Arians was hired as head coach in Arizona in 2013, he named Bettcher his linebackers coach, a position he held for two seasons before his promotion to defensive coordinator in 2015.

The 38-year old Bettcher is the third-youngest defensive coordinator in the NFL and the eighth-youngest coordinator overall.

NFL's Youngest Defensive Coordinators Coordinator (Team) Age (Birthday)

Coordinator (Team)	Age (Birthday)
Kris Richard (Sea)	36 (10/28/79)
Jim O'Neil (SF)	37 (10/26/78)
James Bettcher (AZ)	38 (5/27/78)

YEAR 2 OF THE BIDWILL FELLOWSHIP

Prior to the 2015 season, the Cardinals established the *Bill Bidwill Coaching Fellowship*, a program to provide recently-retired NFL players with the opportunity to gain coaching experience at the highest level. The inaugural participant was former Pro Bowl LB **Levon Kirkland**, who is returning for his second season in 2016 to assist LBs coach Bob Sanders as the OLBs coach.

As Cardinals owner, Bill Bidwill has long been at the forefront in providing opportunities to individuals regardless of race or gender. In 2010, he was honored with the Fritz Pollard Alliance's Paul "Tank" Younger

Award for promoting diversity in the NFL. In 1978, Adele Harris became the first African American female executive in the NFL when she was hired as the Cardinals director of community relations. In 1981, Bidwill hired attorney Bob Wallace, making him the first African American to handle contract negotiations for an NFL club.

Arizona was also the first NFL team with an African American GM-head coach tandem (Rod Graves/Dennis Green, 2004), and from 2013-14 the Cardinals were the only NFL team whose offensive and defensive coordinators were both African American (Harold Goodwin & Todd Bowles).

Selected by the Pittsburgh Steelers in the second round (38th overall) of the 1992 NFL Draft out of Clemson, Kirkland played inside LB for 11 NFL seasons with the Steelers (1992-2000), Seahawks (2001) and Eagles (2002). A two-time Pro Bowler (1996-97) and two-time All-Pro selection (1997-97), he appeared in 176 games (155 starts) and registered 1,110 tackles, 19.5 sacks, 11 INTs, 16 forced fumbles and nine recoveries. He was also one of six LBs selected to the Pro Football Hall of Fame's All-1990s Team, joining Junior Seau, Derrick Thomas, Kevin Greene, Hardy Nickerson and Cornelius Bennett.

All All Co Co Co Co Br To To

FROM 32ND TO 1ST UNDER GOODY

When **Harold Goodwin** was named the Cardinals Offensive Coordinator in 2013, he was handed the reins of an offense that - in 2012- finshed the year as the league's 32nd ranked unit. Things changed quickly under his watch.

In 2015 - his third at the helm of the offense - the Cardinals had the top ranked offense in the NFL for the first time in franchise history. The team also set team single-season records for points (489), TDs (59), TD passes (35), total net yards (6,533), first downs (373) and first downs passing (237).



Cardinals 2015 Offensive Highlights • Outscored opponents 489-313 in 2015. That +176 point differential was the second-best total in franchise history (+184 in 1925).

• After finishing the 2014 season ranked 31st in the NFL in rushing, ranked 8th overall in 2015. Marked the first time since 1984 (9th overall) that the Cardinals finished a season ranked in the top 10 in the NFL in rushing.

• Scored at least 30 points in a franchise record nine games in 2015. Arizona's nine games with 30+ points were the most in the NFL.

• Averaged an NFL-high 6.28 yards per play (6,533 yards on 1,041 plays). The Cards easily led the NFL in average yards per pass play (7.84) last season.

• The Cardinals gave up just 27 sacks on 562 pass attempts in 2015. Arizona's 27 sacks allowed tied for the fourth-fewest in the NFL last season.

GOODWIN MAKES IT 10 IN A ROW WITH ARIANS

Named Cardinals offensive coordinator on 1/21/13 after working as the Indianapolis Colts offensive line coach in 2012. Cards head coach Bruce Arians was the Colts offensive coordinator/interim head coach that year.

The 2016 season will be the 10th consecutive season Goodwin has worked under Arians after previous assignments with Pittsburgh (2007-11) and Indianapolis (2012).

CARDS OWN OLYMPIAN

While football isn't an Olympic sport, the Cards do have an Olympic gold medalist on their staff in assistant strength and conditioning coach **Roger Kingdom**.

A two-time gold medalist in the 110-meter hurdles (1984, 1988), Kingdom is in his third year with the Cards, having joined the team on 3/6/14. Kingdom is a former world and American record holder and one of only two runners to ever win consecutive Olympic titles (Los Angeles, Seoul) in the 110-meter hurdles.

Kingdom is a five-time United States outdoor champion (1985, 1988-90, 1995) and won gold medals at the Pan American Games (1983, 1985), the World Cup (1989) the World University Games (1989) and the Goodwill Games (1990). He set a world record of 12.92 seconds in the 110-meter hurdles in Zurich, Switzerland in August of 1989, a mark that would last until 1993.

ALL 23 COACHES RETURN

All 23 members of the Cardinals coaching staff in 2015 are returning for the 2016 season.

Combined Coaching Experience						
Coach	NFL	<u>College</u>				
Bruce Arians	23	18				
Tom Moore	37	13				
James Bettcher	4	9				
Harold Goodwin	12	9				
Amos Jones	9	21				
Anthony Blevins	3	-				
Brentson Buckner	3	-				
Mike Chiurco	1	-				
Rick Christophel	3	33				
Darryl Drake	12	21				
Larry Foote	1	-				
Kevin Garver	3	6				
Steve Heiden	3	1				
Roger Kingdom	2	10				
Levon Kirkland	1	2				
Freddie Kitchens	10	7				
Stump Mitchell	14	7				
Buddy Morris	5	19				
Tom Pratt	37	7				
Nick Rapone	3	32				
Kevin Ross	10	-				
Bob Sanders	15	22				
Larry Zierlein	11	21				
Totals	222	258				

COACHES BY DECADE OF BIRTH 1930s

Tom Pratt, 1935 Tom Moore, 1938 1940s Larry Zierlein, 1945

1950s

Bruce Arians, 1952 Rick Christophel, 1952 Bob Sanders, 1953 Nick Rapone, 1956 Darryl Drake, 1956 Buddy Morris, 1957 Stump Mitchell, 1959 Amos Jones, 1959

<u>1960s</u> Kovin Pos

Kevin Ross, 1962 Roger Kingdom, 1962 Mike Chiurco, 1968 Levon Kirkland, 1969

<u>1970s</u>

Brentson Buckner, 1971 Harold Goodwin, 1973 Freddie Kitchens, 1974 Anthony Blevins, 1976 Steve Heiden, 1976 James Bettcher, 1978

1980s

Larry Foote, 1980 Kevin Garver, 1987

YEAR 11 IN THE NEST

The 2016 season marks the Cardinals 11th season playing at University of Phoenix Stadium, which opened in 2006.

The Cards will play three of their first four regular season games at home in 2016. While that has happened just seven times since



1970, it's occurred four times since the opening of University of Phoenix Stadium and twice the last two years.

When Arizona hosts New England in Week 1, it will represent the seventh time in those 11 seasons (2006, 2009, 2011-12, 2014-16) that the Cardinals will begin the regular season at University of Phoenix Stadium. In 18 seasons at Sun Devil Stadium, the Cards never played at home in Week 1.

The team has sold out all 104 games played at the stadium since it opened in 2006, including preseason and postseason; this week's game will be #105. In 18 seasons at Sun Devil Stadium just 12 home games sold out in time to air on local television.

Dating back to 2013, the Cardinals have a 19-5 record at home in the regular season. Their .826 home win percentage during that span is tied for the fourth-best mark in the NFL - and the top mark in the NFC.

NFL Leaders - Home Win % (2013-15)							
Rnk	Team	Pct	W	L	T		
1	New England	.917	22	2	$\overline{0}$		
2	Denver	.875	21	3	0		
3	Cincinnati	.813	19	4	1		
4t	Arizona	.792	19	5	0		
4t	Carolina	.792	19	5	0		

4t

Seattle

Below is a look at the organization's success in its first 10 seasons at University of Phoenix Stadium compared to 18 seasons at Sun Devil Stadium.

0

.792 19 5

Overall Comparison Statistic Regular Season Record Postseason Record Overall Record Regular Season Win Pct. Win Pct. – NFL Rank Avg. Wins Per Season (2006-15) Seasons with Winning Record Season with .500 Record or Better Seasons with 9+ Wins Seasons with 11+ Wins Best Regular Season Record Postseason Berths Division Titles Conference Championship Games Super Bowl Appearances	10 seasons at UoP Stadium 84-76 5-4 89-80 .527 t-13th 8.4 5 7 5 3 13-3 4 3 2 1	
Home Record Comparison <u>Statistic</u> Sellouts Regular Season Home Record Postseason Home Record Overall Home Record (RS+post) Regular Season Home Win Pct. Home Win Pct. – NFL Rank Week 1 Home Openers (W-L)	UoP Stadium 104 52-28 4-0 56-28 .667 7th 6 (5-1)	<u>SD Stadium</u> 12 64-80 0-0 64-80 .444 30th 0 (0-0)

CARDS HAVE A NEW SOUND

Starting with the preseason opener vs. Oakland this week, fans will experience a completely enhanced and upgraded audio experience at University of Phoenix Stadium.

The new system represents the most state-of-the-art technology available and provide fans with an unparalleled level of sound crispness and clarity.

"There's no doubt that this will have a profound impact on the fan experience," said Cardinals President Michael Bidwill. "As much as the stadium's visual presentation was improved by the recently upgraded scoreboards, this project's impact on the audio presentation will be just as significant, if not more so."

Funded by the Cardinals, the replacement of the stadium's original audio system was completed in August. The new design will feed sound to the entire stadium at once - from the top to bottom - thereby eliminating delays, echoes, and distortion.

SELLOUTS PROVIDE ADVANTAGE

The Cardinals sellout streak at University of Phoenix Stadium continued last season, selling out all 11 games (including preseason and postseason). Entering the 2016 season, the team has sold out all 104 games played at the stadium.

Having a sellout crowd on hand - and the ensuing noise it produces - every game has given the Cardinals one of the NFL's most distinct advantages.



Dating back to the inaugural year at the stadium in 2006, Cardinals opponents have accumulated 134 accepted false start penalties in the regular season, the most for any home team in the NFL during that span.

NFL Leaders - Opponent False Start Penalties (2006-Present)

Home Team 134

FS

118

117

Arizona Cardinals

125 Minnesota Vikings 123 Seattle Seahawks

Detroit Lions

Stadium University of Phoenix Stadium Mall of America Field/TCF Bank Stadium CenturyLink Field Philadelphia Eagles Lincoln Financial Field Ford Field

WELCOME HOME

The Cardinals have been nearly unbeatable when playing in front of their home fans at University of Phoenix Stadium for the first time each season. Arizona is 9-1 in regular season home openers at University of Phoenix Stadium, having won six straight dating back to 2010.

Cardinals in Regular Season Home Opener (2006-15)

Year	Result	Year	Result
2015	W, 31-19 vs. NO (Wk 1)	2010	W, 24-23 vs. Oak (Wk 3)
2014	W, 18-17 vs. SD (Wk 1)	2009	L, 16-20 vs SF (Wk 1)
2013	W, 25-21 vs. Det (Wk 2)	2008	W, 31-10 vs. Mia (Wk 2)
2012	W, 20-16 vs. Sea (Wk 1)	2007	W, 23-20 vs. Sea (Wk 2)
2011	W, 28-21 vs. Car (Wk 1)	2006	W, 34-27 vs. SF (Week 1)

THE RING GOES GREEN

During halftime of the Week 4 contest vs. the Rams at University of Phoenix Stadium, the Cardinals will induct WR Roy Green into the Ring of Honor.

A true triple-threat who excelled on offense, defense, and special teams, Green spent 12 seasons (1979-90) with the Cardinals after joining the team as a fourth-round selection (89th overall) in the 1979 NFL Draft out of Henderson State. He was a two-time Pro Bowl selection (1983-84) and twotime All-Pro selection (1983-84).



Green's place among the franchise's all-time greats

is clearly demonstrated by his stellar career numbers. He ranks second in Cardinals history in career TDs (69), third in all-purpose yards (10,798), and fourth in 100-yard receiving games (20). His 26 TDs scored between 1983-84 are the most by any player in franchise history over a two-year span. He had three 1,000-yard receiving seasons (1983, '84, '88) and had a career-high 14 TDs in 1983 and 12 TDs in 1984.

He finished his Cardinals career with 522 receptions for 8,496 yards and 66 receiving TDs in 168 regular season games (127 starts). He also returned 84 kickoffs for 1,932 yards (23.0 yard avg.) and one TD, had 27 punt returns for 230 yards and one TD and had 140 yards and one TD on 23 rushes. Green also played defensive back with the Cardinals and had four interceptions and four fumble recoveries. He played his final two NFL seasons (1991-92) with Philadelphia where he appeared in 22 games with three starts before retiring in 1993.

Green will become the 16th member of the Cardinals Ring of Honor, the creation of which coincided with the opening of University of Phoenix Stadium in 2006. He will be the first wide receiver in the group whose other 15 members include Charles W. Bidwill, Sr. (Owner), Jimmy Conzel-man (Coach), T Dan Dierdorf, HB John "Paddy" Driscoll, HB/DB Marshall Goldberg, CB Dick "Night Train" Lane, HB Ollie Matson, HB Ernie Nevers, S Pat Tillman, HB Charley Trippi, QB Kurt Warner, CB Roger Wehrli, CB Aeneas Williams, S Adrian Wilson and S Larry Wilson.

BY THE NUMBERS

104

Sellouts in the first 10 seasons at University of Phoenix Stadium (including preseason and postseason). The Cardinals have sold out every game played at the stadium since it opened in 2006.

13-3

Arizona's record during the 2015 regular season. The Cardinals 13 wins were the most in a season in franchise history.

7-1

Cardinals record on the road in 2015. Arizona's seven road wins were the most in a single season in franchise history. The Cardinals scored a franchise-record 262 points in road games last season. Arizona and Carolina were the only teams to win at least seven road games in 2015.

5

NFL teams that have won 10+ games in each of the last three seasons -Arizona, Seattle, New England, Denver and Cincinnati.

12

Players on the Cardinals roster who have been selected to the Pro Bowl, including eight who were selected in 2015. Only Carolina (13) has more players on its roster who have been voted to the NFL's annual all-star game.

34

Wins for the Cardinals in the last three regular seasons. That's the most in franchise history over any three-year span (previous record was 31, 1974-76).

489

Points scored by the Cardinals in 2015, a franchise single-season record. Of those 489 points, 477 were scored by players who return in 2016.

58

TDs scored by the Cardinals in 2015, a new franchise single-season record. Of the 22 players who scored a TD for Arizona last season, 20 return in 2016; that includes all 13 players who scored an offensive TD.

.717

Win percentage for Bruce Arians in his 60 games as a head coach (43-17). Among all-time NFL head coaches with at least 50 career games, Arians' .717 win percentage is the fifth-best in NFL history.

408.3

Average yards per game for the Cardinals last season. Arizona had the NFL's top-ranked offense in 2015. It represents the first time in franchise history the Cardinals led the NFL in net yards per game.

321.7

Average yards allowed per game for the Cardinals last season. Arizona had the NFL's fifth-ranked defense in 2015. The Cards and Seahawks were the only teams in the NFL that ranked in the top 5 on both offense and defense in '15.

1963

Prior to 2015, the last season the Cardinals ranked in the top five in both offense and defense in a season. The Cardinals finished the '63 season ranked fourth on offense and fifth on defense.

33

Takeaways for Arizona in 2015 (19 INT, 14 FR), the second-most in the NFL behind only Carolina (39).

+9

Cardinals turnover differential in 2015, the fourth-best total in the NFL. It marked the Cards best single-season total since 1956 (+10).

BY THE NUMBERS / ALL-OR-NOTHING

Below is a look at some key numbers from the ground-breaking Amazon series All-Or-Nothing featuring the Arizona Cardinals.

1,000

Total hours captured by NFL Films crew.

250

Players and coaches who were wired for sound over 85 practices and 18 total games.

600

Meetings filmed by the crew.

422

Minutes of content featured in the eight-episode series that is available now on Amazon Video, with an additional 40 minutes of bonus features.

OPPONENTS IN 2016

Below is a look at Arizona's opponents for the 2016 season and how they finished in 2015.

> <u>**'15 Rec**</u> 7-9

5-11

10-6

8-8

6-10 8-8

15-1

11-5

Home	<u>'15 Rec</u>	Away
L.A. Rams	7-9	L.A. Rams
San Francisco	5-11	San Francisco
Seattle	10-6	Seattle
New England	12-4	Buffalo
NY Jets	10-6	Miami
New Orleans	7-9	Atlanta
Tampa Bay	6-10	Carolina
Washington	9-7	Minnesota

Cardinals opponents this season finished the 2015 campaign with a combined record of 114-94 (.548).

NOTES ON THE '16 SCHEDULE

•The Cards schedule features four prime time appearances; three are at home, two are on NBC's Sunday Night Football and all four take place in the first seven weeks of the regular season.

•In Weeks 5-7 the Cards play in prime time in three straight: at SF on Thursday Night Football, home vs. the NYJ on ESPN's Monday Night Football and then back on NBC and SNF at home against Seattle. In their history, the Cards have played consecutive prime time games on three occasions (twice last year), but never three straight.

•The Cardinals will play three of their first four games at home. While that has happened just seven times since 1970, it's occurred four times since the opening of University of Phoenix Stadium in 2006 and each of the last two years.

•The Jets and Patriots will be facing the Cards for the first time at University of Phoenix Stadium leaving only the Jaguars and Titans as the only teams never to have played at the venue in the regular season.

PRESEASON ON ABC 15

In 2016, the Cardinals Emmy Award winning Broadcast Network will produce three preseason games that can be seen locally on ABC 15 beginning with this week's matchup vs. Oakland. The other preseason broadcasts include next week's game at San Diego and the preseason finale vs. Denver.

For the fifth consecutive year, the Cardinals regular radio team of Dave Pasch (play-by-play) and Ron Wolfley (analyst) will be joined by Fox Sports Arizona's Jody Jackson (sideline reporter) to call the action. Rich Cellini will join Wolfley and Jackson for the Denver broadcast on September 1.

All three games will be preceded by a half-hour pregame show hosted by Jackson. Coverage of this week's game begins with the pregame show at 6:30 p.m. with kickoff to follow at 7:00 p.m. Cardinals President **Michael Bidwill** and GM **Steve Keim** will join the broadcast as guests during each of the two home games.

New for this this season, live TV broadcasts of the first two preseason games will air in Spanish on UniMás Arizona in Phoenix on KFPH UniMás 35 and Tucson on KFTU UniMás 25.

CARDINALS PRONUNCIATIONS

C Evan Boehm CB Elie Bouka **CB** Cariel Brooks WR Jaron Brown \$LB Deone Bucannon DT Calais Campbell K Chandler Catanzaro T Clay DeBord LB Alani Fua G Mike Iupati **CB** Asa Jackson S Tyrann Mathieu DT Josh Mauro TE Ifeanyi Momah DT Robert Nkemdiche LB Alex Okafor LB Tristan Okpalaugo RB Stepfan Taylor TF Hakeem Valles T Jared Veldheer LB Zack Wagenmann NT Xavier Williams

BAME (like Name) Eli / BOO-kuh CAR-ee-el iuh-RON day-OWN kuh-LAY-us cat-un-ZAIR-oh duh-BOARD ah-LAH-nee / FOO-ah yoo-PAH-tee ACE-uh TY-run (like Byron) / Matthew MORE-oh e-FAH-nee / MOE-ma kim-DEE-chee OH-kuh-for OH-pa-la-lugo stuh-FONN val-ess vell-DEER WAG-uh-man ex-ZAVE-yer

HIGHLIGHTS FROM 2015

TEAM HIGHLIGHTS

• Won the NFC West for the first time since 2009 after setting a franchise record with 13 wins during the regular season. Earned the first postseason bye in team history and won the seventh playoff game in franchise history en route to their second ever NFC Championship Game appearance.

• Established franchise single-season records for points (489), TDs (59), TD passes (35), total net yards (6,533), first downs (373) and first downs passing (237).

• Cardinals outscored opponents 489-313 in 2015. Their +176 point differential was the second-best total in franchise history (+184 in 1925). It also represented the second-best point differential in the NFL in 2015.

• Arizona had the #1 offense in the NFL for the first time in franchise history and also finished the season ranked #5 on defense. It marked the first time since 1963 (4th in offense; 5th in defense) that the Cardinals ranked in the top five on both offense and defense in a season.

• Established franchise records for road wins (7) and points on the road (262). Arizona posted a winning record both at home (6-2) and on the road (7-1) in a season for the first time since 1976.

• Between Weeks 7 and 16, the team won nine consecutive games. That represents the second-longest winning streak in franchise history in a single season (1948, 10 straight).

• Arizona won a franchise record five primetime games in the regular season. Prior to 2015, the Cardinals had never won more than two prime time games in a single season.

• Had 19 different players score at least one TD in 2015. That represents a franchise record and was the most in the NFL last season.

• After finishing the 2014 season ranked 31st in the NFL in rushing, Arizona ranked 8th overall in 2015 (119.8 yards per game). The Cardinals scored 16 rushing TDs in '15, compared to just six in 2014.

• The Cardinals defense totaled 33 takeaways in 2015, which represented the second-best total in the NFL. Arizona's six defensive TDs tied Kansasd City for the NFL lead.

INDIVIDUAL PLAYER HIGHLIGHTS

WR Larry Fitzgerald

Named to his ninth career Pro Bowl after establishing a franchise singleseason record with 109 receptions in 2015. At 32 years, 97 days old in Week 13 at St. Louis, Fitzgerald became the youngest player in NFL history to reach 1,000 career receptions.

QB Carson Palmer

Started all 16 regular season games for the second time in three seasons in Arizona and established franchise single-season records with 4,671 passing yards, 35 TD passes and a 104.6 passer rating. His 11 games with a 100+ passer rating led the NFL in 2015. Named second-team All-Pro (AP) and was voted to the Pro Bowl for the first time since 2006.

RB David Johnson

Totaled 1,636 all-purpose yards (581 rushing, 457 receiving, 598 KOR) and a franchise rookie record 13 TDs in 2015. Became just the fourth player in NFL history to post 500+ rushing yards, 400+ receiving yards, 500+ kickoff return yards and 13+ TDs in a season.

WR John Brown

Totaled 65 receptions for 1,003 yards and seven TDs in his second NFL season. Combined with Larry Fitzgerald (1,215), it marked just the fifth time in team history the Cardinals had multiple players with 1,000+ receiving yards in a season.

CB Patrick Peterson

Named first-team All-Pro for the third time (2nd as a CB) and was selected to his fifth consecutive Pro Bowl (4th as a CB). Joined Hall of Famers Jim Brown, Barry Sanders and Emmitt Smith as the only players in NFL history to be chosen to five Pro Bowls before their 26th birthday.

S Tyrann Mathieu

Appeared in 14 games and was named first-team All-Pro after totaling 89 tackles, a team-high 16 passes defensed, 5 INTs (1 TD), 11 tackles for loss and a forced fumble. NFC Defensive Player of the Month in November.

\$LB Deone Bucannon

In his second season, led the team with 127 total tackles and tied for the team lead with 17 tackles for loss. Added three forced fumbles, two fumble recoveries, three sacks and an INT he returned 39 yards for a TD playing the dollar linebacker position.

DT Calais Campbell

Named to the Pro Bowl for the second consecutive season after totaling 68 tackles and 5.0 sacks. With a career-high 2.5 sacks vs. Green Bay in Week 16, moved into fourth place on the franchise all-time sacks list with 48.5.

K Chandler Catanzaro

Connected on 28 FGs and 53 PATs in 2015. His 137 total points ranked third in the NFL last season and also ranks as the second-highest single-season total in franchise history (140, Neil Rackers - 2005).

HISTORIC SEASON IN ARIZONA

By nearly every measure, the Cardinals 2015 regular season was the greatest in franchise history. On the way to establishing a team record for wins in a season (13), Arizona broke a host of franchise single-season records as they secured the first postseason by in team history.

Statistic	2015	Previous	Season
Total Wins	13	11	2014, 1975, 1948, 1925
Road Wins	7	6	2009, 1963, 1948
Total Points	489	427	2008
Points on the Road	262	216	1984
Total Touchdowns	58	53	1948
Passing Touchdowns	35	32	2007
Total Yards (Net)	6,533	6,345	1984
Yards/Game (Net)	408.3	396.6	1984
Total 1st Downs	373	345	1984
1st Downs Passing	237	231	2008
Games Scoring 30+	9	7	2008, 1984, 1949
Wins by 10+ Points	8	7	1948, 1925

<u>Averaging 408.3 net yards per game, Arizona had the #1 offense in the NFL for the first time in franchise history.</u> On the other side of the ball, the Cardinals allowed just 321.7 yards per game, which gave them the NFL's #5 ranked defense.

The 2015 season marked the first time since 1963 (4th in offense; 5th in defense) that the Cardinals ranked in the top five on both offense and defense in a season.

CARDS WIN THE WEST

With a 13-3 record in 2015, <u>Arizona clinched the NFC West title for</u> <u>the first time since 2009.</u> It marked the Cardinals fifth division title since the 1970 NFL-AFL merger – 2009, 2008, 1975, 1974.

Arizona clinched the NFC West title with their victory over Philadelphia in Week 15 - exactly six years to the day (12/20/15) since their previous division title (12/20/09).

2015 NFC West Standings

<u>Team</u> Arizona	W	L	<u>PF</u>					<u>Conf</u> 10-2	
Seattle	10	6	423	277	5-3	5-3	3-3	7-5	
St. Louis	7	9	280	330	5-3	2-6	4-2	6-6	
San Francisco	5	11	236	387	4-4	1-7	1-5	4-8	

Arizona either shared the division lead or held it outright every week of the 2015 season. It marked the fourth time in team history the Cards spent every week of the season in first place (1947, '74, '08).

A FRANCHISE RECORD FOR WINS

Arizona had a 13-3 record in 2015, establishing a franchise record for wins. Prior to '15, the Cards had never won more than 11 games in a season.

Franchise History – Seasons with 10+ Wins

Record	Year	Record	Year
13-3	2015	10-6	2013
11-5	2014	10-6	2009
11-3	1975	10-4	1976
11-1	1948	10-4	1974
11-2-1	1925		

Only Carolina had a better record than the Cardinals in 2015.

NFL's Best Record (2015)

<u>Team</u>	<u>W-L</u>
Carolina	15-1
Arizona	13-3
Denver	12-4
New England	12-4
Cincinnati	12-4
	Carolina Arizona Denver New England

Dating back to 2013, Arizona has a 34-14 record in the regular season. Only Denver (37), New England (36) and Seattle (35) has had more wins in that span.

NFL Leaders - Wins (2013-15)

Rnk	Team	Wins
1	Denver	37
2	New England	36
3	Seattle	35
4t	Arizona	34
4t	Carolina	34

Arizona is one of just five teams in the NFL - and two teams in the NFC -

to win at least 10 games in each of the last three seasons. The others are <u>New England, Denver, Cincinnati and Seattle.</u>

THRIVING IN PRIMETIME HIGHLY RANKED Arizona ranked in the top five in total offense (#1), points per game (#2) and The Cardinals finished the 2015 regular season with a perfect 5-0 record total defense (#5) in 2015. Arizona and Seattle were the only teams in the NFL in primetime games. That included a 3-0 mark on NBC's Sunday Night that ranked in the top five in all three categories in 2015. Football. Prior to 2015, Arizona had four total wins on SNF in the previ-The 2015 season marked the first time since 1963 (4th in offense; 5th in ous 14 seasons. The Cards had also never won more than two primetime <u>defense) that the Cardinals ranked in the top five on both offense and de-</u> games in a season. fense in a season. Cardinals Primetime Results in 2015 <u>Averaging 408.3 net yards per game, Arizona had the #1 offense in the</u> Week Opponent Result NFL for the first time in franchise history. vs. Baltimore (MNF) W, 26-18 W. 39-32 10 @ Seattle (SNF) NFL Leaders - Total Offense (2015) vs. Cincinnati (ŚNF) 11 W. 34-31 Rnk Team Y/G 408.3 14 vs. Minnesota (TNF) W 23-20 Arizona New Orleans @ Philadelphia (SNF) W, 40-17 2 15 403.8 395.4 3 Pittsburgh The Cardinals joined the Patriots (5-1) and Broncos (5-0) as the only teams 378.6 4 Seattle in the NFL with at least five wins in primetime games in 2015. 5 Tampa Bay 375.9 Prior to 2015, the last team to go 5-0 or better in primetime games in a With 6,533 total net yards in 2015, the Cardinals established a new franchise season was the Indianapolis Colts (5-0) in 2009. Arizona (5-0) and Denver record for total yards in a season. (5-0) both accomplished the feat in '15. Franchise Record – Total Net Yards (Season) The Cardinals joined the Broncos as the only two teams with three wins Rnk Year Yards 1 2015 6,533 on SNF in 2015. Since NBC began airing SNF in 2006, no team has won 2 1984 6,345 four SNF matchups in a single season. 3 2008 5,852 The 2015 season marked the first time in franchise history the Cardinals 4 1988 5,807 won a primetime game on Monday, Thursday and Sunday night. 5 2005 5,575 Arizona finished the year with NFL's #2 ranked passing attack (228.5 ypg) and #8 rushing attack (119.8). It marked the first time since 1984 (3rd passing and 9th rushing) that the Cardinals ranked in the top 10 in both categories. ARIZONA SETS A TD RECORD On the defensive side, the Cardinals allowed an average of just 321.7 net The Cardinals scored a franchise record 58 TDs in 2015, surpassing the previyards per game in 2015. That ranked as the fifth-best total in the NFL. ous mark of 53, which was established in 1948. NFL Leaders – Total Defense Franchise Record - Total TDs (Season) Rnk Team <u>Y/G</u> <u>Rnk</u> Year <u>TDs</u> 283.1 Denver 1 2015 58 291.8 2 Seattle 2 1948 53 3 Houston 310.2 3t 2008 51 Λ NY Jets 318.6 3t 1984 51 5 Arizona 321.7 5 2007 49 Only Carolina (59) scored more TDs than Arizona (58) in 2015. The Cardinals LEAGUE LEADING SCORERS +24 TD differential tied the Panthers for the NFL lead. NFL Leaders - TD Differential (2015) Arizona established a franchise single-season record with 489 total <u>TD</u> 58 Opp-TD <u>Rnk</u> <u>Team</u> +/points scored in 2015. Only the Panthers (500) scored more points than 1t +24 34 Arizona the Cardinals last season. 1t Carolina +24 59 35 3t Cincinnati +21 50 29 Franchise Record – Points (Season) NFL Leaders - Points (2015) 3t Seattle +2149 28 Points 500 <u>Year</u> 2015 Points 489 Rnk Team 1 Carolina <u>Rnk</u> 5 52 36 New England +16 1 2 2008 427 2 489 Arizona **EVERYONE WAS IN ON IT** 3 1984 423 3 New England 465 Arizona had 19 different players score at least one TD last season: David Pittsburgh 4 2007 404 4t 423 Johnson (13), Larry Fitzgerald (9), John Brown (7), Michael Floyd (6), Chris 5 1948 395 4t Seattle 423 Johnson (3), Andre Ellington (3), Darren Fells (3), Troy Niklas (2), J.J. Nelson The Cardinals scored at least 30 points in a franchise record nine games in (2), Jaron Brown (1), Jermaine Gresham (1), Carson Palmer (1), Kerwynn Williams (1), Tony Jefferson (1), Tyrann Mathieu (1), Justin Bethel (1), De-2015. Arizona's nine games with 30+ points last season were the most in one Bucannon (1), Cory Redding (1) and Jerraud Powers (1). The Cards 19 the NFL (Carolina ranked second with eight). Prior to last season the Carplayers with a TD set a franchise record. Prior to the Cardinals in 2015, the dinals had never scored 30+ points in more than seven games in a season. last team to have more than 19 players score a TD in a single season was the Arizona outscored opponents 489-313 in 2015. The Cardinals +176 point New England Patriots in 2007 (21). differential was the second-best single-season total in franchise history (+184 in 1925). It also represented the second-best point differential in the NFL in 2015. **BIG IMPROVEMENT IN THE RUN GAME** NFL Leaders - Point Differential (2015) <u>Rnk</u> <u>Team</u> <u>+/-</u> +192 PF PA In 2014 the Cardinals ranked 31st in the NFL in rushing, averaging 81.8 500 1 Carolina 308 yards per game on the ground. In 2015, the Cardinals jumped 23 spots 2 +176 489 313 Arizona 2 New England +150 465 315 and finished eighth in the NFL in rushing, averaging 119.8 yards per 4 423 277 game. It marked the first time since 1984 (9th overall) that the Cardinals Seattle +146 5 Cincinnati +140419 279 finished a season ranked in the top 10 in the NFL in rushing. In 2015 the Cardinals won six games by at least 22 points. Dating back to Arizona rushed for 1,917 yards and 16 TDs on 452 carries last season, 1970, Arizona became just the eighth team to win at least six games by averaging 4.2 yards per attempt. 22+ points in a season. NFL Leaders – Rushing Yds/Game (2015) <u>Team</u> Buffalo <u>Y/Ğ</u> 152.0 Teams Winning 6+ Games by 22+ Pts in a Season (1970-2015) <u>Rnk</u> A RUSH FOR THE END ZONE 1 Rnk Team (Year) Wins 142.6 2 Carolina St. Louis (1999) Arizona had 16 rushing TDs in 2015. That 3 4 141.8 Seattle 2t New England (2014) total was up significantly from 2014, Green Bay (1996) 2t 7 Minnesota 138.2 when the Cards totaled six rushing TDs 5 2t Minnesota (1988) 7 Tampa Bay 135.1

5t

5t

5t

5t

Arizona (2015)

New England (2012)

San Francisco (1994)

Washington (1991)

6

6

6

6

6

7

8

9

10

Kansas City

St. Louis

Arizona

Dallas

NY Jets

127.8

1223

119.8

118.1

116.8

on the year. Only Minnesota (4) and Buf-

falo (4) had more rushing TDs of 40+

yards than Arizona (3) in 2015.

CARDS TAKE IT AWAY IN 2015

After posting 14 takeaways (including nine fumble recoveries) in its last six regular season games, Arizona finished with 33 total takeaways (19 INTs, 14 FRs) and a +9 turnover differential in 2015.

Only Carolina (39) had more total takeaways than the Cardinals (33) last season.

NFL Leaders - Total Takeaways

Rnk	Team	TA	INT	FR
1	Carolina	39	24	15
2	Arizona	33	19	14
3t	NY Jets	30	18	12
3t	Pittsburgh	30	17	13
5	Kansas Čity	29	22	7

Arizona's +9 turnover differential represented the fourth-best total in the NFL in 2015.

NFL Leaders – Turnover Differential (2015)

Rnk	Team	+/-	TA	<u>TO</u> 19	
1	Carolina	+20	39	19	A BIG DIFFERENCE
2 3 4 5t 5t	Kansas City Cincinnati Arizona New England NY Giants	+7	29 28 33 21 28	15 17 24 14 21	The Cardinals +9 turnover differen- tial in 2015 represented the team's best total since 1956, when they fin- ished +10.
5t	Seattle	+7	23	16	

HISTORIC STREAK WITHOUT A TURNOVER

The Cardinals win over the Eagles in Week 15 last season marked the fourth straight game that the team did not commit a turnover. <u>Arizona's four-game streak was the first time in team history the Cardinals went four straight games without a turnover.</u> Prior to last season, the Cardinals had never gone more than two consecutive games without at turnover.

SCORING ON DEFENSE

The Cardinals scored 140 points (17 TDs, 7 FG) off their 33 takeaways in 2015, which ranked second in the NFL behind only Carolina (148).

NFL Leaders – Points Off Takeaways (2015)

Rnk	Team	Pts	TA
1	Carolina	148	39
2	Arizona	140	33
3	Kansas City	119	29
4	Philadelphia	112	26
5	NY Giants	10	28

In Week 16 vs. the Packers, Arizona scored 28 points off of turnovers, the most for any team in a game in the NFL last season. It was the most for a team since the NY Giants scored 31 points in Week 4 at Washington in 2014.

Arizona tied Kansas City for the NFL lead with six defensive TDs in 2015. The Cardinals four INT returns for TDs tied the Panthers, Broncos, Colts and Chiefs for the most in the NFL.

NFL Team Leaders - Defensive TDs (2015) <u>Rnk</u> <u>Team</u> <u>Touchdowns (Type)</u>

1t	Arizona	6 (4 IN I, 2 Fumble)	2)
1t	Kansas City	6 (4 INT, 2 Fumble))
3t	Denver	5 (4 INT, 1 Fumble))
3t	Indianapolis	5 (4 INT, 1 Fumble))
5t	Carolina	4 (4 INT)	
5t	NY Giants	4 (2 INT, 2 Fumble))
5t	Philadelphia	4 (3 INT, 1 Fumble)	

Dating back to the beginning of the 2013 season, Arizona's 15 defensive TDs are the most in the NFL.

NFL Team Leaders - Defensive TDs (2013-15)							
Rnk	Team	Τοι	ichdowns (Type)				
1	Arizona	15	(11 INT, 4 Fumble)				
2	Kansas City	13	(10 INT, 3 Fumble)				
3t	Carolina	10	(10 INT)				
3t	Denver	10	(7 INT, 3 Fumble)				
3t	Philadelphia	10	(6 INT, 4 Fumble)				
5t	St. Louis	10	(6 INT, 4 Fumble) (6 INT, 4 Fumble)				

HISTORICAL SCORING ON THE DEFENSIVE SIDE

In Week 3 against the 49ers, CB Justin Bethel (21-yard INT return) and S Tyrann Mathieu (33-yard INT return) returned INTs for TDs in the first quarter. <u>Arizona</u> became the first team in NFL history with two INT return TDs in the first six minutes of a game.

Arizona's defense registered 9.0 sacks and recovered three fumbles against the Packers in Week 16, returning two for TDs. <u>Dating back to 1963 (first year team</u> sacks were recorded), the Cardinals became the first NFL team with 9.0+ sacks and at least two fumble return TDs in a game.

HISTORY MADE ON THE ROAD

The Cardinals finished the 2015 regular season with a 7-1 record on the road. <u>Arizona's seven road wins established a new franchise record</u> for a single season.

Franchise Record - Road Wins (Season) Rnk Year Wins

ık	Year	Wins	
	7	2015	
	6	2009	
	6	1963	Т
	6	1948	
	5	1975	le
	5	1974	ie
	5 5	1968	
	5	1964	

1

2t

2t

2†

5t

5t 5t

5t

JUST TWO WITH 7 ON THE ROAD

The Cardinals (7-1) and Panthers (7-1) were the only teams in the NFL with at least seven road wins last season.

Arizona established a franchise single-season record with 262 points on the road in 2015.

Franchise Record - Points on the Road

Rnk	Year	Pts
1	2015	262
2	1984	216
3	2009	201
4	1949	201
5	1964	198

The Cardinals 262 points scored on the road in 2015 led the NFL. Arizona scored 26 more points than any other team on the road last year.

NFL Leaders - Points On The Road (2015)

Rnk	Team	G	Pts	PA	+/-
1	Arizona	8	262	150	+112
2	Carolina	8	236	172	+64
3	Cincinnati	8	220	139	+81
4	Kansas City	8	216	160	+56
5	Seattle	8	214	122	+92

The 2015 season marked the first time the Cardinals posted a winning record both at home (6-2) and on the road (7-1) since 1976 (6-1 at home; 4-3 on the road).

WINNING BIG ON THE ROAD

Of the Cardinals seven road wins in 2015, five came by double-digits. *The Cardinals four road wins of 23+ points tied for the most in a single season in NFL history. The only other teams to accomplish the feat were the Vikings (4 in 1988) and Raiders (4 in 1968).*

THREE MONTHS UNDEFEATED

The Cardinals went undfeated in a month three seperate times in 2015 (September, November and December). That is a first in franchise history.

The 2015 season marked the fourth time in team history – and first time since 1974 – that the Cards had back-to-back months with an undefeated record.

Franchise History – Consecutive Months Undefeated

2015: November (4-0) and December (4-0) 1974: September (3-0) and October (4-0) 1948: November (4-0) and December (2-0) 1925: October (4-0) and November (5-0-1)

A LOT ON THE LINE

The Cardinals offensive line was one of the team's most improved units in 2014. After the signing of Pro Bowl free agent guard **Mike lupati** in the 2015 offseason, expectations were even higher for that unit.

The group - led by lupati and LT **Jared Veldheer** - produced, leading the way for the NFL's #1 ranked offense while keeping QB Carson Palmer clean and providing lanes for a vastly improved run game.

KEEPING THE QUARTERBACK CLEAN

The Cardinals gave up just 27 sacks on 562 pass attempts in 2015. <u>Ari-</u> zona's 27 sacks allowed tied for the fourth-fewest in the NFL last season.

NFL Leaders – Fewest Sacks Allowed (2015)

<u>Rnk</u>	<u>Team</u>	<u>Sack</u>	<u>Att</u>
1	St. Louis	18	473
2	NY Jets	22	604
3	Baltimore	24	676
4t	Arizona	27	562
4t	NY Giants	27	623
4t	Tampa Bay	27	535
4t	Washington	27	555

A RECORD BREAKING YEAR FOR PALMER IN 2015

By almost every measure, Cardinals QB Carson Palmer had the best season of his 13-year career in 2015. It also represented perhaps the best season of any quarterback in franchise history. He led the Cardinals to a franchise-record 13 wins, their first NFC West title since 2009 and was among the top candidates in the NFL's MVP race throughout the season.

Leading the NFL's #1 ranked offense, Palmer completed 342 of 537 pass attempts (63.7%) for 4,671 yards, 35 TDs, 11 INTs and a passer rating of 104.6 last season. He established franchise-single season records for passing yards (4,671), TD passes (35) and passer rating (104.6) and ranked in the top five in nearly every other category. Below is a look at where Palmer ranks in the top five in the Cardinals single-season record books.

Passing YardsRnkPlayer (Year)1Carson Palmer (i2Neil Lomax (198)3Kurt Warner (20)4Carson Palmer (i5Kurt Warner (20)	4) 4,614 08) 4,583 2013) 4,274		Passes <u>Player (Year)</u> Carson Palmer (2015) Kurt Warner (2008) Neil Lomax (1984) Charley Johnson (1963) Kurt Warner (2007)	TDs 35 30 28 28 27		Ser Rating <u>Player (Year)</u> <u>Carson Palmer (2015)</u> Kurt Warner (2008) <u>Carson Palmer (2014)</u> Kurt Warner (2009) Neil Lomax (1984)	Rate 104.6 96.9 95.6 93.2 92.5		pletion Percentage Player (Year) Kurt Warner (2008) Kurt Warner (2009) Kurt Warner (2005) Carson Palmer (2015) Carson Palmer (2013)	Pct 67.1 66.1 64.5 63.7 63.3
	2015) 2.0 997) 2.0 2.1 014) 2.1 his three season	Rnk 1 2 3 4 5 s in Ar	s Attempts <u>Player (Year)</u> Kurt Warner (2008) Carson Palmer (2013) Neil Lomax (1984) Jake Plummer (1998) Carson Palmer (2015) izona, Palmer started all 1 s in franchise history to st		<u>Rn</u> 1 2 3 4 5 s for t		345) 342 339 oing so, he	e joine	a 4	LS
Cardinals QBs with 16QuarterbackYQuarterbackYCarson Palmer2Kurt Warner2Jake Plummer1Dave Krieg1Timm Rosenbach1		on (10-6) 7-9), 2)							1

AMONG THE NFL'S ELITE

During the 2005 season with Cincinnati, his second as a starter in the NFL, QB Carson Palmer led the NFL in TD passes (32) and was considered among the top QBs in the NFL.

In 2015 - 10 years later - Palmer was back among the ranks of the league's top signal callers after a Pro Bowl season in which he finished at or near the top in a number of passing categories.

Below is a look at where Palmer ranked among NFL QBs in 2015:

Where Palmer Ranked in 2015

<u>Statistic</u>	<u>Total</u>	<u>NFL Rank</u>					
Passer Rating	104.6	3rd					
TD Passes	35	t-2nd					
TD Passing Pct.	6.5	3rd					
Passing Yards	4,671	4th					
Yards Per Attempt	8.70	1st					
Third Down Passer Rating	120.6	1st					
First Downs Passing	231	1st					
Completions of 20+ Yards	65	3rd					
Palmer also led, or tied for the NFL lead in the follow categories:							

Statistic	Total
Games w/ 3+ TD Passes	6
Games w/ 4+ TD Passes	3
Games w/ 100+ Passer Rating	11

PALMER PUTTING UP WINS

NFL Rank

t-1st

t-1st

1st

Dating back to Week 8 of the 2013 season. Palmer has a 26-5 record in his last 31 starts in the regular season. His .839 win percentage in that span is the best in the NFL.

QBs with Best Win % (Week 8 of '13 -	Present)
Dul Discou (Taras)	14/1-0/	

<u>Rnk</u>	<u>Player (Team)</u>	<u>Win%</u>	<u>W-L</u>
1	Carson Palmer (AZ)	.839	26-5
2	Peyton Manning (Den)	.765	26-8
3	Tom Brady (NE)	.756	31-10
4	Cam Newton (Car)	.738	29-10-1
5	Russell Wilson (Sea)	.707	29-12

In those 31 starts, Palmer completed 686 of 1,068 pass attempts (64.2%) for 8,830 yards, 62 TDs, 22 INTs with a passer rating of 100.8.

Palmer has a 29-9 record as a starter in Arizona during the regular season.

Over the last two seasons (6 starts in 2014; 16 starts in 2015), Palmer has accumulated a 19-3 record as a starter. His .864 win percentage in that span is the best in the NFL.

TD RECORD HOLDER

In Week 14 of the 2015 season vs. Minnesota, Palmer threw two TD passes and established a new franchise record with 31 TD passes. Palmer finished the season with 35 TD passes.

Franchise Record – TD Passes (Season)

		Scusonij
Rnk	Player (Year)	TDs
1	Carson Palmer (2015)	35
2	Kurt Warner (2008)	30
3t	Neil Lomax (1984)	28
3t	Charley Johnson (1963)	28
5	Kurt Warner (2007)	27
Only Tom Brady (36) threw more TD passes in the NFL last season.		

NFL Leaders – TD Passes (2015)				
Rnk	Player (Team)	TDs		
1	Tom Brady (NE)	36		
2t	Carson Palmer (AZ)	35		
2t	Blake Bortles (Jax)	35		
2t	Eli Manning (NYG)	35		

2t	Cam Newton (Car)	35

Palmer's 11 multiple-TD performances in 2015 are the most in a single season in franchise history.

Franchise Record – Games with 2+ TD Passes (Season) <u>Gms</u>

Rnk	<u>Player (Year)</u>	Gn
1	Carson Palmer (2015)	11

- Kurt Warner (2008) 10
- Kurt Warner (2007) 2†
- 2t Neil Lomax (1984) 10
- 2t Charley Johnson (1963) 10

Palmer's six games with at least three TD passes in 2015 also rank as the most in a single season in franchise history.

> 5 5

> > 4

10

Franchise Record – Games with 3+ TD Passes (Season)

- <u>Player (Year)</u> Carson Palmer (2015) <u>Gms</u> 6 Rnk
- 2t Kurt Warner (2007) 2t Charley Johnson (1963)
- 4t Kurt Warner (2008)
- 4 4 4t Neil Lomax (1987)
- John Roach (19600 4t

The Cardinals win over the Bengals in Week 11 last season marked Palmer's ninth career game with at least four TD passes and third as a member of the Cardinals. All three came in 2015 (Week 2 at Chi and Week 8 at Cle). Palmer is the only player in franchise history to throw four or more TDs in a game multiple times in a season.

2t

A RECORD YARDAGE TOTAL

PALMER ON THE ALL-TIME LISTS

Palmer established a new franchise single-season record and also set a career-high with 4,671 passing yards in 2015. It marked the second time in three seasons with the Cardinals that Palmer surpassed 4,000 passing yards. He became the first QB in franchise history with multiple 4,000-yard seasons.

Franchise History – Passing Yards (Season)

<u>Rnk</u>	Player (Years)	Yards
1	Carson Palmer (2015)	4,671
2	Neil Lomax (1984)	4,614
3	Kurt Warner (2008)	4,583
4	Carson Palmer (2013)	4,274
5	Kurt Warner (2009)	3,753

Palmer threw for 300+ yards in a franchise record nine games in 2015.

Franchise Record—Games w/300+ Passing Yards (Season)				
<u>Rnk</u>	<u>Player</u>	Gms	Year	
1	Carson Palmer	9	2015	
2t	Kurt Warner	7	2008	
2t	Neil Lomax	7	1984	
4t	Carson Palmer	5	2013	
4t	Kurt Warner	5	2005	
4t	Neil Lomax	5	1988	

He now has 43 career 300-yard passing games. That includes 16 as a member of the Cardinals. Palmer's 16 300-yard performances are the third-highest total in team history - despite playing in just 38 games.

Franchise Record – Games with 300+ Passing Yards (Career) s Played

гаш	linse Record – Games with St	JUT F ass	ilig tai
<u>Rnk</u>	<u>Player (Years)</u>	<u> 300+</u>	Ğms
1	Kurt Warner (2005-09)	22	61
2	Neil Lomax (1981-88)	19	108
3	Carson Palmer (2013-15)	16	38
4	Jim Hart (1966-83)	14	199
5	Charley Johnson (1961-69)	12	87

HIGHLY RATED

Palmer posted 11 games with a passer rating of 100.0 or better last season, establishing a new franchise single-season record. The previous mark was 8 (Neil Lomax-1984 and Kurt Warner-2009).

No other QB in the NFL had more than nine games with a passer rating of 100.0+ in 2015.

NFL Leaders - Games w/ 100+ Passer Rating (2015) es

<u>Rnk</u>	Player (Team)	Gam
1	Carson Palmer (AZ)	11
2	Kirk Cousins (Was)	9
3t	Tom Brady (NE)	8
3t	Andy Dalton (Ćin)	8
3t	Drew Brees (NO)	8
3t	Cam Newton (Car)	8
3t	Russell Wilson (Sea)	8

- Russell Wilson (Sea) 3t

Only three QBs in NFL history have posted a passer rating of 100+ in more than 11 games in a season –Aaron Rodgers (13 in 2011), Tom Brady (12 in both 2010 and 2011) and Steve Young (12 in 1994).

Only Seattle's Russell Wilson (110.1) and Cincinnati's Andy Dalton (106.2) had a higher passer rating than Palmer (104.6) last season.

NFL Leaders – Passer Rating (2015)

<u>Rnk</u>	Player (Team)	Rating
1	Russell Wilson (Sea)	110.1
2	Andy Dalton (Cin)	106.3
3	Carson Palmer (AZ)	104.6
4	Tom Brady (NE)	102.2
5	Kirk Cousins (Was)	101.6
5	Kirk Cousins (was)	101.0

Palmer has posted a 100.0+ passer rating 19 times with the Cardinals and Arizona has a perfect 19-0 record in those contests.

FOR THE WIN....

Palmer led the Cardinals on four game-winning drives in the fourth guarter in 2015. He has now been the architect of 29 career game-winning drives in the regular season, including nine as a member of the Cardinals.

Palmer's Game-Winning Drives with Arizona

Score	Final
20-20	23-20
13-13	19-13
31-31	34-31
25-29	39-32
17-20	24-20
6-17	18-17
9-10	17-10
0-10	13-10
16-21	25-21
	20-20 13-13 31-31 25-29 17-20 6-17 9-10 0-10

With 40,046 career passing yards, Palmer ranks 18th on the all-time list. He sits 204 yards shy of passing legendary Hall of Fame QB Johnny Unitas for 17th place on the NFL's all-time passing yardage list.

NFL's All-Time Passing Yardage Leaders (Career)

141 63	All third about a turat	BC LCUUCI	Juculeur
Rnk	Player	Yards	Yds to Pas
1	Peyton Manning	71,940	31,905
2	Brett Favre#	71,838	31,803
2 3	Dan Marino#	61,361	21,326
4	Drew Brees*	60,903	20,868
5	Tom Brady*	58,028	17,993
4 5 6	John Elway#	51,475	11,440
7	Warren Moon#	49,325	9,290
8	Fran Tarkenton#	47,003	6,968
9	Vinny Testaverde	46,233	6,198
10	Drew Bledsoe	44,611	4,576
11	Eli Manning*	44,191	4,156
12	Dan Fouts#	43,040	3,005
13	Ben Roethlisberger*	42,995	2,960
14	Philip Rivers*	41,447	1,412
15	Kerry Collins	40,922	887
16	Joe Montana#	40,551	516
17	Johnny Unitas#	40,239	204
18	Carson Palmer*	40,036	-
1111-11	C	DI-	



#Hall of Fame Inductee *Active Player

After throwing a career-high 35 TD passes in 2015, Palmer ranks 16th on the NFL's all-time list.

NFL's All-Time TD Pass Leaders (Career)

Rnk	<u>Player</u>	TDs	TDs to Pass		
1	Peyton Manning	539	281		
2	Brétt Favre#	508	250		
3	Tom Brady*	428	170		
4 5	Drew Brees*	428	170		
5	Dan Marino#	420	162		
6	Fran Tarkenton#	342	84		
7	John Elway#	300	42		
8	Eli Manning*	294	36		
9	Warren Moon#	291	33		
10	Johnny Unitas	290	32		
11	Philip Rivers*	281	23		
12	Vinny Testaverde	275	17		
13	Joe Montana#	273	15		
14	Ben Roethlisberger*	272	14		
15	Dave Krieg	261	3		
16	Carson Palmer*	259	-		

#Hall of Fame Inductee *Active Player

Palmer enters the season with 3,413 career completions, which is good for 15th place on the NFL's all-time list.

NFL's All-Time Pass Completion Leaders (Career)						
Rnk	<u>Player</u>	Comp	Comp to Pass			
1	Brett Favre#	6,300	2,888			
23	Peyton Manning	6,125	2,713			
3	Drew Brees*	5,365	1,953			
4	Dan Marino#	4,967	1,554			
4 5 6	Tom Brady*	4,953	1,541			
6	John Elway#	4,123	711			
7	Warren Moon#	3,988	576			
8 9	Drew Bledsoe	3,839	427			
9	Vinny Testaverde	3,787	375			
10	Eli Manning*	3,695	283			
11	Fran Tarkenton	3,686	274			
12	Kerry Collins	3,487	75			
13	Ben Roethlisberger*	3,476	64			
14	Philip Rivers*	3,462	50			
15	Carson Palmer*	3,413	-			
#Hall	#Hall of Fame Inductee *Active Player					

#Hall of Fame Inductee *Active Playe

Palmer's 5,443 completions are good for 14th place on the NFL's all-time list.

NFL's All-Time Pass Attempt Leaders (Career)				
Rnk	<u>Player</u>	<u>Att</u>	Att to Pass	
1	Brett Favre#	10,169	4,727	
2 3	Peyton Manning	9,380	3,938	
3	Dan Marino#	8,358	2,916	
4 5	Drew Brees*	8,085	2,643	
5	Tom Brady*	7,792	2,350	
6	John Elway#	7,250	1,808	
7	Warren Moon#	6,823	1,381	
8	Drew Bledsoe	6,717	1,275	
9	Vinny Testaverde	6,701	1,259	
10	Fran Tarkenton#	6,467	1,025	
11	Kerry Collins	6,261	819	
12	Eli Manning*	6,227	785	
13	Dan Fouts#	5,604	162	
14	Carson Palmer*	5,443	-	
#Hall of Fame Inductee *Active Player				

HISTORIC START FOR DAVID

Rookie RB David Johnson had a recordbreaking debut season with the Cardinals in 2015. Arizona's third round selection (86th overall) in the 2015 NFL Draft, Johnson established a franchise rookie record with 13 TDs on the year (8 rushing, 4 receiving, 1 kickoff return).

Franchise Rookie Record – Total TDs

- Player (Year) David Johnson (2015) <u>Rnk</u>
- TDs 13 2† 10
- Ottis Anderson (1979) Tim Hightower (2008) 2t 10
- Ollie Matson (1952) 4t ą
- 4t Ronald Moore (1993)

Johnson became the first player in franchise history to post at least eight rushing TDs and four receiving TDs in a season.

9

In addition to representing a franchise rookie record, Johnson's 13 TDs also led all NFL rookies in 2015.

13

NFL Rookie Leaders - Total TDs (2015) <u>TDs</u>

- <u>Rnk</u> Player (Team)
- **RB** David Johnson (AZ) RB Todd Gurley (StL)
- 10 3 RB Karlos Williams (Buf) 9
- 4 WR Tyler Lockett (Sea) 8
- 5 RB Jeremy Langford (Chi) 7

A MILESTONE PERFORMANCE IN PHILADELPHIA

In Week 15 vs. Philadelphia, Johnson rushed for 187 yards and three TDs. He became the first player in franchise history to rush for 180+ yards and three TDs in a game. Prior to Johnson's performance in Philly, just two players in team annals had rushed for 160+ yards and a three TDs in a game – Willis Crenshaw (162 yards and 3 TDs at NY Giants, 12/8/68) and Ollie Matson (163 yards and 3 TDs vs. Washington, 11/21/54).

Johnson joined Hall of Fame RB Jim Brown as the only players in NFL history to rush for 185+ yards and three TDs against the Eagles. His 187 yards were the most by a rookie vs. Philly since Tony Dorsett (206) in 1977.

Johnson's 187 rushing yards in Week 15 represent the fifth-best single game total in franchise history. It also marked the second-highest singlegame total in team history by a rookie.

Franchise Record - Rushing Yards (Game)

Rnk	<u>Player</u>	Yds	<u>Opponent</u>
1	Beanie Wells	228	11/27/11 at St. Louis
2	LeShon Johnson	214	9/22/96 at New Orleans
3	John David Crow	203	12/18/60 vs. Pittsburgh
4	Ottis Anderson*	193	9/2/79 at Dallas
5	David Johnson*	187	12/20/15 at Philadelphia

*Rookie Season

Johnson's 187 rushing yards against the Eagles also represented the fourth-best single-game total in the NFL last season.

NFL Leaders - Single-Game Rushing Yards (2015)

Rnk	<u>Player (Team)</u>	Yds	Opponent
1	Doug Martin (TB)	235	11/22 @ Philadelphia
2	Thomas Rawls (Sea)	209	11/22 vs. San Francisco
3	Adrian Peterson (Min)	203	11/15 @ Oakland
4	David Johnson (AZ)	187	12/20 @ Philadelphia
-	1 A A 11 / A A 1	4 7 5	

Lamar Miller (Mia) 5 175 10/25 vs. Houston

Johnson's 229 yards from scrimmage vs. Philadelphia (187 rushing, 42 receiving) were the fourth-best single-game total in franchise history – and the most in team annals for a rookie.

HISTORIC TOUCHDOWN TOTAL

RB David Johnson became the first Cardinals player to post 13 or more TDs in a season since Larry Fitzgerald (13) in 2009. Johnson's 13 TDs in 2015 tied for the fifth-best single-season total in team history.

Franchise Record – Total TDs (Season)

Rnk	Player (Year)	TDs
1	John David Crow (1962)	17
2t	Sonny Randle (1960)	15
2t	Mal Kutner (1948)	15
4	Roy Green (1983)	14
5t	David Johnson (2015)	13
5t	Larry Fitzgerald (2009)	13
5t	Terry Metcalf (1975)	13
5t	Donny Anderson (1973)	13
5t	MacArthur Lane (1970)	13



THE ROOKIE STEPS UP

In his five starts following injuries to Chris Johnson and Andre Ellington, David Johnson totaled 658 yards from scrimmage and five TDs. He had 442 yards and four TDs rushing on 90 carries (4.9 avg.) and 216 yards receiving and a TD on 17 receptions.

He led all NFL players with his 658 yards from scrimmage and was the only player in the league with 400+ rushing yards and 200+ receiving yards over the final month of the season. His breakout performance earned him NFL Offensive Rookie of the Month honors for December/January.

NFL Scrimmage Yardage Leaders – December/January

<u>Rnk</u>	Plaver (Team)	Yds	<u>Rush</u>	<u>Řec</u>
1	David Johnson (AZ)	658	442	216
2	Antonio Brown (Pit)	642	0	642
3	Julio Jones (Atl)	626	0	626
4	Brandon Marshall (NYJ)	571	0	571
5	Rashad Jennings (NYG)	554	446	108

Among NFL rookies, Johnson's 658 scrimmage yards in the final month were 230 more than the next highest player (Buck Allen-428 yards) and his 442 rushing yards led all rookies by 130 yards (Todd Gurley-312). Johnson also led all rookies in total touchdowns (five) and his four rushing touchdowns tied Gurley for the NFL lead.

STRONG RESUME IN YEAR ONE

Going back to the 2015 season opener vs. New Orleans, RB David Johnson made history throughout his rookie season. Below are some of the highlights from Johnson's rookie campaign:

One of Four In NFL History As Productive

Johnson totaled 1,636 all-purpose yards and a franchise rookie record 13 TDs in 2015. He finished with 581 yards and eight TDs on 125 rushing attempts (4.6 avg.), 457 yards and four TDs on 36 receptions, and 598 yards and a TD on 22 kickoff returns. He became just the fourth player in NFL history to post 500+ rushing yards, 400+ receiving yards, 500+ kickoff return yards and 13+ touchdowns in a season, joining Timmy Brown (1962), Gale Sayers (1965) and Maurice Jones-Drew (2006).

An All-Around Performance in First Two Weeks

Johnson had nine total touches in his first two career NFL games and he accumulated 251 yards and three TDs on those nine touches (had two TDs on his first three NFL touches). Johnson had a 108-yard kickoffreturn TD and a 13-yard TD run in the Cardinals win at Chicago in Week 2. Johnson, who had a 55-yard TD reception the week before vs. New Orleans in his NFL debut, was the first player in NFL history with a rushing TD, receiving TD and kickoff-return TD in his first two games to begin a career.

His 108-yard TD against the Bears tied for the second-longest play in NFL history. It's also the longest TD in franchise history.

NFL History - Longest Kickoff Returns

<u>Rnk</u>	<u>Dist</u>	<u>Player (Team)</u>	<u>Opponent</u>
1	109t	Cordarrelle Patterson (Min)	vs. Green Bay, 10/27/13
2t	108t	David Johnson (AZ)	@ Chicago, 9/20/15
2t	108t	Jacoby Jones (Bal)	vs. Pittsburgh, 11/2/14
2t	108t	Knile Davis (KC)	vs. Denver, 12/1/13
2t	108t	Jacoby Jones (Bal)	vs. Dallas, 10/14/12
2t	108t	Randall Cobb (GB)	vs. New Orleans, 9/8/11
2t	108t	Ellis Hobbs (NE)	vs. NY Jets, 9/9/07

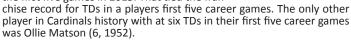
Johnson also added a rushing TD against the Bears. In doing so, he became the first Cards player to have a kickoff return TD and a rushing TD in the same game since HOFer Ollie Matson on 12/13/58.

Short Route to the Hall of Fame

In the summer of 2015, Johnson visited the Pro Football Hall of Fame in Canton, OH during the annual NFL Rookie Symposium. Three months later he was being honored at the Hall of Fame for the record-breaking

start to his NFL career. The Hall of Fame is recognizing Johnson's achievemens by displaying the jersey and cleats he wore in the victory over Chicago when he scored on a kickoff return and rushing attempt.

Despite seeing a limited role in the offense in the early part of the season, Johnson registered six TDs (3 rushing, 2 receiving, 1 KOR) in the first five games in 2015. That tied the fran-



C.J. RETURNS IN 2016

During training camp in 2015, the Cardinals signed RB Chris Johnson to a one-year contract. In his first year with Arizona, Johnson helped lead a revived Cardinals rushing attack. He led the team with 814 rushing yards on 196 carries and his four 100-yard rushing games were the most by a Cardinal in a single season since current RBs coach Stump Mitchell also had four in 1985.

Johnson was among the league rushing leaders last season prior to suferring a knee injury in Week 12 that landed him on the injured reserve/ designated to return list. Johnson returns to the Cardinals this season, having re-signed with Arizona as a free agent.

In his 11 appearances last season (9 starts), Johnson rushed to the top of the NFL rushing yardage list. At the time of his injury, he ranked 4th in the NFL in rushing yards.

NEL Leaders - Rushing Vards (Weeks 1-12 Only)

Rnk	Player (Team)	Yds	Att	Ávg.	
1	Adrian Peterson (Min)	1,164	237	4.91	
2	Doug Martin (TB)	1,038	202	5.14	
3	Jonathan Stewart (Car)	832	211	3.94	
4	Chris Johnson (AZ)	814	196	4.15	
5	Todd Gurley (StL)	794	164	4.84	

Only Vikings RB Adrian Peterson (6) had rushed for 100+ yards in more games than Johnson (4) prior to his injury.

NFL Leaders—100-yard Rushing Performances (Weeks 1-12)

4

Rnk	Player (Team)	100+
1	Adrian Peterson (Min)	6
2t	Chris Johnson (AZ)	4
2t	Devonta Freeman (Atl)	4
2t	Todd Gurley (StL)	4

- Todd Gurley (StL) 2†
- 2† Doug Martin (TB)

Johnson rushed for 122 yards in the Cardinals Monday Night victory over the Ravens in Week 7 and followed that up with 109 yards on 30 attempts against the Browns in Week 8. He became the first Cardinals RB to rush for 100+ yards in consecutive games since Edgerrin James in 2006 (games 12-13).

CARDS HAVE ONE OF THE BEST IN C.J. Dating back to 2008, his first NFL season, Johnson's 40 100-yard performances are the second-most in the NFL.

NFL Leaders—Games With 100+ Rushing Yards (2008-15)

Rnk	<u>Player (Team)</u>	100
1	Adrian Peterson (Min)	43
2	Chris Johnson (AZ)	40
3	Arian Foster (Mia)	32
4	Marshawn Lynch (Retired)	28
5t	Frank Gore (Ind)	27
5t	Michael Turner (FA)	27

A three-time Pro Bowler, Johnson was a first-team All-Pro selection in 2009 when he was also named NFL Offensive Player of the Year with Tennessee after leading the league with 2,006 rushing yards.

He became the sixth player in league history to top 2,000 rushing yards in a season and remains one of just seven players in NFL history to accomplish that feat.

NFL's All-Time 2,000-Yard Rushers (Season)

Rnk	Player (Team)	Yards	Year
1	Eric Dickerson (LA Rams)	2,105	1984
2	Adrian Peterson (Min)	2,097	2012
3	Jamal Lewis (Bal)	2,066	2003
4	Barry Sanders (Det)	2,053	1997
5	Terrell Davis (Den)	2,008	1998
6	Chris Johnson (Ten)	2,006	2009
7	O.J. Simpson (Buf)	2,003	1973

Johnson has rushed for an NFL record six TDs of at least 80 yards in his career. He has double the number of such rushing TDs than any other player in NFL history. Jamaal Charles, Ahman Green, Bob Hoernschemeyer, Hugh McElhenny, Ádrian Peterson, Barry Sanders and O.J. Simpson are all tied for second place with three career rushing TDs of 80+yards.

No player in NFL history has more offensive TDs of 80+ yards than Johnson, who is tied with Derrick Alexander for the NFL record with six.

NFL Record - Offensive TDs of 80+ Yards (Career)

Rnk	Player (Years)	TDs	Type
1t	Chris Johnson (2008-)	6	6 Rushing
1t	Derrick Alexander (1994-02)	6	5 Receiving, 1 Rushing
3t	Lance Alworth (1962-72)*	5	5 Receiving
3t	Bob Hayes (1965-75)*	5	5 Receiving
3t	Bobby Mitchell (1958-68)*	5	4 Receiving, 1 Rushing
3t	Jerry Rice (1985-04)*	5	5 Receiving
*Hal	l of Fame Inductee		-

A DIFFERENT LOOK OFFENSIVE LINE

Under the tutelage of Offensive Coordinator Harold Goodwin, the Cardinals offensive line was one of the team's most improved units from 2014 to 2015. After signing Pro Bowl guard Mike Iupati last offseason, the line made further strides, leading the way for the NFL's #1 ranked offense while keeping QB Carson Palmer clean. The line also helped Arizona boast its best rushing attack in years.

This offseason saw changes to three of the five spots along the line. With the departure of starters C Lyle Sendlein, LT Bobby Massie and G Ted Larsen, three new faces will fill in. The opening at RG will be filled by two-time Pro Bowl Evan Mathis, who was signed as a free agent after winning a Super Bowl last season in Denver.

At RT, 2015 first round signee D.J. Humphries is expected to take over the starting role. A product of the University of Florida, Humphries was the 24th overall pick in last year's draft.

At center, 2015 free agent signing A.Q. Shipley and fourth-year vet Earl Watford are in a training camp battle with 2016 fourth round selection (128th overall) Evan Boehm.



Returning from last year's unit are LT Jared Veldheer and G Mike Iupati. The latter was signed by the Cardinals as a free agent in 2015 and went on to earn his fourth consecutive Pro Bowl nod during his first season in Arizona.

BEHIND THE LINE IN 2015 Keeping the QB Clean

The Cardinals gave up just 27 sacks on 562 pass attempts in 2015. Arizona's 27 sacks allowed tied for the fourth-fewest in the NFL last season.

NFL Leaders – Fewest Sacks Allowed (2015)

<u>Rnk</u>	<u>Team</u>	<u>Sack</u>	<u>Att</u>
1	St. Louis	18	473
2	NY Jets	22	604
3	Baltimore	24	676
4t	Arizona	27	562
4t	NY Giants	27	623
4t	Tampa Bay	27	535
4t	Washington	27	555

A Greatly Improved Run Game

In 2014 the Cardinals ranked 31st in the NFL in rushing. Behind the offensive line in 2015, the Cardinals jumped 23 spots and finished eighth in the NFL in rushing, averaging 119.8 yards per game.

Arizona rushed for 1,917 yards and 16 TDs on 452 carries last season, averaging 4.2 yards per attempt.

RBs Chris Johnson (4) and David Johnson (1) combined for five individual 100-vard rushing performances last season. That is the most in a single season since 1988 when Earl Ferrell (3) and Stump Mitchell (2) combined for five 100-yard performances.

Arizona posted 50 runs of 10+ yards during the 2015 regular season. The Cardinals had just 31 such runs in 2014. Arizona's 12 rushing plays of 20+ yards in 2015 doubled the total they accumulated in 2014 (6).

ADDING ANOTHER PRO BOWL GUARD

In 2015 the Cardinals signed Pro Bowl LG Mike Iupati in free agency. This offseason, the team dipped back into that well, signing Pro Bowl G Evan Mathis to man the right side. Mathis signed a one-year contract with the Cards after spending the 2015 season with the Denver, where he started for the Super Bowl champion Broncos.

A two-time Pro Bowler (2013-14) and 2013 first-team All-Pro selection, Mathis has appeared in 130 career games (90 starts) since entering the league as a third-round pick of the Carolina Panthers in the 2005 NFL Draft. He has also started four of five postseason games played in his career.

Mathis started 12 of 16 regular season games and all three postseason contests at LG last season in Denver.

According to Stats, Inc. Mathis's 5.5 sacks allowed since 2011 are the lowest total among all starting NFL guards during that span (min. 50 starts). Mathis was also named the top guard in the NFL by ProFootballFocus.com from 2011-13 and No. 2 ranked guard in 2014.

In Arizona, Mathis reunites with QB Carson Palmer, who was his teammate in Cincinnati from 2009-10.

CLIMBING THE TOP 15

WR Larry Fitzgerald enjoyed one of the best seasons of his career in 2015. He finished the year with 109 receptions for 1,215 yards and nine TDs. His 109 receptions represent a franchise single-season record, surpassing his previous mark of 103, set in 2005.

Franchise Record -	Receptions	(Season)
Durl Discuss (March)	•	D

<u>KNK</u>	Player (Year)	кес
1	Larry Fitzgerald (2015)	109
2	Larry Fitzgerald (2005)	103
3	Anguan Boldin (2005)	102
4t	Anguan Boldin (2003)	101
4t	Larry Centers (1995)	101

The 2015 season was Fitzgerald's third with 100+ receptions. He is one of just nine players in NFL history to record 100+ receptions in at least three different seasons.

NFL History - Seasons with 100+ Receptions

Rnk	<u>Player</u>	100+	Years
1	Brandon Marshall	6	2007, 2008, 2009, 2012, 2013, 2015
2t	Andre Johnson	5	2006, 2008, 2009, 2012, 2013
2t	Wes Welker	5	2007, 2008, 2009, 2011, 2012
4t	Marvin Harrison	4	1999, 2000, 2001, 2002
4t	Jerry Rice	4	1990, 1994, 1995, 1996
4t	Reggie Wayne	4	2007, 2009, 2010, 2012
7t	Larry Fitzgerald	3	2005, 2007, 2015
7t	Herman Moore	3	1995, 1996, 1997
7t	Antonio Brown	3	2013, 2014, 2015

The 2015 season marked Fitzgerald's seventh career 1,000-yard campaign, extending his franchise record. Fitzgerald reached 1,000 yards in a season for the first time since 2011 (1,411).

Franchise Record – Seasons with 1,000+ Receiving Yards


Rnk	Player (Years)	Seasons
1	Larry Fitzgerald (2004-15)	7
2	Anguan Boldin (2003-09)	5
3	Roy Green (1979-90)	3
4t	David Boston (1999-02)	2
4t	Rob Moore (1995-99)	2
4t	Sonny Randle (1959-66)	2
4t	Frank Sanders (1995-02)	2
4t	J.T. Smith (1985-90)	2

HISTORIC TOTALS

Fitzgerald is one of just 10 players in NFL history with 13,000+ receiving yards and 90+ receiving TDs in their career – and the only active player.

NFL Players with 13,000+ Receiving Yards/90+ TDS

Player	Yards	TDs
Jerry Rice+	22,895	197
Terrell Owens	15,934	153
Randy Moss	15,292	151
Isaac Bruce	15,208	91
Tony Gonzalez	15,127	111
Tim Brown+	14,934	100
Marvin Harrison+	14,580	128
Cris Carter+	13,899	130
Larry Fitzgerald	13,366	98
Steve Largent+	13,089	100
+Hall of Fame Indu	ctee	



STREAK CONTINUES INTO 2016

After hauling in at least one catch in all 16 games in 2015, Fitzgerald now has at least one catch in 179 consecutive games. In addition to representing a franchise record, that is also the longest active streak in the NFL.

Consecutive Games with a Reception (Active NFL Leaders)

Player (Team) <u>Gms</u>

- Larry Fitzgerald (Arizona) 179
- 144 Brandon Marshall (NY Jets) 129 Steve Smith (Baltimore)
- 119 Jason Witten (Dallas)
- Pierre Garcon (Washington) 103

The NFL record for consecutive games with a reception is 274, held by Hall of Famer Jerry Rice. Fitzgerald enters the 2016 season needing a catch in the first six games to enter the top-five on the all-time list.

Consecutive Games with a Reception (NFL Record)

- <u>Gms</u> 274
- <u>Player (Team)</u> Jerry Rice (1985-2004) 211 Tony Gonzalez (2000-2013)
- 190
- Marvin Harrison (1996-2008) Hines Ward (1998-2010) 186
- 185 Terrell Owens (1996-2009)

Fitzgerald entered the 2015 season ranked 19th in NFL history with 909 career receptions. After registering 109 catches last season, he moved up eight spots to 11th place on the NFL's all-time receptions list.

NFL All-Time Receptions Leaders				Rec. Needed
<u>#</u> 1	Rec	Player	Years	To Pass
1	1,549	Jerry Rice+	1985-2004	532
2	1,325	Tony Gonzalez	1997-2013	308
3	1,102	Marvin Harrison+	1996-2008	85
4	1,101	Cris Carter+	1987-2002	84
2 3 4 5 6 7	1,094	Tim Brown+	1988-2004	77
6	1,078	Terrell Owens	1996-2010	61
7	1,070	Reggie Wayne*	2001-	53
8	1,053	Andre Johnson*	2003-	36
8 9	1,024	Isaac Bruce	1994-2009	7
10	1,020	Jason Witten*	2003-	3
11	1,018	Larry Fitzgerald*	2004-	-
12	1,009	Anguan Boldin*	2003-	-
13	1,000	Hines Ward	1998-2011	-
14	982	Randy Moss	1998-2012	-
15	961	Steve Smith Sr.*	2001-	-
+Ha	+Hall of Fame Inductee *Active Player			

With 1,215 yards in 2015, Fitzgerald now ranks 15th on the NFL's all-time list.

	, -,-			
	All-Time Yards	Receiving Yardage	Leaders Years	Yds Needed To Pass
<u>#</u> 1	22,895	Jerry Rice+	1985-2004	9,530
2	15,934	Terrell Owens	1996-2010	2,569
2 3 4 5 6 7	15,292		1998-2012	1,927
4	15,208		1994-2009	1,843
5		Tony Gonzalez	1997-2013	1,762
6		Tim Brown+	1988-2004	1,569
7	14,580	Marvin Harrison+		1,215
8 9	14,345		2001-	980
	14,100		2003-	735
10	14,004	James Lofton+	1978-1993	639
11	13,932		2001-	567
12	13,899	Cris Carter+	1987-2002	534
13	13,777		1983-1998	412
14	13,382	Torry Holt	1999-2009	17
15	13,366	Larry Fitzgerald*	2004-	-
16	13,198	Andre Reed+	1985-2000	-
17	13,195	Anquan Boldin*	2003-	-
				-
		Irving Fryar		-
				-
18 19 20	13,089 12,785 12,721	Steve Largent+ Irving Fryar Art Monk+	1976-1989 1984-2000 1980-1995	- -

+Hall of Fame Inductee *Active Player

Fitzgerald has 98 TD receptions in the regular season. That is the 11th-best total in NFL history.

NFL Career Leaders—Touchdown Receptions

Rnk	TDs	Player (Years)
1	197	WR Jerry Rice (1985-04)+
2	156	WR Randy Moss (1998-12)
3	153	WR Terrell Owens (1996-10)
4	130	WR Cris Carter (1987-02)+
5	128	WR Marvin Harrison (1996-08)+
6	111	TE Tony Gonzalez (1997-2014)
7	104	TE Antonio Gates (2003-)#
8t	100	WR Steve Largent (1976-89)+
8t	100	WR Tim Brown (1988-04)+
10	99	WR Don Hutson (1935-45)+
11	98	WR Larry Fitzgerald (2004-)#
12	91	WR Isaac Bruce (1994-09)
13	88	WR Don Maynard (1958-73)+
14	87	WR Andre Reed (1985-00)+

+Hall of Fame Inductee #Active Players

Including postseason, Fitzgerald has 108 career TD receptions. He is among iust 11 players in NFL history with 100+ TD receptions, including playoffs -Jerry Rice (219), Randy Moss (166), Terrell Owens (158), Cris Carter (138), Marvin Harrison (130), Tony Gonzalez (115), Steve Largent (104), Antonio Gates (105), Tim Brown (103) and Don Hutson (100).

THE YOUNGEST TO 1,000

Fitzgerald reached 1,000 receptions for his career at St. Louis in Week 13 last season. At 32 years, 97 days old Fitzgerald became the youngest player in NFL history to reach 1,000 receptions for their career.

NFL Record - Youngest Players to 1,000 Receptions

Player	Age
Larry Fitzgerald	32 years, 97 days
Andre Johnson	33 years, 163 days
Jason Witten	33 years, 215 days
Jerry Rice	34 years, 21 days
Marvin Harrison	34 years, 107 days

FITZ FOR 100

DOMINANT IN THE POSTSEASON

Arizona's win at Seattle in Week 10 last season was Larry Fitzgerald's 41st career regular season 100-yard receiving game, extending his franchise record. In Weeks 2 and 3, Fitzgerald had 100+ receiving yards in consecutive games for the first time since 2011 (games 15-16) and for the ninth time in his career.

Franchise Record—Career 100-Yard Receiving Games <u>100-G</u> 41 Player (Years)

- Larry Fitzgerald (2004-)
- 27 Anguan Boldin (2003-09) 22 Jackie Smith (1963-77)
- 20 Rov Green (1979-90)
- 18 Rob Moore (1995-01)

Including postseason, Fitzgerald has 46 career 100-yard receiving games. He has 100+ receiving yards in five of his eight career postseason outings.

	ald's Career 100-Yard Games (Po	stseason Included)
Yds	<u>Opponent</u>	Rec
176*	vs. Green Bay, 1/16/16	8
172	at Minnesota, 11/26/06	11
171	vs. St. Louis, 12/30/07	11
166*	at Carolina, 1/10/09	8
160	vs. Philadelphia, 10/26/14	7
156	vs. San Francisco, 11/25/07	9
155	at NV Cianta 0/11/05	13
	at NY Giants, 9/11/05	
153	vs. Miami, 9/14/08	6
152*	vs. Philadelphia, 1/18/09	9
151	at Seattle, 11/16/08	10
149	vs. Seattle, 1/1/12	9
149	vs. San Francisco, 12/11/11	7
146	at Philadelphia, 11/13/11	7
143	vs. Minnesota, 12/6/09	8
141	at Detroit, 11/13/05	9
136	at St. Louis, 10/7/07	9
136	vs. Carolina, 10/9/05	9
134	vs. San Francisco, 9/27/15	9
133	at Washington, 9/18/11	7
133	vs. San Francisco, 9/10/06	9
130	@ Seattle, 11/15/15	10
130		5
	vs. Seattle, 12/28/08	
129	at San Francisco, 12/4/05	8
127*	vs. Pittsburgh, 2/1/09	7
125	at San Francisco, 1/2/11	11
125	at Carolina, 12/19/10	9
123	at Chicago, 11/8/09	9
122	at NY Jets, 9/28/08	8
120	vs. Pittsburgh, 9/30/07	10
117	@ San Francisco, 10/13/13	6
115	at Carolina, 10/26/08	7
114	vs. Philadelphia, 9/23/12	9
113	vs. San Francisco, 12/29/13	6
112	@ Chicago, 9/20/15	8
112	vs. St. Louis, 11/9/14	9
111	vs. Chicago, 12/23/12	8
109	at Washington, 9/21/08	7
107	at Minnesota, 11/7/10	, 7
105	at Cincinnati, 12/24/11	6
105	at St. Louis, 11/20/05	9
	vs. NY Giants, 10/2/11	8
102		8
102	vs. Seattle, 11/6/05	
102	vs. San Francisco, 10/2/05	7
101*	vs. Atlanta, 1/3/09	6
101	at New England, 12/21/08	3
100	at Seattle, 10/18/09	13
*Postse	eason	

Fitzgerald's 100-Yard Games By Season Year <u>100-G</u> 2015 3 (1 more in the postseason) 2014 2 2013 2 2 2012 2011 6 3 2010 2009 3 2008 7 (4 more in the postseason) 2007 4 2 7 2006 2005



During the 2008 postseason, WR Larry Fitzgerald had the most prolific playoff run of any wide receiver in NFL history. He shattered NFL records for receiving yards in a single postseason (546), receptions (30) and TDs (7). Fitzgerald recorded four 100yard games in the postseason as well, a new NFL record for consecutive games with 100-yards receiving.

In the Divisional matchup vs. Green Bay last season, Fitzgerald looked just as dominant. He caught eight passes for 176 yards and scored the game-winning TD in the Cardinals OT victory over the Packers. His 176 receiv-



ing yards set a new franchise postseason record. Fitzgerald surpassed his own franchise record of 166 yards at Carolina (1/10/09) in the 2008 Divisional round.

Fitzgerald is the only player in NFL history to average at least 100+ receiving yards and a TD in every game played in the postseason.

Fitzgerald has more receiving yards (942) than any player in NFL history through his first nine career postseason games.

Receiving Yards In First 9 Postseason Games - NFL History

Rnk Yds Player, Years 1

2

3

4

5

- Larry Fitzgerald, Arizona (2008-15) 942
- 856 Steve Smith, Carolina (2003-13)
- 847 Jerry Rice, San Francisco (1985-89)
- Michael Irvin, Dallas (1991-94) 781
- 759 Isaac Bruce, St. Louis (1999-04)

The win over Green Bay marked Fitzgerald's fifth career 100-yard game in the playoffs. Only Jerry Rice (8) and Michael Irvin (6) have more 100-yard receiving games in the postseason than Fitzgerald.

Gms

8

6

5

5

5

5

Career 100-Yard Receiving Games In The Postseason - NFL History

- Rnk Player (Teams)
- Jerry Rice (San Fran/Oakland) 1
- Michael Irvin (Dallas) 2
- 3t Larry Fitzgerald (Arizona)
- 3t Andre Reed (Buffalo)
- 3t John Stallworth (Pittsburgh)
- 3t Hines Ward (Pittsburgh)

Fitzgerald has 150+ receiving yards in three postseason games in his career. He is the only player in NFL history with at least three games of 150+ receiving yards in the playoffs.

NFL Postseason History - Games with 150+ Receiving Yards

2

- Rnk Player 150+
- 1 Larry Fitzgerald 3 Jerry Rice 2
- 2t Fred Biletnikoff 2t 2
- 2t Steve Smith, Sr.

Fitzgerald and Hall of Fame WR Fred Biletnikoff (2 straight in 1968) are the only players in NFL history with 150+ receiving yards in back-to-back postseason games.

Fitzgerald had 170 yards and a TD receiving in the second half/OT against the Packers. No player in NFL history had more receiving yards in the second half/OT of a postseason game. The previous record was 157 yards by Jerry Rice on 1/22/89 vs. Cincinnati in Super Bowl XXIII.

Fitzgerald now has at least one TD reception in six of nine playoff games. He is one of just seven players in NFL history with at least 10 TD receptions in the postseason. Only Hall of Fame WRs Jerry Rice (22) and John Stallworth (12) have more TD receptions in the postseason.

Of the seven players in NFL history that have at least 10 career TD receptions in the postseason, only Fitzgerald (9) has played in fewer than 15 career playoff games.

Career TD Receptions In The Postseason - NFL History

Rnk	<u>TDs</u>	Player	Gn
1	22	Jerry Rice	29
2	12	John Stallworth	17
3t	10	Larry Fitzgerald	9
3t	10	Fred Biletnikoff	18
3t	10	Antonio Freeman	16
3t	10	Randy Moss	15
3t	10	Hines Ward	18

HEADING TO THE HALL?

Below is a look at the career of Larry Fitzgerald through his first 186 career games compared to the 25 modern era WRs currently in the HOF and where they stood at that point in their career.

At this point in his career, Fitzgerald has more receptions (1,018) than all of the receivers enshrined in Canton had through 186 games except for Marvin Harrison (1,087) and Jerry Rice (1,037). Fitzgerald also has more receiving yards (13,366) than all HOF receivers through 186 games played except Rice (16,265) and Harrison (14,422).

Fitzgerald Vs. Modern Era WRs in the Hall of Fame (186 Games)					100-			
Player, HOF Year	<u>Years</u>	<u>G</u>	<u>Rec</u>	<u>Yds</u>	Avg.	<u>Y/G</u>	<u>TD</u>	<u>Yd G</u>
Larry Fitzgerald	2004-	186	1,018	13,366	13.1	71.9	98	41
Marvin Harrison, '16	1996-08	186	1,087	14,422	13.3	77.5	128	59
Jerry Rice, '10	1985-04	186	1,037	16,265	15.7	87.4	153	61
Cris Carter, '13	1987-02	186	861	10,775	12.5	57.9	102	30
Art Monk, '08	1980-95	186	842	11,511	13.7	61.9	62	32
Tim Brown, '15	1988-04	186	821	11,708	14.3	62.9	82	37
Andre Reed, '14	1985-00	186	816	11,601	14.2	62.4	79	35
Steve Largent, '95	1976-89	186	781	12,482	16.0	67.1	95	40
Michael Irvin, '07	1988-99	159	750	11,904	15.9	74.9	65	47
Charley Taylor, 84	1964-77	165	649	9,110	14.0	55.2	79	21
Don Maynard, '87	1958, 60-73	186	633	11,834	18.7	63.6	88	50
Raymond Berry, '73	1955-67	154	631	9,275	14.7	60.2	68	23
James Lofton, '03	1978-93	186	628	11,680	18.6	63.0	59	37
Fred Biletnikoff, '88	1965-78	186	581	8,877	15.3	47.7	74	21
Charlie Joiner, '96	1969-86	186	567	9,585	16.9	51.5	50	23
Lance Alworth, '78	1962-72	136	542	10,266	18.9	75.5	85	41
John Stallworth, '02	1974-87	165	537	8,723	16.2	52.9	63	25
Bobby Mitchell, '83	1958-68	148	521	7,954	15.3	53.7	65	25
Tommy McDonald, '98	1957-68	152	495	8,410	17.0	55.3	84	24
Paul Warfield, '83	1964-77	157	427	8,565	20.1	54.6	85	22
Tom Fears, '70	1948-56	87	400	5,397	13.5	62.0	38	15
Elroy "Crazy Legs" Hirsch, '68	1946-57	127	387	7,029	18.2	55.3	60	-
Dante Lavelli, '75	1946-56	123	386	6,488	16.8	52.7	62	-
Pete Pihos, '70	1947-55	107	373	5,619	15.1	52.5	61	14
Bob Hayes, '09	1965-75	132	371	7,414	20.0	56.2	71	23
Lynn Swann, '01	1974-87	116	336	5,462	16.3	47.1	51	11
Avg. of 25 Hall of Fame WRs			618	9,694	15.7	61.0	76	-



In fact, Fitzgerald's career numbers already surpass those of many receivers that are currently in the HOF. He has more career receptions than 21 of the 25 receivers in the HOF: Swann (336), Hayes (371), Pihos (373), Lavelli (386), Hirsch (387), Fears (400), Warfield (427), McDonald (495), Mitchell (521), Stallworth (537), Alworth (542), Biletnikoff (589), Berry (631), Maynard (633), Taylor (649), Irvin (750), Joiner (750), Lofton (764), Largent (819), Monk (940) and Reed (951).

He has more career receiving yards than 20 of the 25 receivers in the HOF: Fears (5,397), Swann (5,462), Pihos (5,619), Lavelli (6,488), Hirsch (7,029), Hayes (7,414), Mitchell (7,954), McDonald (8,410), Warfield (8,565), Stallworth (8,723), Biletnikoff (8,974), Taylor (9,110), Berry (9,275), Alworth (10,266), Maynard (11,834), Irvin (11,904), Joiner (12,146), Monk (12,721), Largent (13,089) and Reed (13,198).

A Career Full of Accomplishments:

• Franchise career leader in receptions (1,018), receiving yards (13,366), receiving TDs (98), total TDs (98) and 100-yard receiving games (41). His seven 1,000-yard seasons are also a franchise record.

•One of just five players in NFL history to record at least 1,400 receiving yards in a season four times in their career: Jerry Rice (6), Randy Moss (4), Marvin Harrison (4) and Andre Johnson (4).

•At 28 years, 74 days old, he became the third-youngest player in NFL history to reach 70 career receiving TDs behind only Randy Moss (26 years, 269 days old) and Hall of Famer Jerry Rice (28 years, one day old).

•At 32 years, 97 days old, he became the youngest player in NFL history to reach 1,000 career receptions.

•At 31 years, 102 days old, he became the youngest player in NFL history to reach 900 career receptions.

•At 30 years, 57 days old, he became the youngest player in NFL history to reach 800 career receptions.

•At 30 years, 85 days old, he became the youngest player in NFL history to reach 11,000 receiving yards.

•In 2010, he became the first player in NFL history to record 90+ receptions five times in their first seven seasons.

• During the 2008 postseason, he broke virtually every major playoff receiving record, establishing new single-season marks for receptions (30), receiving yards (546) and TDs (7). His four 100-yard receiving games in the postseason established a new NFL record for consecutive games with 100 yards receiving.

• His 10 TD receptions in nine career postseason games are an NFL record for a player in their first nine career playoff contests.

•With a then franchise-record 103 receptions during the 2005 season, he became the youngest player in NFL history to record a 100-catch campaign when he reached the mark at 22 years, 123 days old.

•Led the NFL in receiving TDs in both the 2008 (12) and 2009 (13) seasons. In addition to his 10 receiving TDs in 2007, he became the first player in franchise history to record at least 10 TDs in three consecutive seasons.

•At 29 years, 44 days old, joined Randy Moss (28 years, 314 days) as the only players in NFL history to reach 10,000 career receiving yards before the age of 30.

•One of just 10 players in NFL history to record 13,000+ receiving yards and 90+ TD receptions in their career.

One of just nine players in NFL history with at least 10 TDs in five different seasons.

A PAIR GO OVER 1,000

WRs Larry Fitzgerald (1,215) and John Brown (1,003) both went over 1,000 yards receiving in 2015. It represented just the fifth time in team history - and first time since 2009 - that the Cardinals had multiple receivers go over 1,000 yards in a single season.

For Fitzgerald, it was his seventh career 1,000-yard season. Of the five seasons in which the Cardinals had multiple 1,000-yard receivers, Fitzgerald has been involved in four. Brown reached 1,000 yards receiving for the first time in his career last season.

Franchise History - Multiple 1,000-Yard Receivers

- Players (Yards) Year
- Larry Fitzgerald (1,215) and John Brown (1,003) 2015
- Larry Fitzgerald (1,092) and Anguan Boldin (1,024) 2009
- 2008 Larry Fitzgerald (1,431), Anguan Boldin (1,038), Steve Breaston (1,006)
- 2005 Larry Fitzgerald (1,409) and Anguan Boldin (1,402)
- 1997 Rob Moore (1,584) and Frank Sanders (1,017)

A STRONG FINISH IN 2015

Now in his fifth NFL season, 2012 first-round selection WR Michael Floyd was the team's leading receiver between 2013 and 2014 with 1,882 receiving yards. In that same period, he ranked second on the team in receptions (112) and receiving TDs (11) behind perennial Pro Bowler Larry Fitzgerald.



After suffering a hand injury during training camp, Floyd saw limited action to begin the 2015 season. Through the first five games, Floyd had eight receptions for 104 yards as he worked his way back from the injury. In his final 10 games played, Floyd looked like the player he had been over the previous two years.

Floyd's 2015 Season Breakdown - 1st 5 Games vs. Final 10 10

<u>Statistic</u>	<u>1st 5</u>	Final
Receptions	8	44
Receptions/Game	1.6	4.4
Receiving Yds	104	745
Receiving Yds/Game	20.8	74.5
Receiving Avg.	13.0	16.9
TD Receptions	0	6
100-Yard Games	0	5

Floyd caught six passes for 111 yards against the Packers in Week 16 last season. It marked his fifth game with 100+ receiving yards in a span of seven games played. Prior to that seven-game stretch, Floyd had posted 100+ receiving yards just six times in 55 career games. His five 100-yard receiving games in 2015 represent a career high for a single season.

FLOYD COVERS GREAT DISTANCES

During his first three seasons, Floyd provided the Cardinals with a big-play threat at the receiver position. Last season, he posted a team-high nine receptions of 30+ yards, including catches of 49, 45, 41 and 32 yards in the final four games.

The 42-yard TD reception against the Vikings in Week 14 was the 19th TD catch of Floyd's career. Of his 19 career TD receptions, 13 have covered at least 20 yards. Of his last 15 TD receptions, 12 have covered at least 20 yards. Dating back to the Cardinals Week 8 victory over Cleveland, Floyd has hauled in TD catches of 60, 27, 35 and 42 yards.

11 TIMES OVER 100

Cardinals players combined for 11 individual 100-yard receiving performances last season. The 2015 season represented just the fourth time in franchise history - and first time since 2008 - that the Cardinals had at least 11 individual 100-yard performances in a single season.

Franchise Record – 100-Yard Performances (Season)

Rnk Year 100+ (Players)

- 15 (Anguan Boldin-8; Larry Fitzgerald-7) 2005 1
- 2 2008 13 (Larry Fitzgerald-7; Anguan Boldin-3; Steve Breaston-3)
- 2015 11 (Michael Floyd-5; Larry Fitzgerald-3; John Brown-2; J.J. Nelson-1) 3t
- 11 (David Boston-9; Frank Sanders-1; MarTay Jenkins-1) 3t 2001
- 5t 1997 10 (Rob Moore-8; Frank Sanders-2)
- 1962 10 (Bobby Joe Conrad-5; Sonny Randle-4; Taz Anderson-1) 5t

The Cardinals had multiple players reach 100+ receiving yards in a game twice last year - Week 10 at Seattle (Fitzgerald, Floyd) and Week 13 at St. Louis (Brown, Floyd). Prior to facing the Cardinals in Week 10, the last time the Seahawks had allowed multiple 100-yard receivers in a game was in 2008 - against the Cardinals.

BROWN SHINES IN FIRST TWO SEASONS

In his first two seasons NFL seasons, WR John Brown - the team's third round selection (91st overall) in the 2014 NFL Draft - been a potent weapon in the Arizona passing attack.

In 31 career games, he has registered 113 receptions for 1,699 yards and 12 TDs. In franchise history, only three players had more receptions than Brown in their first two seasons (Larry Fitzgerald-161, Anguan Boldin-157, Frank Sanders-121).

Franchise History - Receptions in 1st 2 Seasons Rec

- Rnk Player (Years)
- Larry Fitzgerald (2004-05) 1 161
- 2 Anguan Boldin (2003-04) 157 3 Frank Sanders (1995-96) 121
- 4 John Brown (2014-15) 113
- 5 David Boston (1999-00) 111

Only two players in team history had more receiving yards than Brown (Fitzgerald-2,189 and Boldin-2,000).

Franchise History - Receiving Yards in 1st 2 Seasons

Rnk	Player (Years)	Yards
1	Larry Fitzgerald (2004-05)	2,189
2	Anguan Boldin (2003-04)	2,000

- 3 John Brown (2014-15) 1,699
- 4 Frank Sanders (1995-96) 1.696
- 5 David Boston (1999-00) 1,629

Only two players (Fitzgerald-18 and Sonny Randle-16) had more TD receptions.

<u>TDs</u>

16

Franchise History - TD Receptions in 1st 2 Seasons

- <u>Rnk</u> Player (Years)
- Larry Fitzgerald (2004-05) 18 1
- 2 Sonny Randle (1959-60) 3t
 - John Brown (2014-15) 12
- 3t Mal Kutner (1946-47) 12
- 5 Dave Williams (1967-68) 11

Brown entered the league with a record-breaking season as a rookie in 2014, setting an NFL rookie record with four game-winning TD receptions. In 2015, despite being hampered by a hamstring injury, he totaled 65 receptions for 1,003 yards and seven TDs. Brown posted the biggest game of the season - and his career - in Week 6 at Pittsburgh, when he hauled in a career-high 10 receptions for a career-high 196 yards.

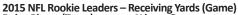
His 196 receiving yards tied for the sixth-best single-game total in franchise history and were the most for a Cardinals player since Anguan Boldin had 217 vards at Detroit on 9/7/03. Brown's 196 vards against the Steelers also marked the fourth-highest single-game receiving yardage total in the NFL last season.

NFL Leaders - Single-Game Receiving Yards (2015)

<u>Rnk</u>	Player (Team)	Yds
1	Antonio Brown (Pit)	284
2	A.J. Green (Cin)	227
3	Markus Wheaton (Pit)	201
4	John Brown (AZ)	196

- 11/29 @ Seattle
- Antonio Brown (Pit)
- - **NELSON BREAKS LOOSE**

Rookie WR J.J. Nelson - the team's fifth round selection (159th overall) in the 2015 NFL Draft - saw an increased role against the Bengals in Week 11 last year due to an injury to WR Michael Floyd. Nelson responded with four receptions for a game-high 142 yards (35.5 avg.) against Cincinnati, including a 64-yard TD catch in the third quarter. Nelson's 142 receiving yards were the most by a rookie in a game in 2015.



Rnk	Player (Team)	Yds	Opponent
1	J.J. Nelson (AZ)	142	11/22 vs. Cincinnati
2	Amari Cooper (Oak)	134	9/27 at Cleveland
3	Amari Cooper (Oak)	133	10/25 at San Diego
4	Matt Jones (Was)	131	11/15 vs. New Orleans
5	Stefon Diggs (Min)	129	10/18 vs. Kansas City

Nelson also made an impact in Cardinals wins over the 49ers and Rams. He had catches of 34 and 19 yards against the 49ers in Week 12 and he hauled in two passes for 34 yards against the Rams in Week 13, including a 22-yard TD catch in the first quarter. On the year, Nelson had 11 receptions for 299 yards and two TDs. He averaged 27.2 yards per catch. Nelson's 11 receptions in '15 covered 38, 20, 12, 23, 64, 36, 19, 19, 34, 22 and 12 yards.



5

- Opponent 11/8 vs. Oakland 9/27 @ Baltimore
- - 10/18 @ Pittsburgh
 - 195 9/20 vs. San Francisco

A PRO BOWL TALENT

A STELLAR SEASON CUT SHORT

CB Patrick Peterson earned his fifth Pro Bowl selection - and fourth at cornerback - (Kick Returner, 2011; Cornerback, 2012-15) in 2015. He was also named first-team All-Pro at corner for the second time in his career (2013, '15).

He joins RBs Jim Brown, Barry Sanders and Emmitt Smith as the only players in NFL history to be chosen to five Pro Bowls before their 26th birthday. He is the only defensive player in NFL history to earn that distinction.

Four Pro Bowls Before the Age of 26 - NFL History Plaver CB Patrick Peterson RB Jim Brown **RB Barry Sanders RB Emmitt Smith**

Pro Bowls 5, 2011-15 <u>Team</u> Arizona 5, 1957-61 Cleveland 5, 1989-93 Detroit 5, 1990-94 Dallas



NO ONE LIKE #21

"I don't know if anybody's playing better at his position. He takes their best receiver and he shuts them down. He's just completely wiped out whoever we put him on."

- Head coach Bruce Arians on CB Patrick Peterson

"By far just one of the best in the game, hands down. He's going to follow you from your house to his house, from the sideline to the cricket field and back.

- NY Giants All-Pro WR Odell Beckham. Jr. on Peterson

The Cardinals selected CB Patrick Peterson with the fifth overall pick in the 2011 NFL Draft and in his first five NFL seasons he earned five Pro Bowl selections and was named first-team All-Pro three times. He has proven to be one of the most unique talents in NFL history.

In addition to being one of the top corners in the NFL, Peterson has broken numerous NFL punt return records and spent time on the offensive side of the ball, becoming the first NFL defender to post a reception and complete a pass in the same game.

Peterson's most important role has been as a

shutdown CB on one of the league's top defenses. Peterson has started all 80 games at CB in his five NFL seasons. Despite opposing QBs avoiding his side of the field, Peterson has registered 17 INTs since 2011, the fourth-highest total in the NFL during that span.

Dating back to his rookie season in '11 only Richard Sherman, Charles Woodson and Reggie Nelson have more INTs than Peterson.

NFL Leaders – Interceptions (2011-15)

Rnk	<u>Player (Team)</u>	INT
1	Richard Sherman (Sea)	26
2	Reggie Nelson (Oak)	21
3	Charles Woodson (Retired)	18
4	Patrick Peterson (AZ)	17
5t	Kurt Coleman (Car)	16
5t	Sam Shields (GB)	16
5t	Vontae Davis (Ind)	16
5t	Glover Quin (Det)	16
5t	Earl Thomas (Sea)	16

PETERSON NEAR THE TOP OF PFF RANKINGS

According to ProFootballFocus.com, Peterson was at or near the top of the cornerback rankings last season. Below is where he ranked among cornerbacks appearing in at least 75% of their team's snaps:

Opponent Catch Percentage:

Peterson (47.7%) finished 2nd behind Darrelle Revis (46.5%)

Fewest Receiving Yards Allowed:

Peterson finished 1st in the NFL in fewest yards allowed (351); 2nd was Adam Jones (416)

Fewest Receptions Allowed:

Peterson tied with Richard Sherman for 1st with 31 receptions allowed

After entering the season at full health for the first time since his rookie season in 2013, third-year S Tyrann Mathieu was having an All-Pro season in '15 and was among the candidates for Defensive Player of Year before he suffered a torn ACL while recording an INT in the Week 15 win over Philly. Despite the injury, Mathieu was named to his first Pro Bowl and earned first-team All-Pro honors from the Associated Press.



In 14 games played last season, Mathieu registered 89 tackles, a team-high 16 passes defensed, 5 INTs (TD), 11 tackles for loss and a forced fumble. His five INTs were tied for third in the NFC at the time of the injury.

NFC Interception Leaders in 2015 (at time of injury)

NFC Interception Leaders in 2015 (at i				
<u>Rnk</u>	Player (Team)	INTS		
1	Kurt Coleman (Car)	7		
2	Trumaine Johnson (StL)	6		
3t	Tyrann Mathieu (AZ)	5		
3t	Rashad Johnson (AZ)	5		
2t	Josh Norman (Car)	4		
2t	Earl Thomas (Sea)	4		
2t	Luke Kuechly (Car)	4		

MATHIEU'S SEASON HIGHLIGHTS

NFC Player of the Month

Mathieu was named the "NFC Defensive Player of the Month" for his performance in November. He helped lead the Cardinals to an undefeated record in November (4-0) by posting 27 tackles (24 solo), two INTs and five passes defensed. He became just the second player in team history to be named "Defensive Player of the Month" (Kwamie Lassiter, 2001).

Wreaking Havoc in the Division

In five division games last season, Mathieu registered four INTs (1 TD), 33 tackles, eight passes defensed and a forced fumble.

Mathieu finished the Cardinals Week 12 victory over San Francisco with a career-high 13 tackles, an INT, two passes defensed and a tackle for loss.

Shining in Primetime

Mathieu finished the Sunday Night Football matchup against the Eagles in Week 15 with five tackles, an INT and a pass defensed. In the Cardinals five primetime wins this season Mathieu had 34 tackles, four tackles for loss, a sack, two INTs and six passes defensed.

A Career Performance Against the Niners in Week 3

Mathieu played the best game of his NFL career against the 49ers in Week 3, finishing with five tackles, a tackle for loss and two INTs. He returned the first of his two INTs 33 yards for a TD. It marked his first career multi-INT game and the TD was Mathieu's first since 2011, when he scored four TDs (2 punt return; 2 fumble return) during his sophomore season at LSU. Mathieu was named NFC Defensive Player of the Week for his effort against the Niners.

NEW FACES AND ALL-PROS

One of the Cardinals greatest strengths over the past few seasons has been the secondary. In 2015 that group was anchored by a pair of All-Pros in CB Patrick Peterson and S Tyrann Mathieu. They join a group in 2016 that mixes familiar faces with new arrivals.

In addition to Peterson and Mathieu, safeties Tony Jefferson and D.J. Swear-inger and CB Justin Bethel also return from last season.

The new faces in the secondary include include a mix of veterans and newcom-

ers. S **Tyvon Branch** and CB **Mike Jenkins** - signed during free agency - both enter their ninth NFL season in 2016. Recently signed CB **Alan Ball** is entering his 10th NFL season. Together, they bring a combined 300 games (183 starts) worth of experience.

The newcomers include a trio of 2016 draft picks: CB Brandon Williams (2nd round, 92nd overall out of Texas A&M), S Marqui Christian (5th round, 167th overall out of Midwestern State) and CB Harlan Miller (6th round, 205th overall out of Southeastern Louisiana).

Below is a look at what the returning DBs accomplished last season:

Cardinals Secondary in 2015

<u>Plaver</u>	2015 Statistics
Tyrann Mathieu	89 tackles, 5 INT (TD), 16 PD, 1 sack, 1 FF, 11 TFL
Tony Jefferson	75 tackles, 2 INT (TD), 5 PD, 3 FF, 4 TFL, 2.0 sacks
Patrick Peterson	35 tackles, 2 INTs, 10 PD, 1 FF
Justin Bethel	29 tackles, 2 INT (TD), 2 FF, 1FR, 9 PD
D.J. Swearinger	8 tackles, 1 FR, 1, FF, 1 PD



A VERSATILE DEFENDER

When the Cardinals selected **Deone Bucannon** in the first round (27th overall) of the 2014 NFL Draft, he became just the second safety ever selected by the team in the first round - and first since 1978.

As a rookie in 2014, Bucannon was named the PFWA's All-Rookie team at safety after recording 75 tackles, 2.0 sacks, a forced fumble and a fumble recovery. What made Bucannon so unique during his inaugural season was his ability to play inside the box as a dollar linebacker.

Bucannon flourished in that role again last season as the team utilized a player with a rare combination of size and speed.



In his second NFL season, Bucannon led the team with 127 total tackles. Bucannon also tied for the team lead with 17 tackles for loss, while adding three forced fumbles, two fumble recoveries, three sacks and an INT he returned 39 yards for a TD. Bucannon led or tied for the team lead in tackles in eight of 16 games last season and he had at least seven tackles in 12 of 16 games.

According to Stats, Inc., Bucannon and Carolina first-team All-Pro LB Thomas Davis were the only players in the NFL last season with 100+ tackles, 3.0+ sacks, an INT, and at least three forced fumbles.

In Week 15 at Philadelphia, Bucannon earned NFC Defensive Player of the Week honors after recording the first INT of his career against the Eagles, returning it 39 yards for his first career TD. Bucannon's TD was his first since scoring as a WR during his senior season at Vanden (Fairfield, CA) High School.

In his first two seasons, Bucannon has appeared in all 32 games (25 starts) and registered 202 tackles, 5.0 sacks, 21 tackles for loss, and INT (TD), six passes defensed, four forced fumbles and three fumble recoveries.

TRADING FOR A SACK LEADER

When the Cardinals completed a trade with the Patriots to acquire Pro Bowl LB Chandler Jones in March, they acquired one of the NFL's premier pass rushers. Since entering the NFL in 2012, Jones has collected 36.0 sacks, 10 forced fumbles and 217 tackles in his four seasons.

He joins Houston's J.J. Watt and Washington's Ryan Kerrigan as the only three players in the NFL with 200+ tackles, 36+ sacks and 10+ forced fumbles since 2012.

Jones is one of just 10 players in the NFL with at least 30.0 sacks over the last three seasons (2013-15).

NFL Leaders – Sacks (2013-15)

<u>Rnk</u>	<u>Player (Team)</u>	Sacks
1	J.J. Watt (Hou)	48.5
2	Justin Houston (KC)	40.5
3	Robert Quinn (LA)	34.5
4t	Elvis Dumervil (Bal)	32.5
4t	Mario Williams (Buf/Mia)	32.5
6	Ryan Kerrigan (Was)	31.5
7t	Chandler Jones (NE/AZ)	30.0
7t	Von Miller (Den)	30.0
7t	Cameron Jordan (NO)	30.0
7t	Ezekiel Ansah (Det)	30.0

With a career-high 12.5 sacks in 2015 along with 11.5 in 2013, Jones became one of just four Patriots players with multiple double-digit sack seasons. His 36.0 sacks rank second only to Hall of Famer Andre Tippett (43.5) for most sacks by a Patriots player in his first four seasons.

Jones has 10 career multi-sack games, setting a career high with 3.0 sacks at Buffalo in Week 2 of the 2015 season.

Jones Multi-Sack Games

<u>Sacks</u>	Opponent	<u>Date</u>
3.0	at Buffalo	9/20/15
2.5	at Indianapolis	10/18/15
2.0	Tennessee	12/20/15
2.0	Miami	10/29/15
2.0	at Minnesota	9/14/14
2.0	Pittsburgh	11/3/13
2.0	at NY Jets	10/20/13
2.0	NY Jets	9/12/13
2.0	at Seattle	10/14/12
1.5	Miami	12/14/14

CALAIS CONTINUES CLIMB IN '16

The Cardinals second-round selection (50th overall) in the 2008 NFL Draft out of the University of Miami (FL), DT Calais Campbell is a two-time team captain who was named to his second consecutive Pro Bowl in 2015.

Arizona's longest tenured defensive player (only All-Pro WR Larry Fitzgerald has spent more seasons with the team), Campbell appeared in 122 games during his first eight NFL seasons.

After posting 5.0 sacks in '15, Campbell now has 48.5 sacks for his career, putting him in fourth place on the franchise all-time sacks list.

Campbell enters the 2016 season on the verge of moving a few spots up the list. He needs 2.5

sacks to pass former DE Curtis Greer (50.5) for third place and 5.5 sacks to pass former DE Simeon Rice (53.5) for second place on the Cards all-time sacks list.

Franchise Career Leaders—Sacks Franchise Career Leavers Just 2000 Rnk Sacks Player, Years 1 66.0 Freddie Joe Nunn, DE, 1985-93 2 53.5 Simeon Rice, DE, 1996-2000 3 50.5 Curtis Greer, DE, 1980-88 4 48.5 Calais Campbell, DT, 2008

- 5 47.5 Ken Harvey, LB, 1988-93

Campbell Earns Second Pro Bowl Selection in 2015

In addition to being named to the Pro Bowl for the first time in his career in 2014, Campbell also earned second-team All-Pro honors from the Associated Press. Campbell was named to the Pro Bowl again in 2015, becoming just the fifth D-lineman in team history to make multiple Pro Bowl appearances.

Defending The Pass

Dating back to 2011, Campbell has registered 28 passes defensed. Among all NFL defensive linemen, only Houston's J.J. Watt has more in that span. Campbell is one of just nine NFL defensive linemen with at least 20 passes defensed over the past five seasons.

NFL Leaders—Passes Defensed, D-Line (2011-15)

<u>Rnk</u> <u>PD</u> 1 45

4

8

9

- Player, Team J.J. Watt (Houston) 2t 28
- Calais Campbell (Árizona) Jason Pierre-Paul (NY Giants) 2t
 - 28 24 21 Cameron Jordan (New Orleans)
- 5t Cliff Avril (Seattle)
- 5t Haloti Ngata (Detroit)
- 21 21 5t Muhammad Wilkerson (NY Jets)
 - 20 Jared Allen (Retired)
 - 20 Julius Peppers (Green Bay)

MARKUS WAS GOLDEN IN 2015

The Cardinals second round pick (58th overall) in the 2015 NFL Draft, LB Markus Golden was one of Arizona's breakout rookies last season.



In Week 15 against the Eagles, he had four tackles, a sack, a forced fumble and two QB hits. He recorded a sack and forced his sec-

ond career fumble when he took down QB Sam Bradford in the third guarter.

He had a career game in Week 16 vs. Green Bay, tying a season-high with six tackles, and adding two tackles for loss and a half-sack. For the year (he missed the finale vs. Sea), Golden totaled 37 tackles, 4.0 sacks, five tackles for loss, two forced fumbles, a team-high 16 QB pressures and 14 QB hits.

MINTER HITS THE 100 MARK

The Cardinals second-round selection (45th overall) in the 2013 NFL Draft out of LSU, LB Kevin Minter had the best season of his three-year career in 2015. A college teammate of CB Patrick Peterson and S Tyrann Mathiu, Minter established career highs in virtually every category last season.

He started every game for the first time in his career and established career highs in tackles (110), tackles for loss (13), passes defensed (6) and added his first career forced fumble. He also added 15 tackles, including four for a loss, in two postseason games.



CATANZARO'S RECORD SEASON

K Chandler Catanzaro connected on 28 FG attempts and tied the franchise record with 53 PATs in 2015. His 137 total points ranked third in the NFL in 2015.

NFL Leaders - Scoring (2015)

<u>Rnk</u>	<u>Player (Team)</u>	<u>Pts (Scores)</u>
1	Stephen Gostkowski (NE)	151 (33 FG, 52 PAT)
2	Graham Gano (Car)	146 (30 FG, 56 PAT)
3	Chandler Catanzaro (AZ)	137 (28 FG, 53 PAT)
4	Blair Walsh (Min)	135 (34 FG, 33 PAT)

Catanzaro's 137 points in 2015 represent the second-highest single-season total in franchise history. Only Neil Rackers (140 in 2005) scored more points in a season.

Franchise Record – Total Points (Season)

<u>Rnk</u>	Player (Year)	Pts
1	Neil Rackers (2005)	140
2	Chandler Catanzaro (2015)	137
3	Jay Feely (2013)	127
4	Neil Rackers (2008)	119
5t	Neil O'Donoghue (1984)	117
5t	Jim Bakken (1967)	117

In a stretch between Games 7 and 16, Catanzaro connected on 19 consecutive FG attempts. That tied the second-longest streak in team history. His misses on either side of the streak were from 55 and 51 yards.

Franchise Record—Consecutive FGs Made

- Rnk Player (Year)
- Neil Rackers (Games 1-10, 2005)
- 2t Chandler Catanzaro (Games 7-15, 2015) 19
- 2t Jay Feely (Game 11 in 2011-Game 5, 2012) 19 Jay Feely (Games 3-13, 2010) 4 18
- Chandler Catanzaro (Games 1-9, 2014) 5t
- Jay Feely (Games 2-10, 2013) 5t

Catanzaro connected on 28 of 31 FG attempts in 2015. His .903 FG percentage ranks as the third-highest single season total in team history.

<u>FGs</u>

31

17

17

Franchise Record – Field Goal Percentage (Season)

Rnk	Player (Year)	Pct (FG/FGA)
1	Neil Rackers (2005)	.952 (40/42)
2	Neil Rackers (2009)	.941 (16/17)
3	Chandler Catanzaro (2015)	.903 (28/31)
4t	Jay Feely (2012)	.893 (25/28)
4t	Neil Rackers (2008)	.893 (25/28)

GAME-WINNERS FOR CATANZARO

Catanzaro hit the first game-winning FG of his NFL career against the Bengals in Week 11 last season, connecting a 32-yard FG with just six seconds remaining. Catanzaro provided another the game-winner in Week 14, making a season-long 47-yard FG with 1:23 remaining in the fourth quarter to give the Cardinals a 23-20 victory over the Vikings. He was named NFC Special Teams Player of the Week for his performance.

RECORD-SETTING ROOKIE CAMPAIGN

Catanzaro had a record-breaking rookie year in 2014. Most notably, he connected on his first 17 FG attempts, tying Washington K Kai Forbath (17 in 2012) for the NFL record for most consecutive FGs to begin a career. That record was topped in 2015 by Browns K Travis Coons (18 straight).

Catanzaro totaled 114 points (29 FGs. 27 PATs) in '14. shattering the franchise record for points in a season by a rookie (73, Bill Gramatica, 2001).

THE BUTLER DID IT

The 2015 season was P Drew Butler's second season with the Cardinals. Butler originally joined the Cardinals in 2014, on the same day the Cardinals played their regular season opener vs. San Diego. He went on to land 34 punts inside the 20-yard line, tying Philadelphia's Donnie Jones for the most in the NFL in 2014.



NFL Leaders - Punts Inside the 20-Yard Line (2014) In20 Gms Player (Team)

NIIK	Flayer (Tealin)	11120	GII
1t	Drew Butler (AZ)	34	15
1t	Donnie Jones (Phi)	34	16
3	Johnny Hekker (StĹ)	33	16
4t	Dustin Colquitt (KC)	31	15
4t	Colton Schmidt (Buf)	31	15
4t	Marquette King (Oak)	31	16

Butler's signing with the Cardinals was also notable because he is the son of Kevin Butler, the former Cardinals (1996-97) and Bears (1985-95) kicker. The Butlers joined WR/KR Eric Metcalf (1998) and RB Terry Metcalf (1973-77) as the only known father-son combo to play for the Cardinals.

A COMPETITION TO REPLACE LEACH

After 16 NFL seasons - the last seven of which came in a Cardinals uniform LS Mike Leach retired in the offseason. One of the NFL's most consistent long snappers during his long career, Leach played in all 117 games (postseason included) during his time in Arizona and had appeared in 216 consecutive regular season games at the time of his retirement.

In 2016 the Cardinals long snapper will go from being one of the NFL's most tenured players to a rookie free agent. During training camp and preseason, a pair of rookies - Kameron Canaday (Portland State) and Daniel Dillon (Campbell University) - will be in competition to replace Leach.

Canady (6-4, 245) appeared in 41 games for the Vikings and was named an FCS third team All-American following his senior season. A Eugene, OR native, Canaday was the Vikings long snapper for four seasons (2012-15) and had three special teams tackles and one fumble recovery.

Dillion (6-3, 235) appeared in 43 career games at Campbell University, serving as the long snapper for four seasons. He had seven tackles and a forced fumble on special teams and helped the Camels rank as one of the top special teams units in the FCS. In 2015, Dillon played in all 11 games and was honorable mention All-Pioneer League while also being named to the PFL Academic Honor Roll four times in his career.

ONE OF THE BEST IN THE GAME

In December of 2015, CB Justin Bethel signed a threeyear contract extension that keeps the three-time Pro Bowler in Arizona through the 2018 season.

The Cardinals sixth-round selection (177th overall) in the 2012 NFL Draft, Bethel has been named to the Pro Bowl as a special teamer each of the last three seasons. During his first three NFL seasons, Bethel registered 54 special teams tackles, a fumble recovery and three blocked FGs. He led the team with 14 special teams tackles again last season. No other player on the team had more than seven.



Bethel's Blocked FG Attempts 11/2/14 @ Dallas

With Arizona holding a 14-10 lead, Cowboys K Dan Bailey lined up for a 35-yard FG attempt with just three seconds remaining in the first half. Bethel came around the end and blocked the kick, preserving the Cards four-point lead.

11/10/13 vs. Houston

Just like the attempt in Dallas, Houston was attempting a FG on the final play of the first half. With the Texans leading 17-14, Randy Bullock lined up for a 40-yard attempt with four seconds remaining in the second quarter. Bethel came off the edge to blocked the attempt, and Arizona would come back to win the game by three points (27-24).

9/15/13 vs. Detroit

The Cardinals trailed the Lions 21-19 early in the fourth quarter when Bethel blocked a 47-yard FG attempt by Detroit's David Akers. Two possessions later, Arizona scored the go-ahead TD in the 25-19 win.

ARIZONA BLOCK PARTY

Dating back to 2008, the Cardinals have blocked an NFL-high 19 FG attempts. After registering three blocked kicks in '14, Arizona registered multiple kicks in seven consecutive seasons (2008-14), including five seasons with at least three blocks in that span.

Most Blocked FG Attempts (2008-present)

Block Team 19

- Arizona 10
 - Seattle
- 10 Chicago Buffalo
- q 8 Cleveland

8

8

- Dallas
- Oakland

Arizona has blocked 21 total kicks (19 FG, 2 Punts) since 2008, also an NFL-high.

Most Blocked Kicks (FG. PAT. Punt) – 2008-present

1005t blocked Ricks (10, FAI, Fullt) = 2000-pies										
Block	Team	Type								
21	Arizona	FG (19), Punt (2)								
20	Oakland	FG (8), Punt (7), PAT (5)								
18	Seattle	FG (10), Punt (7), PAT								
17	Chicago	FG (10), PAT (4), Punt (3)								
16	Tampa Bay	Punt (8), PAT (4), FG (4)								

ARIZONA CARDINALS 2016 TRANSACTIONS

Fri., Aug. 5	Signed WR Larry Fitzgerald to contract extension through 2017 season and QB Carson Palmer to contract extension through 2018 season
Thu., Aug. 4	Signed CB Alan Ball and released S Tyrequek Zimmerman
Tue., Aug. 2	Agreed to terms with S Tyrann Mathieu on a contract extension through the 2021 season
Sat., July 30	Signed WR Franky Okafor and released WR Rico Richardson
Wed., July 27	Signed LB Donald Butler and released LB Quayshawn Nealy
Tue., July 26	Placed CB Justin Bethel (foot), S Tyrann Mathieu (knee), DT Frostee Rucker (foot) and LB Zack Wagenmann (foot) on the Active/PUP list
Tue., July 19	Signed CB Mike Jenkins and released CB Carrington Byndom
Tue., June 7	Signed WR Rico Richardson and waived WR Jeff Beathard
Thu., June 2	Signed G Jake Bernstein, WR Marquis Bundy, and S Tyrequek Zimmerman
Wed., June 1	Waived G Edawn Coughman, WR Chris King, and S Brandon Person
Mon., May 9	Signed CB Brandon Williams (third round), C Evan Boehm (fourth round) and CB Harlan Miller (sixth round) to four-year contracts. Signed WR Chris Hubert and RB Elijhaa Penny and released RB Jared Baker and LB Mike Reilly
Fri., May 6	Signed DT Robert Nkemdiche (first round), S Marqui Christian (fifth round) and G Cole Toner (fifth round) to four-year contracts
Thu., May 5	Released G John Fullington
Wed., May 4	Released CB Kevin White, CB Joel Wilkinson, C Valerian Ume-Ezeoke and S Tyrequek Zimmerman
Mon., May 2	Agreed to terms with 16 free agents: RB Jared Baker, WR Jeff Beathard, CB Eli Bouka, LS Kameron Canaday, WR Amir Carlisle, QB Jake Coker, T Clay DeBord, LS Daniel Dillon, S Matthias Farley, CB Trevon Hartfield, WR Chris King, LB Lamar Louis, T Givens Price, P Garrett Swanson, TE Hakeem Valles, CB Ronald Zamort
Mon., Apr. 18	Restricted free agents WR Jaron Brown, S Tony Jefferson and S D.J. Swearinger signed their one-year contracts for 2016. Released DT Cory Redding
Fri., Apr. 15	Released RB Marion Grice and RB Robert Hughes
Mon., Apr. 11	Hired Adrian Wilson as a scout
Thu., Mar. 17	Agreed to terms on a one-year contract with RB Chris Johnson
Wed., Mar. 16	Agreed to terms on a one-year contract with G Evan Mathis
Tue., Mar. 15	Acquired LB Chandler Jones in a trade with New England for G Jonathan Cooper and Cardinals second-round selection (61 st overall) in the 2016 NFL Draft
Mon., Mar. 14	Re-signed DT Red Bryant to a one-year contract and agreed to terms with TE Jermaine Gresham on a one-year contract
Fri., Mar. 11	Re-signed DT Josh Mauro and TE Ifeanyi Momah to one-year contracts. Both players were exclusive rights free agents
Thu., Mar. 10	Signed S Tyvon Branch to a two-year contract
Tue., Mar. 8	Agreed to terms on a two-year contract with QB Drew Stanton
Thu., Mar. 3	Extended one-year contract tenders to restricted free agents WR Jaron Brown, S Tony Jefferson and S D.J. Swearinger. Also offered one-year contract tenders to exclusive rights free agents DT Josh Maruo and TE Ifeanyi Momah
Mon., Feb. 22	Re-signed P Drew Butler
Fri., Feb. 19	Signed LB Tristan Okpalaugo to a one-year contract
Tue., Feb. 16	Re-signed S Chris Clemons to a one-year contract and signed CB Joel Wilkinson
Mon., Feb. 1	Re-signed TE Darren Fells to a one-year contract and signed CB Shaun Prater to a future contract for the 2016 season
Thu., Jan. 28	Signed CB Asa Jackson to a future contract for the 2016 season
Wed., Jan. 27	Signed CB Cariel Brooks to a future contract for the 2016 season
Tue., Jan. 26	Signed CB Carrington Byndom, T Rob Crisp, S Durell Eskridge, RB Marion Grice, RB Robert Hughes, G Antoine McClain, LB Quayshawn Nealy, DT Olsen Pierre, WR Jaxon Shipley, T John Wetzel, and CB Kevin White to future contracts for the 2016 season
Thu., Jan. 7	Signed T Edawn Coughman to a future contract for the 2016 season
Tue., Jan. 5	Signed C Taylor Boggs, LB Mike Reilly, C Valerian Ume-Ezeoke, and S Tyrequek Zimmerman to future contracts for the 2016 season

ARIZONA CARDINALS 2016 DEPTH CHART As Prepared By Team's Media Relations Department

		OFF	ENSE	
WR	11 Larry Fitzgerald	13 Jaron Brown	<u>19 Chris Hubert</u> 81 Amir Carlisle	10 Brittan Golden <u>18 Marquis Bundy</u>
LT	68 Jared Veldheer	73 John Wetzel	62 Clay DeBord	
LG	76 Mike lupati	60 Antoine McClain	64 Jake Bernstein	
С	53 A.Q. Shipley	78 Earl Watford	70 Evan Boehm	
RG	69 Evan Mathis	65 Taylor Boggs	61 Cole Toner	
RT	74 D.J. Humphries	67 Rob Crisp	63 Givens Price	
TE	85 Darren Fells	87 Troy Niklas	83 Gerald Christian	
WR	15 Michael Floyd	12 John Brown	14 J.J. Nelson	16 Jaxon Shipley <u>17 Franky Okafor</u>
QB	3 Carson Palmer	5 Drew Stanton	9 Matt Barkley	<u>6 Jake Coker</u>
RB	31 David Johnson	23 Chris Johnson	38 Andre Ellington 33 Kerwynn Williams	30 Stepfan Taylor <u>35 Elijhaa Penny</u>
TE	84 Jermaine Gresham	80 Ifeanyi Momah	89 Hakeem Valles	
		DEFE	ENSE	
DT	93 Calais Campbell	91 Ed Stinson	71 Red Bryant	72 Olsen Pierre
NT	98 Corey Peters	94 Xavier Williams		
DT	95 Rodney Gunter	(92 Frostee Rucker)	97 Josh Mauro	90 Robert Nkemdiche
SAM	55 Chandler Jones	57 Alex Okafor	47 Shaq Riddick	
\$LB	20 Deone Bucannon	29 Chris Clemons	50 Gabe Martin	
ILB	51 Kevin Minter	59 Alani Fua	56 Donald Butler	52 Lamar Louis
WILL	44 Markus Golden	96 Kareem Martin	58 Tristan Okpalaugo	(49 Zack Wagenmann)
LCB	21 Patrick Peterson	35 Cariel Brooks	<u>34 Harlan Miller</u> 41 Trevon Hartfield	43 Mike Jenkins <u>38 Ronald Zamort</u>
RCB	26 Brandon Williams	(28 Justin Bethel)	46 Asa Jackson 45 Alan Ball	39 Shaun Prater <u>30 Elie Bouka</u>
SS	36 D.J. Swearinger	27 Tyvon Branch	25 Marqui Christian	37 Durell Eskridge
FS	(32 Tyrann Mathieu)	22 Tony Jefferson	33 Matthias Farley	
		SPECI	ALISTS	
К	7 Chandler Catanzaro			
Ρ	2 Drew Butler	1 Garrett Swanson		
LS	48 Daniel Dillon/86 Kam	neron Canaday		
Н	2 Drew Butler	1 Garrett Swanson		
KR	14 J.J. Nelson	38 Andre Ellington	10 Brittan Golden	19 Chris Hubert
PR	14 J.J. Nelson	12 John Brown	10 Brittan Golden	19 Chris Hubert

OFFENSE

NOTE: Rookies are <u>underlined;</u> PUP players in parentheses;



No.

ROSTER BY POSITION

Name	Pos.	College	Ht.	Wt.	Age	NFL Exp.
		Defensive Line (10)				
Red Bryant	DT	Texas A&M	6-4	323	32	9
Calais Campbell Rodney Gunter	DT DT	Miami Delaware State	6-8 6-5	300 305	29 24	9 2
Josh Mauro	DT	Stanford	6-6	282	25	3
Robert Nkemdiche	DT	Mississippi	6-4	296	21	R
Corey Peters	DT	Kentucky	6-3	305	28	7
Olsen Pierre Frostee Rucker	DT DT	Miami USC	6-5 6-3	293 280	24 32	1 11
Ed Stinson	DT	Alabama	6-4	287	26	3
Xavier Williams	NT	Northern Iowa	6-2	309	24	2
		Linebackers (12)				
Donald Butler	LB	Washington BYU	6-1 6-5	242 234	27	7 2
Alani Fua Markus Golden	LB LB	Missouri	6-3	234	24 25	2
Chandler Jones	LB	Syracuse	6-5	265	26	5
Lamar Louis	LB	LSU	5-11	232	22	R
Gabe Martin Kareem Martin	LB LB	Bowling Green North Carolina	6-2 6-6	236 272	24 24	1 3
Kevin Minter	LB	LSU	6-0	246	25	4
Alex Okafor	LB	Texas	6-4	261	25	4
Tristan Okpalaugo	LB	Fresno State	6-5	258	26	1
Shaq Riddick Zack Wagenmann	LB LB	West Virginia Montana	6-6 6-3	260 250	23 24	2 2
0		Cornerbacks (12)				
Alan Ball	СВ	Illinois	6-2	195	31	10
Justin Bethel	CB	Presbyterian	6-0	200	26	5
Elie Bouka Cariel Brooks	CB CB	Calgary Adams State	6-1 5-10	205 200	23 25	R 3
Trevon Hartfield	СВ	SW Oklahoma St.	6-0	195	23	R
Asa Jackson	CB	Cal Poly	5-10	183	26	5
Mike Jenkins	CB	South Florida	5-10	197	31	9
Harlan Miller Patrick Peterson	CB CB	Southeastern Louisiana	6-0 6-1	182 203	22 26	R 6
Shaun Prater	СВ	lowa	5-10	190	26	5
Brandon Williams	CB	Texas A&M	6-0	200	23	R
Ronald Zamort	CB	Western Michigan	5-10	174	24	R
		Safeties (9)				
Tyvon Branch	S	Connecticut	6-0	210	29	9
Deone Bucannon Margui Christian	\$LB S	Washington State Midwestern State	6-1 5-11	211 196	23 21	3 R
Chris Clemons	S	Clemson	6-1	215	30	8
Durell Eskridge	S	Syracuse	6-3	207	24	1
Matthias Farley	S S	Notre Dame Oklahoma	5-11 5-11	210 212	24 24	R 4
Tony Jefferson Tyrann Mathieu	S	LSU	5-11	186	24	4
D.J. Swearinger	S	South Carolina	5-10	205	27	4
		Long Snapper (2)				
Daniel Dillon	LS	Campbell	6-3	235	23	R
Cameron Kanaday	LS	Portland State	6-4	245	23	R
David Dutlan	Р	Punter (2)	6.2	047	07	4
Drew Butler Garrett Swanson	P	Georgia Fresno State	6-1 6-0	217 230	27 22	4 R
		Kicker (1)				
Chandler Catanzaro	К	Clemson	6-3	200	25	3
		Offensive Line (15)				
Jake Bernstein	G	Vanderbilt	6-3	308	23	R
Evan Boehm	С	Missouri	6-3	310	22	R
Taylor Boggs Rob Crisp	C T	Humboldt State N.C. State	6-3 6-7	302 300	29 25	5 1
Clay DeBord	Ť	Eastern Washington	6-6	305	24	R
D.J. Humphries	Т	Florida	6-5	307	22	2
Mike Iupati Evan Mathis	G G	Idaho Alabama	6-5 6-5	331	29 34	7 12
Antoine McClain	G	Clemson	6-5	301 336	26	2
Givens Price	Т	Nebraska	6-4	310	21	R
A.Q. Shipley	С	Penn State	6-1	307	30	5
Cole Toner Jared Veldheer	G T	Harvard Hillsdale	6-5 6-8	300 321	22 29	R 7
Earl Watford	T/G	James Madison	6-3	300	26	4
John Wetzel	Т	Boston College	6-7	328	25	1
		Tight Ends (6)				
Gerald Christian Darren Fells	TE TE	Louisville UC Irvine	6-3 6-7	250	24 30	2 3
Jermaine Gresham	TE	Oklahoma	6-5	281 260	28	7
Ifeanyi Momah	TE	Boston College	6-7	255	26	2
Troy Niklas	TE	Notre Dame	6-6	270	23	3 R
Hakeem Valles	TE	Monmouth	6-5	260	23	к
Andre Ellington	RB	Running Backs (6) Clemson	5-9	199	27	4
Chris Johnson	RB	East Carolina	5-11	203	30	9
David Johnson	RB	Northern Iowa	6-1	224	24	2
Elijhaa Penny Stepfan Taylor	RB RB	Idaho Stanford	6-2 5-9	234 216	22 25	R 4
Kerwynn Williams	RB	Utah State	5-8	198	24	3
		Wide Receivers (11)				
Jaron Brown	WR	Clemson	6-2	205	26	4
John Brown	WR	Pittsburg State	5-11	179	26	3
Marquis Bundy Amir Carlisle	WR WR	New Mexico Notre Dame	6-4 5-10	215 195	22 23	R R
Larry Fitzgerald	WR	Pittsburgh	6-3	218	32	13
Michael Floyd	WR	Notre Dame	6-2	220	26	5
Brittan Golden	WR	West Texas A&M	5-11 5-9	186	28 23	3 R
Chris Hubert J.J. Nelson	WR WR	Fayetteville State UAB	5-9 5-10	170 160	23	к 2
Franky Okafor	WR	SE Oklahoma St.	6-3	190	23	R
Jaxon Shipley	WR	Texas	6-0	190	24	1
Moth DI-I	05	Quarterbacks (4)	1.5	0.07	05	
Matt Barkley Jake Coker	QB QB	USC Alabama	6-2 6-5	227 232	25 24	4 R
Carson Palmer	QB	USC	6-5	232	36	14
Drew Stanton	QB	Michigan State	6-3	243	32	10

2016 Arizona Cardinals – How They Were Built

	DRAFT	TRADES	WAIVERS	FREE AGENTS
2004	Larry Fitzgerald (1)			
2008	Calais Campbell (2)			
2011	Patrick Peterson (1)			
2012	Michael Floyd (1) Justin Bethel (6a)			
2013	Kevin Minter (2) Tyrann Mathieu (3) Alex Okafor (4a) Earl Watford (4b) Stepfan Taylor (5) Andre Ellington (6b)	Carson Palmer (Oak)		Jaron Brown (R) Darren Fells Tony Jefferson (R) Frostee Rucker Drew Stanton (Ind)
2014	Deone Bucannon (1) Troy Niklas (2) Kareem Martin (3a) John Brown (3b) Ed Stinson (5)			Drew Butler Chandler Catanzaro (R) Chris Clemons Brittan Golden Josh Mauro Jared Veldheer (Oak) Kerwynn Williams
2015	D.J. Humphries (1) Markus Golden (2) David Johnson (3) Rodney Gunter (4) Shaq Riddick (5a) J.J. Nelson (5b) Gerald Christian (7)	Matt Barkley (Phi)		Red Bryant Cariel Brooks (R) Rob Crisp (R) Durell Eskridge Alani Fua (R) Jermaine Gresham Chris Johnson Mike Iupati (SF) Gabe Martin (R) Antoine McClain Ifeanyi Momah Corey Peters (Atl) Olsen Pierre A.Q. Shipley Jaxon Shipley (R) D.J. Swearinger Zack Wagenmann (R) John Wetzel Xavier Williams (R)
2016	Robert Nkemdiche (1) Brandon Williams (3) Evan Boehm (4) Marqui Christian (5a) Cole Toner (5b) Harlan Miller (6)	Chandler Jones (NE)		Alan Ball Jake Bernstein (R) Taylor Boggs Elie Bouka (R) Tyvon Branch (KC) Marquis Bundy (R) Donald Butler Kameron Canaday (R) Amir Carlisle (R) Jake Coker (R) Clay DeBord (R) Daniel Dillon (R) Matthias Farley (R) Trevon Hartfield (R) Chris Hubert (R) Asa Jackson Mike Jenkins Lamar Louis (R) Evan Mathis (Den) Franky Okafor (R) Tristan Okpalaugo Elijhaa Penny (R) Shaun Prater Givens Price (R) Garrett Swanson (R) Hakeem Valles (R) Ronald Zamort (R)

Arizona Cardinals / Week 17 / Through Sunday, January 03, 2016 / Regular Season

Won 13, Lost 3																	
									Rushing			No.	Yds		Avg	Long	TD
									C.Johnson			196	814		4.2	62	3
									D.Johnson			125	581		4.6	47t	8
9/13/2015	W	31- 19		١	lew Orlea	ans Saints			A.Ellington			45	289		6.4	63t	3
9/20/2015	W	48- 23		a	t Chicage	o Bears			K.Williams			27	142		5.3	35t	1
9/27/2015	W	47-7		5	San Franc	cisco 49ers			S.Taylor			17	58		3.4	16	0
10/4/2015	L	22-24		5	St. Louis I	Rams			C.Palmer			25	24		1.0	12	1
	W	42- 17		a	t Detroit	Lions			J.Brown			3	22		7.3	13	0
	L	13- 25				rgh Steelers	3		J.Nelson			1	0		0.0	0	0
	W	26-18			Baltimore				D.Stanton			13	-13		-1.0	-1	0
	W	34-20				ind Browns						452	1917		-1.0 4.2		16
	w	39-32				Seahawks			Team							63t	
	Ŵ	34-31			Cincinnati				Opponents			374	1460		3.9	52	9
	Ŵ	19-13				ancisco 49e	vre		Receiving			No.	Yds		Avg	Long	TD
	Ŵ	27-3			at St. Loui		15		L.Fitzgerald			109	1215		11.1	44	9
	W	27-3							J.Brown			65	1003		15.4	68	7
					/innesota	0	_					65 52	849		15.4		6
	W	40-17				Iphia Eagle	s		M.Floyd D.Johnson			52 36				60t	
	W	38-8				y Packers						30 21	457 311		12.7	55t	4 3
1/3/2016	L	6-36			Seattle Se				D.Fells				223		14.8	48 22	
						Arizona	Ор	ponent	J.Gresham			18			12.4		1
Total First Downs						373		284	A.Ellington			15	148		9.9	32	0
Rushing						92		79	J.Nelson			11	299		27.2	64t	2
Passing						237		177	Ja.Brown			11	144		13.1	39	1
Penalty						44		28	C.Johnson			6	58		9.7	40	0
3rd Down: Made/Att						93/198		75/210	T.Niklas			4	33		8.3	13	2
3rd Down Pct.						47.0%		35.7%	K.Williams			2	16		8.0	12	0
4th Down: Made/Att						4/9		8/17	M.lupati			1	10		10.0	10	0
4th Down Pct.						44.4%		47.1%	B.Golden			1	5		5.0	5	0
Possession Avg.						32:04		27:56	S.Taylor			1	4		4.0	4	0
Total Net Yards						6533		5147	Team			353	4775		13.5	68	35
Avg. Per Game						408.3		321.7	Opponents			343	3957		11.5	88t	24
Total Plays						1041		983									
Avg. Per Play						6.3		5.2	Interceptions			No.	Yds		Avg	Long	TD
Net Yards Rushing						1917		1460	T.Mathieu			5	92		18.4	33t	1
Avg. Per Game						119.8		91.3	R.Johnson			5	14		2.8	11	0
Total Rushes						452		374	P.Peterson			2	41		20.5	40	0
Net Yards Passing						4616		3687	T.Jefferson			2	26		13.0	26t	1
						288.5		230.4	J.Bethel			2	21		10.5	21t	1
Avg. Per Game									D.Bucannon			1	39		39.0	39t	1
Sacked/Yards Lost						27/159		36/270	C.Redding			1	30		30.0	30	0
Gross Yards					_	4775	_	3957	J.Powers			1	0		0.0	0	0
Attempts/Completions	5				5	562/353	5	73/343	Team			19	263		13.8	40	4
Completion Pct.						62.8%		59.9%	Opponents			13	87		6.7	40	0
Had Intercepted						13		19									
Punts/Average								78/46.9	Punting	No	Yds					Lg	
Net Punting Avg.						61/42.2	7					Avg	Net	тв	In		в
						35.4		42.4	D.Butler	60	2575	42.9	35.4	6	22	58	1
Penalties/Yards					·	35.4 94/758		42.4 0/1202									
Penalties/Yards Fumbles/Ball Lost						35.4 94/758 23/11		42.4 0/1202 30/14	D.Butler	60	2575	42.9	35.4	6	22	58	1
Penalties/Yards Fumbles/Ball Lost Touchdowns						35.4 94/758 23/11 58		42.4 0/1202 30/14 34	D.Butler Team Opponents	60 61	2575 2575 3658	42.9 42.2 46.9	35.4 35.4 42.4	6 6	22 22 31	58 58 79	1 1 0
Penalties/Yards Fumbles/Ball Lost						35.4 94/758 23/11		42.4 0/1202 30/14 34 9	D.Butler Team Opponents Punt Returns	60 61	2575 2575 3658 Ret	42.9 42.2 46.9 FC	35.4 35.4 42.4 Yds	6 6	22 22 31 Avg	58 58 79 Long	1 1 0 TD
Penalties/Yards Fumbles/Ball Lost Touchdowns						35.4 94/758 23/11 58		42.4 0/1202 30/14 34	D.Butler Team Opponents Punt Returns P.Peterson	60 61	2575 2575 3658 Ret 32	42.9 42.2 46.9 FC 17	35.4 35.4 42.4 Yds 260	6 6	22 22 31 Avg 8.1	58 58 79 Long 38	1 1 0 TD 0
Penalties/Yards Fumbles/Ball Lost Touchdowns Rushing						35.4 94/758 23/11 58 16		42.4 0/1202 30/14 34 9	D.Butler Team Opponents Punt Returns P.Peterson J.Nelson	60 61	2575 2575 3658 Ret 32 4	42.9 42.2 46.9 FC 17 4	35.4 35.4 42.4 Yds 260 13	6 6	22 22 31 Avg 8.1 3.3	58 58 79 Long 38 11	1 1 0 TD 0 0
Penalties/Yards Fumbles/Ball Lost Touchdowns Rushing Passing Returns			Q1	Q2		35.4 94/758 23/11 58 16 35		42.4 0/1202 30/14 34 9 24 1	D.Butler Team Opponents Punt Returns P.Peterson J.Nelson B.Golden	60 61	2575 2575 3658 Ret 32 4 3	42.9 42.2 46.9 FC 17 4 1	35.4 35.4 42.4 Yds 260 13 16	6 6	22 22 31 Avg 8.1 3.3 5.3	58 58 79 Long 38 11 10	1 1 0 TD 0 0 0
Penalties/Vards Fumbles/Ball Lost Touchdowns Rushing Passing Returns Score By Periods			Q1 86	Q2 153	Q3 142	35.4 94/758 23/11 58 16 35 7	13	42.4 0/1202 30/14 34 9 24	D.Butler Team Opponents P.Int Returns P.Peterson J.Nelson B.Golden Team	60 61	2575 2575 3658 Ret 32 4 33 39	42.9 42.2 46.9 FC 17 4 1 22	35.4 35.4 42.4 Yds 260 13 16 289	6 6	22 22 31 Avg 8.1 3.3 5.3 7.4	58 58 79 Long 38 11 10 38	1 0 TD 0 0 0 0
Penalties/Yards Fumbles/Ball Lost Touchdowns Rushing Passing Returns Score By Periods Team					Q3	35.4 94/758 23/11 58 16 35 7 Q4	13 OT	42.4 0/1202 30/14 34 9 24 1 Pts	D.Butler Team Opponents Punt Returns P.Peterson J.Nelson B.Golden	60 61	2575 2575 3658 Ret 32 4 3	42.9 42.2 46.9 FC 17 4 1 22	35.4 35.4 42.4 Yds 260 13 16	6 6	22 22 31 Avg 8.1 3.3 5.3	58 58 79 Long 38 11 10	1 1 0 TD 0 0 0
Penalties/Vards Fumbles/Ball Lost Touchdowns Rushing Passing Returns Score By Periods Team Opponents	TD	R-1	86 61	153 100	Q3 142 62	35.4 94/758 23/11 58 16 35 7 Q4 108 90	13 0 0	42.4 0/1202 30/14 9 24 1 Pts 489 313	D.Butler Team Opponents Punt Returns P.Peterson J.Nelson B.Golden Team Opponents	60 61	2575 2575 3658 Ret 32 4 33 39	42.9 42.2 46.9 FC 17 4 1 22 19	35.4 35.4 42.4 Yds 260 13 16 289 295	6 6	22 22 31 Avg 8.1 3.3 5.3 7.4 11.8	58 58 79 Long 38 11 10 38 66	1 0 TD 0 0 0 0 0 0 0
Penalties/Vards Fumbles/Ball Lost Touchdowns Rushing Passing Returns Score By Periods Team Opponents Scoring	TD	Ru	86 61 Pa	153 100 Rt	Q3 142 62 PAT	35.4 94/758 23/11 58 16 35 7 Q4 108 90 FG	13 OT 0 2Pt	42.4 0/1202 30/14 9 24 1 Pts 489 313 Pts	D.Butler Team Opponents P.Int Returns P.Peterson J.Nelson B.Golden Team Opponents Kickoff Returns	60 61	2575 2575 3658 Ret 32 4 33 39	42.9 42.2 46.9 FC 17 4 1 22 19 No.	35.4 35.4 42.4 Yds 260 13 16 289 295 Yds	6 6	22 22 31 Avg 8.1 3.3 5.3 7.4 11.8 Avg	58 58 79 Long 38 11 10 38 66 Long	1 0 TD 0 0 0 0 0 0 0 0 0 0 0 0 0 0
Penalties/Vards Fumbles/Ball Lost Touchdowns Rushing Passing Returns Score By Periods Team Opponents Scoring C.Catanzaro	0	0	86 61 Pa 0	153 100 Rt 0	Q3 142 62 PAT 53/58	35.4 94/758 23/11 58 16 35 7 Q4 108 90 FG 28/31	00 0 2Pt 0	42.4 0/1202 30/14 9 24 1 Pts 489 313 Pts 137	D.Butler Team Opponents P.Unt Returns P.Peterson J.Nelson B.Golden Team Opponents Kickoff Returns D.Johnson	60 61	2575 2575 3658 Ret 32 4 33 39	42.9 42.2 46.9 FC 17 4 1 22 19 No. 22	35.4 35.4 42.4 Yds 260 13 16 289 295 Yds 598	6 6	22 22 31 Avg 8.1 3.3 5.3 7.4 11.8 Avg 27.2	58 58 79 Long 38 11 10 38 66 Long 108t	1 1 0 TD 0 0 0 0 0 0 TD 1
Penalties/Vards Fumbles/Ball Lost Touchdowns Rushing Passing Returns Score By Periods Team Opponents Scoring C.Catanzaro D.Johnson	0 13	0 8	86 61 Pa 0 4	153 100 Rt 0 1	Q3 142 62 PAT 53/58 0/0	35.4 94/758 23/11 58 16 35 7 Q4 108 90 FG 28/31 0/0	00 2Pt 0 0	42.4 0/1202 30/14 34 9 24 1 Pts 489 313 Pts 137 78	D.Butler Team Opponents Punt Returns P.Peterson J.Nelson B.Golden Team Opponents Kickoff Returns D.Johnson K.Williams	60 61	2575 2575 3658 Ret 32 4 33 39	42.9 42.2 46.9 FC 17 4 1 22 19 No. 22 8	35.4 35.4 42.4 Yds 260 13 16 289 295 Yds 598 126	6 6	22 22 31 Avg 8.1 3.3 5.3 7.4 11.8 Avg 27.2 15.8	58 58 79 Long 38 11 10 38 66 Long 108t 24	1 1 0 TD 0 0 0 0 0 0 TD 1 0
Penalties/Vards Fumbles/Ball Lost Touchdowns Rushing Passing Returns Score By Periods Team Opponents Scoring C.Catanzaro D.Johnson L.Fitzgerald	0 13 9	0 8 0	86 61 Pa 0 4 9	153 100 Rt 0 1 0	Q3 142 62 PAT 53/58 0/0 0/0	35.4 94/758 23/11 58 16 35 7 Q4 108 90 FG 28/31 0/0 0/0	OT 0 2Pt 0 0	42.4 0/1202 30/14 34 9 24 1 Pts 489 313 Pts 137 78 54	D.Butler Team Opponents P.Int Returns P.Peterson J.Nelson B.Golden Team Opponents Kickoff Returns D.Johnson K.Williams P.Peterson	60 61	2575 2575 3658 Ret 32 4 33 39	42.9 42.2 46.9 FC 17 4 1 22 19 No. 22 8 2	35.4 35.4 42.4 Yds 260 13 16 289 295 Yds 598 126 46	6 6	22 22 31 Avg 8.1 3.3 5.3 7.4 11.8 Avg 27.2 15.8 23.0	58 58 79 Long 38 11 10 38 66 Long 108t 24 24	1 1 0 TD 0 0 0 0 0 TD 1 0 0
Penalties/Vards Fumbles/Ball Lost Touchdowns Rushing Passing Returns Score By Periods Team Opponents Scoring C.Catanzaro D.Johnson L.Fitzgerald J.Brown	0 13 9 7	0 8 0 0	86 61 Pa 0 4 9 7	153 100 Rt 0 1 0 0	Q3 142 62 PAT 53/58 0/0 0/0 0/0	35.4 94/758 23/11 58 16 35 7 Q4 108 90 FG 28/31 0/0 0/0 0/0	13 OT 0 2Pt 0 0 0 0 0	42.4 0/1202 30/14 34 9 24 1 Pts 489 313 Pts 137 78 54 42	D.Butler Team Opponents P.Peterson J.Nelson B.Golden Team Opponents Kickoff Returns D.Johnson K.Williams P.Peterson Team	60 61	2575 2575 3658 Ret 32 4 33 39	42.9 42.2 46.9 FC 17 4 1 22 19 No. 22 8 2 32	35.4 35.4 42.4 Yds 260 13 16 289 295 Yds 598 126 46 770	6 6	22 22 31 Avg 8.1 3.3 5.3 7.4 11.8 Avg 27.2 15.8 23.0 24.1	58 58 79 Long 38 11 10 38 66 Long 108t 24 24 108t	1 1 0 TD 0 0 0 0 0 0 0 0 0 0 0 0 1
Penalties/Vards Fumbles/Ball Lost Touchdowns Rushing Passing Returns Score By Periods Team Opponents Scoring C.Catanzaro D.Johnson L.Fitzgerald J.Brown M.Floyd	0 13 9 7 6	0 8 0 0	86 61 Pa 0 4 9 7 6	153 100 Rt 0 1 0 0 0	Q3 142 62 PAT 53/58 0/0 0/0 0/0 0/0	35.4 94/758 23/11 58 16 35 7 Q4 108 90 FG 28/31 0/0 0/0 0/0 0/0	13 OT 0 2Pt 0 0 0 0 0 0 0	42.4 0/1202 30/14 34 9 24 1 Pts 489 313 Pts 137 78 54 42 36	D.Butler Team Opponents P.Int Returns P.Peterson J.Nelson B.Golden Team Opponents Kickoff Returns D.Johnson K.Williams P.Peterson	60 61	2575 2575 3658 Ret 32 4 33 39	42.9 42.2 46.9 FC 17 4 1 22 19 No. 22 8 2	35.4 35.4 42.4 Yds 260 13 16 289 295 Yds 598 126 46	6 6	22 22 31 Avg 8.1 3.3 5.3 7.4 11.8 Avg 27.2 15.8 23.0	58 58 79 Long 38 11 10 38 66 Long 108t 24 24	1 1 0 TD 0 0 0 0 0 TD 1 0 0
Penalties/Vards Fumbles/Ball Lost Touchdowns Rushing Passing Returns Score By Periods Team Opponents Scoring C.Catanzaro D.Johnson L.Fitzgerald J.Brown M.Floyd D.Fells	0 13 9 7 6 3	0 8 0 0 0	86 61 Pa 0 4 9 7 6 3	153 100 Rt 0 1 0 0 0 0	Q3 142 62 PAT 53/58 0/0 0/0 0/0 0/0	35.4 94/758 23/11 58 16 35 7 Q4 108 90 FG 28/31 0/0 0/0 0/0 0/0 0/0	13 OT 0 2Pt 0 0 0 0 0 0 0 0 0	42.4 0/1202 30/14 9 24 1 Pts 489 313 Pts 137 78 54 42 36 18	D.Butler Team Opponents Punt Returns P.Peterson J.Nelson B.Golden Team Opponents K.Koff Returns D.Johnson K.Williams P.Peterson Team Opponents	60 61	2575 2575 3658 Ret 32 4 39 25	42.9 42.2 46.9 FC 17 4 1 22 19 No. 22 8 2 32 49	35.4 35.4 42.4 Yds 260 13 16 289 295 Yds 598 126 46 770 1191	6 6 3	22 22 31 Avg 8.1 3.3 5.3 7.4 11.8 Avg 27.2 15.8 23.0 24.1 24.3	58 58 79 Long 38 11 10 38 66 Long 108t 24 24 24 108t 58	1 1 0 0 0 0 0 0 0 0 0 0 0 0 0 0 0 0 0 0
Penalties/Vards Fumbles/Ball Lost Touchdowns Rushing Passing Returns Score By Periods Team Opponents Scoring C.Catanzaro D.Johnson L.Fitzgerald J.Brown M.Floyd D.Fells A.Ellington	0 13 9 7 6 3 3	0 8 0 0 0 0 3	86 61 Pa 0 4 9 7 6 3 0	153 100 Rt 0 1 0 0 0 0 0 0	Q3 142 62 PAT 53/58 0/0 0/0 0/0 0/0 0/0 0/0	35.4 94/758 23/11 58 16 35 7 Q4 108 90 FG 28/31 0/0 0/0 0/0 0/0 0/0 0/0	13 OT 0 0 2Pt 0 0 0 0 0 0 0 0 0 0 0 0	42.4 0/1202 30/14 9 24 1 Pts 489 313 Pts 137 78 54 42 36 18 18	D.Butler Team Opponents P.Peterson J.Nelson B.Golden Team Opponents Kickoff Returns D.Johnson K.Williams P.Peterson Team Opponents Field Goals	60 61	2575 2575 3658 Ret 32 4 3 39 25	42.9 42.2 46.9 FC 17 4 1 22 19 No. 22 8 2 32 49 20-29	35.4 35.4 42.4 Yds 260 13 16 289 295 Yds 598 126 46 770 1191 30-	6 6 3 3	22 22 31 Avg 8.1 3.3 5.3 7.4 11.8 Avg 27.2 15.8 23.0 24.1 24.3 40-	58 58 79 Long 38 11 10 38 66 Long 108t 24 24 108t 58 49	1 1 0 0 0 0 0 0 0 0 0 0 0 0 0 0 0 0 0 0
Penalties/Vards Fumbles/Ball Lost Touchdowns Rushing Passing Returns Score By Periods Team Opponents Scoring C.Catanzaro D.Johnson L.Fitzgerald J.Brown M.Floyd D.Fells A.Ellington C.Johnson	0 13 9 7 6 3 3 3 3	0 8 0 0 0 3 3	86 61 Pa 0 4 9 7 6 3 0 0	153 100 Rt 0 1 0 0 0 0 0 0 0	Q3 142 62 PAT 53/58 0/0 0/0 0/0 0/0 0/0 0/0 0/0	35.4 94/758 23/11 58 16 35 7 Q4 108 90 FG 28/31 0/0 0/0 0/0 0/0 0/0 0/0 0/0	13 OT 0 0 2Pt 0 0 0 0 0 0 0 0 0 0 0 0 0 0 0	42.4 0/1202 30/14 34 9 24 1 Pts 489 313 Pts 137 78 54 42 36 18 88 18	D.Butler Team Opponents Put Returns P.Peterson J.Nelson B.Golden Team Opponents Kickoff Returns D.Johnson K.Williams P.Peterson Team Opponents Field Goals C.Catanzaro	60 61	2575 2575 3658 Ret 32 4 3 39 25 1-19 1/1	42.9 42.2 46.9 FC 17 4 1 22 19 No. 22 8 2 32 49 20-29 12/12	35.4 35.4 42.4 Yds 260 13 16 289 295 Yds 598 126 46 770 1191 30- 9	6 6 3 3 9 9	22 22 31 Avg 8.1 3.3 5.3 7.4 11.8 Avg 27.2 15.8 23.0 24.1 24.3 40- 6	58 58 79 Long 38 11 10 38 66 Long 108t 24 108t 24 108t 58 49 /7	1 1 0 0 0 0 0 0 0 0 0 0 0 0 0 0 0 0 0 0
Penalties/Vards Fumbles/Ball Lost Touchdowns Rushing Passing Returns Score By Periods Team Opponents Scoring C.Catanzaro D.Johnson L.Fitzgerald J.Brown M.Floyd D.Fells A.Ellington C.Johnson T.Niklas	0 13 9 7 6 3 3 3 2	0 8 0 0 0 3 3 0	86 61 Pa 0 4 9 7 6 3 0 0 2	153 100 Rt 0 1 0 0 0 0 0 0 0 0	Q3 142 62 PAT 53/58 0/0 0/0 0/0 0/0 0/0 0/0 0/0 0/0 0/0	35.4 94/758 23/11 58 16 35 7 7 Q4 108 90 FG 28/31 0/0 0/0 0/0 0/0 0/0 0/0 0/0 0/0	13 OT 0 0 2Pt 0 0 0 0 0 0 0 0 0 0 0 0 0 0 0 0 0 0 0	42.4 0/1202 30/14 9 24 1 Pts 489 313 Pts 137 78 54 42 36 18 18 18 18	D.Butler Team Opponents Punt Returns P.Peterson J.Nelson B.Golden Team Opponents Kickoff Returns D.Johnson K.Williams P.Peterson Team Opponents Field Goals C.Catanzaro Team	60 61	2575 2575 3658 Ret 32 4 3 39 25	42.9 42.2 46.9 FC 17 4 1 22 19 No. 22 8 2 32 49 20-29 12/12 12/12	35.4 35.4 42.4 Yds 260 13 16 289 295 Yds 598 126 46 770 1191 30- 9,9	6 6 3 3 9 9 9 9	22 22 31 Avg 8.1 3.3 5.3 7.4 11.8 Avg 27.2 15.8 23.0 24.1 24.3 40- 6 6	58 58 79 Long 38 11 10 38 66 Long 108t 24 24 24 108t 24 24 9 77 7	1 1 0 TD 0 0 0 0 TD 1 0 1 0 50+ 0/ 2 0/ 2
Penalties/Vards Fumbles/Ball Lost Touchdowns Rushing Passing Returns Score By Periods Team Opponents Scoring C.Catanzaro D.Johnson L.Fitzgerald J.Brown M.Floyd D.Feils A.Ellington C.Johnson T.Niklas J.Nelson	0 13 9 7 6 3 3 3 2 2	0 8 0 0 0 3 3 0 0	86 61 Pa 0 4 9 7 6 3 0 0 2 2	153 100 Rt 0 1 0 0 0 0 0 0 0 0	Q3 142 62 PAT 53/58 0/0 0/0 0/0 0/0 0/0 0/0 0/0 0/0 0/0	35.4 94/758 23/11 58 16 35 7 Q4 108 90 FG3 28/31 0/0 0/0 0/0 0/0 0/0 0/0 0/0 0/0 0/0 0/	13 OT 0 2Pt 0 0 0 0 0 0 0 0 0 0 0 0 0 0 0 0 0 0 0	42.4 0/1202 30/14 34 9 24 1 Pts 489 313 Pts 137 78 54 422 36 18 18 18 18 18 18 18	D.Butler Team Opponents Put Returns P.Peterson J.Nelson B.Golden Team Opponents Kickoff Returns D.Johnson K.Williams P.Peterson Team Opponents Field Goals C.Catanzaro	60 61	2575 2575 3658 Ret 32 4 3 39 25 1-19 1/1	42.9 42.2 46.9 FC 17 4 1 22 19 No. 22 8 2 32 49 20-29 12/12	35.4 35.4 42.4 Yds 260 13 16 289 295 Yds 598 126 46 770 1191 30- 9,9	6 6 3 3 9 9	22 22 31 Avg 8.1 3.3 5.3 7.4 11.8 Avg 27.2 15.8 23.0 24.1 24.3 40- 6	58 58 79 Long 38 11 10 38 66 Long 108t 24 24 24 108t 24 24 9 77 7	1 1 0 0 0 0 0 0 0 0 0 0 0 0 0 0 0 0 0 0
Penalties/Vards Fumbles/Ball Lost Touchdowns Rushing Passing Returns Score By Periods Team Opponents Scoring C.Catanzaro D.Johnson L.Fitzgerald J.Brown M.Floyd D.Fells A.Ellington C.Johnson T.Niklas J.Nelson T.Niklas	0 13 9 7 6 3 3 3 2 2 1	0 8 0 0 3 3 0 0 0	86 61 Pa 0 4 9 7 6 3 0 0 2 2 0	153 100 Rt 0 1 0 0 0 0 0 0 0 0 1	Q3 142 62 PAT 53/58 0/0 0/0 0/0 0/0 0/0 0/0 0/0 0/0 0/0 0/	35.4 94/758 23/11 58 16 35 7 Q4 108 90 FG 28/31 0/0 0/0 0/0 0/0 0/0 0/0 0/0 0/0 0/0 0/	13 OT 0 2Pt 0 0 0 0 0 0 0 0 0 0 0 0 0 0 0 0 0 0 0	42.4 0/1202 30/14 34 9 24 1 Pts 489 313 Pts 137 78 54 42 36 18 18 18 18 18 18 18 12 2 6	D.Butler Team Opponents Punt Returns P.Peterson J.Nelson B.Golden Team Opponents Kickoff Returns D.Johnson K.Williams P.Peterson Team Opponents Field Goals C.Catanzaro Team Opponents	60 61 78	2575 2575 3658 Ret 32 4 3 39 25 1-19 1/1 1/1 0/0	42.9 42.2 46.9 FC 17 4 1 22 19 No. 22 8 2 32 49 20-29 12/12 12/12 3/3	35.4 35.4 42.4 Yds 260 13 16 289 295 Yds 598 126 46 770 1191 30- 9 9 8	6 6 3 3 9 9 9 9 9 9 9 9 8	22 22 31 Avg 8.1 3.3 5.3 7.4 11.8 Avg 27.2 15.8 23.0 24.1 24.3 40- 6 6 6 9/	58 58 79 38 11 10 38 6 6 6 6 40 24 24 24 108t 58 49 77 7 10	1 1 0 1 0 0 0 0 0 0 0 1 0 50+ 0/ 2 0/ 2 6/ 6
Penalties/Vards Fumbles/Ball Lost Touchdowns Rushing Passing Returns Score By Periods Team Opponents Scoring C.Catanzaro D.Johnson L.Fitzgerald J.Brown M.Floyd D.Fells A.Ellington C.Johnson T.Niklas J.Nelson T.Niklas J.Nelson T.Mathieu D.Bucannon	0 13 9 7 6 3 3 3 2 2 1 1	0 8 0 0 3 3 0 0 0 0	86 61 Pa 0 4 9 7 6 3 0 0 2 2 0 0	153 100 Rt 0 1 0 0 0 0 0 0 0 0 1	Q3 142 62 PAT 53/58 0/0 0/0 0/0 0/0 0/0 0/0 0/0 0/0 0/0 0/	35.4 94/758 23/11 58 16 35 7 Q4 108 90 FG 28/31 0/0 0/0 0/0 0/0 0/0 0/0 0/0 0/0 0/0 0/	13 OT 0 0 2Pt 0 0 0 0 0 0 0 0 0 0 0 0 0 0 0 0 0 0 0	42.4 0/1202 30/14 34 9 24 1 Pts 489 313 Pts 137 78 54 42 36 18 18 18 18 18 18 18 18 12 12 6 6	D.Butler Team Opponents Punt Returns P.Peterson J.Nelson B.Golden Team Opponents Kickoff Returns D.Johnson K.Williams P.Peterson Team Opponents Field Goals C.Catanzaro Team	60 61 78	2575 2575 3658 Ret 32 4 3 39 25 1-19 1/1 1/1 0/0 Fitzgerald	42.9 42.2 46.9 FC 17 4 1 22 19 No. 22 8 2 32 49 20-29 12/12 12/12 3/3 2, C.Johns	35.4 35.4 42.4 Yds 260 13 16 289 295 Yds 598 126 46 770 1191 30- 9 9 8	6 6 3 3 9 9 9 9 9 9 9 9 8	22 22 31 Avg 8.1 3.3 5.3 7.4 11.8 Avg 27.2 15.8 23.0 24.1 24.3 40- 6 6 6 9/	58 58 79 38 11 10 38 6 6 6 6 40 24 24 24 108t 58 49 77 7 10	1 1 0 1 0 0 0 0 0 0 0 1 0 50+ 0/ 2 0/ 2 6/ 6
Penalties/Vards Fumbles/Ball Lost Touchdowns Rushing Passing Returns Score By Periods Team Opponents Scoring C.Catanzaro D.Johnson L.Fitzgerald J.Brown M.Floyd D.Fells A.Ellington C.Johnson T.Niklas J.Nelson T.Mathieu D.Bucannon K.Williams	0 13 9 7 6 3 3 3 2 2 1 1 1	0 8 0 0 3 3 0 0 0 0 1	86 61 Pa 0 4 9 7 6 3 0 0 2 2 0 0 0 0	153 100 Rt 0 1 0 0 0 0 0 0 0 0 1 1 1	Q3 142 62 PAT 53/58 0/0 0/0 0/0 0/0 0/0 0/0 0/0 0/0 0/0 0/	35.4 94/758 23/11 58 16 35 7 Q4 108 90 FG 28/31 0/0 0/0 0/0 0/0 0/0 0/0 0/0 0/0 0/0 0/	13 OT 0 0 2Pt 0 0 0 0 0 0 0 0 0 0 0 0 0	42.4 0/1202 30/14 34 9 24 1 Pts 489 313 Pts 137 78 54 422 36 18 18 18 18 18 18 18 18 18 18 18 6 6 6	D.Butler Team Opponents P.Peterson J.Nelson B.Golden Team Opponents Kickoff Returns D.Johnson K.Williams P.Peterson Team Opponents Field Goals C.Catanzaro Team Opponents Fumbles Lost: C.Palm JO.Brown 1, J.Nelson	60 61 78 er 2, L. 1, D.Jo	2575 2575 3658 Ret 32 4 3 39 25 1-19 1/1 1/1 0/0 Fitzgerald	42.9 42.2 46.9 FC 17 4 1 22 19 No. 22 8 2 32 49 20-29 12/12 12/12 12/12 3/3 2, C.Johnso	35.4 35.4 42.4 Yds 260 13 16 289 295 Yds 598 126 46 770 1191 30- 9 8 8 8 8 9 9 8 8 8 9 9 9 8 8 9 9 9 8 8 9 9 9 9 9 9 9 9 9 9 9 9 9	6 6 6 3 3 9 / 9 / 9 / 9 / 8 William	22 22 31 Avg 8.1 3.3 5.3 7.4 11.8 Avg 27.2 15.8 23.0 24.1 24.3 40- 6 6 9/ ms 1, A.E	58 58 79 Long 38 66 Long 108t 24 24 108t 58 49 77 77 10 Ellington 1	1 1 0 1 0 0 0 0 0 0 0 1 0 50+ 0/ 2 0/ 2 6/ 6
Penalties/Vards Fumbles/Ball Lost Touchdowns Rushing Passing Returns Score By Periods Team Opponents Scoring C.Catanzaro D.Johnson L.Fitzgerald J.Brown M.Floyd D.Fells A.Ellington C.Johnson T.Niklas J.Nelson T.Niklas J.Nelson T.Mathieu D.Bucannon K.Williams T.Jefferson	0 13 9 7 6 3 3 3 2 2 1 1 1 1	0 8 0 0 3 3 0 0 0 0 1 0	86 61 Pa 0 4 9 7 6 3 0 0 2 2 0 0 0 0 0 0 0	153 100 Rt 0 1 0 0 0 0 0 0 0 0 1 1 1 0 1	Q3 142 62 PA75 53/58 0/0 0/0 0/0 0/0 0/0 0/0 0/0 0/0 0/0 0/	35.4 94/758 23/11 58 16 35 7 Q4 108 90 FG 28/31 0/0 0/0 0/0 0/0 0/0 0/0 0/0 0/0 0/0 0/	13 OT 0 0 2Pt 0 0 0 0 0 0 0 0 0 0 0 0 0 0 0 0 0 0 0	42.4 0/1202 30/14 9 24 1 Pts 489 313 Pts 137 78 54 422 36 18 18 18 18 18 18 18 18 12 12 6 6 6 6 6 6	D.Butler Team Opponents Punt Returns P.Peterson J.Nelson B.Golden Team Opponents Kickoff Returns D.Johnson K.Williams P.Peterson Team Opponents Field Goals C.Catanzaro Team Opponents Fumbles Lost: C.Palm JO.Brown 1, J.Nelson Opponent Fumble Rec	60 61 78 er 2, L. 1, D.J. zoverie	2575 2575 3658 Ret 32 4 3 39 25 1-19 1/1 1/1 1/1 1/1 0/0 Fitzgerald bhrson 1T- s: J.Power	42.9 42.2 46.9 FC 17 4 1 22 19 No. 22 8 2 32 49 20-29 12/12 12/12 12/12 3/3 3, C.Detail 11 s s, C.Red	35.4 35.4 42.4 Yds 260 13 16 289 295 Yds 598 126 46 770 1191 30- 9 8 soon 2, K.V ding 2, D	6 6 6 3 3 4 9 / 9 / 9 / 9 8 Willian .Buca	22 22 31 Avg 8.1 3.3 5.3 7.4 11.8 Avg 27.2 24.1 24.3 40- 6 6 9/ 9/ ns 1, A.I.	58 58 79 Long 38 11 10 38 66 Long 108t 24 24 24 108t 58 49 77 71 10 Ellington 1 A.Fua 1,	1 1 0 1 0 0 0 0 0 0 0 1 0 50+ 0/ 2 0/ 2 6/ 6
Penalties/Vards Fumbles/Ball Lost Touchdowns Rushing Passing Returns Score By Periods Team Opponents Scoring C.Catanzaro D.Johnson L.Fitzgerald J.Brown M.Floyd D.Fells A.Ellington C.Johnson T.Niklas J.Nelson T.Mathieu D.Bucannon K.Williams	0 13 9 7 6 3 3 3 2 2 1 1 1	0 8 0 0 3 3 0 0 0 0 1	86 61 Pa 0 4 9 7 6 3 0 0 2 2 0 0 0 0	153 100 Rt 0 1 0 0 0 0 0 0 0 0 1 1 1	Q3 142 62 PAT 53/58 0/0 0/0 0/0 0/0 0/0 0/0 0/0 0/0 0/0 0/	35.4 94/758 23/11 58 16 35 7 Q4 108 90 FG 28/31 0/0 0/0 0/0 0/0 0/0 0/0 0/0 0/0 0/0 0/	13 OT 0 0 2Pt 0 0 0 0 0 0 0 0 0 0 0 0 0	42.4 0/1202 30/14 34 9 24 1 Pts 489 313 Pts 137 78 54 422 36 18 18 18 18 18 18 18 18 18 18 18 6 6 6	D.Butler Team Opponents P.Peterson J.Nelson B.Golden Team Opponents Kickoff Returns D.Johnson K.Williams P.Peterson Team Opponents Field Goals C.Catanzaro Team Opponents Fumbles Lost: C.Palm JO.Brown 1, J.Nelson	60 61 78 er 2, L. 1, D.J. zoverie	2575 2575 3658 Ret 32 4 3 39 25 1-19 1/1 1/1 1/1 1/1 0/0 Fitzgerald bhrson 1T- s: J.Power	42.9 42.2 46.9 FC 17 4 1 22 19 No. 22 8 2 32 49 20-29 12/12 12/12 12/12 3/3 3, C.Detail 11 s s, C.Red	35.4 35.4 42.4 Yds 260 13 16 289 295 Yds 598 126 46 770 1191 30- 9 8 soon 2, K.V ding 2, D	6 6 6 3 3 4 9 / 9 / 9 / 9 8 Willian .Buca	22 22 31 Avg 8.1 3.3 5.3 7.4 11.8 Avg 27.2 24.1 24.3 40- 6 6 9/ 9/ ns 1, A.I.	58 58 79 Long 38 11 10 38 66 Long 108t 24 24 24 108t 58 49 77 71 10 Ellington 1 A.Fua 1,	1 1 0 1 0 0 0 0 0 0 0 1 0 50+ 0/ 2 0/ 2 6/ 6
Penalties/Vards Fumbles/Ball Lost Touchdowns Rushing Passing Returns Score By Periods Team Opponents Scoring C.Catanzaro D.Johnson L.Fitzgerald J.Brown M.Floyd D.Fells A.Ellington C.Johnson T.Niklas J.Nelson T.Niklas J.Nelson T.Mathieu D.Bucannon K.Williams T.Jefferson	0 13 9 7 6 3 3 3 2 2 1 1 1 1	0 8 0 0 3 3 0 0 0 0 1 0	86 61 Pa 0 4 9 7 6 3 0 0 2 2 0 0 0 0 0 0 0	153 100 Rt 0 1 0 0 0 0 0 0 0 0 1 1 1 0 1	Q3 142 62 PA75 53/58 0/0 0/0 0/0 0/0 0/0 0/0 0/0 0/0 0/0 0/	35.4 94/758 23/11 58 16 35 7 Q4 108 90 FG 28/31 0/0 0/0 0/0 0/0 0/0 0/0 0/0 0/0 0/0 0/	13 OT 0 0 2Pt 0 0 0 0 0 0 0 0 0 0 0 0 0 0 0 0 0 0 0	42.4 0/1202 30/14 9 24 1 Pts 489 313 Pts 137 78 54 422 36 18 18 18 18 18 18 18 18 12 12 6 6 6 6 6 6	D.Butler Team Opponents Punt Returns P.Peterson J.Nelson B.Golden Team Opponents Kickoff Returns D.Johnson K.Williams P.Peterson Team Opponents Field Goals C.Catanzaro Team Opponents Fumbles Lost: C.Palm JO.Brown 1, J.Nelson Opponent Fumble Rec F.Rucker 1, C.Campbe	60 61 78 er 2, L. 1, D.J. zoverie	2575 2575 3658 Ret 32 4 3 39 25 1-19 1/1 1/1 1/1 1/1 0/0 Fitzgerald bhrson 1T- s: J.Power	42.9 42.2 46.9 FC 17 4 1 22 19 No. 22 8 2 32 49 20-29 12/12 12/12 12/12 3/3 3, C.Detail 11 s s, C.Red	35.4 35.4 42.4 Yds 260 13 16 289 295 Yds 598 126 46 770 1191 30- 9 8 soon 2, K.V ding 2, D	6 6 6 3 3 4 9 / 9 / 9 / 9 8 Willian .Buca	22 22 31 Avg 8.1 3.3 5.3 7.4 11.8 Avg 27.2 24.1 24.3 40- 6 6 9/ 9/ ns 1, A.I.	58 58 79 Long 38 11 10 38 66 Long 108t 24 24 24 108t 58 49 77 71 10 Ellington 1 A.Fua 1,	1 1 0 1 0 0 0 0 0 0 0 1 0 50+ 0/ 2 0/ 2 6/ 6
Penalties/Vards Fumbles/Ball Lost Touchdowns Rushing Passing Returns Score By Periods Team Opponents Scoring C.Catanzaro D.Johnson L.Fitzgerald J.Brown M.Floyd D.Fells A.Ellington C.Johnson T.Niklas J.Nelson T.Niklas J.Nelson T.Mathieu D.Bucannon K.Williams T.Jefferson Ja.Brown	0 13 9 7 6 3 3 2 2 1 1 1 1 1	0 8 0 0 3 3 0 0 0 0 1 0 0	86 61 Pa 0 4 9 7 6 3 0 0 2 2 0 0 0 0 1	153 100 Rt 0 1 0 0 0 0 0 0 0 1 1 0 1 0	Q3 142 62 PAT 53/58 0/0 0/0 0/0 0/0 0/0 0/0 0/0 0/0 0/0 0/	35.4 94/758 23/11 58 16 35 7 Q4 108 90 FG 28/31 0/0 0/0 0/0 0/0 0/0 0/0 0/0 0/0 0/0 0/	13 OT 0 2Pt 0 0 0 0 0 0 0 0 0 0 0 0 0 0 0 0 0 0 0	42.4 0/1202 30/14 9 24 1 Pts 489 313 Pts 137 78 54 42 36 18 18 18 18 18 18 18 12 6 6 6 6 6 6 6 6 6	D.Butler Team Opponents Punt Returns P.Peterson J.Nelson B.Golden Team Opponents Kickoff Returns D.Johnson K.Williams P.Peterson Team Opponents Field Goals C.Catanzaro Team Opponents Fumbles Lost: C.Palm JO.Brown 1, J.Nelson Opponent Fumble Rec F.Rucker 1, C.Campbe	60 61 78 er 2, L. 1, D.J. zoverie	2575 2575 3658 Ret 32 4 3 39 25 1-19 1/1 1/1 1/1 1/1 0/0 Fitzgerald bhrson 1T- s: J.Power	42.9 42.2 46.9 FC 17 4 1 22 19 No. 22 8 2 32 49 20-29 12/12 12/12 12/12 3/3 3, C.Detail 11 s s, C.Red	35.4 35.4 42.4 Yds 260 13 16 289 295 Yds 598 126 46 770 1191 30- 9 8 soon 2, K.V ding 2, D	6 6 6 3 3 4 9 / 9 / 9 / 9 8 Willian .Buca	22 22 31 Avg 8.1 3.3 5.3 7.4 11.8 Avg 27.2 24.1 24.3 40- 6 6 9/ 9/ ns 1, A.I.	58 58 79 Long 38 11 10 38 66 Long 108t 24 24 24 108t 58 49 77 71 10 Ellington 1 A.Fua 1,	1 1 0 1 0 0 0 0 0 0 0 1 0 50+ 0/ 2 0/ 2 6/ 6
Penalties/Vards Fumbles/Ball Lost Touchdowns Rushing Passing Returns Score By Periods Team Opponents Scoring C.Catanzaro D.Johnson L.Fitzgerald J.Brown M.Floyd D.Fells A.Ellington C.Johnson T.Niklas J.Nelson T.Niklas J.Nelson T.Mathieu D.Bucannon K.Williams T.Jefferson J.a.Brown J.Powers	0 13 9 7 6 3 3 2 2 1 1 1 1 1	0 8 0 0 3 3 0 0 0 0 1 0 0 0	86 61 Pa 0 4 9 7 6 3 0 0 2 2 0 0 0 0 0 1 0	153 100 Rt 0 1 0 0 0 0 0 0 1 1 1 0 1 0	Q3 142 62 PAT 53/58 0/0 0/0 0/0 0/0 0/0 0/0 0/0 0/0 0/0 0/	35.4 94/758 23/11 58 16 35 7 Q4 108 90 FG 28/31 0/0 0/0 0/0 0/0 0/0 0/0 0/0 0/0 0/0 0/	13 OT 0 0 2Pt 0 0 0 0 0 0 0 0 0 0 0 0 0 0 0 0 0 0 0	42.4 0/1202 30/14 9 24 1 Pts 489 313 Pts 137 78 54 42 36 18 137 78 54 42 36 18 18 18 18 12 12 6 6 6 6 6 6 6 6 6	D.Butler Team Opponents Punt Returns P.Peterson J.Nelson B.Golden Team Opponents Kickoff Returns D.Johnson K.Williams P.Peterson Team Opponents Field Goals C.Catanzaro Team Opponents Fumbles Lost: C.Palm JO.Brown 1, J.Nelson Opponent Fumble Rec F.Rucker 1, C.Campbe	60 61 78 er 2, L. 1, D.J. zoverie	2575 2575 3658 Ret 32 4 3 39 25 1-19 1/1 1/1 1/1 1/1 0/0 Fitzgerald bhrson 1T- s: J.Power	42.9 42.2 46.9 FC 17 4 1 22 19 No. 22 8 2 32 49 20-29 12/12 12/12 12/12 3/3 3, C.Detail 11 s s, C.Red	35.4 35.4 42.4 Yds 260 13 16 289 295 Yds 598 126 46 770 1191 30- 9 8 soon 2, K.V ding 2, D	6 6 6 3 3 4 9 / 9 / 9 / 9 8 Willian .Buca	22 22 31 Avg 8.1 3.3 5.3 7.4 11.8 Avg 27.2 24.1 24.3 40- 6 6 9/ 9/ ns 1, A.I.	58 58 79 Long 38 11 10 38 66 Long 108t 24 24 24 108t 58 49 77 71 10 Ellington 1 A.Fua 1,	1 1 0 1 0 0 0 0 0 0 0 1 0 50+ 0/ 2 0/ 2 6/ 6
Penalties/Vards Fumbles/Ball Lost Touchdowns Rushing Passing Returns Score By Periods Team Opponents Scoring C.Catanzaro D.Johnson L.Fitzgerald J.Brown M.Floyd D.Fells A.Ellington C.Johnson T.Niklas J.Nelson T.Niklas J.Nelson T.Niklas J.Nelson T.Niklas J.Nelson T.Niklas J.Nelson T.Niklas J.Nelson T.Niklas J.Sucannon K.Williams T.Jefferson Ja.Brown J.Powers J.Gresham	0 13 9 7 6 3 3 2 2 1 1 1 1 1 1	0 8 0 0 3 3 0 0 0 0 1 0 0 0 0	86 61 Pa 0 4 9 7 6 3 0 0 2 2 0 0 0 0 1 0 1	153 100 Rt 0 1 0 0 0 0 0 0 0 1 1 0 1 0 1 0	Q3 142 62 PAT 53/58 0/0 0/0 0/0 0/0 0/0 0/0 0/0 0/0 0/0 0/	35.4 94/758 23/11 58 16 35 7 Q4 108 90 FG 28/31 0/0 0/0 0/0 0/0 0/0 0/0 0/0 0/0 0/0 0/	13 OT 0 0 2Pt 0 0 0 0 0 0 0 0 0 0 0 0 0 0 0 0 0 0 0	42.4 0/1202 30/14 34 9 24 1 Pts 489 313 Pts 137 78 54 422 36 18 18 18 18 18 18 18 12 12 6 6 6 6 6 6 6 6 6 6 6 6	D.Butler Team Opponents Punt Returns P.Peterson J.Nelson B.Golden Team Opponents Kickoff Returns D.Johnson K.Williams P.Peterson Team Opponents Field Goals C.Catanzaro Team Opponents Fumbles Lost: C.Palm JO.Brown 1, J.Nelson Opponent Fumble Rec F.Rucker 1, C.Campbe	60 61 78 er 2, L. 1, D.J. zoverie	2575 2575 3658 Ret 32 4 3 39 25 1-19 1/1 1/1 1/1 1/1 0/0 Fitzgerald bhrson 1T- s: J.Power	42.9 42.2 46.9 FC 17 4 1 22 19 No. 22 8 2 32 49 20-29 12/12 12/12 12/12 3/3 3, C.Detail 11 s s, C.Red	35.4 35.4 42.4 Yds 260 13 16 289 295 Yds 598 126 46 770 1191 30- 9 8 soon 2, K.V ding 2, D	6 6 6 3 3 4 9 / 9 / 9 / 9 8 Willian .Buca	22 22 31 Avg 8.1 3.3 5.3 7.4 11.8 Avg 27.2 24.1 24.3 40- 6 6 9/ 9/ ns 1, A.I.	58 58 79 Long 38 11 10 38 66 Long 108t 24 24 24 108t 58 49 77 71 10 Ellington 1 A.Fua 1,	1 1 0 1 0 0 0 0 0 0 0 1 0 50+ 0/ 2 0/ 2 6/ 6
Penalties/Vards Fumbles/Ball Lost Touchdowns Rushing Passing Returns Score By Periods Team Opponents Scoring C.Catanzaro D.Johnson L.Fitzgerald J.Brown M.Floyd D.Fells A.Ellington C.Johnson T.Niklas J.Nelson T.Niklas J.Nelson T.Mathieu D.Bucannon K.Williams T.Jefferson Ja.Brown J.Powers J.Gresham J.Bethel	0 13 9 7 6 3 3 2 2 1 1 1 1 1 1 1	0 8 0 0 3 3 0 0 0 0 1 0 0 0 0 0 0 0 0	86 61 Pa 0 4 9 7 6 3 0 0 2 2 0 0 0 1 0 1 0	153 100 Rt 0 1 0 0 0 0 0 0 0 0 1 1 0 1 0 1 0	Q3 142 62 PAT 53/58 0/0 0/0 0/0 0/0 0/0 0/0 0/0 0/0 0/0 0/	35.4 94/758 23/11 58 16 35 7 Q4 108 90 FG 28/31 0/0 0/0 0/0 0/0 0/0 0/0 0/0 0/0 0/0 0/	13 OT 0 2Pt 0 0 0 0 0 0 0 0 0 0 0 0 0 0 0 0 0 0 0	42.4 0/1202 30/14 9 24 1 Pts 489 313 Pts 137 78 54 42 36 18 18 18 18 18 18 18 18 18 18 18 18 6 6 6 6	D.Butler Team Opponents Punt Returns P.Peterson J.Nelson B.Golden Team Opponents Kickoff Returns D.Johnson K.Williams P.Peterson Team Opponents Field Goals C.Catanzaro Team Opponents Fumbles Lost: C.Palm JO.Brown 1, J.Nelson Opponent Fumble Rec F.Rucker 1, C.Campbe	60 61 78 er 2, L. 1, D.J. zoverie	2575 2575 3658 Ret 32 4 3 39 25 1-19 1/1 1/1 1/1 1/1 0/0 Fitzgerald bhrson 1T- s: J.Power	42.9 42.2 46.9 FC 17 4 1 22 19 No. 22 8 2 32 49 20-29 12/12 12/12 12/12 3/3 3, C.Detail 11 s s, C.Red	35.4 35.4 42.4 Yds 260 13 16 289 295 Yds 598 126 46 770 1191 30- 9 8 soon 2, K.V ding 2, D	6 6 6 3 3 4 9 / 9 / 9 / 9 8 Willian .Buca	22 22 31 Avg 8.1 3.3 5.3 7.4 11.8 Avg 27.2 24.1 24.3 40- 6 6 9/ 9/ ns 1, A.I.	58 58 79 Long 38 11 10 38 66 Long 108t 24 24 24 108t 58 49 77 71 10 Ellington 1 A.Fua 1,	1 1 0 1 0 0 0 0 0 0 0 1 0 50+ 0/ 2 0/ 2 6/ 6
Penalties/Vards Fumbles/Ball Lost Touchdowns Rushing Passing Returns Score By Periods Team Opponents Scoring C.Catanzaro D.Johnson L.Fitzgerald J.Brown M.Floyd D.Fells A.Ellington C.Johnson T.Niklas J.Nelson T.Niklas J.Nelson T.Mathieu D.Bucannon K.Williams T.Jefferson J.Beftel S.Gresham J.Bethel C.Palmer C.Redding	0 13 9 7 6 3 3 2 2 1 1 1 1 1 1 1 1 1	0 8 0 0 3 3 0 0 0 0 0 0 0 0 0 0 0 0 0 0	86 61 Pa 0 4 9 7 6 3 0 0 2 2 0 0 0 1 0 1 0 0 0 0 1 0 0 0	153 100 Rt 0 1 0 0 0 0 0 0 0 0 0 1 1 0 1 0 1 0 1	Q3 142 62 PAT 53/58 0/0 0/0 0/0 0/0 0/0 0/0 0/0 0/0 0/0 0/	35.4 94/758 23/11 58 16 35 7 Q4 108 90 FG 28/31 0/0 0/0 0/0 0/0 0/0 0/0 0/0 0/0 0/0 0/	13 OT 0 0 0 0 0 0 0 0 0 0 0 0 0 0 0 0 0 0	42.4 0/1202 30/14 34 9 24 1 Pts 489 313 Pts 137 78 54 422 36 18 18 18 18 18 18 12 12 6 6 6 6 6 6 6 6 6 6 6 6 6	D.Butler Team Opponents Punt Returns P.Peterson J.Nelson B.Golden Team Opponents Kickoff Returns D.Johnson K.Williams P.Peterson Team Opponents Field Goals C.Catanzaro Team Opponents Fumbles Lost: C.Palm JO.Brown 1, J.Nelson Opponent Fumble Rec F.Rucker 1, C.Campbe	60 61 78 er 2, L. 1, D.J. zoverie	2575 2575 3658 Ret 32 4 3 39 25 1-19 1/1 1/1 1/1 1/1 0/0 Fitzgerald bhrson 1T- s: J.Power	42.9 42.2 46.9 FC 17 4 1 22 19 No. 22 8 2 32 49 20-29 12/12 12/12 12/12 3/3 3, C.Detail 11 s s, C.Red	35.4 35.4 42.4 Yds 260 13 16 289 295 Yds 598 126 46 770 1191 30- 9 8 soon 2, K.V ding 2, D	6 6 6 3 3 4 9 / 9 / 9 / 9 8 Willian .Buca	22 22 31 Avg 8.1 3.3 5.3 7.4 11.8 Avg 27.2 24.1 24.3 40- 6 6 9/ 9/ ns 1, A.I.	58 58 79 Long 38 11 10 38 66 Long 108t 24 24 24 108t 58 49 77 71 10 Ellington 1 A.Fua 1,	1 1 0 1 0 0 0 0 0 0 0 1 0 50+ 0/ 2 0/ 2 6/ 6
Penalties/Vards Fumbles/Ball Lost Touchdowns Rushing Passing Returns Score By Periods Team Opponents Scoring C.Catanzaro D.Johnson L.Fitzgerald J.Brown M.Floyd D.Fells A.Ellington C.Johnson T.Niklas J.Nelson T.Niklas J.Nelson T.Mathieu D.Bucannon K.Williams T.Jefferson Ja.Brown J.Powers J.Gresham J.Bethel C.Palmer	0 13 9 7 6 3 3 2 2 1 1 1 1 1 1 1 1	0 8 0 0 3 3 0 0 0 0 1 0 0 0 1	86 61 Pa 4 9 7 6 3 0 0 2 2 0 0 0 0 1 0 1 0 0	153 100 Rt 0 1 0 0 0 0 0 0 0 1 1 0 1 0 1 0 1 0	Q3 142 62 PAT 53/58 0/0 0/0 0/0 0/0 0/0 0/0 0/0 0/0 0/0 0/	35.4 94/758 23/11 58 16 35 7 Q4 108 90 FG 28/31 0/0 0/0 0/0 0/0 0/0 0/0 0/0 0/0 0/0 0/	133 OT 0 2Pt 0 0 0 0 0 0 0 0 0 0 0 0 0 0 0 0 0 0 0	42.4 0/1202 30/14 9 24 1 Pts 489 313 Pts 137 78 54 42 36 18 18 18 18 18 18 18 12 6 6 6 6 6 6 6 6 6 6 6 6 6 6 6 6 6 6	D.Butler Team Opponents Punt Returns P.Peterson J.Nelson B.Golden Team Opponents Kickoff Returns D.Johnson K.Williams P.Peterson Team Opponents Field Goals C.Catanzaro Team Opponents Fumbles Lost: C.Palm JO.Brown 1, J.Nelson Opponent Fumble Rec F.Rucker 1, C.Campbe	60 61 78 er 2, L. 1, D.J. zoverie	2575 2575 3658 Ret 32 4 3 39 25 1-19 1/1 1/1 1/1 1/1 0/0 Fitzgerald bhrson 1T- s: J.Power	42.9 42.2 46.9 FC 17 4 1 22 19 No. 22 8 2 32 49 20-29 12/12 12/12 12/12 3/3 3, C.Detail 11 s s, C.Red	35.4 35.4 42.4 Yds 260 13 16 289 295 Yds 598 126 46 770 1191 30- 9 8 soon 2, K.V ding 2, D	6 6 6 3 3 4 9 / 9 / 9 / 9 8 Willian .Buca	22 22 31 Avg 8.1 3.3 5.3 7.4 11.8 Avg 27.2 24.1 24.3 40- 6 6 9/ 9/ ns 1, A.I.	58 58 79 Long 38 11 10 38 66 Long 108t 24 24 24 108t 58 49 77 71 10 Ellington 1 A.Fua 1,	1 1 0 1 0 0 0 0 0 0 0 1 0 50+ 0/ 2 0/ 2 6/ 6

 K.Minter
 0
 0
 0
 0
 0/0
 0/0
 0/0
 0
 2

 Team
 58
 16
 35
 7
 53/58
 28/31
 0
 489

 Opponents
 34
 9
 24
 1
 27/29
 26/27
 2
 313

 2-Pt. Conversions: Team 0/ 0, Opponents: 2/ 5
 Sacks: D.Freeney 8.0, C.Campbell 5.0, M.Golden 4.0, F.Rucker 3.0, D.Bucannon 3.0, T.Jefferson 2.0, A.Okafor 2.0, K.Martin 1.5, R.Gunter 1.0, T.Mathieu 1.0, L.Woodley 1.0, J.Mauro 1.0, E.Stinson 1.0, J.Powers 1.0, K.Minter 0.5 Team: 35.0, Opponents: 27.0

Passing	Att	Cmp	Yds	Cmp%	Yds/Att	TD	TD%	Int	Int%	Long	Sack	Lost	Rating
C.Palmer	537	342	4671	63.7%	8.7	35	6.5%	11	2.0%	68	25/	151	104.6
D.Stanton	25	11	104	44.0%	4.2	0	0.0%	2	8.0%	21	2/	8	22.8
Team	562	353	4775	62.8%	8.5	35	6.2%	13	2.3%	68	27/	159	101.0
Opponents	573	343	3957	59.9%	6.9	24	4.2%	19	3.3%	88t	36/	270	80.9

					Āri 2015 D		IA C. NSIV				cs						
					(BASED	ON C	DACHE	SFIL	/ REVI		05						
Name	тт	UT	АТ	TFL	Sacks/Yds	INT	PD	FF	FR	QB PRS	QB HITS	тт	SPEC UT		TEA FF	MS FR	BP/K
Deone Bucannon	127	104	23	17	3/18	1	4	3	2	2	2	3	3	-		-	-
Kevin Minter	110	85	25	13	.5/7		6	1	-	1	5	-	-	-	-	-	-
Tyrann Mathieu	89	80	9	11	1/9	5	16	1	-	3	1	-		-	-	-	-
Tony Jefferson	75	56	19	4	2/12	2	5	3		2	1	4	3	1	-	-	-
Calais Campbell	68	51	17	17	5/44	-	2	-	1	- 13	15	-	-		-	-	-
Rashad Johnson	59	46	13	2	-	5	8	-	1	-	-	5	3	2	-	-	-
Frostee Rucker	43	25	18	9	3/26	-	-	1	1	12	12	_	-	-	-	-	-
Jerraud Powers	41	40	1	-	1/0	1	10	-	2	-	-	2	2	-	-	-	-
Alex Okafor	39	15	24	1	2/1	-	2	-	1	13	8	-	-	-	-	-	-
Markus Golden	37	19	18	5	4/45	-	-	2	-	16	14	1	1	-	-	-	-
Patrick Peterson	35	34	1	-	-	2	10	1	-	-	-	2	2	-	-	-	-
Rodney Gunter	34	17	17	5	1/10	-	-	-	-	12	2	-	-	-	-	-	-
Justin Bethel	29	28	1	-	-	2	9	-	-	-	-	14	13	1	2	1	-
Josh Mauro	22	14	8	5	1/5	-	1	2	1	10	2	1	-	1	-	-	-
Ed Stinson	20	14	6	5	1/5	-	-	-	-	4	1	-	-	-	-	-	-
LaMarr Woodley	15	10	5	4	1/7	-	1	-	-	4	2	-	-	-	-	-	-
Sean Weatherspoon	12	10	2	1	-	-	-	-	-	1	-	-	-	-	-	-	-
Cory Redding	10	4	6	1	-	1	1	-	2	1	1	-	-	-	-	-	-
Dwight Freeney	9	8	1	4	8/76	-	-	3	-	8	7	-	-	-	-	-	-
Kareem Martin	9	4	5	1	1.5/25	-	-	1	-	1	4	2	2	-	-	-	-
D.J. Swearinger	8	6	2	-	-	-	1	1	1	-	-	-	-	-	-	-	-
Red Bryant	5	5	-	1	-	-	-	-	-	-	-	-	-	-	-	-	-
Chris Clemons	4	3	1	-	-	-	-	-	-	-	-	3	3	-	-	-	-
Xavier Williams	4	2	2	-	-	-	-	-	-	1	-	-	-	-	-	-	-
Alani Fua	2	2	-	-	-	-	-	-	-	1	-	5	3	2	-	1	-
Brittan Golden	-	-	-	-	-	-	-	-	-	-	-	7	7	-	-	-	-
Stepfan Taylor	-	-	-	-	-	-	-	-	-	-	-	7	6	1	1	-	-
Chandler Catanzaro	-	-	-	-	-	-	-	-	-	-	-	6	6	-	-	-	-
Jaron Brown	-	-	-	-	-	-	-	-	-	-	-	5	5	-	-	-	-
Troy Niklas	-	-	-	-	-	-	-	-	-	-	-	4	4	-	-	-	-
Kenny Demens	-	-	-	-	-	-	-	-	-	-	-	3	2	1	-	-	-
David Johnson	-	-	-	-	-	-	-	-	-	-	-	2	2	-	-	-	-
Kerwynn Williams	-	-	-	-	-	-	-	-	-	-	-	2	1	1	-	-	-
J.J. Nelson	-	-	-	-	-	-	-	-	-	-	-	1	1	-	-	-	-
Mike Leach	-	-	-	-	-	-	-	-	-	-	-	1	-	1	-	-	-
Drew Butler	-	-	-	-	-	-	-	-	-	-	-	1	1	-	-	-	-
Cariel Brooks	-	-	-	-	-	-	-	-	-	-	-	1	1	-	-	-	-

Miscellaneous:

Jerraud Powers: Seven-yard fumble return for a TD vs. Green Bay, December 27 Cory Redding: 36-yard fumble return for a TD vs. Green Bay, December 27 Deone Bucannon: 39-yard interception return for a TD @ Philadelphia, December 20 Tyrann Mathieu: 33-yard interception return for a TD vs. San Francisco, September 27 Justin Bethel: 21-yard interception return for a TD vs. San Francisco, September 27 David Johnson: 108-yard kickoff return for a TD @ Chicago, September 20 Tony Jefferson: 26-yard interception return for a TD @ Chicago, September 20

Arizona Cardinals / Week 3 / Through Sunday, January 24, 2016 / Postseason

TD

TD

TD

В

TD

50+

0/0

0/ 0

0/ 0

TD

Wend Loot d									1							
Won 1, Lost 1									Rushing D.Johnson			No. 30	Yds 95	Avg 3.2	Long	
												30 4				
1/16/2016	W	26-2				Bay Pac			A.Ellington J.Brown			4 1	3 2	0.8 2.0		
1/24/2016	L	15- 4	49	á	at Carol	lina Par	thers		J.Nelson			0	2	2.0		
					Ar	izona	Oppo	onent				35	-	2.9	-	
Total First Do	owns					41		39	Team			35 59	100 287	2.9		
Rushing						7		13	Opponents			59	287	4.5	01	
Passing						30		23	Receiving			No.	Yds	Avg	Long	
Penalty						4		3	D.Johnson			15	111	7.4	16	;
3rd Down: Ma	de/Att					8/23	1	15/29	L.Fitzgerald			12	206	17.2	2 75	;
3rd Down Pct.					3	4.8%	5	1.7%	J.Brown			7	105	15.0) 21	
4th Down: Ma	de/Att					3/3		1/3	M.Floyd			6	63	10.5	5 15	;
4th Down Pct.					10	0.0%	3	3.3%	D.Fells			4	50	12.5	5 21t	t
Possession A	۸vg.				2	26:51	3	33:09	J.Nelson			3	33	11.0) 15	;
Total Net Yar						655		862	Ja.Brown			1	16	16.0) 16	;
Avg. Per Gam	е				(327.5	2	431.0	A.Ellington			0	0	() 0)
Total Plays						123		133	Team			48	584	12.2	75	;
Avg. Per Play						5.3		6.5	Opponents			43	596	13.9	86t	t
Net Yards Ru						100		287								
Avg. Per Gam						50.0		143.5	Interceptions			No.	Yds		Long	
Total Rushes						35		59	P.Peterson			1	72	72.0		-
Net Yards Pa	ssina					555		575	R.Johnson			1	1	1.0		
Avg. Per Gam	0				2	277.5	2	287.5	Team			2	73	36.5		-
Sacked/Yards						6/29		2/21	Opponents			6	27	4.5	5 22t	t
Gross Yards						584		596	Punting	No	Yds	Avg	Net	тв	ln Lg	a
Attempts/Com	pletions	\$			8	82/48	7	72/43	D.Butler	7	342	48.9	43.4	0	3 5	_
Completion Po		-				8.5%		9.7%	Team	7	342	48.9	43.4	Õ	3 5	
Had Intercepte					•	6	-	2	Opponents	7	262	37.4	35.4	õ	0 44	
Punts/Average					7	/48.9	7	/37.4		•				•	•	-
Net Punting	-				•	43.4	-	35.4	Punt Returns		Ret	-	Yds	-	l Long	
Penalties/Yar	0					11/77	13	3/100	P.Peterson		3		14	4.7		
Fumbles/Ball						4/3		0/0	Team		3	-	14	4.7		
Touchdowns						5		8	Opponents		3	3	38	12.7	32	2
Rushing						1		3	Kickoff Returns			No.	Yds	٨٧٥	Long	
Passing						4		4	J.Nelson	,		3	56	18.7		
Returns						0		1	B.Golden			1	26	26.0		
Score By Per	iode		Q1	Q2	Q3	Q4	от	Pts	Team			4	20 82	20.0 20.5		
Теат	ious		7	Q2 7	3	18	6	41	Opponents			4	02 96	20.0		
Opponents			17	13	17	22	0	69	opponents			-			, 33	,
	TP						-		Field Goals		1-19	20-29	30-	39 40)-49	
Scoring	TD	Ru	Pa	Rt	PAT	FG	2Pt	Pts	C.Catanzaro		0/0	1/ 1	1	/ 1	0/0	
M.Floyd	2	0	2	0	0/0	0/0	0	12	Team		0/ 0	1/ 1	1	/1	0/ 0	
C.Catanzaro	0	0	0	0	3/3	2/2	0	9	Opponents		0/ 0	2/ 2	1	/1	1/ 1	
D.Fells	1	0	1	0	0/0	0/0	0	6	Europhan Lost: C	Dola	nor 2 D	Dotoroc	n 1 T -	talı 2		
L.Fitzgerald	1	0	1	0	0/0	0/0	0	6	Fumbles Lost: C				лі і іо	ial: 3		
D.Johnson	1	1	0	0	0/0	0/0	0	6	Opponent Fumb	ie Ke	coveries	5				
J.Nelson	0	0	0	0	0/0	0/0	1	2								
Team	5	1	4	0	3/3	2/2	1	41								
Opponents	8	3	4	1	7/7	4/4	1	69								
0.01.0	· · · · · · · · · · · · · · · · · · ·	41	4 0		- 4/4				1							

2-Pt. Conversions: Team 1/1, Opponents: 1/1

Sacks: E.Stinson 1.0, D.Freeney 1.0 Team: 2.0, Opponents: 6.0

Passing	Att	Cmp	Yds	Cmp%	Yds/Att	TD	TD%	Int	Int%	Long	Sack	Lost	Rating
C.Palmer	81	48	584	59.3%	7.2	4	4.9%	6	7.4%	75	6/	29	67.1
L.Fitzgerald	1	0	0	0.0%	0.0	0	0.0%	0	0.0%	0	0/	0	39.6
Team	82	48	584	58.5%	7.1	4	4.9%	6	7.3%	75	6/	29	66.3
Opponents	72	43	596	59.7%	8.3	4	5.6%	2	2.8%	86t	2/	21	93.3

											TIOTH	~~ _					
			2		5 PLAYC												
					(5) (622			2011		QB	QB		SPE		TEA	MS	
Name	TT	UT	AT	TFL	Sacks/Yds	INT	PD	FF	FR	PRS	HITS	TT	UT	AT	FF	FR	BP/K
Tony Jefferson	19	12	7	2	-	-	2	-	-	-	-	1	1	-	-	-	-
Deone Bucannon	16	12	4	1	-	-	-	-	-	-	-	-	-	-	-	-	-
Kevin Minter	15	10	5	4	-	-	-	-	-	1	-	-	-	-	-	-	-
Markus Golden	11	6	5	1	-	-	-	-	-	2	3	-	-	-	-	-	-
Justin Bethel	9	9	-	-	-	-	2	-	-	-	-	-	-	-	-	-	-
Rashad Johnson	8	5	3	-	-	1	1	-	-	-	-	1	1	-	-	-	-
Frostee Rucker	7	3	4	2	-	-	-	-	-	4	-	-	-	-	-	-	-
Rodney Gunter	6	3	3	-	-	-	-	-	-	4	-	-	-	-	-	-	-
Calais Campbell	6	3	3	-	-	-	1	-	-	1	-	-	-	-	-	-	-
Ed Stinson	6	6	-	2	1/11	-	-	-	-	1	1	-	-	-	-	-	-
Jerraud Powers	5	5	-	-	-	-	2	-	-	-	-	-	-	-	-	-	-
Kareem Martin	4	-	4	-	-	-	-	-	-	-	-	-	-	-	-	-	-
Patrick Peterson	3	3	-	-	-	1	1	-	-	-	-	-	-	-	-	-	-
Red Bryant	2	1	1	-	-	-	-	-	-	-	-	-	-	-	-	-	-
Josh Mauro	2	2	-	-	-	-	-	-	-	-	-	-	-	-	-	-	-
Dwight Freeney	1	1	-	1	1/10	-	-	-	-	4	1	-	-	-	-	-	-
Sean Weatherspoon	1	1	-	-	-	-	-	-	-	-	-	-	-	-	-	-	-
Stepfan Taylor	-	-	-	-	-	-	-	-	-	-	-	1	1	-	-	-	-
Chris Clemons	-	-	-	-	-	-	-	-	-	-	-	1	1	-	-	-	-
Alani Fua	-	-	-	-	-	-	-	-	-	-	-	1	1	-	-	-	-
Drew Butler	-	-	-	-	-	-	-	-	-	-	-	1	1	-	-	-	-
Gabe Martin	-	-	-	-	-	-	-	-	-	-	-	1	1	-	-	-	-
Jaron Brown	-	-	-	-	-	-	-	-	-	-	-	1	1	-	-	-	-

31

ARIZONA CARDINALS NUMERIC ROSTER

						NFL		How	2015
No.	Name	Pos.	Ht.	Wt.	Age	Exp.	College	Acquired	GP-GS-DNP-IA
1	Garrett Swanson	Р	6-0	230	22	R	Fresno State	FA-16	N/A
2	Drew Butler	Р	6-1	217	27	4	Georgia	FA-14	16-0-0-0
3	Carson Palmer	QB	6-5	235	36	14	USC	TR-13 (Oak)	16-16-0-0
5	Drew Stanton	QB	6-3	243	32	10	Michigan State	UFA-13 (Ind)	7-0-9-0
6	Jake Coker	QB	6-5	232	24	R	Alabama	FA-16	N/A
7	Chandler Catanzaro	K	6-3	200	25	3	Clemson	FA-14	16-0-0-0
9	Matt Barkley	QB	6-2	227	25	4	USC	TR-15 (Phi)	0-0-0-16
10	Brittan Golden	WR	5-11	186	28	3	West Texas A&M	FA-13	14-0-0-2
11	Larry Fitzgerald	WR	6-3	218	32	13	Pittsburgh	D1-04	16-16-0-0
12	John Brown	WR	5-11	179	26	3	Pittsburg State	D3b-14	15-11-1-0
13	Jaron Brown	WR	6-2	205	26	4	Clemson	FA-13	16-0-0-0
14	J.J. Nelson	WR	5-10	160	24	2	UAB	D5b-15	12-2-0-4
15	Michael Floyd	WR	6-2	220	26	5	Notre Dame	D1-12	15-6-0-1
16	Jaxon Shipley	WR	6-0	190	24	1	Texas	FA-15	0-0-0-0
17	Franky Okafor	WR	6-3	190	23	R	SE Oklahoma State	FA-16	N/A
18	Marquis Bundy	WR	6-4	215	22	R	New Mexico	FA-16	N/A
19	Chris Hubert	WR	5-9	170	23	R	Fayetteville State	FA-16	N/A
20	Deone Bucannon	\$LB	6-1	211	23	3	Washington State	D1-14	16-16-0-0
21	Patrick Peterson	CB	6-1	203	26	6	LSU	D1-11	16-16-0-0
22	Tony Jefferson	S	5-11	212	24	4	Oklahoma	FA-13	16-7-0-0
23	Chris Johnson	RB	5-11	203	30	9	East Carolina	FA-15	11-9-0-0
25	Marqui Christian	S	5-11	196	21	R	Midwestern State	D5a-16	N/A
26	Brandon Williams	CB	6-0	200	23	R	Texas A&M	D3-16	N/A
27	Tyvon Branch	S	6-0	210	29	9	Connecticut	UFA-16 (KC)	16-1-0-0
28	Justin Bethel	CB	6-0	200	26	5	Presbyterian	D6a-12	16-5-0-0
29	Chris Clemons	S	6-1	215	30	8	Clemson	FA-14	7-0-0-0
30d	Elie Bouka	CB	6-1	205	23	R	Calgary	FA-16	N/A
300	Stepfan Taylor	RB	5-9	216	25	4	Stanford	D5-13	16-0-0-0
31	David Johnson	RB	6-1	224	24	2	Northern Iowa	D3-15	16-5-0-0
32	Tyrann Mathieu	S	5-9	186	24	4	LSU	D3-13	14-14-0-0
33d	Matthias Farley	S	5-11	210	24	R	Notre Dame	FA-16	N/A
330	Kerwynn Williams	RB	5-8	198	24	3	Utah State	FA-14	6-0-0-0
34	Harlan Miller	CB	6-0	182	22	R	Southeastern Louisiana	D6-16	N/A
35d	Cariel Brooks	CB	5-10	200	25	3	Adams State	FA-15	3-0-0-0
350	Elijhaa Penny	RB	6-2	234	22	R	Idaho	FA-16	N/A
36	D.J. Swearinger	S	5-10	205	27	4	South Carolina	FA-15	4-1-0-0
37	Durell Eskridge	S	6-3	207	24	1	Syracuse	FA-15	0-0-0-0
38d	Ronald Zamort	CB	5-10	174	24	R	Western Michigan	FA-16	N/A
380	Andre Ellington	RB	5-9	199	27	4	Clemson	D6b-13	10-2-0-6
39	Shaun Prater	CB	5-10	190	26	5	Iowa	FA-16	2-0-0-2
41	Trevon Hartfield	CB	6-0	195	24	R	SW Oklahoma State	FA-16	N/A
43	Mike Jenkins	CB	5-10	197	31	9	South Florida	FA-16	14-5-0-2
44	Markus Golden	LB	6-3	260	25	2	Missouri	D2-15	15-6-0-1
45	Alan Ball	CB	6-2	195	31	10	Illinois	FA-16	15-3-0-1
46	Asa Jackson	CB	5-10	183	26	5	Cal Poly	FA-16	4-0-0-0
47	Shaq Riddick	LB	6-6	260	23	2	West Virginia	D5a-15	0-0-1-15
48	Daniel Dillon	LS	6-3	235	23	R	Campbell	FA-16	N/A
49	Zack Wagenmann	LB	6-3	250	24	2	Montana	FA-15	0-0-0-0
50	Gabe Martin	LB	6-2	236	24	1	Bowling Green	FA-15	0-0-0-0
51	Kevin Minter	LB	6-0	246	25	4	LSU	D2-13	16-16-0-0
52	Lamar Louis	LB	5-11	232	22	R	LSU Dama State	FA-16	N/A
53	A.Q. Shipley	C/G	6-1	307	30	5	Penn State	FA-15	12-3-4-0
55	Chandler Jones	LB	6-5	265	26	5	Syracuse	TR-16 (NE)	15-15-0-1
56	Donald Butler	LB	6-1	242	27	7	Washington	FA-16	16-9-0-0
57	Alex Okafor	LB	6-4	261	25	4	Texas Fresno State	D4a-13	13-13-0-3
58 59	Tristan Okpalaugo	LB	6-5	258	26 24	1 2	Fresno State BYU	FA-16	0-0-0-0
	Alani Fua	LB	6-5	234		2		FA-15	16-0-0-0
60	Antoine McClain	G	6-5	336	26		Clemson	FA-15	0-0-0-0
61	Cole Toner	G T	6-5	300	22 24	R R	Harvard	D5b-16	N/A
62	Clay DeBord	T	6-6	305 310	24	R	Eastern Washington	FA-16	N/A N/A
63	Givens Price Jake Bernstein					R	Nebraska Vanderbilt	FA-16	
64 65		G	6-3	308	23 29	к 5		FA-16	N/A
65 67	Taylor Boggs Rob Crisp	C T	6-3 6-7	302 300	29	5 1	Humboldt State N.C. State	FA-16 FA-15	2-0-2-2 0-0-0-0
68	Jared Veldheer	T	6-8	321	25 29	7	Hillsdale	UFA-15 UFA-14 (Oak)	16-16-0-0
68	Evan Mathis	G	6-8	321	34	12	Alabama	UFA-14 (Oak) UFA-16 (Den)	16-12-0-0
69 70	Evan Mathis Evan Boehm	C	6-5 6-3	301	34 22	R	Missouri	D4-16 (Den)	N/A
70	Red Bryant	DT	6-4	323	32	9	Texas A&M	FA-15	6-0-0-0
71	Olsen Pierre	DT	6-4 6-5	323 293	32 24	9	Miami	FA-15 FA-15	0-0-0-0
72	John Wetzel	Т	6-5 6-7	328	24 25	1	Boston College	FA-15 FA-15	0-0-0-0
74	D.J. Humphries	T	6-5	307	23	2	Florida	D1-15	0-0-0-16
74 76	D.J. Humphries Mike Iupati	G	6-5 6-5	307	22	2	Idaho	UFA-15 (SF)	13-13-0-3
76 78	Earl Watford	T/G	6-5 6-3	331	29	4	James Madison	D4b-13	8-2-0-4
80	Ifeanyi Momah	TE	6-7	255	26	2	Boston College	FA-15	0-0-0-0
80	Amir Carlisle	WR	6-7 5-10	255 195	20	R	Notre Dame	FA-15 FA-16	N/A
83	Gerald Christian	TE	6-3	250	23	2	Louisville	D7-15	0-0-0-0
84	Jermaine Gresham	TE	6-5	260	24	2	Oklahoma	FA-15	15-12-0-1
85	Darren Fells	TE	6-7	280	30	3	UC Irvine	FA-13	14-12-0-2
86	Kameron Canaday	LS	6-4	245	23	R	Portland State	FA-15 FA-16	N/A
87	Troy Niklas	TE	6-6	245	23	3	Notre Dame	D2-14	16-3-0-0
89	Hakeem Valles	TE	6-5	260	23	R	Monmouth	FA-16	N/A
90	Robert Nkemdiche	DT	6-4	296	23	R	Mississippi	D1-16	N/A N/A
91	Ed Stinson	DT	6-4	287	26	3	Alabama	D5-14	15-2-0-1
92	Frostee Rucker	DT	6-3	287	32	11	USC	FA-13	13-13-0-3
92	Calais Campbell	DT	6-3 6-8	300	32 29	9	Miami	D2-08	16-16-0-0
93	Xavier Williams	NT	6-8	300	29	2	Northern Iowa		4-0-0-12
94 95	Rodney Gunter	DT	6-2 6-5	309	24 24	2	Delaware State	FA-15 D4-15	
95 96	Kodney Gunter Kareem Martin	LB	6-5 6-6	305 272	24 24	2	North Carolina		16-11-0-0
96 97	Josh Mauro	DT	6-6 6-6	272	24 25	3	Stanford	D3a-14 FA-14	16-2-0-0 14-4-0-2
97 98	Corey Peters	DT	6-3	282 305	25 28	3 7	Kentucky		0-0-0-0
70	Corey releis	וט	0-3	303	20	/	Remucky	UFA-15 (Atl)	0-0-0-0

Head Coach: Bruce Arians

Head Coach: Bruce Arians Assistants: Tom Moore (Asst. Head Coach/Offense), James Bettcher (Defensive Coordinator), Harold Goodwin (Offensive Coordinator), Amos Jones (Special Teams Coordinator), Anthony Blevins (Coaching Asst./Special Teams), Brentson Buckner (Defensive Line), Mike Chiurco (Defensive Asst./Asst. Defensive Backs), Rick Christophel (Tight Ends), Darryl Drake (Wide Receivers), Larry Foote (Inside Linebackers), Kevin Garver (Offensive Asst.), Steve Heiden (Asst. Special Teams/Asst. Tight Ends), Roger Kingdom (Asst. Strength & Conditioning), Levon Kirkland (Bill Bidwill Feldwship/OLDIS), Freddie Kitchens (Ouarterbacks), Stump Mitchell (Running Backs), Buddy Morris (Strength & Conditioning), Tom Pratt (Pass Rush Specialist), Nick Rapone (Defensive Backs), Kevin Ross (Cornerbacks), Bob Sanders (Linebackers), Larry Zierlein (Asst. Offensive Line)

2016 Coaching Staff

P

ARIZONA CARDINALS ALPHA ROSTER

lo.	Name	Pos.	Ht.	Wt.	Birth Date	NFL Exp.	College	Hometown
45	Ball, Alan	CB	6-2	195	3/29/1985	10	Illinois	Detroit, MI
9	Barkley, Matt	QB	6-2	227	9/8/1990	4	USC	Santa Ana, CA
54	Bernstein, Jake	G	6-3	308	6/18/1993	R	Vanderbilt	Lake in the Hills, IL
28	Bethel, Justin	CB	6-0	200	6/17/1990	5	Presbyterian Missouri	Blythewood, SC
70 55	Boehm, Evan Boggs, Taylor	C C	6-3 6-3	310 302	8/19/1993 2/20/1987	R 5	Humboldt State	Lee's Summit, MO Pasadena, CA
b0 Dd	Bouka, Elie	СВ	6-3 6-1	205	8/15/1992	R	Calgary	Laval, Quebec
27	Branch, Tyvon	S	6-0	203	12/11/1986	9	Connecticut	Syracuse, NY
5d	Brooks, Cariel	CB	5-10	200	4/24/1991	2	Adams State	Miami, FL
13	Brown, Jaron	WR	6-2	205	1/8/1990	4	Clemson	Cheraw, SC
12	Brown, John	WR	5-11	179	4/3/1990	3	Pittsburg State	Homestead, FL
71	Bryant, Red	DT	6-4	323	4/18/1984	9	Texas A&M	Jasper, TX
20	Bucannon, Deone	\$LB	6-1	211	8/30/1992	3	Washington State	Fairfield, CA
18	Bundy, Marquis	WR	6-4	215	8/5/1994	R	New Mexico	Anthem, AZ
56	Butler, Donald Butler, Drew	<u>LB</u> P	<u>6-1</u> 6-1	242	<u>10/17/1988</u>	7 4	Washington	Sacramento, CA
2 73	Campbell, Calais	DT	6-8	217 300	5/10/1989 9/1/1986	4	Georgia Miami	Duluth, GA Aurora, CO
36	Canaday, Kameron	LS	6-4	245	8/20/1992	Ŕ	Portland State	Eugene, OR
31	Carlisle, Amir	WR	5-10	195	9/24/1992	R	Notre Dame	Santa Clara, CA
7	Catanzaro, Chandler	K	6-3	200	2/26/1991	3	Clemson	Greenville, SC
33	Christian, Gerald	TE	6-3	250	8/26/1991	2	Louisville	Palm Beach Gardens, FL
25	Christian, Marqui	S	5-11	196	10/27/1994	R	Midwestern State	Spring, TX
29	Clemons, Chris	S	6-1	215	9/15/1985	8	Clemson	Arcadia, FL
6	Coker, Jake	QB	6-5	232	8/4/1992	R	Alabama	Mobile, AL
67	Crisp, Rob	T	6-7	300	1/3/1991	1	N.C. State	Burlington, NC
52 48	DeBord, Clay Dillon, Daniel	T LS	6-6 6-3	305 235	5/13/1992	R R	Eastern Washington	Asotin, WA Sanford, NC
18 80	Dillon, Daniel Ellington, Andre	LS RB	6-3 5-9	235 199	5/3/1993 2/3/1989	R 4	Campbell Clemson	Sanford, NC Moncks Corner, SC
80 37	Eskridge, Durell	S	5-9 6-3	207	12/17/1991	4	Syracuse	Miami, FL
3d	Farley, Matthias	S	5-11	210	7/15/1992	R	Notre Dame	Charlotte, NC
35	Fells, Darren	TE	6-7	281	4/22/1986	3	UC Irvine	Fullerton, CA
11	Fitzgerald, Larry	WR	6-3	218	8/31/1983	13	Pittsburgh	Minneapolis, MN
15	Floyd, Michael	WR	6-2	220	11/27/1989	5	Notre Dame	St. Paul, MN
59	Fua, Alani	LB	6-5	234	1/1/1992	2	BYU	San Fernando Valley, CA
10	Golden, Brittan	WR	5-11	186	7/20/1988	3	West Texas A&M	Denver City, TX
14	Golden, Markus	LB	6-3	260	3/13/1991	2	Missouri	St. Louis, MO
34 95	Gresham, Jermaine Gunter, Rodney	TE DT	6-5 6-5	260 305	6/16/1988 1/19/1992	7 2	Oklahoma Delaware State	Ardmore, OK Lake Hamilton, FL
41	Hartfield, Trevon	CB	6-0	195	11/17/1991	R	SW Oklahoma State	Watonga, OK
19	Hubert, Chris	WR	5-9	170	5/8/1993	R	Fayetteville State	Apex, NC
74	Humphries, D.J.	T	6-5	307	12/28/1993	2	Florida	Charlotte, NC
76	lupati, Mike	G	6-5	331	5/12/1987	7	Idaho	Vaitogi, American Samoa
46	Jackson, Asa	CB	5-10	183	12/2/1989	5	Cal-Poly	Sacramento, CA
22	Jefferson, Tony	S	5-11	212	1/27/1992	4	Oklahoma	Chula Vista, CA
43	Jenkins, Mike	CB	5-10	197	3/22/1985	9	South Florida	Bradenton, FL
23	Johnson, Chris	RB	5-11	203	9/23/1985	9	East Carolina	Orlando, FL
31 55	Johnson, David Jones, Chandler	RB LB	6-1 6-5	224 265	12/16/1991 2/27/1990	2 5	Northern Iowa Syracuse	Clinton, IA Endicott, NY
55 52	Louis, Lamar	LB	5-11	232	10/2/1993	R	LSU	Breaux Bridge, LA
50	Martin, Gabe	LB	6-2	236	6/5/1992	1	Bowling Green	Grand Blanc, MI
96	Martin, Kareem	LB	6-6	272	2/19/1992	3	North Carolina	Roanoke Rapids, NC
32	Mathieu, Tyrann	S	5-9	186	5/13/1992	4	LSU	New Orleans, LA
59	Mathis, Evan	G	6-5	301	11/1/1981	12	Alabama	Homewood, AL
97	Mauro, Josh	DT	6-6	282	2/17/1991	3	Stanford	Hurst, TX
50	McClain, Antoine	G	6-5	336	12/6/1989	2	Clemson	Anniston, AL
34	Miller, Harlan	CB	6-0	182	6/20/1994	R	Southeastern Louisiana	
51 30	Minter, Kevin	LB TE	6-0 6-7	246 255	12/3/1990 10/23/1989	4	LSU Restan Callaga	Suwanee, GA
50 14	Momah, Ifeanyi Nelson, J.J.	WR	6-7 5-10	255 160	4/24/1992	2 2	Boston College UAB	Greenlawn, NY Midfield, AL
37	Niklas, Troy	TE	6-6	270	9/18/1992	3	Notre Dame	Fullerton, CA
7 0	Nkemdiche, Robert	DT	6-4	296	9/19/1994	R	Mississippi	Loganville, GA
57	Okafor, Alex	LB	6-4	261	2/8/1991	4	Texas	Pflugerville, TX
17	Okafor, Franky	WR	6-3	190	7/28/1993	R	SE Oklahoma State	Arlington, TX
58	Okpalaugo, Tristan	LB	6-5	258	10/10/1989	1	Fresno State	Livermore, CA
3	Palmer, Carson	QB	6-5	235	12/27/1979	14	USC	Rancho Santa Margarita, Ci
50	Penny, Elijhaa	RB	6-2	234	8/17/1993	R	Idaho Kaptuaku	Lakewood, CA
78 21	Peters, Corey Peterson, Patrick	DT	6-3 6-1	305	6/8/1988	7	Kentucky	Louisville, KY Pompano Beach, FL
21 72	Peterson, Patrick Pierre, Olsen	CB DT	6-1 6-5	203 293	7/11/1990 8/27/1991	6 1	LSU Miami	Pompano Beach, FL Rahway, NJ
' 2 39	Prater, Shaun	CB	6-5 5-10	293 190	10/27/1991	5	Iowa	Omaha, NE
53	Price, Givens	T	6-4	310	10/3/1994	R	Nebraska	Houston, TX
17	Riddick, Shaq	LB	6-6	260	3/12/1993	2	West Virginia	Akron, OH
92	Rucker, Frostee	DT	6-3	280	9/14/1983	11	USC	Tustin, CA
53	Shipley, A.Q.	C/G	6-1	307	5/22/1986	5	Penn State	Moon Township, PA
6	Shipley, Jaxon	WR	6-0	190	7/17/1992	1	Texas	Brownwood, TX
5	Stanton, Drew	QB	6-3	243	5/7/1984	10	Michigan State	Farmington Hills, MI
91 1	Stinson, Ed	DT	6-4	287	2/15/1990	3	Alabama	Homestead, FL
1	Swanson, Garrett	P	6-0 5 10	230	6/24/1994	R	Fresno State	Riverside, CA
36	Swearinger, D.J.	S RB	5-10	205	2/12/1989	4 4	South Carolina	Greenwood, SC Mapsfield, TX
00 51	Taylor, Stepfan Toner, Cole	G	5-9 6-5	216 300	6/9/1991 3/13/1994	4 R	Stanford Harvard	Mansfield, TX Greenwood, IN
39 39	Valles, Hakeem	TE	6-5	260	11/23/1994	R	Monmouth	Sicklerville, NJ
58	Veldheer, Jared	T	6-8	321	6/14/1987	7	Hillsdale	Grand Rapids, MI
19	Wagenmann, Zack	LB	6-3	250	8/8/1992	2	Montana	Missoula, MT
18	Watford, Earl	T/G	6-3	300	6/24/1990	4	James Madison	Philadelphia, PA
73	Wetzel, John	T	6-7	328	7/18/1991	1	Boston College	Pittsburgh, PA
26	Williams, Brandon	CB	6-0	200	9/9/1992	R	Texas A&M	Brookshire, TX
30	Williams, Kerwynn	RB	5-8	198	6/9/1991	3	Utah State	Las Vegas, NV
	Williams Vaular	NIT	6-2	309	1/18/1992	2	Northern Iowa	Kansas City, MO
94	Williams, Xavier	NT	0-2	507	1/10/1992	2		



Supplemental Bios

ALAN BALL

COLLEGE: Illinois HOMETOWN: Detroit, MI YEARS NFL/CARDINALS: 10/1 HOW ACQUIRED: FA-16 DOB: March 29, 1985

195



PRO CAREER:

Originally drafted by the Dallas Cowboys in the seventh round (237th overall) of the 2007 NFL Draft. Released on 9/2/07 and added to Cowboys practice squad on 9/4/07. Promoted to active roster on 12/11/07. Re-signed as exclusive rights free agent on 4/28/10. Re-signed with Dallas as restricted free agent on 7/30/11. Signed with Houston Texans on 6/4/12. Signed two-year contract with Jacksonville Jaguars on 3/15/13. Signed one-year contract with Chicago Bears on 3/27/15. Signed with Cardinals on 8/4/16.

45 // CORNERBACK // 6-2 //

2015: Appeared in 15 games with three starts in his only season with Chicago, collecting 18 tackles and three passes defensed ... started the first three games of the season ... posted a career-high nine tackles @ Sea (9/27) ... inactive (groin) vs. Oak (10/4) ... played in remaining games as a reserve on defense and on special teams.

2014:Started the first seven games before suffering a season-ending biceps injury ... recorded 22 tackles, one INT and three passes defensed ... picked off Nick Foles in the season opener @ Phi (9/7) ... posted season-high five tackles in back-to-back games vs. Ind (9/21) and @ SD (9/28) ... tied for the team lead in passes defensed when he suffered biceps injury vs. Cle (10/19) and was placed on injured reserve on 10/29.

2013: Started 15 games in his debut season with Jacksonville, posting career highs with 47 tackles and 14 passes defensed while equaling his career best with two INTs ... led team in passes defensed and tied for team lead in INTs ... his 14 passes defensed were the most by a Jaguars player since Rashean Mathis had 21 in 2006 ... made Jacksonville debut vs. KC (9/8) and had four tackles ... recorded season-high seven tackles @ Oak (9/15) ... inactive (groin) @ Sea (9/22) ... had four passes defensed and three tackles vs. Ari (11/17) ... registered first INT of the season when he picked off Case Keenum in the second quarter vs. Hou (12/5) ... intercepted Ryan Fitzpatrick on the opening drive of the third quarter vs. Ten (12/22).

2012: Appeared in 11 games (one start) in his only season with Houston, totaling eight tackles, three passes defensed and a forced fumble while tying for second on the team with 13 special teams tackles ... had two solo tackles and a forced fumble vs. Ten (9/30/12) ... posted season-high four special teams tackles vs. Jax (11/18) ... made first start of the year and registered season-best six tackles and two passes defensed @ Det (11/22) ... inactive (foot) for the final five games of the regular season ... returned for both playoff contests ... had three special teams tackles in Wild Card win vs.

Cin (1/5/13) ... recorded one solo tackles and one special teams stop in Divisional Playoff @ NE (1/13/13).

2011: Played in all 16 games (two starts), recording 32 tackles, one INT, six passes defensed, a fumble recovery and five special teams tackles ... had season-high four solo tackles and an INT of Alex Smith in OT win @ SF (9/18) ... collected two special teams tackles vs. StL (10/23) ... recovered a fumble on Cowboys punt return @ Ari (12/4) ... registered three solo tackles in season finale @ NYG (1/1/12).

2010: Started all 16 games at safety and had 45 tackles, a half sack, two INTs, four passes defensed, a forced fumble and one special teams tackle ... recorded six solo tackles and his first career forced fumble in season opener @ Was (9/12) ... notched six solo stops vs. NYG (10/25) and followed that up with a career-high seven unassisted tackles vs. Jax (10/31) ... had a half-sack of Aaron Rodgers @ GB (11/7) ... collected his first career INT @ NYG (11/14), intercepting Eli Manning in the fourth quarter; also had five tackles ... registered his second career INT @ Ind (12/5), picking off Peyton Manning.

2009: Appeared in all 16 games (three starts) for the first time in his career, collecting 18 tackles and three passes defensed ... ranked second on the team with 13 special teams tackles ... recorded two tackles on defense and a season-high three special teams tackles @ KC (10/11) ... made first career start vs. Was (11/22) and totaled three tackles ... posted season-high six tackles vs. SD (12/13) ... had two solo tackles in regular season finale vs. Phi (1/3/10) ... appeared in both postseason contests: Wild Card vs. Phi (1/9/10) and Divisional Playoff @ Min (1/17/10); served as a special teams captain in win over Eagles.

2008: Played in 10 games and recorded four tackles, one pass defensed and five special teams tackles ... collected two tackles vs. TB (10/26) ... had a season-best three special teams stops vs. Sea (11/27) ... notched first career pass defensed @ Pit (12/7) ... missed final two games with ankle injury.

2007: Spent majority of season on Cowboys practice squad until being promoted to active roster on 12/11 ... made NFL debut @ Car (12/22) and had one special teams tackle ... recorded two solo tackles in season finale @ Was (12/30).

COLLEGE:

Recorded 199 tackles, eight tackles for loss, two INTs, 23 passes defensed and one forced fumble in four years at Illinois (2003-06) ... earned honorable mention All-Big Ten honors as a senior ... also was named a team captain ... chosen as the team's most outstanding DB in each of his final two seasons with the Illini ... redshirted in 2002.

PERSONAL:

Attended St. Martin De Porres (Detroit, MI) High School where he was a two-year letterman and earned Prep Star and Super Prep all-region selections ... named to the Lansing State

Journal "Catch 22" list as a senior ... had 15 INTs as a senior ... also earned All-State honors in track, winning back-to-back 110-meter hurdles state titles as a junior and senior.

				В	ALL C	AREE	R ST	ATS	5						
			Tackles		Sa	icks		Ir	nterce	otions	5		1		
Year	Team	GP/GS	Solo	Asst.	Ttl	Sk	Yds	Int	Yds	Lg	TD	PD	FR	FF	STT
2007	Dal	2/0	2	0	2	0.0	0	0	0	0	0	0	0	0	1
2008	Dal	10/0	2	2	4	0.0	0	0	0	0	0	1	0	0	5
2009	Dal	16/3	15	3	18	0.0	0	0	0	0	0	3	0	0	13
2010	Dal	16/16	40	5	45	0.5	6	2	27	27	0	4	0	1	1
2011	Dal	16/2	26	6	32	0.0	0	1	15	15	0	6	1	0	5
2012	Hou	11/1	7	1	8	0.0	0	0	0	0	0	3	0	1	13
2013	Jax	15/15	41	6	47	0.0	0	2	8	8	0	14	0	0	0
22014	Jax	7/7	18	4	22	0.0	0	1	0	0	0	3	0	0	0
2015	Chi	15/3	13	5	18	0.0	0	0	0	0	0	3	0	0	0
Total		108/47	164	32	196	0.5	6	6	50	27	0	37	1	2	38

Single Game Highs:

Single Game Highs: Total Tackles: 9, @ Seattle, 9/27/15; Solo Tackles: 7, vs. Jacksonville, 10/31/10; Sacks: 0.5, @ Green Bay, 11/7/10; Interceptions: 1, six times, last @ Philadelphia, 9/7/14; Fumble Recoveries: 1, @ Arizona, 12/4/11; Forced Fumbles: 1, twice, last vs. Tennessee, 9/30/12.

					BALL	POSTSEAS	ON STATS	;							
	Tackles Sacks Interceptions ar Team GP/GS Solo Asst. Itl Sk Yds Int Yds I g TD PD												1		
Year	Team	GP/GS	Solo	Asst.	Ttl	Sk	Yds	Int	Yds	Lg	TD	PD	FR	FF	STT
2009	Dal	2/0	0	0	0	0.0	0	0	0	0	0	0	0	0	0
2012	Hou	2/0	1	0	1	0.0	0	0	0	0	0	0	0	0	4
Total		4/0	1	0	1	0.0	0		0	0	0	0	0	0	4

Postseason Single Game Highs:

Postseason Single Game Highs: Total Tackles: 1, @ New England, 1/13/13; Solo Tackles: 1, @ New England, 1/13/13

DONALD BUTLER

COLLEGE: Washington HOMETOWN: Sacramento, CA YEARS NFL/CARDINALS: 7/1 HOW ACQUIRED: FA-16 DOB: October 17, 1988

242

6-1 //



PRO CAREER:

Originally selected by the San Diego Chargers in the third round (79th overall) of the 2010 NFL Draft. Signed seven-year contract extension with Chargers on 2/28/14. Released on 3/3/16. Signed with Cardinals on 7/27/16.

56 // LINEBACKER //

2015: Played in all 16 games (nine starts) and had 54 tackles, a half-sack, one pass defensed, a forced fumble, a fumble recovery and three special teams tackles ... started first nine games of the season ... posted season-high six tackles each in first two games: vs. Det (9/13) and @ Cin (9/20) ... forced and recovered a Jeremy Hill fumble in the first quarter @ Cin (9/20) ... tied season high with six tackles vs. Oak (10/25) ... had a half-sack of Joe Flacco @ Bal (11/1) ... recorded two special teams tackles vs. Mia (12/20).

2014: Appeared in 14 games (13 starts) and finished second on the team with 83 tackles ... also had a team-best and career-high three fumble recoveries, one sack and two passes defensed ... recovered a fumble in season opener @ Ari (9/8) ... had 10 tackles and a fumble recovery vs. Jax (9/28) ... recorded a six-yard sack of Michael Vick vs. NYJ (10/5) ... notched season-high 11 tackles vs. KC (10/19) ... recovered Derek Carr fumble on first play of the game vs. Oak (11/16) that set up a TD two plays later ... suffered dislocated elbow vs. Den (12/14) and was placed on injured reserve on 12/16.

2013: Played in 13 games (12 starts) after being voted a team captain and ranked second on the team with 99 tackles ... also had one INT, a half-sack, three passes defensed and a fumble recovery ... opened the season with a career-high 13 tackles and a half-sack of Matt Schaub vs. Hou (9/9) ... recorded eight solo tackles vs. Dal (9/29) ... inactive (groin) for three games from Weeks 6-9 ... recovered a fumble vs. Den (11/10) ... intercepted an Eli Manning pass and returned it 30 yards to set up a TD vs. NYG (12/8); also had two passes defensed ... recorded 10 tackles in regular season finale vs. KC (12/29) ... led Chargers with 12 tackles in Wild Card game victory @ Cin (1/5/14); forced fumble by Giovani Bernard at the four-yard line in the second quarter to keep score tied at 7 as Chargers won 27-10 win ... had five tackles and an INT of Peyton Manning in Divisional Playoff @ Den (1/12/14).

2012: Started 12 games and totaled 94 tackles, a careerbest three sacks, one INT (returned for TD), five passes defensed and two forced fumbles ... had a half-sack in season opener @ Oak (9/10) ... collected a season-high 12 tackles vs. Atl (9/23) ... named AFC Defensive Player of the Week in Week 4 @ KC (9/30); scored his second career TD when he picked off Matt Cassel and returned it 21 yards for a score

in the second quarter; also had a half-sack and intercepted a pass on Chiefs botched PAT ... recorded 10 tackles and a forced fumble on opening drive of the game vs. KC (11/1) ... had a sack @ TB (11/11) and a forced fumble @ Den (11/18) ... posted his third sack of the season @ NYJ (12/23) ... inactive (groin) for Games 12-14 and 16.

2011: Started all 16 games and had a career-best 102 tackles while adding two sacks, one INT, a pass defensed, two forced fumbles and a fumble recovery ... had six tackles in his NFL debut vs. Min (9/11) ... recorded nine tackles and his first career sack @ NE (9/18), taking down Tom Brady for a seven-yard loss ... picked off Kyle Orton for his first career INT @ Den (10/9) ... forced a Dustin Keller fumble and returned it 37 yards for a TD in the first quarter @ NYJ (10/23) ... had three tackles for loss vs. Den (11/27) ... forced a fumble vs. Bal (12/18) ... sacked Matthew Stafford for a 10-yard loss @ Det (12/24) ... capped off regular season with 10 tackles @ 0ak (1/1/12).

2010: Spent entire season on injured reserve after suffering Achilles tear during training camp.

COLLEGE:

Played in 42 games and totaled 239 tackles, 26.5 tackles for loss, three sacks and two INTs ... named honorable mention All-American by Sports Illustrated and earned second-team All-Pac-10 honors as a senior in 2009 ... named the team's Defensive Player of the Year and was a team captain ... started all 12 games and led the Huskies with 94 tackles and 15.5 tackles for loss ... ranked third in the Pac-10 in tackles and second in tackles for loss ... started 11 of 12 games played as a junior and had 69 tackles, seven tackles for loss and two sacks ... played in eight games as a sophomore and recorded 52 tackles and 2.5 tackles for loss ... won the team's Travis Spring Most Outstanding Freshman (defense) award in 2006 after playing in 10 games and collecting 24 tackles ... was one of two true freshman to play for the Huskies that season.

PERSONAL:

Attended Del Campo (Fair Oaks, CA) High School where he led team to an 8-3 record and state playoff berth as a senior ... ran for 762 yards on 82 carries in just seven games and scored 16 TDs ... was an honorable mention All-Metro selection by the Sacramento Bee ... earned All-Metro second-team honors and was an All-CAL MVP pick as a junior after rushing for 1,504 yards and 22 TDs to lead team to a league title ... majored in Construction Management and Business

				BU'	TLER	CARE	ER S	TA	۲S						
			Tackles		Sa	cks		Ir	nterce	ptions	5				
Year	Team	GP/GS	Solo	Asst.	Ttl	Sk	Yds	Int	Yds	Lg	TD	PD	FR	FF	STT
2010	SD	Injured	Reserve-	Achilles											
2011	SD	16/16	78	24	102	2.0	17	1	2	2	0	1	1	2	1
2012	SD	12/12	56	38	94	3.0	12	1	21	21t	1	5	0	2	0
2013	SD	13/12	69	30	99	0.5	5.5	1	30	30	0	3	1	0	0
2014	SF	14/13	46	37	83	1.0	6	0	0	0	0	2	3	0	0
2015	SD	16/9	34	20	54	0.5	3	0	0	0	0	1	1	1	3
Total		71/62	283	149	432	7.0	43.5	3	53	30	1	12	6	5	4

Single Game Highs:

Total Tackles: 13, vs. Houston, 9/9/13; Solo Tackles: 9, five times, last vs. Kansas City, 12/29/13; Sacks: 1.0, five times, last vs. NY Jets, 10/5/14; Interceptions: , three times, last vs. NY Giants, 12/8/13;; Fumble Recoveries: 1, six times, last @ Cincinnati, 9/20/15; Forced Fumbles: 1, five times, last @ Cincinnati, 9/20/15; TDs: 2, 37-yard fumble return @ NY Jets, 10/23/11; 21-yard INT return @ Kansas City, 9/30/12.

					BUTLER	POSTSEA	SON STAT	S							
	Tackles Sacks Interceptions														
Year	Team	GP/GS	Solo	Asst.	Ttl	Sk	Yds	Int	Yds	Lg	TD	PD	FR	FF	STT
2013	SD	2/2	13	4	17	0.0	0	1	0	0	0	0	0	1	1
Total		2/2	13	4	17	0.0	0	1	0	0	0	0	0	1	1

Postseason Single Game Highs:

Total Tackles: 12, @ Cincinnati, 1/5/14; Solo Tackles: 9, @ Cincinnati, 1/5/14; Interceptions: 1, @ Denver, 1/12/14; Forced Fumbles: 1, @ Cincinnati, 1/5/14.

MIKE JENKINS

COLLEGE: South Florida HOMETOWN: Bradenton, FL YEARS NFL/CARDINALS: 9/1 HOW ACQUIRED: FA-16 DOB: March 22, 1985

43 // CORNERBACK // 5-10 // 197

PRO CAREER:

Originally selected by the Dallas Cowboys in the first round (25th overall) of the 2008 NFL Draft. Signed a one-year contract with Oakland Raiders as an unrestricted free agent on 4/9/13. Signed with Tampa Bay Buccaneers on 3/20/14 and re-signed to one-year extension with Tampa Bay on 3/5/15. Signed with Cardinals on 7/19/16.

2015: Played in 14 games (five starts) and had 14 tackles, five passes defensed and three special teams tackles ... inactive (hamstring) the first two games ... had three solo tackles in season debut @ Hou (9/27) ... started the next four games ... had two passes defensed vs. Car (10/4) ... posted a season-high five tackles @ Was (10/25) ... collected four tackles @ Atl (11/1) ... started the regular season finale @ Car (1/3/16).

2014: Played one game in his first season with the Buccaneers before being placed on IR ... had one solo tackle in Tampa Bay debut vs. Car (9/7) ... placed on injured reserve (pectoral) on 9/10.

2013: Started all 15 games he played in his only season with Oakland, recording a career-best 75 tackles and added two INTs, eight passes defensed, a forced fumble and a fumble recovery ... made his Raiders debut and had three tackles @ Ind (9/8) ... recorded six tackles and a pass defensed in each of the next two games: vs. Jax (9/15) & @ Den (9/23) ... also had first career fumble recovery @ Den (9/23) ... picked off Ben Roeth-lisberger in the fourth quarter and added five tackles and one pass defensed vs. Pit (10/27) ... set career highs with 12 tackles and 10 solo stops @ Hou (11/17) ... totaled six tackles vs. Ten (11/24) ... intercepted Philip Rivers @ SD (12/22); marked his second INT of the season and second career year with multiple INTs ... inactive (hamstring) for season finale vs. Den (12/29).

2012: Played in 13 games (two starts) and had 14 tackles and three passes defensed in final season with Dallas ... started and had one solo tackle vs. TB (9/23) ... made second start of the year and had season-high four tackles vs. Pit (12/16).

2011: Started 12 games, recording 22 tackles, one INT and eight passes defensed ... notched three tackles and a pass defensed in season opener @ NYJ (9/11) ... had a season-high four tackles and two passes defensed vs. Was (9/26) ... intercepted an A.J. Feeley pass while tying season high with four tackles and equaling career best with three passes defensed vs. StL (10/23) ... inactive (hamstring) from Weeks 9-12 ... had three tackles in season finale @ NYG (1/1/12).

2010: Started all 16 games for the first time in his career and totaled 59 tackles, one INT, four passes defensed and a

forced fumble ... had a pass defensed in each of the season's first six games ... picked off Matt Schaub @ Hou (9/26) ... had five tackles @ Min (10/17) ... posted season-high eight solo tackles @ GB (11/7) ... forced a fumble @ NYG (11/14) ... notched season-best nine tackles and two passes defensed in OT win @ Ind (12/5).

2009: Played in all 16 games (15 starts) along with both postseason contests and earned his first career Pro Bowl selection ... set career highs with five INTs and 19 passes defensed while totaling 60 tackles ... recorded first INT of the season when he picked off Jake Delhomme vs. Car (9/28) ... intercepted Matt Ryan in the second quarter vs. Atl (10/25); also had season-high six tackles ... picked off Donovan McNabb to help set up game-tying FG on ensuing possession @ Phi (11/8) ... had five tackles vs. Was (11/22) ... intercepted Eli Manning @ NYG (12/6) ... collected his fifth INT of the season when he picked off Drew Brees @ NO (12/19); also had career-high three passes defensed and four tackles ... tied career high with three passes defensed in regular season finale vs. Phi (1/3/10) to help Cowboys clinch NFC East title ... made postseason debut and had one tackle and an INT of McNabb in Wild Card game vs. Phi (1/9/10); added four passes defensed ... assisted on one tackle and had two passes defensed in Divisional Playoff @ Min (1/17/10).

2008: Played in 14 games with three starts, finishing with 22 tackles, one INT (returned for TD) and four passes defensed ... made his NFL debut @ Cle (9/7) ... had three solo tackles @ GB (9/21) ... notched four solo tackles in his first career start @ StL (10/19) ... posted season-best seven tackles vs. TB (10/26) ... collected first career INT @ NYG (11/2), picking off an Eli Manning pass and returning it 23 yards for a TD in the second quarter ... inactive (hamstring) in Weeks 13-14.

COLLEGE:

Started 40 of 48 games played, totaling 133 tackles, six INTs, five forced fumbles and a school-record 47 passes defensed ... returned kickoffs as a senior and had a 100-yard kickoff return TD ... earned AFCA All-America honors and was named first-team All-Big East as a senior in 2007 ... started all 13 games and set career highs with 41 tackles and three INTs while adding 12 passes defensed ... made 12 starts in 13 games as a junior, finishing with a career-best 15 passes defensed ... also had an INT, a forced fumble and a fumble recovery ... started all 12 games as a sophomore in 2005, collecting 38 tackles, five passes defensed, two INTs and two forced fumbles ... played in 10 games as a freshman in 2004, making three starts and recording nine passes defensed.

PERSONAL:

Attended Southeast (Bradenton, FL) High School where he was a Super Prep All-American ... also named Class 3A All-State and was the Sarasota Herald-Tribune Defensive Player of the Year ... named district Player of the Year in 2002 after totaling 42 tackles, two INTs, one forced fumble and four blocked kicks (two punts, two FGs) ... also played running back and led the team with 859 yards and 11 TDs ... lettered in track ... born in Neuenburg am Rhein, West Germany as his mother was a computer operator in the U.S. Army.

				JE	NKINS	CAR	EER	S	TA	TS						
			Tackles		Sa	icks			In	terce	ptions	5		1		
Year	Team	GP/GS	Solo	Asst.	Ttl	Sk	Y	ds	Int	Yds	Lg	TD	PD	FR	FF	STT
2008	Dal	14/3	17	5	22	0.0		0	1	23	23t	1	4	0	0	0
2009	Dal	16/15	51	9	60	0.0		0	5	0	0	0	19	0	0	0
2010	Dal	16/16	48	11	59	0.0		0	1	-4	-4	0	9	0	1	0
2011	Dal	12/12	20	2	22	0.0		0	1	3	3	0	8	0	0	0
2012	Dal	13/2	10	4	14	0.0		0	0	0	0	0	3	0	0	0
2013	0ak	15/15	65	10	75	0.0		0	2	0	0	0	8	1	1	0
2014	TB	1/0	1	0	1	0.0		0	0	0	0	0	0	0	0	0
2015	TB	14/5	13	1	14	0.0		0	0	0	0	0	5	0	0	3
Total		101/68	225	42	267	0.0		0	10	22	23t	1	56	1	2	3

Single Game Highs:

Total Tackles: 12, @ Houston, 11/17/13; **Solo Tackles:** 10, @ Houston, 11/17/13; **Sacks:** 1.0, five times, last vs. NY Jets, 10/5/14; **Interceptions:** 1, 10 times, last @ San Diego, 12/22/13; **Fumble Recoveries:** :1, @ Denver, 9/23/13; **Forced Fumbles:** 1, twice, last @ Dallas, 11/28/13; **TDs:** 1, 23-yard INT return @ NY Giants, 11/2/08.

					JENKINS	POSTSEA	SON STAT	٢S							
			Tackles		Sa	cks		Ir	iterce	otions	5				
Year	Team	GP/GS	Solo	Asst.	Ttl	Sk	Yds	Int	Yds	Lg	TD	PD	FR	FF	STT
2009	Dal	2/2	1	1	2	0.0	0	1	-1	-1	0	6	0	0	0
Total		2/2	1	1	2	0.0	0	1	-1	-1	0	6	0	0	0

Postseason Single Game Highs:

Total Tackles: 1, twice, last @ Minnesota, 1/17/10; **Solo Tackles:** 1, vs. Philadelphia, 1/9/10; **Interceptions:** 11, vs. Philadelphia, 1/9/10;

FRANKY OKAFOR

WIDE RECEIVER //

COLLEGE: SE Oklahoma State HOMETOWN: Arlington, TX HOW ACQUIRED: FA-16

regional championships.

DOB: July 28, 1993

6-3

PERSONAL:

190

COLLEGE: Played two seasons at Southeastern Oklahoma State where he totaled 93 receptions for 1,350 yards and 10 TDs in 22 games ... appeared in all 11 games as a senior in 2015 and led the Savage Storm with 841 receiving yards and eight TD receptions while finishing second on the team with 60 catches ... also had four rushing attempts for 18 yards and a TD ... played in 11 games as a junior and was second on the team with 509 receiving yards and third with 33 receptions ... also had two TD catches ... began college career at Trinity Valley (Athens, TX) CC where he was an all-conference selection ... helped team win Heart of Texas Bowl in 2013 and capture conference and

Attended Lamar (Arlington, TX) High School where he earned all-conference honors ... also ran track as a junior and senior ... born in Nigeria ... majored in Occupational Safety and Health.